

Cosby High School Boys' Basketball Cosby, TN



POSTSEASON HISTORY REPORT

GENERATED MAY 13, 2025

Summary

Championship Record: 5-9

Appearances (9): 2021, 2019, 2006, 2003, 2000, 1999, 1998, 1997, 1987

Finals Appearances/Runners-up (2): 1999, 2000

Finals Appearances

Year	Class	Award	Detail		
1999	Class A	Team Runner-Up	(29-5)		
2000	Class A	Team Runner-Up	(30-6)		

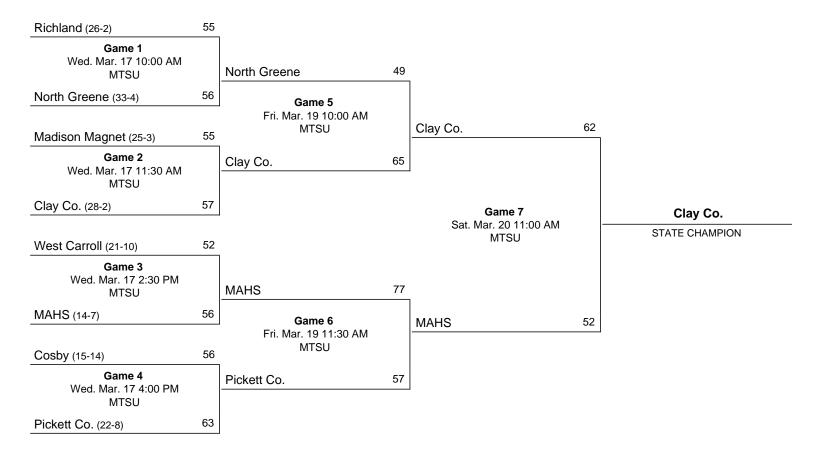
Awards

None found.

2021 Class A State Boys' Basketball Tournament



March 17 - March 20, 2021 - MTSU - Murphy Center



Official Basketball Box Score -- Game Totals -- Final Statistics Pickett Co. vs Cosby 3/17/21 4:00 PM at Murfreesboro, TN (Murphy Center)

Pickett Co. 63 • 22-8

			Total	3-Ptr	Rebounds										
##	Player		FG-FGA	FG-FGA	FT-FTA	Off	Def	Tot	PF	TP	Α	TO	Blk	Stl	Min
01	Copeland, Slayde	*	3-4	0-0	0-0	2	6	8	2	6	1	1	1	0	30
03	Amonett, Will	*	6-7	4-4	0-1	0	3	3	2	16	2	1	0	1	32
14	Reagan, John Parker		0-0	0-0	0-0	0	Ο	0	0	0	0	0	0	Ο	0+
15	Amonett, Zach	*	8-26	3-7	8-9	5	2	7	1	27	1	3	1	1	32
23	Lowhorn, Caleb	*	2-4	0-0	2-2	7	1	8	1	6	2	0	0	0	32
34	Wattenbarger, Hunter	*	2-9	0-1	4-8	0	7	7	3	8	2	0	2	1	32
35	Wattenbarger, Heath		0-1	0-0	0-0	1	0	1	0	0	1	0	0	0	2
	Team					1	1	2							
	Totals		21-51	7-12	14-20	16	20	36	9	63	9	5	4	3	160
1s		7-16 0-2 8-8	43.8% 0.0% 100.0%	3rd: 5-13 4-4 1-4	38.5% 100.0% 25.0%	4th:	5-7 2-4 4-6	50	1.4% 0.0% 6.7%	Game	e: 21- 7- 14-	12 !	41.2% 58.3% 70.0%		Deadball ebounds 2,1

Cosby 56 • 15-14

			Total	3-Ptr	Rebounds										
##	Player		FG-FGA	FG-FGA	FT-FTA	Off	Def	Tot	PF	TP	Α	TO	Blk	Stl	Min
00	Odell, Shaydan		3-5	0-0	0-0	0	2	2	2	6	0	1	0	0	6
01	Shropshire, Slate		1-2	0-0	1-2	0	1	1	1	3	0	1	0	0	7
03	Johnson, Lucas	*	6-20	0-7	2-2	0	5	5	2	14	3	0	1	0	32
05	Workman, Kenneth	*	1-3	0-1	0-0	1	2	3	3	2	0	2	0	0	18
13	Coggins, Paxton	*	0-2	0-2	0-0	0	Ο	0	1	0	0	0	0	0	23
21	Cline, Logan		0-0	0-0	0-0	0	0	0	0	0	0	0	0	0	1
24	Green, Hayden	*	6-8	3-3	0-1	0	4	4	3	15	2	2	0	2	32
30	Askew, Corey		1-4	1-2	0-0	1	0	1	4	3	0	1	0	0	17
33	Galler, Riley	*	6-8	0-0	1-1	5	4	9	3	13	1	0	1	0	24
	Team					2	0	2							
	Totals		24-52	4-15	4-6	9	18	27	19	56	6	7	2	2	160
1st	- FG %: 5-13 38.5% 2nd: 3FG %: 1-5 20.0%	7-14 1-4	50.0% 25.0%	3rd: 7-12 1-2	58.3% 50.0%	4th:	5-13 1-4		8.5% 5.0%	Game	e: 24- 4-		46.2% 26.7%		Deadball ebounds

0.0%

0-0

1-1

100.0%

Technical fouls: Pickett Co.-None. Cosby-None.

0.0%

Attendance:

FT %: 0-0

Score by periods	1st	2nd	3rd	4th	Total
Pickett Co.	10	22	15	16	63
Cosby	11	18	15	12	56

3-5

60.0%

In Off 2nd Fast **Points** Paint T/O Chance Break Bench **PICKETT** 26 13 14 6 0 COSBY 28 8 8 9 12

4-6

66.7%

0

Last FG - PICKETT 4th-00: 26, COSBY 4th-00: 10. Largest lead - PICKETT by 10 4th-00:26, COSBY by 8 1st-03:30. PICKETT led for 21:13. COSBY led for 07:24. Game was tied for 03:07.

Score tied - 7 times. Lead changed - 9 times.

Pickett Co. vs Cosby 3/17/21 4:00 PM at Murfreesboro, TN (Murphy Center) 1st PERIOD Play-by-Play (Page 1)

HOME TEAM: Cosby	Time	Score	Margin	VISITORS: Pickett Co.
REBOUND (DEF) by Johnson, Lucas	07:38	55016	war girl	MISSED LAYUP by Wattenbarger, Hunter
MISSED JUMPER by Johnson, Lucas	07:32			REBOUND (DEF) by Wattenbarger, Hunter
FOUL by Galler, Riley (P1T1)	07:31			, , ,
	07:20			MISSED JUMPER by Amonett, Zach
	07:20			REBOUND (OFF) by Amonett, Zach
REBOUND (DEF) by Galler, Riley	07:14			MISSED JUMPER by Amonett, Zach
MISSED JUMPER by Johnson, Lucas	06:58			REBOUND (DEF) by Wattenbarger, Hunter
REBOUND (DEF) by Johnson, Lucas	06:51			MISSED JUMPER by Amonett, Zach
MISSED 3 PTR by Johnson, Lucas	06:44			
REBOUND (OFF) by Galler, Riley	06:44			
MISSED 3 PTR by Workman, Kenneth	06:08			REBOUND (DEF) by Copeland, Slayde
REBOUND (DEF) by Johnson, Lucas	05:51			MISSED JUMPER by Wattenbarger, Hunter
MISSED 3 PTR by Johnson, Lucas	05:30			
REBOUND (OFF) by Galler, Riley	05:30			
GOOD! JUMPER by Galler, Riley [PNT]	05:26	2-0	H 2	
REBOUND (DEF) by Workman, Kenneth	05:00			MISSED JUMPER by Amonett, Zach
GOOD! LAYUP by Galler, Riley [PNT]	04:44	4-0	H 4	
ASSIST by Johnson, Lucas	04:44			TURNOVE L. A
	04:28			TURNOVR by Amonett, Will
SUB IN : Askew, Corey	04:28			
SUB OUT: Workman, Kenneth	04:28			TIMEOUT 20
MICCED HIMDED by College Biley	04:26			TIMEOUT 30sec
MISSED JUMPER by Galler, Riley	04:00			
REBOUND (OFF) by Galler, Riley GOOD! LAYUP by Galler, Riley [PNT]	04:00	4.0	Н 6	
REBOUND (DEF) by Galler, Riley	03:58	6-0	по	MISSED JUMPER by Wattenbarger, Hunter
GOOD! LAYUP by Johnson, Lucas [PNT]	03:45 03:30	8-0	H 8	WISSED JUMPER by Watterbarger, number
GOOD! LATOR by Johnson, Eucas [FIV1]	03.30	8-2	H 6	GOOD! LAYUP by Amonett, Will [PNT]
TURNOVR by Askew, Corey	02:38	0-2	11.0	GOOD: LATOR by Amonett, Will [FIVI]
TORNOVIC BY ASKEW, COICY	02:24			STEAL by Amonett, Zach
	02:22	8-4	H 4	GOOD! JUMPER by Amonett, Zach [FB/PNT]
MISSED 3 PTR by Askew, Corey	02:06	0 1		REBOUND (DEF) by Amonett, Will
ee 22 e ay ranem, ee ey	01:58			MISSED 3 PTR by Wattenbarger, Hunter
	01:58			REBOUND (OFF) by (TEAM)
SUB IN: Workman, Kenneth	01:54			SUB IN: Wattenbarger, Heath
SUB OUT: Galler, Riley	01:54			SUB OUT: Copeland, Slayde
FOUL by Coggins, Paxton (P1T2)	01:46			MISSED FT SHOT by Wattenbarger, Hunter
	01:46			REBOUND (OFF) by (DEADBALL)
	01:46	8-5	H 3	GOOD! FT SHOT by Wattenbarger, Hunter
MISSED JUMPER by Workman, Kenneth	01:32			REBOUND (DEF) by Lowhorn, Caleb
FOUL by Workman, Kenneth (P1T3)	01:23			
	01:11			MISSED JUMPER by Amonett, Zach
	01:11			REBOUND (OFF) by Wattenbarger, Heath
	01:08			MISSED JUMPER by Wattenbarger, Heath
	01:08			REBOUND (OFF) by Amonett, Zach
THEN OVER IT AND IT	01:06	8-7	H 1	GOOD! LAYUP by Amonett, Zach [PNT]
TURNOVR by Green, Hayden	00:59			
SUB IN: Galler, Riley	00:59			
SUB OUT: Coggins, Paxton	00:59	0.10	W O	COODI 2 DTD by Amorett Zoob
	00:53	8-10	V 2	GOOD! 3 PTR by Amonett, Zach
COODI 2 DTP by Croop, Haydan	00:53	11 10	H 1	ASSIST by Amonett, Will
GOOD! 3 PTR by Green, Hayden ASSIST by Johnson, Lucas	00:20	11-10	ПΙ	
ASSIST by Juliisuli, Lucas	00: 20 00: 04			MISSED JUMPER by Amonett, Zach
	00:04			REBOUND (OFF) by Lowhorn, Caleb
	00.04			KEDOUND (OIT) BY LOWHOLL, Caleb

Pickett Co. vs Cosby 3/17/21 4:00 PM at Murfreesboro, TN (Murphy Center) 1st PERIOD Play-by-Play (Page 2)

HOME TEAM: Cosby

Time Score Margin VISITORS: Pickett Co.

Cosby 11, Pickett Co. 10

	In	Off	2nd	Fast		
1st period-only	Paint	T/O	Chance	Break	Bench	
Pickett Co.	6	5	3	2	0	Score tied - 0 times.
Cosby	8	2	4	0	0	Lead changed - 2 times.

Pickett Co. vs Cosby 3/17/21 4:00 PM at Murfreesboro, TN (Murphy Center) 2nd PERI OD Play-by-Play (Page 1)

HOME TEAM: Cosby	Time	Score	Margin	VISITORS: Pickett Co.
SUB IN: Askew, Corey	08:00			
SUB IN: Shropshire, Slate	08:00			
SUB OUT: Workman, Kenneth	08:00			
SUB OUT: Coggins, Paxton	08:00			
MISSED JUMPER by Johnson, Lucas	07:48			REBOUND (DEF) by Copeland, Slayde
FOUL by Shropshire, Slate (P1T4)	07:31	11-11	T 1	GOOD! FT SHOT by Wattenbarger, Hunter
	07:31	11-12	V 1	GOOD! FT SHOT by Wattenbarger, Hunter
GOOD! FT SHOT by Johnson, Lucas	07:19	12-12	T 2	FOUL by Wattenbarger, Hunter (P1T1)
GOOD! FT SHOT by Johnson, Lucas	07:19	13-12	H 1	
FOUL by Galler, Riley (P2T5)	07:06			
SUB IN: Coggins, Paxton	07:06			
SUB OUT: Galler, Riley	07:06			
	07:04			MISSED LAYUP by Copeland, Slayde
	07:04			REBOUND (OFF) by Lowhorn, Caleb
	07:02			MISSED LAYUP by Lowhorn, Caleb
	07:02			REBOUND (OFF) by Lowhorn, Caleb
	06:58			MISSED LAYUP by Lowhorn, Caleb
	06:58			REBOUND (OFF) by Lowhorn, Caleb
FOUL by Askew, Corey (P1T6)	06:55	13-13	T 3	GOOD! FT SHOT by Lowhorn, Caleb
	06:55	13-14	V 1	GOOD! FT SHOT by Lowhorn, Caleb
GOOD! JUMPER by Shropshire, Slate	06:43	15-14	H 1	
	06:19			MISSED LAYUP by Amonett, Zach
	06:19			REBOUND (OFF) by Lowhorn, Caleb
	06:17	15-16	V 1	GOOD! LAYUP by Lowhorn, Caleb [PNT]
GOOD! FT SHOT by Shropshire, Slate	05:56	16-16	T 4	FOUL by Lowhorn, Caleb (P1T2)
MISSED FT SHOT by Shropshire, Slate	05:56			
REBOUND (OFF) by Workman, Kenneth	05:56			
SUB IN: Workman, Kenneth	05:56			
SUB OUT: Coggins, Paxton	05:56			
TURNOVR by Workman, Kenneth	05:52			
DEDOUND (DEE) I OL II OLI	05:51			STEAL by Wattenbarger, Hunter
REBOUND (DEF) by Shropshire, Slate	05:48	40.44		MISSED LAYUP by Wattenbarger, Hunter
GOOD! JUMPER by Johnson, Lucas	05:38	18-16	H 2	
	05:25			MISSED 3 PTR by Amonett, Zach
	05:25	40.40		REBOUND (OFF) by Lowhorn, Caleb
COOR 2 PTP by Aslam Carry	05:20	18-18	T 5	GOOD! LAYUP by Lowhorn, Caleb [PNT]
GOOD! 3 PTR by Askew, Corey	05:05	21-18	H 3	
ASSIST by Green, Hayden	05:05	04.00		00001141/10114
MICCED HIMDED by Asham Caran	04:30	21-20	H 1	GOOD! LAYUP by Amonett, Zach [PNT]
MISSED JUMPER by Askew, Corey	04:13	21 21	т /	REBOUND (DEF) by Copeland, Slayde
FOUL by Workman, Kenneth (P2T7)	03:55	21-21	T 6	GOOD! FT SHOT by Amonett, Zach
CUR IN Codell Chart	03:55	21-22	V 1	GOOD! FT SHOT by Amonett, Zach
SUB IN : Odell, Shaydan	03:55			
SUB IN : Coggins, Paxton	03:55			
SUB OUT: Workman, Kenneth	03:55			
SUB OUT: Shropshire, Slate	03:55			DLOCK by Wattonbarger Hunter
MISSED LAYUP by Odell, Shaydan	03:43			BLOCK by Wattenbarger, Hunter
	03:40	21 24	V/ 2	REBOUND (DEF) by Amonett, Zach
COOD HIMDED by Johnson Lives	03:37	21-24	V 3	GOOD! LAYUP by Amonett, Zach [FB/PNT]
GOOD! JUMPER by Johnson, Lucas	03:24	23-24	V 1	MICCED I AVIID by Amagin att. 71-
	03:17			MISSED LAYUP by Amonett, Zach
	03:17	22.27	V/ 2	REBOUND (OFF) by Copeland, Slayde
MICCED 2 DTD by Johnson Lyans	03:14	23-26	V 3	GOOD! LAYUP by Copeland, Slayde [PNT]
MISSED 3 PTR by Johnson, Lucas	03:03	22.22	١, ٢	REBOUND (DEF) by Copeland, Slayde
COODI IIIMDED by Odall Character	02:52	23-28	V 5	GOOD! LAYUP by Amonett, Zach [PNT]
GOOD! JUMPER by Odell, Shaydan	02:30	25-28	V 3	MICCED 2 DTD by Americant 71
REBOUND (DEF) by Green, Hayden	01:54			MISSED 3 PTR by Amonett, Zach
TURNOVR by Green, Hayden	01:47	25.22	١, ٢	COODI I AVIID by A A ++ AAVII FDATI
MICCED 2 DTD box laborates 1	01:38	25-30	V 5	GOOD! LAYUP by Amonett, Will [PNT]
MISSED 3 PTR by Johnson, Lucas	01:22			

Pickett Co. vs Cosby 3/17/21 4:00 PM at Murfreesboro, TN (Murphy Center) 2nd PERI OD Play-by-Play (Page 2)

HOME TEAM: Cosby	Time	Score	Margin	VISITORS: Pickett Co.
	01:22			REBOUND (DEF) by Amonett, Zach
FOUL by Askew, Corey (P2T8)	01:13	25-31	V 6	GOOD! FT SHOT by Amonett, Zach
•	01:13	25-32	V 7	GOOD! FT SHOT by Amonett, Zach
SUB IN: Cline, Logan	01:13			
SUB OUT: Askew, Corey	01:13			
GOOD! LAYUP by Odell, Shaydan [PNT]	01:00	27-32	V 5	
REBOUND (DEF) by Green, Hayden	00:36			MISSED JUMPER by Amonett, Zach
GOOD! JUMPER by Green, Hayden [PNT]	00:29	29-32	V 3	
MISSED FT SHOT by Green, Hayden	00:29			FOUL by Amonett, Will (P1T3)
REBOUND (OFF) by (TEAM)	00:29			
SUB IN: Shropshire, Slate	00:29			
SUB OUT: Coggins, Paxton	00:29			
SUB IN: Galler, Riley	00:28			
SUB IN: Coggins, Paxton	00:28			
SUB OUT: Cline, Logan	00:28			
SUB OUT: Shropshire, Slate	00:28			
MISSED JUMPER by Odell, Shaydan	00:26			REBOUND (DEF) by Amonett, Will
	00:03			TURNOVR by Amonett, Zach
STEAL by Green, Hayden	00:02			
	00:01			FOUL by Amonett, Will (P2T4)
MISSED 3 PTR by Coggins, Paxton	00:01			BLOCK by Amonett, Zach
	00:01			REBOUND (DEF) by (DEADBALL)

Pickett Co. 32, Cosby 29

	In	Off	2nd	Fast		
2nd period-only	Paint	T/O	Chance	Break	Bench	
Pickett Co.	14	2	8	2	0	Score tied - 6 times.
Cosby	4	0	0	0	10	Lead changed - 7 times.

Pickett Co. vs Cosby 3/17/21 4:00 PM at Murfreesboro, TN (Murphy Center) 3rd PERIOD Play-by-Play (Page 1)

HOME TEAM: Cosby	Time	Score	Margin	VISITORS: Pickett Co.
REBOUND (DEF) by Galler, Riley	07:47	00010	mar giri	MISSED JUMPER by Amonett, Will
GOOD! LAYUP by Green, Hayden [FB/PNT]	07:39	31-32	V 1	,
REBOUND (DEF) by Green, Hayden	07:24			MISSED JUMPER by Amonett, Zach
TURNOVR by Workman, Kenneth	07:16			•
	07:00	31-35	V 4	GOOD! 3 PTR by Amonett, Zach
MISSED LAYUP by Galler, Riley	06:29			
REBOUND (OFF) by Galler, Riley	06:29			
GOOD! LAYUP by Galler, Riley [PNT]	06:27	33-35	V 2	
	06:11	33-38	V 5	GOOD! 3 PTR by Amonett, Will
	06:11			ASSIST by Amonett, Zach
GOOD! LAYUP by Workman, Kenneth [PNT]	05:53	35-38	V 3	
ASSIST by Galler, Riley	05:53			
TIMEOUT 30sec	05:51			
	05:33			MISSED JUMPER by Amonett, Zach
	05:33			REBOUND (OFF) by Amonett, Zach
	05:29			MISSED LAYUP by Amonett, Zach
	05:29			REBOUND (OFF) by Amonett, Zach
BLOCK by Galler, Riley	05:25			MISSED JUMPER by Amonett, Zach
50.00 (0.474)	05:23			REBOUND (OFF) by Copeland, Slayde
FOUL by Green, Hayden (P1T1)	05:19			MICOED HIMBER I WALL I
REBOUND (DEF) by Odell, Shaydan	04:55			MISSED JUMPER by Wattenbarger, Hunter
MISSED LAYUP by Shropshire, Slate	04:39			
REBOUND (OFF) by (TEAM)	04:39	27.20	V/ 4	
GOOD! JUMPER by Green, Hayden	04:33	37-38	V 1	COOD! !!!MDED by Mattanbarger !!unter
COOD I AVUD by Odell Chayden [DNT]	04:17	37-40	V 3	GOOD! JUMPER by Wattenbarger, Hunter
GOOD! LAYUP by Odell, Shaydan [PNT]	03:48	39-40	V 1	
ASSIST by Green, Hayden FOUL by Odell, Shaydan (P1T2)	03:48			MISSED FT SHOT by Wattenbarger, Hunter
FOOL by Odell, Shaydan (F112)	03:32 03:32			REBOUND (OFF) by (DEADBALL)
REBOUND (DEF) by Odell, Shaydan	03:32			MISSED FT SHOT by Wattenbarger, Hunter
SUB IN: Odell, Shaydan	03:32			WISSED FT SHOT by Watterbarger, Fluitter
SUB OUT: Workman, Kenneth	03:32			
30B 001. Workman, Renneth	03:32			FOUL by Wattenbarger, Hunter (P2T1)
MISSED JUMPER by Green, Hayden	03:24			REBOUND (DEF) by Wattenbarger, Hunter
BLOCK by Johnson, Lucas	02:52			MISSED JUMPER by Amonett, Zach
BEOOK By Somison, Edeas	02:50			REBOUND (OFF) by Lowhorn, Caleb
	02:48	39-43	V 4	GOOD! 3 PTR by Amonett, Will
	02:48			ASSIST by Lowhorn, Caleb
GOOD! JUMPER by Johnson, Lucas	02:31	41-43	V 2	ay zammam, canaa
.,,	02:14	41-46	V 5	GOOD! 3 PTR by Amonett, Will
	02:14			ASSIST by Lowhorn, Caleb
TURNOVR by Odell, Shaydan	02:02			, , , , , , , , , , , , , , , , , , , ,
	02:01			STEAL by Amonett, Will
	01:56			TURNOVR by Amonett, Zach
SUB IN: Askew, Corey	01:56			•
SUB OUT: Coggins, Paxton	01:56			
GOOD! 3 PTR by Green, Hayden	01:41	44-46	V 2	
FOUL by Odell, Shaydan (P2T3)	01:25	44-47	V 3	GOOD! FT SHOT by Wattenbarger, Hunter
REBOUND (DEF) by Workman, Kenneth	01:25			MISSED FT SHOT by Wattenbarger, Hunter
SUB IN: Workman, Kenneth	01:25			
SUB OUT: Odell, Shaydan	01:25			
MISSED 3 PTR by Johnson, Lucas	01:18			
REBOUND (OFF) by Galler, Riley	01:18			
MISSED JUMPER by Johnson, Lucas	01:02			REBOUND (DEF) by Wattenbarger, Hunter
FOUL by Green, Hayden (P2T4)	00:38			
REBOUND (DEF) by Green, Hayden	00:01			MISSED JUMPER by Wattenbarger, Hunter

Pickett Co. vs Cosby 3/17/21 4:00 PM at Murfreesboro, TN (Murphy Center) 3rd PERIOD Play-by-Play (Page 2)

HOME TEAM: Cosby

Time Score Margin VISITORS: Pickett Co.

Pickett Co. 47, Cosby 44

	In	Off	2nd	Fast		
3rd period-only	Paint	T/O	Chance	Break	Bench	
Pickett Co.	0	3	3	0	0	Score tied - 0 times.
Cosby	8	3	4	2	2	Lead changed - 0 times.

Pickett Co. vs Cosby 3/17/21 4:00 PM at Murfreesboro, TN (Murphy Center) 4th PERIOD Play-by-Play (Page 1)

HOME TEAM: Cosby	Time	Score	Margin	VISITORS: Pickett Co.
MISSED JUMPER by Johnson, Lucas	07:45	20010		REBOUND (DEF) by Wattenbarger, Hunter
FOUL by Green, Hayden (P3T5)	07:25			, , , , , , , , , , , , , , , , , , , ,
REBOUND (DEF) by Galler, Riley	06:49			MISSED 3 PTR by Amonett, Zach
MISSED JUMPER by Johnson, Lucas	06:48			REBOUND (DEF) by Copeland, Slayde
, and the second	05:53			MISSED 3 PTR by Amonett, Zach
	05:53			REBOUND (OFF) by Amonett, Zach
	05:50			FOUL by Amonett, Zach (P1T2)
	05:50			TURNOVR by Amonett, Zach
	05:34			FOUL by Wattenbarger, Hunter (P3T3)
SUB IN: Askew, Corey	05:34			
SUB OUT: Workman, Kenneth	05:34			
GOOD! LAYUP by Galler, Riley [PNT]	05:19	46-47	V 1	
GOOD! FT SHOT by Galler, Riley	05:19	47-47	T 7	FOUL by Copeland, Slayde (P1T4)
TIMEOUT TEAM	05:19			, , ,
	05:07	47-49	V 2	GOOD! LAYUP by Copeland, Slayde [PNT]
	05:07			ASSIST by Wattenbarger, Hunter
	04:46			FOUL by Copeland, Slayde (P2T5)
MISSED LAYUP by Green, Hayden	04:42			REBOUND (DEF) by Wattenbarger, Hunter
FOUL by Askew, Corey (P3T6)	04:40			· / J
SUB IN : Shropshire, Slate	04:40			
SUB OUT: Coggins, Paxton	04:40			
	04:17			TURNOVR by Copeland, Slayde
STEAL by Green, Hayden	04:15			· · · · · · · · · · · · · · · · · · ·
TURNOVR by Shropshire, Slate	03:59			
	03:30	47-52	V 5	GOOD! 3 PTR by Amonett, Zach
	03:30			ASSIST by Amonett, Will
	03:26			TIMEOUT TEAM
GOOD! LAYUP by Galler, Riley [PNT]	03:08	49-52	V 3	
eeest street by earler, things [t. tt.]	02:46	49-55	V 6	GOOD! 3 PTR by Amonett, Will
	02:46	.,		ASSIST by Wattenbarger, Hunter
MISSED 3 PTR by Coggins, Paxton	02:29			risers by watterisarger, wanter
REBOUND (OFF) by Askew, Corey	02:29			
MISSED LAYUP by Askew, Corey	02:25			BLOCK by Copeland, Slayde
misses since symmetry	02:24			REBOUND (DEF) by Copeland, Slayde
FOUL by Askew, Corey (P4T7)	01:53			MISSED FT SHOT by Amonett, Will
REBOUND (DEF) by Johnson, Lucas	01:53			,
SUB IN : Coggins, Paxton	01:53			
SUB IN: Workman, Kenneth	01:53			
SUB OUT: Askew, Corey	01:53			
SUB OUT: Shropshire, Slate	01:53			
MISSED LAYUP by Johnson, Lucas	01:45			BLOCK by Wattenbarger, Hunter
1919 L. C. Dy John John Luddo	01:44			REBOUND (DEF) by Wattenbarger, Hunter
	01:01	49-57	V 8	GOOD! LAYUP by Copeland, Slayde [PNT]
	01:01			ASSIST by Wattenbarger, Heath
MISSED 3 PTR by Johnson, Lucas	00:54			REBOUND (DEF) by Amonett, Will
FOUL by Galler, Riley (P3T8)	00:46			MISSED FT SHOT by Amonett, Zach
REBOUND (DEF) by Johnson, Lucas	00:46			January Edon
GOOD! LAYUP by Johnson, Lucas [FB/PNT]	00:40	51-57	V 6	
TIMEOUT 30sec	00:38			
FOUL by Workman, Kenneth (P3T9)	00:37	51-58	V 7	GOOD! FT SHOT by Amonett, Zach
J	00:37	51-59	V 8	GOOD! FT SHOT by Amonett, Zach
MISSED 3 PTR by Johnson, Lucas	00:34	0.07		REBOUND (DEF) by (TEAM)
	00:26	51-61	V 10	GOOD! LAYUP by Wattenbarger, Hunter [FB
	00:26	2. 3.		ASSIST by Copeland, Slayde
SUB IN: Shropshire, Slate	00:26			SUB IN : Reagan, John Parker
SUB OUT: Coggins, Paxton	00:26			SUB OUT: Lowhorn, Caleb
FOUL by Johnson, Lucas (P1T10)	00:24			335 33 Lownorm, outob
. 111 25 355511, 20005 (1 1110)	00:24			SUB IN: Lowhorn, Caleb
	00:24			SUB OUT: Reagan, John Parker
GOOD! LAYUP by Johnson, Lucas [FB/PNT]	00:24	53-61	V 8	335 331. Rougan, John Farkor
COOD. Errior by Johnson, Eddas [1 D/1111]	00.10	00 01	v U	

Pickett Co. vs Cosby 3/17/21 4:00 PM at Murfreesboro, TN (Murphy Center) 4th PERIOD Play-by-Play (Page 2)

HOME TEAM: Cosby	Time	Score	Margin	VISITORS: Pickett Co.
TIMEOUT TEAM	00:18			
FOUL by Johnson, Lucas (P2T11)	00:17	53-62	V 9	GOOD! FT SHOT by Amonett, Zach
•	00:17	53-63	V 10	GOOD! FT SHOT by Amonett, Zach
GOOD! 3 PTR by Green, Hayden [FB]	00:10	56-63	V 7	
ASSIST by Johnson, Lucas	00:10			

Pickett Co. 63, Cosby 56

	In	Off	2nd	Fast		
4th period-only	Paint	T/O	Chance	Break	Bench	
Pickett Co.	6	3	0	2	0	Score tied - 1 time.
Cosby	8	3	0	7	0	Lead changed - 0 times.

Official Basketball Box Score -- Thru 1st Period Pickett Co. vs Cosby 3/17/21 4:00 PM at Murfreesboro, TN (Murphy Center)

Pickett Co. 10 • 22-8

			Total	3-Ptr		Reb	oun	ds .							
##	Player		FG-FGA	FG-FGA	FT-FTA	Off	Def	Tot	PF	TP	Α	TO	Blk	Stl	Min
01	Copeland, Slayde	*	0-0	0-0	0-0	0	1	1	0	0	Ο	0	0	0	6
03	Amonett, Will	*	1-1	0-0	0-0	0	1	1	0	2	1	1	0	0	8
15	Amonett, Zach	*	3-9	1-1	0-0	2	Ο	2	0	7	0	0	0	1	8
23	Lowhorn, Caleb	*	0-0	0-0	0-0	1	1	2	0	0	0	0	0	0	8
34	Wattenbarger, Hunter	*	0-4	0-1	1-2	0	2	2	0	1	0	0	0	0	8
35	Wattenbarger, Heath		0-1	0-0	0-0	1	0	1	0	0	0	0	0	0	1
	Team					1	0	1							
	Totals		4-15	1-2	1-2	5	5	10	0	10	1	1	0	1	-

 1st - FG %:
 4-15
 26.7%
 Game:
 4-15
 26.7%

 3FG %:
 1-2
 50.0%
 1-2
 50.0%

 FT %:
 1-2
 50.0%
 1-2
 50.0%

Deadball Rebounds 1

Cosby 11 • 15-14

			Total	3-Ptr		Reb	oun	ds							
##	Player		FG-FGA	FG-FGA	FT-FTA	Off I	Def	Tot	PF	TP	Α	TO	Blk	Stl	Min
03	Johnson, Lucas	*	1-5	0-2	0-0	0	3	3	0	2	2	Ο	0	0	8
05	Workman, Kenneth	*	0-2	0-1	0-0	0	1	1	1	0	0	0	0	0	5
13	Coggins, Paxton	*	0-0	0-0	0-0	0	Ο	0	1	0	0	0	0	0	7
24	Green, Hayden	*	1-1	1-1	0-0	0	0	0	0	3	0	1	0	0	8
30	Askew, Corey		0-1	0-1	0-0	0	0	0	0	0	0	1	0	0	4
33	Galler, Riley	*	3-4	0-0	0-0	3	2	5	1	6	0	0	0	0	7
	Team					0	0	0							
	Totals		5-13	1-5	0-0	3	6	9	3	11	2	2	0	0	-

1st - FG %: 5-13 38.5% Game: 5-13 38.5% 3FG %: 1-5 20.0% 1-5 20.0% FT %: 0-0 0.0% 0-0 0.0% Deadball Rebounds 0

Officials:

Technical fouls: Pickett Co.-None. Cosby-None.

Attendance:

Score by periods	1st	2nd	3rd	4th	Total
Pickett Co.	10	0	0	0	10
Cosby	11	0	0	0	11

Off Fast In 2nd Points Paint T/O Chance Break Bench **PICKETT** 5 3 2 0 6 **COSBY** 2 4 0 0 8

Last FG - PICKETT 1st-00:53, COSBY 1st-00:20. Largest lead - PICKETT by 2 1st-00:53, COSBY by 8 1st-03:30. PICKETT led for 00:33. COSBY led for 28:37. Game was tied for -5:-26. Score tied - 0 times. Lead changed - 2 times. Official Basketball Box Score -- Thru 2nd Period Pickett Co. vs Cosby 3/17/21 4:00 PM at Murfreesboro, TN (Murphy Center)

Pickett Co. 32 • 22-8

			Total	3-Ptr		Rek	oour	ids į							
##	Player		FG-FGA	FG-FGA	FT-FTA	Off	Def	Tot	PF	TP	Α	TO	Blk	Stl	Min
01	Copeland, Slayde	*	1-2	0-0	0-0	1	4	5	0	2	0	0	0	0	14
03	Amonett, Will	*	2-2	0-0	0-0	0	2	2	2	4	1	1	0	0	16
15	Amonett, Zach	*	6-17	1-3	4-4	2	2	4	0	17	0	1	1	1	16
23	Lowhorn, Caleb	*	2-4	0-0	2-2	6	1	7	1	6	0	0	0	0	16
34	Wattenbarger, Hunter	*	0-5	0-1	3-4	0	2	2	1	3	0	0	1	1	16
35	Wattenbarger, Heath		0-1	0-0	0-0	1	0	1	0	0	0	0	0	0	1
	Team					1	1	2							
	Totals		11-31	1-4	9-10	11	12	23	4	32	1	2	2	2	_

1st - FG %: 4-15 26.7% 2nd: 7-16 43.8% Game: 11-31 35.5% 3FG %: 1-2 50.0% 0-2 0.0% 1-4 25.0% FT %: 1-2 50.0% 8-8 100.0% 9-10 90.0% Deadball Rebounds 1,1

Cosby 29 • 15-14

			Total	3-Ptr		Reb	oun	ds							
##	Player		FG-FGA	FG-FGA	FT-FTA	Off I	Def	Tot	PF	TP	Α	TO	Blk	Stl	Min
00	Odell, Shaydan		2-4	0-0	0-0	0	0	0	0	4	0	0	0	0	3
01	Shropshire, Slate		1-1	0-0	1-2	0	1	1	1	3	0	0	0	0	4
03	Johnson, Lucas	*	3-10	0-4	2-2	0	3	3	0	8	2	0	0	0	16
05	Workman, Kenneth	*	0-2	0-1	0-0	1	1	2	2	0	0	1	0	0	7
13	Coggins, Paxton	*	0-1	0-1	0-0	0	0	0	1	0	0	0	0	0	12
21	Cline, Logan		0-0	0-0	0-0	0	0	0	0	0	0	0	0	0	0+
24	Green, Hayden	*	2-2	1-1	0-1	0	2	2	0	5	1	2	0	1	16
30	Askew, Corey		1-3	1-2	0-0	0	0	0	2	3	0	1	0	0	11
33	Galler, Riley	*	3-4	0-0	0-0	3	2	5	2	6	0	0	0	0	8
	Team					1	0	1							
	Totals		12-27	2-9	3-5	5	9	14	8	29	3	4	0	1	_

1st - FG %: 5-13 38.5% 2nd: 7-14 50.0% Game: 12-27 44.4% 3FG %: 1-5 20.0% 1-4 25.0% 2-9 22.2% FT %: 0-0 0.0% 3-5 60.0% 3-5 60.0%

Deadball Rebounds 0

Officials:

Technical fouls: Pickett Co.-None. Cosby-None. Attendance:

Score by periods	1st	2nd	3rd	4th	Total
Pickett Co.	10	22	0	0	32
Cosby	11	18	0	0	29

Last FG - PICKETT 2nd-01:38, COSBY 2nd-00:29. Largest lead - PICKETT by 7 2nd-01:13, COSBY by 8 1st-03:30. PICKETT led for 21:13. COSBY led for 07:24. Game was tied for -4:-53.

In Off 2nd Fast Points Paint T/O Chance Break Bench **PICKETT** 20 7 11 4 0 0 10 COSBY 12 2 4

> Score tied - 6 times. Lead changed - 9 times.

Official Basketball Box Score -- Thru 3rd Period Pickett Co. vs Cosby 3/17/21 4:00 PM at Murfreesboro, TN (Murphy Center)

Pickett Co. 47 • 22-8

			Total	3-Ptr		Rek	ooun	ds							
##	Player		FG-FGA	FG-FGA	FT-FTA	Off	Def	Tot	PF	TP	Α	TO	Blk	Stl	Min
01	Copeland, Slayde	*	1-2	0-0	0-0	2	4	6	0	2	Ο	0	0	Ο	22
03	Amonett, Will	*	5-6	3-3	0-0	0	2	2	2	13	1	1	0	1	24
15	Amonett, Zach	*	7-23	2-4	4-4	4	2	6	0	20	1	2	1	1	24
23	Lowhorn, Caleb	*	2-4	0-0	2-2	7	1	8	1	6	2	0	0	0	24
34	Wattenbarger, Hunter	*	1-8	0-1	4-8	0	4	4	2	6	0	0	1	1	24
35	Wattenbarger, Heath		0-1	0-0	0-0	1	0	1	0	0	0	0	0	0	1
	Team					1	1	2							
	Totals		16-44	5-8	10-14	15	14	29	5	47	4	3	2	3	-

1st - FG %: 4-15 26.7% 2nd: 7-16 43.8% 3rd: 5-13 38.5% Game: 16-44 36.4% 3FG %: 1-2 FT %: 1-2 50.0% 0-2 0.0% 4-4 100.0% 5-8 62.5% 50.0% 8-8 100.0% 1-4 25.0% 10-14 71.4% Deadball Rebounds 2,1

Deadball Rebounds 0

Cosby 44 • 15-14

		Total	3-Ptr		Rek	ooun	ids							
##	Player	FG-FGA	FG-FGA	FT-FTA	Off	Def	Tot	PF	TP	Α	TO	Blk	Stl	Min
00	Odell, Shaydan	3-5	0-0	0-0	0	2	2	2	6	0	1	0	0	6
01	Shropshire, Slate	1-2	0-0	1-2	0	1	1	1	3	0	0	0	0	4
03	Johnson, Lucas *	4-13	0-5	2-2	0	3	3	0	10	2	0	1	0	24
05	Workman, Kenneth *	1-3	0-1	0-0	1	2	3	2	2	0	2	0	0	13
13	Coggins, Paxton *	0-1	0-1	0-0	0	0	0	1	0	0	0	0	0	18
21	Cline, Logan	0-0	0-0	0-0	0	0	0	0	0	0	0	0	0	0+
24	Green, Hayden *	5-6	2-2	0-1	0	4	4	2	12	2	2	0	1	24
30	Askew, Corey	1-3	1-2	0-0	0	0	0	2	3	0	1	0	0	13
33	Galler, Riley *	4-6	0-0	0-0	5	3	8	2	8	1	0	1	0	16
	Team				2	0	2							
	Totals	19-39	3-11	3-5	8	15	23	12	44	5	6	2	1	_

1st - FG %:	5-13	38.5%	2nd:	7-14	50.0%	3rd:	7-12	58.3%	Game: 19-39	48.7%
3FG %:	1-5	20.0%		1-4	25.0%		1-2	50.0%	3-11	27.3%
FT %:	0-0	0.0%		3-5	60.0%		0-0	0.0%	3-5	60.0%

Officials:

Technical fouls: Pickett Co.-None. Cosby-None. Attendance:

Score by periods	1st	2nd	3rd	4th	Total
Pickett Co.	10	22	15	0	47
Cosby	11	18	15	0	44

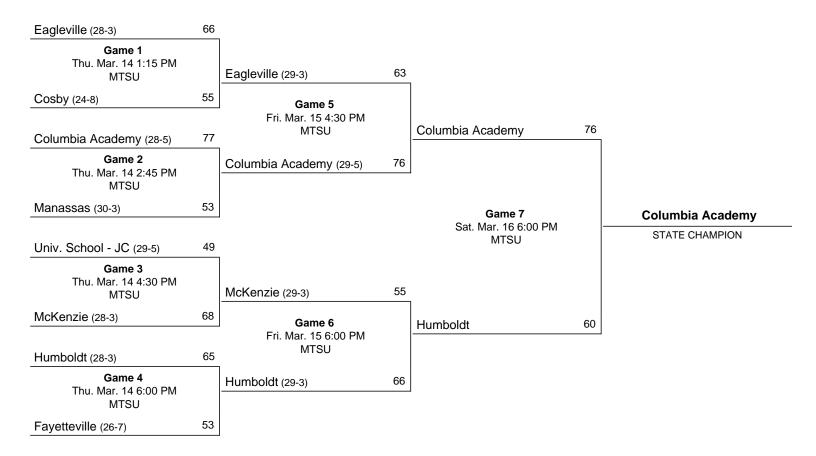
In Off 2nd Fast Points Paint T/O Chance Break Bench **PICKETT** 20 10 14 0 4 2 12 **COSBY** 20 5 8

Last FG - PICKETT 3rd-02:14, COSBY 3rd-01:41. Largest lead - PICKETT by 7 2nd-01:13, COSBY by 8 1st-03:30. PICKETT led for 21:13. COSBY led for 07:24. Game was tied for -4:-53. Score tied - 6 times. Lead changed - 9 times.

2019 Class A State Boys' Basketball Tournament



March 13 - March 16, 2019 - MTSU - Murphy Center





Official Basketball Box Score -- Game Totals -- Final Statistics



Cosby vs Eagleville 03/14/19 1:15 p.m. at Murfreesboro, Tenn. (Murphy Center)

Cosby 55 • 24-9

			Total	3-Ptr		Rebounds									
##	Player		FG-FGA	FG-FGA	FT-FTA	Off	Def	Tot	PF	TP	Α	ТО	Blk	StI	Min
03	Johnson, Trey	*	4-12	2-9	0-0	0	3	3	1	10	3	0	0	2	27
13	McKeehan, Austin	*	5-13	0-0	2-4	2	8	10	5	12	1	0	1	1	24
22	Shaffer, Braden	*	5-11	4-9	0-0	1	5	6	2	14	3	1	1	1	32
24	Wise, Jeremy	*	5-15	1-7	3-4	0	3	3	3	14	2	2	0	1	32
34	Arwood, Seth	*	2-4	1-2	0-0	1	2	3	5	5	1	1	0	0	24
05	Coggins, Blake		0-1	0-1	0-0	0	0	0	0	0	0	0	0	0	7
30	Williamson, Chase		0-0	0-0	0-0	0	0	0	0	0	0	0	0	0	1
33	Galler, Riley		0-3	0-0	0-2	2	2	4	3	0	0	0	0	0	13
	Team					0	0	0							
	Totals		21-59	8-28	5-10	6	23	29	19	55	10	4	2	5	160
1st	- FG %: 6-14 42.9%	2nd: 4-14	28.6%	3rd: 8-17	47.1%	4th:	3-14	. 2	21.4%	Gam	e: 21-	59	35.6%	[Deadball
	3FG %: 2-6 33.3% FT %: 1-5 20.0%	2-6 0-0	33.3% 0.0%	4-11 2-3	36.4% 66.7%		0-5 2-2		0.0%		8-2 5-1		28.6% 50.0%	R	ebounds 2

Eagleville 66 • 29-3

			Total	3-Ptr		Rel	boun	ds ˌ							
##	Player		FG-FGA	FG-FGA	FT-FTA	Off	Def	Tot	PF	TP	Α	ТО	Blk	Stl	Min
03	McClaran, Ryley	*	11-18	1-4	3-5	1	5	6	0	26	3	0	0	0	32
10	Kelley, Bryson	*	0-1	0-1	0-0	0	2	2	1	0	2	3	0	0	15
12	Cobb, Ethan	*	2-3	0-0	2-4	3	5	8	4	6	2	1	1	0	21
23	Davenport, Jordan	*	1-5	0-3	0-0	0	4	4	0	2	0	2	0	0	27
33	Stoudemire, D.	*	8-18	2-5	11-13	0	6	6	4	29	2	5	1	0	31
13	Parish, Luke		1-1	0-0	0-0	1	3	4	0	2	0	0	0	0	11
15	Robinson, Vari		0-2	0-2	1-2	1	4	5	3	1	0	0	0	1	17
22	Brown, Caleb		0-0	0-0	0-0	0	0	0	0	0	1	0	0	0	5
24	Martin, Tyler		0-0	0-0	0-0	0	0	0	0	0	0	0	0	0	1
	Team					1	6	7							
	Totals		23-48	3-15	17-24	7	35	42	12	66	10	11	2	1	160
1:	st - FG %: 7-16 43.8% 3FG %: 2-6 33.3% FT %: 2-2 100.0%	2nd: 5-12 0-3 0-0	41.7% 0.0% 0.0%	3rd: 6-10 1-3 4-5	60.0% 33.3% 80.0%	4th:	5-10 0-3 11-1		50.0% 0.0% 64.7%	Gam	e: 23- 3-1 17-	15	47.9% 20.0% 70.8%		Deadball Rebounds 3

Officials: Nathan Daugherty, Randall French, Kevin Stamper Technical fouls: Cosby-McKeehan, Austin. Eagleville-None. Attendance:

Score by periods	1st	2nd	3rd	4th	Total
Cosby	15	10	22	8	55
Eagleville	18	10	17	21	66





Cosby vs Eagleville 03/14/19 1:15 p.m. at Murfreesboro, Tenn. (Murphy Center) 1st PERIOD Play-by-Play (Page 1)

HOME TEAM: Eagleville	Time	Score	Margin	VISITORS: Cosby
REBOUND (DEF) by McClaran, Ryley	07:47	00010	mar giii	MISSED 3 PTR by Shaffer, Braden
MISSED JUMPER by Stoudemire, D.	07:23			Wildelb of Titaly Chailor, Bradon
REBOUND (OFF) by Cobb, Ethan	07:23			
GOOD! 3 PTR by Stoudemire, D.	07:23	3-0	H 3	
ASSIST by Cobb, Ethan	07:18	0 0	110	
REBOUND (DEF) by Stoudemire, D.	06:59			MISSED 3 PTR by Wise, Jeremy
GOOD! LAYUP by McClaran, Ryley [PNT]	06:50	5-0	H 5	WIGGED 31 TK by Wise, Jeremy
BLOCK by Cobb, Ethan	06:34	5-0	113	MISSED ILIMDED by McKachan Austin
REBOUND (DEF) by Kelley, Bryson	06:34			MISSED JUMPER by McKeehan, Austin
GOOD! 3 PTR by McClaran, Ryley	06:32	8-0	H 8	
GOOD! 3 FTR by McClaran, Ryley		0-0	ПО	TIMEOUT 30sec
DEPOLIND (DEE) by Stoudomire D	06:26			
REBOUND (DEF) by Stoudemire, D.	06:04			MISSED 3 PTR by Johnson, Trey
MISSED JUMPER by Stoudemire, D.	05:55			REBOUND (DEF) by McKeehan, Austin
COODI I AVUD by MaClarea Dulay [DNT]	05:50	40.0	1140	TURNOVR by Shaffer, Braden
GOOD! LAYUP by McClaran, Ryley [PNT]	05:40	10-0	H 10	
ASSIST by Stoudemire, D.	05:40	40.0		000DL0 DTD 01 " D
MICOED LAY/UD L. M. OL D. L.	05:20	10-3	H 7	GOOD! 3 PTR by Shaffer, Braden
MISSED LAYUP by McClaran, Ryley	05:08	40.5		REBOUND (DEF) by Arwood, Seth
	05:03	10-5	H 5	GOOD! JUMPER by Johnson, Trey
	05:03			ASSIST by Shaffer, Braden
MISSED LAYUP by McClaran, Ryley	04:39			
REBOUND (OFF) by McClaran, Ryley	04:39			
GOOD! LAYUP by McClaran, Ryley [PNT]	04:36	12-5	H 7	
	04:20	12-8	H 4	GOOD! 3 PTR by Johnson, Trey
TURNOVR by Kelley, Bryson	04:01			
	03:58			STEAL by Johnson, Trey
REBOUND (DEF) by Davenport, Jordan	03:57			MISSED LAYUP by Johnson, Trey
MISSED 3 PTR by Kelley, Bryson	03:50			REBOUND (DEF) by Shaffer, Braden
REBOUND (DEF) by Davenport, Jordan	03:42			MISSED LAYUP by McKeehan, Austin
MISSED 3 PTR by Stoudemire, D.	03:24			
REBOUND (OFF) by Cobb, Ethan	03:24			
GOOD! TIP-IN by Cobb, Ethan [PNT]	03:20	14-8	H 6	
REBOUND (DEF) by Stoudemire, D.	03:02			MISSED 3 PTR by Johnson, Trey
GOOD! JUMPER by McClaran, Ryley [PNT]	02:47	16-8	H 8	
	02:31			TURNOVR by Wise, Jeremy
	02:31			SUB IN: Galler, Riley
	02:31			SUB OUT: Arwood, Seth
	02:21			FOUL by Wise, Jeremy (P1T1)
	02:19			FOUL by Galler, Riley (P1T2)
MISSED JUMPER by Stoudemire, D.	02:19			BLOCK by McKeehan, Austin
, i	02:18			REBOUND (DEF) by Johnson, Trey
FOUL by Cobb, Ethan (P1T1)	02:10			MISSED FT SHOT by Galler, Riley
	02:10			REBOUND (OFF) by (DEADBALL)
REBOUND (DEF) by Stoudemire, D.	02:10			MISSED FT SHOT by Galler, Riley
SUB IN : Brown, Caleb	02:10			• • • •
SUB OUT: Kelley, Bryson	02:10			
TURNOVR by Stoudemire, D.	01:59			
REBOUND (DEF) by Cobb, Ethan	01:27			MISSED LAYUP by McKeehan, Austin
MISSED 3 PTR by Davenport, Jordan	01:20			REBOUND (DEF) by Wise, Jeremy
FOUL by Cobb, Ethan (P2T2)	01:10	16-9	H 7	GOOD! FT SHOT by McKeehan, Austin
REBOUND (DEF) by (TEAM)	01:10			MISSED FT SHOT by McKeehan, Austin
SUB IN : Martin, Tyler	01:10			
SUB OUT: Cobb, Ethan	01:10			
GOOD! FT SHOT by Stoudemire, D.	00:59	17-9	H 8	FOUL by McKeehan, Austin (P1T3)
GOOD! FT SHOT by Stoudemire, D.	00:59	18-9	H 9	
SUB IN : Robinson, Vari	00:59			
SUB OUT: Davenport, Jordan	00:59			
COD COT. Davenport, voluan	00:39	18-11	H 7	GOOD! LAYUP by Wise, Jeremy [PNT]
FOUL by Robinson, Vari (P1T3)	00:46	10.11	117	MISSED FT SHOT by Wise, Jeremy
1 COL by Robinson, van (1 110)	00:46			REBOUND (OFF) by McKeehan, Austin
	00.40			TEDOOND (OFF) by Monechall, Austill





Cosby vs Eagleville 03/14/19 1:15 p.m. at Murfreesboro, Tenn. (Murphy Center) 1st PERIOD Play-by-Play (Page 2)

HOME TEAM: Eagleville	Time	Score	Margin	VISITORS: Cosby
	00:43	18-13	H 5	GOOD! JUMPER by McKeehan, Austin [PNT]
MISSED 3 PTR by Stoudemire, D.	00:13			REBOUND (DEF) by Galler, Riley
	00:05	18-15	H 3	GOOD! LAYUP by McKeehan, Austin [FB/PNT]
	00:05			ASSIST by Shaffer, Braden

Eagleville 18, Cosby 15

	In	Off	2nd	Fast		
1st period-only	Paint	T/O	Chance	Break	Bench	
Cosby	6	0	2	2	0	Score tied - 0 times.
Eagleville	10	2	7	0	0	Lead changed - 0 times.





Cosby vs Eagleville 03/14/19 1:15 p.m. at Murfreesboro, Tenn. (Murphy Center) 2nd PERIOD Play-by-Play (Page 1)

HOME TEAM: Eagleville Time	HOME TEAM E. I. III.				VIOLED DO COLL
SUB OUT. Avecod. Seth SUB	HOME TEAM: Eagleville	Time	Score	Margin	
SUB OUT: Cobe, Ehan	SUB IN : Martin, Tyler				SUB IN : Galler, Riley
SUB OUT: Davergoof, Joodson SUB N: Coggins, Blake	SUB IN: Robinson, Vari	08:00			SUB OUT: Arwood, Seth
SUB IN Partin, Like 07:53 SUB IN Coggins, Blake	SUB OUT: Cobb, Ethan	08:00			
SUB OUT: Martin, Tyler	SUB OUT: Davenport, Jordan	08:00			
MISSED JUMPER by Stoudemire, D. 07:51 REBOUND (DEF) by McKeehan, Austin 07:42 MISSED JUMPER 07:40 SUB IN: J	SUB IN: Parish, Luke	07:53			SUB IN : Coggins, Blake
REBOUND (DEF) by Robinson, Vari 07-40 07-40 07-40 07-40 07-40 07-40 07-40 07-40 07-40 07-40 07-40 07-40 07-40 07-40 07-40 07-40 07-40 07-40 07-40 SUBIN: Awwood, Selley SUB OUT. Galler, Ralley SUB OUT. Parish, Luke O6-49 06-49 06-20 07-21 18-17 19-30 06-15 06-15 06-15 06-15 06-15 06-15 06-15 06-15 06-15 06-15 06-15 06-15 06-15 06-15 06-15 06-15 06-15 06-15 06-15 06-15 06-15 06-15 06-15 06-15 06-15 06-15 06-15 06-15 06-15 06-15 06-15 06-15 06-15 06-15 06-15 06-15 06-15 06-15 06-15 06-15 06-15 06-15 06-15 06-15 06-15 06-15 06-15 06-15 06-15 06-15 06-15 06-15 06-15 06-15 06-15 06-15 06-15 06-15 06-15 06-15 06-15 06-15 06-15 06-15 06-15 06-15 06-15 06-15 06-15 06-15 06-15 06-15 06-15 06-15 06-15 06-15 06-15 06-15 06-15 06-15 06-15 06-15 06-15 06-15 06-15 06-15 06-15 06-15 06-15 06-15 06-15 06-15 06-15 06-15 06-15 06-15 06-15 06-15 06-15 06-15 06-15 06-15 06-15 06-15 06-15 06-15 06-15 06-15 06-15 06-15 06-15 06-15 06-15 06-15 06-15 06-15 06-15 06-15 06-15 06-15 06-15 06-15 06-15 06-15 06-15 06-15 06-15 06-15 06-15 06-15 06-15 06-15 06-15 06-15 06-15 06-15 06-15 06-15 06-15 06-15 06-15 06-15 06-15 06-15 06-15 06-15 06-15 06-15 06-15 06-15 06-15 06-15 06-15 06-15 06-15 06-15 06-15 06-15 06-15 06-15 06-15 06-15 06-15 06-15 06-15 06-15 06-15 06-15 06-15 06-15 06-15 06-15 06-15 06-15 06-15 06-15 06-15 06-15 06-15 06-15 06-15 06-15 06-15 06-15 06-15 06-15 06-15 06-15 06-15 06-15 06-15 06-15 06-15 06-15 06-15 06-15 06-15 06-15 06-15 06-15 06-15 06-15 06-15 06-15 06-15 06-15 06-15 06-15 06-15 06-15 06-15 06-15 06-15 06-15 06-15 06-15 06-15 06-15 06-15 06-15 06-15 06-15 06-15 06-15 06-15 06-15 06-15 06-15 06-15 06-15 06-15 06-15 06-15 06-15 06-15 06-15 06-15 06-15 06-15 06-15 06-15 06-15 06-15 06-15 06-15 06-15 06-15 06-15 06-15 06-15 06-15 06-15 06-15 06-15 06-15 06-15 06-15 06-15 06-15 06-15 06-15 06-15 06-15 0	SUB OUT: Martin, Tyler	07:53			SUB OUT: Johnson, Trey
REBOUND (DEF) by Robinson, Vari 07-40 07-40 07-40 07-40 07-40 07-40 07-40 07-40 07-40 07-40 07-40 07-40 07-40 07-40 07-40 07-40 07-40 07-40 07-40 SUBIN: Awwood, Selley SUB OUT. Galler, Ralley SUB OUT. Parish, Luke O6-49 06-49 06-20 07-21 18-17 19-30 06-15 06-15 06-15 06-15 06-15 06-15 06-15 06-15 06-15 06-15 06-15 06-15 06-15 06-15 06-15 06-15 06-15 06-15 06-15 06-15 06-15 06-15 06-15 06-15 06-15 06-15 06-15 06-15 06-15 06-15 06-15 06-15 06-15 06-15 06-15 06-15 06-15 06-15 06-15 06-15 06-15 06-15 06-15 06-15 06-15 06-15 06-15 06-15 06-15 06-15 06-15 06-15 06-15 06-15 06-15 06-15 06-15 06-15 06-15 06-15 06-15 06-15 06-15 06-15 06-15 06-15 06-15 06-15 06-15 06-15 06-15 06-15 06-15 06-15 06-15 06-15 06-15 06-15 06-15 06-15 06-15 06-15 06-15 06-15 06-15 06-15 06-15 06-15 06-15 06-15 06-15 06-15 06-15 06-15 06-15 06-15 06-15 06-15 06-15 06-15 06-15 06-15 06-15 06-15 06-15 06-15 06-15 06-15 06-15 06-15 06-15 06-15 06-15 06-15 06-15 06-15 06-15 06-15 06-15 06-15 06-15 06-15 06-15 06-15 06-15 06-15 06-15 06-15 06-15 06-15 06-15 06-15 06-15 06-15 06-15 06-15 06-15 06-15 06-15 06-15 06-15 06-15 06-15 06-15 06-15 06-15 06-15 06-15 06-15 06-15 06-15 06-15 06-15 06-15 06-15 06-15 06-15 06-15 06-15 06-15 06-15 06-15 06-15 06-15 06-15 06-15 06-15 06-15 06-15 06-15 06-15 06-15 06-15 06-15 06-15 06-15 06-15 06-15 06-15 06-15 06-15 06-15 06-15 06-15 06-15 06-15 06-15 06-15 06-15 06-15 06-15 06-15 06-15 06-15 06-15 06-15 06-15 06-15 06-15 06-15 06-15 06-15 06-15 06-15 06-15 06-15 06-15 06-15 06-15 06-15 06-15 06-15 06-15 06-15 06-15 06-15 06-15 06-15 06-15 06-15 06-15 06-15 06-15 06-15 06-15 06-15 06-15 06-15 06-15 06-15 06-15 06-15 06-15 06-15 06-15 06-15 06-15 06-15 06-15 06-15 06-15 06-15 06-15 06-15 06-15 06-15 06-15 06-15 06-15 06-15 06-15 06-15 06-15 06-15 06-15 06-15 06-15 06-15 06-15 06-15 06-15 06-15 06-15 0	MISSED JUMPER by Stoudemire, D.	07:51			REBOUND (DEF) by McKeehan, Austin
07-40		07:42			
07-40	,	07:40			
TURNOVR by Kelley, Bryson		07:40			
TURNOVR by Kelley, Bryson 07:25 18-17 H 1 GOOD! LAYUP by Wise, Jeremy [FB/PNT] 07:25 20-17 H 3 GOOD! JUMPER by Stoudemire, D. [PNT] 06:48 20:20 T 1 GOOD! AYUP by Wise, Jeremy [FB/PNT] 06:48 20:20 T 1 GOOD! AYUP by Wise, Jeremy [FB/PNT] 06:48 ASSIST by Wise, Jeremy [FB/PNT] 06:49 ASSIST by Wise, Jeremy [FB/PNT] 06:49 ASSIST by Wise, Jeremy REBOUND (DEF) by McKeehan, Austin REBOUND (DEF) by Fairsh, Luke PNT] 05:26 22-22 T 2 MISSED 3 PTR by Shaffer, Braden 04:15 SUB IN: Johnson, Trey AUSION (DEF) by Parish, Luke 04:30 MISSED 3 PTR by Coggins, Blake 04:15 SUB IN: Johnson, Trey MISSED 3 PTR by Shoudemire, D. 04:15 SUB IN: Johnson, Trey MISSED 3 PTR by McKeehan, Austin MISSED 3 PTR by					
GOODI JUMPER by Stoudemire, D. [PNT]	TURNOVR by Kelley Bryson				·
GOODI JUMPER by Stoudemire, D. [PNT] 07:05 20-17 H 3 06:48 20-20 T 1 GOODI 3 PTR by Shaffer, Braden 06:48 06:48 C 20-20 T 1 GOODI 3 PTR by Shaffer, Braden 06:48 NISSED 3 PTR by McClaran, Ryley 06:30 REBOUND (DEF) by McClaran, Ryley 06:15 20-22 V 2 GOODI JUMPER by Arwood, Seth [PNT] 06:15 REBOUND (DEF) by McClaran, Ryley 06:43 REBOUND (DEF) by McClaran, Ryley 06:43 REBOUND (DEF) by McClaran, Ryley 06:43 REBOUND (DEF) by McClaran, Ryley 06:42 P 2 T 2 REBOUND (DEF) by Parish, Luke [PNT] 05:26 22-22 T 2 REBOUND (DEF) by Parish, Luke PNT] 04:54 24-22 H 2 REBOUND (DEF) by Parish, Luke 04:30 MISSED 3 PTR by Shaffer, Braden 06:00 ILAYUP by Parish, Luke 04:30 MISSED 3 PTR by Coggins, Blake 04:15 SUB IN: Johnson, Trey 04:15 SUB IN: Johnson, Trey 04:15 SUB IN: Johnson, Trey 06:00 DEF) by Parish, Luke 03:57 MISSED 3 PTR by Johnson, Trey 06:00 DEF) by Parish, Luke 03:57 MISSED 3 PTR by Johnson, Trey 06:00 DEF) by Parish, Luke 03:57 MISSED 3 PTR by Johnson, Trey 06:00 DEF) by Stoudemire, D. 03:13 MISSED 3 PTR by Johnson, Trey 06:00 DEF) by Stoudemire, D. 03:13 MISSED 3 PTR by Johnson, Trey 06:00 DEF) by Stoudemire, D. 03:13 MISSED 3 PTR by Johnson, Austin 06:23 MISSED 3 PTR by McKeehan, Austin 06:25 REBOUND (DEF) by (TEAM) 02:29 MISSED 3 PTR by Wise, Jeremy 06:229 MISSED 3 PTR by McGlaran, Ryley 06:16 REBOUND (DEF) by Shaffer, Braden 06:16 REBOUND	TOTATO VIC by Reliey, Bryson		1Ω_17	Ц 1	
MISSED 3 PTR by McClaran, Ryley	COOD IIIMPER by Stoudomiro D [DNT]				GOOD: LATOR by Wise, selently [1 b/1 NT]
MISSED 3 PTR by McClaran, Ryley 06:30 06:15 06:15 06:15 06:15 06:15 06:15 06:15 06:15 06:15 06:15 06:15 06:15 06:15 06:15 06:15 06:15 06:15 06:15 06:15 06:15 06:15 06:15 06:15 06:15 06:15 06:15 06:15 06:15 06:15 06:15 06:15 06:15 06:15 06:15 06:15 06:15 06:15 06:15 06:15 06:15 06:15 06:15 06:15 06:15 06:15 06:15 06:15 06:15 06:15 06:15 06:15 06:15 06:15 06:15 06:15 06:15 06:15 06:15 06:15 06:15 06:15 06:15 06:15 06:15 06:15 06:15 06:15 06:15 06:15 06:15 06:15 06:15 06:15 06:15 06:15 06:15 06:15 06:15 06:15 06:15 06:15 06:15 06:15 06:15 06:15 06:15 06:15 06:15 06:15 06:15 06:15 06:15 06:15 06:15 06:15 06:15 06:15 06:15 06:15 06:15 06:15 06:15 06:15 06:15 06:15 06:15 06:15 06:15 06:15 06:15 06:15 06:15 06:15 06:15 06:15 06:15 06:15 06:15 06:15 06:15 06:15 06:15 06:15 06:15 06:15 06:15 06:15 06:15 06:15 06:15 06:15 06:15 06:15 06:15 06:15 06:15 06:15 06:15 06:15 06:15 06:15 06:15 06:15 06:15 06:15 06:15 06:15 06:15 06:15 06:15 06:15 06:15 06:15 06:15 06:15 06:15 06:15 06:15 06:15 06:15 06:15 06:15 06:15 06:15 06:15 06:15 06:15 06:15 06:15 06:15 06:15 06:15 06:15 06:15 06:15 06:15 06:15 06:15 06:15 06:15 06:15 06:15 06:15 06:15 06:15 06:15 06:15 06:15 06:15 06:15 06:15 06:15 06:15 06:15 06:15 06:15 06:15 06:15 06:15 06:15 06:15 06:15 06:15 06:15 06:15 06:15 06:15 06:15 06:15 06:15 06:15 06:15 06:15 06:15 06:15 06:15 06:15 06:15 06:15 06:15 06:15 06:15 06:15 06:15 06:15 06:15 06:15 06:15 06:15 06:15 06:15 06:15 06:15 06:15 06:15 06:15 06:15 06:15 06:15 06:15 06:15 06:15 06:15 06:15 06:15 06:15 06:15 06:15 06:15 06:15 06:15 06:15 06:15 06:15 06:15 06:15 06:15 06:15 06:15 06:15 06:15 06:15 06:15 06:15 06:15 06:15 06:15 06:15 06:15 06:15 06:15 06:15 06:15 06:15 06:15 06:15 06:15 06:15 06:15 06:15 06:15 06:15 06:15 06:15 06:15 06:15 06:15 06:15 06:15 06:15 06:15 06:15 06:15 06:15 06:15 06:15 06:15 06:15 06:15 06:15 06:15 06:15 06:15 06:15 06:15 06:15 06:15 06:15 06:15 06:15 06:15 06:15 06:15 06:15 06:15 06:15 06:15 06:15 06:15 06:15 06:15 06:15 06:15 06:15 06:15 06:15 06:15 06:15 06:15 06:15 06:15 06:15 06:15 06:15 06:1	GOOD! JOINIPER by Stoudellille, D. [FIN1]				COODL 2 DTD by Chaffer Braden
MISSED 3 PTR by McClaran, Ryley			20-20	1 1	
06:15 20-22 V-2 GOOD! JUMPER by Arwood, Seth [PNT] 06:15 NESED JUMPER by Stoudemire, D. 05:59 REBOUND (DEF) by McClaran, Ryley 05:43 REBOUND (DEF) by McClaran, Ryley 05:40 22-22 T-2 MISSED JUMPER by McKeehan, Austin MISSED JUMPER by McClaran, Ryley McGlaran, Ryley MisseD JUMPER by McGlaran, Ryley MisseD JUMPER by McGlaran, Austin Mi	MICOED O DED L. M. OL D. L.				
MISSED JUMPER by Stoudemire, D. 05:59 REBOUND (DEF) by McKeehan, Austin	MISSED 3 PTR by McClaran, Ryley				
MISSED JUMPER by Stoudemire, D. 05:59 REBOUND (DEF) by McClaran, Ryley GOODI LAYUP by Stoudemire, D. [PNT] 05:26 22-22 T 2 REBOUND (DEF) by McClaran, Ryley 05:06 22-22 T 2 REBOUND (DEF) by Kelley, Bryson 05:06 24-22 H 2 GOODI LAYUP by Parish, Luke [PNT] 04:54 24-22 H 2 ASSIST by McClaran, Ryley 04:54 MISSED 3 PTR by Shaffer, Braden GUB IN: Deverport, Jordan 04:15 SUB IN: Johnson, Trey SUB OUT: Robinson, Vari 04:15 SUB OUT: Coggins, Blake REBOUND (DEF) by Parish, Luke 03:57 MISSED 3 PTR by Johnson, Trey MISSED JUMPER by McClaran, Ryley 03:24 REBOUND (DEF) by McKeehan, Austin REBOUND (DEF) by Discudemire, D. 03:13 MISSED JUMPER by McKeehan, Austin MISSED 3 PTR by McClaran, Ryley 02:23 MISSED 3 PTR by Wise, Jeremy TIMEOUT 30sec 02:29 MISSED 3 PTR by Wise, Jeremy SUB OUT: Stoudemire, D. 01:52 STEAL by McKeehan, Austin SUB OUT: Stoudemire, D. 01:52 STEAL by McKeehan, Austin SUB OUT: Stoudemire, D.			20-22	V 2	
REBOUND (DEF) by McClaran, Ryley 05:43 MISSED JUMPER by McKeehan, Austin GOOD! LAYUP by Stoudemire, D. (PNT) 05:26 22-22 T 2 REBOUND (DEF) by Kelley, Bryson 05:06 MISSED 3 PTR by Shaffer, Braden GOOD! LAYUP by Parish, Luke (PNT) 04:54 24-22 H 2 ASSIST by McClaran, Ryley 04:54 MISSED 3 PTR by Coggins, Blake TURNOVR by Stoudemire, D. 04:15 SUB IN: Johnson, Trey SUB IN: Saverport, Jordan 04:15 SUB OUT: Coggins, Blake REBOUND (DEF) by Parish, Luke 03:57 MISSED 3 PTR by JOhnson, Trey MISSED JUMPER by McClaran, Ryley 03:24 REBOUND (DEF) by McKeehan, Austin REBOUND (DEF) by Stoudemire, D. 03:13 MISSED JUMPER by McKeehan, Austin MISSED JUMPER by McKeehan, Sustin REBOUND (DEF) by McKeehan, Austin REBOUND (DEF) by (TEAM) 02:32 MISSED 3 PTR by Wise, Jeremy TIMEOUT 3 Osec 02:29 MISSED 3 PTR by Wise, Jeremy SUB IN: Robinson, Vari 02:16 STEAL by McKeehan, Austin REBOUND (DFF) by Parish, Luke 02:16 MISSED 3 PTR by McKeehan, Austin SUB IN: Stoudemire, D. <td></td> <td></td> <td></td> <td></td> <td>· · · · · · · · · · · · · · · · · · ·</td>					· · · · · · · · · · · · · · · · · · ·
GOOD! LAYUP by Stoudemire, D. [PNT]		05:59			
REBOUND (DEF) by Kelley, Bryson 05:06 MISSED 3 PTR by Shaffer, Braden GOODI LAYUP by Parish, Luke (PNT) 04:54 24-22 H 2 ASSIST by McClaran, Ryley 04:54 24-22 H 2 REBOUND (DEF) by Parish, Luke 04:30 MISSED 3 PTR by Coggins, Blake TURNOVR by Stoudemire, D. 04:15 SUB IN: Johnson, Trey SUB OUT: Robinson, Vari 04:15 SUB OUT: Coggins, Blake REBOUND (DEF) by Parish, Luke 03:57 MISSED 3 PTR by Johnson, Trey MISSED JUMPER by McClaran, Ryley 03:24 REBOUND (DEF) by McKeehan, Austin REBOUND (DEF) by Stoudemire, D. 03:13 MISSED JUMPER by McKeehan, Austin REBOUND (DEF) by ITEAM) 02:32 MISSED 3 PTR by Wise, Jeremy VIBLE OUT: Stoudemire, D. 02:29 MISSED 3 PTR by Wise, Jeremy VIBLE OUT: Stoudemire, D. 02:29 STEAL by McKeehan, Austin VIBLE OUT: Stoudemire, D. 01:52 STEAL by McKeehan, Austin VIBLE OUT: Stoudemire, D. 01:52 STEAL by McKeehan, Austin VIBLE OUT: Stoudemire, D. 01:52 STEAL by McKeehan, Austin VIBLE OUT: Stoudemire, D.		05:43			MISSED JUMPER by McKeehan, Austin
GOODI LAYUP by Parish, Luke [PNT]	GOOD! LAYUP by Stoudemire, D. [PNT]	05:26	22-22	T 2	
ASSIST by McClaran, Ryley REBOUND (DEF) by Parish, Luke O4:30 RUSSED 3 PTR by Coggins, Blake TURNOVR by Stoudemire, D. SUB IN: Devenport, Jordan O4:15 SUB IN: Devenport, Jordan O4:15 SUB IN: Devenport, Jordan O4:15 SUB OUT: Robinson, Vari REBOUND (DEF) by Parish, Luke O3:57 MISSED 3 PTR by Johnson, Trey MISSED JUMPER by McClaran, Ryley O3:24 REBOUND (DEF) by McKeehan, Austin REBOUND (DEF) by Stoudemire, D. O3:13 MISSED JUMPER by McCleran, Austin REBOUND (DEF) by Stoudemire, D. O3:25 REBOUND (DEF) by McKeehan, Austin REBOUND (DEF) by (TEAM) O2:32 TIMEOUT 30sec O2:29 SUB IN: Robinson, Vari REBOUND (DEF) by Robinson, Vari REBOUND (DEF) by Parish, Luke O2:16 REBOUND (DEF) by Parish, Luke O2:16 REBOUND (DEF) by Parish, Luke O1:52 SUB OUT: Stoudemire, D. O1:52 SUB OUT: Parish, Luke O1:52 REBOUND (DEF) by McClaran, Ryley O1:46 REBOUND (DEF) by McClaran, Ryley O1:46 REBOUND (DEF) by McClaran, Ryley O1:46 REBOUND (DEF) by McClaran, Ryley [PNT] O1:46 REBOUND (DEF) by Robinson, Vari O3:41 ASSIST by Stoudemire, D. O1:46 REBOUND (DEF) by Robinson, Vari O3:41 ASSIST by Stoudemire, D. O1:46 REBOUND (DEF) by Robinson, Vari O3:41 ASSIST by Stoudemire, D. O1:46 REBOUND (DEF) by Robinson, Vari O3:41 ASSIST by Stoudemire, D. O1:46 REBOUND (DEF) by Robinson, Vari O1:46 REBOUND (DEF) by Shaffer, Braden FOUL by Stoudemire, D. O1:46 REBOUND (DEF) by Shaffer, Braden FOUL by Stoudemire, D. O1:46 REBOUND (DEF) by Shaffer, Braden FOUL by Stoudemire, D. O1:46 REBOUND (DEF) by Shaffer, Braden FOUL by Stoudemire, D. O1:46 REBOUND (DEF) by Shaffer, Braden FOUL by Stoudemire, D. O1:46 REBOUND (DEF) by Shaffer, Braden FOUL by Stoudemire, D. O1:46 REBOUND (DEF) by Shaffer, Braden FOUL by Stoudemire, D. O1:46 REBOUND (DEF) by Shaffer, Braden FOUL by Stoudemire, D. O1:46 REBOUND (DEF) by Shaffer, Braden FOUL by Stoudemire, D. O1:46 REBOUND (DEF) by Shaffer, Braden FOUL by Stoudemire, D. O1:46 REBOUND (DEF) by Shaffer, Braden FOUL by Stoudemire, D. O1:46 REBOUND (DEF) by Shaffer, Braden FOUL by Stoudemire, D. O1:46 REBOUND (DEF) by Shaffer, Braden	REBOUND (DEF) by Kelley, Bryson	05:06			MISSED 3 PTR by Shaffer, Braden
ASSIST by McClaran, Ryley REBOUND (DEF) by Parish, Luke TURNOVR by Stoudemire, D. 04:15 SUB IN: Johnson, Trey SUB OUT: Robinson, Vari REBOUND (DEF) by Parish, Luke O3:57 MISSED 3 PTR by Johnson, Trey MISSED 3 PTR by Johnson, Trey MISSED JUMPER by McClaran, Ryley MISSED JUMPER by McClaran, Ryley MISSED 3 PTR by Johnson, Trey MISSED JUMPER by McClaran, Ryley MISSED 3 PTR by McClaran, Austin REBOUND (DEF) by Stoudemire, D. 03:13 MISSED JUMPER by McKeehan, Austin MISSED JUMPER by McKeehan, Austin MISSED 3 PTR by McKeehan, Austin MCCARANA MISSED 3 PTR by McKeehan, Austin MCCARANA MISSED 3 PTR by McKeehan, Austin MCCARANA MISSED 3 PTR by McKeehan, Austi	GOOD! LAYUP by Parish, Luke [PNT]	04:54	24-22	H 2	•
REBOUND (DEF) by Parish, Luke 04:30 MISSED 3 PTR by Coggins, Blake TURNOVR by Stoudemire, D. 04:15 SUB IN: Johnson, Trey SUB IN: Davepport, Jordan 04:15 SUB OUT: Coggins, Blake REBOUND (DEF) by Parish, Luke 03:57 MISSED J PTR by Johnson, Trey MISSED JUMPER by McClaran, Ryley 03:24 REBOUND (DEF) by McKeehan, Austin REBOUND (DEF) by Stoudemire, D. 03:13 MISSED JUMPER by McKeehan, Austin MISSED 3 PTR by McClaran, Ryley 02:53 REBOUND (DEF) by McKeehan, Austin MISSED 3 PTR by McClaran, Ryley 02:32 MISSED 3 PTR by Wise, Jeremy TIMEOUT 30sec 02:29 MISSED 3 PTR by Wise, Jeremy SUB OUT: Stoudemire, D. 02:29 MISSED 3 PTR by Wise, Jeremy MISSED 3 PTR by Robinson, Vari 02:16 STEAL by McKeehan, Austin REBOUND (OFF) by Parish, Luke 02:16 STEAL by McKeehan, Austin SUB IN: Stoudemire, D. 01:52 STEAL by McKeehan, Austin SUB IN: Stoudemire, D. 01:48 MISSED JUMPER by Wise, Jeremy GOODI LAYUP by McClaran, Ryley [PNT] 01:46 MISSED JUMPER by McKeehan, Austin MISSED JUMPER by McCla					
TURNOVR by Stoudemire, D. 04:15 SUB IN: Davenport, Jordan 04:15 SUB IN: Jovenport, Jordan 04:15 SUB OUT: Roshinson, Vari 04:15 SUB OUT: Roshinson, Vari 04:15 SUB OUT: Copglins, Blake REBOUND (DEF) by Parish, Luke 03:57 MISSED 3 PTR by Johnson, Trey MISSED JUMPER by McClaran, Ryley 03:24 REBOUND (DEF) by McKeehan, Austin REBOUND (DEF) by Stoudemire, D. 03:13 MISSED 3 PTR by McKeehan, Austin MISSED 3 PTR by McClaran, Ryley 02:53 REBOUND (DEF) by McKeehan, Austin REBOUND (DEF) by (TEAM) 02:32 MISSED 3 PTR by McKeehan, Austin REBOUND (OEF) by Tream MISSED 3 PTR by McKeehan, Austin MISSED 3 PTR by McKeehan, Austin REBOUND (DEF) by McKeehan, Austin REBOUND (DEF) by McKeehan, Austin MISSED 3 PTR by McKeehan, Austin MISSED 3 PTR by Misse, Jeremy MISSED 3 PTR by Misse, Jeremy TIMEOUT 30sec SUB IN: Robinson, Vari SUB OUT: Stoudemire, D. 02:29 SUB IN: Robinson, Vari REBOUND (OFF) by Parish, Luke D1:52 SUB OUT: Stoudemire, D. 01:52 SUB OUT: Parish, Luke D1:52 SUB OUT: Parish, Luke D1:52 REBOUND (DEF) by McClaran, Ryley (PNT] D1:46 ASSIST by Stoudemire, D. 01:46 REBOUND (DEF) by Shaffer, Braden SUB IN: Parish, Luke O0:51 ASSIST by Arwood, Seth SUB IN: Parish, Luke REBOUND (DEF) DM CClaran, Ryley (D0:44 REBOUND (D0:		04:30			MISSED 3 PTR by Coggins, Blake
SUB IN : Davenport, Jordan O4:15 SUB IN : Johnson, Trey					
SUB OUT: Robinson, Vari Carpent	· ·				SLIB IN : Johnson Trev
REBOUND (DEF) by Parish, Luke 03:57 MISSED 3 PTR by Johnson, Trey MISSED JUMPER by McClaran, Ryley 03:24 REBOUND (DEF) by McKeehan, Austin REBOUND (DEF) by Stoudemire, D. 03:13 MISSED JUMPER by McKeehan, Austin MISSED 3 PTR by McClaran, Ryley 02:53 REBOUND (DEF) by McKeehan, Austin REBOUND (DEF) by (TEAM) 02:32 MISSED 3 PTR by Wise, Jeremy TIMEOUT 30sec 02:29 MISSED 3 PTR by Wise, Jeremy SUB IN: Robinson, Vari 02:29 DUT: Stoudemire, D. SUB OUT: Stoudemire, D. 02:29 DUT: Stoudemire, D. MISSED 3 PTR by Robinson, Vari 02:16 DUT: Stoudemire, D. REBOUND (OFF) by Parish, Luke 02:16 DUT: Stoudemire, D. SUB OUT: Parish, Luke 01:52 STEAL by McKeehan, Austin SUB OUT: Parish, Luke 01:52 MISSED JUMPER by Wise, Jeremy GOOD! LAYUP by McClaran, Ryley 01:48 MISSED JUMPER by Wise, Jeremy GOOD! LAYUP by Stoudemire, D. 01:46 REBOUND (DEF) by Shaffer, Braden FOUL by Stoudemire, D. (P1T4) 01:46 REBOUND (DEF) by Shaffer, Braden FOUL by Stoudemire, D. (P2T5) 00:16<	•				
MISSED JUMPER by McClaran, Ryley REBOUND (DEF) by Stoudemire, D. 03:13 MISSED JUMPER by McKeehan, Austin REBOUND (DEF) by Stoudemire, D. 02:53 REBOUND (DEF) by McKeehan, Austin REBOUND (DEF) by McKeehan, Austin REBOUND (DEF) by McKeehan, Austin REBOUND (DEF) by (TEAM) 02:32 MISSED 3 PTR by Wise, Jeremy TIMEOUT 30sec 02:29 SUB 0NT: Stoudemire, D. 02:29 MISSED 3 PTR by Robinson, Vari 02:16 REBOUND (OFF) by Parish, Luke 02:16 TURNOVR by Davenport, Jordan 01:52 SUB 0NT: Parish, Luke 01:52 REBOUND (DEF) by McClaran, Ryley 01:48 REBOUND (DEF) by McClaran, Ryley 01:46 REBOUND (DEF) by McClaran, Ryley [PNT] 01:46 REBOUND (DEF) by Robinson, Vari MISSED JUMPER by Wise, Jeremy 00:51 REBOUND (DEF) by Stoudemire, D. 01:46 REBOUND (DEF) by Shaffer, Braden 00:51 ASSIST by Arwood, Seth SUB IN: Parish, Luke SUB IN: Parish, Luke SUB IN: Parish, Luke SUB IN: Parish, Luke SUB OUT: Kelley, Bryson GOOD! JUMPER by McClaran, Ryley 00:34 28-25 H 3 FOUL by Stoudemire, D. (P2TS) SUB IN: Martin, Tyler SUB IN: Stoudemire, D. SUB IN: Stoudemire,					
REBOUND (DEF) by Stoudemire, D. 03:13 MISSED JUMPER by McKeehan, Austin MISSED 3 PTR by McClaran, Ryley 02:53 REBOUND (DEF) by (TEAM) 02:32 MISSED 3 PTR by McKeehan, Austin MISSED 3 PTR by Wise, Jeremy 7 TIMEOUT 30sec 02:29 MISSED 3 PTR by Wise, Jeremy 7 TIMEOUT 30sec 02:29 MISSED 3 PTR by Wise, Jeremy 7 MISSED 3 PTR by Robinson, Vari 02:29 MISSED 3 PTR by Robinson, Vari 02:16 MISSED 3 PTR by McKeehan, Austin MISSED JUMPER by McKeehan, Austin MISSED JUMPER by Wise, Jeremy MISSED JUMPER by McKeehan, Austin MISSED LAYUP by Robinson, Vari 01:46 MISSED MCKeehan, Austin MISS					
MISSED 3 PTR by McClaran, Ryley 02:53 REBOUND (DEF) by McKeehan, Austin REBOUND (DEF) by (TEAM) 02:32 MISSED 3 PTR by Wise, Jeremy TIMEOUT 30sec 02:29 SUB IN: Robinson, Vari 02:29 SUB OUT: Stoudemire, D. 02:29 MISSED 3 PTR by Robinson, Vari 02:16 REBOUND (OFF) by Parish, Luke 02:16 TURNOVR by Davenport, Jordan 01:52 SUB IN: Stoudemire, D. 01:52 SUB OUT: Parish, Luke 01:52 REBOUND (DEF) by McClaran, Ryley 01:48 MISSED JUMPER by Wise, Jeremy GOOD! LAYUP by McClaran, Ryley [PNT] 01:46 ASSIST by Stoudemire, D. 01:46 REBOUND (DEF) by Robinson, Vari 01:46 MISSED LAYUP by Stoudemire, D. 01:46 REBOUND (DEF) by Robinson, Vari 01:46 MISSED LAYUP by Stoudemire, D. (P1T4) 01:46 REBOUND (DEF) by Shaffer, Braden FOUL by Stoudemire, D. (P1T4) 00:51 SUB IN: Parish, Luke 00:49 SUB IN: Reliev, Bryson 00:49 GOOD! JUMPER by McClaran, Ryley 00:49 <td></td> <td></td> <td></td> <td></td> <td></td>					
REBOUND (DEF) by (TEAM) 1					
TIMEOUT 30sec 02:29 SUB IN : Robinson, Vari 02:29 SUB OUT: Stoudemire, D. 02:29 MISSED 3 PTR by Robinson, Vari 02:16 REBOUND (OFF) by Parish, Luke 02:16 TURNOVR by Davenport, Jordan 01:52 SUB IN : Stoudemire, D. 01:52 SUB OUT: Parish, Luke 01:52 SUB OUT: Parish, Luke 01:52 REBOUND (DEF) by McClaran, Ryley 01:46 ASSIST by Stoudemire, D. 01:46 REBOUND (DEF) by Robinson, Vari 01:46 MISSED JUMPER by Wise, Jeremy 01:46 REBOUND (DEF) by Robinson, Vari 01:46 MISSED JUMPER by McKeehan, Austin MISSED JUMPER by McKeehan, Austin REBOUND (DEF) by Stoudemire, D. 01:46 REBOUND (DEF) by Robinson, Vari 01:46 MISSED JUMPER by McKeehan, Austin REBOUND (DEF) by Shaffer, Braden 00:51 ASSIST by Stoudemire, D. (P1T4) 01:46 SUB IN : Parish, Luke 00:49 SUB OUT: Kelley, Bryson 00:49 GOOD! JUMPER by McClaran, Ryley 00:34 SUB OUT: Kelley, Bryson 00:49 SUB IN: Martin, Tyler 00:13 SUB OUT: Stoudemire, D. (P2T5) 00:16 SUB IN: Martin, Tyler 00:13 SUB OUT: Stoudemire, D. (P2T5) 00:16					
SUB IN : Robinson, Vari 02:29 SUB OUT: Stoudemire, D. 02:29 MISSED 3 PTR by Robinson, Vari 02:16 REBOUND (OFF) by Parish, Luke 02:16 TURNOVR by Davenport, Jordan 01:52 SUB IN : Stoudemire, D. 01:52 SUB OUT: Parish, Luke 01:52 REBOUND (DEF) by McClaran, Ryley 01:48 MISSED JUMPER by Wise, Jeremy GOOD! LAYUP by McClaran, Ryley [PNT] 01:46 ASSIST by Stoudemire, D. 01:46 REBOUND (DEF) by Robinson, Vari 01:46 MISSED JUMPER by McKeehan, Austin MISSED LAYUP by Stoudemire, D. 01:46 REBOUND (DEF) by Shaffer, Braden FOUL by Stoudemire, D. (P1T4) 01:46 SUB IN : Parish, Luke 00:51 SUB OUT: Kelley, Bryson 00:49 GOOD! JUMPER by McClaran, Ryley 00:34 SUB IN: Martin, Tyler 00:13 SUB OUT: Stoudemire, D. 00:13 SUB OUT: Stoudemire, D. 00:13					MISSED 3 PTR by Wise, Jeremy
SUB OUT: Stoudemire, D.					
MISSED 3 PTR by Robinson, Vari REBOUND (OFF) by Parish, Luke 02:16 TURNOVR by Davenport, Jordan 01:52 SUB IN: Stoudemire, D. 01:52 REBOUND (DEF) by McClaran, Ryley GOOD! LAYUP by McClaran, Ryley [PNT] ASSIST by Stoudemire, D. 01:46 REBOUND (DEF) by Robinson, Vari MISSED JUMPER by McKeehan, Austin MISSED JUMPER by Wise, Jeremy MISSED JUMPER by Wise, Jeremy MISSED JUMPER by McKeehan, Austin MISSED JUMPER by McKeehan, Austin REBOUND (DEF) by Robinson, Vari 01:46 MISSED JUMPER by McKeehan, Austin REBOUND (DEF) by Shaffer, Braden MISSED JUMPER by McKeehan, Austin REBOUND (DEF) by Shaffer, Braden 00:51 ASSIST by Stoudemire, D. (P1T4) 01:46 WISSED JUMPER by McKeehan, Austin REBOUND (DEF) by Shaffer, Braden ASSIST by Arwood, Seth SUB IN: Parish, Luke 00:49 SUB OUT: Kelley, Bryson GOOD! JUMPER by McClaran, Ryley FOUL by Stoudemire, D. (P2T5) 00:16 SUB IN: Martin, Tyler SUB OUT: Stoudemire, D. 00:13					
REBOUND (OFF) by Parish, Luke 02:16 TURNOVR by Davenport, Jordan 01:52 STEAL by McKeehan, Austin SUB IN: Stoudemire, D. 01:52 SUB OUT: Parish, Luke 01:52 REBOUND (DEF) by McClaran, Ryley 01:48 MISSED JUMPER by Wise, Jeremy GOOD! LAYUP by McClaran, Ryley [PNT] 01:46 MISSED JUMPER by McKeehan, Austin REBOUND (DEF) by Robinson, Vari 01:46 MISSED JUMPER by McKeehan, Austin MISSED LAYUP by Stoudemire, D. 01:46 REBOUND (DEF) by Shaffer, Braden FOUL by Stoudemire, D. (P1T4) 01:46 REBOUND (DEF) by Shaffer, Braden WIB IN: Parish, Luke 00:51 ASSIST by Arwood, Seth SUB IN: Parish, Luke 00:49 ASSIST by Arwood, Seth GOOD! JUMPER by McClaran, Ryley 00:49 ASSIST by Arwood, Seth SUB IN: Martin, Tyler 00:16 00:13 SUB IN: Martin, Tyler 00:13 00:13 SUB OUT: Stoudemire, D. 00:13					
TURNOVR by Davenport, Jordan 01:52 STEAL by McKeehan, Austin SUB IN : Stoudemire, D. 01:52 SUB OUT: Parish, Luke 01:52 REBOUND (DEF) by McClaran, Ryley 01:48 MISSED JUMPER by Wise, Jeremy GOOD! LAYUP by McClaran, Ryley [PNT] 01:46 26-22 H 4 ASSIST by Stoudemire, D. 01:46 MISSED JUMPER by McKeehan, Austin REBOUND (DEF) by Robinson, Vari 01:46 REBOUND (DEF) by Shaffer, Braden FOUL by Stoudemire, D. (P1T4) 01:46 REBOUND (DEF) by Shaffer, Braden FOUL by Stoudemire, D. (P1T4) 00:51 26-25 H 1 GOOD! 3 PTR by Shaffer, Braden SUB IN : Parish, Luke 00:49 00:49 ASSIST by Arwood, Seth SUB OUT: Kelley, Bryson 00:49 00:49 ASSIST by Arwood, Seth SUB IN : Martin, Tyler 00:16 00:13 SUB OUT: Stoudemire, D. 00:13 SUB OUT: Stoudemire, D. 00:13 00:13 00:13					
SUB IN : Stoudemire, D. 01:52 SUB OUT: Parish, Luke 01:52 REBOUND (DEF) by McClaran, Ryley 01:48 MISSED JUMPER by Wise, Jeremy GOOD! LAYUP by McClaran, Ryley [PNT] 01:46 26-22 H 4 ASSIST by Stoudemire, D. 01:46 MISSED JUMPER by McKeehan, Austin REBOUND (DEF) by Robinson, Vari 01:46 REBOUND (DEF) by Shaffer, Braden MISSED LAYUP by Stoudemire, D. 01:46 REBOUND (DEF) by Shaffer, Braden FOUL by Stoudemire, D. (P1T4) 00:51 ASSIST by Arwood, Seth SUB IN : Parish, Luke 00:49 SUB OUT: Kelley, Bryson 00:49 GOOD! JUMPER by McClaran, Ryley 00:34 28-25 H 3 FOUL by Stoudemire, D. (P2T5) 00:16 SUB IN : Martin, Tyler 00:13 SUB OUT: Stoudemire, D. 00:13	` , , -	02:16			
SUB OUT: Parish, Luke 01:52 REBOUND (DEF) by McClaran, Ryley 01:48 MISSED JUMPER by Wise, Jeremy GOOD! LAYUP by McClaran, Ryley [PNT] 01:46 26-22 H 4 ASSIST by Stoudemire, D. 01:46 MISSED JUMPER by McKeehan, Austin REBOUND (DEF) by Robinson, Vari 01:46 REBOUND (DEF) by Shaffer, Braden MISSED LAYUP by Stoudemire, D. 01:46 REBOUND (DEF) by Shaffer, Braden FOUL by Stoudemire, D. (P1T4) 01:46 ASSIST by Arwood, Seth SUB IN : Parish, Luke 00:49 SUB OUT: Kelley, Bryson 00:49 GOOD! JUMPER by McClaran, Ryley 00:34 28-25 H 3 FOUL by Stoudemire, D. (P2T5) 00:16 SUB IN : Martin, Tyler 00:13 SUB OUT: Stoudemire, D. 00:13	TURNOVR by Davenport, Jordan	01:52			STEAL by McKeehan, Austin
REBOUND (DEF) by McClaran, Ryley 01:48 MISSED JUMPER by Wise, Jeremy GOOD! LAYUP by McClaran, Ryley [PNT] 01:46 26-22 H 4 ASSIST by Stoudemire, D. 01:46 MISSED JUMPER by McKeehan, Austin REBOUND (DEF) by Robinson, Vari 01:46 REBOUND (DEF) by Shaffer, Braden MISSED LAYUP by Stoudemire, D. 01:46 REBOUND (DEF) by Shaffer, Braden FOUL by Stoudemire, D. (P1T4) 01:46 ASSIST by Arwood, Seth SUB IN : Parish, Luke 00:49 SUB OUT: Kelley, Bryson 00:49 GOOD! JUMPER by McClaran, Ryley 00:34 28-25 H 3 FOUL by Stoudemire, D. (P2T5) 00:16 SUB IN : Martin, Tyler 00:13 SUB OUT: Stoudemire, D. 00:13	SUB IN : Stoudemire, D.	01:52			
GOOD! LAYUP by McClaran, Ryley [PNT]	SUB OUT: Parish, Luke	01:52			
ASSIST by Stoudemire, D. 01:46 REBOUND (DEF) by Robinson, Vari 01:46 MISSED JUMPER by McKeehan, Austin MISSED LAYUP by Stoudemire, D. 01:46 REBOUND (DEF) by Shaffer, Braden O1:46 FOUL by Stoudemire, D. (P1T4) 00:51 26-25 H 1 GOOD! 3 PTR by Shaffer, Braden 00:51 ASSIST by Arwood, Seth O0:49 SUB IN : Parish, Luke 00:49 SUB OUT: Kelley, Bryson 00:49 GOOD! JUMPER by McClaran, Ryley 00:34 28-25 H 3 FOUL by Stoudemire, D. (P2T5) 00:16 SUB IN : Martin, Tyler 00:13 SUB OUT: Stoudemire, D. 00:13	REBOUND (DEF) by McClaran, Ryley	01:48			MISSED JUMPER by Wise, Jeremy
ASSIST by Stoudemire, D. 01:46 REBOUND (DEF) by Robinson, Vari 01:46 MISSED JUMPER by McKeehan, Austin MISSED LAYUP by Stoudemire, D. 01:46 REBOUND (DEF) by Shaffer, Braden O1:46 FOUL by Stoudemire, D. (P1T4) 00:51 26-25 H 1 GOOD! 3 PTR by Shaffer, Braden 00:51 ASSIST by Arwood, Seth O0:49 SUB IN : Parish, Luke 00:49 SUB OUT: Kelley, Bryson 00:49 GOOD! JUMPER by McClaran, Ryley 00:34 28-25 H 3 FOUL by Stoudemire, D. (P2T5) 00:16 SUB IN : Martin, Tyler 00:13 SUB OUT: Stoudemire, D. 00:13	GOOD! LAYUP by McClaran, Ryley [PNT]	01:46	26-22	H 4	
REBOUND (DEF) by Robinson, Vari 01:46 MISSED JUMPER by McKeehan, Austin MISSED LAYUP by Stoudemire, D. 01:46 REBOUND (DEF) by Shaffer, Braden FOUL by Stoudemire, D. (P1T4) 01:46 SUB IN : Parish, Luke 00:51 26-25 H 1 GOOD! 3 PTR by Shaffer, Braden SUB IN : Parish, Luke 00:49 SUB OUT: Kelley, Bryson 00:49 GOOD! JUMPER by McClaran, Ryley 00:34 28-25 H 3 FOUL by Stoudemire, D. (P2T5) 00:16 SUB IN : Martin, Tyler 00:13 SUB OUT: Stoudemire, D. 00:13					
MISSED LAYUP by Stoudemire, D. 01:46 REBOUND (DEF) by Shaffer, Braden FOUL by Stoudemire, D. (P1T4) 01:46 00:51 26-25 H 1 GOOD! 3 PTR by Shaffer, Braden 00:51 ASSIST by Arwood, Seth SUB IN : Parish, Luke 00:49 SUB OUT: Kelley, Bryson 00:49 GOOD! JUMPER by McClaran, Ryley 00:34 28-25 H 3 FOUL by Stoudemire, D. (P2T5) 00:16 SUB IN : Martin, Tyler 00:13 SUB OUT: Stoudemire, D. 00:13					MISSED JUMPER by McKeehan, Austin
FOUL by Stoudemire, D. (P1T4) 01:46 00:51 26-25 H 1 GOOD! 3 PTR by Shaffer, Braden 00:51 ASSIST by Arwood, Seth SUB IN : Parish, Luke SUB OUT: Kelley, Bryson GOOD! JUMPER by McClaran, Ryley FOUL by Stoudemire, D. (P2T5) SUB IN : Martin, Tyler SUB OUT: Stoudemire, D. 00:13 SUB OUT: Stoudemire, D. 01:46 00:51 ASSIST by Arwood, Seth ASSIST by Arwood, Seth ASSIST by Arwood, Seth ASSIST by Arwood, Seth O0:49 BUB OUT: Stoudemire, D. 00:13					
00:51 26-25 H 1 GOOD! 3 PTR by Shaffer, Braden 00:51 ASSIST by Arwood, Seth SUB IN : Parish, Luke 00:49 SUB OUT: Kelley, Bryson 00:49 GOOD! JUMPER by McClaran, Ryley 00:34 28-25 H 3 FOUL by Stoudemire, D. (P2T5) 00:16 SUB IN : Martin, Tyler 00:13 SUB OUT: Stoudemire, D. 00:13					TEBOOTTB (BET) by chancily braden
SUB IN : Parish, Luke 00:49 SUB OUT: Kelley, Bryson 00:49 GOOD! JUMPER by McClaran, Ryley 00:34 28-25 H 3 FOUL by Stoudemire, D. (P2T5) 00:16 SUB IN : Martin, Tyler 00:13 SUB OUT: Stoudemire, D. 00:13	1 GGE by Gloddelline, D. (1 114)		26-25	Н 1	GOODL 3 PTR by Shaffer Braden
SUB IN : Parish, Luke 00:49 SUB OUT: Kelley, Bryson 00:49 GOOD! JUMPER by McClaran, Ryley 00:34 28-25 H 3 FOUL by Stoudemire, D. (P2T5) 00:16 SUB IN : Martin, Tyler 00:13 SUB OUT: Stoudemire, D. 00:13			20 20	111	
SUB OUT: Kelley, Bryson 00:49 GOOD! JUMPER by McClaran, Ryley 00:34 28-25 H 3 FOUL by Stoudemire, D. (P2T5) 00:16 SUB IN: Martin, Tyler 00:13 SUB OUT: Stoudemire, D. 00:13	CLID IN a Device Andre				ASSIST by Arwood, Self
GOOD! JUMPER by McClaran, Ryley 00:34 28-25 H 3 FOUL by Stoudemire, D. (P2T5) 00:16 SUB IN: Martin, Tyler 00:13 SUB OUT: Stoudemire, D. 00:13					
FOUL by Stoudemire, D. (P2T5) 00:16 SUB IN : Martin, Tyler 00:13 SUB OUT: Stoudemire, D. 00:13			00.07		
SUB IN : Martin, Tyler 00:13 SUB OUT: Stoudemire, D. 00:13			28-25	н3	
SUB OUT: Stoudemire, D. 00:13					
REBOUND (DEF) by Davenport, Jordan 00:06 MISSED JUMPER by McKeehan, Austin					
	REBOUND (DEF) by Davenport, Jordan	00:06			MISSED JUMPER by McKeehan, Austin

Eagleville 28, Cosby 25

2nd period-only	In Paint	Off T/O	2nd Chance	Fast Break	Bench	
Cosby		2	0	2	0	Score tied - 2 times.
Eagleville	8	0	0	0	2	Lead changed - 2 times.



Cosby vs Eagleville



03/14/19 1:15 p.m. at Murfreesboro, Tenn. (Murphy Center)

3rd PERIOD Play-by-Play (Page 1) Time Score Margin VISITORS: Cosby

HOME TEAM: Eagleville	Time	Score	Margin	VISITORS: Cosby
SUB IN : Parish, Luke	08:00			<u> </u>
SUB OUT: Kelley, Bryson	08:00			
GOOD! JUMPER by Stoudemire, D.	07:51	30-25	H 5	
GOOD! FT SHOT by Stoudemire, D.	07:50	31-25	H 6	FOUL by McKeehan, Austin (P2T1)
, , , , , , , , , , , , , , , , , , ,	07:31			MISSED JUMPER by Arwood, Seth
	07:31			REBOUND (OFF) by Arwood, Seth
	07:18	31-27	H 4	GOOD! JUMPER by McKeehan, Austin [PNT]
MISSED JUMPER by Cobb, Ethan	07:06	01 27		REBOUND (DEF) by McKeehan, Austin
WIGGED JOWN ER by Gobb, Ethan	06:54			MISSED JUMPER by Shaffer, Braden
	06:54			REBOUND (OFF) by Shaffer, Braden
REBOUND (DEF) by (TEAM)	06:34			MISSED 3 PTR by Johnson, Trey
				WISSED'S FIR by Johnson, Trey
TURNOVR by Davenport, Jordan	06:38			CTEAL by Johnson Trey
DEDOLIND (DEE) by Cabb Ethan	06:37			STEAL by Johnson, Trey
REBOUND (DEF) by Cobb, Ethan	06:27	00.07	11.0	MISSED 3 PTR by Arwood, Seth
GOOD! DUNK by Stoudemire, D. [FB/PNT]	06:21	33-27	H 6	
ASSIST by Kelley, Bryson	06:21			
FOUL by Cobb, Ethan (P3T1)	06:08			MISSED FT SHOT by McKeehan, Austin
	06:08			REBOUND (OFF) by (DEADBALL)
	06:08	33-28	H 5	GOOD! FT SHOT by McKeehan, Austin
	06:08			TIMEOUT TEAM
SUB IN: Kelley, Bryson	06:08			
SUB OUT: Parish, Luke	06:08			
TURNOVR by Stoudemire, D.	05:56			
	05:54			REBOUND (DEF) by Wise, Jeremy
	05:49			MISSED 3 PTR by Johnson, Trey
	05:49			REBOUND (OFF) by McKeehan, Austin
	05:46	33-30	H 3	GOOD! LAYUP by McKeehan, Austin [PNT]
	05:18			FOUL by Shaffer, Braden (P1T2)
	05:07			SUB IN: Galler, Riley
	05:07			SUB OUT: Arwood, Seth
MISSED JUMPER by Stoudemire, D.	05:01			REBOUND (DEF) by Shaffer, Braden
REBOUND (DEF) by (TEAM)	04:54			MISSED 3 PTR by Wise, Jeremy
GOOD! JUMPER by McClaran, Ryley	04:51	35-30	H 5	WIGGED OT TIX by Wige, determy
REBOUND (DEF) by McClaran, Ryley	04:37	33-30	113	MISSED 3 PTR by Shaffer, Braden
MISSED 3 PTR by McClaran, Ryley	04:37			BLOCK by Shaffer, Braden
WIGSED 31 TR by WicGlaran, Ryley	04.29			REBOUND (DEF) by Johnson, Trey
	04.27	25.22	ша	
		35-33	H 2	GOOD! 3 PTR by Wise, Jeremy
MICCED ET CLIOT hy Maclarea Dulay	04:18			ASSIST by Johnson, Trey
MISSED FT SHOT by McClaran, Ryley	03:58			FOUL by McKeehan, Austin (P3T3)
REBOUND (OFF) by (DEADBALL)	03:58			
GOOD! FT SHOT by McClaran, Ryley	03:58	36-33	H 3	
SUB IN : Brown, Caleb	03:58			SUB IN : Arwood, Seth
SUB OUT: Kelley, Bryson	03:58			SUB OUT: McKeehan, Austin
	03:48	36-35	H 1	GOOD! JUMPER by Shaffer, Braden
GOOD! FT SHOT by Stoudemire, D.	03:32	37-35	H 2	FOUL by Arwood, Seth (P1T4)
GOOD! FT SHOT by Stoudemire, D.	03:32	38-35	H 3	
REBOUND (DEF) by McClaran, Ryley	03:11			MISSED 3 PTR by Johnson, Trey
GOOD! 3 PTR by Stoudemire, D.	03:03	41-35	H 6	
ASSIST by Brown, Caleb	03:03			
	02:44	41-38	H 3	GOOD! 3 PTR by Arwood, Seth
MISSED 3 PTR by Stoudemire, D.	02:24			REBOUND (DEF) by Shaffer, Braden
•	02:18	41-41	Т3	GOOD! 3 PTR by Johnson, Trey
	02:18			ASSIST by Wise, Jeremy
GOOD! JUMPER by Stoudemire, D. [PNT]	01:54	43-41	H 2	
, , , , , ,	01:35	43-44	V 1	GOOD! 3 PTR by Shaffer, Braden
	01:35			ASSIST by Johnson, Trey
	01:21			FOUL by Shaffer, Braden (P2T5)
SUB IN : Kelley, Bryson	01:21			
SUB OUT: Brown, Caleb	01:21			
222 302.0, 0	01:18			FOUL by Arwood, Seth (P2T6)
	01.10			. 552 57 / 111554, 5641 (1 216)







Cosby vs Eagleville 03/14/19 1:15 p.m. at Murfreesboro, Tenn. (Murphy Center) 3rd PERIOD Play-by-Play (Page 2)

HOME TEAM: Eagleville	Time	Score	Margin	VISITORS: Cosby
GOOD! JUMPER by McClaran, Ryley [PNT]	01:15	45-44	H 1	
ASSIST by Kelley, Bryson	01:15			
	00:51			FOUL by Wise, Jeremy (P2T7)
	00:51			TURNOVR by Wise, Jeremy
TURNOVR by Kelley, Bryson	00:40			
	00:38			STEAL by Shaffer, Braden
	00:34	45-46	V 1	GOOD! LAYUP by Wise, Jeremy [PNT]
	00:34			ASSIST by Shaffer, Braden
FOUL by Kelley, Bryson (P1T2)	00:34	45-47	V 2	GOOD! FT SHOT by Wise, Jeremy
SUB IN: Robinson, Vari	00:34			
SUB OUT: Kelley, Bryson	00:34			
FOUL by Stoudemire, D. (P3T3)	00:13			
TURNOVR by Stoudemire, D.	00:13			
	00:00			MISSED 3 PTR by Wise, Jeremy
	00:00			REBOUND (OFF) by Galler, Riley

Cosby 47, Eagleville 45

	In	Off	2nd	Fast		
3rd period-only	Paint	T/O	Chance	Break	Bench	
Cosby	6	3	4	0	0	Score tied - 1 time.
Eagleville	6	0	0	2	0	Lead changed - 3 times.





Cosby vs Eagleville
03/14/19 1:15 p.m. at Murfreesboro, Tenn. (Murphy Center)
4th PERIOD Play-by-Play (Page 1)
Time Score Margin VISITORS: Cosby

HOME TEAM: Eagleville	Time	Score	Margin	VISITORS: Cosby
SUB IN : Robinson, Vari	08:00			
SUB OUT: Kelley, Bryson	08:00			
GOOD! FT SHOT by Cobb, Ethan	07:52	46-47	V 1	FOUL by Arwood, Seth (P3T8)
GOOD! FT SHOT by Cobb, Ethan	07:52	47-47	T 4	
REBOUND (DEF) by Robinson, Vari	07:39			MISSED 3 PTR by Johnson, Trey
MISSED JUMPER by Davenport, Jordan	07:28			REBOUND (DEF) by Wise, Jeremy
REBOUND (DEF) by Cobb, Ethan	07:22			MISSED LAYUP by Wise, Jeremy
MISSED 3 PTR by Robinson, Vari	07:07			WIGGED Extrem by Wigg, corolly
REBOUND (OFF) by Cobb, Ethan	07:07			
GOOD! LAYUP by McClaran, Ryley [PNT]	06:54	49-47	H 2	
MISSED FT SHOT by McClaran, Ryley	06:54	45 47	112	FOUL by McKeehan, Austin (P4T9)
WIGGED I I GITOT by Wicciaran, Ryley	06:54			REBOUND (DEF) by Galler, Riley
	06:54			SUB IN: Galler, Riley
	06.54			SUB OUT: McKeehan, Austin
STEAL by Robinson, Vari				
	06:34	EO 47	Цэ	TURNOVR by Arwood, Seth FOUL by Arwood, Seth (P4T10)
GOOD! FT SHOT by Robinson, Vari	06:34	50-47	H 3	
MISSED FT SHOT by Robinson, Vari	06:34			REBOUND (DEF) by Shaffer, Braden
	06:34			SUB IN: Coggins, Blake
DEDOLIND (DEE) by Otandarias D	06:34			SUB OUT: Arwood, Seth
REBOUND (DEF) by Stoudemire, D.	06:24	50.47		MISSED JUMPER by Galler, Riley
GOOD! LAYUP by Cobb, Ethan [PNT]	06:11	52-47	H 5	
ASSIST by McClaran, Ryley	06:11			TIMEOUT 00
	06:06			TIMEOUT 30sec
	05:56			MISSED JUMPER by Wise, Jeremy
	05:56			REBOUND (OFF) by Galler, Riley
REBOUND (DEF) by Cobb, Ethan	05:54			MISSED LAYUP by Galler, Riley
FOUL by Cobb, Ethan (P4T4)	05:31			
TURNOVR by Cobb, Ethan	05:31			
SUB IN : Parish, Luke	05:31			SUB IN : McKeehan, Austin
SUB OUT: Cobb, Ethan	05:31			SUB OUT: Galler, Riley
REBOUND (DEF) by Robinson, Vari	05:17			MISSED 3 PTR by Wise, Jeremy
MISSED JUMPER by McClaran, Ryley	05:08			
REBOUND (OFF) by (TEAM)	05:08			
TIMEOUT 30sec	05:08			
GOOD! JUMPER by Stoudemire, D. [PNT]	05:01	54-47	H 7	
ASSIST by McClaran, Ryley	05:01			
BLOCK by Stoudemire, D.	04:45			MISSED LAYUP by McKeehan, Austin
REBOUND (DEF) by Parish, Luke	04:44			
MISSED 3 PTR by Davenport, Jordan	04:27			
REBOUND (OFF) by Robinson, Vari	04:27			
MISSED 3 PTR by Davenport, Jordan	04:21			REBOUND (DEF) by McKeehan, Austin
FOUL by Robinson, Vari (P2T5)	04:10			
• • • • • • •	04:10			SUB IN : Arwood, Seth
	04:10			SUB OUT: Coggins, Blake
	04:08	54-49	H 5	GOOD! LAYUP by McKeehan, Austin [PNT]
	04:08			ASSIST by Johnson, Trey
	03:34			FOUL by Johnson, Trey (P1T11)
	03:34			FOUL TECHNCL by McKeehan, Austin
GOOD! FT SHOT by Stoudemire, D.	03:34	55-49	H 6	FOUL by McKeehan, Austin (P5T12)
GOOD! FT SHOT by Stoudemire, D.	03:34	56-49	H 7	
MISSED FT SHOT by Stoudemire, D.	03:34	•		
REBOUND (OFF) by (DEADBALL)	03:34			
GOOD! FT SHOT by Stoudemire, D.	03:34	57-49	H 8	
SUB IN : Cobb, Ethan	03:34	07 10		
SUB OUT: Parish, Luke	03:34			
MISSED FT SHOT by Cobb, Ethan	03:07			FOUL by Galler, Riley (P3T13)
REBOUND (OFF) by (DEADBALL)	03:07			1 Joe by Jalier, Kliey (1 JT 10)
MISSED FT SHOT by Cobb, Ethan	03:07			REBOUND (DEF) by Johnson, Trey
WIGGED FT GLIOT BY GUDD, EMIAN	03:07			SUB IN: Galler, Riley
	03:07			SUB OUT: McKeehan, Austin
				MISSED 3 PTR by Shaffer, Braden
	02:58			wildoed of it by shaller, diaden





Cosby vs Eagleville 03/14/19 1:15 p.m. at Murfreesboro, Tenn. (Murphy Center) 4th PERIOD Play-by-Play (Page 2)

HOME TEAM: Eagleville	Time	Score	Margin	VISITORS: Cosby
REBOUND (DEF) by (TEAM)	02:58			
GOOD! FT SHOT by Stoudemire, D.	02:51	58-49	H 9	FOUL by Wise, Jeremy (P3T14)
MISSED FT SHOT by Stoudemire, D.	02:51			REBOUND (DEF) by Arwood, Seth
	02:39	58-51	H 7	GOOD! JUMPER by Johnson, Trey
	02:39			TIMEOUT TEAM
GOOD! FT SHOT by McClaran, Ryley	02:35	59-51	H 8	FOUL by Arwood, Seth (P5T15)
GOOD! FT SHOT by McClaran, Ryley	02:35	60-51	H 9	
REBOUND (DEF) by (TEAM)	02:23			MISSED 3 PTR by Wise, Jeremy
FOUL by Stoudemire, D. (P4T6)	02:01			
TURNOVR by Stoudemire, D.	02:01			
REBOUND (DEF) by Davenport, Jordan	01:54			MISSED 3 PTR by Shaffer, Braden
GOOD! JUMPER by McClaran, Ryley [PNT]	01:44	62-51	H 11	
REBOUND (DEF) by Cobb, Ethan	01:27			MISSED LAYUP by Galler, Riley
GOOD! FT SHOT by Stoudemire, D.	01:10	63-51	H 12	
GOOD! FT SHOT by Stoudemire, D.	01:10	64-51	H 13	
	01:10			SUB IN : Coggins, Blake
	01:10			SUB OUT: Arwood, Seth
	01:00	64-53	H 11	GOOD! LAYUP by Wise, Jeremy [PNT]
GOOD! LAYUP by Davenport, Jordan [FB/PNT]	00:48	66-53	H 13	
ASSIST by Cobb, Ethan	00:48			
FOUL by Robinson, Vari (P3T7)	00:36	66-54	H 12	GOOD! FT SHOT by Wise, Jeremy
	00:36	66-55	H 11	GOOD! FT SHOT by Wise, Jeremy
	00:36			SUB IN: Williamson, Chase
	00:36			SUB OUT: Johnson, Trey

Eagleville 66, Cosby 55

	In	Off	2nd	Fast		
4th period-only	Paint	T/O	Chance	Break	Bench	
Cosby	4	0	0	0	0	Score tied - 1 time.
Eagleville	10	1	4	2	1	Lead changed - 1 time.





Official Basketball Box Score -- 1st Period-Only Cosby vs Eagleville 03/14/19 1:15 p.m. at Murfreesboro, Tenn. (Murphy Center)

Cosby 15 • 24-9

			Total	3-Ptr		Re	boun	ds į							
##	Player		FG-FGA	FG-FGA	FT-FTA	Off	Def	Tot	PF	TP	Α	ТО	Blk	Stl	Min
03	Johnson, Trey	*	2-5	1-3	0-0	0	1	1	0	5	0	0	0	1	8
13	McKeehan, Austin	*	2-5	0-0	1-2	1	1	2	1	5	0	0	1	0	8
22	Shaffer, Braden	*	1-2	1-2	0-0	0	1	1	0	3	2	1	0	0	8
24	Wise, Jeremy	*	1-2	0-1	0-1	0	1	1	1	2	0	1	0	0	8
34	Arwood, Seth	*	0-0	0-0	0-0	0	1	1	0	0	0	0	0	0	5
33	Galler, Riley		0-0	0-0	0-2	0	1	1	1	0	0	0	0	0	2
	Team					0	0	0							
	Totals		6-14	2-6	1-5	1	6	7	3	15	2	2	1	1	-

FG %: 6-14 42.9% 3FG %: 2-6 33.3% FT %: 1-5 20.0% Deadball Rebounds 1

Eagleville 18 • 29-3

		Total	3-Ptr		Re	boun	ds .							
##	Player	FG-FGA	FG-FGA	FT-FTA	Off	Def	Tot	PF	TP	Α	TO	Blk	Stl	Min
03	McClaran, Ryley *	5-7	1-1	0-0	1	1	2	0	11	0	0	0	0	8
10	Kelley, Bryson *	0-1	0-1	0-0	0	1	1	0	0	0	1	0	0	5
12	Cobb, Ethan *	1-1	0-0	0-0	2	1	3	2	2	1	0	1	0	6
23	Davenport, Jordan *	0-1	0-1	0-0	0	2	2	0	0	0	0	0	0	7
33	Stoudemire, D. *	1-6	1-3	2-2	0	4	4	0	5	1	1	0	0	8
15	Robinson, Vari	0-0	0-0	0-0	0	0	0	1	0	0	0	0	0	0+
22	Brown, Caleb	0-0	0-0	0-0	0	0	0	0	0	0	0	0	0	2
24	Martin, Tyler	0-0	0-0	0-0	0	0	0	0	0	0	0	0	0	1
	Team				0	1	1							
· <u> </u>	Totals	7-16	2-6	2-2	3	10	13	3	18	2	2	1	0	-

FG %: 7-16 43.8% 3FG %: 2-6 33.3% FT %: 2-2 100.0% Deadball Rebounds 0

Officials: Nathan Daugherty, Randall French, Kevin Stamper

Technical fouls: Cosby-None. Eagleville-None.

Attendance:

Score by periods	1st	2nd	3rd	4th	Total
Cosby	15	0	0	0	15
Eagleville	18	0	0	0	18





Official Basketball Box Score -- 2nd Period-Only Cosby vs Eagleville 03/14/19 1:15 p.m. at Murfreesboro, Tenn. (Murphy Center)

Cosby 10

		Total	3-Ptr	-	_. Re	boun	ds ˌ							
##	Player	FG-FGA	FG-FGA	FT-FTA	Off	Def	Tot	PF	TP	Α	TO	Blk	Stl	Min
03	Johnson, Trey *	0-1	0-1	0-0	0	0	0	0	0	0	0	0	0	4
13	McKeehan, Austin *	0-4	0-0	0-0	0	5	5	0	0	1	0	0	1	8
22	Shaffer, Braden *	2-3	2-3	0-0	0	1	1	0	6	0	0	0	0	8
24	Wise, Jeremy *	1-4	0-1	0-0	0	0	0	0	2	1	0	0	1	8
34	Arwood, Seth *	1-1	0-0	0-0	0	0	0	0	2	1	0	0	0	7
05	Coggins, Blake	0-1	0-1	0-0	0	0	0	0	0	0	0	0	0	3
33	Galler, Riley	0-0	0-0	0-0	0	0	0	1	0	0	0	0	0	0+
	Team				0	0	0							
	Totals	4-14	2-6	0-0	0	6	6	1	10	3	0	0	2	-

FG %: 4-14 28.6% 3FG %: 2-6 33.3% FT %: 0-0 0.0% Deadball Rebounds 0

Eagleville 10

		Total	3-Ptr		Rel	ooun	ds į							
##	Player	FG-FGA	FG-FGA	FT-FTA	Off	Def	Tot	PF	TP	Α	TO	Blk	Stl	Min
03	McClaran, Ryley *	2-5	0-2	0-0	0	2	2	0	4	1	0	0	0	8
10	Kelley, Bryson *	0-0	0-0	0-0	0	1	1	0	0	0	1	0	0	7
23	Davenport, Jordan *	0-0	0-0	0-0	0	1	1	0	0	0	1	0	0	3
33	Stoudemire, D. *	2-5	0-0	0-0	0	1	1	2	4	1	1	0	0	7
13	Parish, Luke	1-1	0-0	0-0	1	2	3	0	2	0	0	0	0	6
15	Robinson, Vari	0-1	0-1	0-0	0	2	2	0	0	0	0	0	0	6
24	Martin, Tyler	0-0	0-0	0-0	0	0	0	0	0	0	0	0	0	0+
	Team				0	1	1							
	Totals	5-12	0-3	0-0	1	10	11	2	10	2	3	0	0	_

FG %: 5-12 41.7% 3FG %: 0-3 0.0% FT %: 0-0 0.0% Deadball Rebounds 0

Officials: Nathan Daugherty, Randall French, Kevin Stamper Technical fouls: Cosby-None. Eagleville-None.

Attendance:

Score by periods	1st	2nd	3rd	4th	Total
Cosby	0	10	0	0	10
Eagleville	0	10	0	0	10





Official Basketball Box Score -- 3rd Period-Only Cosby vs Eagleville

03/14/19 1:15 p.m. at Murfreesboro, Tenn. (Murphy Center)

Cosby 22 • 24-9

			Total	3-Ptr		Re	boun	ds ˌ							
##	Player	F	FG-FGA	FG-FGA	FT-FTA	Off	Def	Tot	PF	TP	Α	TO	Blk	Stl	Min
03	Johnson, Trey		1-4	1-4	0-0	0	1	1	0	3	2	0	0	1	8
13	McKeehan, Austin	;	2-2	0-0	1-2	1	1	2	2	5	0	0	0	0	4
22	Shaffer, Braden		2-4	1-2	0-0	1	2	3	2	5	1	0	1	1	8
24	Wise, Jeremy	,	2-4	1-3	1-1	0	1	1	1	6	1	1	0	0	8
34	Arwood, Seth	,	1-3	1-2	0-0	1	0	1	2	3	0	0	0	0	6
33	Galler, Riley		0-0	0-0	0-0	1	0	1	0	0	0	0	0	0	5
	Team					0	0	0							
	Totals		8-17	4-11	2-3	4	5	9	7	22	4	1	1	2	-

FG %: 8-17 47.1% 3FG %: 4-11 36.4% FT %: 66.7%

Deadball Rebounds 1

Eagleville 17 • 29-3

		Total	3-Ptr		Rel	boun	ds							
##	Player	FG-FGA	FG-FGA	FT-FTA	Off	Def	Tot	PF	TP	Α	ТО	Blk	Stl	Min
03	McClaran, Ryley *	2-3	0-1	1-2	0	2	2	0	5	0	0	0	0	8
10	Kelley, Bryson *	0-0	0-0	0-0	0	0	0	1	0	2	1	0	0	2
12	Cobb, Ethan *	0-1	0-0	0-0	0	1	1	1	0	0	0	0	0	8
23	Davenport, Jordan *	0-0	0-0	0-0	0	0	0	0	0	0	1	0	0	8
33	Stoudemire, D. *	4-6	1-2	3-3	0	0	0	1	12	0	2	0	0	8
13	Parish, Luke	0-0	0-0	0-0	0	0	0	0	0	0	0	0	0	2
15	Robinson, Vari	0-0	0-0	0-0	0	0	0	0	0	0	0	0	0	0+
22	Brown, Caleb	0-0	0-0	0-0	0	0	0	0	0	1	0	0	0	2
	Team				0	2	2							
	Totals	6-10	1-3	4-5	0	5	5	3	17	3	4	0	0	_

FG %: 6-10 60.0% 3FG %: 1-3 33.3% 4-5 FT %: 80.0%

Deadball Rebounds

Officials: Nathan Daugherty, Randall French, Kevin Stamper

Technical fouls: Cosby-None. Eagleville-None.

Attendance:

Score by periods	1st	2nd	3rd	4th	Total
Cosby	0	0	22	0	22
Eagleville	0	0	17	0	17





Official Basketball Box Score -- 4th Period-Only Cosby vs Eagleville

03/14/19 1:15 p.m. at Murfreesboro, Tenn. (Murphy Center)

Cosby 8 • 24-9

		Total	3-Ptr		_. Re	boun	ds į							
##	Player	FG-FGA	FG-FGA	FT-FTA	Off	Def	Tot	PF	TP	Α	TO	Blk	Stl	Min
03	Johnson, Trey *	1-2	0-1	0-0	0	1	1	1	2	1	0	0	0	7
13	McKeehan, Austin *	1-2	0-0	0-0	0	1	1	2	2	0	0	0	0	3
22	Shaffer, Braden *	0-2	0-2	0-0	0	1	1	0	0	0	0	0	0	8
24	Wise, Jeremy *	1-5	0-2	2-2	0	1	1	1	4	0	0	0	0	8
34	Arwood, Seth *	0-0	0-0	0-0	0	1	1	3	0	0	1	0	0	4
05	Coggins, Blake	0-0	0-0	0-0	0	0	0	0	0	0	0	0	0	3
30	Williamson, Chase	0-0	0-0	0-0	0	0	0	0	0	0	0	0	0	0+
33	Galler, Riley	0-3	0-0	0-0	1	1	2	1	0	0	0	0	0	4
	Team				0	0	0							
	Totals	3-14	0-5	2-2	1	6	7	8	8	1	1	0	0	-

FG %: 3-14 21.4% 3FG %: 0-5 0.0% FT %: 2-2 100.0%

Deadball Rebounds 0

Eagleville 21 • 29-3

			Total	3-Ptr	Rebounds			ds		_					
##	Player		FG-FGA	FG-FGA	FT-FTA	Off	Def	Tot	PF	TP	Α	TO	Blk	Stl	Min
03	McClaran, Ryley	*	2-3	0-0	2-3	0	0	0	0	6	2	0	0	0	8
12	Cobb, Ethan	*	1-1	0-0	2-4	1	3	4	1	4	1	1	0	0	6
23	Davenport, Jordan	*	1-4	0-2	0-0	0	1	1	0	2	0	0	0	0	8
33	Stoudemire, D.	*	1-1	0-0	6-8	0	1	1	1	8	0	1	1	0	8
13	Parish, Luke		0-0	0-0	0-0	0	1	1	0	0	0	0	0	0	1
15	Robinson, Vari		0-1	0-1	1-2	1	2	3	2	1	0	0	0	1	8
	Team					1	2	3							
	Totals		5-10	0-3	11-17	3	10	13	4	21	3	2	1	1	_

FG %: 5-10 50.0% 3FG %: 0-3 0.0% FT %: 11-17 64.7%

Deadball Rebounds

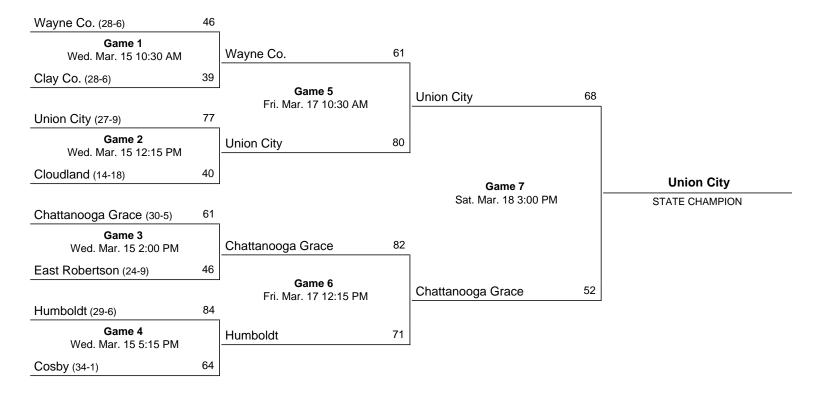
Officials: Nathan Daugherty, Randall French, Kevin Stamper Technical fouls: Cosby-McKeehan, Austin. Eagleville-None. Attendance:

Score by periods	1st	2nd	3rd	4th	Total
Cosby	0	0	0	8	8
Eagleville	0	0	0	21	21

2006 Class A State Boys' Basketball Tournament



March 15 - March 18, 2006 - Murphy Center - MTSU - Murfreesboro, TN



05/15/00 5.15 IM at Mulli		, 161111.	(Mulph)	y Ce		<u> </u>							
VISITORS: Cosby 34-2													
<pre>## Player Name 05 Grooms, Spencer</pre>	TOT-FG FG-FGA 0-0	3-PT FG-FGA 0-0	FT-FTA 0-0		OUN DE 0		PF 1	TP 0	A 0	TO 0	BLK 0	S N	MIN 1
10 Sneed, Brian	0-0	0-0	0-0	0	0	0	0	0	0	1	1	0	1
11 Blakely, Timmy	9-17	1-3	0-1	2	4	6	5	19	4	4	2	3	30
15 Brown, Cody	2-4 2-5	1-2 0-2	0 - 0	0 2	0 1	0 3	0 4	5 4	1	0	0	0	7 27
22 Valentine, Russell	0-0	0-0	0-0	0	0	0	0	0	0	0	0	0	3
23 Fowler, Steven	0-0	0-0	0-0	0	0	0	0	0	0	0	0	0	1
24 Manning, Dexter 30 Lowe, Cody	5-22 0-1	2-10 0-1	2-6 2-2	1	2	3 0	4 1	14 2	6 0	3	1	5 0	30 1
33 Hewitt, Dewight	0-0	0-0	0-0	1	2	3	1	0	0	1	0	1	13
34 Lowe, Jody	2-4	0-0	2-2	2	1	3	1	6	2	2	0	3	9
40 Hall, David	0-0 4-9	0-0 3-7	0 - 0 0 - 0	0	0 3	0 3	0 5	0 11	0	0	1	0 1	1 15
50 McGaha, Matthew	1-4	1-3	0-0	0	9	9	2	3	1	2	0	2	21
TEAM				1	1	2							
Totals	25-66	8-28	6-11	9	23	32	24	64	14	15	5	15 1	160
TOTAL FG% 1st Half: 12-31			alf: 13-					me:				ADB	
3-Pt. FG% 1st Half: 6-17 F Throw % 1st Half: 0-2	35.3% 0.0%	2nd Ha		-11 -9	18. 66.			me: me:				EBS 2	
r infow % ist hair. 0-2	0.00	ZIIQ II	all. 0	- 9	00.	1 %	Ga	me.	54	• J ·o		_	
HOME TEAM: Humboldt 30-6													
Herm Thirt Hamberde 30 0	TOT-FG	3-PT		REB	BOUN	DS							
## Player Name			FT-FTA					TP				SI	
00 Rose, Kelsey * 20 Smith, Toylon *	9-19 7-21	0-1 3-12	7-11 8-10	5 1	12 9		2 1	25 25	4 5	3	0	1 1	31 31
32 Epperson, E.J *		0-0	1-2	4		5	0	11	0	3	1	2	31
35 Sain, Derek *		0-0	5-6	7		11	3	9	0	3	2	2	28
40 Johnson, Marcus * 11 Shutes, Carlos	5-10 0-1	2-5 0-0	1-4 0-0	3	3	6 0	2 1	13	2	0	0	2	23 1
15 Roe, Will Parker	0-0	0-0	0-0	0	0	0	0	0	0	0	0	0	0+
23 Hunt, Chauncey	0-0	0-0	1-2	1	1	2	0	1	0	0	0	0	1
24 Parham, Raymond 31 Jackson, Odell	0-0 0-0	0-0 0-0	0-0 0-0	0	0 2	0 2	0 2	0	0	0	0	0	1 10
52 Perry, DeAndre	0-0	0-0	0-0	0	1	1	0	0	0	0	0	0	3
TEAM						4							
Totals	28-65	5-18	23-37	23	35	58	11	84	11	20	3	8 1	160
TOTAL FG% 1st Half: 15-34			alf: 13-					me:				ADB	
3-Pt. FG% 1st Half: 5-12			alf: 0- alf: 18-					me: me:				EBS 5	
F Throw % 1st Half: 5-8	04.56	ZIIQ H	all: 10-	-29	02.	16	Ga	me:	02	· ∠ ō		5	
Officials, Billy Dobinson													
Officials: Billy Robinson Technical fouls: Cosby-Bl													
Attendance: Score by Periods		lst 2no	d 3rd	4th	1	Tota	al						
Cosby		13 1° 21 1	7 12 9 20				64 84						

1st PERIOD Play-by-Play (Page 1)				
HOME TEAM: Humboldt	TIME		MAR	VISITORS: Cosby
GOOD! 3 PTR by Smith, Toylon	07:41		н 3	
ASSIST by Rose, Kelsey	07:41			
REBOUND (DEF) by (TEAM)	07:28			MISSED 3 PTR by Jenkins, Todd
TURNOVR by Sain, Derek	07:03			
DEDOUND (DEE) 1 D V 1	07:02			STEAL by Rone, Kelvin
REBOUND (DEF) by Rose, Kelsey MISSED JUMPER by Rose, Kelsey	06:50 06:41			MISSED 3 PTR by Manning, Dexter REBOUND (DEF) by Hewitt, Dewight
MISSED JUMPER by Rose, Keisey	06:41		ប 1	GOOD! JUMPER by Rone, Kelvin
	06:28	J-Z	11 1	ASSIST by Blakely, Timmy
MISSED 3 PTR by Johnson, Marcus	06:19			notice by brancis, rimany
REBOUND (OFF) by Sain, Derek	06:19			
GOOD! JUMPER by Epperson, E.J. [PNT]	06:13	5-2	н 3	
ASSIST by Johnson, Marcus	06:13			
	06:02	5-5	T 1	GOOD! 3 PTR by Blakely, Timmy
TURNOVR by Epperson, E.J.	05:48			
	05:47		0	STEAL by Hewitt, Dewight
	05:34	5-7	V 2	GOOD! JUMPER by Blakely, Timmy [PNT]
MISSED 3 PTR by Smith, Toylon	05:34 05:22			ASSIST by Manning, Dexter
REBOUND (OFF) by Rose, Kelsey	05:22			
GOOD! JUMPER by Rose, Kelsey [PNT]	05:18	7-7	т 2	
coop. Commit by nobe, nersey [INT]	05:09			TURNOVR by Manning, Dexter
STEAL by Johnson, Marcus	05:07			,
GOOD! LAYUP by Johnson, Marcus [FB/PNT]	05:05	9-7	н 2	
	04:50			TURNOVR by Manning, Dexter
GOOD! FT SHOT by Rose, Kelsey	04:31	10-7	н 3	FOUL by Hewitt, Dewight
GOOD! FT SHOT by Rose, Kelsey		11-7	H 4	
	04:20			MISSED 3 PTR by Rone, Kelvin
	04:20			REBOUND (OFF) by Hewitt, Dewight
CORPAT has Branches B. T.	04:15			TURNOVR by Hewitt, Dewight
STEAL by Epperson, E.J. MISSED 3 PTR by Smith, Toylon	04:14 04:09			
REBOUND (OFF) by Epperson, E.J.	04:09			
MISSED JUMPER by Rose, Kelsey	04:00			REBOUND (DEF) by Hewitt, Dewight
REBOUND (DEF) by Smith, Toylon	03:53			MISSED 3 PTR by Manning, Dexter
GOOD! LAYUP by Epperson, E.J. [PNT]		13-7	н 6	, , , , , , , , , , , , , , , , , , ,
ASSIST by Smith, Toylon	03:42			
	03:36			TIMEOUT 30sec
SUB IN : McGaha, Matthew	03:36			
REBOUND (DEF) by (TEAM)	03:27			MISSED 3 PTR by McGaha, Matthew
MISSED JUMPER by Smith, Toylon	03:15	10 10		REBOUND (DEF) by Rone, Kelvin
		13-10	Н 3	GOOD! 3 PTR by Rone, Kelvin
MISSED JUMPER by Smith, Toylon	03:03 02:52			ASSIST by Blakely, Timmy
REBOUND (OFF) by Smith, Toylon	02:52			
GOOD! 3 PTR by Smith, Toylon		16-10	н 6	
ASSIST by Rose, Kelsey	02:46			
REBOUND (DEF) by Rose, Kelsey	02:30			MISSED JUMPER by Manning, Dexter
MISSED JUMPER by Johnson, Marcus	02:23			REBOUND (DEF) by Blakely, Timmy
	02:06	16-13	н 3	GOOD! 3 PTR by Rone, Kelvin
	02:06			ASSIST by Manning, Dexter
GOOD! JUMPER by Rose, Kelsey		18-13	Н 5	
REBOUND (DEF) by Rose, Kelsey	01:27			MISSED JUMPER by Manning, Dexter
SUB IN : Lowe, Jody TURNOVR by Smith, Toylon	01:21 01:18			
TORNOVE DY SMITCH, TOYLOH	01:16			STEAL by Manning, Dexter
BLOCK by Sain, Derek	01:10			MISSED LAYUP by Manning, Dexter
REBOUND (DEF) by Smith, Toylon	01:12			
GOOD! JUMPER by Smith, Toylon [PNT]	01:06	20-13	н 7	
REBOUND (DEF) by Rose, Kelsey	00:46			MISSED JUMPER by Blakely, Timmy
GOOD! FT SHOT by Epperson, E.J.	00:38		Н 8	FOUL by Rone, Kelvin
MISSED FT SHOT by Epperson, E.J.	00:38			REBOUND (DEF) by Blakely, Timmy
REBOUND (DEF) by Smith, Toylon	00:26			MISSED 3 PTR by Rone, Kelvin
MISSED 3 PTR by Johnson, Marcus	00:18			REBOUND (DEF) by Rone, Kelvin
	00:02 00:02			MISSED 3 PTR by Manning, Dexter REBOUND (OFF) by Lowe, Jody
	00:02			repoond (off) by howe, body

2nd PERIOD Play-by-Play (Page 1)				
HOME TEAM: Humboldt				VISITORS: Cosby
SUB IN : McGaha, Matthew	08:00			
SUB IN : Rone, Kelvin	08:00			
SUB IN : Jenkins, Todd	08:00			
SUB IN : Manning, Dexter SUB IN : Blakely, Timmy	08:00 08:00			
BLOCK by Sain, Derek	07:52			MISSED JUMPER by McGaha, Matthew
,	07:51			REBOUND (OFF) by Jenkins, Todd
	07:48			MISSED LAYUP by Jenkins, Todd
	07:48			REBOUND (OFF) by Blakely, Timmy
STEAL by Sain, Derek	07:42 07:40			TURNOVR by Blakely, Timmy
TURNOVR by Sain, Derek	07:40			
Totalo IX 21 Sain, Bolon	07:34			STEAL by McGaha, Matthew
	07:33	21-15	н 6	GOOD! LAYUP by Blakely, Timmy [PNT]
MISSED 3 PTR by Smith, Toylon	07:27			
REBOUND (OFF) by Sain, Derek	07:27			
MISSED JUMPER by Sain, Derek	07:24			
REBOUND (OFF) by Rose, Kelsey	07:24 07:23			FOUL by Rone, Kelvin
SUB IN : Hewitt, Dewight	07:23			TOOL BY NOTICE, NCIVITY
SUB OUT: McGaha, Matthew	07:23			
MISSED JUMPER by Rose, Kelsey	07:21			REBOUND (DEF) by Manning, Dexter
				GOOD! LAYUP by Jenkins, Todd [PNT]
GOOD! 3 PTR by Johnson, Marcus		24-17	н 7	
ASSIST by Smith, Toylon	07:01			MICCED 2 DED by Dislocky Dimmy
REBOUND (DEF) by Rose, Kelsey MISSED JUMPER by Epperson, E.J.	06:46 06:35			MISSED 3 PTR by Blakely, Timmy
REBOUND (OFF) by Johnson, Marcus	06:35			
MISSED JUMPER by Johnson, Marcus	06:32			
REBOUND (OFF) by Epperson, E.J.	06:32			
	06:24			FOUL by Rone, Kelvin
SUB IN : Brown, Cody	06:24			
SUB OUT: Rone, Kelvin GOOD! 3 PTR by Smith, Toylon	06:24	27-17	⊔ 1∩	
ASSIST by Rose, Kelsey	06:21		11 10	
			н 7	GOOD! 3 PTR by Brown, Cody
	06:06			ASSIST by Manning, Dexter
MISSED JUMPER by Rose, Kelsey				
REBOUND (DEF) by Rose, Kelsey	05:38		0	MISSED 3 PTR by Brown, Cody
GOOD! JUMPER by Smith, Toylon ASSIST by Johnson, Marcus	05:27	29-20	н 9	
ADDIST by Common, Marcus			н 6	GOOD! 3 PTR by Manning, Dexter
GOOD! JUMPER by Rose, Kelsey		31-23		coos. o lin si naming, sonooi
ASSIST by Smith, Toylon	04:53			
REBOUND (DEF) by Rose, Kelsey	04:41			MISSED 3 PTR by Manning, Dexter
TURNOVR by Rose, Kelsey	04:30			
	04:28		п 6	STEAL by Manning, Dexter GOOD! LAYUP by Blakely, Timmy [FB/PNT]
	04:26		11 0	ASSIST by Manning, Dexter
MISSED 3 PTR by Smith, Toylon	04:17			neerer of naming, senser
REBOUND (OFF) by Sain, Derek	04:17			
GOOD! JUMPER by Sain, Derek		33-25		
2000 L 2 DED 1 - 7 1		33-27		GOOD! LAYUP by Manning, Dexter [PNT]
GOOD! 3 PTR by Johnson, Marcus ASSIST by Smith, Toylon	03:41	36-27	Н 9	
REBOUND (DEF) by Johnson, Marcus	03:41			MISSED 3 PTR by Manning, Dexter
1=2000.2 (2=2, 01 000.000, 000.2000	03:22			FOUL by Jenkins, Todd
	03:22			TIMEOUT TEAM
GOOD! FT SHOT by Sain, Derek		37-27		
GOOD! FT SHOT by Sain, Derek		38-27	н 11	
SUB IN : McGaha, Matthew SUB OUT: Brown, Cody	03:22 03:22			SUB IN : Perry, DeAndre SUB OUT: Sain, Derek
SOB OUT. Brown, cody			н 8	GOOD! 3 PTR by McGaha, Matthew
	03:04		-11 0	ASSIST by Manning, Dexter
TURNOVR by Smith, Toylon	02:51			<u>.</u>
	02:50			STEAL by McGaha, Matthew
FOUL by Johnson, Marcus	02:48			
REBOUND (DEF) by Perry, DeAndre	02:40			MISSED LAYUP by Blakely, Timmy
TURNOVR by Smith, Toylon	02:30 02:28			STEAL by Blakely, Timmy
REBOUND (DEF) by Johnson, Marcus	02:28			MISSED LAYUP by Blakely, Timmy
, , , , , , , , , , , , , , , , , , , ,				

MISSED JUMPER by Rose, Kelsey FOUL by Rose, Kelsey	02:15 01:37	REBOUND (DEF) by McGaha, Matthew MISSED FT SHOT by Manning, Dexter
REBOUND (DEF) by Rose, Kelsey	01:37 01:37 01:37	REBOUND (OFF) by (DEADBALL) MISSED FT SHOT by Manning, Dexter SUB IN : Sain, Derek
GOOD! JUMPER by Rose, Kelsey [PNT]	01:37 01:15 40-30 H 10 01:00	SUB OUT: Perry, DeAndre TURNOVR by Jenkins, Todd
MISSED JUMPER by Rose, Kelsey REBOUND (OFF) by Johnson, Marcus	00:42 00:42	,
MISSED FT SHOT by Johnson, Marcus REBOUND (OFF) by (DEADBALL)	00:38 00:38	FOUL by McGaha, Matthew
MISSED FT SHOT by Johnson, Marcus	00:38 00:04 00:04	REBOUND (DEF) by Jenkins, Todd FOUL by Blakely, Timmy TURNOVR by Blakely, Timmy
MISSED 3 PTR by Smith, Toylon	00:00	REBOUND (DEF) by Blakely, Timmy

Humboldt 40, Cosby 30

3rd PERIOD Play-by-Play (Page 1) HOME TEAM: Humboldt	TIME	SCORE	MAR	VISITORS: Cosby
SUB IN : McGaha, Matthew	08:00			
SUB IN : Rone, Kelvin	08:00			
SUB IN : Hewitt, Dewight	08:00			
SUB IN : Manning, Dexter	08:00			
SUB IN : Blakely, Timmy	08:00			
SUB IN : Jenkins, Todd	08:00	40 20	TT 10	
GOOD! JUMPER by Epperson, E.J.	07:40	42-30	H 12	
MIGGED THAT I have been been been been been been been be	07:25			TURNOVR by Jenkins, Todd REBOUND (DEF) by Blakely, Timmy
MISSED JUMPER by Rose, Kelsey REBOUND (DEF) by Epperson, E.J.	07:13			MISSED 3 PTR by Rone, Kelvin
MISSED 3 PTR by Smith, Toylon	07:07 06:59			REBOUND (DEF) by McGaha, Matthew
REBOUND (DEF) by Smith, Toylon	06:47			MISSED 3 PTR by McGaha, Matthew
MISSED 3 PTR by Rose, Kelsey	06:31			MISSED 3 FIR by McGana, Macchew
REBOUND (OFF) by Sain, Derek	06:31			
TURNOVR by Sain, Derek	06:27			
TIMEOUT 30sec	06:27			
FOUL by Johnson, Marcus	06:20			
REBOUND (DEF) by Smith, Toylon	06:13			MISSED JUMPER by Blakely, Timmy
MISSED FT SHOT by Rose, Kelsey	06:07			FOUL by Rone, Kelvin
REBOUND (OFF) by (DEADBALL)	06:07			room by none, nervin
MISSED FT SHOT by Rose, Kelsey	06:07			REBOUND (DEF) by McGaha, Matthew
SUB IN : Brown, Cody	06:07			nazoonz (zzr, z, nocana, naconew
SUB OUT: Rone, Kelvin	06:07			
FOUL by Sain, Derek	05:54			MISSED FT SHOT by Manning, Dexter
1002 01 00201, 202011	05:54			REBOUND (OFF) by (DEADBALL)
REBOUND (DEF) by Johnson, Marcus	05:54			MISSED FT SHOT by Manning, Dexter
MISSED JUMPER by Smith, Toylon	05:44			REBOUND (DEF) by McGaha, Matthew
,	05:37	42-32	н 10	GOOD! LAYUP by Jenkins, Todd [PNT]
	05:37			ASSIST by McGaha, Matthew
MISSED 3 PTR by Johnson, Marcus	05:23			REBOUND (DEF) by McGaha, Matthew
•	05:19			SUB IN : Jackson, Odell
	05:19			SUB OUT: Johnson, Marcus
REBOUND (DEF) by Smith, Toylon	05:09			MISSED JUMPER by Brown, Cody
FOUL by Rose, Kelsey	05:02			
TURNOVR by Rose, Kelsey	05:02			
	04:52			MISSED JUMPER by Blakely, Timmy
	04:52			REBOUND (OFF) by Blakely, Timmy
BLOCK by Epperson, E.J.	04:49			MISSED JUMPER by Blakely, Timmy
REBOUND (DEF) by Jackson, Odell	04:47			
GOOD! JUMPER by Smith, Toylon	04:40	44-32	Н 12	
	04:29			TURNOVR by McGaha, Matthew
STEAL by Sain, Derek	04:28			
MISSED JUMPER by Epperson, E.J.	04:23			BLOCK by Blakely, Timmy
REBOUND (OFF) by (TEAM)	04:23			
	04:23			TIMEOUT TEAM
MISSED JUMPER by Epperson, E.J.	04:13			REBOUND (DEF) by McGaha, Matthew
	04:02			TURNOVR by McGaha, Matthew
STEAL by Rose, Kelsey	04:00			
GOOD! DUNK by Rose, Kelsey [FB/PNT]	03:57			
	03:50	46-34	Н 12	GOOD! JUMPER by Blakely, Timmy [PNT]
	03:50	40.01		ASSIST by Brown, Cody
GOOD! JUMPER by Smith, Toylon	03:41	48-34	н 14	
FOUL by Jackson, Odell	03:14			

SUB IN : Lowe, Jody	03:14			
SUB OUT: McGaha, Matthew	03:14			
SUB IN : McGaha, Matthew	03:12			
SUB OUT: Brown, Cody	03:12			
REBOUND (DEF) by Sain, Derek	03:02			MISSED 3 PTR by Manning, Dexter
	02:56			FOUL by Manning, Dexter
MISSED 3 PTR by Smith, Toylon	02:55			
REBOUND (OFF) by Rose, Kelsey	02:55			
GOOD! JUMPER by Rose, Kelsey	02:50	50-34	Н 16	
GOOD! FT SHOT by Rose, Kelsey				FOUL by Jenkins, Todd
	02:40	51-36	Н 15	GOOD! LAYUP by Blakely, Timmy [PNT]
FOUL by Sain, Derek	02:40			MISSED FT SHOT by Blakely, Timmy
REBOUND (DEF) by Smith, Toylon	02:40			
SUB IN : Valentine, Russell	02:40			
SUB OUT: Jenkins, Todd	02:40			
TURNOVR by Jackson, Odell	02:14			
	02:12			STEAL by Lowe, Jody
	02:11			TURNOVR by Lowe, Jody
STEAL by Smith, Toylon	02:10			
GOOD! JUMPER by Rose, Kelsey	02:06	53-36	н 17	
ASSIST by Smith, Toylon	02:06			
	01:54	53-38	н 15	GOOD! LAYUP by Blakely, Timmy [PNT]
	01:54			ASSIST by Lowe, Jody
MISSED JUMPER by Rose, Kelsey	01:45			· · · · · ·
REBOUND (OFF) by Sain, Derek	01:45			
MISSED JUMPER by Sain, Derek	01:42			
REBOUND (OFF) by Rose, Kelsey	01:42			
GOOD! FT SHOT by Rose, Kelsey		54-38	н 16	FOUL by Blakely, Timmy
MISSED FT SHOT by Rose, Kelsey	01:41			, , , , , , , , , , , , , , , , , , ,
REBOUND (OFF) by Sain, Derek	01:41			
GOOD! FT SHOT by Sain, Derek		55-38	н 17	FOUL by Blakely, Timmy
GOOD! FT SHOT by Sain, Derek		56-38		1 1 1
REBOUND (DEF) by Smith, Toylon	01:27		11 10	MISSED 3 PTR by Manning, Dexter
MISSED JUMPER by Smith, Toylon	01:19			middle 3 fin by namning, beneel
REBOUND (OFF) by Rose, Kelsey	01:19			
MISSED JUMPER by Rose, Kelsey	01:16			
REBOUND (OFF) by Epperson, E.J.	01:16			
GOOD! JUMPER by Epperson, E.J.		58-38	н 20	
GOOD: SOMEER BY EPPELSON, E.S.	01:10			GOOD! JUMPER by Blakely, Timmy [PNT]
TURNOVR by Epperson, E.J.	00:55	30 40	11 10	GOOD: GOMIEK BY Blakely, limmy [IN1]
TORNOVE DY EPPELSON, E.O.	00:53			STEAL by Manning, Dexter
		50_12	II 16	GOOD! LAYUP by Lowe, Jody [PNT]
COOR HIMDER by Rose Volcey		60-42		
GOOD! JUMPER by Rose, Kelsey	00:14		н то	
	00:06			FOUL by Manning, Dexter TURNOVR by Manning, Dexter
OUD TN . Tankina Madd				TURNOVE by Manning, Dexter
SUB IN : Jenkins, Todd	00:06			
SUB OUT: Lowe, Jody	00:06			
SUB OUT: Valentine, Russell	00:06			DIOGE 1 W 1 5
MISSED 3 PTR by Smith, Toylon	00:01			BLOCK by Manning, Dexter
	00:00			REBOUND (DEF) by McGaha, Matthew

Humboldt 60, Cosby 42

4th PERIOD Play-by-Play (Page 1) HOME TEAM: Humboldt	TIME	SCORE	MAR	VISITORS: Cosby
SUB IN : Rone, Kelvin	08:00			SUB IN : Jackson, Odell
SUB IN : Hewitt, Dewight	08:00			SUB OUT: Johnson, Marcus
SUB IN : Jenkins, Todd	08:00			
SUB IN : Blakely, Timmy	08:00			
SUB IN : Manning, Dexter	08:00			
TURNOVR by Smith, Toylon	07:48			
	07:46			STEAL by Blakely, Timmy
	07:42			TURNOVR by Blakely, Timmy
STEAL by Epperson, E.J.	07:39			
GOOD! FT SHOT by Sain, Derek	07:38	61-42	Н 19	FOUL by Blakely, Timmy
MISSED FT SHOT by Sain, Derek	07:38			REBOUND (DEF) by Rone, Kelvin
	07:28	61-45	Н 16	GOOD! 3 PTR by Rone, Kelvin
	07:28			ASSIST by Blakely, Timmy
GOOD! JUMPER by Epperson, E.J.	07:12	63-45	Н 18	
REBOUND (DEF) by Sain, Derek	07:05			MISSED LAYUP by Manning, Dexter
MISSED 3 PTR by Smith, Toylon	06:58			
REBOUND (OFF) by Epperson, E.J.	06:58			
TURNOVR by Epperson, E.J.	06:53			
	06:52			STEAL by Blakely, Timmy

	06:50	63-47	н 16	GOOD! LAYUP by Manning, Dexter [PNT]
	06:50			ASSIST by Blakely, Timmy
FOUL by Smith, Toylon	06:41			
TURNOVR by Smith, Toylon TIMEOUT TEAM	06:41 06:41			
SUB IN : Lowe, Jody	06:41			
SUB OUT: Manning, Dexter	06:41			
REBOUND (DEF) by Rose, Kelsey	06:32			MISSED 3 PTR by Jenkins, Todd
GOOD! JUMPER by Rose, Kelsey [PNT]	06:21	65-47	н 18	-
REBOUND (DEF) by Rose, Kelsey	06:08			MISSED 3 PTR by Rone, Kelvin
TURNOVR by Rose, Kelsey	06:01			
	05:59			STEAL by Lowe, Jody
				GOOD! LAYUP by Lowe, Jody [PNT]
GOOD! FT SHOT by Smith, Toylon	05:49			FOUL by Lowe, Jody
GOOD! FT SHOT by Smith, Toylon SUB IN: Manning, Dexter	05:49 05:49	67-49	H 18	
SUB IN : McGaha, Matthew	05:49			
SUB OUT: Hewitt, Dewight	05:49			
SUB OUT: Lowe, Jody	05:49			
REBOUND (DEF) by Rose, Kelsey	05:37			MISSED JUMPER by Manning, Dexter
TURNOVR by Smith, Toylon	05:18			
REBOUND (DEF) by Rose, Kelsey	05:09			MISSED JUMPER by Rone, Kelvin
GOOD! FT SHOT by Rose, Kelsey	05:04	68-49	Н 19	FOUL by Rone, Kelvin
MISSED FT SHOT by Rose, Kelsey	05:04			REBOUND (DEF) by Lowe, Jody
SUB IN : Lowe, Jody	05:04 05:04			
SUB OUT: Rone, Kelvin		69_51	บ 17	GOOD! LAYUP by Blakely, Timmy [PNT]
	04:50	00-31	11 1/	ASSIST by Manning, Dexter
MISSED JUMPER by Smith, Toylon	04:28			negret of naming, senser
REBOUND (OFF) by Sain, Derek	04:28			
GOOD! DUNK by Sain, Derek [PNT]	04:25	70-51	н 19	
	04:11	70-53	н 17	GOOD! JUMPER by Manning, Dexter
SUB IN : Brown, Cody	04:09			SUB IN : Johnson, Marcus
SUB OUT: Blakely, Timmy	04:09			SUB OUT: Sain, Derek
TURNOVR by Smith, Toylon	03:53			CMETAL 1 M ' D '
	03:51 03:49			STEAL by Manning, Dexter MISSED LAYUP by Lowe, Jody
	03:49			REBOUND (OFF) by Jenkins, Todd
			н 14	GOOD! 3 PTR by Manning, Dexter
	03:40	, , ,		TIMEOUT TEAM
SUB IN : Blakely, Timmy	03:40			
SUB OUT: Brown, Cody	03:40			
GOOD! FT SHOT by Smith, Toylon				FOUL by Jenkins, Todd
GOOD! FT SHOT by Smith, Toylon	03:36		Н 16	
REBOUND (DEF) by Jackson, Odell	03:28			MISSED 3 PTR by Blakely, Timmy
TURNOVR by Jackson, Odell FOUL by Jackson, Odell	03:24		II 15	STEAL by Lowe, Jody GOOD! FT SHOT by Lowe, Jody
root by Jackson, Odell	03:24			GOOD! FT SHOT by Lowe, Jody
	03:24	72 30	11 11	SUB IN: Sain, Derek
	03:24			SUB OUT: Jackson, Odell
GOOD! FT SHOT by Rose, Kelsey	03:17	73-58	н 15	FOUL by Jenkins, Todd
GOOD! FT SHOT by Rose, Kelsey	03:17	74-58	Н 16	
REBOUND (DEF) by Sain, Derek	03:07			MISSED JUMPER by Manning, Dexter
TURNOVR by Smith, Toylon	03:00			
	02:55			MISSED 3 PTR by Manning, Dexter
FOUL her Coin Donals	02:55		TT 1 E	REBOUND (OFF) by Manning, Dexter GOOD! FT SHOT by Manning, Dexter
FOUL by Sain, Derek	02:51			GOOD! FT SHOT by Manning, Dexter GOOD! FT SHOT by Manning, Dexter
GOOD! DUNK by Johnson, Marcus [PNT]	02:31	76-60		
ASSIST by Rose, Kelsey	02:34	70 00	11 10	
REBOUND (DEF) by Sain, Derek	02:22			MISSED JUMPER by Manning, Dexter
GOOD! FT SHOT by Smith, Toylon	02:19	77-60	н 17	FOUL by Manning, Dexter
MISSED FT SHOT by Smith, Toylon	02:19			REBOUND (DEF) by McGaha, Matthew
	02:08			TURNOVR by Lowe, Jody
GOOD! FT SHOT by Johnson, Marcus	02:05	78-60	Н 18	FOUL by McGaha, Matthew
MISSED FT SHOT by Johnson, Marcus	02:05			
REBOUND (OFF) by Johnson, Marcus	02:05	00 60	11 20	
GOOD! JUMPER by Johnson, Marcus	02:03 01:53		п 20	MISSED LAYUP by Manning, Dexter
	01:53			REBOUND (OFF) by Lowe, Jody
REBOUND (DEF) by Smith, Toylon	01:45			MISSED JUMPER by Lowe, Jody
MISSED JUMPER by Epperson, E.J.	01:37			BLOCK by Blakely, Timmy
	01:35			REBOUND (DEF) by McGaha, Matthew
	01:32			FOUL TECHNCL by Blakely, Timmy
	01:32			FOUL by Blakely, Timmy
COOR DE GUOT has Called To 3	01:32		77 00	TURNOVR by Blakely, Timmy
GOOD! FT SHOT by Smith, Toylon	U1:32	81-60	н 21	

MISSED FT SHOT by Smith, Toylon	01:32			
REBOUND (OFF) by (DEADBALL)	01:32			
SUB IN : Brown, Cody	01:32			
SUB OUT: Blakely, Timmy	01:32			
TURNOVR by Smith, Toylon	01:15			
Totalovii 2, omion, iojion	01:14			STEAL by Manning, Dexter
	01:10			MISSED LAYUP by Manning, Dexter
	01:10			REBOUND (OFF) by (TEAM)
	00:57	81-62	н 19	GOOD! JUMPER by Brown, Cody
	00:57	01 02	11 17	ASSIST by Lowe, Jody
GOOD! FT SHOT by Smith, Toylon	00:53	82-62	н 20	FOUL by Manning, Dexter
GOOD! FT SHOT by Smith, Toylon	00:53			2 3.
SUB IN : Lowe, Cody	00:53			SUB IN : Parham, Raymond
SUB IN : Fowler, Steven	00:53			SUB IN : Hunt, Chauncey
SUB IN : Grooms, Spencer	00:53			SUB IN : Shutes, Carlos
SUB IN : Sneed, Brian	00:53			SUB IN : Perry, DeAndre
SUB IN : Hall, David	00:53			SUB OUT: Sain, Derek
SUB OUT: Lowe, Jody	00:53			SUB OUT: Rose, Kelsey
SUB OUT: Manning, Dexter	00:53			SUB OUT: Smith, Toylon
SUB OUT: Jenkins, Todd	00:53			SUB OUT: Epperson, E.J.
SUB OUT: Brown, Cody	00:53			sob col. apperson, E.c.
SUB OUT: McGaha, Matthew	00:53			
bob oor. Heddina, Hattinew	00:41			TURNOVR by Sneed, Brian
STEAL by Johnson, Marcus	00:40			
MISSED JUMPER by Shutes, Carlos	00:29			BLOCK by Sneed, Brian
,,	00:29			REBOUND (DEF) by (TEAM)
FOUL by Shutes, Carlos	00:29			
1, 1, 1, 1, 1, 1, 1, 1, 1, 1, 1, 1, 1, 1	00:27	83-63	н 20	GOOD! FT SHOT by Lowe, Cody
	00:27			GOOD! FT SHOT by Lowe, Cody
	00:27			SUB IN : Roe, Will Parker
	00:27			SUB OUT: Johnson, Marcus
MISSED JUMPER by Perry, DeAndre	00:15			BLOCK by Hall, David
REBOUND (OFF) by (TEAM)	00:15			,
MISSED FT SHOT by Perry, DeAndre	00:09			FOUL by Grooms, Spencer
REBOUND (OFF) by (DEADBALL)	00:09			and the second of the second o
MISSED FT SHOT by Perry, DeAndre	00:09			
REBOUND (OFF) by Hunt, Chauncey	00:09			
MISSED FT SHOT by Hunt, Chauncey	00:06			FOUL by Lowe, Cody
REBOUND (OFF) by (DEADBALL)	00:06			111 11 20.0, 0001
GOOD! FT SHOT by Hunt, Chauncey	00:06	84-64	н 20	
REBOUND (DEF) by Hunt, Chauncey	00:01	0. 01	20	MISSED 3 PTR by Lowe, Cody
industrial (BBI) by mane, chauncey	00.01			IIIOODD O III Dy Howe, cody

Official Basketball Box Score -- 1st Half

Cosby vs Humboldt 03/15/06 5:15 PM at Murfreesboro, Tenn. (Murphy Center)

03/15/06 5:15 PM at Murfr	eesboro,	Tenn.	(Murph	у Се	ente	er)							
VISITORS: Cosby 34-2													
## Player Name 05 Grooms, Spencer 10 Sneed, Brian 11 Blakely, Timmy 15 Brown, Cody 21 Jenkins, Todd 22 Valentine, Russell. 23 Fowler, Steven 24 Manning, Dexter 30 Lowe, Cody 33 Hewitt, Dewight 34 Lowe, Jody 40 Hall, David 44 Rone, Kelvin 50 McGaha, Matthew TEAM	TOT-FG FG-FGA 0-0 0-0 4-8 1-2 1-3 0-0 0-0 2-10 0-0 0-0 0-0 0-0 3-5 1-3	3-PT FG-FGA 0-0 0-0 1-2 1-2 0-1 0-0 0-0 1-6 0-0 0-0 0-0 0-0 2-4 1-2	FT-FTA 0-0 0-0 0-0 0-0 0-0 0-0 0-0 0-0 0-0 0-		0 0 3	NDS TOT 0 0 4 0 2 0 0 2 0 3 1 0 2	PF 0 0 1 0 0 0 0 1 0 0 3 1	TP 0 0 9 3 2 0 0 5 0 0 0 8 3	A 0 0 2 0 0 0 0 0 0 0 0 0 0 0	TO 0 0 0 2 0 1 0 0 0 0 0 0	BLK 0 0 0 0 0 0 0 0 0 0	S 0 0 1 0 0 0 2 0 1 0 0 1 2	MIN 0 0 16 3 15 0 0 16 0 11 1 0 10 8
Totals	12-31	6-17	0-2	4	11	15	7	30	7	6	0	7	80
TOTAL FG% 1st Half: 12-31 3-Pt. FG% 1st Half: 6-17 F Throw % 1st Half: 0-2	38.7% 35.3% 0.0%												
HOME TEAM: Humboldt 30-6													
<pre>## Player Name 00 Rose, Kelsey* 20 Smith, Toylon* 32 Epperson, E.J* 35 Sain, Derek* 40 Johnson, Marcus* 11 Shutes, Carlos 15 Roe, Will Parker 23 Hunt, Chauncey 24 Parham, Raymond 31 Jackson, Odell 52 Perry, DeAndre TEAM Totals</pre>	4-10 5-12 2-3 1-2 3-7 0-0 0-0 0-0 0-0 0-0	3-PT FG-FGA 0-0 3-8 0-0 0-0 2-4 0-0 0-0 0-0 0-0 0-0 0-0	2-2 0-0 1-2 2-2 0-2 0-0 0-0 0-0 0-0 0-0	OF 2 1 2 3 2 0 0 0 0 0 0 0 0	8 3 0 0 2 0 0 0 0 0	TOT 10 4 2 3 4 0 0 0 0 1 2	1 0 0 0 1 0 0 0 0 0 0	TP 10 13 5 4 8 0 0 0 0 0	A 3 4 0 0 2 0 0 0 0 0 0 9	1 3 1 2 0 0 0 0 0 0	BLK 0 0 0 2 0 0 0 0 0	0 0 1 1 1 0 0 0 0	MIN 16 16 14 16 0 0 0 0 2
TOTAL FG% 1st Half: 15-34 3-Pt. FG% 1st Half: 5-12 F Throw % 1st Half: 5-8	41.7%												
Officials: Billy Robinson, John Dillion, James Blevins Technical fouls: Cosby-None. Humboldt-None. Attendance: Score by Periods Cosby													

2003 Class A State Boys' Basketball Tournament



March 19 - March 22, 2003 - Murphy Center - MTSU - Murfreesboro, TN



03/19/03 3:15 p.m. at Mur		, renn	Murph?	y cente.						
VISITORS: University School Buccaneers 31-4 TOT-FG 3-PT REBOUNDS										
<pre>## Player Name 04 Tillman, Matt* 11 Williams, Gary* 24 Quick, Danny* 30 Bradley, Brandon* 40 Tillman, John* 03 Conley, Matt 12 Collins, Darryl 22 Woodacre, Morgan TEAM Totals</pre>	FG-FGA 2-7 1-5 4-9 8-12	FG-FGA FT- 0-2 1- 0-0 2- 1-2 2- 0-0 5- 0-1 4- 0-1 0- 0-1 0-	FTA OF 4 0 4 0 2 1 6 4 1 1 0 0 0 1 0 2	DE TOT 6 6 2 2 3 4 7 11 4 5 5 5	4 5 1 4 1 11 4 21 4 8 1 2 1 4 0 0	A TO 4 5 1 0 2 3 2 1 1 1 0 1 0 1 0 0 1 10 13	0 1 1 1 1 1 1 1 1 1 1 1 1 1 1 1 1 1 1 1	IN 27 31 31 30 27 9 5 0+		
TOTAL FG% 1st Half: 12-29 3-Pt. FG% 1st Half: 0-3 F Throw % 1st Half: 3-5	41.4% 0.0% 60.0%	2nd Half: 2nd Half: 2nd Half:	1-4	25.0%	Game:	43.5% 14.3% 66.7%	REBS			
24 Webb, Jake * 25 Black, Kent * 34 Ford, Josh *	TOT-FG FG-FGA 1-8 1-6 4-10	FG-FGA FT- 1-2 0- 0-0 5- 2-7 0- 0-4 0- 0-3 5- 0-0 0- 0-0 0- 0-1 0-	FTA OF 0 4 7 6 1 0 0 0 7 5 0 0 0 2 0 0 0 5	5 9 1 7 3 3 4 4 0 5 0 0 2 4	PF TP 3 3 2 7 3 10 3 0 3 25 1 0 5 4 1 0 0 0	A TO 2 2 1 1 1 2 1 2 0 4 0 1 1 0 1 0 7 12	0 0 2 2 0 2 0 4 2 0 2 3	30 26 25 20 32 3 16 6 2		
TOTAL FG% 1st Half: 8-26 3-Pt. FG% 1st Half: 2-8 F Throw % 1st Half: 4-7	30.8% 25.0% 57.1%	2nd Half: 2nd Half: 2nd Half:	1-9	26.3% 11.1% 75.0%	Game:	28.1% 17.6% 66.7%				
Attendance: Score by Periods University School Buccane	Officials: Technical fouls: University School Buccaneers-None. Cosby Eagles-None. Attendance:									

Points in the paint-US 32,CHS 26. Points off turnovers-US 12,CHS 7. 2nd chance points-US 10,CHS 12. Fast break points-US 0,CHS 2. Bench points-US 6,CHS 4. Score tied-2 times. Lead changes-6 times.

Play-By-Play University School Buccaneers vs Cosby Eagles 03/19/03 3:15 p.m. at Murfreesboro, Tenn. - Murphy Center

1st PERIOD Play-by-Play (Page 1) HOME TEAM: Cosby Eagles	TIME	SCORE	MAR	VISITORS: University School Bu
	07:52 07:52 07:46			MISSED LAYUP by Bradley, Brandon REBOUND (OFF) by Bradley, Brandon MISSED JUMPER by Williams, Gary
REBOUND (DEF) by Hall, Kevin MISSED LAYUP by Webb, Jake	07:46 07:38 07:38			REBOUND (DEF) by Tillman, Matt
MISSED 3 PTR by Ford, Josh REBOUND (OFF) by Webb, Jake	07:28 07:13 07:13		V 2	GOOD! JUMPER by Tillman, Matt
MISSED JUMPER by Hall, Kevin	07:06 07:06			REBOUND (DEF) by Tillman, Matt
TURNOVR by Webb, Jake	06:57 06:57 06:37		V 4	GOOD! LAYUP by Bradley, Brandon ASSIST by Tillman, Matt
FOUL by McGaha, Mark TIMEOUT 30sec	06:36 06:35 06:35			STEAL by Quick, Danny
GOOD! 3 PTR by Black, Kent	06:35 06:35 06:25	0-6	V 6	GOOD! FT SHOT by Quick, Danny GOOD! FT SHOT by Quick, Danny
FOUL by Ford, Josh	06:06 06:06			GOOD! FT SHOT by Williams, Gary
REBOUND (DEF) by Ford, Josh MISSED JUMPER by Black, Kent	06:06 06:06 05:51			MISSED FT SHOT by Williams, Gary
REBOUND (OFF) by (TEAM) GOOD! 3 PTR by Hall, Kevin	05:51 05:50 05:39		V 1	BLOCK by Bradley, Brandon
ASSIST by Ford, Josh STEAL by Ford, Josh	05:39 05:17 05:14			TURNOVR by Tillman, Matt
MISSED 3 PTR by Black, Kent	05:07 05:07 04:55		V 3	REBOUND (DEF) by Tillman, Matt GOOD! JUMPER by Tillman, Matt
TURNOVR by Ford, Josh	04:31 04:30		v 3	STEAL by Williams, Gary
	04:28 04:28 04:24			MISSED LAYUP by Williams, Gary REBOUND (OFF) by (TEAM) MISSED JUMPER by Tillman, Matt
REBOUND (DEF) by Ford, Josh GOOD! FT SHOT by McGaha, Mark	04:24 04:24 04:24	7-9	V 2	FOUL by Tillman, Matt
GOOD! FT SHOT by McGaha, Mark STEAL by McGaha, Mark	04:24 04:11 04:10	8-9	V 1	TURNOVR by Tillman, John
GOOD! JUMPER by Black, Kent FOUL by Hall, Kevin	04:03 03:52	10-9	Н 1	WIGGER THANKS I O I I D
	03:40 03:40 03:37	10-11	V 1	MISSED JUMPER by Quick, Danny REBOUND (OFF) by Quick, Danny GOOD! TIP-IN by Quick, Danny
MISSED LAYUP by McGaha, Mark	03:27 03:27 03:22 03:18			BLOCK by Quick, Danny REBOUND (DEF) by Tillman, Matt TURNOVR by Tillman, Matt
STEAL by Ford, Josh MISSED 3 PTR by Black, Kent	03:17 03:11 03:11 03:03			REBOUND (DEF) by Tillman, John TIMEOUT 30sec
GOOD! JUMPER by McGaha, Mark	02:41 02:41			GOOD! JUMPER by Bradley, Brandon ASSIST by Tillman, Matt

ASSIST by Webb, Jake	02:34			
nootot by webs, oake		12-15	77 3	GOOD! LAYUP by Tillman, John
TURNOVR by Black, Kent	01:57	12 10	v J	GOOD. Entrol by IIIIman, com
TORNOVIC BY BLACK, Kene	01:56			STEAL by Tillman, Matt
	01:38			MISSED JUMPER by Quick, Danny
, , ,	01:38			
GOOD! LAYUP by Webb, Jake	01:25	14-15	V 1	
ASSIST by Hall, Kevin	01:25			
	01:10			MISSED JUMPER by Williams, Gary
BLOCK by Black, Kent	01:10			-
	01:08			REBOUND (OFF) by Tillman, John
	00:49	14-17	V 3	GOOD! JUMPER by Bradley, Brandon
	00:49			ASSIST by Williams, Gary
MISSED JUMPER by McGaha, Mark	00:41			
REBOUND (OFF) by Webb, Jake	00:41			
MISSED 3 PTR by Black, Kent	00:36			
	00:36			REBOUND (DEF) by Williams, Gary
	00:18			MISSED JUMPER by Tillman, John
REBOUND (DEF) by Ford, Josh	00:18			
	00:07			FOUL by Tillman, John
MISSED FT SHOT by McGaha, Mark	00:07			_
REBOUND (OFF) by (DEADBALL)	00:07			
MISSED FT SHOT by Webb, Jake	00:07			
REBOUND (OFF) by McGaha, Mark	00:07			

University School Buccaneers 17, Cosby Eagles 14

1st period-only	InPaint	Pts-T/O	2nd-Chc	FastBrk	BnchPts	Ties	Leads
University School Bu	12	2	4	0	0	0	1
Cosby Eagles	2	2	3	0	0	0	1

2nd PERIOD Play-by-Play (Page 1) HOME TEAM: Cosby Eagles	TIME	SCODE	млр	VISITORS: University School Bu
MISSED 3 PTR by Ford, Josh	07:36			
	07:36			REBOUND (DEF) by Conley, Matt
	07:27			MISSED 3 PTR by Quick, Danny
REBOUND (DEF) by Pack, Blake	07:27			
TURNOVR by McGaha, Mark	07:17			
	07:04			MISSED 3 PTR by Conley, Matt
REBOUND (DEF) by Pack, Blake	07:04			
MISSED JUMPER by Blakely, Timmy	06:52			
	06:52			REBOUND (DEF) by Bradley, Brandon
	06:26			TURNOVR by Bradley, Brandon
MISSED 3 PTR by Pack, Blake	06:08			
REBOUND (OFF) by Webb, Jake	06:08			
MISSED JUMPER by Webb, Jake	05:57			
	05:57			REBOUND (DEF) by Conley, Matt
	05:44			MISSED LAYUP by Quick, Danny
REBOUND (DEF) by Webb, Jake	05:44			
	05:43			FOUL by Bradley, Brandon
	05:37			FOUL by Tillman, John
GOOD! FT SHOT by Webb, Jake	05:22	15-17	V 2	
GOOD! FT SHOT by Webb, Jake	05:22	16-17	V 1	
FOUL by Webb, Jake	05:16			
	04:58			MISSED JUMPER by Williams, Gary
BLOCK by Blakely, Timmy	04:58			
	04:56			
GOOD! LAYUP by Blakely, Timmy	04:48	18-17	Н 1	
ASSIST by Pack, Blake	04:48			
FOUL by Blakely, Timmy	04:36			
	04:23	18-19	V 1	GOOD! JUMPER by Quick, Danny
TURNOVR by Hall, Kevin	04:09			
	04:08			STEAL by Quick, Danny
	03:48			MISSED JUMPER by Bradley, Brandon
	03:48			REBOUND (OFF) by Bradley, Brandon
				GOOD! TIP-IN by Bradley, Brandon
GOOD! LAYUP by McGaha, Mark	03:41	20-21	V 1	
	03:11			MISSED 3 PTR by Collins, Darryl

REBOUND (DEF) by (TEAM)	03:11			
TURNOVR by Douglas, Chris	03:07 02:58			STEAL by Tillman, Matt
	02:58	20-23	77 3	GOOD! LAYUP by Collins, Darryl
	02:58	20 25	v J	ASSIST by Tillman, Matt
GOOD! LAYUP by Black, Kent	02:42	22-23	77 1	Abbibi by illiman, Macc
ASSIST by Blakely, Timmy	02:42	22 25	v _	
institut by Brancry, rimmy	02:39			FOUL by Tillman, Matt
MISSED FT SHOT by Black, Kent	02:39			room of receiving these
REBOUND (OFF) by Hall, Kevin	02:39			
	02:33			FOUL by Collins, Darryl
MISSED JUMPER by McGaha, Mark	02:24			,,
,	02:24			REBOUND (DEF) by Bradley, Brandon
	02:19	22-25	V 3	GOOD! LAYUP by Bradley, Brandon
	02:19			ASSIST by Quick, Danny
MISSED LAYUP by McGaha, Mark	02:09			1 ~ , 1
REBOUND (OFF) by Blakely, Timmy	02:09			
MISSED JUMPER by Hall, Kevin	02:04			
•	02:04			BLOCK by Bradley, Brandon
	02:02			REBOUND (DEF) by Conley, Matt
	01:58			MISSED LAYUP by Quick, Danny
REBOUND (DEF) by Hall, Kevin	01:58			
MISSED JUMPER by McGaha, Mark	01:49			
	01:49			REBOUND (DEF) by Bradley, Brandon
	01:19			MISSED JUMPER by Conley, Matt
BLOCK by Blakely, Timmy	01:19			
	01:19			REBOUND (OFF) by (TEAM)
	00:51			MISSED JUMPER by Collins, Darryl
	00:51			REBOUND (OFF) by Collins, Darryl
		22-27	V 5	GOOD! TIP-IN by Collins, Darryl
TURNOVR by McGaha, Mark	00:36			
FOUL by Douglas, Chris	00:29			
	00:08			TURNOVR by Collins, Darryl
STEAL by Pack, Blake	00:07			
MISSED LAYUP by Pack, Blake	00:05			
	00:05			REBOUND (DEF) by Conley, Matt
FOUL by Ford, Josh	00:03			
	00:03			MISSED FT SHOT by Conley, Matt
REBOUND (DEF) by Ford, Josh	00:03			
TURNOVR by Ford, Josh	00:00			
	00:00			STEAL by Collins, Darryl

University School Buccaneers 27, Cosby Eagles 22

2nd period-only		InPaint	Pts-T/O	2nd-Chc	FastBrk	BnchPts	Ties	Leads
University School	Bu	8	4	4	0	4	0	1
Cosby Eagles		6	Ο	0	2	2	Ω	1

3rd PERIOD Play-by-Play (Page 1) HOME TEAM: Cosby Eagles	TIME	SCORE	MAR	VISITORS: University School Bu
	07:48	22-29	v 7	GOOD! LAYUP by Tillman, John
	07:48			ASSIST by Bradley, Brandon
MISSED LAYUP by McGaha, Mark	07:01			
	07:01			BLOCK by Tillman, Matt
REBOUND (OFF) by (TEAM)	06:59			
MISSED 3 PTR by Ford, Josh	06:48			
REBOUND (OFF) by Webb, Jake	06:48			
MISSED JUMPER by McGaha, Mark	06:35			
	06:35			REBOUND (DEF) by Bradley, Brandon
	06:31			MISSED JUMPER by Tillman, John
REBOUND (DEF) by Black, Kent	06:31			
MISSED JUMPER by Webb, Jake	06:19			
	06:19			REBOUND (DEF) by Williams, Gary
	06:12			MISSED JUMPER by Bradley, Brandon
	06:12			REBOUND (OFF) by Bradley, Brandon
	06:10	22-31	V 9	GOOD! LAYUP by Bradley, Brandon
GOOD! LAYUP by McGaha, Mark	06:01	24-31	V 7	
	05:47			TURNOVR by (TEAM)

MISSED LAYUP by Webb, Jake	05:35			
missib missi by webb, cane	05:35			BLOCK by Bradley, Brandon
REBOUND (OFF) by (TEAM)	05:34			,
MISSED JUMPER by McGaha, Mark	05:28			
REBOUND (OFF) by McGaha, Mark	05:28			
MISSED LAYUP by McGaha, Mark	05:25			
	05:25			BLOCK by Bradley, Brandon
	05:23			REBOUND (DEF) by Tillman, Matt
	05:20			MISSED JUMPER by Tillman, Matt
BLOCK by Black, Kent	05:20			
	05:18			REBOUND (OFF) by Bradley, Brandon
	05:11			MISSED JUMPER by Bradley, Brandon
REBOUND (DEF) by Hall, Kevin	05:11	07 01		
GOOD! 3 PTR by Black, Kent	05:04	27-31	V 4	MIDNOVD has Origin Donner
CHENI by Ford Took	04:55			TURNOVR by Quick, Danny
STEAL by Ford, Josh MISSED LAYUP by Ford, Josh	04:54			
REBOUND (OFF) by Hall, Kevin	04.53			
REBOUND (OFF) by hall, kevin	04.53			FOUL by Tillman, John
TURNOVR by Hall, Kevin	04:32			TOOL By TITIMAII, OOIII
Totalovic by harry hoven	04:34			MISSED LAYUP by Tillman, Matt
REBOUND (DEF) by Blakely, Timmy	04:34			miodeb Emior by Tillman, made
	04:33			FOUL by Bradley, Brandon
MISSED LAYUP by Hall, Kevin	04:21			, , , , , , , , , , , , , , , , , , ,
REBOUND (OFF) by Hall, Kevin	04:21			
MISSED JUMPER by Hall, Kevin	04:13			
REBOUND (OFF) by Blakely, Timmy	04:13			
MISSED LAYUP by Blakely, Timmy	04:09			
	04:09			BLOCK by Tillman, John
REBOUND (OFF) by McGaha, Mark	04:07			
GOOD! LAYUP by McGaha, Mark	04:04	29-31	V 2	
	03:58			TIMEOUT TEAM
	03:40	29-33	V 4	GOOD! JUMPER by Bradley, Brandon
	03:40			ASSIST by Tillman, John
MISSED 3 PTR by Black, Kent	03:28			
	03:28			REBOUND (DEF) by Bradley, Brandon
OTTER I W C I W I	03:18			TURNOVR by Quick, Danny
STEAL by McGaha, Mark	03:15 03:12	21 22	77.0	
GOOD! LAYUP by McGaha, Mark FOUL by Pack, Blake	03:12	31-33	V Z	
FOUL Dy Pack, Blake		31_35	7.7 /	GOOD! JUMPER by Williams, Gary
MISSED LAYUP by Blakely, Timmy	02:32	31-33	V 4	GOOD: DOMPER by WIIIIams, Gary
REBOUND (OFF) by Webb, Jake	02:38			
NEDOUND (OII) By Webb, oake	02:35			FOUL by Bradley, Brandon
GOOD! FT SHOT by Webb, Jake		32-35	V 3	room by Bradiey, Brandon
GOOD! FT SHOT by Webb, Jake	02:35			
1111, 1111,	02:25			GOOD! LAYUP by Conley, Matt
	02:25			ASSIST by Bradley, Brandon
	02:05			FOUL by Williams, Gary
GOOD! FT SHOT by McGaha, Mark		34-37	V 3	
GOOD! FT SHOT by McGaha, Mark	02:05			
	01:47			MISSED 3 PTR by Tillman, John
REBOUND (DEF) by (TEAM)	01:47			
	01:36			FOUL by Bradley, Brandon
GOOD! LAYUP by McGaha, Mark		37-37	T 1	
FOUL by Hall, Kevin	01:25			
	01:02			FOUL by Tillman, Matt
WTGGTT 2 DTD 1 D1 1 T	01:02			TURNOVR by Tillman, Matt
MISSED 3 PTR by Black, Kent	00:35			DEDOUND (DEE) 1 C1
	00:35			REBOUND (DEF) by Conley, Matt
DEBOUND (DEE) has Hall Massia	00:12 00:12			MISSED 3 PTR by Tillman, Matt
REBOUND (DEF) by Hall, Kevin MISSED LAYUP by McGaha, Mark	00:12			
math	00:06			REBOUND (DEF) by Tillman, Matt
				11 (, ~ ₁ 1111man, nacc

Cosby Eagles 37, University School Buccaneers 37

3rd period-only	InPaint	Pts-T/O	2nd-Chc	FastBrk	BnchPts	Ties	Leads
University School Bu	ı 8	0	2	0	2	0	0
Cosby Eagles	8	2	4	0	0	1	0

4th PERIOD Play-by-Play (Page 1) HOME TEAM: Cosby Eagles			MAR	VISITORS: University School Bu
MICCED I AVIID by McCaba Mark				
MISSED LAYUP by McGaha, Mark REBOUND (OFF) by McGaha, Mark	07:52 07:52			
GOOD! LAYUP by McGaha, Mark		39-37	н 2	
,	07:45	39-39	т 2	GOOD! LAYUP by Quick, Danny
MISSED JUMPER by McGaha, Mark	07:30			
REBOUND (OFF) by Hall, Kevin	07:30			
MISSED JUMPER by Blakely, Timmy				
REBOUND (OFF) by Webb, Jake	07:25 07:22			FOUL by Tillman, John
MISSED FT SHOT by Webb, Jake	07:22			FOOL By IIIIman, John
REBOUND (OFF) by (DEADBALL)				
GOOD! FT SHOT by Webb, Jake		40-39	н 1	
FOUL by Black, Kent	07:07			
	06:50			FOUL by Tillman, Matt
	06:50			TURNOVR by Tillman, Matt
GOOD! FT SHOT by McGaha, Mark	06:29	41-39		FOUL by Conley, Matt
MISSED FT SHOT by McGaha, Mark	06:29		H Z	
FISSED IT SHOT BY REGARD, MAIN	06:29			REBOUND (DEF) by Tillman, John
	06:13			TURNOVR by Conley, Matt
MISSED LAYUP by McGaha, Mark	05:54			4 4,
REBOUND (OFF) by McGaha, Mark	05:54			
GOOD! JUMPER by McGaha, Mark		43-39	H 4	
	05:26			FOUL by Quick, Danny
MIGGER 2 DER 1 E 1 I I	05:26			TURNOVR by Quick, Danny
MISSED 3 PTR by Ford, Josh REBOUND (OFF) by (TEAM)	05:18 05:18			
MISSED LAYUP by Hall, Kevin	05:14			
missis milit sy marr, nevin	05:14			BLOCK by Bradley, Brandon
	05:12			REBOUND (DEF) by Quick, Danny
FOUL by Hall, Kevin	05:06			
		43-41	Н 2	GOOD! JUMPER by Bradley, Brandon
WT2077 0 777 1 W 11 W 1	04:56			ASSIST by Quick, Danny
MISSED 3 PTR by Hall, Kevin	04:46 04:46			DEDOUND (DEE) by millman John
	04:40			REBOUND (DEF) by Tillman, John MISSED 3 PTR by Tillman, Matt
REBOUND (DEF) by Blakely, Timmy	04:30			THOUSE 5 TIN SY TITIMAN, NACE
FOUL by McGaha, Mark	04:20			
TURNOVR by McGaha, Mark	04:20			
	03:59	43-44	V 1	GOOD! 3 PTR by Quick, Danny
	03:59			ASSIST by Tillman, Matt
MISSED 3 PTR by McGaha, Mark	03:48			DEDOUND (DEE) has out also Donner
FOUL by Black, Kent	03:48 03:39			REBOUND (DEF) by Quick, Danny
TIMEOUT TEAM	03:39			
111111111111111111111111111111111111111	03:31			TURNOVR by Tillman, Matt
STEAL by Ford, Josh	03:30			•
MISSED LAYUP by Hall, Kevin	03:08			
	03:08			BLOCK by Bradley, Brandon
REBOUND (OFF) by (TEAM)	03:06			
MISSED LAYUP by McGaha, Mark	02:44			DEDOUND (DEE) has board as provided
FOUL by Blakely, Timmy	02:44 02:31			REBOUND (DEF) by Bradley, Brandon
room by brakery, rimmy		43-45	V 2	GOOD! FT SHOT by Bradley, Brandon
	02:31			GOOD! FT SHOT by Bradley, Brandon
GOOD! LAYUP by Blakely, Timmy	02:20	45-46	V 1	
ASSIST by Hall, Kevin	02:20			
	02:07			TIMEOUT 30sec
FOUL by Blakely, Timmy	02:02	15 17	77 0	COODI ET CHOT has breakless breakless
	02:02			GOOD! FT SHOT by Bradley, Brandon GOOD! FT SHOT by Bradley, Brandon
TURNOVR by McGaha, Mark	01:50	10 40	v J	coop. If onor by brautcy, brandon
	01:51			STEAL by Tillman, Matt
	01:48			TIMEOUT TEAM
FOUL by Blakely, Timmy	01:19			
	01:19			MISSED FT SHOT by Tillman, Matt

		45-49	V 4	REBOUND (OFF) by (DEADBALL) GOOD! FT SHOT by Tillman, Matt
GOOD! LAYUP by McGaha, Mark		47-49		Good. II bliot by IIIIman, have
FOUL by McGaha, Mark	00:58	-, -,		
1002 101 100011101, 1100211	00:58			MISSED FT SHOT by Tillman, Matt
	00:58			REBOUND (OFF) by (DEADBALL)
	00:58			MISSED FT SHOT by Tillman, Matt
REBOUND (DEF) by Black, Kent	00:58			, , , , , , , , , , , , , , , , , , , ,
TURNOVR by Black, Kent	00:56			
, , ,	00:55			STEAL by Tillman, Matt
FOUL by Blakely, Timmy	00:50			,
1 1. 1	00:50	47-50	V 3	GOOD! FT SHOT by Tillman, John
				GOOD! FT SHOT by Tillman, John
MISSED JUMPER by Webb, Jake	00:39			<u>-</u>
<u> </u>	00:39			REBOUND (DEF) by Quick, Danny
TIMEOUT TEAM	00:36			
FOUL by Black, Kent	00:36			
_	00:36			MISSED FT SHOT by Williams, Gary
	00:36			REBOUND (OFF) by (DEADBALL)
	00:36	47-52	V 5	GOOD! FT SHOT by Williams, Gary
MISSED 3 PTR by McGaha, Mark	00:27			
	00:27			REBOUND (DEF) by Tillman, John
FOUL by Ford, Josh	00:25			
	00:25	47-53	V 6	GOOD! FT SHOT by Tillman, John
	00:25	47-54	V 7	GOOD! FT SHOT by Tillman, John
MISSED 3 PTR by McGaha, Mark	00:20			
	00:20			REBOUND (DEF) by Bradley, Brandon
FOUL by Webb, Jake	00:13			
	00:13	47-55	V 8	GOOD! FT SHOT by Bradley, Brandon
	00:09			MISSED FT SHOT by Bradley, Brandon
	00:09			REBOUND (OFF) by (DEADBALL)
	00:07			MISSED JUMPER by Tillman, John
REBOUND (DEF) by Black, Kent	00:07			
GOOD! LAYUP by McGaha, Mark	00:01	49-55	V 6	
ASSIST by Black, Kent	00:01			

University School Buccaneers 55, Cosby Eagles 49

4th period-only	InPaint	Pts-T/O	2nd-Chc	FastBrk	BnchPts	Ties	Leads
University School B	u 4	6	0	0	0	1	1
Cosby Eagles	10	3	5	0	2	0	1

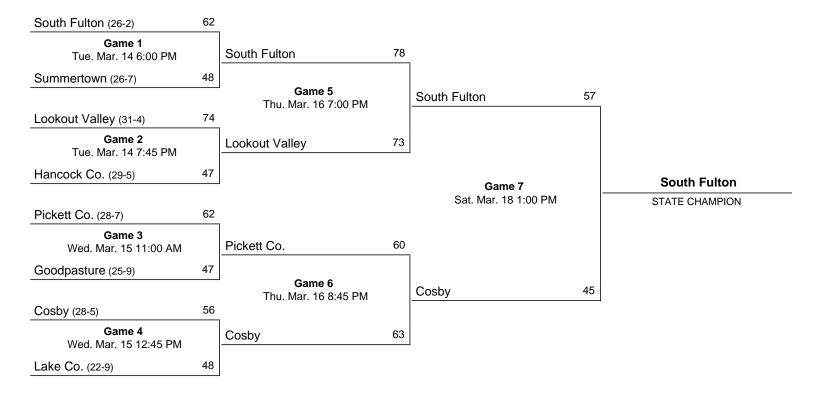
University School Buccaneers vs Cosby Eagles (03/19/03 - Period 4 00:00)

POINTS OFF TURNOVERS University School Buccan Cosby Eagles	1 2 2	_	0	4 - Tot 6 - 12 3 - 7
POINTS IN PAINT University School Buccan Cosby Eagles	1 12 2	2 8 6		4 - 32
2ND CHANCE POINTS University School Buccan Cosby Eagles	1 4 3	2 4 0	-	
FAST BREAK POINTS University School Buccan Cosby Eagles	1 0 0	2 0 2	3 0 0	4 - Tot 0 - 0 0 - 2
BENCH POINTS University School Buccan Cosby Eagles	1 0 0	2 4 2	3 2 0	4 - Tot 0 - 6 2 - 4
SCORE TIED BY University School Buccan Cosby Eagles	1 0 0	2 0 0	3 0 1	4 - Tot 1 - 1 0 - 1
LEAD GAINED BY University School Buccan Cosby Eagles	1 1 1	_	-	

2000 Class A State Boys' Basketball Tournament



March 14 - March 18, 2000 - Murphy Center - MTSU - Murfreesboro, TN



Official Basketball Box Score -- GAME TOTALS -- FINAL STATISTICS Lake County High Falcons vs Cosby High School Eagles 03/15/00 12:45 PM at Murphy Center, Murfreesboro, TN

VISITORS: Lake County Hig	h Falco	ns 22-1	0										
	TOT-FG	3-PT		RE	BOU	NDS							
## Player Name	FG-FGA	FG-FGA	FT-FTA	OF	DE	TOT	PF	TP	A	TO	BLK	S	MIN
10 Hughes, Harold *	5-16	3-11	0-0	8	0	8	3	13	1	1	0	3	29
20 Frison, Donille *	5-17	1-8	0-2	4	2	6	5	11	2	3	0	2	27
32 Hughes, Chris *	1-11	1-8	0-0	1	5	6	5	3	0	1	0	3	29
42 Avery, James *	6-18	0-0	1-2	2	10	12	1	13	3	2	0	2	32
43 Young, Trevor *	1-7	0-5	0-1	3	1	4	5	2	3	2	0	2	21
00 Hayes, Matt	1-1	0-0	0-0	1	0	1	0	2	0	1	0	2	4
12 Gross, Maurice	0-2	0-0	2-2	0	0	0	0	2	0	2	0	0	8
23 Cadney, Shajuan	0-0	0-0	0-0	0	0	0	0	0	0	0	0	0	0+
30 Young, Jerome	1-5	0-2	0-0	5	3	8	5	2	0	0	0	0	10
TEAM				2		2							
Totals	20-77	5-34	3-7	26	21	47	24	48	9	12	0	14	160
TOTAL FG% 1st Half: 8-31	25.8%	2nd H	alf: 12	-46	26.	.18	Gar	me:	26	.0%	DE	ADE	3
3-Pt. FG% 1st Half: 3-14	21.4%	2nd H	alf: 2	-20	10.	. 0%	Gar	me:	14	. 7%	R	EBS	5
F Throw % 1st Half: 1-3	33.3%	2nd H	alf: 2	-4	50.	. 0%	Gar	me:	42	. 98	i i	1	
HOME TEAM: Cosby High Sch	ool Eagl	Les 29-	 5										
	ool Eagl	Les 29-	 5	REI		 1DS							
## Player Name	TOT-FG	3-PT	5 FT-FTA				 PF	TP	 A	TO	BLK	 s	MIN
## Player Name 20 Williams, Josh *	TOT-FG	3-PT					PF 4	TP 0	A 0	2	BLK 0	 s 1	MIN 27
## Player Name 20 Williams, Josh * 22 Coggins, Eric *	TOT-FG FG-FGA 0-2	3-PT FG-FGA	FT-FTA	OF	DE 7 3	TOT	4 2	1000					
## Player Name 20 Williams, Josh * 22 Coggins, Eric * 23 Woody, Andrew *	TOT-FG FG-FGA 0-2 3-12	3-PT FG-FGA 0-0	FT-FTA 0-2	OF 4	DE 7	TOT 11	4	0	0	2	0	1	27
<pre>## Player Name 20 Williams, Josh * 22 Coggins, Eric * 23 Woody, Andrew * 30 Cutshaw, Josh *</pre>	TOT-FG FG-FGA 0-2 3-12 1-5	3-PT FG-FGA 0-0 2-7 1-4	FT-FTA 0-2 10-11	OF 4 1	DE 7 3	TOT 11 4	4 2	0	0	2	0	1 4	27 28
## Player Name 20 Williams, Josh * 22 Coggins, Eric * 23 Woody, Andrew *	TOT-FG FG-FGA 0-2 3-12 1-5 4-4	3-PT FG-FGA 0-0 2-7 1-4 0-0	FT-FTA 0-2 10-11 2-2	OF 4 1 1	DE 7 3 3 5	TOT 11 4 4 6	4 2 3	0 18 5	0 3 3	2 2 4	0 0 0	1 4 1	27 28 29
## Player Name 20 Williams, Josh * 22 Coggins, Eric * 23 Woody, Andrew * 30 Cutshaw, Josh * 33 Shults, Blake * 21 McMahan, Josh	TOT-FG FG-FGA 0-2 3-12 1-5 4-4	3-PT FG-FGA 0-0 2-7 1-4 0-0	FT-FTA 0-2 10-11 2-2 7-10	OF 4 1 1	DE 7 3 3 5	TOT 11 4 4 6	4 2 3 3	0 18 5 15	0 3 3 3 1 0	2 2 4 8	0 0 0	1 4 1	27 28 29 32
## Player Name 20 Williams, Josh * 22 Coggins, Eric * 23 Woody, Andrew * 30 Cutshaw, Josh * 33 Shults, Blake *	TOT-FG FG-FGA 0-2 3-12 1-5 4-4 6-11	3-PT FG-FGA 0-0 2-7 1-4 0-0 0-0	FT-FTA 0-2 10-11 2-2 7-10 3-4	OF 4 1 1 1	DE 7 3 3 5	TOT 11 4 4 6 15	4 2 3 3 0	0 18 5 15	0 3 3 1	2 2 4 8 5	0 0 0 0 5	1 4 1 0	27 28 29 32 32
## Player Name 20 Williams, Josh * 22 Coggins, Eric * 23 Woody, Andrew * 30 Cutshaw, Josh * 33 Shults, Blake * 21 McMahan, Josh	TOT-FG FG-FGA 0-2 3-12 1-5 4-4 6-11 1-5	3-PT FG-FGA 0-0 2-7 1-4 0-0 0-0	FT-FTA 0-2 10-11 2-2 7-10 3-4 0-0	OF 4 1 1 1 0 0	DE 7 3 3 5 14 2 0	TOT 11 4 4 6 15 2	4 2 3 3 0 2	0 18 5 15 15	0 3 3 3 1 0	2 4 8 5	0 0 0 0 5	1 4 1 0 2	27 28 29 32 32 7
## Player Name 20 Williams, Josh* 22 Coggins, Eric* 23 Woody, Andrew* 30 Cutshaw, Josh* 33 Shults, Blake* 21 McMahan, Josh 54 Williams, Tyler	TOT-FG FG-FGA 0-2 3-12 1-5 4-4 6-11 1-5	3-PT FG-FGA 0-0 2-7 1-4 0-0 0-0	FT-FTA 0-2 10-11 2-2 7-10 3-4 0-0	OF 4 1 1 1 0 0	DE 7 3 3 5 14 2	TOT 11 4 4 6 15 2	4 2 3 3 0 2	0 18 5 15 15 2	0 3 3 3 1 0	2 4 8 5 1 0	0 0 0 0 5	1 1 1 0 2 0	27 28 29 32 32 7
## Player Name 20 Williams, Josh* 22 Coggins, Eric* 23 Woody, Andrew* 30 Cutshaw, Josh* 33 Shults, Blake* 21 McMahan, Josh 54 Williams, Tyler TEAM	TOT-FG FG-FGA 0-2 3-12 1-5 4-4 6-11 1-5 0-0	3-PT FG-FGA 0-0 2-7 1-4 0-0 0-0 0-3 0-0	FT-FTA 0-2 10-11 2-2 7-10 3-4 0-0 1-2	OF 4 1 1 1 0 0	DE 7 3 3 5 14 2 0 34	TOT 11 4 4 6 15 2 0	4 2 3 3 0 2 0	0 18 5 15 15 2 1	0 3 3 3 1 0 0	2 4 8 5 1 0	0 0 0 5 0 0	1 1 1 0 2 0	27 28 29 32 32 7 5
## Player Name 20 Williams, Josh* 22 Coggins, Eric* 23 Woody, Andrew* 30 Cutshaw, Josh* 33 Shults, Blake* 21 McMahan, Josh 54 Williams, Tyler Team Totals Totals	TOT-FG FG-FGA 0-2 3-12 1-5 4-4 6-11 1-5 0-0 15-39 28.6%	3-PT FG-FGA 0-0 2-7 1-4 0-0 0-0 0-3 0-0 3-14	FT-FTA 0-2 10-11 2-2 7-10 3-4 0-0 1-2 23-31 alf: 9	OF 4 1 1 1 0 0	DE 7 3 3 5 14 2 0 34 50 .	TOT 11 4 4 6 15 2 0	4 2 3 3 0 2 0	0 18 5 15 15 2 1	0 3 3 1 0 0	2 4 8 5 1 0	0 0 0 5 0 0	1 4 1 0 2 0	27 28 29 32 32 7 5
## Player Name 20 Williams, Josh* 22 Coggins, Eric* 23 Woody, Andrew* 30 Cutshaw, Josh* 33 Shults, Blake* 21 McMahan, Josh 54 Williams, Tyler Team Totals Totals Totals	TOT-FG FG-FGA 0-2 3-12 1-5 4-4 6-11 1-5 0-0 15-39 28.6% 12.5%	3-PT FG-FGA 0-0 2-7 1-4 0-0 0-0 0-3 0-0 3-14 2nd Ha	FT-FTA 0-2 10-11 2-2 7-10 3-4 0-0 1-2 23-31 alf: 9- alf: 9-	OF 4 1 1 1 0 0 8	DE 7 3 3 5 14 2 0 34 50 33 .	TOT 11 4 4 6 15 2 0 42	4 2 3 3 0 2 0 14 Gar	0 18 5 15 15 2 1 56	0 3 3 3 1 0 0	2 4 8 5 1 0 22	0 0 0 5 0 0	1 4 1 0 2 0 9	27 28 29 32 32 7 5
## Player Name 20 Williams, Josh* 22 Coggins, Eric* 23 Woody, Andrew* 30 Cutshaw, Josh* 33 Shults, Blake* 21 McMahan, Josh 54 Williams, Tyler Team Totals Totals Totals	TOT-FG FG-FGA 0-2 3-12 1-5 4-4 6-11 1-5 0-0 15-39 28.6%	3-PT FG-FGA 0-0 2-7 1-4 0-0 0-0 0-3 0-0 3-14 2nd Ha	FT-FTA 0-2 10-11 2-2 7-10 3-4 0-0 1-2 23-31 alf: 9	OF 4 1 1 1 0 0 8	DE 7 3 3 5 14 2 0 34 50 33 .	TOT 11 4 4 6 15 2 0 42	4 2 3 3 0 2 0 14 Gar	0 18 5 15 15 2 1	0 3 3 3 1 0 0	2 4 8 5 1 0 22	0 0 0 5 0 0	1 4 1 0 2 0	27 28 29 32 32 7 5

Officials:

Technical fouls: Lake County High Falcons-None. Cosby High School

Eagles-None.

Attendance:

Score by Periods 1st 2nd 3rd 4th Total Lake County High Falcons..... 11 9 11 17 - 48 Cosby High School Eagles..... 7 13 15 21 - 56

Official Basketball Box Score -- 1st Half Lake County High Falcons vs Cosby High School Eagles 03/15/00 12:45 PM at Murphy Center, Murfreesboro, TN

VISITORS: Lake County High													
	TOT-FG	3-PT		RE:	BOU	NDS							
## Player Name	FG-FGA	FG-FG	A FT-FT	A OF	DE	TOT	PF	TP	A	TO	BLK	S	MIN
10 Hughes, Harold *	3-6	2-4	0-0	3	0	3	2	8	0	1	0	2	15
20 Frison, Donille *	1-7	0 - 4	0-1	2	2	4	1	2	2	2	0	0	16
32 Hughes, Chris *	1-5	1-4	0-0	0	2	2	1	3	0	0	0	0	15
42 Avery, James *	2-8	0-0	1-2	1	5	6	0	5	0	1	0	1	16
43 Young, Trevor *	0-1	0-1	0-0	1		2	3	0	0	1	0	0	7
00 Hayes, Matt	0-0	0-0	0-0	0		0	0	0	0	0	0	0	1
12 Gross, Maurice	0-1	0-0	0-0	0		0	0	0	o	2	0	0	4
30 Young, Jerome	1-3	0-1	0-0	2		4	3	2	0	0	0	0	6
TEAM		-		1	_	1	_	_	•		Ū	J	Ü
Totals	8-31	3-14	1-3		12		10	20	2	7	0	3	80
iotais	0 51	J 14	1 3	10			10	20	_	,	O	_	80
TOTAL FG% 1st Half: 8-31	25.8%	2nd F	Half:	0-0	Ω	.0%	G=	me:	25	88	DE	ם ברום	3
	21.4%			0-0		.0%		me:				EBS	
	33.3%	2nd F		0-0		.0%		me:				1	•
r infow a 1st hair. 1-5	33.5	Ziid i	iall.	0 0	U	.00	Ga	uue.	33	. 50		_	
HOME TEAM: Cosby High Scho	ool Eagl	l e s											
HOME TEAM. COSDY HIGH SCHO	TOT-FG			ਸਵਾ	вои	AD G							
## Player Name	FG-FGA		ייים בייים ב				ਹਜ਼ਾ	TP	70.	TO	BLK	C	MTN
_	0-1	0-0	0-2	2	3	5	1	0	ō	1	0	1	14
22 Coggins, Eric *	1-6	1-3	2-2	1		3	2	5	1	0	0	3	12
23 Woody, Andrew *	0-2	0-2	0-0	ō		1	ō	0	1	1	Ö	0	13
30 Cutshaw, Josh *	1-1	0-0	4-4	1		4	1	6	1	4	Ö	0	16
33 Shults, Blake *	3-6	0-0	0-0	1		4	ō	6	1	0	2	0	16
21 McMahan, Josh	1-5	0-3	0-0	ō	2	2	2	2	ō	1	0	2	7
54 Williams, Tyler	0-0	0-0	1-2	0	0	0	0	1	o	o	0	0	2
TEAM	0 0	0 0	1 2	·	•	•	Ü	_	U	·	O	0	~
Totals	6-21	1-8	7-10	5	14	10	6	20	4	7	2	6	80
TOCATS	0-21	1-0	7 10	5	14	19	O	20	-3	,	2	O	80
TOTAL FG% 1st Half: 6-21	28.6%	2nd H	alf.	0-0	0	. 0%	Ga	me:	28	68	DEA	ADE	ı
3-Pt. FG% 1st Half: 1-8	12.5%	2nd F		0-0		.0%		me:				EBS	
	70.0%	2nd H		0-0		.0%		me:				1	•
I INIOW 6 ISC HAIL. /-IU	, 0.0%	ZIIC I	LULL.	5 0	J		Ga	une.	, 0	. 0 0	•	•	
Officials:													
Technical fouls: Lake Cour	tu High	Falco	ne-Non	o C	acht	, Hi	th C	cho	-1				
	icy nigi	raice	nis non	e. c.	رمدر	, 11±	311 3	CITO	J T				
Eagles-None.													
Attendance:	4	- O-	.a m-	+-1									
Score by Periods		lst 2r 11	1a 10 9 -	tal 20									
Lake County High Falcons				20									
Cosby High School Eagles		, 1	L3 -	20									

Official Basketball Box Score -- GAME TOTALS -- FINAL STATISTICS
Cosby High School Eagles vs Pickett County Bobcats

03/16/00 8:45 PM at Murphy Center Murfreesboro, Tn

VISITORS: Cosby High School	_		5	DH.	DOID	TD C							
	TOT-FG				BOUI								
## Player Name			A FT-FTA					TP			BLK		
20 Williams, Josh *		0-0	1-2	1		4	4	1	3	0	0	1	26
22 Coggins, Eric *		4-12	4-4	0		2	3	16			0	1	30
23 Woody, Andrew *	2-5	1-3		2		5	2	10			_	0	26
30 Cutshaw, Josh *	2-4	0-0	5-6	1	-	4	1	9	6	9	0	2	31
33 Shults, Blake *	7-9	0-0	6-11	1	5	6	2	20	1	1	3	0	32
11 Hunter, Austin	0-0	0-0	0-0	0	0	0	0	0	0	0	0	0	0+
21 McMahan, Josh	2-3	1-1	2-2	0	1	1	1	7	0	3	0	2	12
54 Williams, Tyler	0-0	0-0	0-0	0	0	0	1	0	1	0	0	0	2
TEAM				1	3	4							
Totals	17-36	6-16	23-31	6	20	26	14	63	14	14	3	6	159
TOTAL FG% 1st Half: 15-29	51.7%	2nd F	Half: 2	-7	28	. 68	Ga	me:	47	. 2%	DEZ	ADE	3
3-Pt. FG% 1st Half: 5-12			Malf: 1					me:				EBS	
F Throw % 1st Half: 2-2	100 %		Talf: 21					me:	1000	202 (2)	-	L	
HOME TEAM: Pickett County	Bobcat:	 s 28-8											
	TOT-FG	3-PT		RE	BOU	NDS							
## Player Name	FG-FGA	FG-FGA	FT-FTA	OF	DE	TOT	PF	TP	A	TO	BLK	S	MIN
10 Asberry, Adam *	5-11	1-3	4-6	2	5	7	5	15	0	1	0	0	28
11 Beaty, Jim *	0-1	0-1	0-0	1	4	5	5	0	1	4	0	1	23
14 Asberry, Andy *	4-8	0-3	2-4	0	2	2	2	10	1	2	0	1	30
21 Aaron, Nathan *	6-12	3-7	0-0	0	3	3	4	15	0	2	0	1	30
30 Crouch, John *	6-12	0-3	2-2	0	4	4	4	14	3	1	0	2	29
20 Tompkins, Josh	1-1	0-0	0-0	0	0	0	1	2	0	1	0	1	5
23 Wilkins, Josh	1-2	0-0	2-4	1	1	2	2	4	0	2	0	0	15
TEAM				2	1	3							
Totals	23-47	4-17	10-16	6	20	26	23	60	5	13	0	6	160
TOTAL FG% 1st Half: 12-25	48.0%	2nd H	alf: 11	-22	50.	.0%	Ga	me:	48	9%	DE	ADF	3
3-Pt. FG% 1st Half: 2-8				-9		1000 1000		me:				EBS	
F Throw % 1st Half: 6-8	75.0%			-8				me:				3	
Officials: Technical fouls: Cosby High School Eagles-None. Pickett County Bobcats-None. Attendance:													

Attendance:

Score by Periods	1st	2nd	3rd	4th	To	otal
Cosby High School Eagles	19	18	9	17	_	63
Pickett County Bobcats	12	20	18	10	_	60

Official Basketball Box Score -- 1st Half Cosby High School Eagles vs Pickett County Bobcats 03/16/00 8:45 PM at Murphy Center Murfreesboro, Tn

03/10/00 0.43 FM at Mulphy Center	Mullicesbolo, in

VISITORS: Cosby High School	ol Eagle	es											
	TOT-FG	3-PT		REI	BOUI	NDS							
## Player Name	FG-FGA	FG-FG	A FT-FT	A OF	DE	TOT	PF	TP	A	TO	BLK	S	MIN
20 Williams, Josh *	0-0	0-0	0-0	1	0	1	2	0	3	0	0	0	16
22 Coggins, Eric *	4-12	4-10	0-0	0	1	1	2	12	2	1	0	0	14
23 Woody, Andrew *	1-3	1-2	0-0	2	1	3	2	3	0	0	0	0	10
30 Cutshaw, Josh *	2-4	0-0	0-0	1	_	3	1	4	6	5	0	1	14
33 Shults, Blake *	7-8	0-0	0-0	1	_	4	0	14	1	1	2	0	14
11 Hunter, Austin	0-0	0-0	0-0	0	0	0	0	0	0	0	0	0	0+
21 McMahan, Josh	1-2	0-0	2-2	0	1	1	0	4	0	1	0	2	6
54 Williams, Tyler	0-0	0-0	0-0	0	0	0	1	0	1	0	0	0	-3
TEAM					2	2							
Totals	15-29	5-12	2-2	5	10	15	8	37	13	8	2	3	71
TOTAL FG% 1st Half: 15-29	51.7%	2nd I	Half:	0-0	0	. 0%	Ga	me:	51	. 7%	DE	ADE	3
3-Pt. FG% 1st Half: 5-12	41.7%	2nd I	Half:	0-0	0	. 0%	Ga	me:	41	. 7%	RI	EBS	S
F Throw % 1st Half: 2-2	100 %	2nd I	Half:	0-0	-0 0.0%		Ga	Game: 100) ક			
HOME TEAM: Pickett County	TOT-FG	3-PT		REI	вои	NDS							
## Player Name	FG-FGA	FG-FG	A FT-FT	A OF	DE	TOT	PF	TP	A	TO	BLK	S	MIN
10 Asberry, Adam *	4-7	1-1	4-4	2	1	3	0	13	0	0	0	0	13
11 Beaty, Jim *	0-1	0-1	0-0	1	0	1	1	0	1	3	0	1	5
14 Asberry, Andy *	4-6	0-1	0-0	0	-	2	2	8	1	2	0	1	14
21 Aaron, Nathan *	1-4	1-3	0-0	0	3	3	1	3	0	1	0	0	14
30 Crouch, John *	2-5	0-2	0-0	0	2	2	1	4	1	1	0	0	13
20 Tompkins, Josh	1-1	0-0	0-0	0	0	0	1	2	0	1	0	1	4
23 Wilkins, Josh	0-1	0 - 0	2-4	0	0	0	0	2	0	1	0	0	12
TEAM				2	1	3							
Totals	12-25	2-8	6-8	5	9	14	6	32	3	9	0	3	75
FOTAL FG% 1st Half: 12-25	48.0%	2nd I	Half:	0-0	0	. 0%	Ga	me:	48	. 0%	DE	ADE	3
TOTAL FG 1St hall: 12-25			T-16.	0-0	0	. 0%	Ga	me:	25	08	DI	EBS	3
3-Pt. FG% 1st Half: 12-25	25.0%	2nd I	Hall:	0 0	0	. • •	Gu	me.	20	. 0 6	K	LDS	,
	25.0% 75.0%			0-0		. 0%	= ==	me:	-		(•

Officials:

Technical fouls: Cosby High School Eagles-None. Pickett County Bobcats-None. Attendance:

Score by Periods	lst	2nd	T	otal
Cosby High School Eagles	19	18	_	37
Pickett County Bobcats	12	20	_	32

Official Basketball Box Score -- GAME TOTALS -- FINAL STATISTICS Cosby High School Eagles vs So. Fulton Red Devils 03/18/00 1:00 PM at Murphy Center Murfreesboro, T

03/18/00	1:00 PM at	Murphy Center	Murireesporo, Tr	(

VISITORS: Cosby High School	l Eagle	s 30-6											
	TOT-FG	3-PT		RE	вои	NDS							
## Player Name	FG-FGA	FG-FGA	FT-FT	A OF	DE	TOT	PF	TP	A	TO	BLK	s	MIN
20 Williams, Josh *	2-5	0-0	1-3	6	6	12	4	5	2	3	1	2	27
22 Coggins, Eric *	6-14	3-7	1-2	1	0	1	3	16	0	1	0	3	32
23 Woody, Andrew *	1-6	1-4	0-1	0	4	4	4	3	0	5	0	3	22
30 Cutshaw, Josh *	2-5	0-1	3-4	4	5	9	3	7	2	9	0	0	32
33 Shults, Blake *	4-7	0-1	1-1	0		6	3	9	0	3	3	0	32
21 McMahan, Josh	1-4	0-2	3-3	2		2	4	5	1	1	0	0	12
34 Ford, Josh	0-1	0-1	0-0	0		0	ō	0	ō	ō	o	0	0
54 Williams, Tyler	0-2	0-0	0-0	2	o	2	o	0	0	0	0	0	3
TEAM	0 2	0 0	0 0	_	2	2	O	U	O	O	O	O	3
Totals	16-44	4-16	9-14	15	23		21	45	5	22	4	8	160
Totals	10-44	4-10	3-14	13	23	36	21	43	5	22	4	0	160
momat EG9 1-+ W-15, 11 27	40 70	2nd H	-1 <i>-</i> -	5-17	20	10.	C-	me:	26	40.	DE	7 TO T	
TOTAL FG% 1st Half: 11-27						200						ADI	
3-Pt. FG% 1st Half: 4-9	44.4%	2nd H		0-7	-	. 0%		me:		EA 1000 000		EBS	S
F Throw % 1st Half: 1-1	100 %	2nd H	air:	8-13	91	. ၁ ಕ	Ga	me:	64	. 38	ì	2	
	- :-												
HOME TEAM: So. Fulton Red													
	TOT-FG	3-PT			BOU								
2	FG-FGA			170			PF	TP	A		BLK		
24 Pearson, Trey *		1-3	8-12	1	5	6	3	23	1	4	0	5	32
34 Gordon, B.J *	3-9	0-3	1-1	3	3	6	4	7	1	1	0	4	25
50 Dame, Craig *	0-2	0-2	5-6	1		1	3	5	5	1	1	1	32
53 Doty, Bryan *	3-11	0-1	1-4	1	3	4	3	7	6	2	0	1	32
55 Nelms, Jerrod *	4-7	2-3	0-0	3	3	6	3	10	0	1	0	0	19
10 Cobb, Clarence	0-0	0-0	0-0	0	0	0	0	0	0	0	0	0	0+
20 Tibbs, Michael	0-0	0 - 0	0-0	0	0	0	0	0	0	0	0	0	0+
22 Taylor, Justin	0-0	0-0	0-0	0	1	1	0	0	0	0	0	0	0+
42 Bailey, Robert	1-1	1-1	2-2	0	0	0	0	5	0	1	0	0	7
44 Waycaster, Michael	0-1	0 - 0	0-0	1	1	2	1	0	0	1	1	0	13
51 Adams, William	0-1	0-1	0-0	0	0	0	0	0	0	0	0	0	0+
52 Larson, Rick	0-0	0-0	0-0	0	0	0	0	0	0	0	0	0	0+
TEAM				1		1							
Totals	18-46	4-14	17-25	11	16	27	17	57	13	11	2	11	160
TOTAL FG% 1st Half: 8-24	33.3%	2nd H	alf: 10	0-22	45	. 5%	Ga	me:	39.	18	DE	ADE	3
3-Pt. FG% 1st Half: 2-9	22.28	2nd H	alf: 2	2-5	40	.08	Ga	me:	28.	68	R	EBS	5
F Throw % 1st Half: 3-6			alf: 1	4-19	73.	. 7%		me:				2	
Officials:													
Technical fouls: Cosby Hig	h Schoo	l Eagl	es-None	e. So	o. I	rulto	on R	ed I	evi	lls-	-None	e.	
Attendance:													
	1	st 2n	d 3rd	4 t.ì	a	Tota	al						

Score by Periods 1st 2nd 3rd 4th Total Cosby High School Eagles..... 15 12 8 10 - 45 So. Fulton Red Devils...... 12 9 15 21 - 57

MVP-Trey Pearson; Sidney Pointer, Adam Asberry, James Watkins, Nathan Aaron, Bryan Doty, Eric Coggins, Josh Cutshaw, Blake Shults, B.J. Gordon

Official Basketball Box Score -- 1st Half Cosby High School Eagles vs So. Fulton Red Devils 03/18/00 1:00 PM at Murphy Center Murfreesboro, TN

VISITORS: Cosby High School	ol Eagle	es											
	TOT-FG	3-PT		REI	3001	NDS							
## Player Name	FG-FGA	FG-FGA	FT-FT2	A OF	DE	TOT	PF	TP	A	TO	BLK	SN	IIN
20 Williams, Josh *	1-2	0-0	0-0	2	2	4	2	2	2	1	1	0	12
22 Coggins, Eric *	6-11	3-6	0-0	1	0	1	0	15	0	1	0	3	16
23 Woody, Andrew *	1-4	1-2	0-0	0	3	3	3	3	0	3	0	3	13
30 Cutshaw, Josh *	1-2	0-0	0-0	1	2	3	0	2	1	2	0	0	16
33 Shults, Blake *	1-3	0-0	1-1	0	4	4	1	3	0	1	1	0	16
21 McMahan, Josh	1-3	0-1	0-0	2	0	2	1	2	1	0	0	0	4
54 Williams, Tyler	0-2	0-0	0-0	2	0	2	0	0	0	0	0	0	3
Totals	11-27	4-9	1-1	8	11	19	7	27	4	8	2	6	80
TOTAL FG% 1st Half: 11-27	40.7%	2nd H	alf: (0-0	0.	.08	Ga	me:	40.	78	DE	ADB	
3-Pt. FG% 1st Half: 4-9	44.48	2nd H	alf: (0-0	0.	.08	Ga	me:	44	48	RE	EBS	
F Throw % 1st Half: 1-1	100 %	2nd H	alf: (0-0	0.	08	Ga	me:	100) ક	()	
HOME TEAM: So. Fulton Red	Devils												
	TOT-FG	3-PT		REE	OUI	NDS							
## Player Name	FG-FGA	FG-FGA	FT-FT#	A OF	DE	TOT	PF	TP	A	TO	BLK	SM	IN
24 Pearson, Trey *	3-7	0-2	2-4	0	3	3	1	8	0	3	0	3	16
34 Gordon, B.J *	2-5	0-2	0-0	1	0	1	1	4	1	1	0	1	13
50 Dame, Craig *	0-1	0-1	0-0	1	0	1	0	0	1	1	1	1	16
53 Doty, Bryan *	0-5	0-1	1-2	_	2	3	2	1	4	2	0	0	16
55 Nelms, Jerrod *	3-6	2-3	0-0	3	3	6	1	8	0	1	0	0	15
						_	00000	-		- 2	_	0	3
42 Bailey, Robert	0-0	0-0	0-0	0	0	0	0	0	0	1	0	U	_
42 Bailey, Robert 44 Waycaster, Michael	0-0 0-0	0-0 0-0	0-0 0-0	0	0	0	0	0	0	0	0	0	1
	-		177		•	•	-	_		_	•	•	
44 Waycaster, Michael	-		177	0	o	o	-	_		_	•	•	
44 Waycaster, Michael TEAM	0-0	0-0	0-0	0	o	0	0	0	0	0	0	0	1
44 Waycaster, Michael TEAM Totals	0-0	0-0	0-0 3-6	0	0 8	0 1 15	5	0	0 6	9	0	0 5	1
44 Waycaster, Michael TEAM Totals	0-0 8-24	0-0 2-9	0-0 3-6 alf: 0	0 1 7	0 8	0 1 15	0 5 Gar	0	0 6 33.	9	0 1 DEZ	0 5	1
44 Waycaster, Michael TEAM Totals TOTAL FG% 1st Half: 8-24	0-0 8-24 33.3%	0-0 2-9 2nd Ha	0-0 3-6 alf: 0	0 1 7	0 . 0 .	0 1 15	0 5 Gai	0 21 me:	0 6 33. 22.	9 3% 2%	0 1 DEZ	5 DB	1
44 Waycaster, Michael TEAM Totals TOTAL FG% 1st Half: 8-24 3-Pt. FG% 1st Half: 2-9	0-0 8-24 33.3% 22.2%	0-0 2-9 2nd Ha 2nd Ha	0-0 3-6 alf: 0	0 1 7	0 . 0 .	0 1 15 0%	0 5 Gai	0 21 me:	0 6 33. 22.	9 3% 2%	0 1 DEA	5 DB	1
44 Waycaster, Michael TEAM Totals TOTAL FG% 1st Half: 8-24 3-Pt. FG% 1st Half: 2-9	0-0 8-24 33.3% 22.2%	0-0 2-9 2nd Ha 2nd Ha	0-0 3-6 alf: 0	0 1 7	0 . 0 .	0 1 15 0%	0 5 Gai	0 21 me:	0 6 33. 22.	9 3% 2%	0 1 DEA	5 DB	1

Officials:

Technical fouls: Cosby High School Eagles-None. So. Fulton Red Devils-None.

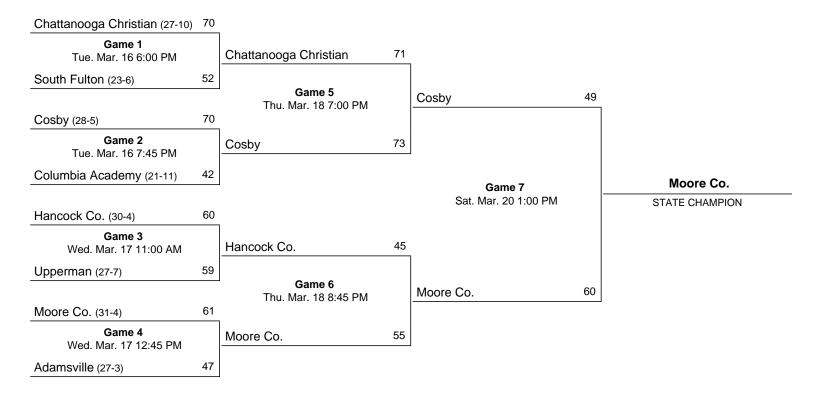
Attendance:

Score by Periods 1st 2nd Total
Cosby High School Eagles..... 15 12 - 27 So. Fulton Red Devils...... 12 9 - 21

1999 Class A State Boys' Basketball Tournament



March 16 - March 20, 1999 - Murphy Center - MTSU - Murfreesboro, TN



OFFICIAL NCAA BASKETBALL BOX SCORE

COLUMBIA ACADEMY (21-12)

Site: MURFREESBORO, TENNESSEE Date: March 16, 1999

		Tot	calı	_T 3-1	Pts			Rel	ooui	nds-			_					
CACD (VISITORS)		FG	AT	FG	AT	FT	AT	OF	DF	То	PF	TP		A	TO	вк	ST	MN
32 ALEXANDER, JASON 42 DARDEN, RODNEY 14 DARDEN, AARON 5 LOVELL, DAVID 10 SIGLER, AARON 44 JOHNSON, ERIK 33 SIMMONS, AUSTIN HONAKER, CLIFF 40 HENDRICKSON, KYLE WINCHESTER, JONATHAN 120 LOVE, JOSH MILLER, DAVID	t t c a a	113520010000	97 116 6 13231 10	0010100000	1 0 5 5 4 0 1 1 3 1 1 0	0 2 0 0 2 2	2 4 6 0 2 0 0 2 0 0 2 0 0	1 1 2 2 1 0 0 1	3 1 2 4 3 1 1 2 0 1 0	4 3 3 5 5 3 2 1 2 1 1 0	1 2 2 1 0 1 0	8 14 5 2 0 3 2 2		0 0 0 2 1 0 0 0 0 0 0	1 3 2 5 1 0 0 0 0 1 0	0 0 1 0 0 0 0 0 0 1 0	2 2 2 1 2 1 0 0 0 0	18 18 22 29 27 13 14 6 5 4 3 1
Team Totals						•		5	4	9			_		0			
TOTALS		13	60	3	22	13	20	16	23	39	16	42		3	14	2	11	160

Deadball Rebounds: 5, 0: 5

Tot FG %: 1st Half: 5-29 .172 2nd Half: 8-31 .258 Game: .217 3-Pt FG %: 1st Half: 1- 7 .143 2nd Half: 2-15 .133 Game: .136 FT % : 1st Half: 6-8 .750 2nd Half: 7-12 .583 Game: .650

COSBY HIGH SCHOOL (28-4)

		TOT	tal ₁	_T 3 - I	ets,			Reb	oour	nds			_	Т				
COS	SY (HOME)	FG	AT	FG	AT	FT	AT	OF	DF	То	PF	TP		A	TO	BK	ST	MN
	WILLIAMS, JOSH f	4	5	0	0	0	1	5	3	8	4	8		0	1	0	3	24
33	SHUTTS, BLAKE f	0	1	0	0	3	4		8	10	3	3		1	4	2	0	28
24	WEBB, JOSH C	11	27	6	18	5	8	4	8	12	2	33		3	10	2	0	30
23	SAVARD, DAVID g	5	17	1	5	2	3	3	2	5	2	13		5	1	0	0	30
34	SAVARD, DAVID g RODGERS, SETH g	2	3	0	0	0	0	0	2	2	0	4	-	1	1	0	2	21
	COGGINS, ERIC	1	4	0	3	0	0	1	2	3	3	2	- 1	1	0	0	0	11
	WILLIAMS, TYLER	2	3	0	0	1	2	1	4	5	1	5		0	1	0	0	8
	CUTSHAW, JOSH	0	3	0	0	0	0	1	0	1	0	0	-	0	0	0	1	3
	FRISBEE, KEVIN	0	0	0	0	0	0	1	0	1	0	0	-	0	0	0	0	1
	RAINES, MATTHEW	0	0	0	0	0	0	0	1 0	1	1	0		0	0	0	0	1
	BRYANT, SHON	0	0	0	0	0	0	0	0	0	0	0		0	0	0	0	1
	GATES, LACY	1	1	0	0	0	0	0	0	0	1	2		0	0	O	0	1
14	ANTHONY, TONY	0	1	0	1	0	0	0	0	0	0	0		0	0	0	0	1
	WOODY, ANDREW												-	-				DNP
	JUDD, JASON												-	-				DNP
	Team Totals							2	3	5					0			
	TOTALS	26	65	7	27	11	18	20	33	53	17	70		1	18	4	6	160

Deadball Rebounds: 3, 0: 3

Tot FG %: 1st Half: 16-36 .444 2nd Half: 10-29 .345 Game: .400 2nd Half: 1-8 .125 Game: 3-Pt FG %: 1st Half: 6-19 .316 .259 2nd Half: 7-9 .778 FT % : 1st Half: 4-9 .444 Game: .611

OFFICIALS:

Technical Fouls: none

Attendance:

	r1st-	-2nd-	rOT-	CTO	Tot,
CACD	17	25			42
COSY	42	28			70

OFFICIAL NCAA BASKETBALL BOX SCORE - FIRST HALF COLUMBIA ACADEMY

		┌Tot	cal_{7}	_T 3-1	Pts _T			_T Rel	oour	$1ds_1$			Г					
CACD (VISITORS)		FG	AT	FG	AT	FT	AT	OF	DF	То	PF	TP		Α	TO	BK	ST	MN
32 ALEXANDER, JASON 42 DARDEN, RODNEY 14 DARDEN, AARON 5 LOVELL, DAVID 10 SIGLER, AARON 44 JOHNSON, ERIK 33 SIMMONS, AUSTIN 34 HONAKER, CLIFF 12 WINCHESTER, JONATHAN 20 LOVE, JOSH 23 MILLER, DAVID 40 HENDRICKSON, KYLE	44 C Q Q	1 1 1 0 0 0 0 0 0 0	4 6 8 3 1 1 0 0 0 0	0	0 0 3 2 2 0 0 0 0 0 0	0 0 0 0	00060200000	0 1 2 1 0 0 0	2 1 0 4 2 1 1 0 0 0 0	3 2 0 4 3 3 2 0 0 0 0 0 0	0 3 0 2 0 0 0 0	3 2 0 0 0 0 0		0 0 0 1 1 0 0 0 0 0 0 0 0	1 1 2 1 5 1 0 0 0 0 0 0	00100000000	2 1 1 1 0 0 0 0 0 0 0	9 10 13 16 15 11 4 2
Team Totals								3	1	4			_		0			
TOTALS		5	29	1	7	6	8	9	12	21	8	17		2	11	1	7	80

Deadball Rebounds: 2, 0: 2

Date: March 16, 1999

Tot FG %: 1st Half: 5-29 .172 3-Pt FG %: 1st Half: 1- 7 .143 FT %: 1st Half: 6- 8 .750

COSBY HIGH SCHOOL

		TO	calı	т3 – I	Pts _T			Reh	oour	nds ₁			г					
COS	SY (HOME)						AΤ	OF	DF	То	PF	TP		A	то	вк	ST	MN
33 24 23 34 22 54 15 25 30 40 43 44	WILLIAMS, JOSH f SHUTTS, BLAKE f WEBB, JOSH c SAVARD, DAVID g RODGERS, SETH g COGGINS, ERIC WILLIAMS, TYLER ANTHONY, TONY RAINES, MATTHEW BRYANT, SHON CUTSHAW, JOSH GATES, LACY WOODY, ANDREW FRISBEE, KEVIN	2 0 8 3 2 0 1 0 0 0 0 0	2 1 19 11 2 0 1 0 0 0 0 0 0	0	0 0 15 4 0 0 0 0 0 0 0	200000000000000000000000000000000000000	1 2 4 0 0 0 2 0 0 0 0 0 0	4 2 2 1 0 0 1 0 0 0 0 0 0 0	1 2 6 2 1 1 2 0 0 0 0 0	5 4 8 3 1 1 3 0 0 0 0 0	1 0 3 0 0 0 0 0 0	24 6 4 0 3 0 0 0 0 0		0 1 1 4 1 0 0 0 0 0 0 0	1 4 0 0 0 1 0 0 0 0 0	0 1 2 0 0 0 0 0 0 0 0 0	2 0 0 0 2 0 0 0 0 0 0 0 0	15 15 16 16 12 4 2
50	JUDD, JASON	0	0	0	0	0	0	0	0	0	0	0		0	0	0	0	
	Team Totals							1	0	1					0			
	TOTALS	16	36	6	19	4	9	11	15	26	9	42		7	7	3	4	80

Deadball Rebounds: 2, 0: 2

Tot FG %: 1st Half: 16-36 .444 3-Pt FG %: 1st Half: 6-19 .316 FT %: 1st Half: 4-9 .444

OFFICIALS:

Technical Fouls: Attendance:

	rlst,	-2nd-	LOI	COT-	-Tot7
CACD	17				17
COSY	42				42

OFFICIAL NCAA BASKETBALL BOX SCORE COSBY HIGH SCHOOL

Site: MURFREESBORO, TENNESSEE Date: March 18, 1999

		TO	tal-	г3 - I	Pts ₁			тRel	ooui	nds-	11							
COS	SY (VISITORS)	FG	AT	FG	AT	FT	AT	OF	DF	То	PF	TP		A	TO	вк	ST	MN
20	WILLIAMS, JOSH f	2	5	0	0	4	6	5	6	11	3	8		3	0	0	0	32
24	WEBB, JOSH f	7	22	6	17	2	5	0		7	3	22		2	7	1	0	32
33	SHUTTS, BLAKE	1	4	0	0	1	1	4	5	9	2	3		0	0	2	1	32
23	SAVARD, DAVID g	11	21	8	14	10	13	0	4	4	3	40		3	1	0	1	27
34	RODGERS, SETH 9		0	0	0	0	1	1	2	3	1	0		1	2	1	2	21
	COGGINS, ERIC	0	2	0	1		0	0	2	2	0	0		1	1	0	0	16
54	WILLIAMS, TYLER																	DNP
14	ANTHONY, TONY																	DNP
15	RAINES, MATTHEW																	DNP
25	BRYANT, SHON																	DNP
30	CUTSHAW, JOSH																	DNP
40	GATES, LACY																	DNP
43	WOODY, ANDREW																	DNP
44	FRISBEE, KEVIN																	DNP
50	JUDD, JASON																	DNP
						1			_									
	Team Totals							0	4	4			_		0			
	TOTALS	21	54	14	32	17	26	10	30	40	12	73	3	10	11	4	4	160

Deadball Rebounds: 3, 0: 3
Tot FG %: 1st Half: 6-21 .286 2nd Half: 15-33 .455 Game: .389
3-Pt FG %: 1st Half: 4-10 .400 2nd Half: 10-22 .455 Game: .438
FT % : 1st Half: 8-10 .800 2nd Half: 9-16 .563 Game: .654

CHATTANOOGA CHRISTIAN SCHOOL

		$_{T}$ Tot	cal	г3 – І	?ts ₁			TRek	oour	ads_1				_				
CH	AT (HOME)						AT	OF	DF	То	PF	TP	L.	r A	0'	BK	ST	MN
20 50 14 32 12 44 4 42 24 30 34	HOLWERDA, JASON f STANTON, AARON f McCOY, JONATHAN c STEINER, JOHN g TRIMIEW, MARTIN g ZEHNDER, JEFF PETTIT, JESSE COURTNEY, RUSSELL GARDNER, PAUL VISSER, RYAN STRUNK, MATT DOWNUM, CLARK HENEGAR, CHRIS	15 1 0 4 3 0 3 0 1 	32 3 3 14 9 1 6 0 2 	0 0 2 0 0 1	2 0 10 1 0 3 0 0	0 0 4 1 0 0	3 0 0 4 1 0 0 0 0	0 2 2 3 0 1	2 6 9 4 3 0 4 1 0	6 11 6 0 5 2 2	1 4 3 5 2 2 1 	39 2 0 14 7 0 7 0 2 		- -	4 1 3 2 3 0 0 0 0 -	0 0 0 0 2 0 1 0 0	1 0 1 0 3 1 0 1 0	30 20 27 30 24 3 17 7 2 DNP DNP DNP DNP
	Team Totals							0	0	0			L	+	0			
	TOTALS	27	70	10	34	7	8	14	29	43	23	71	1	1 1	4	3	7	160

Deadball Rebounds: 0, 0: 0

Tot FG %: 1st Half: 13-34 .382 2nd Half: 14-36 .389 Game: .386 3-Pt FG %: 1st Half: 4-15 .267 FT %: 1st Half: 2-3 .667 2nd Half: 6-19 .316 Game: .294 2nd Half: 5-5 1.000 Game: .875

OFFICIALS:

Technical Fouls: none

Attendance:

	-1st	-2nd-	-TOT	rOT-	Tot
COSY	24	49			73
CHAT	32	39			71

OFFICIAL NCAA BASKETBALL BOX SCORE - FIRST HALF COSBY HIGH SCHOOL

		T_0	tal-	п3−1	Pts			rRel	oour	ads_1				_				
COS	SY (VISITORS)	FG	AT	FG	AT	FT	AT	OF	DF	То	PF	TP		A	TO	BK	ST	MN
	WILLIAMS, JOSH f		2	0	0	2	2	1	1	2	2	4		1	0	0	0	16
24		3	10	2	6	1	2		4	4	1	9		1	5	0	0	16
	SHUTTS, BLAKE	0	2	0	0	0	0	1	3	5	0	0		0	0	0	1	16
	SAVARD, DAVID 9	2	6	2	4	5	6	0	3	3	2	11	- 1	0	1	0	0	11
34	RODGERS, SETH 9	0	0	0	0	0	0	0	1	1	0	0		0	2	1	0	8
	COGGINS, ERIC	0	1	0	0	0	0	0	2	2	0	0	-	0	1	0	0	13
54	WILLIAMS, TYLER	0	0	0	0	0	0	0	0	0	0	0		0	0	0	0	
14	ANTHONY, TONY	0	0	0	0	0	0	0	0	0	0	0		0	0	0	0	
15	RAINES, MATTHEW	0	0	0	0	0	0	0	0	0	0	0		0	0	0	0	
25	BRYANT, SHON	0	0	0	0	0	0	0	0	0	0	0		0	0	0	0	
30	CUTSHAW, JOSH	0	0	0	ol	0	0	0	0	0	0	0		0	0	0	0	
	GATES, LACY	0	0	0	0	0	0	0	0	0	0	0		0	0	0	0	
43	WOODY, ANDREW	0	0	0	0	0	0	0	0	0	0	0		0	0	0	0	
	FRISBEE, KEVIN	0	0	0	0	0	0	0	0	0	0	0		0	0	0	0	
	JUDD, JASON	0	0	0	0	0	0	0	0	0	0	0		0	0	0	0	
	Team Totals							0	3	3			_		0			
	TOTALS	6	21	4	10	8	10	3	17	20	5	24		2	9	1	1	80

Deadball Rebounds: 0, 0: 0

Date: March 18, 1999

Tot FG %: 1st Half: 6-21 .286 3-Pt FG %: 1st Half: 4-10 .400 FT %: 1st Half: 8-10 .800

CHATTANOOGA CHRISTIAN SCHOOL

	TO	cal	т3-1	Pts			Rel	oour	ıds,			_	-			
CHAT (HOME)	FG	AT	FG	AT	FT	AT	OF	DF	То	PF	TP	A	TO	BK	ST	MN
10 HOLWERDA, JASON f 20 STANTON, AARON f 50 McCOY, JONATHAN c 14 STEINER, JOHN g 32 TRIMIEW, MARTIN g 12 ZEHNDER, JEFF 24 VISSER, RYAN 44 PETTIT, JESSE 4 COURTNEY, RUSSELL 30 STRUNK, MATT 34 DOWNUM, CLARK 40 HENEGAR, CHRIS 42 GARDNER, PAUL	9 1 0 0 0 0 0 0 0 0 0 0	16 2 1 7 4 1 0 3 0 0 0 0	0 0 0 0 0 0 1 0 0	7 1 0 4 1 0 0 2 0 0 0 0 0	0000000000	1002000000000000	1 0 0 1 2 0 0 0 1 0 0 0	2331100310000	3 3 2 3 0 0 3 2 0 0 0	0011210120000	21 2 0 4 0 0 0 5 0 0 0 0	1 1 0 3 0 0 0 0 0 0 0 0 0 0	1101100000000	0000100100000	1 0 1 0 2 1 0 0 0 0 0	16 12 11 14 11 2 9 5
Team Totals							0	0	0				0			
TOTALS	13	34	4	15	2	3	5	14	19	8	32	6	4	2	5	80

Deadball Rebounds: 0, 0: 0

Tot FG %: 1st Half: 13-34 .382 3-Pt FG %: 1st Half: 4-15 .267 FT %: 1st Half: 2-3 .667

OFFICIALS:

Technical Fouls:

Attendance:

	-1st-	-2nd-	CTOT-	-TO-	Tot7	
COSY	24				24	
CHAT	32				32	

OFFICIAL NCAA BASKETBALL BOX SCORE MOORE COUNTY HIGH SCHOOL

Date: March 20, 1999 Total_T3-Pts_T ⊪Rebounds₁ FG AT FG AT FT AT OF DF TO PF TP MOOR (VISITORS) TO BK ST MN 3 FLETCHER, CHRIS 0 0 0 2 0 3 2 1 1 4 2 1 0 0 31 15 HARDER, WADE 22 ALTMAN, ROBBY f 2 3 2 0 0 0 0 1 0 3 1 1 0 0 1 20 6 2 C 4 14 2 4 0 6 6 2 12 1 1 1 2 28 3 5 4 JEAN, JEREMY 8 12 9 || 4 1 6 3 25 0 g 0 0 3 0 11 HARDIN, HEATH 7 4 9 2 3 10 0 6 6 3 | 17 7 2 | 32 g 0 41 BATEMAN, DANIEL 5 1 0 oll 1 2 0 3 3 3 2 2 0 0 0 16 SMITH, RICHIE 0 0 0 0 0 0 0 0 5 0 0 0 0 0 0 0 3 23 BATEMAN, BARRY DNP 24 RAY, CHRIS DNP 25 HOLT, DAVID DNP 31 HOLT, JOSH _ _ _ _ ----_ _ _ _ _ _ _ _ ___ DNP _ _ 34 HOLDEN, BART _ _ _ _ _ _ DNP 35 BABLEN, JUSTIN _ _ ___ DNP 42 GRIZZARD, CHRIS DNP 55 SCOTT, CORY _ _ DNP 5 2 7 Team Totals 0 TOTALS 18 41 10 18 14 24 6 29 35 12 60 14 8 5 160

Deadball Rebounds: 3, 0: 3

Site: MURFREESBORO, TENNESSEE

Tot FG %: 1st Half: 11-25 7-16 .438 .440 2nd Half: Game: .439 .643 .556 3-Pt FG %: 1st Half: 9-14 2nd Half: 1- 4 .250 Game: FT % : 4-6 .667 2nd Half: 10-18 .556 Game: 1st Half: .583

COSBY HIGH SCHOOL

1			TO	tal	т3 - I	Pts	1		Rek	oour	nds _T			_					
	COS	SY (HOME)		AT									TP		A	TO	BK	ST	MN
¥	24 33 23 34 22	RODGERS, SETH 9	1	0 26 4 14 3 11	0 2 1	0 23 0 6 3 11	0 2 0	4 2 0 4 0 0	0 4 1 1	6 4 5 1 2 5	10 4 9 2 3 6	3 1 4 3	21 2 10 3	-	2 1 1 0	0 3 1 2 1	1 2 3 0 0	0 3 0 2 0 1	25 30 28 31 25 21 DNP DNP
	25	The state of the s												-					DNP DNP
	40	GATES, LACY																	DNP
		FRISBEE, KEVIN												-					DNP DNP
	50 54	JUDD, JASON WILLIAMS, TYLER												-					DNP
		Team Totals	1						4	1	5					0			
		TOTALS	15	58	11	43	8	10	15	24	39	19	49		7	8	6	6	160

Deadball Rebounds: 1, 0: 1

Tot FG %: 1st Half: 9-27 .333 2nd Half: 6-31 .194 Game: .259 .273 3-Pt FG %: 1st Half: 5-21 .238 2nd Half: 6-22 .256 Game: 5- 5 1.000 2nd Half: 3 - 5 .600 1st Half: Game: .800

OFFICIALS:

Technical Fouls: none

Attendance:

* ALL-TOURNAMENT

	-1st	-2nd-	-TO-	CTO-	-Tot7	
MOOR		200			60	
COSY	28	21			49	

OFFICIAL NCAA BASKETBALL BOX SCORE - FIRST HALF MOORE COUNTY HIGH SCHOOL

Date: March 20, 1999 πRebounds_T -Totalπ3-Ptsπ FG AT FG AT FT AT OF DF TO PF TP MOOR (VISITORS) TO BK ST MN A 3 | FLETCHER, CHRIS 15 HARDER, WADE f 22 ALTMAN, ROBBY C 4 JEAN, JEREMY 11 HARDIN, HEATH 41 BATEMAN, DANIEL 5 SMITH, RICHIE 23 BATEMAN, BARRY - -24 RAY, CHRIS 25 HOLT, DAVID - -31 HOLT, JOSH _ _ 34 HOLDEN, BART - -35 BABLEN, JUSTIN ___ 42 GRIZZARD, CHRIS _ _ 55 SCOTT, CORY - -Team Totals TOTALS

> 1, 0: 1 Deadball Rebounds:

.440 Tot FG %: 1st Half: 11-25 3-Pt FG %: 1st Half: 9-14 .643 FT % : 1st Half: 4-6 .667

COSBY HIGH SCHOOL

		T	ot	calı	_T 3 - I	?ts			rRel	oour	ıds,			Г	-				
COS	SY (HOME)	F	G	AT	FG	AT	FT	TA	OF	DF	То	PF	TP		A	TO	BK	ST	MN
			0	0	0	0	4	4	3	3	6	2	4		1	0	1	0	16
24		=	4	13	2	11	1	1	0	1 3	1	1	11	- 1	0	3	0	2	14
33	SHUTTS, BLAKE		1	1	0	0	0	0	1	3	4	1	2		0	0	2	. 0	16
23	SAVARD, DAVID	3	3	7	2	4	0	0	0	0	0	1	8		1	0	0	1	16
34	RODGERS, SETH	1	0	1	0	1	0	0	0	0	0	0	0		1	2	0	0	9
22	COGGINS, ERIC		1	5	1	5	0	0	0	5	5	0	3		0	1	0	0	9
14	ANTHONY, TONY		0	0	0	0	0	0	0	0	0	0	0		0	0	0	0	
15	RAINES, MATTHEW		0	0	0	0	0	0	0	0	0	0	0		0	0	0	0	
25	BRYANT, SHON		0	0	0	0	0	0	0	0	0	0	0		0	0	0	0	
	CUTSHAW, JOSH		0	0	0	0	0	0	0	0	0	0	0		0	0	0	0	
	GATES, LACY		0	0	0	0	0	0	0	0	0	0	0		0	0	0	0	
	WOODY, ANDREW	1	0	0	0	0	0	0	0	0	0	0	0		0	0	0	0	
	FRISBEE, KEVIN		0	0	0	0	0	0	0	0	0	0	0		0	0	0	0	
	JUDD, JASON		0	0	0	0	0	0	0	0	0	0	0		0	0	0	0	
	WILLIAMS, TYLER		0	0	0	0	0	0	0	0	0	0	0		0	0	0	0	
	Team Totals			·					2	1	3			_		0			
	TOTALS		9	27	5	21	5	5	6	13	19	5	28		3	6	3	3	80

Deadball Rebounds: 0, 0: 0

Tot FG %: 1st Half: 9-27 .333 3-Pt FG %: 1st Half: 5-21 .238 FT % : 1st Half: 5-51.000

OFFICIALS:

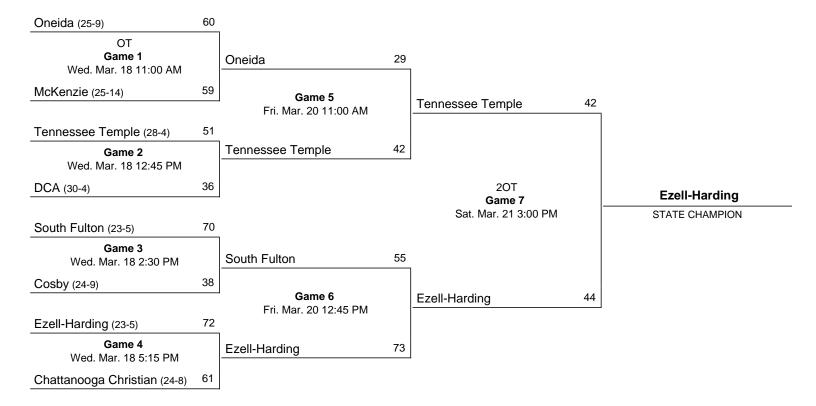
Technical Fouls: Attendance:

1		r1st-	₋ 2nd-	rOT-	-TO-	$_{\Gamma}Tot_{T}$
	MOOR	35				35
	COSY	28				28

1998 Class A State Boys' Basketball Tournament



March 18 - March 21, 1998 - Murphy Center - MTSU - Murfreesboro, TN



OFFICIAL NCAA BASKETBALL BOX SCORE

Site: Murfreesboro, Tenn Date: March 18, 1998

OFFICIAL NEAR DADREIDALL	121	1-7)									Date	. 110	11 CI		, –	
South Fulton High School	(2.		tal-	-3-I	Pts-	FT	AT	Ret	oour DF	nds- To	PF	7.3	A	TO	EX		MN
Lynch, Matthew Mullins, Ryan Adams, John Paul Brown, Dee McFarland, Josh Puckett, Melvin Cude, Tim Hill, Michael Barclay, Greg Dame, Craig Nelms, Jason Bailey, Robert Doty, Bryan Nelms, Jerrod	f f c g g	3 1 1 6 6 2 1 2 1 0 0 0 0	8 2 2 13 13 5 4 3 5 1 0 0	0 0 0 0 1 0 0 0 0 0 0	1 0 0 0 0 0 0 0 0 0 4 1 0 0 0	0 0 0 3 4 11 0 0 0 1 0 0 2	0 0 0 3 5 14 2 0 0 2 0 0 2	2 0 0 1 2 4 1 0 0 0 0 0	6 2 0 6 1 4 4 1 0 0 0 0	8 2 0 7 3 8 5 2 1 0 1 0 0 0	4 0 3 1 1 3 3 1 2 1 0 0	6 2 2 15 17 15 2 4 2 1 0 0 2 2	0 0 0 5 1 1 0 0 1 0 0 0 0	2 1 0 4 3 0 0 0 0 2 0 0 0	1 0 0 1 0 1 0 0 0 0	1 0 5 2	21 5 7 30 28 21 10 12 16 4 3 1
Team Totals		e.			de			2	1	3				0			
TOTALS		24	57	1	8	21	28	13	27	40	19	70	8	12	3	15	160
									Ι)ead	lbal	ll Re	bour	nds:	: 4	1, 1	

.421 Game: 2nd Half: 12-22 .545 .343 Tot FG %: 1st Half: 12-35 .125 Game: 2nd Half: 0- 0 .000 .125 .750

3-Pt FG %: 1st Half: 1-8 Game: 2nd Half: 15-20 .750 .750 1st Half: 6-8 FT % :

Cosby High School (24-10)

Cosby High School (24-10)	To	tal-	[3-]	Pts-	ET	ΔТ	Reb	our DF	nds-	PF	TP	Γ	A	то	ВК	ST	MN	
Cos (HOME) 11 McGaha, Michael 24 Webb, Josh 40 Coggins, Shawn 23 Savard, David 34 Rodgers, Seth 22 Coggins, Eric 33 Shults, Blake 20 Williams, Josh 44 Frisbee, Kevin 54 Williams, Tyler 14 Anthony, Tony 25 Bryant, Shan 35 Sparks, Craig 30 Cutshaw, Josh	1 3 5 5 3	5 12 9 14 3 2 1 2 0 0 1 0	0 1 0 40	4 7 0 6 0 2 0 0 0 0 1 0 0	2 0 3 4 0 0 0 0 0 0 0 0 0 0 0 0 0 0 0 0 0	3 0 12 66 0 0 0 0 0 0 0	3 0 4 3 1 0 0 0 3 0 0 0 0 0 0 0 0 0 0 0 0 0 0	7 0 10 2 1 0 0 0 0 0 0 0	10 0 14 5 2 0 0 3 0 0 0 0	3 5 2 4 0 0 1 4 1 0 0 0	4 7 13 10 0 0 2 2 0 0 0 0 0	ž.	2 0 0 0 0 0 0 0 0 0 0 0 0 0 0 0	7 4 3 4 4 0 1 0 0 0 0 0	0 0 0 0 0 0 0 0 0 0 0 0 0 0 0 0 0 0 0 0	1 0 0 0 0 0 1 0 0 0 0 0 0 0 0 0 0 0 0	31 15 31 12 21 5 12 0+ 0+ 0+ DNI	
Team Totals							2	3	5				_					_
TOTALS	14	49	1	20	9	22	16	23	39	20	38		3	27	0	2	160)

4, 0: 4 Deadball Rebounds: .286 Game: .333 9 - 27.227 2nd Half: Tot FG %: 1st Half: 5-22 .050 .077 Game: 2nd Half: 1-13 .000 0 - 7.409

3-Pt FG %: 1st Half: Game: .286 2nd Half: : 1st Half: 7-15 .467 -OT-Tot-1st-2nd-0T

SFHS 31 OFFICIALS: Ron Barnett, Gary Conatser, Richard Bridgance Cos 17 3FH5/13/18/1/31 Technical Fouls: none

70 39 38 21

THS/11 [010]11 Attendance: 5127 Comments: TSSAA Boys' Class A State Tournament Quarterfinal OFFICIAL NCAA BASKETBALL BOX SCORE - FIRST HALF

South Fulton High School

Date: March 18, 1998

South Fulton High School		Tot	-al-	-3 - I	Pts-			Ret	oour	nds-						7.07	
SFRE (VISCORE)		FG	AT	FG	AT	FT	TE	OF	DF	To	DE	TP	<i>i</i> .	TO	Bh.	21	
Lynch, Matthew Mullins, Ryan Adams, John Paul Brown, Dee McFarland, Josh Puckett, Melvin Cude, Tim Hill, Michael Barclay, Greg Dame, Craig Bailey, Robert Nelms, Jason Doty, Bryan Nelms, Jerrod	f f c g g	1 1 1 2 2 2 2 0 2 1 0 0 0 0 0	4 2 1 7 6 5 1 3 5 1 0 0 0	0 0 0 1 0 0 0 0 0 0	1 0 0 0 2 0 0 0 4 1 0 0	0 0 0 2 0 4 0 0 0 0 0 0 0	0 0 0 0 0 0 0 0 0 0 0 0 0	2 0 0 1 1 1 4 1 1 0 0 0 0 0 0 0 0	2 0 4 0 3 1 1 1 0 0 0 0	4 2 0 5 1 7 2 2 1 0 0 0	2 0 2 0 0 2 3 1 2 0 0 0 0	2 2 2 6 5 8 0 4 2 0 0 0 0	0 0 0 4 1 1 0 0 1 0 0 0 0	1 0 2 2 0 0 0 0 0 0 0 0	0 0 0 0 0 0 0 0 0 0 0 0	0 1 0 2 1 2 1 1 0 0 0 0 0	9 5 3 16 13 13 1 10 7 3
Team Totals								1	1	2				0			
TOTALS		12	35	1	8	6	8	11	15	26	12	31	7	8	1	8	80
												1 Do	L			1	. 2

Deadball Rebounds:

Tot FG %: 1st Half: 12-35 . 343 3-Pt FG %: 1st Half: 1-8 .125 FT %: 1st Half: 6-8 .750

Cosby High School

Cos (HOME) FG AT FG AT F1 AT OF DF T0 T1 T2	Cosby High School	_ То	tal-	-3-I	Pts	,		Reb	oour	nds,							NO.
11 McGaha, Michael f 0 1 0 1 2 3 2 3 0 4 0 0 3 0 2 0 0 0 0 4 0 0 3 0 1 0 0 0 0 0 4 0 0 1 0 0 0 0 0 0 0 0 0 0 0 0 0 0 0 0 0 0 0 0 0 0 0 0 0 0 0 0 0 0 0 0 0 0 0 0 0 0 0 0 0 0 0 0 0 0 0 0 0 0 0 0 0 0 0 0 0 0 0 0 0 0 0 0 0 0 0 0 0 0 0 0 0 0 0 0 0 0 0 0 0 0	Cos (HOME)	FG	AT	FG	AT	FT	AT	OF	DF	То	PF	TP	A	TO	BK	ST	MN
Team Totals 0 1 1 0 0	24 Webb, Josh 40 Coggins, Shawn 23 Savard, David 34 Rodgers, Seth 22 Coggins, Eric 33 Shults, Blake 20 Williams, Josh 14 Anthony, Tony 25 Bryant, Shan 30 Cutshaw, Josh 35 Sparks, Craig 44 Frisbee, Kevin	0 3 2 0 0 0 0 0 0 0	6 7 2 2 0 1 0 0 0 0	0 0 0 0 0 0 0	0 2 0 2 0 0 0	023000000000000000000000000000000000000	0 9 3 0 0 0 0 0 0	0 2 1 0 0 0 1 0 0 0	0 6 2 1 0 0 0 0 0	0 8	1 1 0 0 1 1 0 0 0	0 8 7 0 0 0 0 0	0 0 0 0 0 0 0 0 0 0 0 0 0 0	3 1 2 2 0 0 1 0 0 0 0 0 0 0 0 0 0	0 0 0 0 0 0 0	1 0 0 0 0 0 0 0 0 0 0	16 5 16 16 9 8 4 6
	Team Totals							0	1	1			,	0			
TOTALS 5 22 0 7 7 15 6 13 19 9 17 1 13 0	TOTALS	5	22	0	7	7	15	6	13	19	9	17	1	13	0	1	80

Deadball Rebounds: 3, 0: 3

.227 Tot FG %: 1st Half: 5-22 .000 3-Pt FG %: 1st Half: 0- 7 .467 1st Half: 7-15

OFFICIALS: Ron Barnett, Gary Conatser, Richard Bridgance Technical Fouls:

		-1st-	-2nd-	-TO-	OT-	Toty
	SFHS	31				31
١	Cos	17				17

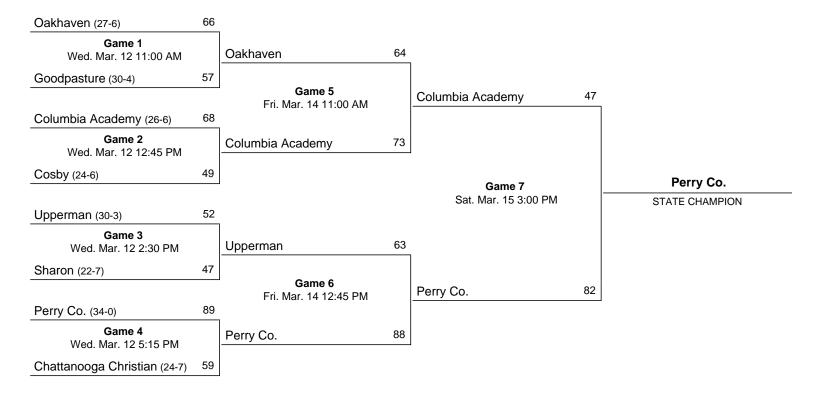
Attendance:

Comments: TSSAA Boys' Class A State Tournament Quarterfinal

1997 Class A State Boys' Basketball Tournament



March 12 - March 15, 1997 - Murphy Center - MTSU - Murfreesboro, TN



OFFICIAL NCAA BASKETBALL BOX SCORE Cosby High School (24-7)

Site: Murfreesboro, Tenn. Date: March 12, 1997

7	тТо	tal	-3-I	Pts			Ret	oour	nds-			_					
Cos (VISITORS)		AT									TP		A	ТО	BK	ST	MN
20 Barnes, Josh f 22 Styles, Chad f 43 Gregg, Chris c 23 Savard, David g 24 Webb, Josh g 11 McGaha, Michael 40 Coggins, Shawn 44 Brown, J.R. 34 Rodgers, Seth 21 McMahon, Josh 25 Miller, Derek 30 Cutshaw, Josh 33 Stutts, Blake 54 Williams, Tyler	4 2 0 5 7 1 0 0 0 	14 10 1 12 18 2 0 0 2 	1 0 0 2 4 0 0 0 0 	4 4 0 3 10 0 0 0 1 	0 1 0 3 0 0 0 0 0 0	0 2 0 6 2 0 0 0 	1 2 0 2 2 3 0 1 1 	4 3 2 1 3 1 0 0 	55 23 54 0 1 1 	3 4 4 5 4 1 0 3 1 	9 5 0 15 18 2 0 0 0 	-	3 4 1 0 0 0 0 0 0 0	2 4 0 5 1 1 0 0 0 	0 0 0 0 1 0 0 0 0 	1 2 2 3 1 0 0 0 0 	32 32 16 32- 31 11 1 4 1 DNP DNP DNP DNP DNP
Team Totals			l				0	0	0					0			
TOTALS	19	59	7	22	4	10	12	14	26	25	49		8	13	1	9	160

Deadball Rebounds: 4, 0: 4

9-33 .273 Game: .322 Tot FG %: 1st Half: 10-26 .385 2nd Half: 3-12 ... 250 Game: 3-Pt FG %: 1st Half: .400 2nd Half: .318 4 - 102- 7 2nd Half: .286 Game: .400 %: 1st Half: 2- 3 .667

Columbia Academy (27-6)

		-Tot	tal	-3-I	Pts-			-Ret	oui	nds-							
CA	(HOME)	FG	AT	FG	AT	FT			DF			TP	A	ТО	BK	ST	MN
34 44 10 22 00 32 14 50 42	Robinson, Price f Lentz, Shane f Stephen, Andy c Sigler, Aaron g Spears, Jamie g Kloke, David Alexander, Jason Darden, Aaron Fuller, Adam Massey, Corey Oliver, Jonathon	5 1 0 0 7 0 0 2 0 0 0 0	11 5 4 2 13 0 2 4 1 0 0	0 0 0 5 0 0 1 0 0	1 0 1 1 9 0 0 3 0 0 0	11 2 0 1 8 0 4 5 1 0	12 2 2 8 0 6 6 2 0 0	2 4 2 0 2 0 1 1 0 0	9 0 6 2 5 0 1 1 0	11 4 8 4 5 2 5 1 2 1 0	3 2 1 1 3 0 1 0 0 0	4 0 1 27 0 4 10	0 1 1 1 2 0 1 2 1 0 0	4 2 1 3 1 4 1 1 0 0	3 0 1 0 1 0 0 0 0 0	0 0 2 2 2 1 0 0 0 0	32- 12 29 15 32- 7 12 18 2 1 0+
	Team Totals							1	1	2				0			
	TOTALS	15	42	6	15	32	40	15	30	45	13	68	` 9	17	5	7	160

Deadball Rebounds: 6, 0: 6

26

26

Cos

CA

.333 7-18 .389 .357 Tot FG %: 1st Half: 8-24 2nd Half: Game: .500 .400 3-Pt FG %: 1st Half: 2- 7 .286 2nd Half: 4-8 Game: .800 2nd Half: 24-30 .800 Game: 1st Half: 8 - 10.800 FT % : -1st-2nd-OT-OT-Tot-

OFFICIALS: David Mason, Bill Compton, Johnny Pearson

Technical Fouls: none

Attendance: TBA

Comments: 1997 TSSAA Boys State Tournament -- Class A Quarterfinal

COS 13 13 10 13 CA 10 16 12 30

23 42 49

68

OFFICIAL NCAA BASKETBALL BOX SCORE - FIRST HALF Cosby High School

	-To	tal-	-3-I	Pts-			Reb	our	nds-						, ,	
Cos (VISITORS)			FG				OF			PF	TP	A	ТО	ВК	ST	MN
20 Barnes, Josh f 22 Styles, Chad f 43 Gregg, Chris c 23 Savard, David g 24 Webb, Josh g 11 McGaha, Michael 40 Coggins, Shawn 44 Brown, J.R. 21 McMahon, Josh 25 Miller, Derek 30 Cutshaw, Josh 33 Stutts, Blake 34 Rodgers, Seth 54 Williams, Tyler	4 1 0 3 2 0 0 0 0 0 0 0 0 0 0	7 3 1 7 6 1 0 1 0 0 0 0 0	1 0 0 1 2 0 0 0 0 0 0 0 0	· 2 1 0 2 4 0 0 1 0 0 0 0 0 0 0	0 0 0 2 0 0 0 0 0 0 0 0	000300000000000000000000000000000000000	1 0 0 0 1 1 0 0 0 0 0 0 0	2 1 2 1 0 0 0 0 0 0 0 0	3 1 2 1 1 2 0 0 0 0 0 0 0	1 3 0 2 0 0 0 0 0 0 0 0	9 2 0 9 6 0 0 0 0 0 0	2 1 0 0 0 0 0 0 0 0 0 0 0 0	1 4 0 2 1 0 0 0 0 0 0 0 0 0	0 0 0 0 1 0 0 0 0 0 0	1 2 2 1 1 0 0 0 0 0 0 0 0	16 16 12 16 16 3 1
Team Totals									0				0			3
TOTALS	10	26	4	10	2	3	3	7	10	7	26	5	8	.1	7	80

Deadball Rebounds: 1, 0: 1

Date: March 12, 1997

Tot FG %: 1st Half: 10-26 .385 3-Pt FG %: 1st Half: 4-10 .400 FT %: 1st Half: 2-3 .667

Columbia Acad

. —	umbia Academy	TO.	tal-	-3-I	Pts	,		Reb	oui	nds,			_	_				
CA	(HOME)	FG	AT	FG	АТ	FT	AT	OF	DF	То	PF	TP		A	ТО	BK	ST	MN
34 44 10 22 00 32 14 50 20	Robinson, Price f Lentz, Shane f Stephen, Andy c Sigler, Aaron g Spears, Jamie g Kloke, David Alexander, Jason Darden, Aaron Fuller, Adam Oliver, Jonathon Massey, Corey	E 8	9 3 1 8 0 0 1 1 0 0	0 0 0 2 0 0 0 0 0	0 0 0 1 5 0 0 1 0 0	2 0 1 0 0 2 1 0 0	2 0 2 0 0 0 2 2 0 0	1 2 1 2 0 1 0 0 1 0 0	4 0 4 2 2 0 0 0 0 0 0	52 54 2 1 0 0 1 0 0	0 2 1 0 2 0 0 0 0 0	12 2 0 1 8 0 0 2 1 0 0		0 0 0 1 2 0 0 1 1 0 0	3 2 1 3 0 2 1 0 0 0 0	3 0 0 1 0 0 0 0 0	0 0 1 1 2 1 0 0 0 0	16 6 14 10 16 6 3 7 2
	Team Totals							1	1	2				`	0			
	TOTALS	8	24	2	7	8	10	9	13	22	6	26		5	12	4	5	80

Deadball Rebounds: 2, 0: 2

10

Tot FG %: 1st Half: 8-24 .333 3-Pt FG %: 1st Half: 2-7 .286

%: 1st Half: 8-10 .800

 $\frac{13}{15} \frac{13}{15} \frac{13$

OFFICIALS: David Mason, Bill Compton, Johnny Pearson

Technical Fouls:

 Cos
 26

 CA
 26

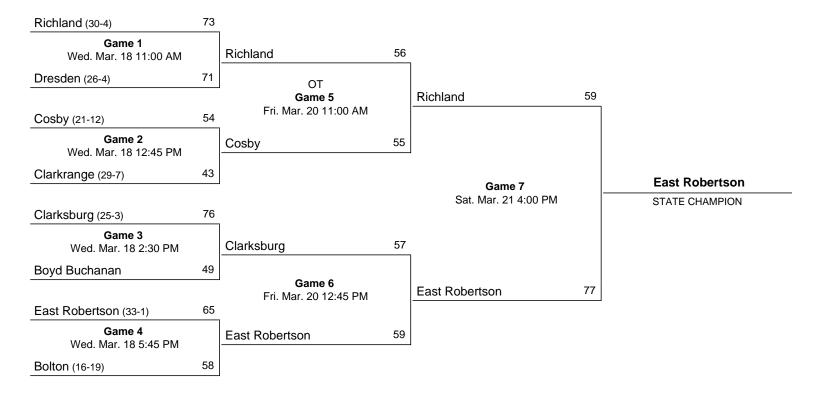
 26
 26

Attendance: TBA Comments: 1997 TSSAA Boys State Tournament -- Class A Quarterfinal

1987 Class A State Boys' Basketball Tournament



March 17 - March 20, 1987 - Vanderbilt Memorial Gym - Nashville, TN



	FICIAL INCAA BASKETBALL TORS (Last Name, First)	вох	SCOR	E D	ate_3	-19-	87	Site VAN	OFER			, j	·
No.	COSBY	FG	FGA	FT	FTA	REB	PF	97	MIN	V	70		
20	BRYAN'T, BILLY	0	0	0	.0	1	0	0		7		V	
23	VALEN'TINE, Gary +	0	0	0	0	0	0	0					
24	MOORE, Manney c	6	/3	6	7	4	.1	18		2.			or was
25	LANE, Sean 9	0	0	0	0	0	0	0				i ciercia co	
30	LEDFORD, Kenny 9	0	0	1	2	3	2	1		2.		K #0400 00	7.1
33	BAILEY Tohn	3	7	0	0.	4	0	6					
	JOHNSON, John	8	13	3	7	10	2	19		2.		/	, ,
35	CODY, Davey	/	2	0	0	0	,0	, Z;		/			
40	BENSON, Rubin	2	5	4	4	9	3	8				/	
44	WILLIAMSON, Charlie	0	0	0	0	0>	0	0					
45	WINES Charlie	0	0	0	0	0	0	, 0			į		
55	ARROWOOD, Chad				7.1		2 4				l		
						,				Ì		i	
										-			į
	TEAM REDOUNDS (Included in Totals)				100	5	. 76	,					į
	TOTALS	20	40		20	36	8	54		8	17		5
	FG %: 1st Half 42.3		2nd Hal	T dispersation of the last of	4.3		laine	50.0	-				
HON	1200 OL SALLENSO /CO.O.		2nd Hal	1 .6	2.5		amo	70.0	between the second	Edit.			
No.	CLARKRANGE	FG	FGA	FT .	FTA	REB	PF	TP	13.21	<u> </u>	13		
10	DISHMON Jamie 1	0	0	0	0	0	0	0					
12	WALKER Mark 1	0	4	0	0	3	5	0]	1		/ !	
20	BUCK, Mike G	5	14	2	2	8.		12	1	2 F	:		
	COLC TO THE TOTAL PROPERTY OF THE PARTY OF T				-	Indiana and a second		-	manage and adjustment of				
21	CROUCH Kenneth 8	7	14	3	5	2	11/	17				45.	
21	- Charles College Coll	7	14	3	5	2	5	6		3			
22	CROUCH Kenneth 8	730	14 8 0	3 0	500	2 0	0	6				44	
22 24	CROUCH Kenneth 9 ROBERTS Tony 9	7 3 0 4	14 8 0 11	3 0 0	5	2	0 33	6		3			
22 24 25	CROUCH Kenneth 9 ROBERTS, Tony 9 ASHBURN, Direck	7 3 0 4 0	14 8 0 11	30000	50000	2-020	0 19 0	6					
22 24 25 31	CROUCH Kenneth 9 ROBERTS , Tony 9 ASHBURN , Direck RICHARDS , Jimmy	730400	14 8 0 11 0	3 0 0	50000	N-0100	0 % 0 0	6 0 8					
22 24 25 31 33	CROUCH, Kenneth 9 ROBERTS, Tony 9 ASHBURN, Direck RICHARDS, Timmy BUCK, Larry	7 3 0 4 0	14 8 0 11 0	3000000	50000	2-0200	0 9 0 0 0	6 0 8					
22 24 25 31 33 34	CROUCH, Kenneth 9 ROBERTS, Tony 9 ASHBURN, Direck RICHARDS, Jimmy BUCK, Larry STULTS, Scotty	730400	14 8 0 11 0	300000	400000	N-0100	0 % 0 0	8				3	
22 24 25 31 33 34 35	CROUCH, Kenneth 9 ROBERTS, Tony 9 ASHBURN, Direck RICHARDS, Jimmy BUCK, Larry STULTS, Scotty WALKER, Marty	7 3 0 4 0 0 0	14 8 0 11 0	3000000	4000000	2-0200	0 9 0 0 0	6 0 8 0 0 0					
22 24 25 31 33 34 35	CROUCH, Kenneth 9 ROBERTS, Tony 9 ASHBURN, Direck RICHARDS, Jimmy BUCK, Larry STULTS, Scotty WALKER, Marty RAMSEY, Robbie	7 3 0 4 0 0 0	14 8 0 11 0	3000000	4000000	N - 0 0 0 0 0	0 9 0 0 0	6 0 8 0 0 0					
22 24 25 31 33 34 35	CROUCH, Kenneth 9 ROBERTS, Tony 9 ASHBURN, Direck RICHARDS, Jimmy BUCK, Larry STULTS, Scotty WALKER, Marty RAMSEY, Robbie	7 3 0 4 0 0 0	14 8 0 11 0	3000000	4000000	N-0200-0	0 9 0 0 0	6 0 8 0 0 0					
22 24 25 31 33 34 35	CROUCH, Kenneth 9 ROBERTS, Tony 9 ASHBURN, Direck RICHARDS, Jimmy BUCK, Larry STULTS, Scotty WALKER, Marty RAMSEY, Robbie	7 3 0 4 0 0 0	14 8 0 11 0	3000000	4000000	N - 0 0 0 0 0	0 9 0 0 0	6 0 8 0 0 0 0					
22 24 25 31 33 34 35	CROUCH, Kenneth 9 ROBERTS, Tony 9 ASHBURN, Direck RICHARDS, Jimmy BUCK, Larry STULTS, Scotty WALKER, Marty RAMSEY, Robbie CROUCH, Billy TEAM RESOUNDS (Included in Totals) TOTALS	7 3 0 4 0 0 0	14 8 0 11 0	3000000	W 0 0 0 0 0 0 0	N-0200-0	0 9 0 0 0	6 0 8 0 0 0 0 0			7		
22 24 25 31 33 34 35	CROUCH, Kenneth 9 ROBERTS, Tony 9 ASHBURN, Direck RICHARDS, Jimmy BUCK, Larry STULTS, Scotty WALKER, Marty RAMSEY, Robbie CROUCH, Billy TEAM RESOUNDS (Included in Totals) TOTALS	7 3 0 4 0 0 0 0	14 8 0 11 0 1 1 53 2nd Hel	3000000	W 0 0 0 0 0 0 0 2 2 1 1 1 1 1 1 1 1 1 1 1	N - 0 0 0 0 0 0 0 0 0 0 0 0 0 0 0 0 0 0	0 3 0 0 0 3	6 0 8 0 0 0 0 0 0 0 0 0 0 0 0 0 0 0 0 0					
22 24 25 31 33 34 35 52	CROUCH, Kenneth 9 ROBERTS, Tony 9 ASHBURN, Direck RICHARDS, Jimmy BUCK, Larry STULTS, Scotty WALKER, Marty RAMSEY, Robbie CROUCH, Billy TEAM RESOUNDS (Included in Totals) TOTALS FG %: 1st Half 33.3 FT %: 1st Half 50.0	7 3 0 4 0 0 0 0	14 8 0 11 0 1 0 1	3000000	W 0 0 0 0 0 0 0	N - 0 0 0 0 0 0 0 0 0 0 0 0 0 0 0 0 0 0	0 3 0 0 0 3	6 0 8 0 0 0 0		3			
22 24 25 31 33 34 35 52	CROUCH, Kenneth 9 ROBERTS, Tony 9 ASHBURN, Direck RICHARDS, Jimmy BUCK, Larry STULTS, Scotty WALKER, Marty RAMSEY, Robbie CROUCH, Billy TEAM RESOUNDS (Included in Totals) TOTALS FG %: 1st Half 33.3 FT %: 1st Half 50.0	73040000	14 8 0 11 0 1 1 53 2nd Hal	3000000	4000000	2 0 0 0 0 0 0 0 0 0 0 0 0 0 0 0 0 0 0 0	0 3 0 0 0 3 3	6 0 0 0 0 0 0 35.8 71.4		S Deccin	ed lace		
22 24 25 31 33 34 35 52	CROUCH, Kenneth 9 ROBERTS, Tony 9 ASHBURN, Direck RICHARDS, Jimmy BUCK, Larry STULTS, Scotty WALKER, Marty RAMSEY, Robbie CROUCH, Billy TEAM RESOUNDS (Included in Totals) TOTALS FG %: 1st Half 33.3 FT %: 1st Half 50.0	73040000	14 8 0 11 0 1 1 53 2nd Hal	3000000	4000000	2 0 0 0 0 0 0 0 0 0 0 0 0 0 0 0 0 0 0 0	0 3 0 0 0 3 3 8 97 PERI	6 0 8 0 0 0 0 0 0 0 35.8 71.4	26 -	S Dace:	ed lace		371
22 24 25 31 33 34 35 52 OFF Edited	CROUCH, Kenneth 9 ROBERTS, Tony 9 ASHBURN, Direck RICHARDS, Jimmy BUCK, Larry STULTS, Scotty WALKER, Marty RAMSEY, Robbie CROUCH, Billy TEAM RESOUNDS (Included in Totals) TOTALS FG %: 1st Half 33.3 FT %: 1st Half 50.0 ICIALS: Iddie Coleman, Raymond Inical Fours:	7 3 0 4 0 0 0	14 8 0 11 0 1 1 53 2nd Hal	300000	W 0 0 0 0 0 0 0 0 0 0 0 0 0 0 0 0 0 0 0	2 0 0 0 0 0 0 0 0 0 0 0 0 0 0 0 0 0 0 0	0 3 0 0 0 3 3 8 97 PERI	6 0 0 0 0 0 0 35.8 71.4	26 -	S Dace:	ed lace		
22 24 25 31 33 34 35 52 OFF Edited	CROUCH, Kenneth 9 ROBERTS, Tony 9 ASHBURN, Direck RICHARDS, Jimmy BUCK, Larry STULTS, Scotty WALKER, Marty RAMSEY, Robbie CROUCH, Billy TEAM RESOUNDS (Included in Totals) TOTALS FG %: 1st Half 33.3 FT %: 1st Half 50.0 ICIALS: Iddie Coleman, Raymond Initial Fourse	7 3 0 4 0 0 0	14 8 0 11 0 1 0 1 53 2nd Hal	300000	W 0 0 0 0 0 0 0 0 0 0 0 0 0 0 0 0 0 0 0	2 0 0 0 0 0 0 0 0 0 0 0 0 0 0 0 0 0 0 0	0 3 0 0 0 3 3 8 97 PERI	6 0 8 0 0 0 0 0 0 0 35.8 71.4	26 -	S Dace:	ed lace		371
22 24 25 31 33 34 35 52 OFF	CROUCH, Kenneth 9 ROBERTS, Tony 9 ASHBURN, Direck RICHARDS, Jimmy BUCK, Larry STULTS, Scotty WALKER, Marty RAMSEY, Robbie CROUCH, Billy TEAM RESOUNDS (Included in Totals) TOTALS FG %: 1st Half 33.3 FT %: 1st Half 50.0 RCIALS: Iddie Coleman, Raymond Indiance Commendance Commendance	7 3 0 4 0 0 0 0	8 0 11 0 1 0 1 1 0 1 1 1 1 1 1 1 1 1 1 1	3 0 0 0 0 0 0 0	N 0 0 0 0 0 0 0 0 0 0 0 0 0 0 0 0 0 0 0	2 0 2 0 0 0 0 5 22 8000 Cas Clari	0 3 0 0 3 3 ame amb	6 0 8 0 0 0 0 0 0 0 35.8 71.4	26 -	S Dace:	ed lace		371
22 24 25 31 33 34 35 52 OFF Ented	CROUCH, Kenneth 9 ROBERTS, Tony 9 ASHBURN, Direck RICHARDS, Jimmy BUCK, Larry STULTS, Scotty WALKER, Marty RAMSEY, Robbie CROUCH, Billy TEAM RESOUNDS (Included in Totals) TOTALS FG %: 1st Half 33.3 FT %: 1st Half 50.0 RCIALS: Iddie Coleman, Raymond Indiance Commendance Commendance	7 3 0 4 0 0 0 0	14 8 0 11 0 1 0 1 53 2nd Hal	3 0 0 0 0 0 0 0	N 0 0 0 0 0 0 0 0 0 0 0 0 0 0 0 0 0 0 0	2 0 2 0 0 0 0 5 22 8000 Cas Clari	0 3 0 0 3 3 ame amb	6 0 8 0 0 0 0 0 0 0 35.8 71.4	26 -	S Dace:	ed lace		371

Attendance_

MEMORIAL GYM

VISITORS (Last Name, First) No. COSBY (22-13)	8
20 BRYANT, Billy 1 2 3 VALENTINE, Gary 1 24 MOORE, Manney C 7 13 2 3 6 4 16 4 25 LANE, Sean 9 2 20 LEDFORD, Kenny 9 0 1 3 6 6 3 3 1	
23 VALENTINE, Gary 1 24 MOORE, Manney C 7 13 2 3 6 4 16 4 25 LANE, Sean 9 30 LEDFORD, Kenny 9 0 1 3 6 6 3 3 1	
24 MOORE, Manney C 7 13 2 3 6 4 16 4 25 LANE, Sean 9 0 1 3 6 6 3 3 1	······································
25 LANE, Sean 9 3 4 5 6 6 3 3 1	1
30 LEDFORD, Kenny 8 0 1 3 6 6 3 3 1	
34 JOHNSON, John 4 11 6 12 9 2 14 7	2
35 CODY, Davey 1 3 0 0 0 0 2	-
40 BENSON, Robin 4 6 0 0 6 4 8	
44 WILLIAMSON, Charlie	Married Services
15 WINES, Charlie	
SS ARROWOOD, Chad	-
	-
TEAM RESOURDS (Included in Totals)	-
TOTALS 21 42 13 23 32 13 55 15 17 0	3
FG %: 1st Half 43.5 2nd Half 57.9 Game 50.0	Aller Street, or S
HOME FT %: 1st Half 33.3 2nd Half 71.4 Game 56.5 Rebounds 3	
NO. RICHLAND (31-4) FG FGA FT FTA REB PF TP MIN A TO BLK	8
11 GILBERT, Titus 1 0 10 2 2 3 1 2 2	Principal erite.
12 MALONE, Gerald 1 2 7 1 3 3 5 5 4	h Bag Myssi (Fragus Fr
20 McELINEY, Ray 0	
21 SPIVEY, Keith 8 1 7 0 1 1 5 2	/_
22 WALLACE, Bill 9	-
The state of the s	3
24 HUNT, Larry 3 6 2 2 7 1 8	
30 WAUGH, MIKE 1 1 1 0 0 0 0 2 1	
40 DICKEY, Tim	
SO HICKMAN, Randall	
54 GILBERT, Freddie 7 14 0 1 15 3 14 1	4
	and a site of
TEAM REBOUNDS (Included in Totals)	******
TOTALS 25 70 6 10 41 19 56 8 7 0	9
FG %: 1st Half 36.4 2nd Half 35./ Game 35.7 Deadball 4	
OFFICIALS: FT %: 1st Haif 50.0 2nd Half 62.5 Game 60.0 Rebounds 7	-
	NAL
DICITIE OF DIAVIC VI. 178 11 CV CI E I	5
Sidney Bunch Konnoth Filoroff Score Bi Peniods 1817. 210 H. OI OI Ph	5

... Copyright 1984 National Collegiste Athletic Association