

Summit High School Football Spring Hill, TN



POSTSEASON HISTORY REPORT

GENERATED APRIL 26, 2024

Summary

Championship Record: 16-6

Appearances (7): 2023, 2021, 2020, 2019, 2018, 2017, 2016

Finals Appearances/Runners-up (3): 2019, 2020, 2021

Championships (1): 2020

Finals Appearances

Year	Class	Award	Detail
2019	Class 5A	Team Runner-Up	(12-3)
2020	Class 5A	Team Champions	(14-1)
2021	Class 6A	Team Runner-Up	(14-1)

Awards

Year	Award	Name	Class
2021	Tennessee Titans Mr. Football	Destin Wade	Class 6A

2023 Class 6A State Football Playoffs

November 3 - December 2, 2023






Notes:

All times are local time. In the first and second rounds the higher seeded team shall be the host school. In the third round and semifinals in odd-numbered years the top team in each bracket shall be the host team. If two teams from the same region meet in the third round, the team seeded higher in the region standings shall host.

2021 Class 6A State Football Playoffs

November 5 - December 4, 2021





All times are local time. In the first and second rounds the higher seeded team shall be the host school. In the third round and semifinals in odd-numbered years the top team in each bracket shall be the host team. If two teams from the same region meet in the third round, the team seeded higher in the region standings shall host.

Scoring Summary (Final) TSSAA Blue Cross Bowl SUMMIT vs OAKLAND (Dec 4, 2021 at Chattanooga, TN)

SUMMIT (14-1) vs. OAKLAND (15-0)

Date: Dec 4, 2021 • Site: Chattanooga, TN • Stadium: Finley Stadium

Attendance:

Score by Quarters	1	2	3	4	Total
SUMMIT	6	6	6	8	26
OAKLAND	14	14	0	15	43

Qtr Time	Scoring Play	V-H
1st 07:2	7 SUMMIT - Wade, Keaton 17 yd run (Crane, Ryan kick failed), 9-79 4:33	6 - 0
04:2	B OAKLAND - James, Jordan 29 yd run (Rogers, Avery kick), 6-62 2:56	6 - 7
00:59	OAKLAND - Patterson, A. 71 yd pass from Hewitt, Kade (Rogers, Avery kick), 1-71 0:10	6 - 14
2nd 06:4	SUMMIT - Wade, Destin 2 yd run (Wade, Destin rush failed), 14-80 6:13	12 - 14
03:2	B OAKLAND - James, Jordan 5 yd run (Rogers, Avery kick), 8-53 3:14	12 - 21
00:2	OAKLAND - James, Khalil 14 yd pass from Hewitt, Kade (Rogers, Avery kick), 6-66 1:08	12 - 28
3rd 03:58	3 SUMMIT - Wade, Destin 2 yd run (Hollis, D. pass failed), 11-55 5:30	18 - 28
4th 11:13	B OAKLAND - Patterson, A. 8 yd run (Rogers, Avery kick), 6-82 1:11	18 - 35
10:0	5 SUMMIT - Pierce, Brady 69 yd pass from Wade, Destin (Wade, Destin rush), 3-80 1:08	26 - 35
04:0	B OAKLAND - Patterson, A. 5 yd run (James, Jordan pass from Patterson, A.), 12-73 5:55	26 - 43

Kickoff time: 7:07 pm • End of Game: 9:37 pm • Total elapsed time: 2:30

Officials: Referee: David Viar; Umpire: Russell Martin; Linesman: Lance Hamilton; Line judge: N. Bullington; Back judge: Stacey Rymer; Field judge: Andrew Barr;

Side judge: Jim Thompson; Center judge: Olis Tucker ECO;

Temperature: 66 • Wind: WSW 2 • Weather: Cloudy

Most valuable player: Jordan James, Oakland

Team Statistics (Final) TSSAA Blue Cross Bowl SUMMIT vs OAKLAND (Dec 4, 2021 at Chattanooga, TN)

	SUMMIT	OAKLAND
FIRST DOWNS	20	25
Rushing	13	20
Passing	6	5
Penalty	1	0
NET YARDS RUSHING	247	348
Rushing Attempts	39	45
Average Per Rush	6.3	7.7
Rushing Touchdowns	3	4
Yards Gained Rushing	253	360
Yards Lost Rushing	6	12
NET YARDS PASSING	137	160
Completions-Attempts-Int	8-19-1	6-9-1
Average Per Attempt	7.2	17.8
Average Per Completion	17.1	26.7
Passing Touchdowns	1	2
TOTAL OFFENSE YARDS	384	508
Total offense plays	58	54
Average Gain Per Play	6.6	9.4
Fumbles: Number-Lost	1-0	1-0
Penalties: Number-Yards	4-36	4-55
PUNTS-YARDS	1-32	1-17
Average Yards Per Punt	32.0	17.0
Net Yards Per Punt	28.0	17.0
Inside 20	0	0
50+ Yards	0	0
Touchbacks	0	0
Fair catch	0	0
KICKOFFS-YARDS	5-242	7-391
Average Yards Per Kickoff	48.4	55.9
Net Yards Per Kickoff	29.6	35.1
Touchbacks	2	4
Fair Catch Yards	0	0
Punt returns: Number-Yards-TD	0-0-0	1-4-0
Average Per Return	0.0	4.0
Kickoff returns: Number-Yds-TD	3-65-0	3-54-0
Average Per Return	21.7	18.0
Interceptions: Number-Yds-TD	1-2-0	1-0-0
Fumble Returns: Number-Yds-TD	0-0-0	0-0-0
Miscellaneous Yards	0	0
Possession Time	24:45	23:15
1st Quarter	8:46	3:14
2nd Quarter	7:29	4:31
3rd Quarter	6:28	5:32
4th Quarter	2:02	9:58
Third-Down Conversions	6 of 10	4 of 7
Fourth-Down Conversions	1 of 3	1 of 1
Red-Zone Scores-Chances	3-4	4-4
Touchdowns	3-4	4-4
Field goals	0-4	0-4
Sacks By: Number-Yards	0-0	0-0
PAT Kicks	0-1	5-5
Field Goals	0-0	0-0
Points off turnovers	0	0

Individual Statistics (Final) TSSAA Blue Cross Bowl SUMMIT vs OAKLAND (Dec 4, 2021 at Chattanooga, TN)

SUMMIT

OAKLAND

Rushing Wade, Destin Wade, Keaton Pierce, Brady Totals	No. Gain Loss Net TD Lg Avg 27 168 3 165 2 32 6.1 9 72 1 71 1 17 7.9 3 13 2 11 0 13 3.7 39 253 6 247 3 32 6.3	Rushing James, Jordan Patterson, A. Hewitt, Kade James, Khalil TEAM Totals	No. Gain Loss Net TD Lg Avg 27 234 2 232 2 29 8.6 14 110 3 107 2 22 7.6 2 14 0 14 0 11 7.0 1 2 0 2 0 2 2.0 1 0 7 -7 0 0 -7.0 45 360 12 348 4 29 7.7
Passing Wade, Destin Totals	C-A-I Yds TD Long Sack 8-19-1 137 1 69 0 8-19-1 137 1 69 0	Passing Hewitt, Kade Totals	C-A-I Yds TD Long Sack 6-9-1 160 2 71 0 6-9-1 160 2 71 0
Receiving Pierce, Brady Harvey, Austin Shake, Tanner King, Brandon Totals	No. Yards TD Long 4 96 1 69 2 26 0 17 1 10 0 10 1 5 0 5 8 137 1 69	Receiving James, Jordan Horton, Isaiah Patterson, A. James, Khalil Totals	No. Yards TD Long 2 57 0 32 2 18 0 14 1 71 1 71 1 14 1 14 6 160 2 71
Punting Pierce, Brady Totals	No. Yds Avg Long In20 TB 1 32 32.0 32 0 0 1 32 32.0 32 0 0	Punting Rogers, Avery Totals	No. Yds Avg Long In20 TB 1 17 17.0 17 0 0 1 17 17.0 17 0 0
Returns King, Brandon McNeilly, Luke Turner, Jacob Totals	Punt Kickoff Intercept No Yds Lg No Yds Lg No Yds Lg 0 0 0 2 53 39 0 0 0 0 0 0 1 12 12 0 0 0 0 0 0 0 0 1 2 2 0 0 0 3 65 39 1 2 2	Returns James, Jordan Horton, Isaiah Bell, Mason King, Dylan Taylor, Eric Totals	Punt Kickoff Intercept No Yds Lg No Yds Lg No Yds Lg 1 4 4 0 0 0 0 0 0 0 0 1 19 19 0 0 0 0 0 0 1 15 15 0 0 0 0 0 0 0 0 1 0 0 0 0 0 1 20 20 0 0 0 1 4 4 3 54 20 1 0 0
Field goals	Qtr Time Dist Result	Field goals	Qtr Time Dist Result
Kickoffs Hall, James Arrington, T.	No. Yards Avg TB OB 3 172 57.3 2 0 2 70 35.0 0 0	Kickoffs Rogers, Avery	No. Yards Avg TB OB 7 391 55.9 4 0
All-purpose Wade, Destin Pierce, Brady Wade, Keaton King, Brandon	Run Rcv KR PR IR Total 165 0 0 0 0 165 11 96 0 0 0 107 71 0 0 0 0 71 0 5 53 0 0 58	All-purpose James, Jordan Patterson, A. Horton, Isaiah Taylor, Eric	Run Rcv KR PR IR Total 232 57 0 4 0 293 107 71 0 0 0 178 0 18 19 0 0 37 0 0 20 0 0 20

FUMBLES: SUMMIT-Pierce, Brady 1-0. OAKLAND-TEAM 1-0.

Defensive Statistics (Final) TSSAA Blue Cross Bowl SUMMIT vs OAKLAND (Dec 4, 2021 at Chattanooga, TN)

# SUMMIT	Solo	Ast	Total :	Sacks-Yds	TFL-Yds	FF	FR-Yds	Int-Yds	BrUp	Blks	QBH
13 Pierce, Brady	11	4	13.0	-	-	-	-	-	-	-	
17 Byrd, Aden	6	3	7.5	-	-	-	-	-	-	-	-
11 Jameson, Finley	4	6	7.0	-	1.0-1	-	-	-	-	-	-
7 Wade, Keaton	3	4	5.0	-	0.5-1	-	-	-	-	-	-
34 Turner, Jacob	2	4	4.0	-	-	-	-	1-2	-	-	-
23 Felts, Noah	3	0	3.0	-	-	-	-	-	-	-	-
3 Hendrix, Brady	1	2	2.0	-	-	-	-	-	-	-	-
21 Dippold, John	1	2	2.0	-	0.5-1	-	-	-	-	-	-
42 Reed, Maddox	1	1	1.5	-	1.0-2	-	-	-	-	-	-
5 Harvey, Austin	1	0	1.0	-	-	-	-	-	-	-	-
26 Hill, Jack	0	1	0.5	-	-	-	-	-	-	-	-
74 Hill, Thad	0	1	0.5	-	-	-	-	-	-	-	-
55 Sloan, John	0	1	0.5	-	-	-	-	-	-	-	-
54 Fuller, Colin	0	1	0.5	-	-	-	-	-	-	-	-
Totals	33	30	48.0	0.0-0	3.0-5	0	0-0	1-2	Ο	Ω	Ο
101413	00	50	40.0	0.0 0	3.0-3	O	0 0	1 2	O	O	U
# OAKLAND	Solo			Sacks-Yds	TFL-Yds		FR-Yds	Int-Yds	J	Blks	QBH
			Total :						J	Ü	J
# OAKLAND 5 Taylor, Eric 9 Gaines, Theron	Solo	Ast 1 5	Total : 8.5 8.5		TFL-Yds				BrUp	Ü	QBH
# OAKLAND 5 Taylor, Eric	Solo 8	Ast 1 5 2	Total :		TFL-Yds				BrUp	Ü	QBH
# OAKLAND 5 Taylor, Eric 9 Gaines, Theron 12 Ellison, S. 6 King, Dylan	Solo 8 6 4	Ast 1 5 2 2	Total 5 8.5 8.5 5.0 5.0		TFL-Yds 1.0-3			Int-Yds - -	BrUp	Ü	QBH
# OAKLAND 5 Taylor, Eric 9 Gaines, Theron 12 Ellison, S. 6 King, Dylan 13 Bullard, Adrien	Solo 8 6 4 4 2	Ast 1 5 2	Total : 8.5 8.5 5.0 5.0 3.5		TFL-Yds 1.0-3			Int-Yds - - -	BrUp	Ü	QBH
# OAKLAND 5 Taylor, Eric 9 Gaines, Theron 12 Ellison, S. 6 King, Dylan 13 Bullard, Adrien 21 McLaurin, Ethan	Solo 8 6 4 4 2 2	Ast 1 5 2 2	Total 9 8.5 8.5 5.0 5.0 3.5 2.5		TFL-Yds 1.0-3			Int-Yds - - -	BrUp	Ü	QBH
# OAKLAND 5 Taylor, Eric 9 Gaines, Theron 12 Ellison, S. 6 King, Dylan 13 Bullard, Adrien 21 McLaurin, Ethan 33 Hepborn, Nathan	Solo 8 6 4 4 2 2 2	Ast 1 5 2 2 3 1 1	Total 9 8.5 8.5 5.0 5.0 3.5 2.5 2.5		TFL-Yds 1.0-3 - 1.0-1 -			Int-Yds - - -	BrUp	Ü	QBH
# OAKLAND 5 Taylor, Eric 9 Gaines, Theron 12 Ellison, S. 6 King, Dylan 13 Bullard, Adrien 21 McLaurin, Ethan 33 Hepborn, Nathan 27 Lilly, Chandler	Solo 8 6 4 4 2 2	Ast 1	Total 9 8.5 8.5 5.0 5.0 3.5 2.5 2.5 2.5		TFL-Yds 1.0-3 - 1.0-1 - 1.0-1 1.0-1			Int-Yds - - -	BrUp	Ü	QBH
# OAKLAND 5 Taylor, Eric 9 Gaines, Theron 12 Ellison, S. 6 King, Dylan 13 Bullard, Adrien 21 McLaurin, Ethan 33 Hepborn, Nathan 27 Lilly, Chandler 26 Smith, Korey	Solo 8 6 4 4 2 2 2 2 2	Ast 1 5 2 2 3 1 1 1 3	Total : 8.5 8.5 5.0 5.0 3.5 2.5 2.5 2.5 2.5		TFL-Yds 1.0-3 - 1.0-1 -	FF		Int-Yds - - -	BrUp 1 - - - - -	Ü	QBH
# OAKLAND 5 Taylor, Eric 9 Gaines, Theron 12 Ellison, S. 6 King, Dylan 13 Bullard, Adrien 21 McLaurin, Ethan 33 Hepborn, Nathan 27 Lilly, Chandler 26 Smith, Korey 11 Cole, Caleb	Solo 8 6 4 4 2 2 2 2	Ast 1	Total : 8.5 8.5 5.0 5.0 3.5 2.5 2.5 2.5 2.5 2.0		TFL-Yds 1.0-3 - 1.0-1 - 1.0-1 1.0-1	FF		Int-Yds - - -	BrUp 1 - - - - -	Ü	QBH
# OAKLAND 5 Taylor, Eric 9 Gaines, Theron 12 Ellison, S. 6 King, Dylan 13 Bullard, Adrien 21 McLaurin, Ethan 33 Hepborn, Nathan 27 Lilly, Chandler 26 Smith, Korey 11 Cole, Caleb 7 Horton, Isaiah	Solo 8 6 4 4 2 2 2 2 1 1 1	Ast 1 5 2 2 3 1 1 1 3	Total : 8.5 8.5 5.0 5.0 3.5 2.5 2.5 2.5 2.5 2.5 1.5		TFL-Yds 1.0-3 - 1.0-1 - 1.0-1 1.0-1	FF		Int-Yds - - -	BrUp 1 - - - - -	Ü	QBH
# OAKLAND 5 Taylor, Eric 9 Gaines, Theron 12 Ellison, S. 6 King, Dylan 13 Bullard, Adrien 21 McLaurin, Ethan 33 Hepborn, Nathan 27 Lilly, Chandler 26 Smith, Korey 11 Cole, Caleb	Solo 8 6 4 4 2 2 2 2 1 1	Ast 1	Total 9 8.5 8.5 5.0 5.0 3.5 2.5 2.5 2.5 2.5 2.0 1.5		TFL-Yds 1.0-3 - 1.0-1 - 1.0-1 1.0-1	FF		Int-Yds - - -	BrUp 1 - - - - -	Ü	QBH
# OAKLAND 5 Taylor, Eric 9 Gaines, Theron 12 Ellison, S. 6 King, Dylan 13 Bullard, Adrien 21 McLaurin, Ethan 33 Hepborn, Nathan 27 Lilly, Chandler 26 Smith, Korey 11 Cole, Caleb 7 Horton, Isaiah	Solo 8 6 4 4 2 2 2 2 1 1 1	Ast 1	Total : 8.5 8.5 5.0 5.0 3.5 2.5 2.5 2.5 2.5 2.5 1.5		TFL-Yds 1.0-3 - 1.0-1 - 1.0-1 1.0-1	FF		Int-Yds - - -	BrUp 1 - - - - -	Ü	QBH

Drive Chart (By Team) (Final) TSSAA Blue Cross Bowl SUMMIT vs OAKLAND (Dec 4, 2021 at Chattanooga, TN)

	Drive Started					Drive Ended			Consumed	
Team	Qtr	Spot	Time	Obtained	Spot	Time	How lost	PI - Yds	TOP	
SUMMIT	1st	S21	12:00	Kickoff	000	07:27	*TOUCHDOWN	9 - 79	4:33 .	
SUMMIT		S45	04:14	Kickoff	029	01:09	Downs	7 - 26	3:05	
SUMMIT		S20	00:59	Kickoff	000	06:46	*TOUCHDOWN	14 - 80	6:13 .	
SUMMIT	2nd	S20	03:23	Kickoff	S38	01:32	Punt	4 - 18	1:51	
SUMMIT		S20	00:24	Kickoff	S20	00:00	End of half	1 - 0	0:24	
SUMMIT	3rd	S45	09:28	Punt	000	03:58	*TOUCHDOWN	11 - 55	5:30 .	
SUMMIT		S50	01:22	Interception	O18	00:24	Downs	5 - 32	0:58 .	
SUMMIT	4th	S20	11:13	Kickoff	000	10:05	*TOUCHDOWN	3 - 80	1:08	
SUMMIT		S43	03:52	Kickoff	O44	03:09	Interception	4 - 13	0:43	

	1st	2nd	3rd	4th	1st	2nd	
SUMMIT	Qtr	Qtr	Qtr	Qtr	Half	Half	Total
Time of possession	08:46	07:29	06:28	02:02	16:15	08:30	24:45
3rd down conversions	2-3	2-3	1-3	1-1	4-6	2-4	6-10
Average field position	S28	S20	S47	S31	S25	S39	S31
4th down conversions	0-1	0-0	1-2	0-0	0-1	1-2	1-3

Drive Started			Drive Ended			Consumed			
Team	Qtr	Spot	Time	Obtained	Spot	Time	How lost	PI - Yds	TOP
OAKLAN	1st	O38	07:19	Kickoff	S00	04:23	*TOUCHDOWN	6 - 62	2:56
OAKLAN		029	01:09	Downs	S00	00:59	*TOUCHDOWN	1 - 71	0:10
OAKLAN	2nd	O47	06:37	Kickoff	S00	03:23	*TOUCHDOWN	8 - 53	3:14.
OAKLAN		O34	01:32	Punt	S00	00:24	*TOUCHDOWN	6 - 66	1:08.
OAKLAN	3rd	020	12:00	Kickoff	O38	09:28	Punt	4 - 18	2:32
OAKLAN		020	03:58	Kickoff	O34	01:22	Interception	5 - 14	2:36
OAKLAN		O18	00:24	Downs	S00	11:13	*TOUCHDOWN	6 - 82	1:11 .
OAKLAN	4th	027	09:58	Kickoff	S00	04:03	*TOUCHDOWN	12 - 73	5:55.
OAKLAN		007	03:09	Interception	S34	00:00	End of half	6 - 59	3:09

	1st	2nd	3rd	4th	1st	2nd	
OAKLAND	Qtr	Qtr	Qtr	Qtr	Half	Half	Total
Time of possession	03:14	04:31	05:32	09:58	07:45	15:30	23:15
3rd down conversions	1-1	1-1	0-2	2-3	2-2	2-5	4-7
Average field position	O33	040	019	017	O37	018	026
4th down conversions	0-0	0-0	0-0	1-1	0-0	1-1	1-1

Drive Chart (By Quarter) (Final) TSSAA Blue Cross Bowl SUMMIT vs OAKLAND (Dec 4, 2021 at Chattanooga, TN)

	Drive Started				_	Drive	Consum	ned	
Team	Qtr	Spot	Time	Obtained	Spot	Time	How lost	PI - Yds	TOP
SUMMIT	1st	S21	12:00	Kickoff	000	07:27	*TOUCHDOWN	9 - 79	4:33 .
OAKLAN		O38	07:19	Kickoff	S00	04:23	*TOUCHDOWN	6 - 62	2:56
SUMMIT		S45	04:14	Kickoff	029	01:09	Downs	7 - 26	3:05
OAKLAN		029	01:09	Downs	S00	00:59	*TOUCHDOWN	1 - 71	0:10
SUMMIT		S20	00:59	Kickoff	000	06:46	*TOUCHDOWN	14 - 80	6:13 .
OAKLAN	2nd	O47	06:37	Kickoff	S00	03:23	*TOUCHDOWN	8 - 53	3:14.
SUMMIT		S20	03:23	Kickoff	S38	01:32	Punt	4 - 18	1:51
OAKLAN		O34	01:32	Punt	S00	00:24	*TOUCHDOWN	6 - 66	1:08.
SUMMIT		S20	00:24	Kickoff	S20	00:00	End of half	1 - 0	0:24
OAKLAN	3rd	020	12:00	Kickoff	O38	09:28	Punt	4 - 18	2:32
SUMMIT		S45	09:28	Punt	000	03:58	*TOUCHDOWN	11 - 55	5:30 .
OAKLAN		020	03:58	Kickoff	O34	01:22	Interception	5 - 14	2:36
SUMMIT		S50	01:22	Interception	018	00:24	Downs	5 - 32	0:58 .
OAKLAN		018	00:24	Downs	S00	11:13	*TOUCHDOWN	6 - 82	1:11.
SUMMIT	4th	S20	11:13	Kickoff	000	10:05	*TOUCHDOWN	3 - 80	1:08
OAKLAN		O27	09:58	Kickoff	S00	04:03	*TOUCHDOWN	12 - 73	5:55.
SUMMIT		S43	03:52	Kickoff	O44	03:09	Interception	4 - 13	0:43
OAKLAN		007	03:09	Interception	S34	00:00	End of half	6 - 59	3:09

Play-by-Play Summary (1st quarter) SUMMIT vs OAKLAND (Dec 4, 2021 at Chattanooga, TN)

Captains: Oakland 10, 2, 11, 9 Summit 13, 1, Summit wins toss and will receive; Oakland to		
1-10 Summit 40 OAKLAND ball on OAKLA	9	
SUMMIT21 (Hepbor	n, Nathan; Gaines, Theron).	
	yards to the SUMMIT26 (King, Dylan). nplete to Pierce, Brady (Taylor, Eric).	
3-5 Summit 26 Wade, Destin pass com	plete to Shake, Tanner for 10 yards to the SUMMIT36, 1ST DOWN SUMMIT	P1
(Taylor, Eric; Gaines, Th 1-10 Summit 36 Wade, Keaton rush for		
2-6 Summit 40 Wade, Destin pass com SUMMIT (Taylor, Eric).	plete to Pierce, Brady for 14 yards to the OAKLAND46, 1ST DOWN	P2
	3 yards to the OAKLAND33, 1ST DOWN SUMMIT (Horton, Isaiah; Bullard,	R3
1-10 Oakland 33 Wade, Destin rush for 6	yards to the OAKLAND27 (Gaines, Theron; Bullard, Adrien). yards to the OAKLAND22, 1ST DOWN SUMMIT (Gaines, Theron; McLaurin,	R4
Ethan).	0 yards to the OAKLAND12, out-of-bounds (Smith, Korey), PENALTY	
	ds to the OAKLAND32, NO PLAY, PENALTY OAKLAND personal foul 15 yards	
	17 yards to the OAKLANDO, 1ST DOWN SUMMIT, TOUCHDOWN, clock 07:27.	R5
- Carrana Co Grano, Nyan Nok attern	SUMMIT 6, OAKLAND 0	
Arrington T kickoff 37	9 plays, 79 yards, 4:41 yards to the OAKLAND23, Bell, Mason return 15 yards to the	
OAKLAND38 (Fuller, Col		
OAKLAND drive start at 07:19.	for O words to the OAKLANDA7 (Handriv, Drady, Durd, Adap)	
	or 9 yards to the OAKLAND47 (Hendrix, Brady; Byrd, Aden). for 4 yards to the SUMMIT49, 1ST DOWN OAKLAND (Jameson, Finley; Turner,	R1
Jacob).		
	or loss of 1 yard to the 50 yardline (Jameson, Finley). for 6 yards to the SUMMIT44 (Wade, Keaton).	
	for 15 yards to the SUMMIT44 (Wade, Realtin). for 15 yards to the SUMMIT29, 1ST DOWN OAKLAND (Pierce, Brady).	R2
	for 29 yards to the SUMMITO, 1ST DOWN OAKLAND, TOUCHDOWN, clock 04:23	3R3
Unsportsmanlike conduct penalty against Oak 1-G Summit 03 Rogers, Avery kick		
	OAKLAND 7, SUMMIT 6	
1-G Oakland 40 PENALTY OAKLAND	unsportsmanlike conduct (James, Jordan) 15 yards to the OAKLAND25.	
Rogers Avery kicks	6 plays, 62 yards, 3:05 off 42 yards to the SUMMIT33, McNeilly, Luke return 12 yards to the	
SUMMIT45 (King, D		
SUMMIT drive start at 04:14.	LA LA CHIMATAO (VIII D. L. D. H. L. A.L.)	
2-7 Summit 48 Wade, Destin rush for 3	yards to the SUMMIT48 (King, Dylan; Bullard, Adrien).	
	blete to Harvey, Austin for 17 yards to the OAKLAND35, 1ST DOWN	P6
SUMMIT (King, Dylan).		
1-10 Oakland 35 Wade, Destin pass inco		
	yards to the OAKLAND32 (McLaurin, Ethan). yards to the OAKLAND29 (Gaines, Theron).	
	start (Sloan, Sam) 5 yards to the OAKLAND34.	
	yards to the OAKLAND29 (Gaines, Theron).	
OAKLAND drive start at 01:09.	7 plays, 26 yards, 3:05	
	complete to Patterson, A. for 71 yards to the SUMMITO, 1ST DOWN	P4
OAKLAND, TOUCHE		
1-G Summit 03 Rogers, Avery kick	OAKLAND 14, SUMMIT 6	
	1 play, 71 yards, 0:10	
SUMMIT drive start at 00:59.	off 60 yards to the SUMMITO, touchback.	
1-10 Summit 20 Wade Keaton ruch for 0	off 60 yards to the SUMMITO, touchback.	
	off 60 yards to the SUMMITO, touchback. 9 yards to the SUMMIT29 (Ellison, S.).	P7
2-1 Summit 29 Wade, Destin pass com (Hepborn, Nathan).	off 60 yards to the SUMMITO, touchback.	P7

Play-by-Play Summary (1st quarter) SUMMIT vs OAKLAND (Dec 4, 2021 at Chattanooga, TN)

		Time		1st D	owns	S	Convers	sions			
Quarter Summary	Score	Poss	R	Р	Χ	Т	3rd	4th	Rushing	Passing	Penalties
SUMMIT	6	08:45	3	4	0	7	2-3	0-1	11-73	4-7-0-43	2-15
OAKLAND	14	03:15	3	1	0	4	1-1	0-0	6-62	1-1-0-71	2-30

Quickie Statistics (1st quarter) SUMMIT vs OAKLAND (Dec 4, 2021 at Chattanooga, TN)

Score

FIRST DOWNS

RUSHES-YARDS (NET)

TOTAL OFFENSE PLAYS-YARDS

PASSING YDS (NET)

Passes Att-Comp-Int

Fumble Returns-Yards

Kickoff Returns-Yards

Punts (Number-Avg)

Fumbles-Lost

Interception Returns-Yards

Punt Returns-Yards

SUMMIT OAKLAND

6 7

43

0-0

0-0

0-0

0-0

2-26

0-0.0

11-73

7-4-0

18-116

14

4

71

6-62

1-1-0

7-133

0-0

0-0

0-0

0-0

1-15

0-0.0

	Penalties-Yards	2-15	2-30	
	Possession Time	08:45	03:15	
	Third-Down Conversions	2 of 3	1 of 1	
	Fourth-Down Conversions	0 of 1	0 of 0	
	1 04. 11. 2011. 0011.01.01.0	3 3	0 0. 0	
SUMMIT		OAKLAND		
Rushing	No. Gain Loss Net TD Lg Avg	Rushing	No. Gain Loss Ne	t TD Lg Avg
Wade, Keaton	4 43 0 43 1 17 10.8	James, Jordan	3 39 0 39	
Wade, Destin	7 30 0 30 0 6 4.3	Patterson, A.	3 24 1 23	3 0 15 7.7
Passing	C-A-I Yds TD Long Sack	Passing	C-A-I Yds T	D Long Sack
Wade, Destin	C-A-I Yds TD Long Sack 4-7-0 43 0 17 0	Hewitt, Kade	C-A-I Yds T 1-1-0 71	D Long Sack 1 71 0
Receiving	No. Yards TD Long	Receiving	No Varde TD	Long
Pierce, Brady	2 16 0 14	Patterson, A.	No. Yards TD 1 71 1	71
Harvey, Austin	1 17 0 17	ratterson, rt.	, ,, ,	, ,
Shake, Tanner	1 10 0 10			
Punting	No. Yds Avg Long In20 TB	Punting	No. Yds Avg L	ong In20 TB
Punting Punt Returns	No. Yds Avg Long In20 TB No. Yards TD Long	Punting Punt Returns	No. Yds Avg L No. Yards TD	ong In20 TB Long
	No. Yards TD Long	Punt Returns	No. Yards TD	Long
Punt Returns Kick Returns McNeilly, Luke	No. Yards TD Long No. Yards TD Long 1 12 0 12		No. Yards TD	
Punt Returns Kick Returns	No. Yards TD Long No. Yards TD Long	Punt Returns Kick Returns	No. Yards TD	Long
Punt Returns Kick Returns McNeilly, Luke King, Brandon	No. Yards TD Long No. Yards TD Long 1 12 0 12 1 14 0 14	Punt Returns Kick Returns Bell, Mason	No. Yards TD No. Yards TD 1 15 0	Long Long 15
Punt Returns Kick Returns McNeilly, Luke King, Brandon Tackles	No. Yards TD Long No. Yards TD Long 1 12 0 12	Punt Returns Kick Returns	No. Yards TD No. Yards TD 1 15 0 UA-A Total Sac	Long Long 15
Punt Returns Kick Returns McNeilly, Luke King, Brandon Tackles Jameson, Finley Wade, Keaton	No. Yards TD Long No. Yards TD Long 1 12 0 12 1 14 0 14 UA-A Total Sacks TFL 1-1 1.5 0.0 1.0 1-0 1.0 0.0 0.0	Punt Returns Kick Returns Bell, Mason Tackles	No. Yards TD No. Yards TD 1 15 0 UA-A Total Sac 2-4 4.0 (3-1 3.5 (Long Long 15 Sks TFL 0.0 0.0 0.0 0.0
Punt Returns Kick Returns McNeilly, Luke King, Brandon Tackles Jameson, Finley	No. Yards TD Long 1 12 0 12 1 14 0 14 UA-A Total Sacks TFL 1-1 1.5 0.0 1.0 1-0 1.0 0.0 0.0 1-0 1.0 0.0 0.0 1-0 1.0 0.0 0.0	Punt Returns Kick Returns Bell, Mason Tackles Gaines, Theron	No. Yards TD No. Yards TD 1 15 0 UA-A Total Sac 2-4 4.0 0 3-1 3.5 0 2-1 2.5 0	Long Long 15 Sks TFL 0.0 0.0 0.0 0.0 0.0 0.0
Punt Returns Kick Returns McNeilly, Luke King, Brandon Tackles Jameson, Finley Wade, Keaton	No. Yards TD Long No. Yards TD Long 1 12 0 12 1 14 0 14 UA-A Total Sacks TFL 1-1 1.5 0.0 1.0 1-0 1.0 0.0 0.0	Punt Returns Kick Returns Bell, Mason Tackles Gaines, Theron King, Dylan	No. Yards TD No. Yards TD 1 15 0 UA-A Total Sac 2-4 4.0 (3-1 3.5 (2-1 2.5 (Long Long 15 Sks TFL 0.0 0.0 0.0 0.0
Punt Returns Kick Returns McNeilly, Luke King, Brandon Tackles Jameson, Finley Wade, Keaton Pierce, Brady Turner, Jacob	No. Yards TD Long 1 12 0 12 1 14 0 14 UA-A Total Sacks TFL 1-1 1.5 0.0 1.0 1-0 1.0 0.0 0.0 1-0 1.0 0.0 0.0 0-2 1.0 0.0 0.0	Punt Returns Kick Returns Bell, Mason Tackles Gaines, Theron King, Dylan Taylor, Eric	No. Yards TD No. Yards TD 1 15 0 UA-A Total Sac 2-4 4.0 0 3-1 3.5 0 2-1 2.5 0	Long Long 15 Sks TFL 0.0 0.0 0.0 0.0 0.0 0.0 0.0 0.0 0.0 0.0
Punt Returns Kick Returns McNeilly, Luke King, Brandon Tackles Jameson, Finley Wade, Keaton Pierce, Brady Turner, Jacob Otr Time	No. Yards TD Long 1 12 0 12 1 14 0 14 UA-A Total Sacks TFL 1-1 1.5 0.0 1.0 1-0 1.0 0.0 0.0 1-0 1.0 0.0 0.0 0-2 1.0 0.0 0.0 Scoring Play	Punt Returns Kick Returns Bell, Mason Tackles Gaines, Theron King, Dylan Taylor, Eric Hepborn, Nathan	No. Yards TD No. Yards TD 1 15 0 UA-A Total Sac 2-4 4.0 0 3-1 3.5 0 2-1 2.5 0 1-1 1.5 0	Long Long 15 Sks TFL 0.0 0.0 0.0 0.0 0.0 0.0
Punt Returns Kick Returns McNeilly, Luke King, Brandon Tackles Jameson, Finley Wade, Keaton Pierce, Brady Turner, Jacob Otr Time	No. Yards TD Long 1 12 0 12 1 14 0 14 UA-A Total Sacks TFL 1-1 1.5 0.0 1.0 1-0 1.0 0.0 0.0 1-0 1.0 0.0 0.0 0-2 1.0 0.0 0.0	Punt Returns Kick Returns Bell, Mason Tackles Gaines, Theron King, Dylan Taylor, Eric Hepborn, Nathan	No. Yards TD No. Yards TD 1 15 0 UA-A Total Sac 2-4 4.0 (3-1 3.5 (2-1 2.5 (1-1 1.5 (0), 9-79 4:41	Long Long 15 Sks TFL 0.0 0.0 0.0 0.0 0.0 0.0 0.0 0.0 V-H
Punt Returns Kick Returns McNeilly, Luke King, Brandon Tackles Jameson, Finley Wade, Keaton Pierce, Brady Turner, Jacob Otr Time 1st 07:27	No. Yards TD Long 1 12 0 12 1 14 0 14 UA-A Total Sacks TFL 1-1 1.5 0.0 1.0 1-0 1.0 0.0 0.0 1-0 1.0 0.0 0.0 0-2 1.0 0.0 0.0 Scoring Play SUMMIT - Wade, Keaton 17 yd run (Craene)	Punt Returns Kick Returns Bell, Mason Tackles Gaines, Theron King, Dylan Taylor, Eric Hepborn, Nathan ane, Ryan kick failed	No. Yards TD No. Yards TD 1 15 0 UA-A Total Sac 2-4 4.0 (3-1 3.5 (2-1 2.5 (1-1 1.5 (0, 9-79 4:41 6-62 3:05	Long Long 15 Sks TFL 0.0 0.0 0.0 0.0 0.0 0.0 0.0 0.0 V-H 6 - 0

Play-by-Play Summary (2nd quarter) SUMMIT vs OAKLAND (Dec 4, 2021 at Chattanooga, TN)

1-10 Summit 31 Start of 2nd quarter, clock 12:00.	
1-10 Summit 31 Wade, Keaton rush for loss of 1 yard to the SUMMIT30 (Ellison, S.).	DO
2-11 Summit 30 Wade, Destin rush for 16 yards to the SUMMIT46, 1ST DOWN SUMMIT (Horton, Isaiah). 1-10 Summit 46 Wade, Destin rush for no gain to the SUMMIT46 (Taylor, Eric).	R8
1-10 Summit 46 Wade, Destin rush for no gain to the SUMMIT46 (Taylor, Eric).2-10 Summit 46 Wade, Destin pass complete to Wade, Keaton for 18 yards to the OAKLAND36, out-of-bounds	
(Horton, Isaiah), PENALTY SUMMIT holding 16 yards to the SUMMIT30, NO PLAY.	
2-26 Summit 30 Wade, Destin rush for 4 yards to the SUMMIT34 (Gaines, Theron).	
3-22 Summit 34 Wade, Destin rush for 32 yards to the OAKLAND34, 1ST DOWN SUMMIT (Ellison, S.).	R9
1-10 Oakland 34 Wade, Keaton rush for 6 yards to the OAKLAND28 (Cole, Caleb).	
2-4 Oakland 28 Pierce, Brady rush for 13 yards to the OAKLAND15, 1ST DOWN SUMMIT (Taylor, Eric).	R10
1-10 Oakland 15 Pierce, Brady rush for loss of 1 yard to the OAKLAND16 (Smith, Korey).	
2-11 Oakland 16 Wade, Destin pass incomplete to Harvey, Austin.3-11 Oakland 16 Wade, Keaton rush for 13 yards to the OAKLAND3, 1ST DOWN SUMMIT, out-of-bounds (Smith,	R11
Korey; Lilly, Chandler).	KII
1-G Oakland 03 Wade, Destin rush for 1 yard to the OAKLAND2 (Hepborn, Nathan).	
2-G Oakland 02 Wade, Destin rush for 2 yards to the OAKLANDO, TOUCHDOWN, clock 06:46.	
1-G Oakland 03 Wade, Destin rush attempt failed.	
OAKLAND 14, SUMMIT 12	
14 plays, 80 yards, 6:22	
Arrington, T. kickoff 33 yards to the OAKLAND27, Taylor, Eric return 20 yards to the	
OAKLAND47 (Turner, Jacob; Hill, Jack). OAKLAND drive start at 06:37.	
1-10 Oakland 47 Patterson, A. rush for 4 yards to the SUMMIT49, out-of-bounds (Pierce, Brady).	
2-6 Summit 49 Patterson, A. rush for 22 yards to the SUMMIT27, 1ST DOWN OAKLAND, out-of-bounds.	R5
1-10 Summit 27 James, Jordan rush for loss of 2 yards to the SUMMIT29 (Reed, Maddox).	
2-12 Summit 29 James, Jordan rush for 6 yards to the SUMMIT23 (Pierce, Brady).	
3-6 Summit 23 Patterson, A. rush for 7 yards to the SUMMIT16, 1ST DOWN OAKLAND (Hendrix, Brady).	R6
1-10 Summit 16 James, Jordan rush for 6 yards to the SUMMIT10 (Byrd, Aden).	
2-4 Summit 10 James, Jordan rush for 5 yards to the SUMMIT5, 1ST DOWN OAKLAND (Hill, Thad; Pierce,	R7
Brady). 1-G Summit 05 James, Jordan rush for 5 yards to the SUMMITO, TOUCHDOWN, clock 03:23.	
1-G Summit 03 Rogers, Avery kick attempt good.	
OAKLAND 21, SUMMIT 12	
8 plays, 53 yards, 3:14	
Rogers, Avery kickoff 60 yards to the SUMMITO, touchback.	
SUMMIT drive start at 03:23.	540
1-10 Summit 20 Wade, Destin rush for 19 yards to the SUMMIT39, 1ST DOWN SUMMIT (Gordan, Jesiah).	R12
1-10 Summit 39 Wade, Destin pass incomplete to Wade, Keaton, QB hurry by Taylor, Eric.2-10 Summit 39 Wade, Destin rush for no gain to the SUMMIT39 (Gaines, Theron; Cole, Caleb).	
3-10 Summit 39 Wade, Destin rush for loss of 1 yard to the SUMMIT39 (McLaurin, Ethan).	
4-11 Summit 38 Timeout OAKLAND, clock 01:42	
4-11 Summit 38 Timeout OAKLAND, clock 01:42. 4-11 Summit 38 Pierce, Brady punt 32 yards to the OAKLAND30, James, Jordan return 4 yards to the	
4-11 Summit 38 Pierce, Brady punt 32 yards to the OAKLAND30, James, Jordan return 4 yards to the	
4-11 Summit 38 Pierce, Brady punt 32 yards to the OAKLAND30, James, Jordan return 4 yards to the OAKLAND34 (Byrd, Aden). 4 plays, 18 yards, 1:51 OAKLAND drive start at 01:32.	
4-11 Summit 38 Pierce, Brady punt 32 yards to the OAKLAND30, James, Jordan return 4 yards to the OAKLAND34 (Byrd, Aden). 4 plays, 18 yards, 1:51 OAKLAND drive start at 01:32. 1-10 Oakland 34 James, Jordan rush for 5 yards to the OAKLAND39 (Jameson, Finley).	
4-11 Summit 38 Pierce, Brady punt 32 yards to the OAKLAND30, James, Jordan return 4 yards to the OAKLAND34 (Byrd, Aden). 4 plays, 18 yards, 1:51 OAKLAND drive start at 01:32. 1-10 Oakland 34 James, Jordan rush for 5 yards to the OAKLAND39 (Jameson, Finley). 2-5 Oakland 39 Timeout OAKLAND, clock 01:24.	DO
4-11 Summit 38 Pierce, Brady punt 32 yards to the OAKLAND30, James, Jordan return 4 yards to the OAKLAND34 (Byrd, Aden). 4 plays, 18 yards, 1:51 OAKLAND drive start at 01:32. 1-10 Oakland 34 James, Jordan rush for 5 yards to the OAKLAND39 (Jameson, Finley). 2-5 Oakland 39 Timeout OAKLAND, clock 01:24. 2-5 Oakland 39 James, Jordan rush for 8 yards to the OAKLAND47, 1ST DOWN OAKLAND (Turner, Jacob).	R8
4-11 Summit 38 Pierce, Brady punt 32 yards to the OAKLAND30, James, Jordan return 4 yards to the OAKLAND34 (Byrd, Aden). 4 plays, 18 yards, 1:51 OAKLAND drive start at 01:32. 1-10 Oakland 34 James, Jordan rush for 5 yards to the OAKLAND39 (Jameson, Finley). 2-5 Oakland 39 Timeout OAKLAND, clock 01:24. 2-5 Oakland 39 James, Jordan rush for 8 yards to the OAKLAND47, 1ST DOWN OAKLAND (Turner, Jacob). 1-10 Oakland 47 Hewitt, Kade pass incomplete to Horton, Isaiah.	R8 P9
4-11 Summit 38 Pierce, Brady punt 32 yards to the OAKLAND30, James, Jordan return 4 yards to the OAKLAND34 (Byrd, Aden). 4 plays, 18 yards, 1:51 OAKLAND drive start at 01:32. 1-10 Oakland 34 James, Jordan rush for 5 yards to the OAKLAND39 (Jameson, Finley). 2-5 Oakland 39 Timeout OAKLAND, clock 01:24. 2-5 Oakland 39 James, Jordan rush for 8 yards to the OAKLAND47, 1ST DOWN OAKLAND (Turner, Jacob).	
4-11 Summit 38 Pierce, Brady punt 32 yards to the OAKLAND30, James, Jordan return 4 yards to the OAKLAND34 (Byrd, Aden). 4 plays, 18 yards, 1:51 OAKLAND drive start at 01:32. 1-10 Oakland 34 James, Jordan rush for 5 yards to the OAKLAND39 (Jameson, Finley). 2-5 Oakland 39 James, Jordan rush for 8 yards to the OAKLAND47, 1ST DOWN OAKLAND (Turner, Jacob). 1-10 Oakland 47 Hewitt, Kade pass incomplete to Horton, Isaiah. 2-10 Oakland 47 Hewitt, Kade pass complete to James, Jordan for 25 yards to the SUMMIT28, 1ST DOWN OAKLAND, out-of-bounds (Dippold, John). 1-10 Summit 28 Hewitt, Kade pass complete to Horton, Isaiah for 14 yards to the SUMMIT14, 1ST DOWN	
4-11 Summit 38 Pierce, Brady punt 32 yards to the OAKLAND30, James, Jordan return 4 yards to the OAKLAND34 (Byrd, Aden). 4 plays, 18 yards, 1:51 OAKLAND drive start at 01:32. 1-10 Oakland 34 James, Jordan rush for 5 yards to the OAKLAND39 (Jameson, Finley). Timeout OAKLAND, clock 01:24. 2-5 Oakland 39 James, Jordan rush for 8 yards to the OAKLAND47, 1ST DOWN OAKLAND (Turner, Jacob). 1-10 Oakland 47 Hewitt, Kade pass incomplete to Horton, Isaiah. 2-10 Oakland 47 Hewitt, Kade pass complete to James, Jordan for 25 yards to the SUMMIT28, 1ST DOWN OAKLAND, out-of-bounds (Dippold, John). 1-10 Summit 28 Hewitt, Kade pass complete to Horton, Isaiah for 14 yards to the SUMMIT14, 1ST DOWN OAKLAND (Pierce, Brady; Turner, Jacob).	P9 P10
4-11 Summit 38 Pierce, Brady punt 32 yards to the OAKLAND30, James, Jordan return 4 yards to the OAKLAND34 (Byrd, Aden). 4 plays, 18 yards, 1:51 OAKLAND drive start at 01:32. 1-10 Oakland 34 James, Jordan rush for 5 yards to the OAKLAND39 (Jameson, Finley). Timeout OAKLAND, clock 01:24. 2-5 Oakland 39 James, Jordan rush for 8 yards to the OAKLAND47, 1ST DOWN OAKLAND (Turner, Jacob). 1-10 Oakland 47 Hewitt, Kade pass incomplete to Horton, Isaiah. 2-10 Oakland 47 Hewitt, Kade pass complete to James, Jordan for 25 yards to the SUMMIT28, 1ST DOWN OAKLAND, out-of-bounds (Dippold, John). 1-10 Summit 28 Hewitt, Kade pass complete to Horton, Isaiah for 14 yards to the SUMMIT14, 1ST DOWN OAKLAND (Pierce, Brady; Turner, Jacob). 1-10 Summit 14 Hewitt, Kade pass complete to James, Khalil for 14 yards to the SUMMIT0, 1ST DOWN	Р9
4-11 Summit 38 Pierce, Brady punt 32 yards to the OAKLAND30, James, Jordan return 4 yards to the OAKLAND34 (Byrd, Aden). 4 plays, 18 yards, 1:51 OAKLAND drive start at 01:32. 1-10 Oakland 34 James, Jordan rush for 5 yards to the OAKLAND39 (Jameson, Finley). 2-5 Oakland 39 James, Jordan rush for 8 yards to the OAKLAND47, 1ST DOWN OAKLAND (Turner, Jacob). 1-10 Oakland 47 Hewitt, Kade pass incomplete to Horton, Isaiah. 2-10 Oakland 47 Hewitt, Kade pass complete to James, Jordan for 25 yards to the SUMMIT28, 1ST DOWN OAKLAND, out-of-bounds (Dippold, John). 1-10 Summit 28 Hewitt, Kade pass complete to Horton, Isaiah for 14 yards to the SUMMIT14, 1ST DOWN OAKLAND (Pierce, Brady; Turner, Jacob). 1-10 Summit 14 Hewitt, Kade pass complete to James, Khalil for 14 yards to the SUMMIT0, 1ST DOWN OAKLAND, TOUCHDOWN, clock 00:24.	P9 P10
4-11 Summit 38 Pierce, Brady punt 32 yards to the OAKLAND30, James, Jordan return 4 yards to the OAKLAND34 (Byrd, Aden). 4 plays, 18 yards, 1:51 OAKLAND drive start at 01:32. 1-10 Oakland 34 James, Jordan rush for 5 yards to the OAKLAND39 (Jameson, Finley). 2-5 Oakland 39 James, Jordan rush for 8 yards to the OAKLAND47, 1ST DOWN OAKLAND (Turner, Jacob). 1-10 Oakland 47 Hewitt, Kade pass incomplete to Horton, Isaiah. 2-10 Oakland 47 Hewitt, Kade pass complete to Horton, Isaiah. 1-10 Summit 28 Hewitt, Kade pass complete to Horton, Isaiah for 14 yards to the SUMMIT14, 1ST DOWN OAKLAND (Pierce, Brady; Turner, Jacob). 1-10 Summit 14 Hewitt, Kade pass complete to James, Khalil for 14 yards to the SUMMIT14, 1ST DOWN OAKLAND, TOUCHDOWN, clock 00:24. 1-G Summit 03 Rogers, Avery kick attempt good.	P9 P10
4-11 Summit 38 Pierce, Brady punt 32 yards to the OAKLAND30, James, Jordan return 4 yards to the OAKLAND34 (Byrd, Aden). 4 plays, 18 yards, 1:51 OAKLAND drive start at 01:32. 1-10 Oakland 34 James, Jordan rush for 5 yards to the OAKLAND39 (Jameson, Finley). 2-5 Oakland 39 James, Jordan rush for 8 yards to the OAKLAND47, 1ST DOWN OAKLAND (Turner, Jacob). 1-10 Oakland 47 Hewitt, Kade pass incomplete to Horton, Isaiah. 2-10 Oakland 47 Hewitt, Kade pass complete to James, Jordan for 25 yards to the SUMMIT28, 1ST DOWN OAKLAND, out-of-bounds (Dippold, John). 1-10 Summit 28 Hewitt, Kade pass complete to Horton, Isaiah for 14 yards to the SUMMIT14, 1ST DOWN OAKLAND (Pierce, Brady; Turner, Jacob). 1-10 Summit 14 Hewitt, Kade pass complete to James, Khalil for 14 yards to the SUMMIT0, 1ST DOWN OAKLAND, TOUCHDOWN, clock 00:24. 1-G Summit 03 Rogers, Avery kick attempt good. OAKLAND 28, SUMMIT 12	P9 P10
4-11 Summit 38 Pierce, Brady punt 32 yards to the OAKLAND30, James, Jordan return 4 yards to the OAKLAND34 (Byrd, Aden). 4 plays, 18 yards, 1:51 OAKLAND drive start at 01:32. 1-10 Oakland 34 James, Jordan rush for 5 yards to the OAKLAND39 (Jameson, Finley). 2-5 Oakland 39 James, Jordan rush for 8 yards to the OAKLAND47, 1ST DOWN OAKLAND (Turner, Jacob). 1-10 Oakland 47 Hewitt, Kade pass incomplete to Horton, Isaiah. 2-10 Oakland 47 Hewitt, Kade pass complete to Horton, Isaiah. 1-10 Summit 28 Hewitt, Kade pass complete to Horton, Isaiah for 14 yards to the SUMMIT14, 1ST DOWN OAKLAND (Pierce, Brady; Turner, Jacob). 1-10 Summit 14 Hewitt, Kade pass complete to James, Khalil for 14 yards to the SUMMIT14, 1ST DOWN OAKLAND, TOUCHDOWN, clock 00:24. 1-G Summit 03 Rogers, Avery kick attempt good.	P9 P10
4-11 Summit 38 Pierce, Brady punt 32 yards to the OAKLAND30, James, Jordan return 4 yards to the OAKLAND34 (Byrd, Aden). ### Aplays, 18 yards, 1:51 OAKLAND drive start at 01:32. 1-10 Oakland 34 James, Jordan rush for 5 yards to the OAKLAND39 (Jameson, Finley). 2-5 Oakland 39 James, Jordan rush for 8 yards to the OAKLAND47, 1ST DOWN OAKLAND (Turner, Jacob). 1-10 Oakland 47 Hewitt, Kade pass incomplete to Horton, Isaiah. 2-10 Oakland 47 Hewitt, Kade pass complete to James, Jordan for 25 yards to the SUMMIT28, 1ST DOWN OAKLAND, out-of-bounds (Dippold, John). 1-10 Summit 28 Hewitt, Kade pass complete to Horton, Isaiah for 14 yards to the SUMMIT14, 1ST DOWN OAKLAND (Pierce, Brady; Turner, Jacob). 1-10 Summit 14 Hewitt, Kade pass complete to James, Khalil for 14 yards to the SUMMIT0, 1ST DOWN OAKLAND, TOUCHDOWN, clock 00:24. 1-G Summit 03 Rogers, Avery kick attempt good. OAKLAND 28, SUMMIT 12 6 plays, 66 yards, 1:08 Rogers, Avery kickoff 60 yards to the SUMMIT0, touchback. SUMMIT drive start at 00:24.	P9 P10
4-11 Summit 38 Pierce, Brady punt 32 yards to the OAKLAND30, James, Jordan return 4 yards to the OAKLAND34 (Byrd, Aden). 4 plays, 18 yards, 1:51 OAKLAND drive start at 01:32. 1-10 Oakland 34 James, Jordan rush for 5 yards to the OAKLAND39 (Jameson, Finley). 2-5 Oakland 39 Timeout OAKLAND, clock 01:24. 2-5 Oakland 39 James, Jordan rush for 8 yards to the OAKLAND47, 1ST DOWN OAKLAND (Turner, Jacob). 1-10 Oakland 47 Hewitt, Kade pass incomplete to Horton, Isaiah. 2-10 Oakland 47 Hewitt, Kade pass complete to James, Jordan for 25 yards to the SUMMIT28, 1ST DOWN OAKLAND, out-of-bounds (Dippold, John). 1-10 Summit 28 Hewitt, Kade pass complete to Horton, Isaiah for 14 yards to the SUMMIT14, 1ST DOWN OAKLAND (Pierce, Brady; Turner, Jacob). 1-10 Summit 14 Hewitt, Kade pass complete to James, Khalil for 14 yards to the SUMMIT0, 1ST DOWN OAKLAND, TOUCHDOWN, clock 00:24. 1-G Summit 03 Rogers, Avery kick attempt good. OAKLAND 28, SUMMIT 12 6 plays, 66 yards, 1:08 Rogers, Avery kickoff 60 yards to the SUMMIT0, touchback.	P9 P10

1 play, 0 yards, 0:24 END OF 2nd QUARTER: OAKLAND 28, SUMMIT 12

Play-by-Play Summary (2nd quarter) SUMMIT vs OAKLAND (Dec 4, 2021 at Chattanooga, TN)

		Time		1st D	owns	;	Convers	sions			
Quarter Summary	Score	Poss	R	Р	Χ	Т	3rd	4th	Rushing	Passing	Penalties
SUMMIT	6	07:38	5	0	0	5	2-3	0-0	15-103	0-2-0-0	1-16
OAKLAND	14	04:22	4	3	0	7	1-1	0-0	10-66	3-4-0-53	0-0

Quickie Statistics (Halftime) SUMMIT vs OAKLAND (Dec 4, 2021 at Chattanooga, TN)

Score

FIRST DOWNS

RUSHES-YARDS (NET)

TOTAL OFFENSE PLAYS-YARDS

PASSING YDS (NET)

Passes Att-Comp-Int

Fumble Returns-Yards

Punt Returns-Yards Kickoff Returns-Yards SUMMIT OAKLAND

28

11

124

0-0

1-4

2-35

5-4-0

21-252

16-128

12

12

43

0-0

0-0

2-26

26-176

9-4-0

35-219

	Kickoff Returns-Yards	2-26	2-35
	Interception Returns-Yards	0-0	0-0
	Punts (Number-Avg)	1-32.0	0-0.0
	Fumbles-Lost	0-0	0-0
	Penalties-Yards	3-31	2-30
	Possession Time	16:23	07:37
	Third-Down Conversions	4 of 6	2 of 2
	Fourth-Down Conversions	0 of 1	0 of 0
SUMMIT		OAKLAND	
Rushing	No. Gain Loss Net TD Lg Avg	Rushing	No. Gain Loss Net TD Lg Avg
Wade, Destin	16 104 0 104 1 32 6.5	James, Jordan	10 74 2 72 2 29 7.2
Wade, Keaton	7 62 1 61 1 17 8.7	Patterson, A.	6 57 1 56 0 22 9.3
Pierce, Brady	3 13 2 11 0 13 3.7		
, .			
Passing	C-A-I Yds TD Long Sack	Passing	C-A-I Yds TD Long Sack
Wade, Destin	4-9-0 43 0 17 0	Hewitt, Kade	4-5-0 124 2 71 0
Receiving	No. Yards TD Long	Receiving	No. Yards TD Long
Pierce, Brady	2 16 0 14	Patterson, A.	1 71 1 71
Harvey, Austin	1 17 0 17	James, Jordan	1 25 0 25
Shake, Tanner	1 10 0 10	James, Khalil	1 14 1 14
		Horton, Isaiah	1 14 0 14
Punting	No. Yds Avg Long In20 TB	Punting	No. Yds Avg Long In20 TB
Punting Pierce, Brady	No. Yds Avg Long In20 TB 1 32 32.0 32 0 0	Punting	No. Yds Avg Long In20 TB
Pierce, Brady	1 32 32.0 32 0 0		
	No. Yds Avg Long In20 TB 1 32 32.0 32 0 0 No. Yards TD Long	Punt Returns	No. Yards TD Long
Pierce, Brady	1 32 32.0 32 0 0		
Pierce, Brady Punt Returns	1 32 32.0 32 0 0 No. Yards TD Long	Punt Returns James, Jordan	No. Yards TD Long 1 4 0 4
Pierce, Brady Punt Returns Kick Returns	1 32 32.0 32 0 0 No. Yards TD Long No. Yards TD Long	Punt Returns James, Jordan Kick Returns	No. Yards TD Long 1 4 0 4 No. Yards TD Long
Pierce, Brady Punt Returns Kick Returns McNeilly, Luke	1 32 32.0 32 0 0 No. Yards TD Long No. Yards TD Long 1 12 0 12	Punt Returns James, Jordan Kick Returns Bell, Mason	No. Yards TD Long 1 4 0 4 No. Yards TD Long 1 15 0 15
Pierce, Brady Punt Returns Kick Returns	1 32 32.0 32 0 0 No. Yards TD Long No. Yards TD Long	Punt Returns James, Jordan Kick Returns	No. Yards TD Long 1 4 0 4 No. Yards TD Long
Pierce, Brady Punt Returns Kick Returns McNeilly, Luke King, Brandon Tackles	1 32 32.0 32 0 0 No. Yards TD Long No. Yards TD Long 1 12 0 12 1 14 0 14 UA-A Total Sacks TFL	Punt Returns James, Jordan Kick Returns Bell, Mason Taylor, Eric Tackles	No. Yards TD Long 1 4 0 4 No. Yards TD Long 1 15 0 15 1 20 0 20 UA-A Total Sacks
Pierce, Brady Punt Returns Kick Returns McNeilly, Luke King, Brandon	1 32 32.0 32 0 0 No. Yards TD Long No. Yards TD Long 1 12 0 12 1 14 0 14	Punt Returns James, Jordan Kick Returns Bell, Mason Taylor, Eric	No. Yards TD Long 1 4 0 4 No. Yards TD Long 1 15 0 15 1 20 0 20
Pierce, Brady Punt Returns Kick Returns McNeilly, Luke King, Brandon Tackles	1 32 32.0 32 0 0 No. Yards TD Long No. Yards TD Long 1 12 0 12 1 14 0 14 UA-A Total Sacks TFL	Punt Returns James, Jordan Kick Returns Bell, Mason Taylor, Eric Tackles	No. Yards TD Long 1 4 0 4 No. Yards TD Long 1 15 0 15 1 20 0 20 UA-A Total Sacks
Pierce, Brady Punt Returns Kick Returns McNeilly, Luke King, Brandon Tackles Pierce, Brady Turner, Jacob	1 32 32.0 32 0 0 No. Yards TD Long No. Yards TD Long 1 12 0 12 1 14 0 14 UA-A Total Sacks TFL 3-2 4.0 0.0 0.0 1-4 3.0 0.0 0.0	Punt Returns James, Jordan Kick Returns Bell, Mason Taylor, Eric Tackles Gaines, Theron Taylor, Eric	No. Yards TD Long 1 4 0 4 No. Yards TD Long 1 15 0 15 1 20 0 20 UA-A Total Sacks TFL 4-5 6.5 0.0 0.0 4-1 4.5 0.0 0.0
Pierce, Brady Punt Returns Kick Returns McNeilly, Luke King, Brandon Tackles Pierce, Brady Turner, Jacob Jameson, Finley	1 32 32.0 32 0 0 No. Yards TD Long No. Yards TD Long 1 12 0 12 1 14 0 14 UA-A Total Sacks TFL 3-2 4.0 0.0 0.0 1-4 3.0 0.0 0.0	Punt Returns James, Jordan Kick Returns Bell, Mason Taylor, Eric Tackles Gaines, Theron	No. Yards TD Long 1 4 0 4 No. Yards TD Long 1 15 0 15 1 20 0 20 UA-A Total Sacks TFL 4-5 6.5 0.0 0.0 4-1 4.5 0.0 0.0
Pierce, Brady Punt Returns Kick Returns McNeilly, Luke King, Brandon Tackles Pierce, Brady Turner, Jacob	1 32 32.0 32 0 0 No. Yards TD Long No. Yards TD Long 1 12 0 12 1 14 0 14 UA-A Total Sacks TFL 3-2 4.0 0.0 0.0 1-4 3.0 0.0 0.0 2-1 2.5 0.0 1.0	Punt Returns James, Jordan Kick Returns Bell, Mason Taylor, Eric Tackles Gaines, Theron Taylor, Eric King, Dylan	No. Yards TD Long 1 4 0 4 No. Yards TD Long 1 15 0 15 1 20 0 20 UA-A Total Sacks TFL 4-5 6.5 0.0 0.0 4-1 4.5 0.0 0.0 3-1 3.5 0.0 0.0
Pierce, Brady Punt Returns Kick Returns McNeilly, Luke King, Brandon Tackles Pierce, Brady Turner, Jacob Jameson, Finley Byrd, Aden Otr Time	1 32 32.0 32 0 0 No. Yards TD Long No. Yards TD Long 1 12 0 12 1 14 0 14 UA-A Total Sacks TFL 3-2 4.0 0.0 0.0 1-4 3.0 0.0 0.0 2-1 2.5 0.0 1.0 2-1 2.5 0.0 0.0 Scoring Play	Punt Returns James, Jordan Kick Returns Bell, Mason Taylor, Eric Tackles Gaines, Theron Taylor, Eric King, Dylan Ellison, S.	No. Yards TD Long 1 4 0 4 No. Yards TD Long 1 15 0 15 1 20 0 20 UA-A Total Sacks TFL 4-5 6.5 0.0 0.0 4-1 4.5 0.0 0.0 3-1 3.5 0.0 0.0 3-0 3.0 0.0 1.0 V-H
Pierce, Brady Punt Returns Kick Returns McNeilly, Luke King, Brandon Tackles Pierce, Brady Turner, Jacob Jameson, Finley Byrd, Aden Otr Time 1st 07:27	No. Yards TD Long No. Yards TD Long 1 12 0 12 1 14 0 14 UA-A Total Sacks TFL 3-2 4.0 0.0 0.0 1-4 3.0 0.0 0.0 2-1 2.5 0.0 1.0 2-1 2.5 0.0 0.0 Scoring Play SUMMIT - Wade, Keaton 17 yd run (Crae)	Punt Returns James, Jordan Kick Returns Bell, Mason Taylor, Eric Tackles Gaines, Theron Taylor, Eric King, Dylan Ellison, S.	No. Yards TD Long 1
Pierce, Brady Punt Returns Kick Returns McNeilly, Luke King, Brandon Tackles Pierce, Brady Turner, Jacob Jameson, Finley Byrd, Aden Otr Time 1st 07:27 04:23	No. Yards TD Long No. Yards TD Long 1 12 0 12 1 14 0 14 UA-A Total Sacks TFL 3-2 4.0 0.0 0.0 1-4 3.0 0.0 0.0 2-1 2.5 0.0 1.0 2-1 2.5 0.0 0.0 Scoring Play SUMMIT - Wade, Keaton 17 yd run (Cradon 29 yd run (Rathand 20 yd r	Punt Returns James, Jordan Kick Returns Bell, Mason Taylor, Eric Tackles Gaines, Theron Taylor, Eric King, Dylan Ellison, S.	No. Yards TD Long 1
Pierce, Brady Punt Returns Kick Returns McNeilly, Luke King, Brandon Tackles Pierce, Brady Turner, Jacob Jameson, Finley Byrd, Aden Otr Time 1st 07:27 04:23 00:59	No. Yards TD Long No. Yards TD Long 1 12 0 12 1 14 0 14 UA-A Total Sacks TFL 3-2 4.0 0.0 0.0 1-4 3.0 0.0 0.0 2-1 2.5 0.0 1.0 2-1 2.5 0.0 0.0 Scoring Play SUMMIT - Wade, Keaton 17 yd run (Crado 29 yd run (Routh AND - Patterson, A. 71 yd pass from Hewitt, Kade OAKLAND - Patterson, A. 71 yd pass from Hewitt, Kade Colspan="2">Nath And Colspan	Punt Returns James, Jordan Kick Returns Bell, Mason Taylor, Eric Tackles Gaines, Theron Taylor, Eric King, Dylan Ellison, S. ane, Ryan kick failed togers, Avery kick), e (Rogers, Avery kick), 1-71	No. Yards TD Long 1
Pierce, Brady Punt Returns Kick Returns McNeilly, Luke King, Brandon Tackles Pierce, Brady Turner, Jacob Jameson, Finley Byrd, Aden Otr Time 1st 07:27 04:23 00:59 2nd 06:46	No. Yards TD Long No. Yards TD Long 1 12 0 12 1 14 0 14 UA-A Total Sacks TFL 3-2 4.0 0.0 0.0 1-4 3.0 0.0 0.0 2-1 2.5 0.0 1.0 2-1 2.5 0.0 0.0 Scoring Play SUMMIT - Wade, Keaton 17 yd run (Crado AKLAND - James, Jordan 29 yd run (Rockland - Patterson, A. 71 yd pass from Hewitt, Kade SUMMIT - Wade, Destin 2 yd run (Wade SUMMIT - Wade, Destin 2 yd run (Wade Summit - Sum	Punt Returns James, Jordan Kick Returns Bell, Mason Taylor, Eric Tackles Gaines, Theron Taylor, Eric King, Dylan Ellison, S. Ine, Ryan kick failed togers, Avery kick), e (Rogers, Avery kick), 1-71 e, Destin rush failed)	No. Yards TD Long 1
Pierce, Brady Punt Returns Kick Returns McNeilly, Luke King, Brandon Tackles Pierce, Brady Turner, Jacob Jameson, Finley Byrd, Aden Otr Time 1st 07:27 04:23 00:59 2nd 06:46 03:23	No. Yards TD Long No. Yards TD Long 1 12 0 12 1 14 0 14 UA-A Total Sacks TFL 3-2 4.0 0.0 0.0 1-4 3.0 0.0 0.0 2-1 2.5 0.0 1.0 2-1 2.5 0.0 0.0 Scoring Play SUMMIT - Wade, Keaton 17 yd run (Crado AKLAND - James, Jordan 29 yd run (Round Cakland Cak	Punt Returns James, Jordan Kick Returns Bell, Mason Taylor, Eric Tackles Gaines, Theron Taylor, Eric King, Dylan Ellison, S. Ine, Ryan kick failed togers, Avery kick), 1-71 e, Destin rush failed gers, Avery kick), 8	No. Yards TD Long 1
Pierce, Brady Punt Returns Kick Returns McNeilly, Luke King, Brandon Tackles Pierce, Brady Turner, Jacob Jameson, Finley Byrd, Aden Otr Time 1st 07:27 04:23 00:59 2nd 06:46	No. Yards TD Long No. Yards TD Long 1 12 0 12 1 14 0 14 UA-A Total Sacks TFL 3-2 4.0 0.0 0.0 1-4 3.0 0.0 0.0 2-1 2.5 0.0 1.0 2-1 2.5 0.0 0.0 Scoring Play SUMMIT - Wade, Keaton 17 yd run (Crado AKLAND - James, Jordan 29 yd run (Rockland - Patterson, A. 71 yd pass from Hewitt, Kade SUMMIT - Wade, Destin 2 yd run (Wade SUMMIT - Wade, Destin 2 yd run (Wade Summit - Sum	Punt Returns James, Jordan Kick Returns Bell, Mason Taylor, Eric Tackles Gaines, Theron Taylor, Eric King, Dylan Ellison, S. Ine, Ryan kick failed togers, Avery kick), 1-71 e, Destin rush failed gers, Avery kick), 8	No. Yards TD Long 1

Play-by-Play Summary (3rd quarter) SUMMIT vs OAKLAND (Dec 4, 2021 at Chattanooga, TN)

Start of 3rd quarter, clock 12:00.

2-10 Summit 20 SUMMIT ball on SUMMIT40.

Hall, James kickoff 60 yards to the OAKLANDO, touchback.

OAKI	drive	start	at	12.	$\cap \cap$

1-10 Oakland 20 James, Jordan rush for 13 yards to the OAKLAND33, 1ST DOWN OAKLAND (Byrd, Aden). R12

4 plays, 18 yards, 2:32

R13

P14

R17

R16

- 1-10 Oakland 33 James, Jordan rush for 4 yards to the OAKLAND37 (Jameson, Finley; Wade, Keaton).
- 2-6 Oakland 37 Patterson, A. rush for loss of 2 yards to the OAKLAND35 (Wade, Keaton; Dippold, John).
- 3-8 Oakland 35 James, Jordan rush for 3 yards to the OAKLAND38 (Jameson, Finley; Wade, Keaton).
- 4-5 Oakland 38 Rogers, Avery punt 17 yards to the SUMMIT45, out-of-bounds.

SUMMIT drive start at 09:28.

- 1-10 Summit 45 Wade, Destin pass complete to King, Brandon for 5 yards to the 50 yardline.
- 2-5 Summit 50 Wade, Destin rush for 3 yards to the OAKLAND47 (Taylor, Eric).
- 3-2 Oakland 47 Wade, Destin rush for 6 yards to the OAKLAND41, 1ST DOWN SUMMIT (King, Dylan).
- 1-10 Oakland 41 Wade, Destin pass complete to Pierce, Brady for 10 yards to the OAKLAND31, fumble forced by Lilly, Chandler, fumble by Pierce, Brady recovered by SUMMIT Harvey, Austin at OAKLAND30, 1ST DOWN SUMMIT.
- 1-10 Oakland 30 Wade, Destin rush for no gain to the OAKLAND30 (Bullard, Adrien).
- 2-10 Oakland 30 Wade, Destin rush for 1 yard to the OAKLAND29, out-of-bounds (Gaines, Theron), PENALTY X15 OAKLAND personal foul 15 yards to the OAKLAND14, 1ST DOWN SUMMIT.
- 1-10 Oakland 14 1st and 10.
- 1-10 Oakland 14 Wade, Destin rush for 11 yards to the OAKLAND3, 1ST DOWN SUMMIT (King, Dylan; Smith, Korey).
- 1-G Oakland 03 Wade, Destin rush for loss of 3 yards to the OAKLAND6 (Taylor, Eric).
- 2-G Oakland 06 Wade, Destin pass incomplete to Pierce, Brady, QB hurry by Taylor, Eric.
- 3-G Oakland 06 Wade, Keaton rush for 4 yards to the OAKLAND2 (Cole, Caleb; Ellison, S.)
- 4-G Oakland 02 Wade, Destin rush for 2 yards to the OAKLANDO, TOUCHDOWN, clock 03:58.
- 1-G Oakland 03 Hollis, D. pass attempt failed.

OAKLAND 28, SUMMIT 18

11 plays, 55 yards, 5:30

Hall, James kickoff 60 yards to the OAKLANDO, touchback.

OAKLAND drive start at 03:58.

- 1-10 Oakland 20 James, Jordan rush for 5 yards to the OAKLAND25 (Jameson, Finley).
- 2-5 Oakland 25 James, Jordan rush for 14 yards to the OAKLAND39, 1ST DOWN OAKLAND (Pierce, Brady). R13
- 1-10 Oakland 39 TEAM rush for no gain to the OAKLAND39, fumble by TEAM recovered by OAKLAND James, Jordan at OAKLAND32.
- 2-17 Oakland 32 James, Khalil rush for 2 yards to the OAKLAND34 (Pierce, Brady)
- 3-15 Oakland 34 Hewitt, Kade pass intercepted by Turner, Jacob at the OAKLAND47, Turner, Jacob return 2 yards to the OAKLAND45 (Burrell, Brian), PENALTY SUMMIT sideline interference 5 yards to the 50 yardline, 1st and 10, SUMMIT ball on 50 yardline.

5 plays, 14 yards, 2:36

SUMMIT drive start at 01:22.

- 1-10 Summit 50 Wade, Destin rush for 26 yards to the OAKLAND24, 1ST DOWN SUMMIT (Ellison, S.).
- 1-10 Oakland 24 Wade, Destin pass incomplete to King, Brandon.
- 2-10 Oakland 24 Timeout SUMMIT, clock 01:08.
- 2-10 Oakland 24 Wade, Keaton rush for 6 yards to the OAKLAND18 (Bullard, Adrien).
- 3-4 Oakland 18 Wade, Destin pass incomplete to King, Brandon, QB hurry by Taylor, Eric.
- 4-4 Oakland 18 Wade, Destin pass incomplete to King, Brandon.

5 plays, 32 yards, 0:58

OAKLAND drive start at 00:24.

- 1-10 Oakland 18 James, Jordan rush for 26 yards to the OAKLAND44, 1ST DOWN OAKLAND, out-of-bounds R14 (Pierce, Brady).
- 1-10 Oakland 44 James, Jordan rush for 15 yards to the SUMMIT41, 1ST DOWN OAKLAND, out-of-bounds (Felts, R15 Noah).
- 1-10 Summit 41 James, Jordan rush for 17 yards to the SUMMIT24, 1ST DOWN OAKLAND (Felts, Noah).

END OF 3rd QUARTER: OAKLAND 28, SUMMIT 18

		Time		1st D	owns	6	Conver	sions			
Quarter Summary	Score	Poss	R	Р	Χ	Т	3rd	4th	Rushing	Passing	Penalties
SUMMIT	6	06:28	3	1	1	5	1-3	1-2	10-56	2-6-0-16	1-5
OAKLAND	0	05:32	5	0	0	5	0-2	0-0	11-90	0-1-1-0	1-15

Quickie Statistics (3rd quarter) SUMMIT vs OAKLAND (Dec 4, 2021 at Chattanooga, TN)

Score

FIRST DOWNS

RUSHES-YARDS (NET)

TOTAL OFFENSE PLAYS-YARDS

PASSING YDS (NET)

Passes Att-Comp-Int

Fumble Returns-Yards

Kickoff Returns-Yards

Interception Returns-Yards

Punt Returns-Yards

SUMMIT OAKLAND

28

16

124

0-0

1-4

0-0

2-35

27-218

6-4-1

33-342

18

17

59

0-0

0-0

2-26

1-2

36-232

15-6-0

51-291

	Punts (Number-Avg)	1-32.0	1-17.0	
	Fumbles-Lost	1-0	1-0	
	Penalties-Yards	4-36	3-45	
	Possession Time	22:51	13:09	
	Third-Down Conversions	5 of 9	2 of 4	
	Fourth-Down Conversions	1 of 3	0 of 0	
SUMMIT		OAKLAND		
Rushing	No. Gain Loss Net TD Lg Avg	Rushing	No. Gain Loss Net	
Wade, Destin	24 153 3 150 2 32 6.2	James, Jordan	18 171 2 169	2 29 9.4
Wade, Keaton	9 72 1 71 1 17 7.9	Patterson, A.	7 57 3 54	0 22 7.7
Pierce, Brady	3 13 2 11 0 13 3.7	James, Khalil	1 2 0 2	0 2 2.0
		TEAM	1 0 7 -7	0 0 -7.0
Passing	C-A-I Yds TD Long Sack	Passing		Long Sack
Wade, Destin	6-15-0 59 0 17 0	Hewitt, Kade	4-6-1 124 2	71 0
Receiving	No. Yards TD Long	Receiving	No. Yards TD Lo	ong
Pierce, Brady	3 27 0 14	Patterson, A.	1 71 1	71
Harvey, Austin	1 17 0 17	James, Jordan	1 25 0	25
Shake, Tanner	1 10 0 10	James, Khalil	1 14 1	14
King, Brandon	1 5 0 5	Horton, Isaiah	1 14 0	14
Punting	No. Yds Avg Long In20 TB	Punting	No. Yds Avg Lon	g In20 TB
Pierce, Brady	1 32 32.0 32 0 0	Rogers, Avery	1 17 17.0 1	7 0 0
Punt Returns	No. Yards TD Long	Punt Returns	No. Yards TD Lo	ong
	<u> </u>	James, Jordan	1 4 0	4
Kick Returns	No. Yards TD Long	Kick Returns	No. Yards TD Lo	ong
McNeilly, Luke	1 12 0 12	Bell, Mason	1 15 0	15
King, Brandon	1 14 0 14	Taylor, Eric	1 20 0	20
Tackles	UA-A Total Sacks TFL	Tackles	UA-A Total Sacks	TFL
Pierce, Brady	6-2 7.0 0.0 0.0	Gaines, Theron	5-5 7.5 0.0	
Jameson, Finley	3-3 4.5 0.0 1.0	Taylor, Eric	6-1 6.5 0.0	
Byrd, Aden	3-1 3.5 0.0 0.0	King, Dylan	4-2 5.0 0.0	
Turner, Jacob	1-4 3.0 0.0 0.0	Ellison, S.	4-1 4.5 0.0	1.0
Qtr Time	Scoring Play			V-H
1st 07:27	SUMMIT - Wade, Keaton 17 yd run (Cra	ne. Rvan kick failed)). 9-79 4:41	6 - 0
04:23	OAKLAND - James, Jordan 29 yd run (R			6 - 7
00:59	OAKLAND - Patterson, A. 71 yd pass from Hewitt, Kade			6 - 14
2nd 06:46	SUMMIT - Wade, Destin 2 yd run (Wade	e, Destin rush failed)	, 14-80 6:22	12 - 14
03:23	OAKLAND - James, Jordan 5 yd run (Ro			12 - 21
00:24	OAKLAND - James, Khalil 14 yd pass from Hewitt, Kad			12 - 28
3rd 03:58	SUMMIT - Wade, Destin 2 yd run (Hollis	, D. pass failed), 11	-55 5:30	18 - 28

Play-by-Play Summary (4th quarter) SUMMIT vs OAKLAND (Dec 4, 2021 at Chattanooga, TN)

1-10 Summit 24 Start of 4th quarter, clock 12:00.	
1-10 Summit 24 James, Jordan rush for 16 yards to the SUMMIT8, 1ST DOWN OAKLAND, out-of-bounds (Byrd, Aden).	R17
1-G Summit 08 James, Jordan rush for no gain to the SUMMIT8 (Reed, Maddox; Wade, Keaton).	
2-G Summit 08 Patterson, A. rush for 8 yards to the SUMMITO, TOUCHDOWN, clock 11:13.	
1-G Summit 03 Rogers, Avery kick attempt good.	
OAKLAND 35, SUMMIT 18 6 plays, 82 yards, 1:11	
Rogers, Avery kickoff 60 yards to the SUMMITO, touchback.	
SUMMIT drive start at 11:13.	
1-10 Summit 20 Wade, Destin rush for 8 yards to the SUMMIT28 (Ellison, S.; Smith, Korey). 2-2 Summit 28 Wade, Destin rush for 3 yards to the SUMMIT31, 1ST DOWN SUMMIT (Gaines, Theron).	R18
1-10 Summit 31 Wade, Destin pass complete to Pierce, Brady for 69 yards to the OAKLANDO, 1ST DOWN	P19
SUMMIT, TOUCHDOWN, clock 10:05.	
1-G Oakland 03 Wade, Destin rush attempt good.	
OAKLAND 35, SUMMIT 26 3 plays, 80 yards, 1:15	
Hall, James kickoff 52 yards to the OAKLAND8, Horton, Isaiah return 19 yards to the	
OAKLAND27 (Turner, Jacob).	
OAKLAND drive start at 09:58. 1-10 Oakland 27 James, Jordan rush for 6 yards to the OAKLAND33 (Turner, Jacob; Byrd, Aden), PENALTY	
OAKLAND holding 10 yards to the OAKLAND17, NO PLAY.	
1-20 Oakland 17 Timeout OAKLAND, clock 09:32.	
1-20 Oakland 17 Hewitt, Kade pass complete to Horton, Isaiah for 4 yards to the OAKLAND21 (Hendrix,	
Brady; Sloan, John). 2-16 Oakland 21 Hewitt, Kade pass incomplete to James, Khalil.	
3-16 Oakland 21 Hewitt, Kade pass complete to James, Jordan for 32 yards to the SUMMIT47, 1ST DOWN	P18
OAKLAND (Pierce, Brady).	
1-10 Summit 47 Patterson, A. rush for no gain to the SUMMIT47 (Wade, Keaton). 2-10 Summit 47 James, Jordan rush for 8 yards to the SUMMIT39 (Byrd, Aden).	
3-2 Summit 39 James, Jordan rush for 12 yards to the SUMMIT27, 1ST DOWN OAKLAND (Felts, Noah).	R19
1-10 Summit 27 James, Jordan rush for 6 yards to the SUMMIT21 (Jameson, Finley; Pierce, Brady).	
2-4 Summit 21 Patterson, A. rush for 7 yards to the SUMMIT14, 1ST DOWN OAKLAND, out-of-bounds (Byrd,	R20
Aden). 1-10 Summit 14 James, Jordan rush for 3 yards to the SUMMIT11 (Pierce, Brady).	
2-7 Summit 11 James, Jordan rush for 3 yards to the SUMMIT8, out-of-bounds (Wade, Keaton).	
3-4 Summit 08 Hewitt, Kade rush for 3 yards to the SUMMIT5 (Pierce, Brady).	504
 4-1 Summit 05 Patterson, A. rush for 5 yards to the SUMMITO, 1ST DOWN OAKLAND, TOUCHDOWN, clock 04:03. 1-G Summit 03 Patterson, A. pass attempt to James, Jordan good. 	R21
OAKLAND 43, SUMMIT 26	
12 plays, 73 yards, 6:06	
Rogers, Avery kickoff 56 yards to the SUMMIT4, King, Brandon return 39 yards to the	
SUMMIT43 (Lilly, Chandler). SUMMIT drive start at 03:52.	
1-10 Summit 43 Wade, Destin pass incomplete to Shake, Tanner.	
2-10 Summit 43 Wade, Destin pass complete to Harvey, Austin for 9 yards to the OAKLAND48, out-of-bounds	
(Taylor, Eric). 3-1 Oakland 48 Wade, Destin rush for 4 yards to the OAKLAND44, 1ST DOWN SUMMIT (Taylor, Eric).	R20
1-10 Oakland 44 Wade, Destin rass intercepted by King, Dylan at the OAKLAND7, King, Dylan return 0 yards	I\20
to the OAKLAND7 (Harvey, Austin) (Lilly, Chandler).	
4 plays, 13 yards, 0:43	
OAKLAND drive start at 03:09. 1-10 Oakland 07 Patterson, A. rush for 15 yards to the OAKLAND22, 1ST DOWN OAKLAND (Pierce, Brady; Byrd,	R22
Aden).	
1-10 Oakland 22 Hewitt, Kade rush for 11 yards to the OAKLAND33, 1ST DOWN OAKLAND (Pierce, Brady).	R23
1-10 Oakland 33 James, Jordan rush for 8 yards to the OAKLAND41 (Jameson, Finley; Dippold, John).2-2 Oakland 41 James, Jordan rush for 7 yards to the OAKLAND48, 1ST DOWN OAKLAND (Jameson, Finley).	R24
1-10 Oakland 48 Patterson, A. rush for 5 yards to the SUMMIT47 (Byrd, Aden; Jameson, Finley).	1124
2-5 Summit 47 Patterson, A. rush for 13 yards to the SUMMIT34, 1ST DOWN OAKLAND (Pierce, Brady).	R25
End of game, clock 00:00.	
6 plays, 59 yards, 3:09 FINAL SCORE: OAKLAND 43, SUMMIT 26	
Time 1st Downs Conversions	

		Time		1st D	owns	5	Conver	sions			
Quarter Summary	Score	Poss	R	Р	Χ	Т	3rd	4th	Rushing	Passing	Penalties
SUMMIT	8	01:58	2	1	0	3	1-1	0-0	3-15	2-4-1-78	0-0
OAKLAND	15	10:02	8	1	0	9	2-3	1-1	18-130	2-3-0-36	1-10

Quickie Statistics (4th quarter) SUMMIT vs OAKLAND (Dec 4, 2021 at Chattanooga, TN)

Score

FIRST DOWNS

RUSHES-YARDS (NET)

TOTAL OFFENSE PLAYS-YARDS

PASSING YDS (NET)

Passes Att-Comp-Int

SUMMIT OAKLAND

43

25

160 9-6-1

45-348

54-508

26

20

137

39-247

19-8-1


58-384

	TOTAL OFFENSE PLAYS-YAR	(DS 58-384	54-508		
	Fumble Returns-Yards	0-0	0-0		
	Punt Returns-Yards	0-0	1-4		
	Kickoff Returns-Yards	3-65	3-54		
	Interception Returns-Yards	1-2	1-0		
	Punts (Number-Avg)	1-32.0	1-17.0		
	Fumbles-Lost	1-0	1-0		
	Penalties-Yards	4-36	4-55		
	Possession Time	24:49	23:11		
	Third-Down Conversions	6 of 10	4 of 7		
	Fourth-Down Conversions	1 of 3	1 of 1		
SUMMIT		OAKLAND			
Rushing	No. Gain Loss Net TD Lg Avg	Rushing	No. Gain Loss	Not TD	Lg Avg
Wade, Destin	27 168 3 165 2 32 6.1	James, Jordan	27 234 2	232 2	29 8.6
				107 2	
Wade, Keaton		Patterson, A.			
Pierce, Brady	3 13 2 11 0 13 3.7	Hewitt, Kade	2 14 0	14 0	11 7.0
		James, Khalil	1 2 0	2 0	2 2.0
D!	CAL VII TO Law Cash	D !	C A I \\/-1	- TD -	
Passing	C-A-I Yds TD Long Sack	Passing			ng Sack
Wade, Destin	8-19-1 137 1 69 0	Hewitt, Kade	6-9-1 160	0 2	71 0
Receiving	No. Yards TD Long	Receiving	No. Yards T	D Long	נ
Pierce, Brady	4 96 1 69	James, Jordan	2 57	0 32	
Harvey, Austin	2 26 0 17	Horton, Isaiah	2 18	0 14	
Shake, Tanner	1 10 0 10	Patterson, A.	1 71	1 71	
King, Brandon	1 5 0 5	James, Khalil	1 14	1 14	
King, Brandon	1 5 0 5	James, Khain	1 14	1 14	r
Punting	No. Yds Ava Long In20 TB	Punting	No Vds Ave	a Lona I	In20 TR
Punting Pierce Brady	No. Yds Avg Long In20 TB	Punting Rogers Avery		g Long I	1n20 TB
Punting Pierce, Brady	No. Yds Avg Long In20 TB 1 32 32.0 32 0 0	<u>Punting</u> Rogers, Avery	No. Yds Avg 1 17 17.0		In20 TB 0 0
Pierce, Brady	1 32 32.0 32 0 0	Rogers, Avery	1 17 17.0	0 17	0 0
		Rogers, Avery Punt Returns	1 17 17.0 No. Yards T	0 17 D Long	0 0
Pierce, Brady	1 32 32.0 32 0 0	Rogers, Avery	1 17 17.0	0 17	0 0
Pierce, Brady Punt Returns	1 32 32.0 32 0 0 No. Yards TD Long	Rogers, Avery Punt Returns James, Jordan	1 17 17.0 No. Yards T 1 4	0 17 <u>D Long</u> 0 4	0 0
Pierce, Brady Punt Returns Kick Returns	1 32 32.0 32 0 0 No. Yards TD Long No. Yards TD Long	Rogers, Avery Punt Returns James, Jordan Kick Returns	1 17 17.0 No. Yards T 1 4 No. Yards T	0 17 <u>D Long</u> 0 4 <u>D Long</u>	0 0 L
Pierce, Brady Punt Returns Kick Returns King, Brandon	1 32 32.0 32 0 0 No. Yards TD Long No. Yards TD Long 2 53 0 39	Punt Returns James, Jordan Kick Returns Bell, Mason	1 17 17.0 No. Yards T 1 4 No. Yards T 1 15	0 17 <u>D Long</u> 0 4 <u>D Long</u> 0 15	0 0 L
Pierce, Brady Punt Returns Kick Returns	1 32 32.0 32 0 0 No. Yards TD Long No. Yards TD Long	Rogers, Avery Punt Returns James, Jordan Kick Returns	1 17 17.0 No. Yards T 1 4 No. Yards T	0 17 <u>D Long</u> 0 4 <u>D Long</u>	0 0 L
Pierce, Brady Punt Returns Kick Returns King, Brandon McNeilly, Luke	1 32 32.0 32 0 0 No. Yards TD Long No. Yards TD Long 2 53 0 39 1 12 0 12	Rogers, Avery Punt Returns James, Jordan Kick Returns Bell, Mason Horton, Isaiah	1 17 17.0 No. Yards T 1 4 No. Yards T 1 15 1 19	0 17 D Long O 4 D Long O 15 O 19	0 0
Pierce, Brady Punt Returns Kick Returns King, Brandon McNeilly, Luke Tackles	1 32 32.0 32 0 0 No. Yards TD Long No. Yards TD Long 2 53 0 39 1 12 0 12 UA-A Total Sacks TFL	Rogers, Avery Punt Returns James, Jordan Kick Returns Bell, Mason Horton, Isaiah Tackles	1 17 17.0 No. Yards T 1 4 No. Yards T 1 15 1 19 UA-A Total	0 17 D Long 0 4 D Long 0 15 0 19 Sacks	0 0
Pierce, Brady Punt Returns Kick Returns King, Brandon McNeilly, Luke Tackles Pierce, Brady	1 32 32.0 32 0 0 No. Yards TD Long No. Yards TD Long 2 53 0 39 1 12 0 12 UA-A Total Sacks TFL 11-4 13.0 0.0 0.0	Rogers, Avery Punt Returns James, Jordan Kick Returns Bell, Mason Horton, Isaiah Tackles Taylor, Eric	1 17 17.0 No. Yards T 1 4 No. Yards T 1 15 1 19 UA-A Total 8-1 8.5	0 17 D Long 0 4 D Long 0 15 0 19 Sacks 0.0	0 0 L L TFL 1.0
Pierce, Brady Punt Returns Kick Returns King, Brandon McNeilly, Luke Tackles Pierce, Brady Byrd, Aden	1 32 32.0 32 0 0 No. Yards TD Long No. Yards TD Long 2 53 0 39 1 12 0 12 UA-A Total Sacks TFL 11-4 13.0 0.0 0.0 6-3 7.5 0.0 0.0	Rogers, Avery Punt Returns James, Jordan Kick Returns Bell, Mason Horton, Isaiah Tackles Taylor, Eric Gaines, Theron	1 17 17.0 No. Yards T 1 4 No. Yards T 1 15 1 19 UA-A Total 8-1 8.5 6-5 8.5	0 17 D Long 0 4 D Long 0 15 0 19 Sacks 0.0 0.0	0 0 L TFL 1.0 0.0
Pierce, Brady Punt Returns Kick Returns King, Brandon McNeilly, Luke Tackles Pierce, Brady Byrd, Aden Jameson, Finley	1 32 32.0 32 0 0 No. Yards TD Long No. Yards TD Long 2 53 0 39 1 12 0 12 UA-A Total Sacks TFL 11-4 13.0 0.0 0.0 6-3 7.5 0.0 0.0 4-6 7.0 0.0 1.0	Rogers, Avery Punt Returns James, Jordan Kick Returns Bell, Mason Horton, Isaiah Tackles Taylor, Eric Gaines, Theron King, Dylan	1 17 17.0 No. Yards T 1 4 No. Yards T 1 15 1 19 UA-A Total 8-1 8.5 6-5 8.5 4-2 5.0	0 17 D Long 0 4 D Long 0 15 0 19 Sacks 0.0 0.0 0.0	0 0 TFL 1.0 0.0 0.0
Pierce, Brady Punt Returns Kick Returns King, Brandon McNeilly, Luke Tackles Pierce, Brady Byrd, Aden	1 32 32.0 32 0 0 No. Yards TD Long No. Yards TD Long 2 53 0 39 1 12 0 12 UA-A Total Sacks TFL 11-4 13.0 0.0 0.0 6-3 7.5 0.0 0.0	Rogers, Avery Punt Returns James, Jordan Kick Returns Bell, Mason Horton, Isaiah Tackles Taylor, Eric Gaines, Theron	1 17 17.0 No. Yards T 1 4 No. Yards T 1 15 1 19 UA-A Total 8-1 8.5 6-5 8.5	0 17 D Long 0 4 D Long 0 15 0 19 Sacks 0.0 0.0	0 0 L TFL 1.0 0.0
Pierce, Brady Punt Returns Kick Returns King, Brandon McNeilly, Luke Tackles Pierce, Brady Byrd, Aden Jameson, Finley Wade, Keaton	1 32 32.0 32 0 0 No. Yards TD Long No. Yards TD Long 2 53 0 39 1 12 0 12 UA-A Total Sacks TFL 11-4 13.0 0.0 0.0 6-3 7.5 0.0 0.0 4-6 7.0 0.0 1.0 3-4 5.0 0.0 0.5	Rogers, Avery Punt Returns James, Jordan Kick Returns Bell, Mason Horton, Isaiah Tackles Taylor, Eric Gaines, Theron King, Dylan	1 17 17.0 No. Yards T 1 4 No. Yards T 1 15 1 19 UA-A Total 8-1 8.5 6-5 8.5 4-2 5.0	0 17 D Long 0 4 D Long 0 15 0 19 Sacks 0.0 0.0 0.0	TFL 1.0 0.0 0.0 1.0
Pierce, Brady Punt Returns Kick Returns King, Brandon McNeilly, Luke Tackles Pierce, Brady Byrd, Aden Jameson, Finley Wade, Keaton Otr Time	No. Yards TD Long No. Yards TD Long 2 53 0 39 1 12 0 12 UA-A Total Sacks TFL 11-4 13.0 0.0 0.0 6-3 7.5 0.0 0.0 4-6 7.0 0.0 1.0 3-4 5.0 0.0 0.5 Scoring Play	Rogers, Avery Punt Returns James, Jordan Kick Returns Bell, Mason Horton, Isaiah Tackles Taylor, Eric Gaines, Theron King, Dylan Ellison, S.	1 17 17.0 No. Yards T 1 4 No. Yards T 1 15 1 19 UA-A Total 8-1 8.5 6-5 8.5 4-2 5.0 4-2 5.0	0 17 D Long 0 4 D Long 0 15 0 19 Sacks 0.0 0.0 0.0	TFL 1.0 0.0 0.0 1.0 V-H
Pierce, Brady Punt Returns Kick Returns King, Brandon McNeilly, Luke Tackles Pierce, Brady Byrd, Aden Jameson, Finley Wade, Keaton Otr Time 1st 07:27	No. Yards TD Long No. Yards TD Long 2 53 0 39 1 12 0 12 UA-A Total Sacks TFL 11-4 13.0 0.0 0.0 6-3 7.5 0.0 0.0 4-6 7.0 0.0 1.0 3-4 5.0 0.0 0.5 Scoring Play SUMMIT - Wade, Keaton 17 yd run (Cra	Rogers, Avery Punt Returns James, Jordan Kick Returns Bell, Mason Horton, Isaiah Tackles Taylor, Eric Gaines, Theron King, Dylan Ellison, S.	1 17 17.0 No. Yards T 1 4 No. Yards T 1 15 1 19 UA-A Total 8-1 8.5 6-5 8.5 4-2 5.0 4-2 5.0	0 17 D Long 0 4 D Long 0 15 0 19 Sacks 0.0 0.0 0.0	TFL 1.0 0.0 0.0 1.0 V-H 6 - 0
Pierce, Brady Punt Returns Kick Returns King, Brandon McNeilly, Luke Tackles Pierce, Brady Byrd, Aden Jameson, Finley Wade, Keaton Otr Time 1st 07:27 04:23	1 32 32.0 32 0 0 No. Yards TD Long No. Yards TD Long 2 53 0 39 1 12 0 12 UA-A Total Sacks TFL 11-4 13.0 0.0 0.0 6-3 7.5 0.0 0.0 4-6 7.0 0.0 1.0 3-4 5.0 0.0 0.5 Scoring Play SUMMIT - Wade, Keaton 17 yd run (Cra OAKLAND - James, Jordan 29 yd run (R	Rogers, Avery Punt Returns James, Jordan Kick Returns Bell, Mason Horton, Isaiah Tackles Taylor, Eric Gaines, Theron King, Dylan Ellison, S. ane, Ryan kick failed Rogers, Avery kick),	1 17 17.0 No. Yards T 1 4 No. Yards T 1 15 1 19 UA-A Total 8-1 8.5 6-5 8.5 4-2 5.0 4-2 5.0), 9-79 4:41 6-62 3:05	0 17 D Long 0 4 D Long 0 15 0 19 Sacks 0.0 0.0 0.0	TFL 1.0 0.0 0.0 1.0 V-H 6 - 0 6 - 7
Pierce, Brady Punt Returns Kick Returns King, Brandon McNeilly, Luke Tackles Pierce, Brady Byrd, Aden Jameson, Finley Wade, Keaton Otr Time 1st 07:27 04:23 00:59	No. Yards TD Long No. Yards TD Long 2 53 0 39 1 12 0 12 UA-A Total Sacks TFL 11-4 13.0 0.0 0.0 6-3 7.5 0.0 0.0 4-6 7.0 0.0 1.0 3-4 5.0 0.0 0.5 Scoring Play SUMMIT - Wade, Keaton 17 yd run (Cradon 29 yd run (Round 20 yd run (Ro	Rogers, Avery Punt Returns James, Jordan Kick Returns Bell, Mason Horton, Isaiah Tackles Taylor, Eric Gaines, Theron King, Dylan Ellison, S. ane, Ryan kick failed Rogers, Avery kick), e (Rogers, Avery kick), 1-71	1 17 17.0 No. Yards T 1 4 No. Yards T 1 15 1 19 UA-A Total 8-1 8.5 6-5 8.5 4-2 5.0 4-2 5.0 4-2 5.0), 9-79 4:41 6-62 3:05 0:10	0 17 D Long 0 4 D Long 0 15 0 19 Sacks 0.0 0.0 0.0	TFL 1.0 0.0 0.0 1.0 V-H 6 - 0 6 - 7 6 - 14
Pierce, Brady Punt Returns Kick Returns King, Brandon McNeilly, Luke Tackles Pierce, Brady Byrd, Aden Jameson, Finley Wade, Keaton Otr Time 1st 07:27 04:23 00:59 2nd 06:46	No. Yards TD Long No. Yards TD Long 2 53 0 39 1 12 0 12 UA-A Total Sacks TFL 11-4 13.0 0.0 0.0 6-3 7.5 0.0 0.0 4-6 7.0 0.0 1.0 3-4 5.0 0.0 0.5 Scoring Play SUMMIT - Wade, Keaton 17 yd run (Crado AKLAND - James, Jordan 29 yd run (RoakLAND - Patterson, A. 71 yd pass from Hewitt, Kadsum SUMMIT - Wade, Destin 2 yd run (Wade)	Rogers, Avery Punt Returns James, Jordan Kick Returns Bell, Mason Horton, Isaiah Tackles Taylor, Eric Gaines, Theron King, Dylan Ellison, S. ane, Ryan kick failed Rogers, Avery kick), e (Rogers, Avery kick), 1-71 e, Destin rush failed)	1 17 17.0 No. Yards T 1 4 No. Yards T 1 15 1 19 UA-A Total 8-1 8.5 6-5 8.5 4-2 5.0 4-2 5.0 4-2 5.0), 9-79 4:41 6-62 3:05 0:10), 14-80 6:22	0 17 D Long 0 4 D Long 0 15 0 19 Sacks 0.0 0.0 0.0	TFL 1.0 0.0 0.0 1.0 V-H 6 - 0 6 - 7 6 - 14 12 - 14
Pierce, Brady Punt Returns Kick Returns King, Brandon McNeilly, Luke Tackles Pierce, Brady Byrd, Aden Jameson, Finley Wade, Keaton Otr Time 1st 07:27 04:23 00:59 2nd 06:46 03:23	No. Yards TD Long No. Yards TD Long 2 53 0 39 1 12 0 12 UA-A Total Sacks TFL 11-4 13.0 0.0 0.0 6-3 7.5 0.0 0.0 4-6 7.0 0.0 1.0 3-4 5.0 0.0 0.5 Scoring Play SUMMIT - Wade, Keaton 17 yd run (Crado Control Con	Rogers, Avery Punt Returns James, Jordan Kick Returns Bell, Mason Horton, Isaiah Tackles Taylor, Eric Gaines, Theron King, Dylan Ellison, S. ane, Ryan kick failed Rogers, Avery kick), e (Rogers, Avery kick), 1-71 e, Destin rush failed) ogers, Avery kick), 8	1 17 17.0 No. Yards T 1 4 No. Yards T 1 15 1 19 UA-A Total 8-1 8.5 6-5 8.5 4-2 5.0 4-2 5.0 4-2 5.0), 9-79 4:41 6-62 3:05 0:10), 14-80 6:22 -53 3:14	0 17 D Long 0 4 D Long 0 15 0 19 Sacks 0.0 0.0 0.0	TFL 1.0 0.0 0.0 1.0 V-H 6 - 0 6 - 7 6 - 14 12 - 14 12 - 21
Pierce, Brady Punt Returns Kick Returns King, Brandon McNeilly, Luke Tackles Pierce, Brady Byrd, Aden Jameson, Finley Wade, Keaton Otr Time 1st 07:27 04:23 00:59 2nd 06:46 03:23 00:24	No. Yards TD Long No. Yards TD Long 2 53 0 39 1 12 0 12 UA-A Total Sacks TFL 11-4 13.0 0.0 0.0 6-3 7.5 0.0 0.0 4-6 7.0 0.0 1.0 3-4 5.0 0.0 0.5 Scoring Play SUMMIT - Wade, Keaton 17 yd run (Cradon 20 yd run (Rodon 20 yd run (Rodo	Rogers, Avery Punt Returns James, Jordan Kick Returns Bell, Mason Horton, Isaiah Tackles Taylor, Eric Gaines, Theron King, Dylan Ellison, S. ane, Ryan kick failed Rogers, Avery kick), e (Rogers, Avery kick), 1-71 e, Destin rush failed) ogers, Avery kick), 8 de (Rogers, Avery kick), 6-66	1 17 17.0 No. Yards T 1 4 No. Yards T 1 15 1 19 UA-A Total 8-1 8.5 6-5 8.5 4-2 5.0 4-2 5.0 4-2 5.0 0, 9-79 4:41 6-62 3:05 0:10 0, 14-80 6:22 -53 3:14 0:1:08	0 17 D Long 0 4 D Long 0 15 0 19 Sacks 0.0 0.0 0.0	TFL 1.0 0.0 0.0 1.0 V-H 6 - 0 6 - 7 6 - 14 12 - 14 12 - 21 12 - 28
Pierce, Brady Punt Returns Kick Returns King, Brandon McNeilly, Luke Tackles Pierce, Brady Byrd, Aden Jameson, Finley Wade, Keaton Otr Time 1st 07:27 04:23 00:59 2nd 06:46 03:23 00:24 3rd 03:58	No. Yards TD Long 2 53 0 39 1 12 0 12 UA-A Total Sacks TFL 11-4 13.0 0.0 0.0 6-3 7.5 0.0 0.0 4-6 7.0 0.0 1.0 3-4 5.0 0.0 0.5 Scoring Play SUMMIT - Wade, Keaton 17 yd run (Cradon 29 yd run (Rodon 29 yd run (Rodon 29 yd run (Rodon 20 yd run (Notal 20	Rogers, Avery Punt Returns James, Jordan Kick Returns Bell, Mason Horton, Isaiah Tackles Taylor, Eric Gaines, Theron King, Dylan Ellison, S. ane, Ryan kick failed Rogers, Avery kick), 1-71 e, Destin rush failed ogers, Avery kick), 8 de (Rogers, Avery kick), 8 de (Rogers, Avery kick), 1-666 s, D. pass failed), 11	1 17 17.0 No. Yards T 1 4 No. Yards T 1 15 1 19 UA-A Total 8-1 8.5 6-5 8.5 4-2 5.0 4-2 5.0 4-2 5.0 0, 9-79 4:41 6-62 3:05 0:10 0, 14-80 6:22 -53 3:14 0:1:08 -55 5:30	0 17 D Long 0 4 D Long 0 15 0 19 Sacks 0.0 0.0 0.0	TFL 1.0 0.0 0.0 1.0 V-H 6 - 0 6 - 7 6 - 14 12 - 14 12 - 21 12 - 28 18 - 28
Pierce, Brady Punt Returns Kick Returns King, Brandon McNeilly, Luke Tackles Pierce, Brady Byrd, Aden Jameson, Finley Wade, Keaton Otr Time 1st 07:27 04:23 00:59 2nd 06:46 03:23 00:24 3rd 03:58 4th 11:13	No. Yards TD Long 2 53 0 39 1 12 0 12 UA-A Total Sacks TFL 11-4 13.0 0.0 0.0 6-3 7.5 0.0 0.0 4-6 7.0 0.0 1.0 3-4 5.0 0.0 0.5 Scoring Play SUMMIT - Wade, Keaton 17 yd run (Cradon 29 yd run (Rodon 29 yd run (Rodon 29 yd run (Rodon 20 yd run (Rodon 20 yd run (Rodon 20 yd run (Nadon 20	Rogers, Avery Punt Returns James, Jordan Kick Returns Bell, Mason Horton, Isaiah Tackles Taylor, Eric Gaines, Theron King, Dylan Ellison, S. ane, Ryan kick failed Rogers, Avery kick), 1-71 e, Destin rush failed ogers, Avery kick), 8 de (Rogers, Avery kick), 8 de (Rogers, Avery kick), 6-66 s, D. pass failed), 11 gers, Avery kick), 6-8	1 17 17.0 No. Yards T 1 4 No. Yards T 1 15 1 19 UA-A Total 8-1 8.5 6-5 8.5 4-2 5.0 4-2 5.0 4-2 5.0 0, 9-79 4:41 6-62 3:05 0:10 0, 14-80 6:22 -53 3:14 0:1:08 -55 5:30 32 1:11	0 17 D Long 0 4 D Long 0 15 0 19 Sacks 0.0 0.0 0.0	TFL 1.0 0.0 0.0 1.0 V-H 6 - 0 6 - 7 6 - 14 12 - 14 12 - 21 12 - 28 18 - 28 18 - 35
Pierce, Brady Punt Returns Kick Returns King, Brandon McNeilly, Luke Tackles Pierce, Brady Byrd, Aden Jameson, Finley Wade, Keaton Otr Time 1st 07:27 04:23 00:59 2nd 06:46 03:23 00:24 3rd 03:58 4th 11:13 10:05	No. Yards TD Long No. No. 39 1 1 12 0 12 UA-A Total Sacks TFL 11-4 13.0 0.0 0.0 6-3 7.5 0.0 0.0 3-4 5.0 0.0 1.0 3-4 5.0 0.0 0.5 SCoring Play SUMMIT - Wade, Keaton 17 yd run (Cradon 17 yd run (Cradon 17 yd run (Cradon 17 yd run (Cradon 17 yd run (Rodon 18 y	Rogers, Avery Punt Returns James, Jordan Kick Returns Bell, Mason Horton, Isaiah Tackles Taylor, Eric Gaines, Theron King, Dylan Ellison, S. ane, Ryan kick failed Rogers, Avery kick), 1-71 e, Destin rush failed logers, Avery kick), 8 de (Rogers, Avery kick), 8 de (Rogers, Avery kick), 6-66 s, D. pass failed), 11 gers, Avery kick), 6-80 in (Wade, Destin rush), 3-80	1 17 17.0 No. Yards T 1 4 No. Yards T 1 15 1 19 UA-A Total 8-1 8.5 6-5 8.5 4-2 5.0 4-2 5.0 4-2 5.0 0, 9-79 4:41 6-62 3:05 0:10 0, 14-80 6:22 -53 3:14 0:108 -55 5:30 32 1:11 1:15	0 17 D Long 0 4 D Long 0 15 0 19 Sacks 0.0 0.0 0.0	TFL 1.0 0.0 0.0 1.0 V-H 6 - 0 6 - 7 6 - 14 12 - 14 12 - 21 12 - 28 18 - 28 18 - 35 26 - 35
Pierce, Brady Punt Returns Kick Returns King, Brandon McNeilly, Luke Tackles Pierce, Brady Byrd, Aden Jameson, Finley Wade, Keaton Otr Time 1st 07:27 04:23 00:59 2nd 06:46 03:23 00:24 3rd 03:58 4th 11:13	No. Yards TD Long 2 53 0 39 1 12 0 12 UA-A Total Sacks TFL 11-4 13.0 0.0 0.0 6-3 7.5 0.0 0.0 4-6 7.0 0.0 1.0 3-4 5.0 0.0 0.5 Scoring Play SUMMIT - Wade, Keaton 17 yd run (Cradon 29 yd run (Rodon 29 yd run (Rodon 29 yd run (Rodon 20 yd run (Rodon 20 yd run (Rodon 20 yd run (Nadon 20	Rogers, Avery Punt Returns James, Jordan Kick Returns Bell, Mason Horton, Isaiah Tackles Taylor, Eric Gaines, Theron King, Dylan Ellison, S. ane, Ryan kick failed Rogers, Avery kick), 1-71 e, Destin rush failed logers, Avery kick), 8 de (Rogers, Avery kick), 8 de (Rogers, Avery kick), 6-66 s, D. pass failed), 11 gers, Avery kick), 6-80 in (Wade, Destin rush), 3-80	1 17 17.0 No. Yards T 1 4 No. Yards T 1 15 1 19 UA-A Total 8-1 8.5 6-5 8.5 4-2 5.0 4-2 5.0 4-2 5.0 0, 9-79 4:41 6-62 3:05 0:10 0, 14-80 6:22 -53 3:14 0:108 -55 5:30 32 1:11 1:15	0 17 D Long 0 4 D Long 0 15 0 19 Sacks 0.0 0.0 0.0	TFL 1.0 0.0 0.0 1.0 V-H 6 - 0 6 - 7 6 - 14 12 - 14 12 - 21 12 - 28 18 - 28 18 - 35

2020 Class 5A State Football Playoffs

November 6 - December 4, 2020





All times are local time. In the first and second rounds the higher seeded team shall be the host school. In the third round and semifinals in even-numbered years the bottom team in each bracket shall be the host team. If two teams from the same region meet in the third round, the team seeded higher in the region standings shall host

Scoring Summary (Final) Oak Ridge vs Summit (Dec 4, 2020 at Cookeville, Tenn.)

Oak Ridge (11-4) vs. Summit (14-1)

Date: Dec 4, 2020 • Site: Cookeville, Tenn. • Stadium: Tucker Stadium

Attendance: 2878

Score by Quarters	1	2	3	4	Total
Oak Ridge	0	7	0	0	7
Summit	14	7	0	7	28

Qtr Time	Scoring Play	V-H
1st 07:57	SUMMIT - Wade, Destin 2 yd run (Crane, Ryan kick), 9-72 4:03	0 - 7
04:27	SUMMIT - Pierce, Brady 18 yd pass from Wade, Destin (Crane, Ryan kick), 5-64 1:37	0 - 14
2nd 05:48	SUMMIT - Wade, Destin 3 yd run (Crane, Ryan kick), 7-61 3:31	0 - 21
01:26	RIDGE - Heyward, B. 2 yd pass from Gibbons, M. (Dunham, Tyler kick), 11-61 4:16	7 - 21
4th 11:01	SUMMIT - Pierce, Brady 29 yd interception return (Crane, Ryan kick)	7 - 28

Kickoff time: 7:07 pm • End of Game: 9:56 • Total elapsed time: 2:49

Officials: Referee: Bryan Langston; Umpire: Cameron Yunker; Linesman: Aaron Davis; Line judge: Dexter Barnett; Back judge: Robert Putman; Field judge: Gray Ramsey;

Side judge: Travis Wright; Center judge: Saeger/Locke; Temperature: 41 • Wind: W 8 mph • Weather: Showers

Most Outstanding Player: Destin Wade, Summit

Team Statistics (Final) Oak Ridge vs Summit (Dec 4, 2020 at Cookeville, Tenn.)

	RIDGE	SUMMIT
FIRST DOWNS	9	14
Rushing	1	10
Passing	7	4
Penalty	1	0
NET YARDS RUSHING	24	169
Rushing Attempts	21	39
Average Per Rush	1.1	4.3
Rushing Touchdowns	0	2
Yards Gained Rushing	48	205
Yards Lost Rushing	24	36
NET YARDS PASSING	121	135
Completions-Attempts-Int	15-34-1	7-10-0
Average Per Attempt	3.6	13.5
Average Per Completion	8.1	19.3
Passing Touchdowns	1	1
TOTAL OFFENSE YARDS	145	304
Total offense plays	55	49
Average Gain Per Play	2.6	6.2
Fumbles: Number-Lost	0-0	3-1
Penalties: Number-Yards	9-64	16-119
PUNTS-YARDS	4-115	4-125
Average Yards Per Punt	28.8	31.2
Net Yards Per Punt	28.5	31.2
Inside 20	0	1
50+ Yards	0	0
Touchbacks	0	0
Fair catch	0	0
KICKOFFS-YARDS	2-90	5-229
Average Yards Per Kickoff	45.0	45.8
Net Yards Per Kickoff	37.0	27.6
Touchbacks	0	0
Fair Catch Yards	0	0
Punt returns: Number-Yards-TD	0-0-0	1-1-0
Average Per Return	0.0	1.0
Kickoff returns: Number-Yds-TD	5-91-0	2-16-0
Average Per Return	18.2	8.0
Interceptions: Number-Yds-TD	0-0-0	1-29-1
Fumble Returns: Number-Yds-TD	1-3-0	0-0-0
Miscellaneous Yards	0	0
Possession Time	22:41	25:19
1st Quarter	3:37	8:23
2nd Quarter	5:33	6:27
3rd Quarter	6:53	5:07
4th Quarter	6:38	5:22
Third-Down Conversions	4 of 13	4 of 9
Fourth-Down Conversions	1 of 4	0 of 0
Red-Zone Scores-Chances	1-2	3-3
Touchdowns	1-2	3-3
Field goals	0-2	0-3
Sacks By: Number-Yards	1-8	2-17
PAT Kicks	1-1	4-4
Field Goals	0-0	0-0
Points off turnovers	0	7

Individual Statistics (Final) Oak Ridge vs Summit (Dec 4, 2020 at Cookeville, Tenn.)

Oak Ridge	Summit
-----------	--------

Rushing Jackson, K. Turner, Preston Gibbons, M. Totals	No. Gain Loss Net TD Lg Avg 14 43 0 43 0 12 3.1 1 0 0 0 0 0.0 6 5 24 -19 0 3 -3.2 21 48 24 24 0 12 1.1	Rushing No. Gain Loss Net TD Lg Avg Wade, Destin 14 101 8 93 2 36 6.6 King, Brandon 13 66 5 61 0 17 4.7 Pierce, Brady 3 30 6 24 0 25 8.0 TEAM 1 0 1 -1 0 0 -1.0 Dippold, John 7 8 11 -3 0 4 -0.4 Switzer, Zack 1 0 5 -5 0 0 -5.0 Totals 39 205 36 169 2 36 4.3
Passing Gibbons, M. Totals	C-A-I Yds TD Long Sack 15-34-1 121 1 25 2 15-34-1 121 1 25 2	Passing C-A-I Yds TD Long Sack Wade, Destin 7-10-0 135 1 38 1 Totals 7-10-0 135 1 38 1
Receiving Heyward, Jaylen Heyward, B. Turner, Preston Stewart, J. Taylor, Jubrice Adams, Cole Totals	No. Yards TD Long 5 38 0 17 4 26 1 11 3 24 0 14 1 25 0 25 1 5 0 5 1 3 0 3 15 121 1 25	Receiving No. Yards TD Long Pierce, Brady 3 88 1 38 King, Brandon 3 33 0 19 Jolley, Caleb 1 14 0 14 Totals 7 135 1 38
Punting Berven, Jacob Turner, Preston Totals	No. Yds Avg Long In20 TB 3 89 29.7 35 0 0 1 26 26.0 26 0 0 4 115 28.8 35 0 0	Punting No. Yds Avg Long In20 TB Pierce, Brady 4 125 31.2 37 1 0 Totals 4 125 31.2 37 1 0
Returns Taylor, Jubrice Heyward, Jaylen Totals	Punt Kickoff Intercept No Yds Lg No Yds Lg No Yds Lg 0 0 0 1 17 17 0 0 0 0 0 0 4 74 32 0 0 0 0 0 0 5 91 32 0 0 0	Returns Punt No Yds Kickoff Intercept Pierce, Brady 1 1 0 0 0 1 29 29 Switzer, Zack 0 0 0 1 4 4 0 0 0 Dippold, John 0 0 0 1 12 1 29 29 Totals 1 1 1 2 16 12 1 29 29
Field goals	Otr Time Dist Result	Field goals
Kickoffs Dunham, Tyler	No. Yards Avg TB OB 2 90 45.0 0 0	KickoffsNo. YardsAvgTBOBCrane, Ryan522945.800
All-purpose Heyward, Jaylen Jackson, K. Heyward, B. Stewart, J.	Run Rcv KR PR IR Total 0 38 74 0 0 112 43 0 0 0 43 0 26 0 0 0 26 0 25 0 0 0 25	All-purpose Run Rcv KR PR IR Total Pierce, Brady 24 88 0 1 29 142 King, Brandon 61 33 0 0 0 94 Wade, Destin 93 0 0 0 93 Jolley, Caleb 0 14 0 0 0 14

FUMBLES: Oak Ridge-None. Summit-Pierce, Brady 1-1; Wade, Destin 1-0; Dippold, John 1-0.

Defensive Statistics (Final) Oak Ridge vs Summit (Dec 4, 2020 at Cookeville, Tenn.)

# Oak Ridge	Solo	Ast	Total	Sacks-Yds	TFL-Yds	FF	FR-Yds	Int-Yds	BrUp	Blks	QBH
38 Berven, Jacob	8	3	9.5	-	1.5-3	-	-	-	-	-	-
7 Eleam, Jaeden	7	2	8.0	1.0-8	3.0-15	1	-	-	-	-	1
23 Adams, Cole	6	4	8.0	-	-	-	1-3	-	-	-	-
13 Heyward, B.	3	0	3.0	-	-	-	-	-	-	-	-
55 Adams, Jaxon	2	1	2.5	-	-	-	-	-	-	-	-
2 Stewart, J.	2	1	2.5	-	-	-	-	-	-	-	-
15 Swigert, M.	2	0	2.0	-	-	-	-	-	-	-	-
33 Kelley, Brian	0	4	2.0	-	0.5-1	-	-	-	-	-	-
22 Turner, Preston	1	1	1.5	-	1.0-3	-	-	-	-	-	-
28 Hirsch, Ky	1	1	1.5	-	-	-	-	-	1	-	-
59 Morgan, Joseph	1	0	1.0	-	-	-	-	-	-	-	-
77 Hewitt, Ethan	1	0	1.0	-	-	-	-	-	-	-	-
58 Boone, Izaiah	0	1	0.5	-	-	-	-	-	-	-	
Totals	34	18	43.0	1.0-8	6.0-22	1	1-3	0-0	1	0	1
# Summit	Solo			Sacks-Yds	TFL-Yds	FF	FR-Yds	Int-Yds	BrUp	Blks	QBH
7 Wade, Keaton	6	2	7.0	1.0-8	1.0-8	-	-	-	1	-	2
13 Pierce, Brady	3	6	6.0	-	-	-	-	1-29	-	-	-
4 Hunter, Tre	5	0	5.0	-	2.0-7	-	-	-	-	-	-
42 Reed, Maddox	3	3	4.5	1.0-9	1.0-9	-	-	-	-	-	1
34 Turner, Jacob	3	2	4.0	-	-	-	-	-	-	-	-
17 Byrd, Aden	3	1	3.5	-	-	-	-	-	-	-	-
11 Wells, Gavin	2	2	3.0	-	-	-	-	-	2	-	-
6 Werts, Konata	2	2	3.0	-	-	-	-	-	-	-	-
6 Werts, Konata 2 Jolley, Caleb	2 1	0	3.0 1.0	-	-	-	-	-	-	-	-
2 Jolley, Caleb10 King, Brandon	_	_	1.0	- - -	- - -	- - -	- - -	- - -	- - -	- - -	-
2 Jolley, Caleb10 King, Brandon40 Brimeyer, Jesse	1	0	1.0	- - -	- - -	- - -	- - -	- - -	- - -	- - -	- - -
2 Jolley, Caleb10 King, Brandon	1	0	1.0	- - - - - 2.0-17	- - - - - 4.0-24	- - - -	- - - -	- - - - - 1-29	- - - - 3	- - - - -	- - - - 3

Drive Chart (By Team) (Final) Oak Ridge vs Summit (Dec 4, 2020 at Cookeville, Tenn.)

	Drive Started					Driv	e Ended	Consum	ned
Team	Qtr	Spot	Time	Obtained	Spot	Time	How lost	PI - Yds	TOP
RIDGE	1st	O37	07:48	Kickoff	O30	06:04	Punt	3 - (7)	1:44
RIDGE		046	04:19	Kickoff	S48	02:43	Punt	3 - 6	1:36
RIDGE	2nd	O32	10:23	Punt	O35	09:19	Punt	3 - 3	1:04
RIDGE		039	05:42	Kickoff	S00	01:26	*TOUCHDOWN	11 - 61	4:16.
RIDGE		049	00:07	Punt	S49	00:00	End of half	1 - 2	0:07
RIDGE	3rd	800	11:56	Kickoff	019	08:30	Punt	6 - 11	3:26
RIDGE		S48	07:04	Fumble	S28	04:25	Downs	9 - 20	2:39
RIDGE		003	00:44	Punt	014	11:01	Interception	5 - 11	1:43
RIDGE	4th	O32	10:55	Kickoff	S19	07:33	Downs	9 - 49	3:22.
RIDGE		O48	03:36	Punt	O31	01:25	Downs	5 - (17)	2:11

	1st	2nd	3rd	4th	1st	2nd	
Oak Ridge	Qtr	Qtr	Qtr	Qtr	Half	Half	Total
Time of possession	03:37	05:33	06:53	06:38	09:10	13:31	22:41
3rd down conversions	0-2	1-3	2-4	1-4	1-5	3-8	4-13
Average field position	O41	O40	021	040	040	028	O34
4th down conversions	0-0	1-1	0-1	0-2	1-1	0-3	1-4

			Drive St	tarted		Drive Ended			Consumed		
Team	Qtr	Spot	Time	Obtained	Spot	Time	How lost	PI - Yds	TOP		
SUMMIT	1st	S28	12:00	Kickoff	000	07:57	*TOUCHDOWN	9 - 72	4:03 .		
SUMMIT		S36	06:04	Punt	000	04:27	*TOUCHDOWN	5 - 64	1:37.		
SUMMIT		S22	02:43	Punt	S33	10:23	Punt	6 - 11	4:20		
SUMMIT	2nd	S39	09:19	Punt	000	05:48	*TOUCHDOWN	7 - 61	3:31.		
SUMMIT		S18	01:18	Kickoff	S24	00:07	Punt	3 - 6	1:11		
SUMMIT	3rd	O47	08:30	Punt	049	07:04	Fumble	3 - (2)	1:26		
SUMMIT		S28	04:25	Downs	O40	00:44	Punt	8 - 32	3:41		
SUMMIT	4th	000	11:01	Interception	000	11:01	*TOUCHDOWN	0 - 0	0:00		
SUMMIT		S19	07:33	Downs	S26	03:36	Punt	6 - 7	3:57		
SUMMIT		O31	01:25	Downs	O39	00:00	End of half	2 - (8)	1:25		

	1st	2nd	3rd	4th	1st	2nd	
Summit	Qtr	Qtr	Qtr	Qtr	Half	Half	Total
Time of possession	08:23	06:27	05:07	05:22	14:50	10:29	25:19
3rd down conversions	2-2	1-3	0-2	1-2	3-5	1-4	4-9
Average field position	S28	S28	S40	S44	S28	S42	S34
4th down conversions	0-0	0-0	0-0	0-0	0-0	0-0	0-0

Drive Chart (By Quarter) (Final) Oak Ridge vs Summit (Dec 4, 2020 at Cookeville, Tenn.)

	Drive Started					Drive	Consum	ned	
Team	Qtr	Spot	Time	Obtained	Spot	Time	How lost	PI - Yds	TOP
SUMMIT	1st	S28	12:00	Kickoff	000	07:57	*TOUCHDOWN	9 - 72	4:03.
RIDGE		O37	07:48	Kickoff	O30	06:04	Punt	3 - (7)	1:44
SUMMIT		S36	06:04	Punt	000	04:27	*TOUCHDOWN	5 - 64	1:37 .
RIDGE		O46	04:19	Kickoff	S48	02:43	Punt	3 - 6	1:36
SUMMIT		S22	02:43	Punt	S33	10:23	Punt	6 - 11	4:20
RIDGE	2nd	O32	10:23	Punt	O35	09:19	Punt	3 - 3	1:04
SUMMIT		S39	09:19	Punt	000	05:48	*TOUCHDOWN	7 - 61	3:31 .
RIDGE		O39	05:42	Kickoff	S00	01:26	*TOUCHDOWN	11 - 61	4:16.
SUMMIT		S18	01:18	Kickoff	S24	00:07	Punt	3 - 6	1:11
RIDGE		049	00:07	Punt	S49	00:00	End of half	1 - 2	0:07
RIDGE	3rd	800	11:56	Kickoff	019	08:30	Punt	6 - 11	3:26
SUMMIT		O47	08:30	Punt	049	07:04	Fumble	3 - (2)	1:26
RIDGE		S48	07:04	Fumble	S28	04:25	Downs	9 - 20	2:39
SUMMIT		S28	04:25	Downs	O40	00:44	Punt	8 - 32	3:41
RIDGE		O03	00:44	Punt	O14	11:01	Interception	5 - 11	1:43
SUMMIT	4th	000	11:01	Interception	000	11:01	*TOUCHDOWN	0 - 0	0:00
RIDGE		O32	10:55	Kickoff	S19	07:33	Downs	9 - 49	3:22 .
SUMMIT		S19	07:33	Downs	S26	03:36	Punt	6 - 7	3:57
RIDGE		O48	03:36	Punt	O31	01:25	Downs	5 - (17)	2:11
SUMMIT		O31	01:25	Downs	O39	00:00	End of half	2 - (8)	1:25

Play-by-Play Summary (1st quarter) Oak Ridge vs Summit (Dec 4, 2020 at Cookeville, Tenn.)

	n Adams; Summit, Gavin Wells	
	pening kickoff; Oak Ridge defends north goal.	
	ham, Tyler kickoff 44 yards to the SUMMIT16, Dippold, John return 12 yards to the	
	MIT28 (Berven, Jacob).	
	King, Brandon rush for 6 yards to the SUMMIT34 (Adams, Cole). King, Brandon rush for 11 yards to the SUMMIT45, 1ST DOWN SUMMIT (Berven, Jacob).	R1
	Wade, Destin rush for 21 yards to the RIDGE34, 1ST DOWN SUMMIT (Adams, Cole).	R2
	King, Brandon rush for loss of 2 yards to the RIDGE36 (Kelley, Brian; Berven, Jacob).	112
	Dippold, John rush for loss of 2 yards to the RIDGE38 (Berven, Jacob), PENALTY SUMMIT	
	face mask (Dippold, John) 15 yards to the SUMMIT47.	
	2nd and 29.	
	Wade, Destin pass complete to King, Brandon for 12 yards to the RIDGE41 (Eleam, Jaeden).	
	Wade, Destin pass complete to Pierce, Brady for 38 yards to the RIDGE3, 1ST DOWN SUMMIT	P3
	(Stewart, J.), PENALTY RIDGE pass interference declined.	
	King, Brandon rush for 1 yard to the RIDGE2 (Stewart, J.; Kelley, Brian).	
	Wade, Destin rush for 2 yards to the RIDGEO, TOUCHDOWN, clock 07:57. Crane, Ryan kick attempt good.	
1-G Riage 05	Summit 7, Oak Ridge 0	
	9 plays, 72 yards, 4:12	
	Crane, Ryan kickoff 45 yards to the RIDGE15, Heyward, Jaylen return 22 yards to the	
	RIDGE37 (Werts, Konata; Pierce, Brady).	
OAK RIDGE drive start a		
	ons, M. pass complete to Adams, Cole for no gain to the RIDGE37 (Byrd, Aden), PENALTY	
	GE holding (Heyward, Jaylen) 10 yards to the RIDGE27, NO PLAY.	
	and 20. son, K. rush for 5 yards to the RIDGE32 (Pierce, Brady;Reed, Maddox).	
	sori, K. rusi froi 3 yards to the RIDGES2 (Fierce, Brady, Reed, Maddox).	
	ALTY RIDGE false start (Dallas, Nick) 5 yards to the RIDGE27.	
	ons, M. pass complete to Adams, Cole for 3 yards to the RIDGE30 (Jolley, Caleb).	
	ven, Jacob punt 35 yards to the SUMMIT35, Pierce, Brady return 1 yards to the SUMMIT36	
	sch, Ky).	
	3 plays, minus 7 yards, 1:44	
SUMMIT drive start at 0		
	PENALTY RIDGE encroachment (Boone, Izaiah) 5 yards to the SUMMIT41.	D.4
	Wade, Destin rush for 10 yards to the RIDGE49, 1ST DOWN SUMMIT (Berven, Jacob).	R4 R5
	Wade, Destin rush for 36 yards to the RIDGE13, 1ST DOWN SUMMIT, out-of-bounds (Swigert, M.).	KO
	Wade, Destin pass complete to Pierce, Brady for 13 yards to the RIDGEO, clock 05:19,	
	PENALTY SUMMIT illegal shift (Switzer, Zack) 5 yards to the RIDGE18, NO PLAY.	
1-15 Ridge 18	Wade, Destin rush for 1 yard to the RIDGE17, fumble by Wade, Destin recovered by SUMMIT	
	Wade, Destin at RIDGE15.	
9	Wade, Destin pass complete to King, Brandon for 2 yards to the RIDGE13, out-of-bounds	
	(Eleam, Jaeden).	
	PENALTY SUMMIT false start (King, Brandon) 5 yards to the RIDGE18.	D/
	Wade, Destin pass complete to Pierce, Brady for 18 yards to the RIDGEO, 1ST DOWN SUMMIT,	P6
	TOUCHDOWN, clock 04:27. Crane, Ryan kick attempt good.	
1 G Riage 03	Summit 14, Oak Ridge 0	
	5 plays, 64 yards, 1:45	
	Crane, Ryan kickoff 46 yards to the RIDGE14, Heyward, Jaylen return 32 yards to the	
	RIDGE46, out-of-bounds (Reed, Maddox).	
OAK RIDGE drive start a		
	son, K. rush for 1 yard to the RIDGE47 (Wells, Gavin; Reed, Maddox).	
	ons, M. pass complete to Heyward, B. for 5 yards to the SUMMIT48 (Pierce,	
	ly;Cotton, J.). ons, M. pass incomplete to Heyward, Jaylen (Wells, Gavin).	
	ven, Jacob punt 26 yards to the SUMMIT22, out-of-bounds.	
4-4 Summit 40 Derv	3 plays, 6 yards, 1:36	
SUMMIT drive start at 0	, , ,	
	Wade, Destin rush for 3 yards to the SUMMIT25 (Adams, Cole), PENALTY SUMMIT IS (Switzer,	
	Zack) 5 yards to the SUMMIT17, NO PLAY.	
1-15 Summit 17	Wade, Destin pass complete to Switzer, Zack for 27 yards to the SUMMIT44, out-of-bounds	
	(Kelley, Brian), PENALTY SUMMIT pass interference 8 yards to the SUMMIT9, NO PLAY.	
	Pierce, Brady rush for 25 yards to the SUMMIT34, 1ST DOWN SUMMIT, out-of-bounds (Eleam,	R7
	Jaeden). King Proposer rush for 2 years to the SUMMIT27 (Adome Cole, Kelley, Price). PENALTY	
	King, Brandon rush for 3 yards to the SUMMIT37 (Adams, Cole; Kelley, Brian), PENALTY SUMMIT holding 13 yards to the SUMMIT31 NO PLAY	
	SUMMIT holding 13 yards to the SUMMIT21, NO PLAY. Timeout Summit, clock 01:35.	
	Wade, Destin pass complete to Jolley, Caleb for 14 yards to the SUMMIT35 (Swigert, M.).	
	· · · · · · · · · · · · · · · · · · ·	

Play-by-Play Summary (1st quarter) Oak Ridge vs Summit (Dec 4, 2020 at Cookeville, Tenn.)

2-9 Summit 35 Wade, Destin rush for 9 yards to the SUMMIT44, 1ST DOWN SUMMIT (Adams, Cole; Adams, Jaxon). R8
1-10 Summit 44 King, Brandon rush for 2 yards to the SUMMIT46 (Adams, Cole).

END OF 1st QUARTER: Summit 14, Oak Ridge 0

		Time		1st D	owns	6	Convers	sions			
Quarter Summary	Score	Poss	R	Р	Χ	Т	3rd	4th	Rushing	Passing	Penalties
Oak Ridge	0	03:20	0	0	0	0	0-2	0-0	2-6	2-4-0-8	3-20
Summit	14	08:40	6	2	0	8	2-2	0-0	13-122	5-5-0-84	6-51

Quickie Statistics (1st quarter) Oak Ridge vs Summit (Dec 4, 2020 at Cookeville, Tenn.)

Score

FIRST DOWNS

RUSHES-YARDS (NET)

TOTAL OFFENSE PLAYS-YARDS

PASSING YDS (NET)

Passes Att-Comp-Int

Fumble Returns-Yards

Kickoff Returns-Yards

Punts (Number-Avg)

Interception Returns-Yards

Punt Returns-Yards

RIDGE

0

0

8

2-6

4-2-0

6-14

0-0

0-0

0-0

2-54

2-30.5

SUMMIT

13-122

5-5-0

18-206

14

84

0-0

1-1

0-0

1-12

0-0.0

8

	Fumbles-Lost	0-0	1-0	
	Penalties-Yards	3-20	6-51	
	Possession Time	03:20	08: 40	
	Third-Down Conversions	0 of 2	2 of 2	
	Fourth-Down Conversions	0 of 0	0 of 0	
	Tourth Down conversions	0 01 0	0 01 0	
Oak Ridge		Summit		
Rushing	No. Gain Loss Net TD Lg Avg	Rushing	No. Gain Loss Net TE) Lg Avg
Jackson, K.	2 6 0 6 0 5 3.0	Wade, Destin	6 81 0 81 1	I 36 13.5
		Pierce, Brady	1 25 0 25 (
		King, Brandon	5 20 2 18 0	
		Dippold, John	1 0 2 -2 0	0 -2.0
Passing	C-A-I Yds TD Long Sack	Passing	C-A-I Yds TD L	ona Sack
Gibbons, M.	2-4-0 8 0 5 0	Wade, Destin	5-5-0 84 1	38 0
Receiving	No. Yards TD Long	Receiving	No. Yards TD Lor	n G
Heyward, B.	1 5 0 5	Pierce, Brady		<u>19</u> 38
Adams, Cole	1 3 0 3	King, Brandon		12
Additis, colc	1 3 0 3	Jolley, Caleb		4
		•		
<u>Punting</u>	No. Yds Avg Long In20 TB	<u>Punting</u>	No. Yds Avg Long	In20 TB
Berven, Jacob	2 61 30.5 35 0 0			
Punt Returns	No. Yards TD Long	Punt Returns	No. Yards TD Lon	а
		Pierce, Brady	1 1 0	<u> </u>
W 1 5 .		, and the second	N	
Kick Returns	No. Yards TD Long 2 54 0 32	Kick Returns	No. Yards TD Lon	<u>g</u>
Heyward, Jaylen	2 54 0 32	Dippold, John	1 12 0 1	2
Tackles	UA-A Total Sacks TFL	Tackles	UA-A Total Sacks	TFL
Berven, Jacob	4-1 4.5 0.0 1.5	Reed, Maddox	1-2 2.0 0.0	0.0
Adams, Cole	3-1 3.5 0.0 0.0	Pierce, Brady	0-3 1.5 0.0	0.0
Eleam, Jaeden	3-0 3.0 0.0 0.0	Jolley, Caleb	1-0 1.0 0.0	0.0
Swigert, M.	2-0 2.0 0.0 0.0	Wells, Gavin	0-1 0.5 0.0	0.0
Qtr Time	Scoring Play			V-H
1st 07:57	SUMMIT - Wade, Destin 2 yd run (Crane	Rvan kick) 9-72	4·12	0 - 7
04:27	SUMMIT - Pierce, Brady 18 yd pass from Wade, Destin			0 - 14
3 2 ,	22 10.00, D.day 10 ja pass Wado, Dosti	(2.2),, a, 0 0 1 1.		3

Play-by-Play Summary (2nd quarter) Oak Ridge vs Summit (Dec 4, 2020 at Cookeville, Tenn.)

Start of 2nd quarter, clock 12:00. 2-8 Summit 46 Wade, Destin sacked for loss of 8 yards to the SUMMIT38 (Eleam, Jaeden). 2-8 Summit 46 3-16 Summit 38 Switzer, Zack rush for loss of 5 yards to the SUMMIT33 (Eleam, Jaeden). Pierce, Brady punt 35 yards to the RIDGE32, downed. 4-21 Summit 33 6 plays, 11 yards, 4:20 OAK RIDGE drive start at 10:23. 1-10 Ridge 32 Gibbons, M. pass incomplete to Heyward, Jaylen, QB hurry by Wade, Keaton. 2-10 Ridge 32 Gibbons, M. rush for 3 yards to the RIDGE35 (Turner, Jacob). 3-7 Ridge 35 Gibbons, M. pass incomplete to Taylor, Jubrice, QB hurry by Wade, Keaton. 4-7 Ridge 35 Turner, Preston punt 26 yards to the SUMMIT39, downed. 3 plays, 3 yards, 1:04 SUMMIT drive start at 09:19. 1-10 Summit 39 King, Brandon rush for 17 yards to the RIDGE44, 1ST DOWN SUMMIT (Stewart, J.). R9 King, Brandon rush for 1 yard to the RIDGE43 (Eleam, Jaeden; Adams, Cole). 1-10 Ridge 44 2-9 Ridge 43 Wade, Destin rush for 3 yards to the RIDGE40 (Adams, Jaxon). Ridge 40 3-6 Timeout Summit, clock 07:10. Wade, Destin pass complete to King, Brandon for 19 yards to the RIDGE21, 1ST DOWN SUMMIT 3-6 Ridge 40 P10 (Turner, Preston; Adams, Cole). Wade, Destin rush for 3 yards to the RIDGE18 (Adams, Cole; Kelley, Brian). 1-10 Ridge 21 Ridge 18 King, Brandon rush for 15 yards to the RIDGE3, 1ST DOWN SUMMIT, out-of-bounds (Adams, 2-7 R11 Cole). Wade, Destin rush for 3 yards to the RIDGEO, TOUCHDOWN, clock 05:48. 1-G Ridge 03 1-G Ridge 03 Crane, Ryan kick attempt good Summit 21, Oak Ridge 0 7 plays, 61 yards, 3:37 Crane, Ryan kickoff 41 yards to the RIDGE19, Heyward, Jaylen return 20 yards to the RIDGE39 (Reed, Maddox). OAK RIDGE drive start at 05:42. 1-10 Ridge 39 Jackson, K. rush for 2 yards to the RIDGE41 (Wade, Keaton; Turner, Jacob). 2-8 Ridge 41 PENALTY SUMMIT encroachment (Hunter, Tre) 5 yards to the RIDGE46. 2-3 Ridge 46 Gibbons, M. rush for loss of 3 yards to the RIDGE43 (Hunter, Tre). Ridge 43 Gibbons, M. pass incomplete to Turner, Preston, PENALTY SUMMIT roughing passer (Wade, X1 3-6 Keaton) 15 yards to the SUMMIT42, 1ST DOWN RIDGE, NO PLAY. 1-10 Summit 42 Gibbons, M. pass complete to Heyward, B. for 8 yards to the SUMMIT34 (Werts, Konata). 2-2 Summit 34 Gibbons, M. pass complete to Heyward, B. for 11 yards to the SUMMIT23, 1ST DOWN RIDGE, P2 out-of-bounds (Hunter, Tre). 1-10 Summit 23 Gibbons, M. pass incomplete to Heyward, B.. 2-10 Summit 23 Gibbons, M. pass complete to Turner, Preston for 4 yards to the SUMMIT19 (Wade, Keaton). Gibbons, M. pass complete to Turner, Preston for 14 yards to the SUMMIT5, 1ST DOWN RIDGE, Р3 3-6 Summit 19 out-of-bounds (Pierce, Brady). 1-G Summit 05 Jackson, K. rush for 4 yards to the SUMMIT1 (Hunter, Tre). Summit 01 Jackson, K. rush for no gain to the SUMMIT1 (Wade, Keaton). 2-G Timeout Oak Ridge, clock 01:37. 3-G Summit 01 3-G Summit 01 PENALTY RIDGE false start (Staggs, Cason) 4 yards to the SUMMIT5. 3-G Summit 05 Gibbons, M. pass incomplete to Stewart, J. (Wells, Gavin). Timeout Oak Ridge, clock 01:31. Summit 05 4-G Summit 05 Timeout Summit, clock 01:31. Summit 05 PENALTY SUMMIT encroachment (Hunter, Tre) 3 yards to the SUMMIT2. 4-G Summit 02 Gibbons, M. pass complete to Heyward, B. for 2 yards to the SUMMITO, TOUCHDOWN, clock 4-G 01:26. Dunham, Tyler kick attempt good Summit 03 1-G Summit 21, Oak Ridge 7 11 plays, 61 yards, 4:24 Dunham, Tyler kickoff 46 yards to the SUMMIT14, Switzer, Zack return 4 yards to the SUMMIT18 (Berven, Jacob). SUMMIT drive start at 01:18. 1-10 Summit 18 King, Brandon rush for loss of 3 yards to the SUMMIT15, out-of-bounds (Turner, Preston). 2-13 Summit 15 Pierce, Brady rush for 5 yards to the SUMMIT20 (Hewitt, Ethan). Summit 20 King, Brandon rush for 4 yards to the SUMMIT24 (Berven, Jacob). 3-8 4-4 Summit 24 Timeout Oak Ridge, clock 00:18. 4-4 Summit 24 Pierce, Brady punt 27 yards to the RIDGE49, downed. 3 plays, 6 yards, 1:11 OAK RIDGE drive start at 00:07. 1-10 Ridge 49 Jackson, K. rush for 2 yards to the SUMMIT49 (Hunter, Tre), PENALTY RIDGE illegal block declined.

1 play, 2 yards, 0:07

End of half, clock 00:00.

Play-by-Play Summary (2nd quarter) Oak Ridge vs Summit (Dec 4, 2020 at Cookeville, Tenn.)

		Time		1st D	owns	S	Convers	sions			
Quarter Summary	Score	Poss	R	Р	Χ	Т	3rd	4th	Rushing	Passing	Penalties
Oak Ridge	7	05:35	0	2	1	3	1-3	1-1	6-8	5-9-0-39	1-4
Summit	7	06:25	2	1	0	3	1-3	0-0	11-35	1-1-0-19	3-23

Quickie Statistics (Halftime) Oak Ridge vs Summit (Dec 4, 2020 at Cookeville, Tenn.)

Score

FIRST DOWNS

RUSHES-YARDS (NET)

TOTAL OFFENSE PLAYS-YARDS

PASSING YDS (NET)

Fumble Returns-Yards

Kickoff Returns-Yards

Punts (Number-Avg)

Interception Returns-Yards

Punt Returns-Yards

Passes Att-Comp-Int

RIDGE

7

3

8-14

13-7-0

21-61

0-0

0-0

0-0

3-74

3-29.0

47

SUMMIT

24-157

21

11

103

0-0

1-1

0-0

2-16

2-31.0

6-6-0

30-260

	Fumbles-Lost	0-0	1-0	
	Penalties-Yards	4-24	9-74	
	Possession Time	08:55	15:05	
	Third-Down Conversions	1 of 5	3 of 5	
	Fourth-Down Conversions	1 of 1	0 of 0	
Oak Ridge		Summit		
Rushing	No. Gain Loss Net TD Lg Avg	Rushing	No. Gain Loss Net TI	D Lg Avg
Jackson, K.	6 14 0 14 0 5 2.3	Wade, Destin		2 36 8.2
Gibbons, M.	2 3 3 0 0 3 0.0	King, Brandon		0 17 5.2
		Pierce, Brady		0 25 15.0
		Dippold, John	1 0 2 -2 (0 0 -2.0
Passing	C-A-I Yds TD Long Sack	Passing	C-A-I Yds TD L	ong Sack
Gibbons, M.	7-13-0 47 1 14 0	Wade, Destin	6-6-0 103 1	38 1
Receiving	No. Yards TD Long	Receiving	No. Yards TD Lor	
Heyward, B.	4 26 1 11	King, Brandon		19
Turner, Preston	2 18 0 14 1 3 0 3	Pierce, Brady		38 14
Adams, Cole	1 3 0 3	Jolley, Caleb	1 14 0	14
Punting	No. Yds Avg Long In20 TB	Punting	No. Yds Avg Long	In20 TB
Berven, Jacob	2 61 30.5 35 0 0	Pierce, Brady	2 62 31.0 35	0 0
Turner, Preston	1 26 26.0 26 0 0	Ž		
5 . 5 .	N V I TD I	D 1 D 1	N V I TO I	
Punt Returns	No. Yards TD Long	Punt Returns	No. Yards TD Lor	<u>ng</u> 1
		Pierce, Brady	1 1 0	I
Kick Returns	No. Yards TD Long	Kick Returns	No. Yards TD Lor	na
Heyward, Jaylen	3 74 0 32	Switzer, Zack	1 4 0	4
3		Dippold, John	1 12 0 1	12
Tackles	UA-A Total Sacks TFL	Tackles	UA-A Total Sacks	TFL
Berven, Jacob	6-1 6.5 0.0 1.5	Hunter, Tre	4-0 4.0 0.0	1.0
Adams, Cole	4-4 6.0 0.0 0.0	Reed, Maddox	2-2 3.0 0.0	0.0
Eleam, Jaeden	5-1 5.5 1.0 2.0	Wade, Keaton	2-1 2.5 0.0	0.0
Stewart, J.	2-1 2.5 0.0 0.0	Pierce, Brady	1-3 2.5 0.0	0.0
O				
Otr Time	Scoring Play SUMMIT - Wade, Destin 2 yd run (Crane	Dyon kiek) 0.70.4	.12	V-H 0 - 7
1st 07:57 04:27	SUMMIT - Wade, Destin 2 ya run (Crane SUMMIT - Pierce, Brady 18 yd pass from Wade, Destin			0 - 7
2nd 05:48	SUMMIT - Wade, Destin 3 yd run (Crane			0 - 21
01:26	RIDGE - Heyward, B. 2 yd pass from Gibbons, M. (Dun			7 - 21
	, , , , , , , , , , , , , , , , , , , ,	, ,		

Play-by-Play Summary (3rd quarter) Oak Ridge vs Summit (Dec 4, 2020 at Cookeville, Tenn.)

Start of 3rd quarter, clock 12:00.

2-8 Summit 49 SUMI	MIT ball on SUMMIT40.
--------------------	-----------------------

Crane, Ryan kickoff 52 yards to the RIDGE8, Heyward, Jaylen return 0 yards to the RIDGE8.

OAK RIDGE drive start at 11:56.

- 1-10 Ridge 08 Jackson, K. rush for no gain to the RIDGE8 (Wade, Keaton).
- 2-10 Ridge 08 Jackson, K. rush for 8 yards to the RIDGE16 (Wells, Gavin).
- 3-2 Ridge 16 Gibbons, M. pass complete to Turner, Preston for 6 yards to the RIDGE22, 1ST DOWN RIDGE P4 (Werts, Konata).
- 1-10 Ridge 22 Gibbons, M. pass incomplete to Heyward, B..
- 2-10 Ridge 22 Gibbons, M. pass complete to Heyward, B. for 23 yards to the RIDGE45 (Werts, Konata),
- PENALTY RIDGE ineligible downfield on pass (Hill, Robert) 5 yards to the RIDGE17, NO PLAY.
- 2-15 Ridge 17 Gibbons, M. rush for 2 yards to the RIDGE19 (Turner, Jacob).
- 3-13 Ridge 19 Gibbons, M. pass incomplete to Turner, Preston.
- 4-13 Ridge 19 Berven, Jacob punt 28 yards to the RIDGE47, out-of-bounds.

6 plays, 11 yards, 3:26

SUMMIT drive start at 08:30.

- 1-10 Ridge 47 Wade, Destin rush for 3 yards to the RIDGE44 (Berven, Jacob).
- 2-7 Ridge 44 Dippold, John rush for 1 yard to the RIDGE43 (Heyward, B.).
- 3-6 Ridge 43 Pierce, Brady rush for loss of 6 yards to the RIDGE49, fumble by Pierce, Brady recovered by RIDGE Adams, Cole at RIDGE49, Adams, Cole for 3 yards to the SUMMIT48.

3 plays, minus 2 yards, 1:26

R5

Р6

Ρ7

OAK RIDGE drive start at 07:04, RIDGE ball on SUMMIT48.

- 1-10 Summit 48 Gibbons, M. pass incomplete to Stewart, J..
- 2-10 Summit 48 Jackson, K. rush for 12 yards to the SUMMIT36, 1ST DOWN RIDGE (Byrd, Aden).
- 1-10 Summit 36 Gibbons, M. pass incomplete to Heyward, B..
- 2-10 Summit 36 Jackson, K. rush for 7 yards to the SUMMIT29 (Wade, Keaton).
- 3-3 Summit 29 Gibbons, M. pass complete to Taylor, Jubrice for 5 yards to the SUMMIT24, 1ST DOWN RIDGE (Byrd, Aden).

Sideline warning - Oak Ridge

- 1-10 Summit 24 Gibbons, M. pass incomplete to Taylor, Jubrice.
- 2-10 Summit 24 Gibbons, M. pass incomplete to Turner, Preston.
- 3-10 Summit 24 Gibbons, M. rush for loss of 4 yards to the SUMMIT28 (Hunter, Tre).
- 4-14 Summit 28 Gibbons, M. pass incomplete to Turner, Preston.

9 plays, 20 yards, 2:39

SUMMIT drive start at 04:25.

- 1-10 Summit 28 Wade, Destin pass complete to Jolley, Caleb for 7 yards to the SUMMIT35, out-of-bounds (Heyward, B.; Turner, Preston), PENALTY SUMMIT IS (Switzer, Zack) 5 yards to the SUMMIT23, NO PLAY.
- 1-15 Summit 23 Dippold, John rush for loss of 2 yards to the SUMMIT21 (Eleam, Jaeden), PENALTY RIDGE illegal block (Eleam, Jaeden) 15 yards to the SUMMIT36.
- 1-2 Summit 36 1st and 2.
- 1-2 Summit 36 Wade, Destin pass incomplete to King, Brandon (Hirsch, Ky).
- 2-2 Summit 36 Dippold, John rush for 4 yards to the SUMMIT40, 1ST DOWN SUMMIT (Eleam, Jaeden; Berven, R12 Jacob).
- 1-10 Summit 40 Wade, Destin pass incomplete to King, Brandon, QB hurry by Eleam, Jaeden.
- 2-10 Summit 40 Wade, Destin pass complete to Pierce, Brady for 32 yards to the RIDGE28, 1ST DOWN SUMMIT P13 (Heyward, B.).
- 1-10 Ridge 28 Dippold, John rush for 1 yard to the RIDGE27 (Heyward, B.).
- 2-9 Ridge 27 Dippold, John rush for 2 yards to the RIDGE25 (Adams, Jaxon).
- 3-7 Ridge 25 Wade, Destin pass complete to Jolley, Caleb for 25 yards to the RIDGEO, clock 01:29,
- PENALTY SUMMIT illegal motion (Switzer, Zack) 5 yards to the RIDGE30, NO PLAY.
- 3-12 Ridge 30 Wade, Destin rush for 9 yards to the RIDGE21 (Adams, Jaxon), PENALTY SUMMIT illegal shift (Switzer, Zack) 5 yards to the RIDGE35, NO PLAY.
- 3-17 Ridge 35 Wade, Destin pass incomplete to King, Brandon.
- 4-17 Ridge 35 PENALTY SUMMIT delay of game 5 yards to the RIDGE40.
- 4-22 Ridge 40 Pierce, Brady punt 37 yards to the RIDGE3, out-of-bounds.

8 plays, 32 yards, 3:41

OAK RIDGE drive start at 00:44.

- 1-10 Ridge 03 Jackson, K. rush for no gain to the RIDGE3 (Wade, Keaton).
- 2-10 Ridge 03 Gibbons, M. pass complete to Heyward, Jaylen for 10 yards to the RIDGE13, 1ST DOWN RIDGE (Pierce, Brady; Turner, Jacob).

END OF 3rd QUARTER: Summit 21, Oak Ridge 7

		Time		1st D	owns	5	Conver	sions			
Quarter Summary	Score	Poss	R	Р	Χ	Т	3rd	4th	Rushing	Passing	Penalties
Oak Ridge	0	06:49	1	3	0	4	2-4	0-1	7-25	3-10-0-21	2-20
Summit	0	05:07	1	1	0	2	0-2	0-0	7-3	1-4-0-32	4-20

Quickie Statistics (3rd quarter) Oak Ridge vs Summit (Dec 4, 2020 at Cookeville, Tenn.)

Score

FIRST DOWNS

RUSHES-YARDS (NET)

TOTAL OFFENSE PLAYS-YARDS

PASSING YDS (NET)

Passes Att-Comp-Int

Fumble Returns-Yards

Kickoff Returns-Yards

Punt Returns-Yards

RIDGE

15-39

23-10-0

38-107

7

7

68

1-3

0-0

4-74

SUMMIT

31-160

10-7-0

41-295

21

13

135

0-0

1-1

2-16

	Kickon Returns-Yarus	4-74	2-16	
	Interception Returns-Yards	0-0	0-0	
	Punts (Number-Avg)	4-28.8	3-33.0	
	Fumbles-Lost	0-0	2-1	
	Penalties-Yards	6-44	13-94	
	Possession Time	15:44	20:12	
	Third-Down Conversions	3 of 9	3 of 7	
	Fourth-Down Conversions	1 of 2	0 of 0	
Oak Ridge		Summit		
Rushing	No. Gain Loss Net TD Lg Avg	Rushing	No. Gain Loss Net	TD Lg Avg
Jackson, K.	11 41 0 41 0 12 3.7	Wade, Destin	11 93 8 85	2 36 7.7
Gibbons, M.	4 5 7 -2 0 3 -0.5	King, Brandon	10 57 5 52	0 17 5.2
		Pierce, Brady	3 30 6 24	0 25 8.0
		Dippold, John	6 8 4 4	0 4 0.7
Passing	C-A-I Yds TD Long Sack	Passing		Long Sack
Gibbons, M.	10-23-0 68 1 14 0	Wade, Destin	7-10-0 135 1	38 1
Receiving	No. Yards TD Long	Receiving	No. Yards TD L	.ong
Heyward, B.	4 26 1 11	Pierce, Brady	3 88 1	38
Turner, Preston	3 24 0 14	King, Brandon	3 33 0	19
Heyward, Jaylen	1 10 0 10	Jolley, Caleb	1 14 0	14
Taylor, Jubrice	1 5 0 5	Joney, Caleb	1 14 0	17
rayior, subrice	1 3 0 3			
Punting	No. Yds Avg Long In20 TB	Punting	No. Yds Avg Lor	ng In20 TB
Berven, Jacob	3 89 29.7 35 0 0	Pierce, Brady		37 1 0
Turner, Preston	1 26 26.0 26 0 0			
,				
Punt Returns	No. Yards TD Long	Punt Returns	No. Yards TD L	ong
		Pierce, Brady	1 1 0	1
Kick Returns	No. Yards TD Long	Kick Returns	No. Yards TD L	ong
Heyward, Jaylen	No. Yards TD Long 4 74 0 32	Switzer, Zack	1 4 0	4
neywaru, Jaylen	4 74 0 32	Dippold, John	1 12 0	12
		ырроіа, зогіп	1 12 0	12
Tackles	UA-A Total Sacks TFL	Tackles	UA-A Total Sacks	s TFL
Berven, Jacob	7-2 8.0 0.0 1.5	Wade, Keaton	5-1 5.5 0.0	
Eleam, Jaeden	6-2 7.0 1.0 3.0	Hunter, Tre	5-0 5.0 0.0	
Adams, Cole	4-4 6.0 0.0 0.0	Reed, Maddox	2-2 3.0 0.0	
Heyward, B.	3-0 3.0 0.0 0.0	Turner, Jacob	2-2 3.0 0.0	0.0
Qtr Time	Scoring Play			V-H
1st 07:57	SUMMIT - Wade, Destin 2 yd run (Crane	e. Rvan kick). 9-72	4:12	0 - 7
04:27	SUMMIT - Pierce, Brady 18 yd pass from Wade, Destin			0 - 14
2nd 05:48	SUMMIT - Wade, Destin 3 yd run (Crane			0 - 21
01:26	RIDGE - Heyward, B. 2 yd pass from Gibbons, M. (Dun			7 - 21

Play-by-Play Summary (4th quarter) Oak Ridge vs Summit (Dec 4, 2020 at Cookeville, Tenn.)

1-10 Ridge 13	Start of 4th quarter, clock 12:00.	
1-10 Ridge 13	Gibbons, M. pass incomplete to Stewart, J. (Wade, Keaton).	
2-10 Ridge 13 3-9 Ridge 14	Jackson, K. rush for 1 yard to the RIDGE14 (Wade, Keaton; Reed, Maddox). Gibbons, M. pass intercepted by Pierce, Brady at the RIDGE29, Pierce, Brady return 29	
3-9 Riuge 14	yards to the RIDGEO, TOUCHDOWN, clock 11:01.	
	5 plays, 11 yards, 1:43	
1-G Ridge 0	, , ,	
	Summit 28, Oak Ridge 7	
<u> </u>	Crane, Ryan kickoff 45 yards to the RIDGE15, Taylor, Jubrice return 17 yards to the	
	RIDGE32 (King, Brandon).	
OAK RIDGE drive s		
1-10 Ridge 32	Jackson, K. rush for no gain to the RIDGE32 (Turner, Jacob).	
2-10 Ridge 32	Gibbons, M. pass complete to Heyward, Jaylen for 5 yards to the RIDGE37 (Brimeyer, Jesse; Pierce, Brady).	
3-5 Ridge 37	Gibbons, M. pass complete to Heyward, Jaylen for 17 yards to the SUMMIT46, 1ST DOWN RIDGE	P8
3-3 Mage 37	(Wells, Gavin; Byrd, Aden).	10
1-10 Summit 46		
2-10 Summit 46		P9
	(Werts, Konata; Pierce, Brady).	
1-10 Summit 21	Gibbons, M. pass incomplete to Heyward, Jaylen.	
2-10 Summit 21	Gibbons, M. pass complete to Heyward, Jaylen for 1 yard to the SUMMIT20 (Pierce, Brady).	
3-9 Summit 20	Gibbons, M. sacked for loss of 9 yards to the SUMMIT29 (Reed, Maddox), PENALTY RIDGE	
4 22 Cumamait 24	intentional grounding (Gibbons, M.) 5 yards to the SUMMIT34.	
4-23 Summit 34 4-23 Summit 34	4th and 23. Timeout Summit, clock 07:44.	
4-23 Summit 34		
+ 25 Summit 5+	interference (Werts, Konata) 15 yards to the SUMMIT19, NO PLAY.	
4-8 Summit 19		
	9 plays, 49 yards, 3:22	
SUMMIT drive star		
	19 King, Brandon rush for 3 yards to the SUMMIT22 (Hirsch, Ky; Berven, Jacob).	
2-7 Summit		D1.4
3-3 Summit	: 26 Wade, Destin rush for 3 yards to the SUMMIT29, 1ST DOWN SUMMIT (Kelley, Brian; Boone, Izaiah).	R14
1-10 Summit	·	
1 10 Garmin	off-setting, PENALTY SUMMIT personal foul off-setting.	
2-6 Summit		
2-11 Summit		
3-9 Summit		
3-14 Summit		
4-13 Summit	, 31	
OAK DIDCE deluce o	6 plays, 7 yards, 3:57	
OAK RIDGE drive s 1-10 Ridge 48	Gibbons, M. pass incomplete to Stewart, J., QB hurry by Reed, Maddox.	
2-10 Ridge 48	Jackson, K. rush for 1 yard to the RIDGE49 (Pierce, Brady), PENALTY RIDGE holding	
2 TO Mage 40	(Dallas, Nick) 10 yards to the RIDGE39.	
2-19 Ridge 39	2nd and 19.	
2-19 Ridge 39	Gibbons, M. pass complete to Heyward, Jaylen for 5 yards to the RIDGE44 (Byrd, Aden).	
3-14 Ridge 44	Gibbons, M. sacked for loss of 8 yards to the RIDGE36 (Wade, Keaton).	
4-22 Ridge 36	PENALTY RIDGE delay of game 5 yards to the RIDGE31.	
4-27 Ridge 31	Turner, Preston rush for no gain to the RIDGE31 (Wells, Gavin), PENALTY RIDGE holding	
	declined. 5 plays, minus 17 yards, 2:11	
SUMMIT drive star	, y .	
1-10 Ridge 3		
	Dippold, John recovered by SUMMIT Jewell, Sam at RIDGE38.	
2-17 Ridge 3	8 TEAM rush for loss of 1 yard to the RIDGE39.	
	End of game, clock 00:00.	
	2 plays, minus 8 yards, 1:25 FINAL SCORE: Summit 28, Oak Ridge 7	
	ELMAL OF ORE, OHIGHT AS CISK BLUGG I	

FINAL SCORE: Summit 28, Oak Ridge 7

Time 1st Downs Conversions Quarter Summary Poss Rushing Passing Penalties Oak Ridge 2 0 06:32 0 0 2 1-4 0-2 6-(-15) 5-11-1-53 3-20 Summit 7 05:22 1-2 0-0 8-9 0-0-0-0 3-25

Quickie Statistics (4th quarter) Oak Ridge vs Summit (Dec 4, 2020 at Cookeville, Tenn.)

Score

FIRST DOWNS

RUSHES-YARDS (NET)

TOTAL OFFENSE PLAYS-YARDS

PASSING YDS (NET)

Passes Att-Comp-Int

Fumble Returns-Yards

Kickoff Returns-Yards

Punt Returns-Yards

RIDGE

21-24

34-15-1

55-145

121

1-3

0-0

5-91

7 9 SUMMIT

28

14 39-169

135

1-1

2-16

10-7-0

49-304 0-0

	Kickoff Returns-yards	5-91	2-16	
	Interception Returns-Yards	0-0	1-29	
	Punts (Number-Avg)	4-28.8	4-31.2	
	Fumbles-Lost	0-0	3-1	
	Penalties-Yards	9-64	16-119	
	Possession Time	22:16	25:34	
	Third-Down Conversions	4 of 13	4 of 9	
	Fourth-Down Conversions	1 of 4	0 of 0	
Oak Ridge		Summit		
· ·	N. O. I. N. I. TD. I. A.			
Rushing	No. Gain Loss Net TD Lg Avg	Rushing	No. Gain Loss Net TD Lg Av	
Jackson, K.	14 43 0 43 0 12 3.1	Wade, Destin		.6
Turner, Preston	1 0 0 0 0 0 0.0 6 5 24 -19 0 3 -3.2	King, Brandon		.7
Gibbons, M.	6 5 24 -19 0 3 -3.2	Pierce, Brady		.0
		TEAM	1 0 1 -1 0 0 -1	.0
Passing	C-A-I Yds TD Long Sack	Passing	C-A-I Yds TD Long Sad	<u>:k</u>
Gibbons, M.	15-34-1 121 1 25 2	Wade, Destin	7-10-0 135 1 38	1
Receiving	No. Yards TD Long	Receiving	No. Yards TD Long	
Heyward, Jaylen	5 38 0 17	Pierce, Brady	3 88 1 38	
Heyward, B.	4 26 1 11	King, Brandon	3 33 0 19	
Turner, Preston	3 24 0 14	Jolley, Caleb	1 14 0 14	
Stewart, J.	1 25 0 25	55.15j		
Punting	No. Yds Avg Long In20 TB	Punting	No. Yds Avg Long In20	ТВ
				$\overline{}$
Berven, Jacob	3 89 29.7 35 0 0	Pierce, Brady	4 125 31.2 37 1	U
Turner, Preston	1 26 26.0 26 0 0	Pierce, Brady	4 125 31.2 37 1	U
Turner, Preston	1 26 26.0 26 0 0	J		U
		Punt Returns	4 125 31.2 37 1 No. Yards TD Long	U
Turner, Preston	1 26 26.0 26 0 0	J		U
Turner, Preston Punt Returns	1 26 26.0 26 0 0 No. Yards TD Long	Punt Returns Pierce, Brady	No. Yards TD Long 1 1 0 1	U
Turner, Preston	1 26 26.0 26 0 0 No. Yards TD Long	Punt Returns	No. Yards TD Long 1 1 0 1	U
Turner, Preston Punt Returns Kick Returns	1 26 26.0 26 0 0 No. Yards TD Long No. Yards TD Long	Punt Returns Pierce, Brady Kick Returns	No. Yards TD Long 1 1 0 1 No. Yards TD Long	U
Turner, Preston Punt Returns Kick Returns Heyward, Jaylen Taylor, Jubrice	1 26 26.0 26 0 0 No. Yards TD Long No. Yards TD Long 4 74 0 32 1 17 0 17	Punt Returns Pierce, Brady Kick Returns Dippold, John Switzer, Zack	No. Yards TD Long 1 1 0 1 No. Yards TD Long 1 12 0 12 1 4 0 4	O
Turner, Preston Punt Returns Kick Returns Heyward, Jaylen Taylor, Jubrice Tackles	1 26 26.0 26 0 0 No. Yards TD Long No. Yards TD Long 4 74 0 32 1 17 0 17 UA-A Total Sacks TFL	Punt Returns Pierce, Brady Kick Returns Dippold, John Switzer, Zack Tackles	No. Yards TD Long 1 1 0 1 No. Yards TD Long 1 12 0 12 1 4 0 4 UA-A Total Sacks TFL	U
Turner, Preston Punt Returns Kick Returns Heyward, Jaylen Taylor, Jubrice Tackles Berven, Jacob	1 26 26.0 26 0 0 No. Yards TD Long No. Yards TD Long 4 74 0 32 1 17 0 17 UA-A Total Sacks TFL 8-3 9.5 0.0 1.5	Punt Returns Pierce, Brady Kick Returns Dippold, John Switzer, Zack Tackles Wade, Keaton	No. Yards TD Long 1 1 0 1 No. Yards TD Long 1 12 0 12 1 4 0 4 UA-A Total Sacks TFL 6-2 7.0 1.0 1.0	U
Turner, Preston Punt Returns Kick Returns Heyward, Jaylen Taylor, Jubrice Tackles Berven, Jacob Eleam, Jaeden	1 26 26.0 26 0 0 No. Yards TD Long No. Yards TD Long 4 74 0 32 1 17 0 17 UA-A Total Sacks TFL 8-3 9.5 0.0 1.5 7-2 8.0 1.0 3.0	Punt Returns Pierce, Brady Kick Returns Dippold, John Switzer, Zack Tackles Wade, Keaton Pierce, Brady	No. Yards TD Long 1 1 0 1 No. Yards TD Long 1 12 0 12 1 4 0 4 UA-A Total Sacks TFL 6-2 7.0 1.0 1.0 3-6 6.0 0.0 0.0	U
Turner, Preston Punt Returns Kick Returns Heyward, Jaylen Taylor, Jubrice Tackles Berven, Jacob Eleam, Jaeden Adams, Cole	1 26 26.0 26 0 0 No. Yards TD Long No. Yards TD Long 4 74 0 32 1 17 0 17 UA-A Total Sacks TFL 8-3 9.5 0.0 1.5 7-2 8.0 1.0 3.0 6-4 8.0 0.0 0.0	Punt Returns Pierce, Brady Kick Returns Dippold, John Switzer, Zack Tackles Wade, Keaton Pierce, Brady Hunter, Tre	No. Yards TD Long 1 1 0 1 No. Yards TD Long 1 12 0 12 1 4 0 4 UA-A Total Sacks TFL 6-2 7.0 1.0 1.0 3-6 6.0 0.0 0.0 5-0 5.0 0.0 2.0	O
Turner, Preston Punt Returns Kick Returns Heyward, Jaylen Taylor, Jubrice Tackles Berven, Jacob Eleam, Jaeden	1 26 26.0 26 0 0 No. Yards TD Long No. Yards TD Long 4 74 0 32 1 17 0 17 UA-A Total Sacks TFL 8-3 9.5 0.0 1.5 7-2 8.0 1.0 3.0	Punt Returns Pierce, Brady Kick Returns Dippold, John Switzer, Zack Tackles Wade, Keaton Pierce, Brady	No. Yards TD Long 1 1 0 1 No. Yards TD Long 1 12 0 12 1 4 0 4 UA-A Total Sacks TFL 6-2 7.0 1.0 1.0 3-6 6.0 0.0 0.0	O
Turner, Preston Punt Returns Kick Returns Heyward, Jaylen Taylor, Jubrice Tackles Berven, Jacob Eleam, Jaeden Adams, Cole	No. Yards TD Long No. Yards TD Long 4 74 0 32 1 17 0 17 UA-A Total Sacks TFL 8-3 9.5 0.0 1.5 7-2 8.0 1.0 3.0 6-4 8.0 0.0 0.0 3-0 3.0 0.0 0.0 Scoring Play	Punt Returns Pierce, Brady Kick Returns Dippold, John Switzer, Zack Tackles Wade, Keaton Pierce, Brady Hunter, Tre Reed, Maddox	No. Yards TD Long 1 1 0 1 No. Yards TD Long 1 12 0 12 1 4 0 4 UA-A Total Sacks TFL 6-2 7.0 1.0 1.0 3-6 6.0 0.0 0.0 5-0 5.0 0.0 2.0 3-3 4.5 1.0 1.0 V-H	_
Turner, Preston Punt Returns Kick Returns Heyward, Jaylen Taylor, Jubrice Tackles Berven, Jacob Eleam, Jaeden Adams, Cole Heyward, B. Otr Time 1st 07:57	No. Yards TD Long No. Yards TD Long 4 74 0 32 1 17 0 17 UA-A Total Sacks TFL 8-3 9.5 0.0 1.5 7-2 8.0 1.0 3.0 6-4 8.0 0.0 0.0 3-0 3.0 0.0 0.0 Scoring Play SUMMIT - Wade, Destin 2 yd run (Crane	Punt Returns Pierce, Brady Kick Returns Dippold, John Switzer, Zack Tackles Wade, Keaton Pierce, Brady Hunter, Tre Reed, Maddox	No. Yards TD Long 1 1 0 1 No. Yards TD Long 1 12 0 12 1 4 0 4 UA-A Total Sacks TFL 6-2 7.0 1.0 1.0 3-6 6.0 0.0 0.0 5-0 5.0 0.0 2.0 3-3 4.5 1.0 1.0 4:12 0 - 7	_
Turner, Preston Punt Returns Kick Returns Heyward, Jaylen Taylor, Jubrice Tackles Berven, Jacob Eleam, Jaeden Adams, Cole Heyward, B. Otr Time	No. Yards TD Long No. Yards TD Long 4 74 0 32 1 17 0 17 UA-A Total Sacks TFL 8-3 9.5 0.0 1.5 7-2 8.0 1.0 3.0 6-4 8.0 0.0 0.0 3-0 3.0 0.0 0.0 Scoring Play SUMMIT - Wade, Destin 2 yd run (Crane SUMMIT - Pierce, Brady 18 yd pass from Wade, Destin	Punt Returns Pierce, Brady Kick Returns Dippold, John Switzer, Zack Tackles Wade, Keaton Pierce, Brady Hunter, Tre Reed, Maddox e, Ryan kick), 9-72 4 (Crane, Ryan kick), 5-64 1:	No. Yards TD Long 1 1 0 1 No. Yards TD Long 1 12 0 12 1 4 0 4 UA-A Total Sacks TFL 6-2 7.0 1.0 1.0 3-6 6.0 0.0 0.0 5-0 5.0 0.0 2.0 3-3 4.5 1.0 1.0 4:12 0 - 7 7 45 0 - 14 0 - 14	_
Turner, Preston Punt Returns Kick Returns Heyward, Jaylen Taylor, Jubrice Tackles Berven, Jacob Eleam, Jaeden Adams, Cole Heyward, B. Otr Time 1st 07:57 04:27 2nd 05:48	No. Yards TD Long No. Yards TD Long 4 74 0 32 1 17 0 17 UA-A Total Sacks TFL 8-3 9.5 0.0 1.5 7-2 8.0 1.0 3.0 6-4 8.0 0.0 0.0 3-0 3.0 0.0 0.0 Scoring Play SUMMIT - Wade, Destin 2 yd run (Crane SUMMIT - Pierce, Brady 18 yd pass from Wade, Destin SUMMIT - Wade, Destin 3 yd run (Crane Crane Cran	Punt Returns Pierce, Brady Kick Returns Dippold, John Switzer, Zack Tackles Wade, Keaton Pierce, Brady Hunter, Tre Reed, Maddox e, Ryan kick), 9-72 4 (Crane, Ryan kick), 5-64 1:	No. Yards TD Long 1 1 0 1 No. Yards TD Long 1 12 0 12 1 4 0 4 UA-A Total Sacks TFL 6-2 7.0 1.0 1.0 3-6 6.0 0.0 0.0 5-0 5.0 0.0 2.0 3-3 4.5 1.0 1.0 4:12 0 - 7 7 45 0 - 14 0 - 21 3:37 0 - 21 0 - 21	_
Turner, Preston Punt Returns Kick Returns Heyward, Jaylen Taylor, Jubrice Tackles Berven, Jacob Eleam, Jaeden Adams, Cole Heyward, B. Otr Time 1st 07:57 04:27	No. Yards TD Long No. Yards TD Long 4 74 0 32 1 17 0 17 UA-A Total Sacks TFL 8-3 9.5 0.0 1.5 7-2 8.0 1.0 3.0 6-4 8.0 0.0 0.0 3-0 3.0 0.0 0.0 Scoring Play SUMMIT - Wade, Destin 2 yd run (Crane SUMMIT - Pierce, Brady 18 yd pass from Wade, Destin SUMMIT - Wade, Destin 3 yd run (Crane RIDGE - Heyward, B. 2 yd pass from Gibbons, M. (Dun	Punt Returns Pierce, Brady Kick Returns Dippold, John Switzer, Zack Tackles Wade, Keaton Pierce, Brady Hunter, Tre Reed, Maddox e, Ryan kick), 9-72 4 (Crane, Ryan kick), 5-64 1: ham, Tyler kick), 11-61 4:24	No. Yards TD Long 1 1 0 1 No. Yards TD Long 1 12 0 12 1 4 0 4 UA-A Total Sacks TFL 6-2 7.0 1.0 1.0 3-6 6.0 0.0 0.0 5-0 5.0 0.0 2.0 3-3 4.5 1.0 1.0 4:12 0 - 7 7 7 45 0 - 14 0 - 21 3:37 0 - 21 7 - 21	_
Turner, Preston Punt Returns Kick Returns Heyward, Jaylen Taylor, Jubrice Tackles Berven, Jacob Eleam, Jaeden Adams, Cole Heyward, B. Otr Time 1st 07:57 04:27 2nd 05:48	No. Yards TD Long No. Yards TD Long 4 74 0 32 1 17 0 17 UA-A Total Sacks TFL 8-3 9.5 0.0 1.5 7-2 8.0 1.0 3.0 6-4 8.0 0.0 0.0 3-0 3.0 0.0 0.0 Scoring Play SUMMIT - Wade, Destin 2 yd run (Crane SUMMIT - Pierce, Brady 18 yd pass from Wade, Destin SUMMIT - Wade, Destin 3 yd run (Crane Crane Cran	Punt Returns Pierce, Brady Kick Returns Dippold, John Switzer, Zack Tackles Wade, Keaton Pierce, Brady Hunter, Tre Reed, Maddox e, Ryan kick), 9-72 4 (Crane, Ryan kick), 5-64 1: ham, Tyler kick), 11-61 4:24	No. Yards TD Long 1 1 0 1 No. Yards TD Long 1 12 0 12 1 4 0 4 UA-A Total Sacks TFL 6-2 7.0 1.0 1.0 3-6 6.0 0.0 0.0 5-0 5.0 0.0 2.0 3-3 4.5 1.0 1.0 4:12 0 - 7 7 7 45 0 - 14 0 - 21 3:37 0 - 21 7 - 21	_

Quickie Statistics (Final) Oak Ridge vs Summit (Dec 4, 2020 at Cookeville, Tenn.)

Score

FIRST DOWNS

RUSHES-YARDS (NET)

TOTAL OFFENSE PLAYS-YARDS

PASSING YDS (NET)

Passes Att-Comp-Int

Fumble Returns-Yards

Kickoff Returns-Yards

Punt Returns-Yards

RIDGE

21-24

34-15-1

55-145

121

1-3

0-0

5-91

7

9

SUMMIT

39-169

10-7-0

49-304

28

14

135

0-0

1-1

2-16

	Interception Returns-Yards Punts (Number-Avg) Fumbles-Lost Penalties-Yards Possession Time Third-Down Conversions Fourth-Down Conversions Red-Zone Scores-Chances	0-0 4-28.8 0-0 9-64 22:41 4 of 13 1 of 4 1-2	1-29 4-31.2 3-1 16-119 25:19 4 of 9 0 of 0 3-3	
Oak Ridge		Summit		
Rushing Jackson, K. Turner, Preston Gibbons, M.	No. Gain Loss Net TD Lg Avg 14 43 0 43 0 12 3.1 1 0 0 0 0 0 0 0.0 6 5 24 -19 0 3 -3.2	Rushing Wade, Destin King, Brandon Pierce, Brady TEAM	No. Gain Loss Net T 14 101 8 93 13 66 5 61 3 30 6 24 1 0 1 -1	D Lg Avg 2 36 6.6 0 17 4.7 0 25 8.0 0 0 -1.0
Passing Gibbons, M.	C-A-I Yds TD Long Sack 15-34-1 121 1 25 2	<u>Passing</u> Wade, Destin	C-A-I Yds TD 7-10-0 135 1	Long Sack 38 1
Receiving Heyward, Jaylen Heyward, B. Turner, Preston Stewart, J.	No. Yards TD Long 5 38 0 17 4 26 1 11 3 24 0 14 1 25 0 25	Receiving Pierce, Brady King, Brandon Jolley, Caleb	No. Yards TD Lo 3 88 1 3 33 0 1 14 0	o <u>ng</u> 38 19 14
Punting Berven, Jacob Turner, Preston	No. Yds Avg Long In20 TB 3 89 29.7 35 0 0 1 26 26.0 26 0 0	Punting Pierce, Brady	No. Yds Avg Long 4 125 31.2 3	
Punt Returns	No. Yards TD Long	Punt Returns Pierce, Brady	No. Yards TD Lo	<u>ng</u> 1
Kick Returns Heyward, Jaylen Taylor, Jubrice	No. Yards TD Long 4 74 0 32 1 17 0 17	Kick Returns Dippold, John Switzer, Zack	No. Yards TD Lo 1 12 0 1 4 0	<u>ng</u> 12 4
Tackles Berven, Jacob Eleam, Jaeden Adams, Cole Heyward, B.	UA-A Total Sacks TFL 8-3 9.5 0.0 1.5 7-2 8.0 1.0 3.0 6-4 8.0 0.0 0.0 3-0 3.0 0.0 0.0	Tackles Wade, Keaton Pierce, Brady Hunter, Tre Reed, Maddox	UA-ATotalSacks6-27.01.03-66.00.05-05.00.03-34.51.0	TFL 1.0 0.0 2.0 1.0
Otr Time 1st 07:57	Scoring Play SUMMIT - Wade, Destin 2 yd run (Crane SUMMIT - Pierce, Brady 18 yd pass from Wade, Destin SUMMIT - Wade, Destin 3 yd run (Crane RIDGE - Heyward, B. 2 yd pass from Gibbons, M. (Dun SUMMIT - Pierce, Brady 29 yd intercept	ı (Crane, Ryan kick), 5-64 1:3 ∈, Ryan kick), 7-61 3 ham, Tyler kick), 11-61 4:16	37 3: 31	V-H 0 - 7 0 - 14 0 - 21 7 - 21 7 - 28

November 8 - December 6, 2019





Notes:

All times are local time. In the first and second rounds the higher seeded team shall be the host school. In the third round and semifinals in odd-numbered years the top team in each bracket shall be the host team. If two teams from the same region meet in the third round, the team seeded higher in the region standings shall host.

Scoring Summary (Final) Summit vs Knox Central (Dec. 6, 2019 at Cookeville, Tenn.)

Summit (10-3) vs. Knox Central (12-2)

Date: Dec. 6, 2019 • Site: Cookeville, Tenn. • Stadium: Tucker Stadium

Attendance:

Score by Quarters	1	2	3	4	Total
Summit	0	0	7	0	7
Knox Central	7	17	0	6	30

Qtr Time	Scoring Play	V-H
1st 04:52	KCENT - Osborne, I. 12 yd pass from Fawver, Dakota (Swislosky, J. kick), 9-66 3:55	0 - 7
2nd 10:12	KCENT - Merritts, J. 5 yd run (Swislosky, J. kick), 8-39 2:06	0 - 14
05:00	KCENT - Gaston, Braden 40 yd pass from Fawver, Dakota (Swislosky, J. kick), 5-80 1:42	0 - 21
00:00	KCENT - Swislosky, J. 35 yd field goal, 9-0 1:40	0 - 24
3rd 08:41	SUMMIT - Wade, Destin 1 yd run (Mooney, Elijah kick), 10-80 3:19	7 - 24
4th 06:03	KCENT - Merritts, J. 8 yd run (Swislosky, J. kick blockd), 4-19 1:41	7 - 30

Kickoff time: 7:00 PM • End of Game: 9:35 PM • Total elapsed time: 2:35

Officials: Referee: Craig Phillips; Umpire: Robert Casteel; Linesman: Grant Farmer; Line judge: Chris Morrow; Back judge: Heath Hawkins; Field judge: Andrew Barr;

Side judge: Stacey Rymer;

Temperature: 48 deg. • Wind: WSW 2mph • Weather: cool and windy

Game MVP: Knox Central's Dakota Fawver

Team Statistics (Final) Summit vs Knox Central (Dec. 6, 2019 at Cookeville, Tenn.)

	SUMMIT	KCENT
FIRST DOWNS	12	19
Rushing	7	5
Passing	3	12
Penalty	2	2
NET YARDS RUSHING	132	37
Rushing Attempts	38	35
Average Per Rush	3.5	1.1
Rushing Touchdowns	1	2
Yards Gained Rushing	179	83
Yards Lost Rushing	47	46
NET YARDS PASSING	137	220
Completions-Attempts-Int	6-18-3	17-23-0
Average Per Attempt	7.6	9.6
Average Per Completion	22.8	12.9
Passing Touchdowns	0	2
TOTAL OFFENSE YARDS	269	257
Total offense plays	56	58
Average Gain Per Play	4.8	4.4
Fumbles: Number-Lost	1-1	0-0
Penalties: Number-Yards	4-41	9-61
PUNTS-YARDS	4-127	5-223
Average Yards Per Punt	31.8	44.6
Net Yards Per Punt	19.0	40.6
Inside 20	0	3
50+ Yards	0	2
Touchbacks	0	1
Fair catch	0	1
KICKOFFS-YARDS	2-101	5-269
Average Yards Per Kickoff	50.5	53.8
Net Yards Per Kickoff	26.0	37.6
Touchbacks	0	1
Fair Catch Yards	0	0
Punt returns: Number-Yards-TD	0-0-0	4-51-0
Average Per Return	0.0	12.8
Kickoff returns: Number-Yds-TD	4-61-0	2-49-0
Average Per Return	15.2	24.5
Interceptions: Number-Yds-TD	0-0-0	3-25-0
Fumble Returns: Number-Yds-TD	0-0-0	0-0-0
Miscellaneous Yards	0	0
Possession Time	24:10	23:50
1st Quarter	5:12	6:48
2nd Quarter	6:50	5:10
3rd Quarter	7:52	4:08
4th Quarter	4:16	7:44
Third-Down Conversions	5 of 14	4 of 10
Fourth-Down Conversions	2 of 3	1 of 1
Red-Zone Scores-Chances	1-3	4-4
Touchdowns	1-3	3-4
Field goals	0-3	1-4
Sacks By: Number-Yards	3-27	3-27
PAT Kicks	1-1	3-4
Field Goals	0-0	1-1
Points off turnovers	0	10

Individual Statistics (Final) Summit vs Knox Central (Dec. 6, 2019 at Cookeville, Tenn.)

Summit

Knox Central

Rushing Wade, Destin Wade, Keaton Cotton, J. Hunter, Tre Totals	No. Gain Loss Net TD Lg Avg 24 105 38 67 1 54 2.8 11 66 1 65 0 17 5.9 1 2 0 2 0 2 2.0 2 6 8 -2 0 6 -1.0 38 179 47 132 1 54 3.5	Rushing Merritts, J. Anderson, M. Gaston, Braden Fawver, Dakota TEAM Totals	No. Gain Loss Net TD Lg Avg 17 48 9 39 2 10 2.3 6 8 1 7 0 4 1.2 2 5 1 4 0 5 2.0 8 22 27 -5 0 6 -0.6 2 0 8 -8 0 0 -4.0 35 83 46 37 2 10 1.1
Passing Wade, Destin Lebel, Ashton Totals	C-A-I Yds TD Long Sack 5-17-3 127 0 64 3 1-1-0 10 0 10 0 6-18-3 137 0 64 3	Passing Fawver, Dakota Merritts, J. Totals	C-A-I Yds TD Long Sack 16-21-0 216 2 40 3 1-2-0 4 0 4 0 17-23-0 220 2 40 3
Receiving Odimegwu, G. Casey, John Wade, Keaton Wade, Destin Pierce, Andrew Totals	No. Yards TD Long 2 69 0 64 1 36 0 36 1 13 0 13 1 10 0 10 1 9 0 9 6 137 0 64	Receiving Osborne, I. Fortner, Liam Gaston, Braden Anderson, M. Merritts, J. Totals	No. Yards TD Long 7 75 1 13 4 43 0 16 3 53 1 40 2 28 0 16 1 21 0 21 17 220 2 40
Punting Pierce, Brady Pierce, Andrew Totals	No. Yds Avg Long In20 TB 3 99 33.0 36 0 0 1 28 28.0 28 0 0 4 127 31.8 36 0 0	Punting Bolton, Ryan Totals	No. Yds Avg Long In20 TB 5 223 44.6 62 3 1 5 223 44.6 62 3 1
Returns King, Brandon Totals	Punt Kickoff Intercept No Yds Lg No Yds Lg No Yds Lg 0 0 0 4 61 26 0 0 0 0 0 0 4 61 26 0 0 0	Returns Gaston, Braden Horton, Jadin Valentine, E. Osborne, I. Totals	Punt Kickoff Intercept No Yds Lg No Yds Lg No Yds Lg 3 45 19 1 18 18 1 0 0 0 1 6 6 0 0 0 0 1 20 20 20 0 0 0 0 1 31 31 0 0 0 0 4 51 19 2 49 31 3 25 20
Field goals	Qtr Time Dist Result	Field goals Swislosky, J.	QtrTimeDistResult2nd00:0035 yardsGood
Kickoffs Mooney, Elijah	No. Yards Avg TB OB 2 101 50.5 0 0	Kickoffs Cole, Dylan	No. Yards Avg TB OB 5 269 53.8 1 0
All-purpose Wade, Keaton Wade, Destin Odimegwu, G. King, Brandon	Run Rcv KR PR IR Total 65 13 0 0 0 78 67 10 0 0 0 77 0 69 0 0 0 69 0 0 61 0 0 61	All-purpose Gaston, Braden Osborne, I. Merritts, J. Fortner, Liam	Run Rcv KR PR IR Total 4 53 18 45 0 120 0 75 31 0 0 106 39 21 0 0 0 60 0 43 0 0 0 43

FUMBLES: Summit-Wade, Destin 1-1. Knox Central-None.

Defensive Statistics (Final) Summit vs Knox Central (Dec. 6, 2019 at Cookeville, Tenn.)

# Summit	Solo	Ast	Total	Sacks-Yds	TFL-Yds	FF	FR-Yds	Int-Yds	BrUp	Blks	QBH
2 Arnold, Kiston	7	6	10.0	-	3.0-5	-	-	-	-	-	-
13 Pierce, Brady	6	3	7.5	-	-	-	-	-	-	-	-
11 Herrud, Jaylen	4	4	6.0	-	0.5-2	-	-	-	-	-	-
7 Wade, Keaton	4	4	6.0	-	2.0-4	-	-	-	-	1	1
40 Brimeyer, Jesse	3	5	5.5	0.5-1	0.5-1	-	-	-	-	-	1
6 Werts, Konata	3	2	4.0	-	-	-	-	-	1	-	-
23 Odimegwu, G.	3	1	3.5	-	-	-	-	-	-	-	-
5 Lebel, Ashton	2	1	2.5	-	-	-	-	-	-	-	-
16 Bell, Hayden	1	3	2.5	1.5-19	2.0-19	-	-	-	-	-	1
12 Jolley, Caleb	2	0	2.0	1.0-7	1.0-7	-	-	-	-	-	1
20 Wells, Gavin	1	1	1.5	-	-	-	-	-	-	-	-
3 Casey, John	1	0	1.0	-	-	-	-	-	-	-	-
28 Cotton, J.	1	0	1.0	-	-	-	-	-	-	-	
Totals	38	30	53.0	3.0-27	9.0-38	0	0-0	0-0	1	1	4
# Knox Central	Solo	Ast	Total	Sacks-Yds	TFL-Yds	FF	FR-Yds	Int-Yds	BrUp	Blks	QBH
3 Valentine, E.	3	6	6.0	-	1.0-2	-	-	1-5	-	-	1
38 Adams, Mark	4	3	5.5	1.0-9	2.5-18	-	-	-	-	-	1
21 Anderson, M.	3	1	3.5	-	-	-	-	-	-	-	-
29 Fortner, Kalib	3	1	3.5	1.0-11	3.0-17	1	-	-	1	-	1
50 Huff, Isaiah	3	1	3.5	-	1.5-2	-	-	-	-	-	-
55 Bost, Tyler	2	3	3.5	-	0.5-0	-	-	-	-	-	1
7 Gaston, Braden	3	Ο	3.0	-	-	-	-	1-0	-	-	-
20 Williamson, C.	2	1	2.5	-	-	-	-	-	1	-	-
16 Horton, Jadin	2	1	2.5	-	-	-	-	1-20	-	-	-
54 Parker, Noah	2	1	2.5	1.0-7	1.0-7	-	-	-	-	-	-
6 Robinson, Malik	1	3	2.5	-	0.5-0	-	1-0	-	-	-	-
11 Merritts, J.	2	0	2.0	-	-	-	-	-	-	-	-
88 Randolph, Sean	0	1	0.5	-	-	-	-	-	-	-	-
34 Cranford, B.	0	1	0.5	-	-	-	-	-	-	-	-
10 Sharp, Eli	0	1	0.5	-	-	-	-	-	-	_	_
18 Osborne, I.	0	1	0.5	-	-	-	-	-	-	-	-
5 Scarborough, A.	0	1	0.5	-	-	-	-	-	-	-	_
Totals	30	26	43.0	3.0-27	10.0-46	1	1-0	3-25	2	0	4

Participation Report (Final) Summit vs Knox Central (Dec. 6, 2019 at Cookeville, Tenn.)

Summit: 1-Wade, Destin, 2-Arnold, Kiston, 3-Casey, John, 4-Hunter, Tre, 5-Lebel, Ashton, 6-Werts, Konata, 7-Wade, Keaton, 10-King, Brandon, 11-Herrud, Jaylen, 12-Jolley, Caleb, 13-Pierce, Brady, 15-Mooney, Elijah, 16-Bell, Hayden, 17-Pierce, Andrew, 20-Wells, Gavin, 23-Odimegwu, G., 28-Cotton, J., 40-Brimeyer, Jesse.

Knox Central: 2-Fawver, Dakota, 3-Valentine, E., 5-Scarborough, A., 6-Robinson, Malik, 7-Gaston, Braden, 8-Bolton, Ryan, 10-Sharp, Eli, 11-Merritts, J., 16-Horton, Jadin, 17-Fortner, Liam, 18-Osborne, I., 19-Swislosky, J., 20-Williamson, C., 21-Anderson, M., 28-Cole, Dylan, 29-Fortner, Kalib, 34-Cranford, B., 38-Adams, Mark, 50-Huff, Isaiah, 54-Parker, Noah, 55-Bost, Tyler, 88-Randolph, Sean.

Drive Chart (By Team) (Final) Summit vs Knox Central (Dec. 6, 2019 at Cookeville, Tenn.)

			Drive S	tarted		Drive	e Ended	Consumed	
Team	Qtr	Spot	Time	Obtained	Spot	Time	How lost	PI - Yds	TOP
SUMMIT	1st	S30	11:09	Punt	K47	08:47	Punt	4 - 23	2:22
SUMMIT		S20	04:52	Kickoff	S29	04:02	Interception	2 - 9	0:50
SUMMIT		S14	02:18	Punt	S19	00:18	Punt	3 - 5	2:00
SUMMIT	2nd	S18	10:12	Kickoff	K08	06:42	Interception	9 - 74	3:30 .
SUMMIT		S23	05:00	Kickoff	K37	01:40	Fumble	10 - 40	3:20
SUMMIT	3rd	S20	12:00	Kickoff	S20	12:00	Possession	0 - 0	0:00
SUMMIT		S20	12:00	Possession	K00	08:41	*TOUCHDOWN	10 - 80	3:19.
SUMMIT		S20	04:33	Punt	K06	11:48	Downs	11 - 74	4:45.
SUMMIT	4th	S18	09:30	Punt	S02	07:44	Punt	3 - (16)	1:46
SUMMIT		S31	06:03	Kickoff	S31	05:45	Interception	1 - 0	0:18
SUMMIT		S10	03:05	Punt	S17	01:05	Punt	3 - 7	2:00

	1st	2nd	3rd	4th	1st	2nd	
Summit	Qtr	Qtr	Qtr	Qtr	Half	Half	Total
Time of possession	05:12	06:50	07:52	04:16	12:02	12:08	24:10
3rd down conversions	0-2	2-5	3-5	0-2	2-7	3-7	5-14
Average field position	S21	S20	S20	S19	S21	S19	S20
4th down conversions	0-0	1-1	1-1	0-1	1-1	1-2	2-3

Drive Started						Drive	Consumed		
Team	Qtr	Spot	Time	Obtained	Spot	Time	How lost	PI - Yds	TOP
KCENT	1st	K30	12:00	Kickoff	K35	11:09	Punt	3 - 5	0:51
KCENT		K34	08:47	Punt	S00	04:52	*TOUCHDOWN	9 - 66	3:55.
KCENT		S47	04:02	Interception	K31	02:18	Punt	3 - (22)	1:44
KCENT		S39	00:18	Punt	S00	10:12	*TOUCHDOWN	8 - 39	2:06.
KCENT	2nd	K20	06:42	Interception	S00	05:00	*TOUCHDOWN	5 - 80	1:42
KCENT		K40	01:40	Fumble	K40	12:00	*FIELD GOAL	9 - 0	1:40.
KCENT	3rd	K38	08:41	Kickoff	S41	04:33	Punt	8 - 21	4:08
KCENT	4th	K06	11:48	Downs	K20	09:30	Punt	5 - 14	2:18
KCENT		S19	07:44	Punt	S00	06:03	*TOUCHDOWN	4 - 19	1:41 .
KCENT		S48	05:45	Interception	S40	03:05	Punt	3 - 8	2:40
KCENT		S43	01:05	Punt	K44	00:00	End of half	2 - (13)	1:05

	1st	2nd	3rd	4th	1st	2nd	
Knox Central	Qtr	Qtr	Qtr	Qtr	Half	Half	Total
Time of possession	06:48	05:10	04:08	07:44	11:58	11:52	23:50
3rd down conversions	1-3	1-2	1-2	1-3	2-5	2-5	4-10
Average field position	K44	K30	K38	K49	K39	K46	K42
4th down conversions	0-0	1-1	0-0	0-0	1-1	0-0	1-1

Drive Chart (By Quarter) (Final) Summit vs Knox Central (Dec. 6, 2019 at Cookeville, Tenn.)

Drive Started						Drive Ended			ned
Team	Qtr	Spot	Time	Obtained	Spot	Time	How lost	PI - Yds	TOP
KCENT	1st	K30	12:00	Kickoff	K35	11:09	Punt	3 - 5	0:51
SUMMIT		S30	11:09	Punt	K47	08:47	Punt	4 - 23	2:22
KCENT		K34	08:47	Punt	S00	04:52	*TOUCHDOWN	9 - 66	3:55 .
SUMMIT		S20	04:52	Kickoff	S29	04:02	Interception	2 - 9	0:50
KCENT		S47	04:02	Interception	K31	02:18	Punt	3 - (22)	1:44
SUMMIT		S14	02:18	Punt	S19	00:18	Punt	3 - 5	2:00
KCENT		S39	00:18	Punt	S00	10:12	*TOUCHDOWN	8 - 39	2:06 .
SUMMIT	2nd	S18	10:12	Kickoff	K08	06:42	Interception	9 - 74	3:30 .
KCENT		K20	06:42	Interception	S00	05:00	*TOUCHDOWN	5 - 80	1:42
SUMMIT		S23	05:00	Kickoff	K37	01:40	Fumble	10 - 40	3:20
KCENT		K40	01:40	Fumble	K40	12:00	*FIELD GOAL	9 - 0	1:40 .
SUMMIT	3rd	S20	12:00	Kickoff	S20	12:00	Possession	0 - 0	0:00
SUMMIT		S20	12:00	Possession	K00	08:41	*TOUCHDOWN	10 - 80	3:19 .
KCENT		K38	08:41	Kickoff	S41	04:33	Punt	8 - 21	4:08
SUMMIT		S20	04:33	Punt	K06	11:48	Downs	11 - 74	4:45 .
KCENT	4th	K06	11:48	Downs	K20	09:30	Punt	5 - 14	2:18
SUMMIT		S18	09:30	Punt	S02	07:44	Punt	3 - (16)	1:46
KCENT		S19	07:44	Punt	S00	06:03	*TOUCHDOWN	4 - 19	1:41.
SUMMIT		S31	06:03	Kickoff	S31	05:45	Interception	1 - 0	0:18
KCENT		S48	05:45	Interception	S40	03:05	Punt	3 - 8	2:40
SUMMIT		S10	03:05	Punt	S17	01:05	Punt	3 - 7	2:00
KCENT		S43	01:05	Punt	K44	00:00	End of half	2 - (13)	1:05

Play-by-Play Summary (1st quarter) Summit vs Knox Central (Dec. 6, 2019 at Cookeville, Tenn.)

Summ Summ	<i>it cap.</i> oit wor O Sun	tains: Arno toss and nmit 40	Merritts, J. pass complete to Gaston, Braden for 4 yards to the KCENT35 (Arnold, Kiston).	
SUMM	IIT dr	ive start		
1-10) Sun			X1
1 1) Sun		foul (Fortner, Kalib) 15 yards to the SUMMIT47, 1ST DOWN SUMMIT. 1st and 10.	
			Cotton, J. rush for 2 yards to the SUMMIT49 (Anderson, M.; Parker, Noah).	
2-8		nmit 49	PENALTY KCENT offside defense (Fortner, Kalib) 5 yards to the KCENT46.	
2-3			Wade, Destin pass incomplete to Pierce, Andrew, QB hurry by Fortner, Kalib.	
3-3 4-4			Wade, Destin rush for loss of 1 yard to the KCENT47 (Valentine, E.; Robinson, Malik).	
4-4	Kce	nt 47	Pierce, Andrew punt 28 yards to the KCENT19, Gaston, Braden return 15 yards to the KCENT34 (Lebel, Ashton; Brimeyer, Jesse).	
			4 plays, 23 yards, 2:22	
KNOX			e start at 08:47.	
		Kcent 34 Kcent 31		D1
	2-13	Kcent 31	Fawver, Dakota pass complete to Merritts, J. for 21 yards to the SUMMIT48, 1ST DOWN KCENT (Pierce, Brady).	P1
	1-10	Summit 4	• • • • • • • • • • • • • • • • • • • •	P2
			(Pierce, Brady).	
		Summit 3		D.0
	2-1	Summit 2 Summit 2	, , , , , , , , , , , , , , , , , , ,	R3 P4
	1-10	Summit 2	(Werts, Konata; Odimegwu, G.).	
		Summit 1	11 Gaston, Braden rush for loss of 1 yard to the SUMMIT12 (Wade, Keaton).	
		Summit 1		
	3-11	Summit 1	12 Fawver, Dakota pass complete to Osborne, I. for 12 yards to the SUMMITO, 1ST DOWN KCENT, TOUCHDOWN, clock 04:52.	P5
	1-G	Summit (
			Knox Central 7, Summit 0	
			9 plays, 66 yards, 3:55	
STIMM.	II T dr	ive start	Cole, Dylan kickoff 60 yards to the SUMMITO, touchback.	
			Wade, Keaton rush for 9 yards to the SUMMIT29 (Merritts, J.).	
2-1			Wade, Destin pass intercepted by Horton, Jadin at the KCENT33, Horton, Jadin return 20	
			yards to the SUMMIT47 (Casey, John).	
KNOV	CENIT	DAL driv	<i>2 plays, 9 yards, 0:50</i> e start at 04:02.	
KINOX		Summit 4		
		Kcent 46		
		Kcent 48		
	4-32	Kcent 31	Bolton, Ryan punt 55 yards to the SUMMIT14, downed.	
SLIMM	IIT dr	ive start	<i>3 plays, minus 22 yards, 1:44</i> at 02:18.	
			Wade, Destin rush for 1 yard to the SUMMIT15 (Valentine, E.; Bost, Tyler).	
2-9	Sun	nmit 15	Wade, Keaton rush for 5 yards to the SUMMIT20 (Anderson, M.).	
3-4			PENALTY SUMMIT false start (Odimegwu, G.) 5 yards to the SUMMIT15.	
3-9 4-5			Wade, Destin rush for 4 yards to the SUMMIT19 (Parker, Noah). Pierce, Brady punt 31 yards to the 50 yardline, Gaston, Braden return 11 yards to the	
- T -J	Juli		SUMMIT39 (Wells, Gavin).	
			3 plays, 5 yards, 2:00	
KNOX			e start at 00:18.	
		Summit 3	Merritts, J. rush for loss of 2 yards to the SUMMIT41 (Arnold, Kiston). Fawver, Dakota pass complete to Fortner, Liam for 16 yards to the SUMMIT25, 1ST DOWN	P6
	- 12	Jannin -	KCENT (Pierce, Brady).	. 5
			END OF 1st QUARTER: Knox Central 7, Summit 0	

Play-by-Play Summary (1st quarter) Summit vs Knox Central (Dec. 6, 2019 at Cookeville, Tenn.)

		Time		1st D	owns	;	Convers	sions				
Quarter Summary	Score	Poss	R	Р	Х	Т	3rd	4th	Rushing	Passing	Penalties	
Summit	0	05:12	0	0	1	1	0-2	0-0	7-22	0-2-1-0	1-5	
Knox Central	7	06:48	1	5	0	6	1-3	0-0	9-(-21)	7-8-0-84	2-20	

Quickie Statistics (1st quarter) Summit vs Knox Central (Dec. 6, 2019 at Cookeville, Tenn.)

Score

FIRST DOWNS

RUSHES-YARDS (NET)

TOTAL OFFENSE PLAYS-YARDS

PASSING YDS (NET)

Fumble Returns-Yards

Kickoff Returns-Yards

Interception Returns-Yards

Punt Returns-Yards

Passes Att-Comp-Int

SUMMIT

0

1

0

7-22

2-0-1

9-22

0-0

0-0

0-0

0-0

KCENT

9--21

8-7-0

17-63

0-0

2-26

1-18

1-20

7

6

84

	interception Returns-Yards	0-0	1-20	
	Punts (Number-Avg)	2-29.5	2-45.0	
	Fumbles-Lost	0-0	0-0	
	Penalties-Yards	1-5	2-20	
	Possession Time	05:12	06:48	
	Third-Down Conversions	0 of 2	1 of 3	
	Fourth-Down Conversions	0 of 0	0 of 0	
Summit		Knox Central		
Rushing	No. Gain Loss Net TD Lg Avg	Rushing	No. Gain Loss Net TD	Lg Avg
Wade, Keaton	3 16 0 16 0 9 5.3	Gaston, Braden	1 0 1 -1 0	0 -1.0
Wade, Destin	3 5 1 4 0 4 1.3	Merritts, J.	5 3 5 -2 0	2 -0.4
Cotton, J.	1 2 0 2 0 2 2.0	Fawver, Dakota	3 6 24 -18 0	6 -6.0
Passing	C-A-I Yds TD Long Sack	Passing	C-A-I Yds TD Lon	ig Sack
Wade, Destin	0-2-1 0 0 0 0	Fawver, Dakota		21 2
		Merritts, J.	1-2-0 4 0	4 0
Receiving	No. Yards TD Long	Receiving	No. Yards TD Long	
		Osborne, I.	3 31 1 12	
		Merritts, J.	1 21 0 21	
		Fortner, Liam	1 16 0 16	
		Anderson, M.	1 12 0 12	
Punting	No. Yds Avg Long In20 TB	Punting	No. Yds Avg Long I	n20 TB
Pierce, Brady	1 31 31.0 31 0 0	Bolton, Ryan	2 90 45.0 55	1 0
Pierce, Andrew	1 28 28.0 28 0 0	•		
Punt Returns	No. Yards TD Long	Punt Returns	No. Yards TD Long	
		Gaston, Braden	2 26 0 15	
Kiek Detume	No Varda ID Lang	Kiek Detume	No Vando TD Lang	
Kick Returns	No. Yards TD Long	Kick Returns Gaston, Braden	No. Yards TD Long 1 18 0 18	
		Gaston, Braden	1 10 0 10	
Tackles	UA-A Total Sacks TFL	Tackles	UA-A Total Sacks	TFL
Pierce, Brady	4-0 4.0 0.0 0.0	Anderson, M.	1-1 1.5 0.0	0.0
Arnold, Kiston	3-2 4.0 0.0 1.5	Robinson, Malik	1-1 1.5 0.0	0.5
Brimeyer, Jesse	1-2 2.0 0.0 0.0	Parker, Noah	1-1 1.5 0.0	0.0
Lebel, Ashton	1-1 1.5 0.0 0.0	Merritts, J.	1-0 1.0 0.0	0.0
Otr Time	Scoring Play			V-H
1st 04:52	KCENT - Osborne, I. 12 yd pass from Fawver, Dakota ((Swislosky, J. kick), 9-66 3:5	55	0 - 7

Play-by-Play Summary (2nd quarter) Summit vs Knox Central (Dec. 6, 2019 at Cookeville, Tenn.)

Samme vs know central (Dec. 0, 2017 at cookevine, remit.)	
 1-10 Summit 25 Start of 2nd quarter, clock 12:00. 1-10 Summit 25 Sammit 25 Fawver, Dakota pass incomplete to Gaston, Braden (Werts, Konata). 2-10 Summit 25 Anderson, M. rush for no gain to the SUMMIT25 (Arnold, Kiston; Herrud, Jaylen). 3-10 Summit 25 Fawver, Dakota pass complete to Fortner, Liam for 9 yards to the SUMMIT16 (Herrud, Jaylen). 4-1 Summit 16 Fawver, Dakota rush for 5 yards to the SUMMIT11, 1ST DOWN KCENT (Odimegwu, G.). 1-10 Summit 11 Merritts, J. rush for 5 yards to the SUMMIT6 (Wade, Keaton). 2-5 Summit 06 PENALTY KCENT false start (Bost, Tyler) 5 yards to the SUMMIT11. 2-10 Summit 11 Fawver, Dakota pass incomplete to Osborne, I., PENALTY SUMMIT pass interference (Herrud, Jaylen) 6 yards to the SUMMIT5, NO PLAY. 2-4 Summit 05 Merritts, J. rush for 5 yards to the SUMMITO, 1ST DOWN KCENT, TOUCHDOWN, clock 10:12. 3-10 Swislosky, J. kick attempt good. 	R7 R8
1-G Summit 03 Swislosky, J. kick attempt good. Knox Central 14, Summit 0	
8 plays, 39 yards, 2:06 Cole, Dylan kickoff 54 yards to the SUMMIT6, King, Brandon return 12 yards to the SUMMIT18. SUMMIT drive start at 10:12. 1-10 Summit 18 Wade, Keaton rush for 9 yards to the SUMMIT27 (Horton, Jadin). 2-1 Summit 27 Wade, Destin rush for loss of 1 yard to the SUMMIT26 (Huff, Isaiah). 3-2 Summit 26 Wade, Destin rush for 54 yards to the KCENT20, 1ST DOWN SUMMIT (Anderson, M.). 1-10 Kcent 20 Wade, Keaton rush for 5 yards to the KCENT15 (Gaston, Braden).	R2
2-5 Kcent 15 Wade, Destin rush for 3 yards to the KCENT12 (Merritts, J.).	
3-2 Kcent 12 Wade, Destin rush for 3 yards to the KCENT9, 1ST DOWN SUMMIT (Valentine, E.). 1-G Kcent 09 Wade, Destin pass incomplete to Cotton, J 2-G Kcent 09 Wade, Destin rush for 1 yard to the KCENT8 (Huff, Isaiah). 3-G Kcent 08 Timeout Summit, clock 06: 48. 3-G Kcent 08 Wade, Destin pass intercepted by Gaston, Braden at the KCENTO, Gaston, Braden return 0 yards to the KCENTO, touchback. 9 plays, 74 yards, 3:30	R3
KNOX CENTRAL drive start at 06:42.	
 1-10 Kcent 20 Fawver, Dakota pass complete to Osborne, I. for 12 yards to the KCENT32, 1ST DOWN KCENT (Werts, Konata; Pierce, Brady). 1-10 Kcent 32 Anderson, M. rush for 1 yard to the KCENT33 (Herrud, Jaylen; Bell, Hayden). 2-9 Kcent 33 Fawver, Dakota pass complete to Osborne, I. for 12 yards to the KCENT45, 1ST DOWN KCENT 	P9 P10
(Werts, Konata).	FIU
1-10 Kcent 45 Fawver, Dakota pass incomplete to Osborne, I., PENALTY SUMMIT pass interference (Werts, Konata) 15 yards to the SUMMIT40, 1ST DOWN KCENT, NO PLAY. 1-10 Summit 40 Fawver, Dakota pass incomplete to Mynatt, J., QB hurry by Jolley, Caleb.	X11
2-10 Summit 40 Fawver, Dakota pass complete to Gaston, Braden for 40 yards to the SUMMITO, 1ST DOWN KCENT, TOUCHDOWN, clock 05:00. 1-G Summit 03 Swislosky, J. kick attempt good.	P12
Knox Central 21, Summit 0	
5 plays, 80 yards, 1:42 Cole, Dylan kickoff 53 yards to the SUMMIT7, King, Brandon return 16 yards to the SUMMIT23 (Adams, Mark; Horton, Jadin). SUMMIT drive start at 05:00.	
1-10 Summit 23 Wade, Destin pass complete to Pierce, Andrew for 9 yards to the SUMMIT32 (Williamson, C.; Fortner, Kalib).	
 2-1 Summit 32 Wade, Destin pass incomplete to Odimegwu, G 3-1 Summit 32 PENALTY KCENT offside defense (Gaston, Braden) 5 yards to the SUMMIT37, 1ST DOWN SUMMIT. 1-10 Summit 37 Wade, Keaton rush for 17 yards to the KCENT46, 1ST DOWN SUMMIT (Horton, Jadin). 1-10 Kcent 46 Wade, Destin rush for 6 yards to the KCENT40 (Valentine, E.). 	X4 R5
 2-4 Kcent 40 3-3 Kcent 39 4-3 Kcent 39 4-3 Kcent 39 1-10 Kcent 36 2-5 Kcent 31 3-5 Kcent 31 3-6 Kcent 31 3-7 Kcent 31 3-8 Kcent 31 3-9 Kcent 31 3-1 Kcent 31 3-1 Kcent 32 3-2 Kcent 31 3-3 Kcent 31 3-4 Kcent 32 3-5 Kcent 31 3-6 Kcent 31 3-7 Kcent 31 3-8 Kcent 31 3-9 Kcent 31 3-1 Wade, Destin pass incomplete to Casey, John, QB hurry by Bost, Tyler. 3-1 Wade, Destin rush for loss of 5 yards to the KCENT36, fumble forced by Fortner, Kalib, fumble by Wade, Destin recovered by KCENT Robinson, Malik at KCENT37. 3-1 D plays, 40 yards, 3:20 	R6
KNOX CENTRAL drive start at 01:40. 1-10 Kcent 37 Fawver, Dakota rush for 2 yards to the KCENT39 (Brimeyer, Jesse). 2-8 Kcent 39 Fawver, Dakota pass complete to Anderson, M. for 16 yards to the SUMMIT45, 1ST DOWN KCENT (Odimegwu, G.). 1-10 Summit 45 Fawver, Dakota pass incomplete to Osborne, I., QB hurry by Bell, Hayden, QB hurry by Brimeyer, Jesse. 2-10 Summit 45 Fawver, Dakota pass complete to Fortner, Liam for 7 yards to the SUMMIT38 (Pierce, Brady).	
3-3 Summit 38 Fawver, Dakota pass complete to Osborne, I. for 13 yards to the SUMMIT25, 1ST DOWN KCENT (Jolley, Caleb).	P14

Play-by-Play Summary (2nd quarter) Summit vs Knox Central (Dec. 6, 2019 at Cookeville, Tenn.)

1-10	Summit 25	Fawver, Dakota pass complete to Fortner, Liam for 11 yards to the SUMMIT14, 1ST DOWN	P15
		KCENT, out-of-bounds.	
1-10	Summit 14	Anderson, M. rush for 1 yard to the SUMMIT13 (Wade, Keaton; Pierce, Brady).	
2-9	Summit 13	Timeout Knox Central, clock 00:24.	
2-9	Summit 13	Fawver, Dakota sacked for loss of 3 yards to the SUMMIT16 (Bell, Hayden; Brimeyer, Jesse).	
3-12	Summit 16	Timeout Knox Central, clock 00:02.	
3-12	Summit 16	Swislosky, L. field goal attempt from 35 GOOD, clock 00:00	

Knox Central 24, Summit 0

End of half, clock 00:00.

9 plays, 47 yards, 1:40 END OF 2nd QUARTER: Knox Central 24, Summit 0

		Time		1st D	owns	5	Conver	sions			
Quarter Summary	Score	Poss	R	Р	Χ	Т	3rd	4th	Rushing	Passing	Penalties
Summit	0	06:50	4	0	1	5	2-5	1-1	12-95	2-7-1-14	2-21
Knox Central	17	05:10	2	6	1	9	1-2	1-1	8-16	8-11-0-120	2-10

Quickie Statistics (Halftime) Summit vs Knox Central (Dec. 6, 2019 at Cookeville, Tenn.)

Score

FIRST DOWNS

RUSHES-YARDS (NET)

TOTAL OFFENSE PLAYS-YARDS

PASSING YDS (NET)

Fumble Returns-Yards

Kickoff Returns-Yards

Punt Returns-Yards

Passes Att-Comp-Int

SUMMIT

19-117

9-2-2

28-131

0

6

14

0-0

0-0

2-28

KCENT

24

15

17--5

19-15-0

36-199

204

0-0

2-26

1-18

	KICKOTT RETURNS-Yards	2-28	1-18	
	Interception Returns-Yards	0-0	2-20	
	Punts (Number-Avg)	2-29.5	2-45.0	
	Fumbles-Lost	1-1	0-0	
	Penalties-Yards	3-26	4-30	
	Possession Time	12:02	11:58	
	Third-Down Conversions	2 of 7	2 of 5	
	Fourth-Down Conversions	1 of 1	1 of 1	
	Fourth-power conversions	1 01 1	1 01 1	
Summit		Knox Central		
Rushing	No. Gain Loss Net TD Lg Avg	Rushing	No. Gain Loss Net T	D Lg Avg
Wade, Destin	11 73 8 65 0 54 5.9	Merritts, J.	7 13 5 8	1 5 1.1
Wade, Keaton	7 50 0 50 0 17 7.1	Anderson, M.	3 2 0 2	0 1 0.7
Cotton, J.	1 2 0 2 0 2 2.0	Gaston, Braden	1 0 1 -1	0 0 -1.0
		Fawver, Dakota	6 13 27 -14	0 6 -2.3
Passing	C-A-I Yds TD Long Sack	Passing	C-A-I Yds TD	Long Sack
Wade, Destin	2-9-2 14 0 9 0	Fawver, Dakota	14-17-0 200 2	40 3
		Merritts, J.	1-2-0 4 0	4 0
Dooolydaa	No Vanda ID Lang	Dagalydaga	No Vordo TD Lo	
Receiving	No. Yards TD Long	Receiving		ng 13
Pierce, Andrew	1 9 0 9 1 5 0 5	Osborne, I.	6 68 1	13
Odimegwu, G.	1 5 0 5	Fortner, Liam	4 43 0	16
		Gaston, Braden	2 44 1	40
		Anderson, M.	2 28 0	16
Punting	No. Yds Avg Long In20 TB	Punting	No. Yds Avg Lond	g In20 TB
Pierce, Brady	1 31 31.0 31 0 0	Bolton, Ryan	2 90 45.0 5	5 1 0
Pierce, Andrew	1 28 28.0 28 0 0	. 3		
		5 . 5 .	N	
Punt Returns	No. Yards TD Long	Punt Returns		<u>ng</u>
		Gaston, Braden	2 26 0	15
Kick Returns	No. Yards TD Long	Kick Returns	No. Yards TD Lo	ng
King, Brandon	2 28 0 16	Gaston, Braden	1 18 0	18
-				 .
Tackles	UA-A Total Sacks TFL	Tackles	UA-A Total Sacks	<u>TFL</u>
Pierce, Brady	5-2 6.0 0.0 0.0	Valentine, E.	2-2 3.0 0.0	0.5
Arnold, Kiston	3-3 4.5 0.0 1.5	Anderson, M.	2-1 2.5 0.0	0.0
Brimeyer, Jesse	2-3 3.5 0.5 0.5	Horton, Jadin	2-1 2.5 0.0	0.0
Herrud, Jaylen	2-3 3.5 0.0 0.5	Huff, Isaiah	2-0 2.0 0.0	1.0
Qtr Time	Scoring Play			V-H
1st 04:52	KCENT - Osborne, I. 12 yd pass from Fawver, Dakota ((Swislosky, J. kick), 9-66 3:5	55	0 - 7
2nd 10:12	KCENT - Merritts, J. 5 yd run (Swislosky			0 - 14
05:00	KCENT - Gaston, Braden 40 yd pass from Fawver, Dak			0 - 21
00:00	KCENT - Swislosky, J. 35 yd field goal,			0 - 24
	, i i j i i g i i g i i i g i i i g i i i i			

Play-by-Play Summary (3rd quarter) Summit vs Knox Central (Dec. 6, 2019 at Cookeville, Tenn.)

Start of 3rd quarter, clock 12:00. KCENT ball on KCENT40.

1-G Kcent 40 KCENT ball on KCENT40. Cole, Dylan kickoff 47 yards to the SUMMIT13, King, Brandon return 7 yards to the SUMMIT20 (Scarborough, A.; Randolph, Sean).

1-10 Summit 20 Change of possession, SUMMIT ball on SUMMIT20, 1st and 10.

SUMMIT drive start at 12:00, SUMMIT ball on SUMMIT20.

1-10 Summit 20 Wade, Keaton rush for loss of 1 yard to the SUMMIT19 (Valentine, E.; Bost, Tyler).

2-11 Summit 19 Wade, Destin pass incomplete to Odimegwu, G...

3-11 Summit 19 Wade, Destin pass complete to Odimegwu, G. for 64 yards to the KCENT17, 1ST DOWN SUMMIT P7 (Gaston, Braden).

1-10 Kcent 17 Wade, Destin rush for 2 yards to the KCENT15 (Bost, Tyler).

2-8 Kcent 15 Wade, Keaton rush for no gain to the KCENT15 (Valentine, E.; Robinson, Malik).

3-8 Kcent 15 Wade, Destin pass incomplete to Wade, Keaton (Williamson, C.), QB hurry by Adams, Mark.

4-8 Kcent 15 Lebel, Ashton pass complete to Wade, Destin for 10 yards to the KCENT5, 1ST DOWN SUMMIT P8 (Williamson, C.).

1-G Kcent 05 Wade, Destin pass incomplete to Odimegwu, G...

2-G Kcent 05 Wade, Destin rush for 2 yards to the KCENT3 (Valentine, E.; Sharp, Eli).

3-G Kcent 03 PENALTY KCENT offside defense (Fortner, Kalib) 2 yards to the KCENT1.

3-G Kcent 01 Wade, Destin rush for 1 yard to the KCENTO, TOUCHDOWN, clock 08:41.

1-G Kcent 03 Mooney, Elijah kick attempt good.

Knox Central 24, Summit 7

10 plays, 80 yards, 3:19

Mooney, Elijah kickoff 53 yards to the KCENT7, Osborne, I. return 31 yards to the KCENT38 (Cotton, J.).

KNOX CENTRAL drive start at 08:41.

1-10 Kcent 38 Merritts, J. rush for 5 yards to the KCENT43 (Werts, Konata).

2-5 Kcent 43 Merritts, J. rush for 10 yards to the SUMMIT47, 1ST DOWN KCENT (Wade, Keaton; Pierce, R16 Brady).

1-10 Summit 47 Merritts, J. rush for 5 yards to the SUMMIT42 (Arnold, Kiston).

2-5 Summit 42 Fawver, Dakota rush for 3 yards to the SUMMIT39 (Herrud, Jaylen; Brimeyer, Jesse).

3-2 Summit 39 Merritts, J. rush for 2 yards to the SUMMIT37, 1ST DOWN KCENT (Herrud, Jaylen). R17

1-10 Summit 37 Merritts, J. rush for 2 yards to the SUMMIT35 (Wade, Keaton; Wells, Gavin).

2-8 Summit 35 Anderson, M. rush for loss of 1 yard to the SUMMIT36 (Arnold, Kiston; Bell, Hayden).

3-9 Summit 36 Fawver, Dakota pass incomplete to Osborne, I...

4-9 Summit 36 PENALTY KCENT false start (51) 5 yards to the SUMMIT41.

4-14 Summit 41 Bolton, Ryan punt 41 yards to the SUMMITO, touchback.

8 plays, 21 yards, 4:08

SUMMIT drive start at 04:33.

1-10 Summit 20 Wade, Destin rush for 7 yards to the SUMMIT27 (Adams, Mark).

2-3 Summit 27 Wade, Destin rush for loss of 1 yard to the SUMMIT26 (Fortner, Kalib).

3-4 Summit 26 Wade, Keaton rush for 7 yards to the SUMMIT33, 1ST DOWN SUMMIT (Bost, Tyler).
 R9
 1-10 Summit 33 Wade, Destin pass complete to Casey, John for 36 yards to the KCENT31, 1ST DOWN SUMMIT, out-of-bounds.

1-10 Kcent 31 PENALTY KCENT offside defense (Valentine, E.) 5 yards to the KCENT26.

1-5 Kcent 26 Wade, Destin rush for 6 yards to the KCENT20, 1ST DOWN SUMMIT (Anderson, M.). R11

1-10 Kcent 20 Wade, Destin rush for no gain to the KCENT20 (Williamson, C.).

2-10 Kcent 20 Wade, Destin rush for 13 yards to the KCENT7, 1ST DOWN SUMMIT (Gaston, Braden). R12

1-G Kcent 07 Wade, Destin rush for 1 yard to the KCENT6 (Huff, Isaiah).

2-G Kcent 06 Wade, Destin rush for loss of 2 yards to the KCENT8 (Adams, Mark; Huff, Isaiah).

3-G Kcent 08 Wade, Destin sacked for loss of 11 yards to the KCENT19 (Fortner, Kalib)

END OF 3rd QUARTER: Knox Central 24, Summit 7

		Time		1st D	owns	3	Conver	sions			
Quarter Summary	Score	Poss	R	Р	Χ	Т	3rd	4th	Rushing	Passing	Penalties
Summit	7	07:52	3	3	0	6	2-3	1-1	14-24	3-6-0-110	0-0
Knox Central	0	04:08	2	0	0	2	1-2	0-0	7-26	0-1-0-0	3-12

Quickie Statistics (3rd quarter) Summit vs Knox Central (Dec. 6, 2019 at Cookeville, Tenn.)

Score

FIRST DOWNS

RUSHES-YARDS (NET)

TOTAL OFFENSE PLAYS-YARDS

PASSING YDS (NET)

Passes Att-Comp-Int

Fumble Returns-Yards

Kickoff Returns-Yards

Interception Returns-Yards

Punt Returns-Yards

SUMMIT

33-141

15-5-2

48-265

7

12

124

0-0

0-0

0-0

3-35

KCENT

24-21

20-15-0

44-225

24

17

204

0-0

2-26

2-49

2-20

	Punts (Number-Avg)	2-29.5	3-43.7
	Fumbles-Lost	1-1	0-0
	Penalties-Yards	3-26	7-42
	Possession Time	19:54	16:06
	Third-Down Conversions	5 of 12	3 of 7
	Fourth-Down Conversions	2 of 2	1 of 1
Summit		Knox Central	
Rushing	No. Gain Loss Net TD Lg Avg	Rushing	No. Gain Loss Net TD Lg Avg
Wade, Destin	22 105 22 83 1 54 3.8	Merritts, J.	12 37 5 32 1 10 2.7
Wade, Keaton	10 57 1 56 0 17 5.6	Anderson, M.	4 2 1 1 0 1 0.2
Cotton, J.	1 2 0 2 0 2 2.0	Gaston, Braden Fawver, Dakota	1 0 1 -1 0 0 -1.0 7 16 27 -11 0 6 -1.6
		rawvei, Dakuta	7 10 27 -11 0 0 -1.0
Passing	C-A-I Yds TD Long Sack	Passing	C-A-I Yds TD Long Sack
Wade, Destin	4-14-2 114 0 64 1	Fawver, Dakota	14-18-0 200 2 40 3
Lebel, Ashton	1-1-0 10 0 10 0	Merritts, J.	1-2-0 4 0 4 0
Receiving	No. Yards TD Long	Receiving	No. Yards TD Long
Odimegwu, G.	2 69 0 64	Osborne, I.	6 68 1 13
Casey, John	1 36 0 36	Fortner, Liam	4 43 0 16
Wade, Destin	1 10 0 10	Gaston, Braden	2 44 1 40
Pierce, Andrew	1 9 0 9	Anderson, M.	2 28 0 16
Punting	No. Yds Avg Long In20 TB	Punting	No. Yds Avg Long In20 TB
Pierce, Andrew	1 28 28.0 28 0 0	Punting Bolton, Ryan	No. Yds Avg Long In20 TB 3 131 43.7 55 1 1
			7 7
Pierce, Andrew	1 28 28.0 28 0 0		7 7
Pierce, Andrew Pierce, Brady	1 28 28.0 28 0 0 1 31 31.0 31 0 0	Bolton, Ryan	3 131 43.7 55 1 1
Pierce, Andrew Pierce, Brady Punt Returns	1 28 28.0 28 0 0 1 31 31.0 31 0 0 No. Yards TD Long	Bolton, Ryan Punt Returns Gaston, Braden	3 131 43.7 55 1 1 No. Yards TD Long 2 26 0 15
Pierce, Andrew Pierce, Brady Punt Returns Kick Returns	1 28 28.0 28 0 0 1 31 31.0 31 0 0 No. Yards TD Long No. Yards TD Long	Bolton, Ryan Punt Returns Gaston, Braden Kick Returns	3 131 43.7 55 1 1 No. Yards TD Long 2 26 0 15 No. Yards TD Long
Pierce, Andrew Pierce, Brady Punt Returns	1 28 28.0 28 0 0 1 31 31.0 31 0 0 No. Yards TD Long	Bolton, Ryan Punt Returns Gaston, Braden	3 131 43.7 55 1 1 No. Yards TD Long 2 26 0 15 No. Yards TD Long
Pierce, Andrew Pierce, Brady Punt Returns Kick Returns	1 28 28.0 28 0 0 1 31 31.0 31 0 0 No. Yards TD Long No. Yards TD Long 3 35 0 16	Punt Returns Gaston, Braden Kick Returns Gaston, Braden	3 131 43.7 55 1 1 No. Yards TD Long 2 26 0 15 No. Yards TD Long 1 18 0 18 1 31 0 31
Pierce, Andrew Pierce, Brady Punt Returns Kick Returns King, Brandon	1 28 28.0 28 0 0 1 31 31.0 31 0 0 No. Yards TD Long No. Yards TD Long 3 35 0 16 UA-A Total Sacks TFL 5-3 6.5 0.0 0.0	Punt Returns Gaston, Braden Kick Returns Gaston, Braden Osborne, I.	3 131 43.7 55 1 1 No. Yards TD Long 2 26 0 15 No. Yards TD Long 1 18 0 18 1 31 0 31
Pierce, Andrew Pierce, Brady Punt Returns Kick Returns King, Brandon Tackles Pierce, Brady Arnold, Kiston	1 28 28.0 28 0 0 1 31 31.0 31 0 0 No. Yards TD Long No. Yards TD Long 3 35 0 16 UA-A Total Sacks TFL 5-3 6.5 0.0 0.0 4-4 6.0 0.0 2.0	Punt Returns Gaston, Braden Kick Returns Gaston, Braden Osborne, I. Tackles Valentine, E. Huff, Isaiah	3 131 43.7 55 1 1 No. Yards TD Long 2 26 0 15 No. Yards TD Long 1 18 0 18 1 31 0 31 UA-A Total Sacks TFL 2-5 4.5 0.0 1.0 3-1 3.5 0.0 1.5
Pierce, Andrew Pierce, Brady Punt Returns Kick Returns King, Brandon Tackles Pierce, Brady Arnold, Kiston Herrud, Jaylen	1 28 28.0 28 0 0 1 31 31.0 31 0 0 No. Yards TD Long No. Yards TD Long 3 35 0 16 UA-A Total Sacks TFL 5-3 6.5 0.0 0.0 4-4 6.0 0.0 2.0 3-4 5.0 0.0 0.5	Punt Returns Gaston, Braden Kick Returns Gaston, Braden Osborne, I. Tackles Valentine, E. Huff, Isaiah Anderson, M.	No. Yards TD Long 2 26 0 15 No. Yards TD Long 1 18 0 18 1 31 0 31 UA-A Total Sacks TFL 2-5 4.5 0.0 1.0 3-1 3.5 0.0 1.5 3-1 3.5 0.0 0.0
Pierce, Andrew Pierce, Brady Punt Returns Kick Returns King, Brandon Tackles Pierce, Brady Arnold, Kiston	1 28 28.0 28 0 0 1 31 31.0 31 0 0 No. Yards TD Long No. Yards TD Long 3 35 0 16 UA-A Total Sacks TFL 5-3 6.5 0.0 0.0 4-4 6.0 0.0 2.0	Punt Returns Gaston, Braden Kick Returns Gaston, Braden Osborne, I. Tackles Valentine, E. Huff, Isaiah	3 131 43.7 55 1 1 No. Yards TD Long 2 26 0 15 No. Yards TD Long 1 18 0 18 1 31 0 31 UA-A Total Sacks TFL 2-5 4.5 0.0 1.0 3-1 3.5 0.0 1.5
Pierce, Andrew Pierce, Brady Punt Returns Kick Returns King, Brandon Tackles Pierce, Brady Arnold, Kiston Herrud, Jaylen	1 28 28.0 28 0 0 1 31 31.0 31 0 0 No. Yards TD Long 3 35 0 16 UA-A Total Sacks TFL 5-3 6.5 0.0 0.0 4-4 6.0 0.0 2.0 3-4 5.0 0.0 0.5 2-4 4.0 0.5 0.5 Scoring Play	Punt Returns Gaston, Braden Kick Returns Gaston, Braden Osborne, I. Tackles Valentine, E. Huff, Isaiah Anderson, M. Fortner, Kalib	3 131 43.7 55 1 1 No. Yards TD Long 2 26 0 15 No. Yards TD Long 1 18 0 18 1 31 0 31 UA-A Total Sacks TFL 2-5 4.5 0.0 1.0 3-1 3.5 0.0 1.5 3-1 3.5 0.0 0.0 3-1 3.5 1.0 3.0 V-H
Pierce, Andrew Pierce, Brady Punt Returns Kick Returns King, Brandon Tackles Pierce, Brady Arnold, Kiston Herrud, Jaylen Brimeyer, Jesse Otr Time 1st 04:52	1 28 28.0 28 0 0 1 31 31.0 31 0 0 No. Yards TD Long 3 35 0 16 UA-A Total Sacks TFL 5-3 6.5 0.0 0.0 4-4 6.0 0.0 2.0 3-4 5.0 0.0 0.5 2-4 4.0 0.5 0.5 Scoring Play KCENT - Osborne, I. 12 yd pass from Fawver, Dakota (Punt Returns Gaston, Braden Kick Returns Gaston, Braden Osborne, I. Tackles Valentine, E. Huff, Isaiah Anderson, M. Fortner, Kalib	No. Yards TD Long 2 26 0 15 No. Yards TD Long 1 18 0 18 1 31 0 31 UA-A Total Sacks TFL 2-5 4.5 0.0 1.0 3-1 3.5 0.0 1.5 3-1 3.5 0.0 0.0 3-1 3.5 1.0 3.0 V-H 5 0 - 7
Pierce, Andrew Pierce, Brady Punt Returns Kick Returns King, Brandon Tackles Pierce, Brady Arnold, Kiston Herrud, Jaylen Brimeyer, Jesse Otr Time 1st 04:52 2nd 10:12	1 28 28.0 28 0 0 1 31 31.0 31 0 0 No. Yards TD Long 3 35 0 16 UA-A Total Sacks TFL 5-3 6.5 0.0 0.0 4-4 6.0 0.0 2.0 3-4 5.0 0.0 0.5 2-4 4.0 0.5 0.5 Scoring Play KCENT - Osborne, I. 12 yd pass from Fawver, Dakota (KCENT - Merritts, J. 5 yd run (Swislosky)	Punt Returns Gaston, Braden Kick Returns Gaston, Braden Osborne, I. Tackles Valentine, E. Huff, Isaiah Anderson, M. Fortner, Kalib Swislosky, J. kick), 9-66 3:50, J. kick), 8-39 2:06	3 131 43.7 55 1 1 No. Yards TD Long 2 26 0 15 No. Yards TD Long 1 18 0 18 1 31 0 31 UA-A Total Sacks TFL 2-5 4.5 0.0 1.0 3-1 3.5 0.0 1.5 3-1 3.5 0.0 0.0 3-1 3.5 1.0 3.0 V-H 5 0 - 7 0 - 14
Pierce, Andrew Pierce, Brady Punt Returns Kick Returns King, Brandon Tackles Pierce, Brady Arnold, Kiston Herrud, Jaylen Brimeyer, Jesse Otr Time 1st 04:52 2nd 10:12 05:00	1 28 28.0 28 0 0 1 31 31.0 31 0 0 No. Yards TD Long 3 35 0 16 UA-A Total Sacks TFL 5-3 6.5 0.0 0.0 4-4 6.0 0.0 2.0 3-4 5.0 0.0 0.5 2-4 4.0 0.5 0.5 Scoring Play KCENT - Osborne, I. 12 yd pass from Fawver, Dakota (KCENT - Gaston, Braden 40 yd pass from Fawver, Dakota (Swislosky KCENT - Gaston, Braden 40 yd pass from Fawver, Dakota (Swislosky KCENT - Gaston, Braden 40 yd pass from Fawver, Dakota (Swislosky KCENT - Gaston, Braden 40 yd pass from Fawver, Dakota (Swislosky KCENT - Gaston, Braden 40 yd pass from Fawver, Dakota (Swislosky KCENT - Gaston, Braden 40 yd pass from Fawver, Dakota (Swislosky KCENT - Gaston, Braden 40 yd pass from Fawver, Dakota (Swislosky KCENT - Gaston, Braden 40 yd pass from Fawver, Dakota (Swislosky KCENT - Gaston, Braden 40 yd pass from Fawver, Dakota (Swislosky KCENT - Gaston, Braden 40 yd pass from Fawver, Dakota (Swislosky KCENT - Gaston, Braden 40 yd pass from Fawver, Dakota (Swislosky KCENT - Gaston, Braden 40 yd pass from Fawver, Dakota (Swislosky KCENT - Gaston, Braden 40 yd pass from Fawver, Dakota (Swislosky KCENT - Gaston, Braden 40 yd pass from Fawver, Dakota (Swislosky KCENT - Gaston, Braden 40 yd pass from Fawver, Dakota (Swislosky KCENT - Gaston, Braden 40 yd pass from Fawv	Punt Returns Gaston, Braden Kick Returns Gaston, Braden Osborne, I. Tackles Valentine, E. Huff, Isaiah Anderson, M. Fortner, Kalib Swislosky, J. kick), 9-66 3:5:7, J. kick), 8-39 2:060ta (Swislosky, J. kick), 5-80	3 131 43.7 55 1 1 No. Yards TD Long 2 26 0 15 No. Yards TD Long 1 18 0 18 1 31 0 31 UA-A Total Sacks TFL 2-5 4.5 0.0 1.0 3-1 3.5 0.0 1.5 3-1 3.5 0.0 0.0 3-1 3.5 1.0 3.0 V-H 5 0 - 7 0 1:42 0 - 21
Pierce, Andrew Pierce, Brady Punt Returns Kick Returns King, Brandon Tackles Pierce, Brady Arnold, Kiston Herrud, Jaylen Brimeyer, Jesse Otr Time 1st 04:52 2nd 10:12	1 28 28.0 28 0 0 1 31 31.0 31 0 0 No. Yards TD Long 3 35 0 16 UA-A Total Sacks TFL 5-3 6.5 0.0 0.0 4-4 6.0 0.0 2.0 3-4 5.0 0.0 0.5 2-4 4.0 0.5 0.5 Scoring Play KCENT - Osborne, I. 12 yd pass from Fawver, Dakota (KCENT - Merritts, J. 5 yd run (Swislosky)	Punt Returns Gaston, Braden Kick Returns Gaston, Braden Osborne, I. Tackles Valentine, E. Huff, Isaiah Anderson, M. Fortner, Kalib Swislosky, J. kick), 9-66 3:5:7, J. kick), 8-39 2:06 ota (Swislosky, J. kick), 5-86 O-0 1:40	3 131 43.7 55 1 1 No. Yards TD Long 2 26 0 15 No. Yards TD Long 1 18 0 18 1 31 0 31 UA-A Total Sacks TFL 2-5 4.5 0.0 1.0 3-1 3.5 0.0 1.5 3-1 3.5 0.0 0.0 3-1 3.5 1.0 3.0 V-H 5 0 - 7 0 - 14 0 - 24

Play-by-Play Summary (4th quarter) Summit vs Knox Central (Dec. 6, 2019 at Cookeville, Tenn.)

- 4-G Kcent 19 Start of 4th quarter, clock 12:00.
- 4-G Kcent 19 Wade, Destin pass complete to Wade, Keaton for 13 yards to the KCENT6.

11 plays, 74 yards, 4:45

KNOX CENTRAL drive start at 11:48.

- 1-10 Kcent 06 Timeout Summit, clock 11:48.
- 1-10 Kcent 06 Merritts, J. rush for loss of 1 yard to the KCENT5 (Arnold, Kiston).
- 2-11 Kcent 05 Fawver, Dakota pass complete to Osborne, I. for 7 yards to the KCENT12 (Odimegwu, G.), X18 PENALTY SUMMIT personal foul (Odimegwu, G.) 15 yards to the KCENT27, 1ST DOWN KCENT.
- 1-10 Kcent 27 1st and 10.
- 1-10 Kcent 27 PENALTY KCENT unsportsmanlike conduct (Osborne, I.) 14 yards to the KCENT13.
- 1-24 Kcent 13 1st and 10.
- 1-10 Kcent 13 Fawver, Dakota rush for 6 yards to the KCENT19 (Arnold, Kiston).
- 2-4 Kcent 19 Merritts, J. rush for 1 yard to the KCENT20 (Arnold, Kiston; Brimeyer, Jesse).
- 3-3 Kcent 20 Fawver, Dakota pass incomplete to Anderson, M., QB hurry by Wade, Keaton.
- 4-3 Kcent 20 Bolton, Ryan punt 62 yards to the SUMMIT18, downed.

5 plays, 14 yards, 2:18

SUMMIT drive start at 09:30.

- 1-10 Summit 18 Wade, Destin sacked for loss of 7 yards to the SUMMIT11 (Parker, Noah).
- 2-17 Summit 11 Wade, Destin pass incomplete to Wade, Keaton.
- 3-17 Summit 11 Wade, Destin sacked for loss of 9 yards to the SUMMIT2 (Adams, Mark).
- 4-26 Summit 02 Pierce, Brady punt 36 yards to the SUMMIT38, Gaston, Braden return 19 yards to the SUMMIT19 (Werts, Konata).

3 plays, minus 16 yards, 1:46

KNOX CENTRAL drive start at 07:44.

- 1-10 Summit 19 Gaston, Braden rush for 5 yards to the SUMMIT14 (Wade, Keaton).
- 2-5 Summit 14 Merritts, J. rush for loss of 3 yards to the SUMMIT17 (Wade, Keaton)
- 3-8 Summit 17 Fawver, Dakota pass complete to Gaston, Braden for 9 yards to the SUMMIT8, 1ST DOWN KCENT P19 (Lebel, Ashton).
- 1-G Summit 08 Merritts, J. rush for 8 yards to the SUMMITO, TOUCHDOWN, clock 06:03.
- 1-G Summit 03 Swislosky, J. kick attempt failed (blocked) (blocked by Wade, Keaton)

Knox Central 30, Summit 7

4 plays, 19 yards, 1:41

Cole, Dylan kickoff 55 yards to the SUMMIT5, King, Brandon return 26 yards to the SUMMIT31 (Cranford, B.; Osborne, I.).

SUMMIT drive start at 06:03.

1-10 Summit 31 Wade, Destin pass intercepted by Valentine, E. at the KCENT47, Valentine, E. return 5 yards to the SUMMIT48 (Pierce, Brady).

1 play, 0 yards, 0:18

KNOX CENTRAL drive start at 05:45.

- 1-10 Summit 48 Timeout Knox Central, clock 05:45.
- 1-10 Summit 48 Anderson, M. rush for 2 yards to the SUMMIT46 (Arnold, Kiston; Wade, Keaton).
- 2-8 Summit 46 Anderson, M. rush for 4 yards to the SUMMIT42 (Arnold, Kiston).
- 3-4 Summit 42 Merritts, J. rush for 2 yards to the SUMMIT40 (Herrud, Jaylen).
- 4-2 Summit 40 Timeout Knox Central, clock 03:16.
- 4-2 Summit 40 Bolton, Ryan punt 30 yards to the SUMMIT10, downed.

3 plays, 8 yards, 2:40

SUMMIT drive start at 03:05.

- 1-10 Summit 10 Wade, Keaton rush for 9 yards to the SUMMIT19 (Valentine, E.; Bost, Tyler).
- 2-1 Summit 19 Hunter, Tre rush for loss of 8 yards to the SUMMIT11 (Adams, Mark).
- 3-9 Summit 11 Hunter, Tre rush for 6 yards to the SUMMIT17 (Valentine, E.).
- 4-3 Summit 17 Pierce, Brady punt 32 yards to the SUMMIT49, Horton, Jadin return 6 yards to the SUMMIT43 (Brimeyer, Jesse).

3 plays, 7 yards, 2:00

KNOX CENTRAL drive start at 01:05.

- 1-10 Summit 43 PENALTY KCENT delay of game (Fawver, Dakota) 5 yards to the SUMMIT48.
- 1-15 Summit 48 TEAM rush for loss of 4 yards to the KCENT48.
- 2-19 Kcent 48 TEAM rush for loss of 4 yards to the KCENT44.

End of game, clock 00:00.

2 plays, minus 13 yards, 1:05 FINAL SCORE: Knox Central 30, Summit 7

Time 1st Downs Conversions **Quarter Summary** Rushing Passing Penalties Score 3rd 4th Summit 0 04:16 0 0 0 0 0-2 0-1 5-(-9) 1-3-1-13 1-15 **Knox Central** 07:44 2 1-3 0-0 11-16 2-3-0-16 2-19

Quickie Statistics (4th quarter) Summit vs Knox Central (Dec. 6, 2019 at Cookeville, Tenn.)

Score

FIRST DOWNS

RUSHES-YARDS (NET)

TOTAL OFFENSE PLAYS-YARDS

PASSING YDS (NET)

Passes Att-Comp-Int

Fumble Returns-Yards

Kickoff Returns-Yards

Punt Returns-Yards

SUMMIT

38-132

18-6-3

56-269

7

12

137

0-0 0-0

4-61

KCENT

35-37

23-17-0

58-257 0-0

4-51

2-49

220

30

19

	Kickoff Returns-Yards Interception Returns-Yards	4-61 0-0	2-49 3-25	
	Punts (Number-Avg)	4-31.8	5-44.6	
	Fumbles-Lost	1-1	0-0	
	Penalties-Yards	4-41	9-61	
	Possession Time	24:10	23:50	
	Third-Down Conversions	5 of 14	4 of 10	
	Fourth-Down Conversions	2 of 3	1 of 1	
Summit		Knox Central		
Rushing	No. Gain Loss Net TD Lg Avg	Rushing	No. Gain Loss Net TD Lg Avg	
Wade, Destin	24 105 38 67 1 54 2.8	Merritts, J.	17 48 9 39 2 10 2.3	
Wade, Keaton	11 66 1 65 0 17 5.9	Anderson, M.	6 8 1 7 0 4 1.2	
Cotton, J.	1 2 0 2 0 2 2.0	Gaston, Braden	2 5 1 4 0 5 2.0	
Hunter, Tre	2 6 8 -2 0 6 -1.0	Fawver, Dakota	8 22 27 -5 0 6 -0.6	
Passing	C-A-I Yds TD Long Sack	Passing	C-A-I Yds TD Long Sack	
Wade, Destin	5-17-3 127 0 64 3	Fawver, Dakota	16-21-0 216 2 40 3	
Lebel, Ashton	1-1-0 10 0 10 0	Merritts, J.	1-2-0 4 0 4 0	
Receiving	No. Yards TD Long	Receiving	No. Yards TD Long	
Odimegwu, G.	2 69 0 64	Osborne, I.	7 75 1 13	
Casey, John	1 36 0 36	Fortner, Liam	4 43 0 16	
Wade, Keaton	1 13 0 13	Gaston, Braden	3 53 1 40	
Wade, Destin	1 10 0 10	Anderson, M.	2 28 0 16	
Punting	No. Yds Avg Long In20 TB	Punting	No. Yds Avg Long In20 TE	3
Pierce, Brady	3 99 33.0 36 0 0	Bolton, Ryan	5 223 44.6 62 3 1	1
Pierce, Andrew	1 28 28.0 28 0 0			
Punt Returns	No. Yards TD Long	Punt Returns	No. Yards TD Long	
		Gaston, Braden	3 45 0 19	
		Gaston, Braden Horton, Jadin	3 45 0 19 1 6 0 6	
Kick Returns	No. Yards TD Long		1 6 0 6 No. Yards TD Long	
Kick Returns King, Brandon	No. Yards TD Long 4 61 0 26	Horton, Jadin Kick Returns Osborne, I.	1 6 0 6 No. Yards TD Long 1 31 0 31	
		Horton, Jadin Kick Returns	1 6 0 6 No. Yards TD Long	
King, Brandon Tackles	4 61 0 26 UA-A Total Sacks TFL	Horton, Jadin Kick Returns Osborne, I. Gaston, Braden Tackles	1 6 0 6 No. Yards TD Long 1 31 0 31 1 18 0 18 UA-A Total Sacks TFL	
King, Brandon Tackles Arnold, Kiston	4 61 0 26 UA-A Total Sacks TFL 7-6 10.0 0.0 3.0	Horton, Jadin Kick Returns Osborne, I. Gaston, Braden Tackles Valentine, E.	1 6 0 6 No. Yards TD Long 1 31 0 31 1 18 0 18 UA-A Total Sacks TFL 3-6 6.0 0.0 1.0	
Tackles Arnold, Kiston Pierce, Brady	4 61 0 26 UA-A Total Sacks TFL 7-6 10.0 0.0 3.0 6-3 7.5 0.0 0.0	Horton, Jadin Kick Returns Osborne, I. Gaston, Braden Tackles Valentine, E. Adams, Mark	1 6 0 6 No. Yards TD Long 1 31 0 31 1 18 0 18 UA-A Total Sacks TFL 3-6 6.0 0.0 1.0 4-3 5.5 1.0 2.5	
Tackles Arnold, Kiston Pierce, Brady Wade, Keaton	UA-A Total Sacks TFL 7-6 10.0 0.0 3.0 6-3 7.5 0.0 0.0 4-4 6.0 0.0 2.0	Kick Returns Osborne, I. Gaston, Braden Tackles Valentine, E. Adams, Mark Anderson, M.	1 6 0 6 No. Yards TD Long 1 31 0 31 1 18 0 18 UA-A Total Sacks TFL 3-6 6.0 0.0 1.0 4-3 5.5 1.0 2.5 3-1 3.5 0.0 0.0	
Tackles Arnold, Kiston Pierce, Brady	4 61 0 26 UA-A Total Sacks TFL 7-6 10.0 0.0 3.0 6-3 7.5 0.0 0.0	Horton, Jadin Kick Returns Osborne, I. Gaston, Braden Tackles Valentine, E. Adams, Mark	1 6 0 6 No. Yards TD Long 1 31 0 31 1 18 0 18 UA-A Total Sacks TFL 3-6 6.0 0.0 1.0 4-3 5.5 1.0 2.5	
Tackles Arnold, Kiston Pierce, Brady Wade, Keaton Herrud, Jaylen Otr Time	4 61 0 26 UA-A Total Sacks TFL 7-6 10.0 0.0 3.0 6-3 7.5 0.0 0.0 4-4 6.0 0.0 2.0 4-4 6.0 0.0 0.5 Scoring Play	Horton, Jadin Kick Returns Osborne, I. Gaston, Braden Tackles Valentine, E. Adams, Mark Anderson, M. Huff, Isaiah	1 6 0 6 No. Yards TD Long 1 31 0 31 1 18 0 18 UA-A Total Sacks TFL 3-6 6.0 0.0 1.0 4-3 5.5 1.0 2.5 3-1 3.5 0.0 0.0 3-1 3.5 0.0 1.5	
Tackles Arnold, Kiston Pierce, Brady Wade, Keaton Herrud, Jaylen Otr Time 1st 04:52	4 61 0 26 UA-A Total Sacks TFL 7-6 10.0 0.0 3.0 6-3 7.5 0.0 0.0 4-4 6.0 0.0 2.0 4-4 6.0 0.0 0.5 Scoring Play KCENT - Osborne, I. 12 yd pass from Fawver, Dakota (Horton, Jadin Kick Returns Osborne, I. Gaston, Braden Tackles Valentine, E. Adams, Mark Anderson, M. Huff, Isaiah (Swislosky, J. kick), 9-66 3:5	1 6 0 6 No. Yards TD Long 1 31 0 31 1 18 0 18 UA-A Total Sacks TFL 3-6 6.0 0.0 1.0 4-3 5.5 1.0 2.5 3-1 3.5 0.0 0.0 3-1 3.5 0.0 1.5 V-H 5 0 - 7	
Tackles Arnold, Kiston Pierce, Brady Wade, Keaton Herrud, Jaylen Otr Time 1st 04:52 2nd 10:12	4 61 0 26 UA-A Total Sacks TFL 7-6 10.0 0.0 3.0 6-3 7.5 0.0 0.0 4-4 6.0 0.0 2.0 4-4 6.0 0.0 0.5 Scoring Play KCENT - Osborne, I. 12 yd pass from Fawver, Dakota (KCENT - Merritts, J. 5 yd run (Swislosky	Horton, Jadin Kick Returns Osborne, I. Gaston, Braden Tackles Valentine, E. Adams, Mark Anderson, M. Huff, Isaiah (Swislosky, J. kick), 9-66 3:5 (7, J. kick), 8-39 2:06	1 6 0 6 No. Yards TD Long 1 31 0 31 1 18 0 18 UA-A Total Sacks TFL 3-6 6.0 0.0 1.0 4-3 5.5 1.0 2.5 3-1 3.5 0.0 0.0 3-1 3.5 0.0 1.5 V-H 5 0 - 7 0 - 14	
Tackles Arnold, Kiston Pierce, Brady Wade, Keaton Herrud, Jaylen Otr Time 1st 04:52 2nd 10:12 05:00	4 61 0 26 UA-A Total Sacks TFL 7-6 10.0 0.0 3.0 6-3 7.5 0.0 0.0 4-4 6.0 0.0 2.0 4-4 6.0 0.0 0.5 Scoring Play KCENT - Osborne, I. 12 yd pass from Fawver, Dakota (KCENT - Merritts, J. 5 yd run (Swislosky KCENT - Gaston, Braden 40 yd pass from Fawver, Dak	Horton, Jadin Kick Returns Osborne, I. Gaston, Braden Tackles Valentine, E. Adams, Mark Anderson, M. Huff, Isaiah (Swislosky, J. kick), 9-66 3:5 (7, J. kick), 8-39 2:06 kota (Swislosky, J. kick), 5-80	1 6 0 6 No. Yards TD Long 1 31 0 31 1 18 0 18 UA-A Total Sacks TFL 3-6 6.0 0.0 1.0 4-3 5.5 1.0 2.5 3-1 3.5 0.0 0.0 3-1 3.5 0.0 1.5 V-H 5 0 - 7 0 1:42 0 - 21	
Tackles Arnold, Kiston Pierce, Brady Wade, Keaton Herrud, Jaylen Otr Time 1st 04:52 2nd 10:12 05:00 00:00	4 61 0 26 UA-A Total Sacks TFL 7-6 10.0 0.0 3.0 6-3 7.5 0.0 0.0 4-4 6.0 0.0 2.0 4-4 6.0 0.0 0.5 Scoring Play KCENT - Osborne, I. 12 yd pass from Fawver, Dakota (KCENT - Merritts, J. 5 yd run (Swislosky KCENT - Gaston, Braden 40 yd pass from Fawver, Dak KCENT - Swislosky, J. 35 yd field goal, G	Horton, Jadin Kick Returns Osborne, I. Gaston, Braden Tackles Valentine, E. Adams, Mark Anderson, M. Huff, Isaiah (Swislosky, J. kick), 9-66 3:5 (7, J. kick), 8-39 2:06 kota (Swislosky, J. kick), 5-86 9-0 1:40	1 6 0 6 No. Yards TD Long 1 31 0 31 1 18 0 18 UA-A Total Sacks TFL 3-6 6.0 0.0 1.0 4-3 5.5 1.0 2.5 3-1 3.5 0.0 0.0 3-1 3.5 0.0 1.5 V-H 5 0 - 7 0 - 14 0 - 24	
Tackles Arnold, Kiston Pierce, Brady Wade, Keaton Herrud, Jaylen Otr Time 1st 04:52 2nd 10:12 05:00	4 61 0 26 UA-A Total Sacks TFL 7-6 10.0 0.0 3.0 6-3 7.5 0.0 0.0 4-4 6.0 0.0 2.0 4-4 6.0 0.0 0.5 Scoring Play KCENT - Osborne, I. 12 yd pass from Fawver, Dakota (KCENT - Merritts, J. 5 yd run (Swislosky KCENT - Gaston, Braden 40 yd pass from Fawver, Dak	Horton, Jadin Kick Returns Osborne, I. Gaston, Braden Tackles Valentine, E. Adams, Mark Anderson, M. Huff, Isaiah (Swislosky, J. kick), 9-66 3:5 (7, J. kick), 8-39 2:06 kota (Swislosky, J. kick), 5-86 (9-0 1:40 hey, Elijah kick), 10-8	1 6 0 6 No. Yards TD Long 1 31 0 31 1 18 0 18 UA-A Total Sacks TFL 3-6 6.0 0.0 1.0 4-3 5.5 1.0 2.5 3-1 3.5 0.0 0.0 3-1 3.5 0.0 1.5 V-H 5 0 - 7 0 1:42 0 - 21 0 - 24 80 3:19 7 - 24	

November 2 - December 1, 2018





Notes:

All times are local time. In the first and second rounds the higher seeded team shall be the host school. In the third round and semifinals in even-numbered years the bottom team in each bracket shall be the host team. If two teams from the same region meet in the third round, the team seeded higher in the region standings shall host.

November 3 - November 30, 2017






Notes:

All times are local time. In the first and second rounds the higher seeded team shall be the host school. In the third round and semifinals in odd-numbered years the top team in each bracket shall be the host team. If two teams from the same region meet in the third round, the team seeded higher in the region standings shall host.

November 4 - December 3, 2016





Notes:

All times are local time. In the first and second rounds the higher seeded team shall be the host school. In the third round and semifinals in even-numbered years the bottom team in each bracket shall be the host team. If two teams from the same region meet in the third round, the team seeded higher in the region standings shall host.