

### Ravenwood High School Football Brentwood, TN



POSTSEASON HISTORY REPORT

GENERATED MAY 13, 2025

### **Summary**

**Championship Record: 37-14** 

Appearances (16): 2024, 2023, 2022, 2021, 2020, 2019, 2018, 2017, 2016, 2015, 2014, 2013, 2008, 2006, 2005, 2004

Finals Appearances/Runners-up (5): 2005, 2006, 2014, 2015, 2019

**Championships (2):** 2015, 2005

### **Finals Appearances**

Year	Class	Award	Detail
2005	Class 5A	Team Champions	(14-1)
2006	Class 5A	Team Runner-Up	(10-5)
2014	Class 6A	Team Runner-Up	(14-1)
2015	Class 6A	Team Champions	(14-1)
2019	Class 6A	Team Runner-Up	(13-2)

### **Awards**

Year	Award	Name	Class

2015 Tennessee Titans Mr. Football Kicker of the Year Crews Holt

December 7 - December 7, 2024






### Notes:

All times are local time. In the first and second rounds the higher seeded team hosts. In the third round and semifinals in even-numbered years the bottom team hosts. If two teams from the same region meet in the third round, the team seeded higher in the region standings shall host.

November 3 - December 2, 2023





### Notes:

All times are local time. In the first and second rounds the higher seeded team shall be the host school. In the third round and semifinals in odd-numbered years the top team in each bracket shall be the host team. If two teams from the same region meet in the third round, the team seeded higher in the region standings shall host.

November 4 - December 3, 2022






### Notes

All times are local time. In the first and second rounds the higher seeded team shall be the host school. In the third round and semifinals in even-numbered years the bottom team in each bracket shall be the host team. If two teams from the same region meet in the third round, the team seeded higher in the region standings shall host.







### Notes

All times are local time. In the first and second rounds the higher seeded team shall be the host school. In the third round and semifinals in odd-numbered years the top team in each bracket shall be the host team. If two teams from the same region meet in the third round, the team seeded higher in the region standings shall host.

November 6 - December 5, 2020





### Notes

All times are local time. In the first and second rounds the higher seeded team shall be the host school. In the third round and semifinals in even-numbered years the bottom team in each bracket shall be the host team. If two teams from the same region meet in the third round, the team seeded higher in the region standings shall host.

November 8 - December 7, 2019





### Notes

All times are local time. In the first and second rounds the higher seeded team shall be the host school. In the third round and semifinals in odd-numbered years the top team in each bracket shall be the host team. If two teams from the same region meet in the third round, the team seeded higher in the region standings shall host.

## Scoring Summary (Final) Ravenwood vs Maryville (Dec. 7, 2019 at Cookeville, Tenn.)

Ravenwood (13-2) vs. Maryville (15-0)

Date: Dec. 7, 2019 • Site: Cookeville, Tenn. • Stadium: Tucker Stadium

Attendance:

Score by Quarters	1	2	3	4	Total
Ravenwood	7	0	0	14	21
Maryville	14	14	14	0	42

C	tr Time	Scoring Play	V-H
1	st 10:08	MARYVL - Hodge, Travonis 1 yd run (Price, Corbin kick), 6-80 1:52	0 - 7
	05:15	MARYVL - Chambers, Cade 1 yd run (Price, Corbin kick), 3-6 1:22	0 - 14
	01:48	RVNWOOD - Mason, Andrew 28 yd pass from Garcia, Brian (Akers, Luke kick), 7-61 3:15	7 - 14
2	nd 07:20	MARYVL - Maples, Ashton 11 yd pass from Chambers, Cade (Price, Corbin kick), 12-70 6:20	7 - 21
	00:24	MARYVL - Chambers, Cade 33 yd run (Price, Corbin kick), 13-86 4:12	7 - 28
3	rd 05:24	MARYVL - Hodge, Travonis 26 yd run (Price, Corbin kick failed), 8-76 3:28	7 - 34
	02:50	MARYVL - Davis, Albert 9 yd pass from Chambers, Cade (Davis, Albert pass from Chambers, Cade), 5-39 2:25	7 - 42
4	th 02:22	RVNWOOD - Garcia, Brian 5 yd run (Akers, Luke kick), 8-59 6:35	14 - 42
	00:27	RVNWOOD - Briningstool 21 yd pass from Garcia, Brian (Akers, Luke kick), 6-53 1:03	21 - 42

Kickoff time: 7:07 pm • End of Game: 9:36 pm • Total elapsed time: 2:29

Officials: Referee: Tom Moore; Umpire: Jason Morgan; Linesman: Mike Blackwood; Line judge: Jeff Murphy; Back judge: Kirk Moore; Field judge: James Summers;

Side judge: Kyle Pearson;

Temperature: 43 • Wind: N 3 mph • Weather: Clear Most Valuable Player: Cade Chambers, Maryville

### Team Statistics (Final) Ravenwood vs Maryville (Dec. 7, 2019 at Cookeville, Tenn.)

	RVNWOO	MARYVL
FIRST DOWNS	14	20
Rushing	3	11
Passing	9	8
Penalty	2	1
NET YARDS RUSHING	42	201
Rushing Attempts	23	39
Average Per Rush	1.8	5.2
Rushing Touchdowns	1	4
Yards Gained Rushing	89	217
Yards Lost Rushing	47	16
NET YARDS PASSING	170	172
Completions-Attempts-Int	12-25-1	13-18-0
Average Per Attempt	6.8	9.6
Average Per Completion	14.2	13.2
Passing Touchdowns	2	2
TOTAL OFFENSE YARDS	212	373
Total offense plays	48	57
Average Gain Per Play	4.4	6.5
Fumbles: Number-Lost	2-2	1-1
Penalties: Number-Yards	7-46	3-40
PUNTS-YARDS	3-119	2-76
Average Yards Per Punt	39.7	38.0
Net Yards Per Punt	39.7	38.0
Inside 20	2	1
50+ Yards	0	0
Touchbacks	0	0
Fair catch	3	0
KICKOFFS-YARDS	2-116	7-246
Average Yards Per Kickoff	58.0	35.1
Net Yards Per Kickoff	35.0	22.1
Touchbacks	1	1
Fair Catch Yards	0	0
Punt returns: Number-Yards-TD	0-0-0	0-0-0
Average Per Return	0.0	0.0
Kickoff returns: Number-Yds-TD	6-71-0	1-26-0
Average Per Return	11.8	26.0
Interceptions: Number-Yds-TD	0-0-0	1-0-0
Fumble Returns: Number-Yds-TD	0-0-0	0-0-0
Miscellaneous Yards	0	0
Possession Time	22:18	25:42
1st Quarter	5:25	6:35
2nd Quarter	3:08	8:52
3rd Quarter	6:07	5:53
4th Quarter	7:38	4:22
Third-Down Conversions	3 of 9	9 of 12
Fourth-Down Conversions	2 of 2	1 of 1
Red-Zone Scores-Chances	1-2	4-4
Touchdowns	1-2	4-4
Field goals	0-2	0-4
Sacks By: Number-Yards	0-0	2-29
PAT Kicks	3-3	4-5
Field Goals	0-0	0-0
Points off turnovers	7	21

### Individual Statistics (Final) Ravenwood vs Maryville (Dec. 7, 2019 at Cookeville, Tenn.)

### Ravenwood

### Maryville

Rushing	No. Gain Loss Net TD Lg Avg	Rushing	No. Gain Loss Net TD Lg Avg
Rice, Antonio	9 34 2 32 0 13 3.6	Hodge, Travonis	17 118 6 112 2 26 6.6
Grimes, Reggie	2 19 0 19 0 15 9.5	Chambers, Cade	10 76 0 76 2 33 7.6
Pace, Connor	4 2 3 -1 0 1 -0.2	McGill, Parker	8 15 4 11 0 6 1.4
Garcia, Brian	8 34 42 -8 1 12 -1.0	Davis, Albert	1 6 0 6 0 6 6.0
Totals	23 89 47 42 1 15 1.8	Sloan, Brody	1 2 0 2 0 2 2.0
		Phillips, J.	1 0 1 -1 0 0 -1.0
		TEAM	1 0 5 -5 0 0 -5.0
		Totals	39 217 16 201 4 33 5.2
<u>Passing</u>	C-A-I Yds TD Long Sack	Passing	C-A-I Yds TD Long Sack
Garcia, Brian	12-25-1 170 2 35 2 12-25-1 170 2 35 2	Chambers, Cade	<u>13-18-0 172 2 69 0</u>
Totals	12-25-1 170 2 35 2	Totals	13-18-0 172 2 69 0
Receiving	No. Yards TD Long	Receiving	No. Yards TD Long
Briningstool	5 65 1 21	Davis, Albert	6 114 1 69
Mason, Andrew	3 44 1 28	Hodge, Travonis	4 29 0 14
Craig, Shane	2 45 0 35	Maples, Ashton	2 19 1 11
Johnston, Ross	2 16 0 12	Shiver, Tanner	1 10 0 10
Totals	12 170 2 35	Totals	13 172 2 69
Totals	12 170 2 33	Totals	13 172 2 07
Punting	No. Yds Avg Long In20 TB	Punting	No. Yds Avg Long In20 TB
Akers, Luke	3 119 39.7 45 2 0	Sloan, Brody	2 76 38.0 44 1 0
Totals	3 119 39.7 45 2 0	Totals	2 76 38.0 44 1 0
	Punt Kickoff Intercept		Punt Kickoff Intercept
Returns	No Yds Lg No Yds Lg No Yds Lg		No Yds Lg No Yds Lg
Andrews, Trevor	0 0 0 4 43 14 0 0 0	Crowder, Drew	0 0 0 0 0 0 1 0 0
Smitherman, Jt	0 0 0 2 28 19 0 0 0	Davis, Albert	0 0 0 1 26 26 0 0 0
Totals	0 0 0 6 71 19 0 0 0	Totals	0 0 0 1 26 26 1 0 0
Field goals	Qtr Time Dist Result	Field goals	Qtr Time Dist Result
ricia goais	Qti Time Dist Result	ricia goais	Qti Time Dist Result
Kickoffs	No. Yards Avg TB OB	Kickoffs	No. Yards Avg TB OB
Akers, Luke	2 116 58.0 1 0	Orren, Seth	7 246 35.1 1 0
All-purpose	Run Rcv KR PR IR Total	All-purpose	Run Rcv KR PR IR Total
Briningstool	0 65 0 0 0 65	Davis, Albert	6 114 26 0 0 146
Craig, Shane	0 45 0 0 0 45	Hodge, Travonis	112 29 0 0 0 141
	0 11 0 0 0 11	Chamalaana Cada	
Mason, Andrew Andrews, Trevor	0 44 0 0 0 44 0 0 43 0 0 43	Chambers, Cade Maples, Ashton	76 0 0 0 0 76 0 19 0 0 0 19

FUMBLES: Ravenwood-Garcia, Brian 2-2. Maryville-Phillips, J. 1-1.

### Defensive Statistics (Final) Ravenwood vs Maryville (Dec. 7, 2019 at Cookeville, Tenn.)

<b>"</b>	6 1	Α .	<b>-</b>	2 1 1/1	TEL 1/1		ED 1/ 1		Б	DII	0.01.1
# Ravenwood	Solo	AST 4	10tai : 6.0	Sacks-Yds	TFL-Yds 0.5-2	FF	FR-Yds	Int-Yds	BrUp	Blks	QBH
14 Grimes, Reggie 45 Colson, E.	4	4	6.0		0.5-2	-	-	-	-	-	-
44 Smith, Jordan	4	2	5.0	-	1.5-5	-	-	-	-	-	1
53 Barton, Graham	4	1	4.5	-	0.5-2	_	-	-	2	-	1
23 Dawson, Myles	2	5	4.5	-	-	-	-	-		-	-
47 Miller, Avery	1	7	4.5	-	0.5-1	_	-	-	-	-	-
1 Moorman, G.	3	1	3.5	-	0.5-1	-	-	-	-	-	-
28 Fisher, Jackson	3	0	3.0	-	-	_	-	-	-	-	_
26 Severance, Ben	2	1	2.5	-	-	-	-	-	-	-	-
21 Gatlin, Ian	2	1	2.5	-	-	_	-	-	-	-	_
25 Rice, Bryan	1	0	1.0	-	-	-	-	-	-	-	-
24 Creech, John	1	0	1.0	-	-	_	-	-	-	_	_
52 Davis, Richard	0	1	0.5	-	-	-	1-0	-	-	-	-
19 Molette, Lee	0	1	0.5	-	-	_	1-0	-	-	-	_
Totals	31	28	45.0	0.0-0	3.0-10	0	1-0	0-0	2	0	<u>-</u>
Totals	31	20	45.0	0.0-0	3.0-10	U	1-0	0-0	2	U	1
# Maryville	Solo	Ast	Total S	Sacks-Yds	TFL-Yds	FF	FR-Yds	Int-Yds	BrUp	Blks	QBH
# Maryville 23 Shelton, Mason	Solo 6	Ast 2	<u>Total 5</u> 7.0	Sacks-Yds 2.0-29	TFL-Yds 2.0-29	FF 1	FR-Yds 1-0	Int-Yds -	BrUp -	Blks	QBH -
								Int-Yds - -	BrUp - -	Blks - -	<u>QBH</u> - -
23 Shelton, Mason	6	2	7.0		2.0-29			Int-Yds - - -	BrUp - - -	Blks - - -	QBH - - -
23 Shelton, Mason 26 Orren, Seth	6 4	2	7.0 5.5	2.0-29	2.0-29		1-0 -	Int-Yds - - - -	BrUp - - - 1	Blks - - - -	QBH - - -
23 Shelton, Mason 26 Orren, Seth 13 Jett, Jackson	6 4 3	2 3 1	7.0 5.5 3.5	2.0-29 - -	2.0-29 - -		1-0 - -		- - -	Blks - - - - -	QBH - - - -
23 Shelton, Mason 26 Orren, Seth 13 Jett, Jackson 17 Burchfield, Lou	6 4 3 2	2 3 1 2	7.0 5.5 3.5 3.0	2.0-29 - -	2.0-29 - -		1-0 - -	Int-Yds	- - -	Blks	QBH - - - - -
23 Shelton, Mason 26 Orren, Seth 13 Jett, Jackson 17 Burchfield, Lou 30 Myers, William	6 4 3 2 2	2 3 1 2 1	7.0 5.5 3.5 3.0 2.5	2.0-29 - -	2.0-29 - - 1.0-1 -		1-0 - -	Int-Yds	- - -	Blks	QBH - - - - - -
23 Shelton, Mason 26 Orren, Seth 13 Jett, Jackson 17 Burchfield, Lou 30 Myers, William 80 Cox, Michael	6 4 3 2 2 2	2 3 1 2 1 0	7.0 5.5 3.5 3.0 2.5 2.0	2.0-29 - -	2.0-29 - - 1.0-1 -		1-0 - -	Int-Yds	- - -	Blks	QBH - - - - - -
23 Shelton, Mason 26 Orren, Seth 13 Jett, Jackson 17 Burchfield, Lou 30 Myers, William 80 Cox, Michael 1 Burks, Dj	6 4 3 2 2 2 1	2 3 1 2 1 0	7.0 5.5 3.5 3.0 2.5 2.0 1.5	2.0-29 - -	2.0-29 - - 1.0-1 - -		1-0 - -	Int-Yds	- - -	Blks	QBH - - - - - - -
23 Shelton, Mason 26 Orren, Seth 13 Jett, Jackson 17 Burchfield, Lou 30 Myers, William 80 Cox, Michael 1 Burks, Dj 32 Braden, Zach	6 4 3 2 2 2 1 1	2 3 1 2 1 0 1	7.0 5.5 3.5 3.0 2.5 2.0 1.5	2.0-29	2.0-29 - - 1.0-1 - - - 1.0-2		1-0 - -	Int-Yds	- - -	Blks	<u>OBH</u>
23 Shelton, Mason 26 Orren, Seth 13 Jett, Jackson 17 Burchfield, Lou 30 Myers, William 80 Cox, Michael 1 Burks, Dj 32 Braden, Zach 45 Ensley, Ethan	6 4 3 2 2 2 1 1 1	2 3 1 2 1 0 1 1	7.0 5.5 3.5 3.0 2.5 2.0 1.5 1.5	2.0-29	2.0-29 - - 1.0-1 - - - 1.0-2 1.0-2		1-0 - -	Int-Yds	- - -	Blks	OBH
23 Shelton, Mason 26 Orren, Seth 13 Jett, Jackson 17 Burchfield, Lou 30 Myers, William 80 Cox, Michael 1 Burks, Dj 32 Braden, Zach 45 Ensley, Ethan 28 Garner, Brock	6 4 3 2 2 2 1 1 1	2 3 1 2 1 0 1 1 1	7.0 5.5 3.5 3.0 2.5 2.0 1.5 1.5 1.0	2.0-29	2.0-29 - - 1.0-1 - - - 1.0-2 1.0-2		1-0 - -	Int-Yds	- - -	Blks	OBH
23 Shelton, Mason 26 Orren, Seth 13 Jett, Jackson 17 Burchfield, Lou 30 Myers, William 80 Cox, Michael 1 Burks, Dj 32 Braden, Zach 45 Ensley, Ethan 28 Garner, Brock 20 Rouse, Caleb	6 4 3 2 2 2 1 1 1 1	2 3 1 2 1 0 1 1 1 0 0	7.0 5.5 3.5 3.0 2.5 2.0 1.5 1.5 1.0	2.0-29	2.0-29 - - 1.0-1 - - - 1.0-2 1.0-2		1-0 - -	Int-Yds	1	Blks	QBH
23 Shelton, Mason 26 Orren, Seth 13 Jett, Jackson 17 Burchfield, Lou 30 Myers, William 80 Cox, Michael 1 Burks, Dj 32 Braden, Zach 45 Ensley, Ethan 28 Garner, Brock 20 Rouse, Caleb 85 Brooks, Matthew	6 4 3 2 2 2 1 1 1 1 1	2 3 1 2 1 0 1 1 1 0 0 2	7.0 5.5 3.5 3.0 2.5 2.0 1.5 1.5 1.0 1.0	2.0-29	2.0-29 - - 1.0-1 - - - 1.0-2 1.0-2		1-0 - -	Int-Yds	1 - - 1 - - - - 1	Blks	QBH 1
23 Shelton, Mason 26 Orren, Seth 13 Jett, Jackson 17 Burchfield, Lou 30 Myers, William 80 Cox, Michael 1 Burks, Dj 32 Braden, Zach 45 Ensley, Ethan 28 Garner, Brock 20 Rouse, Caleb 85 Brooks, Matthew 12 Shiver, Tanner	6 4 3 2 2 2 1 1 1 1 1 0 0	2 3 1 2 1 0 1 1 1 0 0 2 1 0 0 2	7.0 5.5 3.5 3.0 2.5 2.0 1.5 1.5 1.0 1.0 0.5	2.0-29	2.0-29 - - 1.0-1 - - - 1.0-2 1.0-2		1-0 - -	Int-Yds	1 - - 1 - - - - 1	Blks	

### Drive Chart (By Team) (Final) Ravenwood vs Maryville (Dec. 7, 2019 at Cookeville, Tenn.)

	Drive Started					Drive Ended			ned
Team	Qtr	Spot	Time	Obtained	Spot	Time	How lost	PI - Yds	TOP
RVNWO	1st	R32	10:03	Kickoff	R33	08:51	Punt	3 - 1	1:12
<b>RVNWO</b>		R17	07:18	Punt	R06	06:37	Fumble	2 - (11)	0:41
<b>RVNWO</b>		R39	05:03	Kickoff	MOO	01:48	*TOUCHDOWN	7 - 61	3:15
<b>RVNWO</b>	2nd	R32	07:14	Kickoff	R41	04:36	Punt	6 - 9	2:38
<b>RVNWO</b>		R40	00:16	Kickoff	M41	00:00	End of half	3 - 19	0:16
<b>RVNWO</b>	3rd	R50	11:55	Kickoff	M24	08:52	Fumble	8 - 26	3:03.
<b>RVNWO</b>		R20	05:24	Kickoff	R20	05:15	Interception	2 - 0	0:09
<b>RVNWO</b>		R37	02:14	Kickoff	R43	00:00	Punt	3 - 6	2:14
<b>RVNWO</b>	4th	R41	08:57	Punt	MOO	02:22	*TOUCHDOWN	8 - 59	6:35 .
<b>RVNWO</b>		R47	01:30	Fumble	MOO	00:27	*TOUCHDOWN	6 - 53	1:03

	1st	2nd	3rd	4th	1st	2nd	
Ravenwood	Qtr	Qtr	Qtr	Qtr	Half	Half	Total
Time of possession	05:25	03:08	06:07	07:38	08:33	13:45	22:18
3rd down conversions	0-2	2-3	0-2	1-2	2-5	1-4	3-9
Average field position	R29	R36	R35	R44	R32	R39	R35
4th down conversions	1-1	0-0	0-0	1-1	1-1	1-1	2-2

	Drive Started					Drive Ended			ned
Team	Qtr	Spot	Time	Obtained	Spot	Time	How lost	PI - Yds	TOP
MARYVL	1st	M20	12:00	Kickoff	R00	10:08	*TOUCHDOWN	6 - 80	1:52 .
MARYVL		M31	08:51	Punt	M39	07:18	Punt	3 - 8	1:33
MARYVL		R06	06:37	Fumble	R00	05:15	*TOUCHDOWN	3 - 6	1:22 .
MARYVL		M30	01:40	Kickoff	R00	07:20	*TOUCHDOWN	12 - 70	6:20 .
MARYVL	2nd	M14	04:36	Punt	R00	00:24	*TOUCHDOWN	13 - 86	4:12
MARYVL	3rd	M24	08:52	Fumble	R00	05:24	*TOUCHDOWN	8 - 76	3:28
MARYVL		R39	05:15	Interception	R00	02:50	*TOUCHDOWN	5 - 39	2:25 .
MARYVL	4th	M19	12:00	Punt	M27	08:57	Punt	4 - 8	3:03
MARYVL		M48	02:20	Kickoff	R47	01:30	Fumble	2 - 5	0:50
MARYVL		M49	00:25	Kickoff	M44	00:00	End of half	1 - (5)	0:25

	1st	2nd	3rd	4th	1st	2nd	
<u>Maryville</u>	Qtr	Qtr	Qtr	Qtr	Half	Half	Total
Time of possession	06:35	08:52	05:53	04:22	15:27	10:15	25:42
3rd down conversions	3-4	5-6	1-1	0-1	8-10	1-2	9-12
Average field position	M43	M14	M42	M38	M37	M40	M39
4th down conversions	0-0	1-1	0-0	0-0	1-1	0-0	1-1

### Drive Chart (By Quarter) (Final) Ravenwood vs Maryville (Dec. 7, 2019 at Cookeville, Tenn.)

	Drive Started					Drive	Consum	ned	
Team	Qtr	Spot	Time	Obtained	Spot	Time	How lost	PI - Yds	TOP
MARYVL	1st	M20	12:00	Kickoff	R00	10:08	*TOUCHDOWN	6 - 80	1:52 .
<b>RVNWO</b>		R32	10:03	Kickoff	R33	08:51	Punt	3 - 1	1:12
MARYVL		M31	08:51	Punt	M39	07:18	Punt	3 - 8	1:33
RVNWO		R17	07:18	Punt	R06	06:37	Fumble	2 - (11)	0:41
MARYVL		R06	06:37	Fumble	R00	05:15	*TOUCHDOWN	3 - 6	1:22 .
RVNWO		R39	05:03	Kickoff	MOO	01:48	*TOUCHDOWN	7 - 61	3:15
MARYVL		M30	01:40	Kickoff	R00	07:20	*TOUCHDOWN	12 - 70	6:20 .
<b>RVNWO</b>	2nd	R32	07:14	Kickoff	R41	04:36	Punt	6 - 9	2:38
MARYVL		M14	04:36	Punt	R00	00:24	*TOUCHDOWN	13 - 86	4:12
<b>RVNWO</b>		R40	00:16	Kickoff	M41	00:00	End of half	3 - 19	0:16
RVNWO	3rd	R50	11:55	Kickoff	M24	08:52	Fumble	8 - 26	3:03 .
MARYVL		M24	08:52	Fumble	R00	05:24	*TOUCHDOWN	8 - 76	3:28
RVNWO		R20	05:24	Kickoff	R20	05:15	Interception	2 - 0	0:09
MARYVL		R39	05:15	Interception	R00	02:50	*TOUCHDOWN	5 - 39	2:25.
RVNWO		R37	02:14	Kickoff	R43	00:00	Punt	3 - 6	2:14
MARYVL	4th	M19	12:00	Punt	M27	08:57	Punt	4 - 8	3:03
RVNWO		R41	08:57	Punt	MOO	02:22	*TOUCHDOWN	8 - 59	6:35 .
MARYVL		M48	02:20	Kickoff	R47	01:30	Fumble	2 - 5	0:50
RVNWO		R47	01:30	Fumble	MOO	00:27	*TOUCHDOWN	6 - 53	1:03
MARYVL		M49	00:25	Kickoff	M44	00:00	End of half	1 - (5)	0:25

### Play-by-Play Summary (1st quarter) Ravenwood vs Maryville (Dec. 7, 2019 at Cookeville, Tenn.)

Maryville captains: Russell, Chambers, Orren, Davis Ravenwood captains: Mason, Miller, Barton, Shouse Maryville won toss and receives; Ravenwood will defend North goal Akers, Luke kickoff 60 yards to the MARYVLO, touchback. Hodge, Travonis rush for 15 yards to the MARYVL35 (Moorman, G.), PENALTY MARYVL holding 1-10 Maryvl 20 10 yards to the MARYVL25. 1-5 MaryvI 25 1st and 5. 1-5 Maryvl 25 Chambers, Cade pass incomplete to Sloan, Brody (Barton, Graham). Chambers, Cade pass complete to Davis, Albert for 69 yards to the RVNWOOD6, 1ST DOWN 2-5 Maryvl 25 Р1 MARYVL (Rice, Bryan). Rvnwood 06 McGill, Parker rush for 2 yards to the RVNWOOD4 (Barton, Graham). 1-G Rvnwood 04 Timeout Maryville, clock 10:50. 2-G 2-G Rvnwood 04 Chambers, Cade rush for 3 yards to the RVNWOOD1 (Dawson, Myles; Miller, Avery). 3-G Rvnwood 01 Hodge, Travonis rush for 1 yard to the RVNWOOD0, TOUCHDOWN, clock 10:08. Rvnwood 03 Price, Corbin kick attempt good Maryville 7, Ravenwood 0 6 plays, 80 yards, 1:57 Orren, Seth kickoff 36 yards to the RVNWOOD24, Andrews, Trevor return 8 yards to the RVNWOOD32 (Orren, Seth). RAVENWOOD drive start at 10:03. 1-10 Rvnwood 32 Rice, Antonio rush for 3 yards to the RVNWOOD35 (Orren, Seth). Rvnwood 35 Pace, Connor rush for loss of 2 yards to the RVNWOOD33 (Braden, Zach). Rvnwood 33 Garcia, Brian pass incomplete to Johnston, Ross. Rvnwood 33 Akers, Luke punt 36 yards to the MARYVL31, fair catch by Davis, Albert. 3 plays, 1 yard, 1:12 MARYVILLE drive start at 08:51. 1-10 Maryvl 31 Hodge, Travonis rush for 3 yards to the MARYVL34 (Grimes, Reggie). 2-7 Maryvl 34 Chambers, Cade pass incomplete to Davis, Albert (Barton, Graham). Maryvl 34 3-7 Hodge, Travonis rush for 5 yards to the MARYVL39 (Colson, E.). Maryvl 39 Sloan, Brody punt 44 yards to the RVNWOOD17, downed. 3 plays, 8 yards, 1:33 RAVENWOOD drive start at 07:18. 1-10 Rvnwood 17 Rice, Antonio rush for 1 yard to the RVNWOOD18 (Shelton, Mason). Rvnwood 18 Garcia, Brian sacked for loss of 11 yards to the RVNWOOD7 (Shelton, Mason), fumble by Garcia, Brian recovered by MARYVL Burchfield, Lou at RVNWOOD6. 2 plays, minus 11 yards, 0:41 MARYVILLE drive start at 06:37. 1-G Rvnwood 06 Hodge, Travonis rush for 4 yards to the RVNWOOD2 (Barton, Graham). Rvnwood 02 McGill, Parker rush for 1 yard to the RVNWOOD1 (Barton, Graham). 3-G Rvnwood 01 Chambers, Cade rush for 1 yard to the RVNWOOD0, TOUCHDOWN, clock 05:15. Rvnwood 03 Price, Corbin kick attempt good. 1-G Maryville 14, Ravenwood 0 3 plays, 6 yards, 1:34 Orren, Seth kickoff 30 yards to the RVNWOOD30, Smitherman, Jt return 9 yards to the RVNWOOD39 (Shiver, Tanner; Orren, Seth). RAVENWOOD drive start at 05:03. 1-10 Rvnwood 39 Garcia, Brian pass complete to Craig, Shane for 10 yards to the RVNWOOD49, 1ST DOWN P1 RVNWOOD (Myers, William). 1-10 Rvnwood 49 Rice, Antonio rush for 4 yards to the MARYVL47 (Burks, Dj). 2-6 Maryvl 47 Garcia, Brian pass complete to Briningstool for 14 yards to the MARYVL33, 1ST DOWN Р2 RVNWOOD (Brooks, Matthew; Burks, Dj). Garcia, Brian pass complete to Briningstool for 4 yards to the MARYVL29 (Jett, 1-10 Maryvl 33 Jackson; Brooks, Matthew). Rice, Antonio rush for 4 yards to the MARYVL25 (Myers, William). 2-6 Maryvl 29 3-2 Maryvl 25 Pace, Connor rush for 1 yard to the MARYVL24 (Shelton, Mason). Maryvl 24 Timeout Ravenwood, clock 01:57. 4-1 Maryvl 24 PENALTY RVNWOOD false start (Craig, Shane) 4 yards to the MARYVL28. 4-1 4-5 Maryvl 28 Garcia, Brian pass complete to Mason, Andrew for 28 yards to the MARYVLO, 1ST DOWN P3 RVNWOOD, TOUCHDOWN, clock 01:48. 1-G Maryvl 03 Akers, Luke kick attempt good. Maryville 14, Ravenwood 7 7 plays, 61 yards, 3:23 Akers, Luke kickoff 56 yards to the MARYVL4, Davis, Albert return 26 yards to the MARYVL30 (Moorman, G.).

MARYVILLE drive start at 01:40.

1-10 Maryvl 30 Timeout Maryville, clock 01:40.

1-10 Maryvl 30 Chambers, Cade rush for 4 yards to the MARYVL34 (Colson, E.; Dawson, Myles).

2-6 Maryvl 34 Hodge, Travonis rush for no gain to the MARYVL34 (Miller, Avery; Dawson, Myles).

3-6 Maryvl 34 Hodge, Travonis rush for 12 yards to the MARYVL46, 1ST DOWN MARYVL (Creech, John).

R2

### Play-by-Play Summary (1st quarter) Ravenwood vs Maryville (Dec. 7, 2019 at Cookeville, Tenn.)

### END OF 1st QUARTER: Maryville 14, Ravenwood 7

		Time		1st D	owns	5	Convers	sions			
Quarter Summary	Score	Poss	R	Р	Χ	Т	3rd	4th	Rushing	Passing	Penalties
Ravenwood	7	05:16	0	3	0	3	0-2	1-1	7-(-1)	4-5-0-56	1-4
Maryville	14	06:44	1	1	0	2	2-3	0-0	12-51	1-3-0-69	1-10

### Quickie Statistics (1st quarter) Ravenwood vs Maryville (Dec. 7, 2019 at Cookeville, Tenn.)

Score

FIRST DOWNS

**RUSHES-YARDS (NET)** 

TOTAL OFFENSE PLAYS-YARDS

PASSING YDS (NET)

Passes Att-Comp-Int

Fumble Returns-Yards

Kickoff Returns-Yards

Punts (Number-Avg)

Fumbles-Lost

01:48

Interception Returns-Yards

Punt Returns-Yards

**RVNWOOD** 

7

3

7--1

5-4-0

12-55

0-0

0-0

0-0

1-1

2-17

1-36.0

56

MARYVL

14

69

0-0

0-0

0-0

0-0

7 - 14

1-26

1-44.0

12-51

3-1-0

15-120

2

1-4	1-10	
05:16	1-10 06: 44	
1 01 1	0 01 0	
Maryville		
Rushing	No. Gain Loss Net TD Lg Avg	
Hodge, Travonis		
Chambers, Cade	3 8 0 8 1 4 2.7	
McGill, Parker	2 3 0 3 0 2 1.5	
Passing	C-A-I Vds TD Long Sack	
	1-3-0 69 0 69 0	
onambers, cade	130 07 0 07 0	
Receivina	No. Yards TD Long	
Davis, Albert	1 69 0 69	
Punting	No. Yds Avg Long In20 TI	
<u>Punting</u> Sloan, Brody		<u>B</u>
Sloan, Brody	1 44 44.0 44 1	
	1 44 44.0 44 1	
Sloan, Brody	1 44 44.0 44 1	
Sloan, Brody  Punt Returns	1 44 44.0 44 1 No. Yards TD Long	
Sloan, Brody  Punt Returns  Kick Returns	1 44 44.0 44 1  No. Yards TD Long  No. Yards TD Long	
Sloan, Brody  Punt Returns  Kick Returns  Davis, Albert	1 44 44.0 44 1  No. Yards TD Long  No. Yards TD Long  1 26 0 26	
Sloan, Brody  Punt Returns  Kick Returns  Davis, Albert  Tackles	1 44 44.0 44 1  No. Yards TD Long  No. Yards TD Long  1 26 0 26  UA-A Total Sacks TFL	
Sloan, Brody  Punt Returns  Kick Returns  Davis, Albert  Tackles  Shelton, Mason	1 44 44.0 44 1  No. Yards TD Long  No. Yards TD Long  1 26 0 26  UA-A Total Sacks TFL  3-0 3.0 1.0 1.0	
Sloan, Brody  Punt Returns  Kick Returns  Davis, Albert  Tackles  Shelton, Mason Orren, Seth	1 44 44.0 44 1  No. Yards TD Long  No. Yards TD Long  1 26 0 26  UA-A Total Sacks TFL  3-0 3.0 1.0 1.0 2-1 2.5 0.0 0.0	
Sloan, Brody  Punt Returns  Kick Returns  Davis, Albert  Tackles  Shelton, Mason Orren, Seth Myers, William	1 44 44.0 44 1  No. Yards TD Long  No. Yards TD Long  1 26 0 26  UA-A Total Sacks TFL  3-0 3.0 1.0 1.0	
Sloan, Brody  Punt Returns  Kick Returns  Davis, Albert  Tackles  Shelton, Mason Orren, Seth	1 44 44.0 44 1  No. Yards TD Long  No. Yards TD Long  1 26 0 26   UA-A Total Sacks TFL  3-0 3.0 1.0 1.0 2-1 2.5 0.0 0.0 2-0 2.0 0.0 0.0	
Sloan, Brody  Punt Returns  Kick Returns  Davis, Albert  Tackles Shelton, Mason Orren, Seth Myers, William Burks, Dj	1 44 44.0 44 1  No. Yards TD Long  No. Yards TD Long  1 26 0 26   UA-A Total Sacks TFL  3-0 3.0 1.0 1.0 2-1 2.5 0.0 0.0 2-0 2.0 0.0 0.0 1-1 1.5 0.0 V-H	
Sloan, Brody  Punt Returns  Kick Returns  Davis, Albert  Tackles  Shelton, Mason Orren, Seth Myers, William	1 44 44.0 44 1  No. Yards TD Long  No. Yards TD Long  1 26 0 26   UA-A Total Sacks TFL  3-0 3.0 1.0 1.0 2-1 2.5 0.0 0.0 2-0 2.0 0.0 0.0 1-1 1.5 0.0 0.0  V-H  80 1:57 0-7	
	0 of 2 1 of 1  Maryville  Rushing Hodge, Travonis Chambers, Cade McGill, Parker  Passing Chambers, Cade	0 of 2       3 of 4         1 of 1       0 of 0     Maryville           Rushing       No. Gain Loss       Net TD Lg Avg         Hodge, Travonis       7 40 0 40 1 15 5.7         Chambers, Cade       3 8 0 8 1 4 2.7         McGill, Parker       2 3 0 3 0 2 1.5         Passing       C-A-I Yds TD Long Sack         Chambers, Cade       1-3-0 69 0 69 0         Receiving       No. Yards TD Long

RVNWOOD - Mason, Andrew 28 yd pass from Garcia, Brian (Akers, Luke kick), 7-61 3:23

# Play-by-Play Summary (2nd quarter) Ravenwood vs Maryville (Dec. 7, 2019 at Cookeville, Tenn.)

1-10 Maryvl 46 Start of 2nd quarter, clock 12:00.	
1-10 Maryvl 46 Chambers, Cade rush for 2 yards to the MARYVL48 (Dawson, Myles).	
2-8 Maryvl 48 Chambers, Cade pass complete to Hodge, Travonis for 6 yards to the RVNWOOD46 (Smith, Jordan).	
3-2 Rvnwood 46 McGill, Parker rush for 1 yard to the RVNWOOD45 (Grimes, Reggie).	
4-1 Rvnwood 45 Hodge, Travonis rush for 9 yards to the RVNWOOD36, 1ST DOWN MARYVL (Grimes, Reggie; Molette, Lee).	R3
1-10 Rvnwood 36 Chambers, Cade pass complete to Davis, Albert for 14 yards to the RVNWOOD22, 1ST DOWN MARYVL (Moorman, G.).	P4
1-10 Rvnwood 22 McGill, Parker rush for 2 yards to the RVNWOOD20 (Dawson, Myles; Miller, Avery).	
2-8 Rvnwood 20 Davis, Albert rush for 6 yards to the RVNWOOD14 (Dawson, Myles).	
3-2 Rvnwood 14 Hodge, Travonis rush for 3 yards to the RVNWOOD11, 1ST DOWN MARYVL (Barton, Graham).	R5
1-10 Rvnwood 11 Chambers, Cade pass complete to Maples, Ashton for 11 yards to the RVNWOODO, 1ST DOWN MARYVL, TOUCHDOWN, clock 07:20.	P6
1-G Rvnwood 03 Price, Corbin kick attempt good.	
Maryville 21, Ravenwood 7	
12 plays, 70 yards, 6:26	
Orren, Seth kickoff 37 yards to the RVNWOOD23, Andrews, Trevor return 9 yards to the	
RVNWOOD32 (Burchfield, Lou).	
RAVENWOOD drive start at 07:14.  1-10 Rvnwood 32 Rice, Antonio rush for 2 yards to the RVNWOOD34 (Orren, Seth; Burchfield, Lou).	
2-8 Rvnwood 34 Rice, Antonio rush for 4 yards to the RVNWOOD34 (Orien, Seth, Burchheid, Lod).	
3-4 Rvnwood 38 Garcia, Brian pass complete to Mason, Andrew for 10 yards to the RVNWOOD48, 1ST DOWN	P4
RVNWOOD (Orren, Seth).	
1-10 Rvnwood 48 Rice, Antonio rush for 3 yards to the MARYVL49 (Jett, Jackson).	
2-7 Maryvl 49 PENALTY RVNWOOD substitution infraction 5 yards to the RVNWOOD46.	
2-12 Rvnwood 46 PENALTY RVNWOOD delay of game 5 yards to the RVNWOOD41.	
<ul><li>2-17 Rvnwood 41 Garcia, Brian pass incomplete to Andrews, Trevor (Crowder, Drew).</li><li>3-17 Rvnwood 41 Garcia, Brian pass incomplete to Craig, Shane, QB hurry by Peek, Colton.</li></ul>	
4-17 Rvnwood 41 Timeout Maryville, clock 04:45.	
4-17 Rvnwood 41 Akers, Luke punt 45 yards to the MARYVL14, fair catch by Davis, Albert.	
6 plays, 9 yards, 2:38	
MARYVILLE drive start at 04:36.	
1-10 Maryvl 14 Chambers, Cade pass complete to Hodge, Travonis for 14 yards to the MARYVL28, 1ST DOWN MARYVL (Fisher, Jackson).	P7
1-10 Maryvl 28 Chambers, Cade pass complete to Hodge, Travonis for 3 yards to the MARYVL31 (Colson, E.; Gatlin, Ian).	
2-7 Maryvl 31 Hodge, Travonis rush for loss of 3 yards to the MARYVL28 (Grimes, Reggie; Miller, Avery).	
3-10 Maryvl 28 Chambers, Cade rush for 13 yards to the MARYVL41, 1ST DOWN MARYVL (Colson, E.).	R8
1-10 Maryvl 41 Chambers, Cade rush for 4 yards to the MARYVL45 (Grimes, Reggie).	
<ul> <li>2-6 Maryvl 45 Chambers, Cade pass complete to Davis, Albert for 4 yards to the MARYVL49 (Gatlin, Ian).</li> <li>3-2 Maryvl 49 Chambers, Cade pass complete to Hodge, Travonis for 6 yards to the RVNWOOD45, 1ST DOWN</li> </ul>	P9
MARYVL (Miller, Avery).	1 7
1-10 Rvnwood 45 Chambers, Cade rush for 2 yards to the RVNWOOD43 (Colson, E.; Dawson, Myles).	
2-8 Rvnwood 43 Hodge, Travonis rush for loss of 3 yards to the RVNWOOD46 (Barton, Graham; Smith, Jordan). 3-11 Rvnwood 46 Chambers, Cade pass complete to Davis, Albert for 13 yards to the RVNWOOD33, 1ST DOWN	P10
MARYVL (Gatlin, Ian).	
<ul><li>1-10 Rvnwood 33 Chambers, Cade pass incomplete to Hodge, Travonis.</li><li>2-10 Rvnwood 33 Chambers, Cade pass incomplete to Hodge, Travonis, QB hurry by Smith, Jordan.</li></ul>	
3-10 Rvnwood 33 Chambers, Cade rush for 33 yards to the RVNWOODO, 1ST DOWN MARYVL, TOUCHDOWN, clock	00:F2141
1-G Rvnwood 03 Price, Corbin kick attempt good.	
Maryville 28, Ravenwood 7	
13 plays, 86 yards, 4:20	
Orren, Seth kickoff 34 yards to the RVNWOOD26, Andrews, Trevor return 14 yards to the RVNWOOD40 (Orren, Seth; Myers, William).	
RAVENWOOD drive start at 00:16.	
1-10 Rvnwood 40 Garcia, Brian rush for 7 yards to the RVNWOOD47.	
2-3 Rvnwood 47 Garcia, Brian pass incomplete to Craig, Shane (Shiver, Tanner).	
3-3 Rvnwood 47 Garcia, Brian pass complete to Johnston, Ross for 12 yards to the MARYVL41, 1ST DOWN	P5
RVNWOOD (Shelton, Mason).	
End of half, clock 00:00.	

## 3 plays, 19 yards, 0:16 END OF 2nd QUARTER: Maryville 28, Ravenwood 7

		Time		1st D	owns	3	Conve	rsions			
Quarter Summary	Score	Poss	R	Р	X	Т	3rd	4th	Rushing	Passing	Penalties
Ravenwood	0	02:54	0	2	0	2	2-3	0-0	4-16	2-5-0-22	2-10
Maryville	14	09:06	4	5	0	9	5-6	1-1	12-69	8-10-0-71	0-0

### Quickie Statistics (Halftime) Ravenwood vs Maryville (Dec. 7, 2019 at Cookeville, Tenn.)

Score

FIRST DOWNS

**RUSHES-YARDS (NET)** 

TOTAL OFFENSE PLAYS-YARDS

PASSING YDS (NET)

Passes Att-Comp-Int

Fumble Returns-Yards

Kickoff Returns-Yards

Punts (Number-Avg)

Interception Returns-Yards

Punt Returns-Yards

**RVNWOOD** 

7

5

78

11-15

10-6-0

21-93

0-0

0-0

0-0

4-40

2-40.5

MARYVL

24-120

13-9-0 37-260

28

11

140

0-0

0-0

0-0

7 - 14

7 - 21

7 - 28

1-26

1-44.0

	Punts (Number-Avg)	2-40.5	1-44.0	
	Fumbles-Lost	1-1	0-0	
	Penalties-Yards	3-14	1-10	
	Possession Time	08:10	15:50	
	Third-Down Conversions	2 of 5	8 of 10	
	Fourth-Down Conversions	1 of 1	1 of 1	
Ravenwood		Maryville		
Rushing	No. Gain Loss Net TD Lg Avg	Rushing	No. Gain Loss Net T	D Lg Avg
Rice, Antonio	7 21 0 21 0 4 3.0	Chambers, Cade		2 33 7.8
Pace, Connor	2 1 2 -1 0 1 -0.5	Hodge, Travonis		1 15 4.2
Garcia, Brian	2 7 12 -5 0 7 -2.5	McGill, Parker		0 2 1.5
•		Davis, Albert	1 6 0 6	0 6 6.0
Dassing	CAL Vds TD Long Sock	Passing		ona Sock
<u>Passing</u> Garcia, Brian	C-A-I Yds TD Long Sack 6-10-0 78 1 28 1	Chambers, Cade	<u>C-A-I Yds TD I</u> 9-13-0 140 1	ong Sack 69 0
Garcia, Brian	6-10-0 /8 1 28 1	Chambers, Cade	9-13-0 140 1	69 0
Receiving	No. Yards TD Long	Receiving	No. Yards TD Lo	ng
Mason, Andrew	2 38 1 28	Davis, Albert		69
Briningstool	2 18 0 14	Hodge, Travonis	4 29 0	14
Johnston, Ross	1 12 0 12	Maples, Ashton		11
Craig, Shane	1 10 0 10	•		
5	N	<b>5</b>		
Punting	No. Yds Avg Long In20 TB 2 81 40.5 45 1 0	Punting	No. Yds Avg Long	
Akers, Luke	2 81 40.5 45 1 0	Sloan, Brody	1 44 44.0 44	1 0
Punt Returns	No. Yards TD Long	Punt Returns	No. Yards TD Lor	ng
Kick Returns	No. Yards TD Long	Kick Returns	No. Yards TD Lor	2.0
Andrews, Trevor	No. Yards TD Long 3 31 0 14	Davis, Albert		<u>19</u> 26
Smitherman, Jt	1 9 0 9	Davis, Albei t	1 20 0 .	20
Similiferman, 3t	1 7 0 7			
Tackles	UA-A Total Sacks TFL	Tackles	UA-A Total Sacks	TFL_
Barton, Graham	4-1 4.5 0.0 0.5	Orren, Seth	3-3 4.5 0.0	0.0
Dawson, Myles	2-5 4.5 0.0 0.0	Shelton, Mason	4-0 4.0 1.0	1.0
Grimes, Reggie	3-2 4.0 0.0 0.5	Myers, William	2-1 2.5 0.0	0.0
Colson, E.	2-3 3.5 0.0 0.0	Jett, Jackson	1-1 1.5 0.0	0.0
Qtr Time	Scoring Play			V-H
1st 10:08	MARYVL - Hodge, Travonis 1 yd run (Pr	ice. Corbin kick) 6-8	30 1:57	0 - 7
05:15	MARYVL - Chambers, Cade 1 yd run (Pr			0 - 14

RVNWOOD - Mason, Andrew 28 yd pass from Garcia, Brian (Akers, Luke kick), 7-61 3:23

MARYVL - Maples, Ashton 11 yd pass from Chambers, Cade (Price, Corbin kick), 12-70 6:26

MARYVL - Chambers, Cade 33 yd run (Price, Corbin kick), 13-86 4:20

01:48

07:20

00:24

2nd

### Play-by-Play Summary (3rd quarter) Ravenwood vs Maryville (Dec. 7, 2019 at Cookeville, Tenn.)

1-10 Mar		art of 3rd quarter, clock 12:00. ARYVL ball on MARYVL40. Orren, Seth kickoff 29 yards to the RVNWOOD31, Smitherman, Jt return 19 yards to the 50	
RAVENWOO	OD drive sta	yardline (Orren, Seth). art at 11:55.	
		ce, Antonio rush for loss of 2 yards to the RVNWOOD48 (Ensley, Ethan).	
	nwood 48 Rid	e, Antonio rush for 13 yards to the MARYVL39, 1ST DOWN RVNWOOD (Shelton, ison; Burchfield, Lou).	R6
1-10 Mar		ce, Connor rush for 1 yard to the MARYVL38 (Ensley, Ethan; Peek, Colton).	
		imes, Reggie rush for 4 yards to the MARYVL34 (Shelton, Mason; Braden, Zach).	
	Jac	rcia, Brian pass complete to Johnston, Ross for 4 yards to the MARYVL30 (Jett, ckson), PENALTY MARYVL roughing passer 15 yards to the MARYVL15, 1ST DOWN RVNWOOD.	X7
1-10 Mar 2-6 Mar		rcia, Brian rush for 4 yards to the MARYVL11. d and 6.	
2-6 Mar	ryvl 11 Pa ryvl 12 Ga	ce, Connor rush for loss of 1 yard to the MARYVL12 (Burchfield, Lou). rcia, Brian rush for loss of 7 yards to the MARYVL19, fumble by Garcia, Brian recovered	
	by	MARYVL Shelton, Mason at MARYVL24.	
MADVIIII	E drive star	8 plays, 26 yards, 3:03	
	Maryvl 24	Chambers, Cade pass complete to Davis, Albert for 5 yards to the MARYVL29 (Moorman, G.; Severance, Ben).	
	Maryvl 29 Maryvl 37	Hodge, Travonis rush for 8 yards to the MARYVL37, 1ST DOWN MARYVL (Smith, Jordan). Hodge, Travonis rush for 14 yards to the RVNWOOD49, 1ST DOWN MARYVL (Severance, Ben).	R12 R13
		9 Hodge, Travonis rush for 4 yards to the RVNWOOD45 (Grimes, Reggie).	
2-6		5 Chambers, Cade pass complete to Maples, Ashton for 8 yards to the RVNWOOD37, 1ST DOWN MARYVL (Colson, E.).	P14
		7 Chambers, Cade rush for 9 yards to the RVNWOOD28 (Severance, Ben).	D1 F
2-1	RVNW000 2	8 McGill, Parker rush for 2 yards to the RVNWOOD26, 1ST DOWN MARYVL (Colson, E.; Miller, Avery).	R15
1-10	Rvnwood 2	6 Hodge, Travonis rush for 26 yards to the RVNWOODO, 1ST DOWN MARYVL, TOUCHDOWN, clock 05:24.	R16
1-G		3 PENALTY RVNWOOD encroachment 2 yards to the RVNWOOD1.	
1-G 1-G		3 PENALTY RVNWOOD encroachment 2 yards to the RVNWOOD1. 1 Price, Corbin kick attempt failed.	
1-G	Rvnwood 0	3 PENALTY RVNWOOD encroachment 2 yards to the RVNWOOD1. 1 Price, Corbin kick attempt failed. Maryville 34, Ravenwood 7	
1-G		3 PENALTY RVNWOOD encroachment 2 yards to the RVNWOOD1. 1 Price, Corbin kick attempt failed.  Maryville 34, Ravenwood 7  PENALTY RVNWOOD personal foul 15 yards to the RVNWOOD45.	
1-G	Rvnwood 0	3 PENALTY RVNWOOD encroachment 2 yards to the RVNWOOD1. 1 Price, Corbin kick attempt failed.	
1-G 1-G RAVENWOO	Maryvl 40  OD drive sta	3 PENALTY RVNWOOD encroachment 2 yards to the RVNWOOD1.  1 Price, Corbin kick attempt failed.  Maryville 34, Ravenwood 7  PENALTY RVNWOOD personal foul 15 yards to the RVNWOOD45.  8 plays, 76 yards, 3:28  Orren, Seth kickoff 45 yards to the RVNWOOD0, touchback.  art at 05:24.	
1-G 1-G RAVENWOO 1-10 Rvr	Maryvl 40  DD drive stanwood 20 Ga	3 PENALTY RVNWOOD encroachment 2 yards to the RVNWOOD1.  1 Price, Corbin kick attempt failed.  Maryville 34, Ravenwood 7  PENALTY RVNWOOD personal foul 15 yards to the RVNWOOD45.  8 plays, 76 yards, 3:28  Orren, Seth kickoff 45 yards to the RVNWOOD0, touchback.  art at 05:24.  rcia, Brian pass incomplete to Briningstool.	
1-G 1-G RAVENWOO 1-10 Rvr	Maryvl 40  DD drive statewood 20 Gaanwood	3 PENALTY RVNWOOD encroachment 2 yards to the RVNWOOD1.  1 Price, Corbin kick attempt failed.  Maryville 34, Ravenwood 7  PENALTY RVNWOOD personal foul 15 yards to the RVNWOOD45.  8 plays, 76 yards, 3:28  Orren, Seth kickoff 45 yards to the RVNWOOD0, touchback.  art at 05:24.  rcia, Brian pass incomplete to Briningstool.  rcia, Brian pass intercepted by Crowder, Drew at the RVNWOOD39, Crowder, Drew return 0	
1-G 1-G RAVENWOO 1-10 Rvr	Maryvl 40  DD drive statewood 20 Gaanwood	3 PENALTY RVNWOOD encroachment 2 yards to the RVNWOOD1.  1 Price, Corbin kick attempt failed.  Maryville 34, Ravenwood 7  PENALTY RVNWOOD personal foul 15 yards to the RVNWOOD45.  8 plays, 76 yards, 3:28  Orren, Seth kickoff 45 yards to the RVNWOOD0, touchback.  art at 05:24.  rcia, Brian pass incomplete to Briningstool.  rcia, Brian pass intercepted by Crowder, Drew at the RVNWOOD39, Crowder, Drew return 0 rds to the RVNWOOD39.	
1-G 1-G RAVENWOO 1-10 Rvr 2-10 Rvr	Maryvl 40  DD drive statewood 20 Gaanwood	3 PENALTY RVNWOOD encroachment 2 yards to the RVNWOOD1.  1 Price, Corbin kick attempt failed.  Maryville 34, Ravenwood 7  PENALTY RVNWOOD personal foul 15 yards to the RVNWOOD45.  8 plays, 76 yards, 3:28  Orren, Seth kickoff 45 yards to the RVNWOOD0, touchback.  art at 05:24.  rcia, Brian pass incomplete to Briningstool.  rcia, Brian pass intercepted by Crowder, Drew at the RVNWOOD39, Crowder, Drew return 0 rds to the RVNWOOD39.  2 plays, 0 yards, 0:09	
1-G 1-G 1-G RAVENWOO 1-10 Rvr 2-10 Rvr MARYVILLE 1-10	Maryvl 40  DD drive stanwood 20 Ganwood 20 Ganwood 20 Ganwood 20 Ganwood 30 G	3 PENALTY RVNWOOD encroachment 2 yards to the RVNWOOD1.  1 Price, Corbin kick attempt failed.  Maryville 34, Ravenwood 7  PENALTY RVNWOOD personal foul 15 yards to the RVNWOOD45.  8 plays, 76 yards, 3:28  Orren, Seth kickoff 45 yards to the RVNWOOD0, touchback.  art at 05:24.  rcia, Brian pass incomplete to Briningstool.  rcia, Brian pass intercepted by Crowder, Drew at the RVNWOOD39, Crowder, Drew return 0 rds to the RVNWOOD39.  2 plays, 0 yards, 0:09  t at 05:15.  9 Chambers, Cade rush for 5 yards to the RVNWOOD34 (Smith, Jordan; Miller, Avery).	
1-G 1-G RAVENWOO 1-10 Rvr 2-10 Rvr	Maryvl 40  DD drive stanwood 20 Ganwood 20 Ganwood 20 Ganwood 30 Ganwood 30 Ganwood 30 Ganwood 30 Ganwood 30 Rvnwood 30 R	3 PENALTY RVNWOOD encroachment 2 yards to the RVNWOOD1.  1 Price, Corbin kick attempt failed.  Maryville 34, Ravenwood 7  PENALTY RVNWOOD personal foul 15 yards to the RVNWOOD45.  8 plays, 76 yards, 3:28  Orren, Seth kickoff 45 yards to the RVNWOOD0, touchback.  art at 05:24.  rcia, Brian pass incomplete to Briningstool.  rcia, Brian pass intercepted by Crowder, Drew at the RVNWOOD39, Crowder, Drew return 0 rds to the RVNWOOD39.  2 plays, 0 yards, 0:09  t at 05:15.  9 Chambers, Cade rush for 5 yards to the RVNWOOD34 (Smith, Jordan; Miller, Avery).  4 Hodge, Travonis rush for 4 yards to the RVNWOOD30 (Grimes, Reggie; Miller, Avery).  5 McGill, Parker rush for 1 yard to the RVNWOOD29, 1ST DOWN MARYVL (Davis, Richard; Grimes,	R17
1-G 1-G 1-G RAVENWOO 1-10 Rvr 2-10 Rvr MARYVILLE 1-10 2-5 3-1	Maryvl 40  DD drive stanwood 20 Ganwood 20 Ganwood 20 Ganwood 30 Ganwood 30 Rvnwood 30 R	3 PENALTY RVNWOOD encroachment 2 yards to the RVNWOOD1.  1 Price, Corbin kick attempt failed.  Maryville 34, Ravenwood 7  PENALTY RVNWOOD personal foul 15 yards to the RVNWOOD45.  8 plays, 76 yards, 3:28  Orren, Seth kickoff 45 yards to the RVNWOOD0, touchback.  art at 05:24.  rcia, Brian pass incomplete to Briningstool.  rcia, Brian pass intercepted by Crowder, Drew at the RVNWOOD39, Crowder, Drew return 0  rds to the RVNWOOD39.  2 plays, 0 yards, 0:09  t at 05:15.  9 Chambers, Cade rush for 5 yards to the RVNWOOD34 (Smith, Jordan; Miller, Avery).  4 Hodge, Travonis rush for 4 yards to the RVNWOOD30 (Grimes, Reggie; Miller, Avery).  5 McGill, Parker rush for 1 yard to the RVNWOOD29, 1ST DOWN MARYVL (Davis, Richard; Grimes, Reggie).	
1-G 1-G 1-G RAVENWOO 1-10 Rvr 2-10 Rvr MARYVILLE 1-10 2-5 3-1	Maryvl 40  DD drive stanwood 20 Ganwood 20 Ganwood 30 Ganwood 30 Ganwood 30 Rvnwood 30 Rvnwood 30 Rvnwood 30 Rvnwood 30 Rvnwood 20 R	3 PENALTY RVNWOOD encroachment 2 yards to the RVNWOOD1.  1 Price, Corbin kick attempt failed.  Maryville 34, Ravenwood 7  PENALTY RVNWOOD personal foul 15 yards to the RVNWOOD45.  8 plays, 76 yards, 3:28  Orren, Seth kickoff 45 yards to the RVNWOOD0, touchback.  art at 05:24.  rcia, Brian pass incomplete to Briningstool.  rcia, Brian pass intercepted by Crowder, Drew at the RVNWOOD39, Crowder, Drew return 0 rds to the RVNWOOD39.  2 plays, 0 yards, 0:09  t at 05:15.  9 Chambers, Cade rush for 5 yards to the RVNWOOD34 (Smith, Jordan; Miller, Avery).  4 Hodge, Travonis rush for 4 yards to the RVNWOOD30 (Grimes, Reggie; Miller, Avery).  5 McGill, Parker rush for 1 yard to the RVNWOOD29, 1ST DOWN MARYVL (Davis, Richard; Grimes, Reggie).  9 Hodge, Travonis rush for 10 yards to the RVNWOOD19, 1ST DOWN MARYVL (Colson, E.).	R18
1-G 1-G 1-G RAVENWOO 1-10 Rvr 2-10 Rvr MARYVILLE 1-10 2-5 3-1	Rvnwood 0  Maryvl 40  DD drive stanwood 20 Ganwood 20 Ganwood 30 Rvnwood 30 Rvnwood 30 Rvnwood 21 Rvnwood 11	PENALTY RVNWOOD encroachment 2 yards to the RVNWOOD1.  Price, Corbin kick attempt failed.  Maryville 34, Ravenwood 7  PENALTY RVNWOOD personal foul 15 yards to the RVNWOOD45.  8 plays, 76 yards, 3:28  Orren, Seth kickoff 45 yards to the RVNWOOD0, touchback.  art at 05:24.  rcia, Brian pass incomplete to Briningstool.  rcia, Brian pass intercepted by Crowder, Drew at the RVNWOOD39, Crowder, Drew return 0 rds to the RVNWOOD39.  2 plays, 0 yards, 0:09  t at 05:15.  9 Chambers, Cade rush for 5 yards to the RVNWOOD34 (Smith, Jordan; Miller, Avery).  4 Hodge, Travonis rush for 4 yards to the RVNWOOD30 (Grimes, Reggie; Miller, Avery).  5 McGill, Parker rush for 1 yard to the RVNWOOD29, 1ST DOWN MARYVL (Davis, Richard; Grimes, Reggie).  9 Hodge, Travonis rush for 10 yards to the RVNWOOD19, 1ST DOWN MARYVL (Colson, E.).  9 PENALTY RVNWOOD personal foul 10 yards to the RVNWOOD9, 1ST DOWN MARYVL.	
1-G 1-G 1-G RAVENWOO 1-10 Rvr 2-10 Rvr MARYVILLE 1-10 2-5 3-1 1-10 1-10	Rvnwood 0  Maryvl 40  DD drive stanwood 20 Ganwood 20 Ganwood 30 Rvnwood 30 Rvnwood 30 Rvnwood 10 Rvnwood 10 Rvnwood 00 R	3 PENALTY RVNWOOD encroachment 2 yards to the RVNWOOD1. 1 Price, Corbin kick attempt failed.  Maryville 34, Ravenwood 7  PENALTY RVNWOOD personal foul 15 yards to the RVNWOOD45.  8 plays; 76 yards, 3:28  Orren, Seth kickoff 45 yards to the RVNWOOD0, touchback.  art at 05:24.  rcia, Brian pass incomplete to Briningstool.  rcia, Brian pass intercepted by Crowder, Drew at the RVNWOOD39, Crowder, Drew return 0 rds to the RVNWOOD39.  2 plays, 0 yards, 0:09  t at 05:15. 9 Chambers, Cade rush for 5 yards to the RVNWOOD34 (Smith, Jordan; Miller, Avery). 4 Hodge, Travonis rush for 4 yards to the RVNWOOD30 (Grimes, Reggie; Miller, Avery). 50 McGill, Parker rush for 1 yard to the RVNWOOD29, 1ST DOWN MARYVL (Davis, Richard; Grimes, Reggie). 9 Hodge, Travonis rush for 10 yards to the RVNWOOD19, 1ST DOWN MARYVL (Colson, E.). 9 PENALTY RVNWOOD personal foul 10 yards to the RVNWOOD9, 1ST DOWN MARYVL. 9 Chambers, Cade pass complete to Davis, Albert for 9 yards to the RVNWOOD0, TOUCHDOWN, clock 02:50.	R18
1-G 1-G 1-G 1-G RAVENWOO 1-10 Rvr 2-10 Rvr MARYVILLE 1-10 2-5 3-1 1-10 1-10 1-G	Rvnwood 0  Maryvl 40  DD drive stanwood 20 Ganwood 20 Ganwood 30 Rvnwood 30 Rvnwood 30 Rvnwood 10 Rvnwood 10 Rvnwood 00 R	3 PENALTY RVNWOOD encroachment 2 yards to the RVNWOOD1. 1 Price, Corbin kick attempt failed.  Maryville 34, Ravenwood 7  PENALTY RVNWOOD personal foul 15 yards to the RVNWOOD45.  8 plays, 76 yards, 3:28  Orren, Seth kickoff 45 yards to the RVNWOOD0, touchback.  art at 05:24.  rcia, Brian pass incomplete to Briningstool.  rcia, Brian pass intercepted by Crowder, Drew at the RVNWOOD39, Crowder, Drew return 0  rds to the RVNWOOD39.  2 plays, 0 yards, 0:09  t at 05:15. 9 Chambers, Cade rush for 5 yards to the RVNWOOD34 (Smith, Jordan; Miller, Avery). 4 Hodge, Travonis rush for 4 yards to the RVNWOOD30 (Grimes, Reggie; Miller, Avery). 5 McGill, Parker rush for 1 yard to the RVNWOOD29, 1ST DOWN MARYVL (Davis, Richard; Grimes, Reggie). 9 Hodge, Travonis rush for 10 yards to the RVNWOOD19, 1ST DOWN MARYVL (Colson, E.). 9 PENALTY RVNWOOD personal foul 10 yards to the RVNWOOD9, 1ST DOWN MARYVL. 9 Chambers, Cade pass complete to Davis, Albert for 9 yards to the RVNWOOD0, TOUCHDOWN, clock 02:50.  3 Chambers, Cade pass attempt to Davis, Albert good.  Maryville 42, Ravenwood 7	R18
1-G 1-G 1-G 1-G RAVENWOO 1-10 Rvr 2-10 Rvr MARYVILLE 1-10 2-5 3-1 1-10 1-10 1-G	Rvnwood 0  Maryvl 40  DD drive stanwood 20 Ganwood 20 Ganwood 30 Rvnwood 30 Rvnwood 30 Rvnwood 10 Rvnwood 10 Rvnwood 00 R	3 PENALTY RVNWOOD encroachment 2 yards to the RVNWOOD1. 1 Price, Corbin kick attempt failed.  Maryville 34, Ravenwood 7  PENALTY RVNWOOD personal foul 15 yards to the RVNWOOD45.  8 plays, 76 yards, 3:28  Orren, Seth kickoff 45 yards to the RVNWOOD0, touchback.  art at 05:24.  rcia, Brian pass incomplete to Briningstool.  rcia, Brian pass intercepted by Crowder, Drew at the RVNWOOD39, Crowder, Drew return 0  rds to the RVNWOOD39.  2 plays, 0 yards, 0:09  t at 05:15. 9 Chambers, Cade rush for 5 yards to the RVNWOOD34 (Smith, Jordan; Miller, Avery). 4 Hodge, Travonis rush for 4 yards to the RVNWOOD30 (Grimes, Reggie; Miller, Avery). 5 McGill, Parker rush for 1 yard to the RVNWOOD29, 1ST DOWN MARYVL (Davis, Richard; Grimes, Reggie). 9 Hodge, Travonis rush for 10 yards to the RVNWOOD19, 1ST DOWN MARYVL (Colson, E.). 9 PENALTY RVNWOOD personal foul 10 yards to the RVNWOOD9, 1ST DOWN MARYVL. 9 Chambers, Cade pass complete to Davis, Albert for 9 yards to the RVNWOOD0, TOUCHDOWN, clock 02:50. 3 Chambers, Cade pass attempt to Davis, Albert good.  Maryville 42, Ravenwood 7  5 plays, 39 yards, 3:01	R18
1-G 1-G 1-G 1-G 1-G RAVENWOO 1-10 Rvr 2-10 Rvr MARYVILLE 1-10 2-5 3-1 1-10 1-G 1-G	Rvnwood 0  Maryvl 40  DD drive stanwood 20 Ganwood 20 Ganwood 30 Rvnwood 31 Rvnwood 31 Rvnwood 11 Rvnwood 00 Rvnwood 00 Rvnwood 00 Rvnwood 00	3 PENALTY RVNWOOD encroachment 2 yards to the RVNWOOD1. 1 Price, Corbin kick attempt failed.  Maryville 34, Ravenwood 7  PENALTY RVNWOOD personal foul 15 yards to the RVNWOOD45.  8 plays, 76 yards, 3:28  Orren, Seth kickoff 45 yards to the RVNWOOD0, touchback.  art at 05:24.  rcia, Brian pass incomplete to Briningstool.  rcia, Brian pass intercepted by Crowder, Drew at the RVNWOOD39, Crowder, Drew return 0 rds to the RVNWOOD39.  2 plays, 0 yards, 0:09  t at 05:15. 9 Chambers, Cade rush for 5 yards to the RVNWOOD34 (Smith, Jordan; Miller, Avery). 4 Hodge, Travonis rush for 4 yards to the RVNWOOD30 (Grimes, Reggie; Miller, Avery). 50 McGill, Parker rush for 1 yard to the RVNWOOD29, 1ST DOWN MARYVL (Davis, Richard; Grimes, Reggie). 9 Hodge, Travonis rush for 10 yards to the RVNWOOD19, 1ST DOWN MARYVL (Colson, E.). 9 PENALTY RVNWOOD personal foul 10 yards to the RVNWOOD9, 1ST DOWN MARYVL. 9 Chambers, Cade pass complete to Davis, Albert for 9 yards to the RVNWOOD0, TOUCHDOWN, clock 02:50. 3 Chambers, Cade pass attempt to Davis, Albert good.  Maryville 42, Ravenwood 7  5 plays, 39 yards, 3:01  Orren, Seth kickoff 35 yards to the RVNWOOD25, Andrews, Trevor return 12 yards to the RVNWOOD37 (Jett, Jackson).	R18
1-G 1-G 1-G 1-G 1-G RAVENWOO 1-10 Rvr 2-10 Rvr MARYVILLE 1-10 2-5 3-1 1-10 1-G 1-G RAVENWOO	Rvnwood 0  Maryvl 40  DD drive stanwood 20 Ganwood 20 Ganwood 30 Rvnwood 30 Rvnwood 30 Rvnwood 10 Rvnwood 00 Rvnwood 00 Rvnwood 00 DD drive stanwood 00 DD drive stanwood 00 Rvnwood 00 DD drive stanwood 00 Rvnwood 00 DD drive stanwood 00 DD drive 00 DD	3 PENALTY RVNWOOD encroachment 2 yards to the RVNWOOD1. 1 Price, Corbin kick attempt failed.  Maryville 34, Ravenwood 7  PENALTY RVNWOOD personal foul 15 yards to the RVNWOOD45.  8 plays, 76 yards, 3:28  Orren, Seth kickoff 45 yards to the RVNWOOD0, touchback.  art at 05:24.  rcia, Brian pass incomplete to Briningstool.  rcia, Brian pass intercepted by Crowder, Drew at the RVNWOOD39, Crowder, Drew return 0 rds to the RVNWOOD39.  2 plays, 0 yards, 0:09  t at 05:15. 9 Chambers, Cade rush for 5 yards to the RVNWOOD34 (Smith, Jordan; Miller, Avery). 4 Hodge, Travonis rush for 4 yards to the RVNWOOD30 (Grimes, Reggie; Miller, Avery). 5 McGill, Parker rush for 1 yard to the RVNWOOD29, 1ST DOWN MARYVL (Davis, Richard; Grimes, Reggie). 9 Hodge, Travonis rush for 10 yards to the RVNWOOD19, 1ST DOWN MARYVL (Colson, E.). 9 PENALTY RVNWOOD personal foul 10 yards to the RVNWOOD9, 1ST DOWN MARYVL. 9 Chambers, Cade pass complete to Davis, Albert for 9 yards to the RVNWOOD0, TOUCHDOWN, clock 02:50. 3 Chambers, Cade pass attempt to Davis, Albert good.  Maryville 42, Ravenwood 7  5 plays, 39 yards, 3:07  Orren, Seth kickoff 35 yards to the RVNWOOD25, Andrews, Trevor return 12 yards to the RVNWOOD37 (Jett, Jackson).  art at 02:14.	R18
1-G 1-G 1-G 1-G 1-G 1-G RAVENWOO 1-10 Rvr 2-10 Rvr  MARYVILLE 1-10 2-5 3-1 1-10 1-G 1-G RAVENWOO 1-10 Rvr	Rvnwood 0  Maryvl 40  DD drive stanwood 20 Ganwood 20 Ganwood 30 Rvnwood 30 Rvnwood 30 Rvnwood 10 Rvnwood 00 Rvnwood 00 Rvnwood 00 DD drive stanwood 37 Ganwood 00 Rvnwood 37 Ganwood 37 Ganwood 37 Ganwood 00 Rvnwood 37 Ganwood 37 Ganwood 37 Ganwood 37 Ganwood 30 DD drive stanwood 37 Ganwood 37 Ganwood 30 DD drive stanwood 37 Ganwood 37 Ganwood 37 Ganwood 37 Ganwood 30 DD drive stanwood 37 Ganwood 37	3 PENALTY RVNWOOD encroachment 2 yards to the RVNWOOD1. 1 Price, Corbin kick attempt failed.  Maryville 34, Ravenwood 7  PENALTY RVNWOOD personal foul 15 yards to the RVNWOOD45.  8 plays, 76 yards, 3:28  Orren, Seth kickoff 45 yards to the RVNWOOD0, touchback. art at 05:24. rcia, Brian pass incomplete to Briningstool. rcia, Brian pass intercepted by Crowder, Drew at the RVNWOOD39, Crowder, Drew return 0 rds to the RVNWOOD39.  2 plays, 0 yards, 0:09  t at 05:15. 9 Chambers, Cade rush for 5 yards to the RVNWOOD34 (Smith, Jordan; Miller, Avery). 4 Hodge, Travonis rush for 4 yards to the RVNWOOD30 (Grimes, Reggie; Miller, Avery). 5 McGill, Parker rush for 1 yard to the RVNWOOD29, 1ST DOWN MARYVL (Davis, Richard; Grimes, Reggie). 9 Hodge, Travonis rush for 10 yards to the RVNWOOD19, 1ST DOWN MARYVL (Colson, E.). 9 PENALTY RVNWOOD personal foul 10 yards to the RVNWOOD9, 1ST DOWN MARYVL. 9 Chambers, Cade pass complete to Davis, Albert for 9 yards to the RVNWOOD0, TOUCHDOWN, clock 02:50. 3 Chambers, Cade pass attempt to Davis, Albert good.  Maryville 42, Ravenwood 7  5 plays, 39 yards, 3:01  Orren, Seth kickoff 35 yards to the RVNWOOD25, Andrews, Trevor return 12 yards to the RVNWOOD37 (Jett, Jackson). art at 02:14. rcia, Brian rush for 6 yards to the RVNWOOD43.	R18
1-G 1-G 1-G 1-G RAVENWOO 1-10 Rvr 2-10 Rvr MARYVILLE 1-10 2-5 3-1 1-10 1-G 1-G RAVENWOO 1-10 Rvr 2-4 Rvr	Rvnwood 0  Maryvl 40  DD drive starwood 20 Garwood 20 Garwood 30 Rvnwood 30 Rvnwood 30 Rvnwood 10 Rvnwood 00 R	3 PENALTY RVNWOOD encroachment 2 yards to the RVNWOOD1. 1 Price, Corbin kick attempt failed.  Maryville 34, Ravenwood 7  PENALTY RVNWOOD personal foul 15 yards to the RVNWOOD45.  8 plays, 76 yards, 3:28  Orren, Seth kickoff 45 yards to the RVNWOOD0, touchback.  art at 05:24.  rcia, Brian pass incomplete to Briningstool.  rcia, Brian pass intercepted by Crowder, Drew at the RVNWOOD39, Crowder, Drew return 0 rds to the RVNWOOD39.  2 plays, 0 yards, 0:09  t at 05:15. 9 Chambers, Cade rush for 5 yards to the RVNWOOD34 (Smith, Jordan; Miller, Avery). 4 Hodge, Travonis rush for 4 yards to the RVNWOOD30 (Grimes, Reggie; Miller, Avery). 5 McGill, Parker rush for 1 yard to the RVNWOOD29, 1ST DOWN MARYVL (Davis, Richard; Grimes, Reggie). 9 Hodge, Travonis rush for 10 yards to the RVNWOOD19, 1ST DOWN MARYVL (Colson, E.). 9 PENALTY RVNWOOD personal foul 10 yards to the RVNWOOD9, 1ST DOWN MARYVL. 9 Chambers, Cade pass complete to Davis, Albert for 9 yards to the RVNWOOD0, TOUCHDOWN, clock 02:50. 3 Chambers, Cade pass attempt to Davis, Albert good.  Maryville 42, Ravenwood 7  5 plays, 39 yards, 3:07  Orren, Seth kickoff 35 yards to the RVNWOOD25, Andrews, Trevor return 12 yards to the RVNWOOD37 (Jett, Jackson).  art at 02:14.	R18

MARYVILLE drive start at 00:00.

3 plays, 6 yards, 2:14

### Play-by-Play Summary (3rd quarter) Ravenwood vs Maryville (Dec. 7, 2019 at Cookeville, Tenn.)

		Time		1st D	owns	;	Convers	sions			
Quarter Summary	Score	Poss	R	Р	Χ	Т	3rd	4th	Rushing	Passing	Penalties
Ravenwood	0	05:26	1	0	1	2	0-2	0-0	8-13	1-5-1-4	3-27
Maryville	14	06:29	6	1	1	8	1-1	0-0	10-83	3-3-0-22	1-15

## Quickie Statistics (3rd quarter) Ravenwood vs Maryville (Dec. 7, 2019 at Cookeville, Tenn.)

Score

Ravenwood Rushing

Rice, Antonio

Pace, Connor

Garcia, Brian

Grimes, Reggie

No.

FIRST DOWNS

**RUSHES-YARDS (NET)** 

PASSING YDS (NET)	82	162		
Passes Att-Comp-Int	15-7-1	16-12-0		
TOTAL OFFENSE PLAYS-YAR	DS 34-110	50-365		
Fumble Returns-Yards	0-0	0-0		
Punt Returns-Yards	0-0	0-0		
Kickoff Returns-Yards	6-71	1-26		
Interception Returns-Yards	0-0	1-0		
Punts (Number-Avg)	3-39.7	1-44.0		
Fumbles-Lost	2-2	0-0		
Penalties-Yards	6-41	2-25		
Possession Time	13:36	22:19		
Third-Down Conversions	2 of 7	9 of 11		
Fourth-Down Conversions	1 of 1	1 of 1		
	Maryville			
lo. Gain Loss Net TD Lg Avg	Rushing	No. Gain Loss	s Net TD Lg	Avg
9 34 2 32 0 13 3.6	Hodge, Travonis	17 118 <i>6</i>	5 112 2 26	6.6
1 4 0 4 0 4 4.0	Chambers, Cade	10 76 (	76 2 33	7.6
4 2 3 -1 0 1 -0.2	McGill, Parker		9 0 2	1.5
5 17 24 -7 0 7 -1.4	Davis, Albert	1 6 (	0 6 0 6	6.0
C.A.I. Vdc. TD. Long. Sook	Dossing	C A I V	/do TD Long	Cook
C-A-I Yds TD Long Sack 7-15-1 82 1 28 1	<u>Passing</u> Chambers, Cade		<u>ds TD Long</u> 62 2 69	<u> </u>
7-15-1 62 1 26 1	Chambers, Cade	12-10-0	.02 2 09	U
No. Yards TD Long	Receiving	No. Yards	TD Long	
2 38 1 28	Davis, Albert	6 114	1 69	
2 18 0 14	Hodge, Travonis	4 29	0 14	
2 16 0 12	Maples, Ashton	2 19	1 11	
1 10 0 10				
lo. Yds Avg Long In20 TB	Punting	No. Yds A	vg Long In20	) ТВ
3 119 39.7 45 2 0	Sloan, Brody		4.0 44	
5 11, 5,1, 15 2 0	Cloan, brody	, ,, ,,		. 0
No. Yards TD Long	Punt Returns	No. Yards	TD Long	

**RVNWOOD** 

7

7

19-28

MARYVL

34-203

42

19

<u>Passing</u> Garcia, Brian	C-A-I Yds TD Long Sack 7-15-1 82 1 28 1	Passing C-A-I You Chambers, Cade 12-16-0 16	ds TD Long Sack 52 2 69 0
Receiving Mason, Andrew Briningstool Johnston, Ross Craig, Shane	No. Yards TD Long 2 38 1 28 2 18 0 14 2 16 0 12 1 10 0 10	ReceivingNo. YardsDavis, Albert6114Hodge, Travonis429Maples, Ashton219	TD Long 1 69 0 14 1 11
<u>Punting</u> Akers, Luke	No. Yds Avg Long In20 TB 3 119 39.7 45 2 0	Punting No. Yds Av Sloan, Brody 1 44 44	<u>/g Long In20 TB</u> .0 44 1 0
Punt Returns	No. Yards TD Long	Punt Returns No. Yards	TD Long
Kick Returns Andrews, Trevor Smitherman, Jt	No. Yards TD Long 4 43 0 14 2 28 0 19	Kick Returns No. Yards  Davis, Albert 1 26	TD Long 0 26
Tackles Colson, E. Grimes, Reggie Barton, Graham Dawson, Myles	UA-A         Total         Sacks         TFL           4-4         6.0         0.0         0.0           4-4         6.0         0.0         0.5           4-1         4.5         0.0         0.5           2-5         4.5         0.0         0.0	TacklesUA-ATotalOrren, Seth4-35.5Shelton, Mason4-25.0Jett, Jackson3-13.5Burchfield, Lou2-23.0	Sacks         TFL           0.0         0.0           1.0         1.0           0.0         0.0           0.0         1.0
Otr Time  1st 10:08  05:15	Scoring Play MARYVL - Hodge, Travonis 1 yd run (Pr MARYVL - Chambers, Cade 1 yd run (Pr	ice, Corbin kick), 3-6 1:34	V-H 0 - 7 0 - 14
01:48 2nd 07:20 00:24	RVNWOOD - Mason, Andrew 28 yd pass from Garcia, MARYVL - Maples, Ashton 11 yd pass from Chambers, MARYVL - Chambers, Cade 33 yd run (F	, Cade (Price, Corbin kick), 12-70 6:26 Price, Corbin kick), 13-86 4:20	7 - 14 7 - 21 7 - 28

Qtr	Time	Scoring Play	V-H
1st	10:08	MARYVL - Hodge, Travonis 1 yd run (Price, Corbin kick), 6-80 1:57	0 - 7
	05:15	MARYVL - Chambers, Cade 1 yd run (Price, Corbin kick), 3-6 1:34	0 - 14
	01:48	RVNWOOD - Mason, Andrew 28 yd pass from Garcia, Brian (Akers, Luke kick), 7-61 3:23	7 - 14
2nd	07:20	MARYVL - Maples, Ashton 11 yd pass from Chambers, Cade (Price, Corbin kick), 12-70 6:26	7 - 21
	00:24	MARYVL - Chambers, Cade 33 yd run (Price, Corbin kick), 13-86 4:20	7 - 28
3rd	05:24	MARYVL - Hodge, Travonis 26 yd run (Price, Corbin kick failed), 8-76 3:28	7 - 34
	02:50	MARYVL - Davis, Albert 9 yd pass from Chambers, Cade (Davis, Albert pass from Chambers, Cade), 5-39 3:01	7 - 42

### Play-by-Play Summary (4th quarter) Ravenwood vs Maryville (Dec. 7, 2019 at Cookeville, Tenn.)

	-10 Maryvl 1  -10 Maryvl 1		P20
'	-10 Maryvi i	9 Chambers, Cade pass complete to Shiver, Tanner for 10 yards to the MARYVL29, 1ST DOWN MARYVL (Fisher, Jackson).	P20
1	-10 Maryvl 2		
2	2-8 Maryvl 3		
3	3-12 Maryvl 2		
4	l-12 Maryvl 2	7 Sloan, Brody punt 32 yards to the RVNWOOD41, out-of-bounds.	
	, and the second	4 plays, 8 yards, 3:03	
RAVEN'	WOOD drive	start at 08:57.	
1-10	Rvnwood 41	Garcia, Brian sacked for loss of 18 yards to the RVNWOOD23 (Shelton, Mason), PENALTY	
		RVNWOOD intentional grounding (Garcia, Brian) 5 yards to the RVNWOOD18.	
2-33	Rvnwood 18	2nd and 33.	
2-33	Rvnwood 18	Garcia, Brian pass complete to Craig, Shane for 35 yards to the MARYVL47, 1ST DOWN	Х9
		RVNWOOD (Rouse, Caleb), PENALTY MARYVL personal foul (Shelton, Mason) 15 yards to the	
		MARYVL32, 1ST DOWN RVNWOOD.	
		1st and 10.	
		Grimes, Reggie rush for 15 yards to the MARYVL17, 1ST DOWN RVNWOOD (Shelton, Mason).	R10
	,	Timeout Maryville, clock 05:13.	
	,	Garcia, Brian pass incomplete to Briningstool (Brooks, Matthew).	
	,	2nd and 10.	
		Garcia, Brian rush for 12 yards to the MARYVL5, 1ST DOWN RVNWOOD.	R11
1-G	Maryvl 05	Garcia, Brian pass incomplete to Craig, Shane.	
2-G	,	Garcia, Brian pass incomplete to Briningstool.	
3-G	,	Garcia, Brian rush for 5 yards to the MARYVLO, TOUCHDOWN, clock 02:22.	
1-G	Maryvl 03	Akers, Luke kick attempt good.	
		Maryville 42 Rayenwood 14	

Maryville 42, Ravenwood 14 8 plays, 59 yards, 6:37

Akers, Luke kickoff 12 yards to the MARYVL48, on-side kick, recovered by MARYVL Ward, Sean on MARYVL48.

MARYVILLE drive start at 02:20.

- 1-10 Maryvl 48 McGill, Parker rush for 6 yards to the RVNWOOD46 (Smith, Jordan).
- 2-4 Rvnwood 46 Phillips, J. rush for loss of 3 yards to the RVNWOOD49, fumble by Phillips, J. recovered by RVNWOOD Davis, Richard at RVNWOOD47.

2 plays, 5 yards, 0:50

RAVENWOOD drive start at 01:30.

1-10	Rvnwood 47	Garcia, Brian pass complete to Briningstool for 12 yards to the MARYVL41, 1ST DOWN	P12
		RVNWOOD (Garner, Brock).	
1-10	Maryvl 41	Garcia, Brian pass incomplete to Briningstool.	
2-10	Maryvl 41	Garcia, Brian pass complete to Mason, Andrew for 6 yards to the MARYVL35 (Cox, Michael).	
3-4	Maryvl 35	Timeout Ravenwood, clock 00:47.	
3-4	Maryvl 35	Garcia, Brian pass incomplete to Craig, Shane.	
4-4	Maryvl 35	Garcia, Brian pass complete to Briningstool for 14 yards to the MARYVL21, 1ST DOWN	P13
		RVNWOOD (Cox, Michael).	
1-10	) Maryvl 21	Garcia, Brian pass complete to Briningstool for 21 yards to the MARYVLO, 1ST DOWN	P14

1-10 Maryvl 21 Garcia, Brian pass complete to Briningstool for 21 yards to the MARYVL0, 1ST DOWN RVNWOOD, TOUCHDOWN, clock 00:27.

1-G Maryvl 03 Akers, Luke kick attempt good.

### Maryville 42, Ravenwood 21

I-G Rvnwood 40 Timeout Ravenwood, clock 00:27.

6 plays, 53 yards, 1:05

Akers, Luke kickoff 11 yards to the MARYVL49, on-side kick, recovered by MARYVL Orren, Seth on MARYVL49.

MARYVILLE drive start at 00:25.

1-10 Maryvl 49 TEAM rush for loss of 5 yards to the MARYVL44.

End of game, clock 00:00.

FINAL

1 play, minus 5 yards, 0:25 SCORE: Maryville 42, Ravenwood 21

### Time 1st Downs Conversions Score 4th Rushing Penalties **Quarter Summary** Poss Х 3rd Passing 4-14 1-5 Ravenwood 14 07:42 4 1 7 1-2 1-1 5-10-0-88 5-(-2) Maryville 0 04:18 0 1 0 1 0-1 0-0 1-2-0-10 1-15

## Quickie Statistics (4th quarter) Ravenwood vs Maryville (Dec. 7, 2019 at Cookeville, Tenn.)

Score

Ravenwood Rushing

Rice, Antonio Grimes, Reggie Pace, Connor

Garcia, Brian

**Passing** Garcia, Brian

Receiving

<u>Punting</u>

Tackles

Colson, E.

Akers, Luke

Punt Returns

Kick Returns

Andrews, Trevor Smitherman, Jt

Grimes, Reggie

Barton, Graham

Smith, Jordan

Briningstool Mason, Andrew Craig, Shane Johnston, Ross

FIRST DOWNS

**RUSHES-YARDS (NET)** 

PASSING YDS (NET)

Passes Att-Comp-Int

**RVNWOOD** 

21

14

170

23-42

25-12-1

MARYVL

39-201

18-13-0

42

20


172

rasses Att-Comp-int	23-12-1	10-13-0		
TOTAL OFFENSE PLAYS-YAR	DS 48-212	57-373		
Fumble Returns-Yards	0-0	0-0		
Punt Returns-Yards	0-0	0-0		
Kickoff Returns-Yards	6-71	1-26		
Interception Returns-Yards	0-0	1-0		
Punts (Number-Avg)	3-39.7	2-38.0		
Fumbles-Lost	2-2	1-1		
Penalties-Yards	7-46	3-40		
Possession Time	21:18	26:37		
Third-Down Conversions	3 of 9	9 of 12		
Fourth-Down Conversions	2 of 2	1 of 1		
Tourth bown conversions	2 01 2	1 01 1		
	Maryville			
No. Gain Loss Net TD Lg Avg	Rushing	No. Gain Los	ss Net TD	Lg Avg
9 34 2 32 0 13 3.6	Hodge, Travonis	17 118	6 112 2	26 6.6
2 19 0 19 0 15 9.5	Chambers, Cade	10 76	0 76 2	33 7.6
4 2 3 -1 0 1 -0.2	McGill, Parker	8 15	4 11 0	6 1.4
8 34 42 -8 1 12 -1.0	Davis, Albert	1 6	0 6 0	6 6.0
	Davis, Albert	. 0	0 0 0	0 0.0
C-A-I Yds TD Long Sack	Passing		Yds TD Lo	ng Sack
12-25-1 170 2 35 2	Chambers, Cade	13-18-0	172 2	69 0
N V I TO I	D	NI X	<b>TD</b> 1	
No. Yards TD Long	Receiving	No. Yards		
5 65 1 21	Davis, Albert	6 114	1 69	
3 44 1 28 2 45 0 35	Hodge, Travonis	4 29		
	Maples, Ashton	2 19 1 10		
2 16 0 12	Shiver, Tanner	1 10	0 10	)
No. Yds Avg Long In20 TB	Punting	No. Yds	Avg Long	In20 TB
3 119 39.7 45 2 0	Sloan, Brody	2 76	38.0 44	1 0
	· ·			
No. Yards TD Long	Punt Returns	No. Yards	TD Long	L
No Verela TD Lever	Kiala Datawa	NI- VI-	TD	_
No. Yards TD Long	Kick Returns	No. Yards		
4 43 0 14	Davis, Albert	1 26	0 26	)
2 28 0 19				
UA-A Total Sacks TFL	Tackles	UA-A Tota	I Sacks	TFL
4-4 6.0 0.0 0.0	Shelton, Mason	6-2 7.0		2.0
4-4 6.0 0.0 0.5	Orren, Seth	4-3 5.5		0.0
4-2 5.0 0.0 1.5	Jett, Jackson	3-1 3.5		0.0
4-1 4.5 0.0 0.5	Burchfield, Lou	2-2 3.0		1.0
				-

Qtr	Time	Scoring Play	V-H
1st	10:08	MARYVL - Hodge, Travonis 1 yd run (Price, Corbin kick), 6-80 1:57	0 - 7
	05:15	MARYVL - Chambers, Cade 1 yd run (Price, Corbin kick), 3-6 1:34	0 - 14
	01:48	RVNWOOD - Mason, Andrew 28 yd pass from Garcia, Brian (Akers, Luke kick), 7-61 3:23	7 - 14
2nd	07:20	MARYVL - Maples, Ashton 11 yd pass from Chambers, Cade (Price, Corbin kick), 12-70 6:26	7 - 21
	00:24	MARYVL - Chambers, Cade 33 yd run (Price, Corbin kick), 13-86 4:20	7 - 28
3rd	05:24	MARYVL - Hodge, Travonis 26 yd run (Price, Corbin kick failed), 8-76 3:28	7 - 34
	02:50	MARYVL - Davis, Albert 9 yd pass from Chambers, Cade (Davis, Albert pass from Chambers, Cade), 5-39 3:01	7 - 42
4th	02:22	RVNWOOD - Garcia, Brian 5 yd run (Akers, Luke kick), 8-59 6:37	14 - 42
	00:27	RVNWOOD - Briningstool 21 yd pass from Garcia, Brian (Akers, Luke kick), 6-53 1:05	21 - 42

November 2 - November 29, 2018






### Notes:

All times are local time. In the first and second rounds the higher seeded team shall be the host school. In the third round and semifinals in even-numbered years the bottom team in each bracket shall be the host team. If two teams from the same region meet in the third round, the team seeded higher in the region standings shall host.

November 3 - December 1, 2017





### Notes:

All times are local time. In the first and second rounds the higher seeded team shall be the host school. In the third round and semifinals in odd-numbered years the top team in each bracket shall be the host team. If two teams from the same region meet in the third round, the team seeded higher in the region standings shall host.

November 4 - December 3, 2016





### Notes:

All times are local time. In all play-off games the higher seed shall host in the first, second, and third round of the playoffs. In the semifinals in even-numbered years the bottom team in each bracket shall be the host team. If two teams from the same region meet in the semifinal round, the team seeded higher in the region standings shall host.







two teams from the same region meet in the semifinal round, the team seeded higher in the region standings shall host.	

# Scoring Summary (Final) The Automated ScoreBook Ravenwood vs Maryville (Dec 05, 2015 at Cookeville, Tenn.)

Ravenwood (14-1) vs. Maryville (14-1)

Date: Dec 05, 2015 • Site: Cookeville, Tenn. • Stadium: Tucker Stadium

Attendance:

Score by Quarters	1	2	3	4	Total
Ravenwood	3	17	3	3	26
Maryville	7	10	0	0	17

Otr Time	Scoring Play	V-H
1st 05:59	RAV - Crews Holt 23 yd field goal, 11-75 4:17	3 - 0
03:25	MARY - Blake Watson 11 yd pass from Dylan Hopkins (Matthew Cone kick), 7-75 2:34	3 - 7
2nd 11:51	MARY - Matthew Cone 42 yd field goal, 8-19 2:49	3 - 10
10:28	RAV - Chris Rowland 63 yd pass from Andrew Rappe (Crews Holt kick), 3-70 1:23	10 - 10
09:05	MARY - Brian Tillery 12 yd pass from Dylan Hopkins (Matthew Cone kick), 3-63 1:23	10 - 17
03:33	RAV - Crews Holt 27 yd field goal, 15-62 5:32	13 - 17
01:09	RAV - Carter Nelson 5 yd pass from Chris Rowland (Crews Holt kick), 3-28 0:29	20 - 17
3rd 07:54	RAV - Crews Holt 42 yd field goal, 12-34 4:06	23 - 17
4th 05:29	RAV - Crews Holt 33 yd field goal, 4-7 1:24	26 - 17

Kickoff time: 7:00 pm • End of Game: 9:46 pm • Total elapsed time: 2:46 Officials: Referee: David Wade; Umpire: Chris Gilley; Linesman: T.Washington; Line judge: Kevin Davis; Back judge: Brandon Pipkin; Field judge: Greg Boston;

Side judge: Michael Hays; Center judge: Danny Jones; Temperature: 41 • Wind: Calm • Weather: Clear & Cold

Offensive MVP: Crews Holt (Ravenwood) Defensive MVP: T.D. Blackmon (Maryville)

# Team Statistics (Final) The Automated ScoreBook Ravenwood vs Maryville (Dec 05, 2015 at Cookeville, Tenn.)

	RAV	MARY
FIRST DOWNS	17	13
Rushing	11	3
Passing	5	9
Penalty	1	1
NET YARDS RUSHING	155	68
Rushing Attempts	57	27
Average Per Rush	2.7	2.5
Rushing Touchdowns	0	0
Yards Gained Rushing	202	112
Yards Lost Rushing	47	44
NET YARDS PASSING	156	198
Completions-Attempts-Int	10-15-1	10-24-3
Average Per Attempt	10.4	8.2
Average Per Completion	15.6	19.8
Passing Touchdowns	2	2
TOTAL OFFENSE YARDS	311	266
Total offense plays	72	51
Average Gain Per Play	4.3	5.2
Fumbles: Number-Lost	1-0	1-1
Penalties: Number-Yards	7-60	7-77
PUNTS-YARDS	3-104	5-145
Average Yards Per Punt	34.7	29.0
Net Yards Per Punt	28.0	27.6
Inside 20	1	2
50+ Yards	0	0
Touchbacks	1	0
Fair catch	2	0
KICKOFFS-YARDS	7-248	4-128
Average Yards Per Kickoff	35.4	32.0
Net Yards Per Kickoff	23.9	25.8
Touchbacks	0	0
Punt returns: Number-Yards-TD	2-7-0	0-0-0
Average Per Return	3.5	0.0
Kickoff returns: Number-Yds-TD	2-25-0	4-81-0
Average Per Return	12.5	20.2
Interceptions: Number-Yds-TD	3-17-0	1-4-0
Fumble Returns: Number-Yds-TD	0-0-0	0-0-0
Miscellaneous Yards	0	0
Possession Time	29:44	18:16
1st Quarter	5:02	6:58
2nd Quarter	8:41	3:19
3rd Quarter	7:45	4:15
4th Quarter	8:16	3:44
Third-Down Conversions	8 of 17	2 of 9
Fourth-Down Conversions	0 of 1	1 of 1
Red-Zone Scores-Chances	4-5	3-4
Touchdowns	1-5	2-4
Field goals	3-5	1-4
Sacks By: Number-Yards	2-21	1-7
PAT Kicks	2-2	2-2
Field Goals	4-5	1-1
Points off turnovers	7	3

# Individual Statistics (Final) The Automated ScoreBook Ravenwood vs Maryville (Dec 05, 2015 at Cookeville, Tenn.)

### Ravenwood

### Maryville

Rushing Connor Jeffries Andrew Rappe Chris Rowland TEAM Totals	No. Gain Loss         Net         TD         Lg         Avg           22         80         4         76         0         20         3.5           22         76         20         56         0         15         2.5           12         46         6         40         0         12         3.3           1         0         17         -17         0         0-17.0           57         202         47         155         0         20         2.7	Rushing N Jordan Ervin Christian Markham Dylan Hopkins Isaiah Cobb Dylan Hopkins Brian Tillery TEAM Totals	No. Gain Loss Net TD Lg Avg 6 28 1 27 0 19 4.5 5 30 9 21 0 23 4.2 11 43 28 15 0 23 1.4 1 8 0 8 0 8 8.0 2 2 1 1 0 2 0.5 1 1 0 1 0 1 1.0 1 0 5 -5 0 0 -5.0 27 112 44 68 0 23 2.5
Passing Andrew Rappe Chris Rowland Totals	C-A-I         Yds         TD         Long         Sack           9-14-1         151         1         63         1           1-1-0         5         1         5         0           10-15-1         156         2         63         1	Passing Dylan Hopkins Christian Markham Totals	C-A-I         Yds         TD         Long         Sack           9-23-3         139         2         29         2           1-1-0         59         0         59         0           10-24-3         198         2         59         2
Receiving Chris Rowland Nathan Facer Carter Nelson Nathan Freeman Totals	No.         Yards         TD         Long           5         117         1         63           2         28         0         17           2         6         1         5           1         5         0         5           10         156         2         63	Receiving Brian Tillery Christian Markham Dylan Hopkins Dylan Hopkins Kelby Brock Blake Watson Kyle Cunningham Cameron Walker Totals	No.         Yards         TD         Long           3         47         1         19           2         37         0         29           1         59         0         59           1         21         0         21           1         12         0         12           1         11         1         11           1         5         0         5           0         6         0         0           10         198         2         59
Punting Grayson Linde Totals	No.         Yds         Avg         Long         In20         TB           3         104         34.7         42         1         1           3         104         34.7         42         1         1	Punting N Luke Orren Totals	No.         Yds         Avg         Long         In20         TB           5         145         29.0         41         2         0           5         145         29.0         41         2         0
Returns Chris Rowland Andrew Lutgens Caelen Gleaves Tahj Williams Nate Stoner Totals	Punt         Kickoff         Intercept           No Yds         Lg No Yds         Lg No Yds         Lg           2         7         7         0         18         18         0         0         0           0         0         0         0         0         1         6         6           0         0         0         2         7         5         0         0         0           0         0         0         0         0         1         11         11           0         0         0         0         0         1         0         0           2         7         7         2         25         18         3         17         11	T.D. Blackmon Roman Nelson Drake Martin Jordan Ervin	Punt         Kickoff         Intercept           Io Yds         Lg No Yds         Lg No Yds         Lg           0         0         0         0         1         4         4           0         0         0         1         0         0         0         0           0         0         0         2         31         16         0         0         0           0         0         0         1         50         50         0         0         0           0         0         0         4         81         50         1         4         4
Field goals Crews Holt Crews Holt Crews Holt Crews Holt Crews Holt	Otr         Time         Dist         Result           1st         05:59         23 yards         Good           2nd         03:33         27 yards         Good           2nd         01:53         48 yards         Missed           3rd         07:54         42 yards         Good           4th         05:29         33 yards         Good		etr Time Dist Result nd 11:51 42 yards Good
Kickoffs Crews Holt	No. Yards Avg TB OB 7 248 35.4 0 0	Kickoffs N Matthew Cone	No. Yards Avg TB OB 4 128 32.0 0 0
All-purpose Chris Rowland Connor Jeffries Andrew Rappe Nathan Facer	Run         Rcv         KR         PR         IR         Total           40         117         18         7         0         182           76         0         0         0         76           56         0         0         0         56           0         28         0         0         0         28	All-purpose I Jordan Ervin Dylan Hopkins Christian Markham Brian Tillery	Run         Rcv         KR         PR         IR         Total           27         0         50         0         0         77           15         59         0         0         0         74           21         37         0         0         0         58           1         47         0         0         48

FUMBLES: Ravenwood-Andrew Rappe 1-0. Maryville-Dylan Hopkins 1-1.

### Defensive Statistics (Final) The Automated ScoreBook Ravenwood vs Maryville (Dec 05, 2015 at Cookeville, Tenn.)

# Ravenwood	Solo	Ast	Total :	Sacks-Yds	TFL-Yds	FF	FR-Yds	Int-Yds	BrUp	Blks	QBH
19 John Thompson	5	5	10	-	1.5-5	-	-	-	-	-	_
9 Nate Stoner	4	1	5	-	-	-	-	1-0	-	-	_
17 Andrew Lutgens	3	2	5	-	1.0-2	-	-	1-6	-	-	_
48 Jack Kopecky	2	0	2	2.0-21	2.0-21	1	1-0	-	-	-	_
21 Nick Stallcup	2	0	2	-	-	-	-	-	1	-	-
89 Brad Bloedorn	1	1	2	-	0.5-5	-	-	-	1	-	_
3 Argodele Babalola	1	1	2	-	-	-	-	-	1	-	-
10 Sean Spence	1	1	2	-	-	-	-	-	-	-	_
54 Jordan Moore	1	1	2	-	-	-	-	_	-	_	-
6 Tahj Williams	0	2	2	-	1.0-5	-	-	1-11	-	-	_
85 D'Angelo Rice	1	0	1	_	-	_	_	-	_	_	_
20 Darius Harper	1	0	1	-	-	-	-	_	-	-	_
97 Crews Holt	1	0	1	_	_	_	_	-	_	_	_
29 Graham Wallace	1	0	1	_	_	_	_	_	_	_	_
44 Connor Jeffries	1	0	1	_	_	_	_	-	_	_	_
43 Grayson Linde	1	0	1	_	_	_	_	_	_	_	_
32 Caelen Gleaves	0	1	1	_	_	_	_	_	1	_	_
1 Zach Erickson	0	1	1	_	_	_	_	_	_	_	_
Totals	26	16	42	2.0-21	6.0-38	1	1-0	3-17	4	0	0
# Maryville	Solo			Sacks-Yds	TFL-Yds	FF	FR-Yds	Int-Yds	BrUp	Blks	QBH
27 T.D. Blackmon	Solo 12	4	16	Sacks-Yds -	1.0-5	FF -	FR-Yds -	Int-Yds 1-4	-	Blks -	QBH -
<ul><li>27 T.D. Blackmon</li><li>5 Drake Martin</li></ul>	12 6	4 2	16 8	Sacks-Yds - -		FF - -	FR-Yds - -		BrUp - 3	Blks - -	<u>QBH</u> - -
<ul><li>27 T.D. Blackmon</li><li>5 Drake Martin</li><li>76 Colton Murrell</li></ul>	12	4 2 3	16 8 8	- -	1.0-5 1.0-3	FF - -	FR-Yds - - -		-	Blks - - -	QBH - - -
<ul><li>27 T.D. Blackmon</li><li>5 Drake Martin</li><li>76 Colton Murrell</li><li>88 Matt Young</li></ul>	12 6	4 2	16 8	-	1.0-5 1.0-3	FF	FR-Yds - - - -	1-4 -	3	Blks - - -	QBH - - - -
<ul><li>27 T.D. Blackmon</li><li>5 Drake Martin</li><li>76 Colton Murrell</li></ul>	12 6 5	4 2 3	16 8 8	- -	1.0-5 1.0-3	FF	FR-Yds - - - - -	1-4 -	3	Blks - - - -	QBH - - - -
27 T.D. Blackmon 5 Drake Martin 76 Colton Murrell 88 Matt Young 70 Blake Oliveira 20 Josh Yaokum	12 6 5 6	4 2 3 1	16 8 8 7 6	- - - 1.0-7	1.0-5 1.0-3 - 2.0-8 -	- - -	FR-Yds - - - - - -	1-4 -	3	Blks	QBH - - - - -
<ul><li>27 T.D. Blackmon</li><li>5 Drake Martin</li><li>76 Colton Murrell</li><li>88 Matt Young</li><li>70 Blake Oliveira</li></ul>	12 6 5 6	4 2 3 1 0	16 8 8 7 6 6 5	- - - 1.0-7	1.0-5 1.0-3 - 2.0-8	- - -	FR-Yds - - - - - - -	1-4 -	3	Blks	QBH - - - - - -
27 T.D. Blackmon 5 Drake Martin 76 Colton Murrell 88 Matt Young 70 Blake Oliveira 20 Josh Yaokum	12 6 5 6 6	4 2 3 1 0 2	16 8 8 7 6	- - - 1.0-7 - -	1.0-5 1.0-3 - 2.0-8 -	- - -	FR-Yds	1-4 -	3	Blks	QBH - - - - - -
<ul> <li>27 T.D. Blackmon</li> <li>5 Drake Martin</li> <li>76 Colton Murrell</li> <li>88 Matt Young</li> <li>70 Blake Oliveira</li> <li>20 Josh Yaokum</li> <li>23 Tyler Zwolinski</li> </ul>	12 6 5 6 6 4	4 2 3 1 0 2	16 8 8 7 6 6 5	- - - 1.0-7 - -	1.0-5 1.0-3 - 2.0-8 - - 1.0-2	- - -	FR-Yds	1-4 -	3 - - - -	Blks	QBH - - - - - - -
<ul> <li>27 T.D. Blackmon</li> <li>5 Drake Martin</li> <li>76 Colton Murrell</li> <li>88 Matt Young</li> <li>70 Blake Oliveira</li> <li>20 Josh Yaokum</li> <li>23 Tyler Zwolinski</li> <li>44 Trejaun Purty</li> </ul>	12 6 5 6 6 4 4	4 2 3 1 0 2 1	16 8 8 7 6 6 5	- - - 1.0-7 - -	1.0-5 1.0-3 - 2.0-8 - - 1.0-2 1.0-1	- - -	FR-Yds	1-4 -	3 - - - -	Blks	QBH
<ul> <li>27 T.D. Blackmon</li> <li>5 Drake Martin</li> <li>76 Colton Murrell</li> <li>88 Matt Young</li> <li>70 Blake Oliveira</li> <li>20 Josh Yaokum</li> <li>23 Tyler Zwolinski</li> <li>44 Trejaun Purty</li> <li>40 Roman Nelson</li> </ul>	12 6 5 6 6 4 4 4 3	4 2 3 1 0 2 1 1	16 8 8 7 6 6 5 5	- - - 1.0-7 - -	1.0-5 1.0-3 - 2.0-8 - - 1.0-2 1.0-1	- - -	FR-Yds	1-4 -	3 - - - -	Blks	OBH
<ul> <li>27 T.D. Blackmon</li> <li>5 Drake Martin</li> <li>76 Colton Murrell</li> <li>88 Matt Young</li> <li>70 Blake Oliveira</li> <li>20 Josh Yaokum</li> <li>23 Tyler Zwolinski</li> <li>44 Trejaun Purty</li> <li>40 Roman Nelson</li> <li>14 Hunter Townsend</li> </ul>	12 6 5 6 6 4 4 4 3 2	4 2 3 1 0 2 1 1 1	16 8 8 7 6 6 5 5 4	- - - 1.0-7 - - - - -	1.0-5 1.0-3 - 2.0-8 - - 1.0-2 1.0-1 -	- - -	FR-Yds	1-4 -	3 - - - - 1 -	Blks	OBH
27 T.D. Blackmon 5 Drake Martin 76 Colton Murrell 88 Matt Young 70 Blake Oliveira 20 Josh Yaokum 23 Tyler Zwolinski 44 Trejaun Purty 40 Roman Nelson 14 Hunter Townsend 62 Jack Williams	12 6 5 6 6 4 4 4 3 2 2	4 2 3 1 0 2 1 1 1 0 0	16 8 8 7 6 6 5 5 4 2 2	- - - 1.0-7 - - - - -	1.0-5 1.0-3 - 2.0-8 - - 1.0-2 1.0-1 -	- - -	FR-Yds	1-4 -	3 - - - - 1 -	Blks	OBH
27 T.D. Blackmon 5 Drake Martin 76 Colton Murrell 88 Matt Young 70 Blake Oliveira 20 Josh Yaokum 23 Tyler Zwolinski 44 Trejaun Purty 40 Roman Nelson 14 Hunter Townsend 62 Jack Williams 2 Isaiah Cobb	12 6 5 6 6 4 4 3 2 2	4 2 3 1 0 2 1 1 1 0 0	16 8 8 7 6 6 5 5 4 2 2	- - - 1.0-7 - - - - -	1.0-5 1.0-3 - 2.0-8 - - 1.0-2 1.0-1 -	- - -	FR-Yds	1-4 -	3 - - - - 1 -	Blks	QBH
27 T.D. Blackmon 5 Drake Martin 76 Colton Murrell 88 Matt Young 70 Blake Oliveira 20 Josh Yaokum 23 Tyler Zwolinski 44 Trejaun Purty 40 Roman Nelson 14 Hunter Townsend 62 Jack Williams 2 Isaiah Cobb 25 Dylan Delozier	12 6 5 6 6 4 4 3 2 2 1	4 2 3 1 0 2 1 1 1 0 0 0	16 8 8 7 6 6 5 5 4 2 2 2	- - - 1.0-7 - - - - -	1.0-5 1.0-3 - 2.0-8 - - 1.0-2 1.0-1 -	- - -	FR-Yds	1-4 -	3 - - - - 1 -	Blks	QBH
27 T.D. Blackmon 5 Drake Martin 76 Colton Murrell 88 Matt Young 70 Blake Oliveira 20 Josh Yaokum 23 Tyler Zwolinski 44 Trejaun Purty 40 Roman Nelson 14 Hunter Townsend 62 Jack Williams 2 Isaiah Cobb 25 Dylan Delozier 18 Josh Rouse	12 6 5 6 6 4 4 3 2 2 1 1	4 2 3 1 0 2 1 1 1 0 0 0 1	16 8 8 7 6 6 5 5 4 2 2 2 2	- - - 1.0-7 - - - - - - -	1.0-5 1.0-3 - 2.0-8 - 1.0-2 1.0-1 - - -	- - -	FR-Yds	1-4 - - - - - - - -	3 - - - - 1 -	Blks	QBH
27 T.D. Blackmon 5 Drake Martin 76 Colton Murrell 88 Matt Young 70 Blake Oliveira 20 Josh Yaokum 23 Tyler Zwolinski 44 Trejaun Purty 40 Roman Nelson 14 Hunter Townsend 62 Jack Williams 2 Isaiah Cobb 25 Dylan Delozier 18 Josh Rouse 22 Jordan Ervin	12 6 5 6 6 4 4 3 2 2 1 1 1	4 2 3 1 0 2 1 1 1 0 0 0 1 1 0 0	16 8 8 7 6 6 5 5 4 2 2 2 2 1	- - - 1.0-7 - - - - - - -	1.0-5 1.0-3 - 2.0-8 - 1.0-2 1.0-1 - - -	- - -	FR-Yds	1-4 - - - - - - - -	3 - - - - 1 -	Blks	QBH
27 T.D. Blackmon 5 Drake Martin 76 Colton Murrell 88 Matt Young 70 Blake Oliveira 20 Josh Yaokum 23 Tyler Zwolinski 44 Trejaun Purty 40 Roman Nelson 14 Hunter Townsend 62 Jack Williams 2 Isaiah Cobb 25 Dylan Delozier 18 Josh Rouse 22 Jordan Ervin 72 Lakin McCall	12 6 5 6 4 4 4 3 2 2 1 1 1 1	4 2 3 1 0 2 1 1 1 0 0 1 1 0 0 1	16 8 8 7 6 6 5 5 4 2 2 2 2 1 1	- - - 1.0-7 - - - - - - -	1.0-5 1.0-3 - 2.0-8 - 1.0-2 1.0-1 - - -	- - -	FR-Yds	1-4 - - - - - - - -	3 - - - - 1 -	Blks	QBH

# Drive Chart (By Team) (Final) The Automated ScoreBook Ravenwood vs Maryville (Dec 05, 2015 at Cookeville, Tenn.)

			Drive S	tarted		Drive	Consum	ned	
Team	Qtr	Spot	Time	Obtained	Spot	Time	How lost	PI - Yds	TOP
RAV	1st	R19	10:16	Punt	M06	05:59	*FIELD GOAL	11 - 75	4:17 .
RAV		R38	03:25	Kickoff	R39	02:40	Interception	2 - 1	0:45
RAV	2nd	R30	11:51	Kickoff	MOO	10:28	*TOUCHDOWN	3 - 70	1:23
RAV		R28	09:05	Kickoff	M10	03:33	*FIELD GOAL	15 - 62	5:32 .
RAV		M20	02:58	Fumble	M31	01:53	Missed FG	4 - (11)	1:05 .
RAV		M28	01:38	Interception	MOO	01:09	*TOUCHDOWN	3 - 28	0:29.
RAV		R12	00:12	Punt	R16	00:00	End of half	1 - 4	0:12
RAV	3rd	R41	12:00	Kickoff	M25	07:54	*FIELD GOAL	12 - 34	4:06
RAV		R09	06:04	Interception	R44	02:25	Punt	7 - 35	3:39
RAV	4th	R34	12:00	Punt	M47	08:48	Punt	6 - 19	3:12
RAV		M23	06:53	Punt	M16	05:29	*FIELD GOAL	4 - 7	1:24 .
RAV		R46	04:37	Punt	M42	02:36	Punt	5 - 12	2:01
RAV		R20	01:39	Interception	R05	00:00	Downs	4 - (15)	1:39

	1st	2nd	3rd	4th	1st	2nd	
Ravenwood	Qtr	Qtr	Qtr	Qtr	Half	Half	Total
Time of possession	05:02	08:41	07:45	08:16	13:43	16:01	29:44
3rd down conversions	2-3	3-5	2-4	1-5	5-8	3-9	8-17
Average field position	R28	R44	R25	R44	R39	R37	R38
4th down conversions	0-0	0-0	0-0	0-1	0-0	0-1	0-1

			Drive St	tarted		Drive	Consumed		
Team	Qtr	Spot	Time	Obtained	Spot	Time	How lost	PI - Yds	TOP
MARY	1st	R46	12:00	Kickoff	M47	10:16	Punt	3 - (7)	1:44
MARY		M25	05:59	Kickoff	R00	03:25	*TOUCHDOWN	7 - 75	2:34 .
MARY		R44	02:40	Interception	R25	11:51	*FIELD GOAL	8 - 19	2:49 .
MARY	2nd	M37	10:28	Kickoff	R00	09:05	*TOUCHDOWN	3 - 63	1:23.
MARY		M32	03:33	Kickoff	M20	02:58	Fumble	2 - (12)	0:35
MARY		M20	01:53	Missed FG	M25	01:38	Interception	2 - 5	0:15
MARY		M37	01:09	Kickoff	M44	00:12	Punt	3 - 7	0:57
MARY	3rd	M40	12:00	Possession	M40	12:00	Kickoff	0 - 0	0:00
MARY		M39	07:54	Kickoff	R12	06:04	Interception	5 - 49	1:50 .
MARY		M33	02:25	Punt	M48	00:00	Punt	4 - 15	2:25
MARY	4th	80M	08:48	Punt	MO1	06:53	Punt	3 - (7)	1:55
MARY		M29	05:29	Kickoff	M24	04:37	Punt	3 - (5)	0:52
MARY		M20	02:36	Punt	R33	01:39	Interception	9 - 47	0:57
MARY		R05	00:00	Downs	R05	00:00	End of half	0 - 0	0:00

	1st	2nd	3rd	4th	1st	2nd	
Maryville	Qtr	Qtr	Qtr	Qtr	Half	Half	Total
Time of possession	06:58	03:19	04:15	03:44	10:17	07:59	18:16
3rd down conversions	2-3	0-2	0-1	0-3	2-5	0-4	2-9
Average field position	M45	M31	M36	M19	M37	M25	M32
4th down conversions	0-0	0-0	0-0	1-1	0-0	1-1	1-1

# Drive Chart (By Quarter) (Final) The Automated ScoreBook Ravenwood vs Maryville (Dec 05, 2015 at Cookeville, Tenn.)

Drive Started			Driv	Consum	ned				
Team	Qtr	Spot	Time	Obtained	Spot	Time	How lost	PI - Yds	TOP
MARY	1st	R46	12:00	Kickoff	M47	10:16	Punt	3 - (7)	1:44
RAV		R19	10:16	Punt	M06	05:59	*FIELD GOAL	11 - 75	4:17.
MARY		M25	05:59	Kickoff	R00	03:25	*TOUCHDOWN	7 - 75	2:34 .
RAV		R38	03:25	Kickoff	R39	02:40	Interception	2 - 1	0:45
MARY		R44	02:40	Interception	R25	11:51	*FIELD GOAL	8 - 19	2:49 .
RAV	2nd	R30	11:51	Kickoff	MOO	10:28	*TOUCHDOWN	3 - 70	1:23
MARY		M37	10:28	Kickoff	R00	09:05	*TOUCHDOWN	3 - 63	1:23 .
RAV		R28	09:05	Kickoff	M10	03:33	*FIELD GOAL	15 - 62	5:32 .
MARY		M32	03:33	Kickoff	M20	02:58	Fumble	2 - (12)	0:35
RAV		M20	02:58	Fumble	M31	01:53	Missed FG	4 - (11)	1:05.
MARY		M20	01:53	Missed FG	M25	01:38	Interception	2 - 5	0:15
RAV		M28	01:38	Interception	MOO	01:09	*TOUCHDOWN	3 - 28	0:29.
MARY		M37	01:09	Kickoff	M44	00:12	Punt	3 - 7	0:57
RAV		R12	00:12	Punt	R16	00:00	End of half	1 - 4	0:12
MARY	3rd	M40	12:00	Possession	M40	12:00	Kickoff	0 - 0	0:00
RAV		R41	12:00	Kickoff	M25	07:54	*FIELD GOAL	12 - 34	4:06
MARY		M39	07:54	Kickoff	R12	06:04	Interception	5 - 49	1:50 .
RAV		R09	06:04	Interception	R44	02:25	Punt	7 - 35	3:39
MARY		M33	02:25	Punt	M48	00:00	Punt	4 - 15	2:25
RAV	4th	R34	12:00	Punt	M47	08:48	Punt	6 - 19	3:12
MARY		80M	08:48	Punt	MO1	06:53	Punt	3 - (7)	1:55
RAV		M23	06:53	Punt	M16	05:29	*FIELD GOAL	4 - 7	1:24.
MARY		M29	05:29	Kickoff	M24	04:37	Punt	3 - (5)	0:52
RAV		R46	04:37	Punt	M42	02:36	Punt	5 - 12	2:01
MARY		M20	02:36	Punt	R33	01:39	Interception	9 - 47	0:57
RAV		R20	01:39	Interception	R05	00:00	Downs	4 - (15)	1:39
MARY		R05	00:00	Downs	R05	00:00	End of half	0 - 0	0:00

#### Play-by-Play Summary (1st quarter) Ravenwood vs Maryville (Dec 05, 2015 at Cookeville, Tenn.)

Captains for Maryville: 5, 6, 21, 72 Captains for Ravenwood: 19, 23, 54, 17 Maryville has won the toss. They will receive the football. Holt kickoff 56 yards to the MARY4, Ervin return 50 yards to the RAV46, out-of-bounds 1-10 RAV 46 Ervin rush for 1 vard to the RAV45 (Babalola). Hopkins pass complete to Tillery for 20 yards to the RAV25 (Stoner; Spence), PENALTY MARY 2-9 RAV 45 holding (Ja. Wall) 11 yards to the MARY44, NO PLAY. Hopkins rush for 3 yards to the MARY47 (Thompson). 2-20 Mary 44 3-17 Mary 47 Hopkins pass incomplete to B. Watson. Orren punt 34 yards to the RAV19, Rowland return 0 yards to the RAV19 (R. Gibril; Cobb). 4-17 Mary 47 3 plays, minus 7 yards, 1:44 RAVENWOOD drive start at 10:16. 1-10 RAV 19 Jeffries rush for 3 yards to the RAV22 (Oliveira). Jeffries rush for 1 yard to the RAV23 (Zwolinski; Delozier). 2-7 RAV 22 RAV 23 3-6 Rowland rush for 6 yards to the RAV29, 1ST DOWN RAV (Yoakum). R1 1-10 RAV 29 Jeffries rush for 20 yards to the RAV49, 1ST DOWN RAV (Townsend). R2 1-10 RAV 49 Rappe rush for 3 yards to the MARY48 (Purty). 2-7 Mary 48 Jeffries rush for 1 yard to the MARY47 (Blackmon). 3-6 Mary 47 PENALTY MARY encroachment (Purty) 5 yards to the MARY42. Mary 42 Rappe pass complete to Rowland for 40 yards to the MARY2, 1ST DOWN RAV (Martin). Р3 3-1 1-G Mary 02 Rowland rush for loss of 5 yards to the MARY7 (Blackmon). Mary 07 Jeffries rush for 3 yards to the MARY4 (Zwolinski) 2-G Mary 04 Rappe rush for loss of 2 yards to the MARY6 (Zwolinski). 3-G Mary 06 Holt field goal attempt from 23 GOOD, clock 05:59 4-G Ravenwood 3, Maryville 0 11 plays, 75 yards, 4:17 Holt kickoff 50 yards to the MARY10, Martin return 15 yards to the MARY25 (Wallace). MARYVILLE drive start at 05:59. 1-10 Mary 25 Hopkins pass incomplete to Cobb (Bloedorn). Markham rush for 23 yards to the MARY48, 1ST DOWN MARY, out-of-bounds (Stallcup), PENALTY X2 2-10 Mary 25 RAV face mask (Stallcup) 15 yards to the RAV37, 1ST DOWN MARY. 1-10 RAV 37 1-10 RAV 37 Hopkins rush for loss of 1 yard to the RAV38 (Williams; Thompson). 2-11 RAV 38 Tillery rush for 1 yard to the RAV37 (Moore). 3-10 RAV 37 Hopkins pass complete to Tillery for 19 yards to the RAV18, 1ST DOWN MARY Р3 (Thompson; Lutgens). 1-10 RAV 18 Markham rush for 2 yards to the RAV16 (Lutgens). 2-8 RAV 16 PENALTY RAV encroachment (Bloedorn) 5 yards to the RAV11. RAV 11 Hopkins pass complete to B. Watson for 11 yards to the RAVO, 1ST DOWN MARY, TOUCHDOWN, Ρ4 2-3 clock 03:25. 1-G RAV 03 Cone kick attempt good Maryville 7, Ravenwood 3 7 plays, 75 yards, 2:34 Cone kickoff 45 yards to the RAV15, Gleaves return 5 yards to the RAV20, Rowland for 18 yards to the RAV38 (Rouse) RAVENWOOD drive start at 03:25, RAV ball on RAV38. 1-10 RAV 38 Rowland rush for 1 yard to the RAV39 (Oliveira). RAV 39 Rappe pass intercepted by Blackmon at the RAV48, Blackmon return 4 yards to the RAV44 2-9 (Jeffries). 2 plays, 1 yard, 0:45 MARYVILLE drive start at 02:40. 1-10 RAV 44 Hopkins pass incomplete to Tillery. 2-10 RAV 44 Hopkins rush for 1 yard to the RAV43 (Thompson). 3-9 RAV 43 Hopkins pass complete to Markham for 29 yards to the RAV14, 1ST DOWN MARY, out-of-bounds (Stoner). 1-10 RAV 14 Hopkins rush for 4 yards to the RAV10 (Erickson; Babalola). 2-6 RAV 10 Ervin rush for 2 yards to the RAV8 (Harper). 3-4 RAV 08 Hopkins rush for loss of 2 yards to the RAV10 (Lutgens), PENALTY MARY illegal block (Jo. Wall) 15 yards to the RAV25. 3-21 RAV 25 3rd and 21. END OF 1st QUARTER: Maryville 7, Ravenwood 3

		Time		1st D	owns	;	Convers	ions			
Quarter Summary	Score	Poss	R	Р	Χ	Т	3rd	4th	Rushing	Passing	Penalties
Ravenwood	3	05:02	2	1	0	3	2-3	0-0	10-31	1-2-1-40	2-20
Maryville	7	06:58	1	3	1	5	1-2	0-0	10-34	3-6-0-59	3-31

## Quickie Statistics (1st quarter) Ravenwood vs Maryville (Dec 05, 2015 at Cookeville, Tenn.)

Score

FIRST DOWNS

**RUSHES-YARDS (NET)** 

TOTAL OFFENSE PLAYS-YARDS

PASSING YDS (NET)

Passes Att-Comp-Int

Fumble Returns-Yards

Kickoff Returns-Yards

Punts (Number-Avg)

Interception Returns-Yards

Punt Returns-Yards

MARY

10-34

6-3-0

16-93 0-0

0-0

1-4

2-65

1-34.0

7 5

59

RAV

10-31

2-1-1

12-71

0-0

1-0

0-0

1-23

0-0.0

3

3

40

Fundales Leet	0-0.0	1-34.0	
Fumbles-Lost	0-0	0-0	
Penalties-Yards	2-20	3-31	
Possession Time	05:02	06:58	
Third-Down Conversions	2 of 3	2 of 3	
Fourth-Down Conversions	0 of 0	0 of 0	
Ravenwood	Maryville		
Rushing No. Gain Loss Net TD Lg Avg	Rushing No	o. Gain Loss Net	TD Lg Avg
Connor Jeffries 5 28 0 28 0 20 5.6	Christian Markham	2 25 0 25	0 23 12.5
Chris Rowland 3 7 5 2 0 6 0.7 Andrew Rappe 2 3 2 1 0 3 0.5	Dylan Hopkins	4 8 2 6	0 4 1.5
Andrew Rappe 2 3 2 1 0 3 0.5		2 3 0 3	0 2 1.5
	Brian Tillery	1 1 0 1	0 1 1.0
Passing C-A-I Yds TD Long Sack	Passing	C-A-I Yds TD	Long Sack
Andrew Rappe 1-2-1 40 0 40 0	Dylan Hopkins	3-6-0 59 1	
Receiving No. Yards TD Long			<u>-ong</u>
Chris Rowland 1 40 0 40	Christian Markham	1 29 0	29
	Brian Tillery Blake Watson	1 19 0 1 11 1	19 11
	Blake Watson	1 11 1	11
Punting No. Yds Avg Long In20 TB	Punting No	o. Yds Avg Lor	ng In20 TB
<u> </u>	Luke Orren		34 1 0
Punt Returns No. Yards TD Long	Punt Returns N	o. Yards TD L	.ong
Chris Rowland 1 0 0 0			
Kick Returns No. Yards TD Long	Kick Returns N	o. Yards TD L	.ong
Caelen Gleaves 1 5 0 5	Jordan Ervin	1 50 0	50
Chris Rowland 0 18 0 18	Drake Martin	1 15 0	15
omis nowana o 10 o 10	Drake Martin	1 10 0	10
Tackles UA-A Total Sacks TFL		A-A Total Sacks	s TFL
John Thompson 2-2 4 0.0 0.5		2-1 3 0.0	0 1.0
Andrew Lutgens 2-1 3 0.0 1.0		2-0 2 0.0	
Argodele Babalola 1-1 2 0.0 0.0	Blake Oliveira 2	2-0 2 0.0	0.0
Connor Jeffries 1-0 1 0.0 0.0	Josh Rouse 1	1 0.0	0.0
Otra Time Consider Plans			V/ 11
Otr Time Scoring Play  1st 05:59 RAV - Crews Holt 23 yd field goal, 11-75	<i>1</i> ⋅17		V-H 3 - 0
O3: 25 MARY - Blake Watson 11 yd pass from Dylan Hopkins (I	Natthew Cone kick), 7-75 2:34		3 - 7
23. 25 2.a. Watson 11 Ja pass nom 2 Jun 1 Topkins (1			ũ,

### Play-by-Play Summary (2nd quarter) Ravenwood vs Maryville (Dec 05, 2015 at Cookeville, Tenn.)

Na	verivoda vs maryvine (bee do, 2010 at dookevine, Termi.)	
3-21 RAV 25	Start of 2nd quarter, clock 12:00.	
3-21 RAV 25	Hopkins pass incomplete to Markham.	
4-21 RAV 25	Cone field goal attempt from 42 GOOD, clock 11:51.	
. =	Maryville 10, Ravenwood 3	
	8 plays, 19 yards, 2:49	
	Cone kickoff 32 yards to the RAV28, Gleaves return 2 yards to the RAV30 (Cobb).	
RAVENWOOD drive		
	Jeffries rush for 3 yards to the RAV33 (Yoakum; Blackmon).	
	Rappe rush for 4 yards to the RAV37 (Oliveira).	D4
	Rappe pass complete to Rowland for 63 yards to the MARYO, 1ST DOWN RAV, TOUCHDOWN, clock 10:28.	P4
	Holt kick attempt good.	
1 G Wary 05	Maryville 10, Ravenwood 10	
<b>-</b>	3 plays, 70 yards, 1:23	
	Holt kickoff 23 yards to the MARY37, fair catch by Cunningham.	
MARYVILLE drive st		
1-10 Mary 37	Hopkins rush for 6 yards to the MARY43, out-of-bounds (Stallcup), PENALTY MARY holding	
	(Jae. Williams) 11 yards to the MARY26, NO PLAY.	5.
1-21 Mary 26	Markham pass complete to Hopkins for 59 yards to the RAV15, 1ST DOWN MARY (Stoner).	P6
1-10 RAV 15 2-7 RAV 12	Markham rush for 3 yards to the RAV12 (Lutgens).  Hopkins pass complete to Tillery for 12 yards to the RAV0, 1ST DOWN MARY, TOUCHDOWN,	P7
2-7 RAV 12	clock 09:05.	Ρ/
1-G RAV 03	Cone kick attempt good.	
1 6 10.0 66	Maryville 17, Ravenwood 10	
	3 plays, 63 yards, 1:23	
	Cone kickoff 32 yards to the RAV28, fair catch by Gleaves.	
RAVENWOOD drive s		
	Rappe pass complete to Freeman for 5 yards to the RAV33 (Nelson).	
	PENALTY RAV false start (Cassin) 5 yards to the RAV28.	
	Rappe pass incomplete to Facer (Martin).	DE
	Rappe rush for 13 yards to the RAV41, 1ST DOWN RAV (Nelson; Purty). Rappe pass incomplete to Facer (Purty).	R5
	Jeffries rush for 8 yards to the RAV49 (Blackmon).	
	Jeffries rush for 11 yards to the MARY40, 1ST DOWN RAV (Nelson).	R6
	Rappe sacked for loss of 7 yards to the MARY47 (Young), PENALTY MARY face mask 15 yards	110
	to the MARY32.	
1-2 Mary 32	1st and 2.	
	Rappe pass complete to Nelson for 1 yard to the MARY31 (Martin; Murrell).	
	Jeffries rush for 2 yards to the MARY29, 1ST DOWN RAV (Oliveira).	R7
	Rowland rush for 2 yards to the MARY27 (Yoakum).	
	PENALTY MARY personal foul 15 yards to the MARY12, 1ST DOWN RAV.	X8
	Jeffries rush for 1 yard to the MARY11 (Jac. Williams). Rowland rush for 5 yards to the MARY6 (Yoakum), PENALTY RAV holding (Harmon) 15 yards to	
	the MARY21.	
	2nd and 19.	
2-19 Mary 21	Rowland rush for 3 yards to the MARY18 (Oliveira).	
	Rappe pass complete to Rowland for 8 yards to the MARY10 (Townsend).	
4-8 Mary 10	Holt field goal attempt from 27 GOOD, clock 03:33.	
	Maryville 17, Ravenwood 13	
	15 plays, 62 yards, 5:32	
	Holt kickoff 28 yards to the MARY32, fair catch by Cunningham.	
MARYVILLE drive sta 1-10 Mary 32	Hopkins rush for 2 yards to the MARY34 (Thompson).	
2-8 Mary 34	Hopkins sacked for loss of 14 yards to the MARY20 (Kopecky), fumble by Hopkins recovered	
2-0 Mary 54	by RAV Kopecky at MARY20.	
	2 plays, minus 12 yards, 0:35	
RAVENWOOD drive s	, s	
1-10 Mary 20	Rappe pass incomplete to Facer (Martin).	
	Rappe rush for loss of 11 yards to the MARY31, fumble by Rappe recovered by RAV TEAM at	
	MARY31, out-of-bounds.	
3	Jeffries rush for no gain to the MARY31 (Young).	
3	Timeout Ravenwood, clock 01:57.	
4-21 Mary 31	Holt field goal attempt from 48 MISSED - short, spot at MARY20, clock 01:53.	
MARYVILLE drive sta	4 plays, minus 11 yards, 1:05	
1-10 Mary 20	Hopkins rush for 5 yards to the MARY25, out-of-bounds.	
2-5 Mary 25	Hopkins pass intercepted by Williams at the MARY39, Williams return 11 yards to the	

MARY28, out-of-bounds (Ervin).

2 plays, 5 yards, 0:15

#### Play-by-Play Summary (2nd quarter) Ravenwood vs Maryville (Dec 05, 2015 at Cookeville, Tenn.)

RA1	<b>VENWOOD</b>	drive	start	at	01.38

1-10	Mary 28	Rappe rush for 15 yards to the MARY13, 1ST DOWN RAV (Yoakum; Blackmon).	R9
1-10	Mary 13	Rappe rush for 3 yards to the MARY10 (Murrell), PENALTY MARY personal foul 5 yards to the	
		MARY5.	
1-2	Mary 05	1st and 2.	
1-2	Mary 05	Rowland pass complete to Nelson for 5 yards to the MARYO, 1ST DOWN RAV, TOUCHDOWN, clock	P10
		01:09.	
1-G	Mary 03	Holt kick attempt good.	

#### Ravenwood 20, Maryville 17

3 plays, 28 yards, 0:29

Holt kickoff 39 yards to the MARY21, Martin return 16 yards to the MARY37 (D. Rice).

#### MARYVILLE drive start at 01:09.

- 1-10 Mary 37 Markham rush for 2 yards to the MARY39 (Thompson).
- 2-8 Mary 39 Hopkins rush for 5 yards to the MARY44 (Stallcup).
- 3-3 Mary 44 Hopkins pass incomplete to Brock (Stallcup).
- 4-3 Mary 44 Timeout Ravenwood, clock 00:25.
- 4-3 Mary 44 Orren punt 41 yards to the RAV15, Rowland return 7 yards to the RAV22 (Blackmon), PENALTY RAV illegal block (Babalola) 10 yards to the RAV12, 1st and 10, RAV ball on RAV12.

3 plays, 7 yards, 0:57

#### RAVENWOOD drive start at 00:12.

1-10 RAV 12 Jeffries rush for 4 yards to the RAV16 (Young).

End of half, clock 00:00.

1 play, 4 yards, 0:12

END OF 211	U QUARTER: R	avenwood 20, Maryville 17	
Time	1st Downs	Conversions	

		Time		1st D	owns	3	Conve	rsions			
Quarter Summary	Score	Poss	R	Р	Χ	Т	3rd	4th	Rushing	Passing	Penalties
Ravenwood	17	08:41	4	2	1	7	3-5	0-0	16-56	5-8-0-82	3-30
Maryville	10	03:19	0	2	0	2	0-2	0-0	6-3	2-5-1-71	4-46

## Quickie Statistics (Halftime) Ravenwood vs Maryville (Dec 05, 2015 at Cookeville, Tenn.)

Score

FIRST DOWNS

**RUSHES-YARDS (NET)** 

TOTAL OFFENSE PLAYS-YARDS

PASSING YDS (NET)

Passes Att-Comp-Int

Fumble Returns-Yards

Kickoff Returns-Yards

Punts (Number-Avg)

Interception Returns-Yards

Punt Returns-Yards

MARY

16-37

11-5-1

27-167

130

0-0

0-0

1-4

3-81

2-37.5

17

7

RAV

26-87

10-6-1

36-209

122

0-0

2-7

2-25

1-11

0-0.0

20

10

	Fumbles-Lost	1-0	1-1		
	Penalties-Yards	5-50	7-77		
	Possession Time	13:43	10:17		
	Third-Down Conversions	5 of 8	2 of 5		
	Fourth-Down Conversions	0 of 0	0 of 0		
	Tour tit-bowit conversions	0 01 0	0 01 0		
Ravenwood		Maryville			
Rushing	No. Gain Loss Net TD Lg Avg	Rushing	No. Gain Lo	ss Net TD	Lg Avg
Connor Jeffries	12 57 0 57 0 20 4.8	Christian Markham	4 30	0 30 0	
Andrew Rappe	8 38 20 18 0 15 2.2	Dylan Hopkins		16 4 0	
Chris Rowland	6 17 5 12 0 6 2.0	Jordan Ervin	2 3	0 3 0	
		Brian Tillery	1 1	0 1 0	1 1.0
Passing	C-A-I Yds TD Long Sack	Passing	C-A-I	Yds TD L	ong Sack
Andrew Rappe	5-9-1 117 1 63 1	Dylan Hopkins	4-10-1	71 2	29 1
Chris Rowland	1-1-0 5 1 5 0	Christian Markham	1-1-0	59 0	59 0
Receiving	No. Yards TD Long	Receiving	No. Yards	s TD Lon	na
Chris Rowland	3 111 1 63	Brian Tillery	2 31		<u>19</u> 19
Carter Nelson	2 6 1 5	Dylan Hopkins	1 59		59
Nathan Freeman	1 5 0 5	Christian Markham	1 29		29
		Blake Watson	1 11		11
Dunting	No. Yds Ava Lona In20 TB	Dunting	No Vds	Ava Lona	Ingo TD
Punting	No. Yds Avg Long In20 TB	Punting Luke Orren	No. Yds 2 75	37.5 41	1n20 TB
		Lake Offeri	2 70	37.3	2 0
Punt Returns	No. Yards TD Long	Punt Returns	No. Yards	TD Lon	g
Chris Rowland	2 7 0 7				
Kick Returns	No. Yards TD Long	Kick Returns	No. Yards	TD Lon	g
Caelen Gleaves	2 7 0 5	Drake Martin	2 31		6
Chris Rowland	0 18 0 18	Jordan Ervin	1 50	0 5	0
Tackles	UA-A Total Sacks TFL	Tackles	UA-A Tota	al Sacks	TFL
John Thompson	4-2 6 0.0 0.5	T.D. Blackmon	4-2	6 0.0	1.0
Andrew Lutgens	3-1 4 0.0 1.0	Blake Oliveira		5 0.0	0.0
Nate Stoner	2-0 2 0.0 0.0	Josh Yaokum	3-2	5 0.0	0.0
Nick Stallcup	2-0 2 0.0 0.0	Matt Young	3-0	3 1.0	1.0
Qtr Time	Scoring Play				V-H
1st 05:59	RAV - Crews Holt 23 yd field goal, 11-75	5 4:17			3 - 0
03:25	MARY - Blake Watson 11 yd pass from Dylan Hopkins (		34		3 - 7
2nd 11:51	MARY - Matthew Cone 42 yd field goal,				3 - 10
10:28	RAV - Chris Rowland 63 yd pass from Andrew Rappe (0	Crews Holt kick), 3-70 1:23			10 - 10
09:05	MARY - Brian Tillery 12 yd pass from Dylan Hopkins (M	latthew Cone kick), 3-63 1:23			10 - 17
03:33	RAV - Crews Holt 27 yd field goal, 15-62	2 5:32			13 - 17
01:09	RAV - Carter Nelson 5 yd pass from Chr	is Rowland (Crews Ho	olt kick), 3-28	3 0:29	20 - 17

## Play-by-Play Summary (3rd quarter) Ravenwood vs Maryville (Dec 05, 2015 at Cookeville, Tenn.)

Start of 3rd quarter, clock 12:00.

2-6 RA	V 16 Chan	ge of possession,	MARY ball on MA	ARY40, 1st and 10.
--------	-----------	-------------------	-----------------	--------------------

MARYVILLE drive start at 12:00.

Cone kickoff 19 yards to the RAV41, fair catch by Hughes.

. . .. 54444

RAVENWOOD (	drive	start	at	12:00
-------------	-------	-------	----	-------

1-10	RAV 41	Rappe ru	ish for 5	yards to	the RAV46,	out-of-bounds	(Martin).

2-5 RAV 46 Rappe rush for 4 yards to the 50 yardline (Murrell).

3-1 RAV 50 Rowland rush for 5 yards to the MARY45, 1ST DOWN RAV (Blackmon).

1-10 Mary 45 Rowland rush for 7 yards to the MARY38 (Martin; Blackmon).

2-3 Mary 38 Jeffries rush for 2 yards to the MARY36 (Murrell).

3-1 Mary 36 Rappe rush for 1 yard to the MARY35, 1ST DOWN RAV (Purty).

1-10 Mary 35 Jeffries rush for no gain to the MARY35 (Blackmon; Murrell).

2-10 Mary 35 Rappe pass complete to Facer for 11 yards to the MARY24, 1ST DOWN RAV (Martin). P13

1-10 Mary 24 Jeffries rush for loss of 3 yards to the MARY27 (Martin).

2-13 Mary 27 Jeffries rush for 2 yards to the MARY25 (Murrell).

3-11 Mary 25 Rappe pass incomplete to Facer (Martin).

4-11 Mary 25 Holt field goal attempt from 42 GOOD, clock 07:54.

#### Ravenwood 23, Maryville 17

12 plays, 34 yards, 4:06

Holt kickoff 21 yards to the MARY39, Nelson return 0 yards to the MARY39.

#### MARYVILLE drive start at 07:54.

1-10 Mary 39 Ervin rush for 3 yards to the MARY42 (Spence; Thompson).

2-7 Mary 42 Hopkins pass complete to Hopkins for 21 yards to the RAV37, 1ST DOWN MARY (Linde). P8
1-10 RAV 37 Hopkins rush for 23 yards to the RAV14, 1ST DOWN MARY (Stoner). R9

1-10 RAV 14 Hopkins rush for 2 yards to the RAV12 (Moore; Thompson).

2-8 RAV 12 Hopkins pass intercepted by Lutgens at the RAV3, Lutgens return 6 yards to the RAV9 (Hopkins; McCall).

#### 5 plays, 49 yards, 1:50

#### RAVENWOOD drive start at 06:04.

1-10 RAV 09 Rappe rush for 3 yards to the RAV12 (Jac. Williams).

2-7 RAV 12 Jeffries rush for 8 yards to the RAV20, 1ST DOWN RAV (Blackmon).

R14

R11

R12

1-10 RAV 20 Rowland rush for 3 yards to the RAV23 (Martin).

2-7 RAV 23 Rappe pass complete to Facer for 17 yards to the RAV40, 1ST DOWN RAV, out-of-bounds P15 (Blackmon).

1-10 RAV 40 Rappe rush for 5 yards to the RAV45 (Blackmon).

2-5 RAV 45 Jeffries rush for 4 yards to the RAV49 (Young; Murrell).

3-1 RAV 49 Rappe rush for no gain to the RAV49 (Purty).

4-1 RAV 49 PENALTY RAV delay of game 5 yards to the RAV44.

4-6 RAV 44 Linde punt 23 yards to the MARY33, fair catch by Markham.

#### 7 plays, 35 yards, 3:39

#### MARYVILLE drive start at 02:25.

1-10 Mary 33 Ervin rush for 19 yards to the RAV48, 1ST DOWN MARY (Lutgens; Stoner).

R10

1-10 RAV 48 Cobb rush for 8 yards to the RAV40 (Bloedorn).

2-2 RAV 40 TEAM rush for loss of 5 yards to the RAV45.

3-7 RAV 45 Hopkins sacked for loss of 7 yards to the MARY48 (Kopecky).

4-14 Mary 48 Orren punt 18 yards to the RAV34, out-of-bounds.

4 plays, 15 yards, 2:25

#### RAVENWOOD drive start at 00:00.

#### END OF 3rd QUARTER: Ravenwood 23, Maryville 17

		Time	1st Downs		Conversions						
Quarter Summary	Score	Poss	R	Р	Χ	Т	3rd	4th	Rushing	Passing	Penalties
Ravenwood	3	07:45	3	2	0	5	2-4	0-0	15-46	2-3-0-28	1-5
Maryville	0	04:15	2	1	0	3	0-1	0-0	7-43	1-2-1-21	0-0

## Quickie Statistics (3rd quarter) Ravenwood vs Maryville (Dec 05, 2015 at Cookeville, Tenn.)

Score

FIRST DOWNS

**RUSHES-YARDS (NET)** 

TOTAL OFFENSE PLAYS-YARDS

PASSING YDS (NET)

Fumble Returns-Yards

Kickoff Returns-Yards

Punt Returns-Yards

Passes Att-Comp-Int

MARY

23-80

13-6-2

36-231

151

0-0

0-0

4-81

17

10

RAV

41-133

13-8-1

54-283

23

15

150

0-0

2-7

2-25

	Interception Returns-Yards	2-17	1-4	
	Punts (Number-Avg)	1-23.0	3-31.0	
	Fumbles-Lost	1-0	1-1	
	Penalties-Yards Possession Time	6-55 21:28	7-77 14:32	
	Third-Down Conversions	7 of 12	2 of 6	
	Fourth-Down Conversions	0 of 0	0 of 0	
	Tourth bown conversions	0 01 0	0 01 0	
Ravenwood		Maryville		
Rushing	No. Gain Loss Net TD Lg Avg	Rushing		Lg Avg
Connor Jeffries	18 73 3 70 0 20 3.9	Christian Markham	4 30 0 30 0	23 7.5
Andrew Rappe	14 56 20 36 0 15 2.6	Jordan Ervin	4 25 0 25 0	19 6.2
Chris Rowland	9 32 5 27 0 7 3.0	Dylan Hopkins Isaiah Cobb	10 43 23 20 0 1 8 0 8 0	23 2.0 8 8.0
		Isalali Cubb	1 8 0 8 0	8 8.0
Passing	C-A-I Yds TD Long Sack	Passing	C-A-I Yds TD Lor	
Andrew Rappe	7-12-1 145 1 63 1	Dylan Hopkins		29 2
Chris Rowland	1-1-0 5 1 5 0	Christian Markham	1-1-0 59 0	59 0
Receiving	No. Yards TD Long	Receiving	No. Yards TD Long	
Chris Rowland	3 111 1 63	Brian Tillery	2 31 1 19	
Nathan Facer	2 28 0 17	Dylan Hopkins	1 59 0 59	
Carter Nelson	2 6 1 5	Christian Markham	1 29 0 29	
Nathan Freeman	1 5 0 5	Dylan Hopkins	1 21 0 21	
Punting	No. Yds Avg Long In20 TB 1 23 23.0 23 0 0	Punting	No. Yds Avg Long I 3 93 31.0 41	n20 TB
Grayson Linde	1 23 23.0 23 0 0	Luke Orren	3 93 31.0 41	2 0
Punt Returns	No. Yards TD Long	Punt Returns	No. Yards TD Long	
Chris Rowland	2 7 0 7		.,	-
Kick Doturns	No Yords ID Long	Kick Doturns	No Varda ID Lang	
Kick Returns Caelen Gleaves	No. Yards TD Long	Kick Returns Drake Martin	No. Yards TD Long	-
Caelen Gleaves	2 7 0 5	Drake Martin	2 31 0 16	-
Caelen Gleaves Chris Rowland	2 7 0 5 0 18 0 18	Drake Martin Jordan Ervin	2 31 0 16 1 50 0 50	-
Caelen Gleaves Chris Rowland Tackles	2 7 0 5 0 18 0 18 UA-A Total Sacks TFL	Drake Martin Jordan Ervin Tackles	2 31 0 16 1 50 0 50 UA-A Total Sacks	
Caelen Gleaves Chris Rowland Tackles John Thompson	2 7 0 5 0 18 0 18 <u>UA-A Total Sacks TFL</u> 4-4 8 0.0 0.5	Drake Martin Jordan Ervin  Tackles T.D. Blackmon	2 31 0 16 1 50 0 50 UA-A Total Sacks 8-4 12 0.0	TFL 1.0
Caelen Gleaves Chris Rowland  Tackles  John Thompson Andrew Lutgens	2 7 0 5 0 18 0 18 UA-A Total Sacks TFL 4-4 8 0.0 0.5 3-2 5 0.0 1.0	Drake Martin Jordan Ervin  Tackles T.D. Blackmon Drake Martin	2 31 0 16 1 50 0 50 UA-A Total Sacks 8-4 12 0.0 5-2 7 0.0	TFL 1.0 1.0
Caelen Gleaves Chris Rowland  Tackles John Thompson Andrew Lutgens Nate Stoner	2 7 0 5 0 18 0 18 UA-A Total Sacks TFL 4-4 8 0.0 0.5 3-2 5 0.0 1.0 3-1 4 0.0 0.0	Drake Martin Jordan Ervin  Tackles T.D. Blackmon	2 31 0 16 1 50 0 50 UA-A Total Sacks 8-4 12 0.0 5-2 7 0.0 4-3 7 0.0	TFL 1.0 1.0 0.0
Caelen Gleaves Chris Rowland  Tackles  John Thompson Andrew Lutgens Nate Stoner Nick Stallcup	2 7 0 5 0 18 0 18 UA-A Total Sacks TFL 4-4 8 0.0 0.5 3-2 5 0.0 1.0 3-1 4 0.0 0.0 2-0 2 0.0 0.0	Drake Martin Jordan Ervin  Tackles T.D. Blackmon Drake Martin Colton Murrell	2 31 0 16 1 50 0 50 UA-A Total Sacks 8-4 12 0.0 5-2 7 0.0 4-3 7 0.0	TFL 1.0 1.0 0.0 0.0
Caelen Gleaves Chris Rowland  Tackles John Thompson Andrew Lutgens Nate Stoner Nick Stallcup  Otr Time	2 7 0 5 0 18 0 18 UA-A Total Sacks TFL 4-4 8 0.0 0.5 3-2 5 0.0 1.0 3-1 4 0.0 0.0 2-0 2 0.0 0.0 Scoring Play	Drake Martin Jordan Ervin  Tackles T.D. Blackmon Drake Martin Colton Murrell Blake Oliveira	2 31 0 16 1 50 0 50 UA-A Total Sacks 8-4 12 0.0 5-2 7 0.0 4-3 7 0.0	TFL 1.0 1.0 0.0 0.0 V-H
Caelen Gleaves Chris Rowland  Tackles John Thompson Andrew Lutgens Nate Stoner Nick Stallcup  Otr Time 1st 05:59	2 7 0 5 0 18 0 18 UA-A Total Sacks TFL 4-4 8 0.0 0.5 3-2 5 0.0 1.0 3-1 4 0.0 0.0 2-0 2 0.0 0.0 Scoring Play  RAV - Crews Holt 23 yd field goal, 11-75	Drake Martin Jordan Ervin  Tackles T.D. Blackmon Drake Martin Colton Murrell Blake Oliveira	2 31 0 16 1 50 0 50 UA-A Total Sacks 8-4 12 0.0 5-2 7 0.0 4-3 7 0.0 5-0 5 0.0	TFL 1.0 1.0 0.0 0.0 V-H 3 - 0
Caelen Gleaves Chris Rowland  Tackles John Thompson Andrew Lutgens Nate Stoner Nick Stallcup  Otr Time 1st 05:59 03:25	2 7 0 5 0 18 0 18  UA-A Total Sacks TFL  4-4 8 0.0 0.5 3-2 5 0.0 1.0 3-1 4 0.0 0.0 2-0 2 0.0 0.0  Scoring Play  RAV - Crews Holt 23 yd field goal, 11-7  MARY - Blake Watson 11 yd pass from Dylan Hopkins	Drake Martin Jordan Ervin  Tackles T.D. Blackmon Drake Martin Colton Murrell Blake Oliveira  5 4:17 (Matthew Cone kick), 7-75 2:5	2 31 0 16 1 50 0 50 UA-A Total Sacks 8-4 12 0.0 5-2 7 0.0 4-3 7 0.0 5-0 5 0.0	TFL 1.0 1.0 0.0 0.0 V-H 3 - 0 3 - 7
Caelen Gleaves Chris Rowland  Tackles John Thompson Andrew Lutgens Nate Stoner Nick Stallcup  Otr Time 1st 05:59 03:25 2nd 11:51	2 7 0 5 0 18 0 18  UA-A Total Sacks TFL  4-4 8 0.0 0.5 3-2 5 0.0 1.0 3-1 4 0.0 0.0 2-0 2 0.0 0.0  Scoring Play  RAV - Crews Holt 23 yd field goal, 11-79  MARY - Blake Watson 11 yd pass from Dylan Hopkins MARY - Matthew Cone 42 yd field goal,	Drake Martin Jordan Ervin  Tackles T.D. Blackmon Drake Martin Colton Murrell Blake Oliveira  5 4:17 (Matthew Cone kick), 7-75 2:3	2 31 0 16 1 50 0 50 UA-A Total Sacks 8-4 12 0.0 5-2 7 0.0 4-3 7 0.0 5-0 5 0.0	TFL 1.0 1.0 0.0 0.0 V-H 3 - 0 3 - 7 3 - 10
Caelen Gleaves Chris Rowland  Tackles John Thompson Andrew Lutgens Nate Stoner Nick Stallcup  Otr Time 1st 05:59 03:25	2 7 0 5 0 18 0 18  UA-A Total Sacks TFL  4-4 8 0.0 0.5 3-2 5 0.0 1.0 3-1 4 0.0 0.0 2-0 2 0.0 0.0  Scoring Play  RAV - Crews Holt 23 yd field goal, 11-7  MARY - Blake Watson 11 yd pass from Dylan Hopkins	Drake Martin Jordan Ervin  Tackles T.D. Blackmon Drake Martin Colton Murrell Blake Oliveira  5 4:17 (Matthew Cone kick), 7-75 2:3 8-19 2:49 Crews Holt kick), 3-70 1:23	2 31 0 16 1 50 0 50 UA-A Total Sacks 8-4 12 0.0 5-2 7 0.0 4-3 7 0.0 5-0 5 0.0	TFL 1.0 1.0 0.0 0.0 V-H 3 - 0 3 - 7
Caelen Gleaves Chris Rowland  Tackles  John Thompson Andrew Lutgens Nate Stoner Nick Stallcup  Otr Time 1st 05:59 03:25 2nd 11:51 10:28 09:05 03:33	2 7 0 5 0 18 0 18  UA-A Total Sacks TFL  4-4 8 0.0 0.5 3-2 5 0.0 1.0 3-1 4 0.0 0.0 2-0 2 0.0 0.0  Scoring Play  RAV - Crews Holt 23 yd field goal, 11-7 MARY - Blake Watson 11 yd pass from Dylan Hopkins MARY - Matthew Cone 42 yd field goal, RAV - Chris Rowland 63 yd pass from Andrew Rappe (MARY - Brian Tillery 12 yd pass from Dylan Hopkins (MRY - Brian Tillery 12 yd pass from Dylan Hopkins (MRAV - Crews Holt 27 yd field goal, 15-6)	Drake Martin Jordan Ervin  Tackles T.D. Blackmon Drake Martin Colton Murrell Blake Oliveira  5 4:17 (Matthew Cone kick), 7-75 2:3 8-19 2:49 Crews Holt kick), 3-70 1:23 // atthew Cone kick), 3-63 1:23 2 5:32	2 31 0 16 1 50 0 50 UA-A Total Sacks 8-4 12 0.0 5-2 7 0.0 4-3 7 0.0 5-0 5 0.0	TFL 1.0 1.0 0.0 0.0 V-H 3 - 0 3 - 7 3 - 10 10 - 10 10 - 17 13 - 17
Caelen Gleaves Chris Rowland  Tackles  John Thompson Andrew Lutgens Nate Stoner Nick Stallcup  Otr Time 1st 05:59 03:25 2nd 11:51 10:28 09:05	2 7 0 5 0 18 0 18  UA-A Total Sacks TFL  4-4 8 0.0 0.5 3-2 5 0.0 1.0 3-1 4 0.0 0.0 2-0 2 0.0 0.0  Scoring Play  RAV - Crews Holt 23 yd field goal, 11-7 MARY - Blake Watson 11 yd pass from Dylan Hopkins MARY - Matthew Cone 42 yd field goal, RAV - Chris Rowland 63 yd pass from Andrew Rappe (MARY - Brian Tillery 12 yd pass from Dylan Hopkins (MARY - Brian Tillery 12 yd pass from Dylan Hopkins (MARY - Brian Tillery 12 yd pass from Dylan Hopkins (M	Drake Martin Jordan Ervin  Tackles T.D. Blackmon Drake Martin Colton Murrell Blake Oliveira  5 4:17 (Matthew Cone kick), 7-75 2:3 8-19 2:49 Crews Holt kick), 3-70 1:23 Matthew Cone kick), 3-63 1:23 2 5:32 ris Rowland (Crews Holts)	2 31 0 16 1 50 0 50 UA-A Total Sacks 8-4 12 0.0 5-2 7 0.0 4-3 7 0.0 5-0 5 0.0	TFL 1.0 1.0 0.0 0.0 V-H 3 - 0 3 - 7 3 - 10 10 - 10 10 - 17

## Play-by-Play Summary (4th quarter) Ravenwood vs Maryville (Dec 05, 2015 at Cookeville, Tenn.)

1-10 RAV 34	Start of 4th quarter, clock 12:00.	
1-10 RAV 34	Rappe rush for 2 yards to the RAV36 (Blackmon).	
2-8 RAV 36	Rappe pass complete to Rowland for 4 yards to the RAV40 (Blackmon).	
3-4 RAV 40	Jeffries rush for 6 yards to the RAV46, 1ST DOWN RAV (Blackmon).	R16
1-10 RAV 46	Rappe rush for 4 yards to the 50 yardline (Zwolinski).	
2-6 RAV 50	Jeffries rush for 1 yard to the MARY49 (Young).	
3-5 Mary 49	Rappe rush for 2 yards to the MARY47 (Blackmon).	
4-3 Mary 47	Linde punt 39 yards to the MARY8, fair catch by Brock.  6 plays, 19 yards, 3:12	
MARYVILLE drive s	· · ·	
1-10 Mary 08		
2-7 Mary 11		
3-8 Mary 10		
4-17 Mary 01	Orren punt 22 yards to the MARY23, out-of-bounds.	
	3 plays, minus 7 yards, 1:55	
RAVENWOOD drive		
1-10 Mary 23	Rappe rush for 1 yard to the MARY22 (Murrell).	
2-9 Mary 22 3-7 Mary 20	Rowland rush for 2 yards to the MARY20 (Young).  Pappa rush for 4 yards to the MARY16, out of bounds.	
3-7 Mary 20 4-3 Mary 16	Rappe rush for 4 yards to the MARY16, out-of-bounds.  Holt field goal attempt from 33 GOOD, clock 05:29.	
4 3 Mary 10	Ravenwood 26, Maryville 17	
	4 plays, 7 yards, 1:24	
	Holt kickoff 31 yards to the MARY29, fair catch by Cobb.	
MARYVILLE drive s		
1-10 Mary 29		
2-15 Mary 24		
3-15 Mary 24		
4-15 Mary 24	Orren punt 30 yards to the RAV46, downed.  3 plays, minus 5 yards, 0:52	
RAVENWOOD drive	· · ·	
1-10 RAV 46	Rappe rush for 1 yard to the RAV47 (Martin).	
2-9 RAV 47	Rowland rush for 12 yards to the MARY41, 1ST DOWN RAV (Zwolinski).	R17
1-10 Mary 41	Jeffries rush for loss of 1 yard to the MARY42 (Young), PENALTY RAV IF declined.	
2-11 Mary 42	Jeffries rush for no gain to the MARY42 (Oliveira).	
3-11 Mary 42	Timeout Maryville, clock 02:57.	
3-11 Mary 42	PENALTY RAV false start (Freeman) 5 yards to the MARY47.	
3-16 Mary 47	Rappe rush for 5 yards to the MARY42, out-of-bounds (Delozier).	
4-11 Mary 42 4-11 Mary 42	Timeout Maryville, clock 02:45. Linde punt 42 yards to the MARYO, touchback.	
4-11 Waiy 42	5 plays, 12 yards, 2:01	
MARYVILLE drive s		
1-10 Mary 20		
2-5 Mary 25		P11
1-10 Mary 37	7 Hopkins pass incomplete to Brock.	
2-10 Mary 37		
3-10 Mary 37		
4-10 Mary 37		P12
1 10 DAV 40	RAV49, 1ST DOWN MARY, out-of-bounds (Stoner). Hopkins pass incomplete to Brock.	
1-10 RAV 49 2-10 RAV 49	· · · · · ·	P13
2-10 KAV 47	(Gleaves; Thompson).	113
1-10 RAV 33		
1-10 RAV 33		
	touchback.	
	9 plays, 47 yards, 0:57	
RAVENWOOD drive		
1-10 RAV 20	Rappe pass complete to Rowland for 2 yards to the RAV22 (Yoakum).	
2-8 RAV 22	Timeout Maryville, clock 01:33.  Powland rush for loss of 1 yard to the PAV(21 (Purty))	
2-8 RAV 22 3-9 RAV 21	Rowland rush for loss of 1 yard to the RAV21 (Purty). Rappe rush for 1 yard to the RAV22 (Nelson).	
4-8 RAV 22	Timeout Ravenwood, clock 00:04.	
4-8 RAV 22	TEAM rush for loss of 17 yards to the RAV5.	
. 5 .0.0 22	4 plays, minus 15 yards, 1:39	
MARYVILLE drive s		

MARYVILLE drive start at 00:00.

End of game, clock 00:00.

FINAL SCORE: Ravenwood 26, Maryville 17

## Play-by-Play Summary (4th quarter) Ravenwood vs Maryville (Dec 05, 2015 at Cookeville, Tenn.)

		Time		1st Downs Conversions							
Quarter Summary	Score	Poss	R	Р	Χ	Т	3rd	4th	Rushing	Passing	Penalties
Ravenwood	3	08:16	2	0	0	2	1-5	0-1	16-22	2-2-0-6	1-5
Maryville	0	03:44	0	3	0	3	0-3	1-1	4-(-12)	4-11-1-47	0-0

### Quickie Statistics (4th quarter) Ravenwood vs Maryville (Dec 05, 2015 at Cookeville, Tenn.)

	RAV	MARY
Score	26	17
FIRST DOWNS	17	13
RUSHES-YARDS (NET)	57-155	27-68
PASSING YDS (NET)	156	198
Passes Att-Comp-Int	15-10-1	24-10-3
TOTAL OFFENSE PLAYS-YARDS	72-311	51-266
Fumble Returns-Yards	0-0	0-0
Punt Returns-Yards	2-7	0-0
Kickoff Returns-Yards	2-25	4-81
Interception Returns-Yards	3-17	1-4
Punts (Number-Avg)	3-34.7	5-29.0
Fumbles-Lost	1-0	1-1
Penalties-Yards	7-60	7-77
Possession Time	29:44	18:16
Third-Down Conversions	8 of 17	2 of 9
Fourth-Down Conversions	0 of 1	1 of 1

	Tour the bown conversions	0 01 1	1 01 1	
Ravenwood		Maryville		
Rushing	No. Gain Loss Net TD Lg Avg	Rushing	No. Gain Loss Net TD Lg Av	vg
Connor Jeffries	22 80 4 76 0 20 3.5	Jordan Ervin		.5
Andrew Rappe	22 76 20 56 0 15 2.5	Christian Markham		.2
Chris Rowland	12 46 6 40 0 12 3.3	Dylan Hopkins		. 4
TEAM	1 0 17 -17 0 0-17.0	Isaiah Cobb	1 8 0 8 0 8 8	8.0
<u>Passing</u>	C-A-I Yds TD Long Sack	Passing	C-A-I Yds TD Long Sa	<u>ck</u>
Andrew Rappe	9-14-1 151 1 63 1	Dylan Hopkins	9-23-3 139 2 29	2
Chris Rowland	1-1-0 5 1 5 0	Christian Markham	1-1-0 59 0 59	0
Receiving	No. Yards TD Long	Receiving	No. Yards TD Long	
Chris Rowland	5 117 1 63	Brian Tillery	3 47 1 19	
Nathan Facer	2 28 0 17	Christian Markham		
Carter Nelson	2 6 1 5	Dylan Hopkins	1 59 0 59	
Nathan Freeman	1 5 0 5	Dylan Hopkins	1 21 0 21	
Punting	No. Yds Avg Long In20 TB	Punting	No. Yds Avg Long In20	ТВ
Grayson Linde	3 104 34.7 42 1 1	Luke Orren	5 145 29.0 41 2	0
Punt Returns	No. Yards TD Long	Punt Returns	No. Yards TD Long	
Chris Rowland	2 7 0 7			
Kick Returns	No. Yards TD Long	Kick Returns	No. Yards TD Long	
Caelen Gleaves	2 7 0 5	Drake Martin	2 31 0 16	
Chris Rowland	0 18 0 18	Jordan Ervin	1 50 0 50	
Tackles	UA-A Total Sacks TFL	Tackles	UA-A Total Sacks TFL	
John Thompson	5-5 10 0.0 1.5	T.D. Blackmon	12-4 16 0.0 1.0	
Nate Stoner	4-1 5 0.0 0.0	Drake Martin	6-2 8 0.0 1.0	
Andrew Lutgens	3-2 5 0.0 1.0	Colton Murrell	5-3 8 0.0 0.0	
Nick Stallcup	2-0 2 0.0 0.0	Matt Young	6-1 7 1.0 2.0	
<u> Qtr Time</u>	Scoring Play		V-H	
1st 05:59	RAV - Crews Holt 23 yd field goal, 11-7!	5 4:17	3 - 0	_
03:25	MARY - Blake Watson 11 yd pass from Dylan Hopkins (		34 3 - 7	
2nd 11:51	MARY - Matthew Cone 42 yd field goal,		3 - 10	
10:28	RAV - Chris Rowland 63 yd pass from Andrew Rappe (0		10 - 10	
09:05	MARY - Brian Tillery 12 yd pass from Dylan Hopkins (M			
03:33	RAV - Crews Holt 27 yd field goal, 15-62		13 - 17	
01:09	RAV - Carter Nelson 5 yd pass from Chr			
3rd 07:54	RAV - Crews Holt 42 yd field goal, 12-34		23 - 17	
4th 05:29	RAV - Crews Holt 33 yd field goal, 4-7 1	1:24	26 - 17	,

#### 2014 Class 6A Football Playoffs

November 7 - December 6, 2014





## 2014 TSSAA BlueCross Bowl Division I Class 6A Championship Game

Maryville HS vs Ravenwood HS (Dec 06, 2014)

#### **Scoring Summary**

#### **Scoring Summary (Final)**

Maryville HS (15-0) vs. Ravenwood HS (14-1)

Date: Dec 06, 2014 Site: Cookeville, Tenn. Stadium: Tucker Stadium

Score by Quarters	1	2	3	4	ОТ	Score
Maryville HS	7	13	8	0	7	35
Ravenwood HS	28	0	0	0	6	34

scol	RING SI	JMMAI	RY	MHS -RHS
1st	09:14	RHS	Rappe 1 yd run (Holt kick)	
			5 plays, 33 yards, TOP 1:15	0 – 7
	06:38	RHS	Rowland, S. 34 yd run (Holt kick)	
			5 plays, 54 yards, TOP 1:02	0 – 14
	03:54	MHS	Vaught 1 yd run (Orren, L. kick)	
			8 plays, 80 yards, TOP 2:44	7 – 14
	02:07	RHS	Brown 8 yd pass from Jefferson (Holt kick)	
			4 plays, 62 yards, TOP 1:47	7 – 21
	00:41	RHS	Jefferson 65 yd pass from Brown (Holt kick)	
			1 play, 65 yards, TOP 0:11	7 – 28
2nd	03:18	MHS	Hopkins 5 yd run (Orren, L. kick failed)	
			5 plays, 37 yards, TOP 1:27	13 – 28
	00:49	MHS	Brock 65 yd pass from Vaught (Orren, L. kick)	
			2 plays, 67 yards, TOP 0:44	20 – 28
3rd	00:47	MHS	Miller 19 yd pass from Ensley (Miller pass from Ensley)	
			5 plays, 55 yards, TOP 1:16	28 – 28
OT	12:00	MHS	Vaught 3 yd run (Orren, L. kick)	
			3 plays, 0 yards, TOP 0:00	35 – 28
	12:00	RHS	Percy 10 yd pass from Brown (Brown pass intcpt)	
			3 plays, 0 yards, TOP 0:00	35 - 34

Kickoff time: 7:07 PM End of Game: 9:57 Total elapsed time: 2:50

Referee: Joseph Wilson Umpire: Delane Rice Linesman: Robert Casteel Line judge: Grant Farmer Back judge: James Woody Field judge: Clint Humphrey Side judge: Roy Cross Alternate: ECO G. Murphy

Temperature: 43 Wind: NNE@11 Weather: Cold, Windy

Offensive MVP: Cole Brown (Ravenwood)

Defensive MVP: T.D. Blackmon (Maryville)

#### **Team Statistics**

Team Statistics (Final)

Team Totals	MHS	RHS
FIRST DOWNS	25	14
Rushing	17	6
Passing	6	8
Penalty	2	0

NET YARDS RUSHING	290	124
Rushing Attempts	50	32
Average Per Rush	5.8	3.9
Rushing Touchdowns	3.3	2
Yards Gained Rushing	310	140
Yards Lost Rushing	20	16
NET YARDS PASSING	198	271
Completions-Attempts-Int	11-26-0	18-25-0
Average Per Attempt	7.6	10.8
Average Per Completion	18.0	15.1
Passing Touchdowns	2	3
TOTAL OFFENSE YARDS	488	395
Total offense plays	76	57
Average Gain Per Play	6.4	6.9
Fumbles: Number-Lost	2-2	0.9
Penalties: Number-Yards	1-10	6-51
PUNTS-YARDS	3-85	5-155
	28.3	31.0
Average Yards Per Punt  Net Yards Per Punt	28.3	31.0
Inside 20	20.3	31.0
	<u> </u>	· · · · · · · · · · · · · · · · · · ·
50+ Yards Touchbacks	0	0
	0	0
Fair catch	1 100	1
KICKOFFS-YARDS	4-180	5-300
Average Yards Per Kickoff	45.0	60.0
Net Yards Per Kickoff	26.8	40.0
Touchbacks	1	5
Punt returns: Number-Yards-TD	0-0-0	0-0-0
Average Per Return	0.0	0.0
Kickoff returns: Number-Yds-TD	0-0-0	3-53-0
Average Per Return	0.0	17.7
Interceptions: Number-Yds-TD	0-0-0	0-0-0
Fumble Returns: Number-Yds-TD	0-0-0	1-11-0
Miscellaneous Yards	0	0
Possession Time	23:49	24:11
1st Quarter	7:45	4:15
2nd Quarter	7:16	4:44
3rd Quarter	5:48	6:12
4th Quarter	3:00	9:00
OT Quarter	0:00	0:00
Third-Down Conversions	6 of 12	4 of 12
Fourth-Down Conversions	1 of 3	1 of 1
Red-Zone Scores-Chances	3-5	3-4
Touchdowns	3-5	3-4
Field goals	0-5	0-4
Sacks By: Number-Yards	1-10	2-19
PAT Kicks	3-4	4-4
Field Goals	0-0	0-2
Points off turnovers	0	7

## **Individual Statistics**

Individual Statistics (Final)

## Maryville HS

#### Ravenwood HS

RUSHING	No.	Gain	Loss	Net	TD	Lg	Avg.
Hopkins	14	129	0	129	1	26	9.2
Burgess	13	50	0	50	0	12	3.8
Vaught	13	65	15	50	2	16	3.8

RUSHING	No.	Gain	Loss	Net	TD	Lg	Avg.
Rowland, S.	14	73	0	73	1	34	5.2
Rowland, C.	3	27	0	27	0	13	9.0
Brown	10	21	11	10	0	7	1.0

ALL RETURNS         No         Yds         Lg         Jefferson         0         0         0         1         19         19         0         0         0           Totals         0																					
Totals   So   310   20   20   20   3   26   5.8     So   So   So   So   So   So   So	Shinsky	8	49	0	49	0	14	6.1			Rappe		3	8	0	8	1	4	2.7		
PASSING         Cmp-Att-Int         Value         Incomposition         PASSING         Cmp-Att-Int         Value         Brown         17-2-0         263         2         65         1           Enskey         3-11-0         75         1         45         1         1         266         1         267         1         48         0         1         8         0         1         8         0         1         1         8         0         1         1         8         0         1         1         1         1         8         0         1         1         8         0         1         8         2         1         1         8         0         1         4         1 </td <td>Ensley</td> <td>2</td> <td>17</td> <td>5</td> <td>12</td> <td>0</td> <td>17</td> <td>6.0</td> <td></td> <td></td> <td>Jefferson</td> <td></td> <td>2 1</td> <td>1</td> <td>5</td> <td>6</td> <td>0</td> <td>11</td> <td>3.0</td> <td></td> <td></td>	Ensley	2	17	5	12	0	17	6.0			Jefferson		2 1	1	5	6	0	11	3.0		
Part	Totals	50 3	10	20 2	290	3	26	5.8			Totals	3	2 14	10	16	124	2	34	3.9		
Proper	PASSING	Cmp-Att	-Int `	Yds	TD	Long	Sac	k			PASSING	G Cm	o-Att-I	nt Y	'ds	TD	Long	Sac	:k		
Totals   1-2-0   1-3-0   1-3-0   2   1-3-0   2   1-3-0	Vaught	8-15-	0	123	1	65		1			Brown	1	7-22-0	2	263	2	65	;	1		
RECEIVING   No.   Vol.   To.   Lg   State   Friedrick   No.   No.   Vol.   No.   N	Ensley	3-11-	)	75	1	45		1			Jefferson		1-3-0		8	1	8	3	0		
Percy   Recy	Totals	11-26	0	198	2	65		2			Totals	1	8-25-0	2	271	3	65	i	1		
Percy   8   127   1   45   15   15   15   15   15   15	RECEIVING	G No.	/ds T	D L	q						RECEIVI	NG N	o. Yd	s TI	) L	g					
Miller	Brock	6	147		_						Percy		8 12	7	1 4	5					
File	Miller			1 1	9																
Punting   No   Yes   No   No   Yes   No   No   No   No   No   No   No   N																					
PUNTING   No.   Yds   Avg   Long   In20   TB     Corren, L.   3   85   28.3   34   31   0   0   Totals   5   155   31.0   40   31   0   0   0   0   1   0   0   0   0		11	198	2 6	5						Brown		1	8	1	8					
Orren, L.         3         85         28.3         34         1         0           Totals         3         85         28.3         34         1         0           Totals         5         15.5         31.0         40         1         0           Totals         Totals         Totals         No Yds Lg No Y											Totals		18 27	1	3 6	5					
Totals   3	PUNTING	No. Yd	s Av	g Lo	ong	In20	ТВ				PUNTING	G No.	Yds	Avg	J Lo	ong	In20	ТВ			
Composition	Orren, L.	3 8	5 28.	3	34	1	0				Linde	5	155	31.0	)	40	1	0			
ALL RETURNS   No   Yds   Lg   No   Yds   No   Yds   Lg   No   Yds   Yds	Totals	3 8	5 28.	3	34	1	0				Totals	5	155	31.0	)	40	1	0			
ALL RETURNS No Yds Lg No Yds Lg No Yds Lg No Yds Lg Jefferson 0 0 0 0 1 19 19 19 0 0 0 10 10 10 10 10 10 10 10 10 10 10													Pι	ınts		Ki	ckoff	S	Inte	rcep	ot
Totals	ALL DETLIE			La					<del></del>			URNS									Lg
Totals   Tota												•									C
ALL PURPOSE         Rush         Rcv         KR         PR         IR         Total           Brock         0         147         0         0         0         147           Hopkins         129         0         0         0         129           Burgess         50         0         0         0         50           Vaught         50         0         0         0         50           Shinsky         49         0         0         0         49           Miller         0         33         0         0         33           Tillery         0         18         0         0         12           Totals         290         198         0         0         488    FIELD GOAL ATTEMPTS  FIELD GOAL ATTEMPTS  Holt 3rd 09:12 51 yards Missed	Totals		J	Ü	Ü	Ü	Ü	Ü		J		C.									C
Brock			_								TOtals		U	U	U	ى 	55	21	U	U	
Hopkins 129 0 0 0 0 129 Burgess 50 0 0 0 0 50 Vaught 50 0 0 0 0 50 Shinsky 49 0 0 0 0 49 Miller 0 33 0 0 0 33 Tillery 0 18 0 0 0 12 Burgesy 12 0 0 0 0 12 Totals 290 198 0 0 0 0 488  FIELD GOAL ATTEMPTS  Jefferson 6 117 19 0 0 142 Percy 0 127 0 0 0 0 127 Rowland, S. 73 0 0 0 0 0 73 Rowland, C. 27 0 34 0 0 0 61 Burt 0 19 0 0 0 19 Burt 0 19 0 0 0 19 Burt 0 19 0 0 0 19 Brown 10 8 0 0 0 18 Rappe 8 0 0 0 0 0 8 Totals 124 271 53 0 0 448  FIELD GOAL ATTEMPTS  Holt 3rd 09:12 51 yards Missed											<b>ALL PUR</b>	POSE	Rush	Rcv	K	R PI	R IR	Tot	al		
Burgess 50 0 0 0 0 50 50   Vaught 50 0 0 0 0 50 50   Shinsky 49 0 0 0 0 49   Miller 0 33 0 0 0 33   Tillery 0 18 0 0 0 12   Ensley 12 0 0 0 0 12   Totals 290 198 0 0 0 488    FIELD GOAL ATTEMPTS  FIELD GOAL ATTEMPTS  Rowland, S. 73 0 0 0 0 0 73   Rowland, C. 27 0 34 0 0 0 61   Burt 0 19 0 0 0 19   Burt 0 19 0 0 0 19   Rowland, C. 27 0 34 0 0 0 19   Burt 0 19 0 0 0 0 19   Brown 10 8 0 0 0 0 18   Rappe 8 0 0 0 0 0 8   Totals 124 271 53 0 0 448    FIELD GOAL ATTEMPTS  Holt 3rd 09:12 51 yards Missed											Jefferson		6	117	1	9 (	0 0	14	12		
Vaught         50         0         0         0         50         50         60         60         60         73         60         60         73         73         60         60         73         73         73         60         60         73	•										Percy		0	127	(	) (	0 0	12	27		
Shinsky 49 0 0 0 0 49  Miller 0 33 0 0 0 33  Tillery 0 18 0 0 0 18  Ensley 12 0 0 0 0 12  Totals 290 198 0 0 0 488  FIELD GOAL ATTEMPTS  ROWING, C. 27 0 34 0 0 61  Burt 0 19 0 0 0 19  Brown 10 8 0 0 0 18  Rappe 8 0 0 0 0 0 8  Totals 124 271 53 0 0 448  FIELD GOAL ATTEMPTS  Holt 3rd 09:12 51 yards Missed											Rowland,	S.	73	0	(	) (	0 0	7	73		
Miller 0 33 0 0 0 33 Brown 10 8 0 0 0 18 Ensley 12 0 0 0 0 12 Totals 290 198 0 0 0 488 FIELD GOAL ATTEMPTS  FIELD GOAL ATTEMPTS  Brown 10 8 0 0 0 18 Rappe 8 0 0 0 0 0 8 Totals 124 271 53 0 0 448 FIELD GOAL ATTEMPTS  Holt 3rd 09:12 51 yards Missed											Rowland,	C.	27	0	3	4 (	0 0	6	51		
Tillery 0 18 0 0 0 18 Ensley 12 0 0 0 0 12 Totals 290 198 0 0 0 488  FIELD GOAL ATTEMPTS  FIELD GOAL ATTEMPTS  Brown 10 8 0 0 0 0 18 Rappe 8 0 0 0 0 0 8 Totals 124 271 53 0 0 448  FIELD GOAL ATTEMPTS  Holt 3rd 09:12 51 yards Missed	,										Burt					) (			9		
Ensley 12 0 0 0 12  Totals 290 198 0 0 0 488  FIELD GOAL ATTEMPTS  FIELD GOAL ATTEMPTS  Holt 3rd 09:12 51 yards Missed											Brown										
Totals 290 198 0 0 0 488  FIELD GOAL ATTEMPTS  Holt 3rd 09:12 51 yards Missed	-																				
FIELD GOAL ATTEMPTS  Holt 3rd 09:12 51 yards Missed											Totals		124	271	5	3 (	0 0	44	18		
FIELD GOAL ATTEMPTS  Holt 3rd 09:12 51 yards Missed	. 5 (415	2,	5 170			. 0	70				FIELD C		TEMP	· c							
											FIELD	JAL AI	TEMP	3							
	FIELD GOA	L ATTEM	PTS								Holt	3rd	00.1	12 F	1 1/21	rde I	Misson	1			

KICKOFFS No.

Holt

Yds TB OB Avg.

0 60.0

5 300

FUMBLES: Maryville HS-Hopkins 1-1; Brock 1-1. Ravenwood HS-None.

4 180

Yds TB OB Avg.

0 45.0

KICKOFFS No.

Orren, L.

## **Drive Chart**

Drive Chart (Final)

	Drive			tec			Driv	e E	nded		Consu	med	
Team	Qtr	Spot	Time	0	btained	Spot	Time		How	Lost	PI-Yds	ТОР	RZ
MHS	1st	M20	12:00	Κ	ickoff	M44	10:29		Fum	ole	4-24	1:31	
MHS	1st	M20	09:14	Κ	ickoff	M20	07:40		Punt		5-0	1:34	
MHS	1st	M20	06:38	Κ	ickoff	R00	03:54	*	TOU	CHDOWN	8-80	2:44	#
MHS	1st	M20	02:07	Κ	ickoff	M40	00:52		Punt		4-20	1:15	
MHS	1st	M20	00:41	Κ	ickoff	R10	06:55		Dow	ns	18-70	5:46	#
MHS	2nd	R37	04:45	Р	unt	R00	03:18	*	TOU	CHDOWN	5-37	1:27	#
MHS	2nd	M33	01:33	Р	unt	R00	00:49	*	TOU	CHDOWN	2-67	0:44	
MHS	3rd	M40	12:00	Р	ossessior	M40	12:00		Kicko	off	0-0	0:00	
MHS	3rd	M20	09:12	M	lissed FG	R13	06:36		Dow	ns	12-67	2:36	#
MHS	3rd	R43	05:21	Р	unt	R43	03:25		Punt		3-0	1:56	
MHS	3rd	M45	02:03	Р	unt	R00	00:47	*	TOU	CHDOWN	5-55	1:16	#
MHS	4th	M19	10:09	Р	unt	R13	07:09		Fum	ole	8-68	3:00	
RHS	1st	R40	12:00	Р	ossessior	n R40	12:00		Kicko	off	0-0	0:00	
RHS	1st	M33	10:29	F	umble	MOO	09:14	*	TOU	CHDOWN	5-33	1:15	#
RHS	1st	R46	07:40	Р	unt	MOO	06:38	*	TOU	CHDOWN	5-54	1:02	
RHS	1st	R38	03:54	K	ickoff	MOO	02:07	*	TOU	CHDOWN	4-62	1:47	#
RHS	1st	R35	00:52	Р	unt	MOO	00:41	*	TOU	CHDOWN	1-65	0:11	
RHS	2nd	R10	06:55	D	owns	R05	04:45		Punt		3–5	2:10	
RHS	2nd	R25	03:18	K	ickoff	R27	01:33		Punt		3-2	1:45	
RHS	2nd	R20	00:49	K	ickoff	M41	00:00		End	of half	2-39	0:49	
RHS	3rd	R50	12:00	K	ickoff	M34	09:12		Misse	ed FG	6-16	2:48	
RHS	3rd	R13	06:36	D	owns	R11	05:21		Punt		4–2	1:15	
RHS	3rd	R17	03:25	Р	unt	R22	02:03		Punt		3-5	1:22	
RHS	3rd	R50	00:47	K	ickoff	M37	10:09		Punt		7-13	2:38	
RHS	4th	R13	07:09	F	umble	M15	00:00		Misse	ed FG	15-72	7:09	#
RHS	OT	M10	12:00		lissed FG	M10	00:00	*	TOU	CHDOWN	3-0	0:00	#
			1s	t	2nd	3rd	4th		1st	2nd			
Maryvi	ille HS	5	Qt		Qtr	Qtr	Qtr		Half	Half	Total		
Time of			07:		07:16	05:48	03:00	1	15:01	08:48	23:49		
3rd Do	wn Coi	nversior			2/4	2/4	1/1		3/7	3/5	6/12		
Averag	e field	positio	n M2	0	M48	M40	M19		M28	M35	M30		
4th Do	wn Cor	nversior	ns 0/	0	1/2	0/1	0/0		1/2	0/1	1/3		
			1s		2nd	3rd	4th		1st	2nd			
Raven			Qt		Qtr	Qtr	Qtr		Half	Half	Total		
Time of			04:		04:44	06:12	09:00	C	08:59	15:12	24:11		
		nversior			0/2	0/3	2/5		2/4	2/8	4/12		
		position			R18	R32	R13		R34	R28	R32		
4th Do	wn Cor	nversior	ns 0/0	U	0/0	0/0	1/1		0/0	1/1	1/1		

Drive Chart (By Quarter)

		Dri	ve Star	ted		Driv	e E	nded	Consu	med	
Team	Qtr	Spot	Time	Obtained	Spot	Time		How Lost	PI-Yds	TOP	RZ
RHS	1st	R40	12:00	Possession	R40	12:00		Kickoff	0-0	0:00	
MHS	1st	M20	12:00	Kickoff	M44	10:29		Fumble	4-24	1:31	
RHS	1st	M33	10:29	Fumble	MOO	09:14	*	TOUCHDOWN	5-33	1:15	#
MHS	1st	M20	09:14	Kickoff	M20	07:40		Punt	5-0	1:34	
RHS	1st	R46	07:40	Punt	MOO	06:38	*	TOUCHDOWN	5-54	1:02	
MHS	1st	M20	06:38	Kickoff	R00	03:54	*	TOUCHDOWN	8-80	2:44	#
RHS	1st	R38	03:54	Kickoff	MOO	02:07	*	TOUCHDOWN	4-62	1:47	#
MHS	1st	M20	02:07	Kickoff	M40	00:52		Punt	4-20	1:15	
RHS	1st	R35	00:52	Punt	MOO	00:41	*	TOUCHDOWN	1-65	0:11	
MHS	1st	M20	00:41	Kickoff	R10	06:55		Downs	18-70	5:46	#
RHS	2nd	R10	06:55	Downs	R05	04:45		Punt	3–5	2:10	

MHS	2nd	R37	04:45	Punt	R00	03:18	*	TOUCHDOWN	5-37	1:27	#
RHS	2nd	R25	03:18	Kickoff	R27	01:33		Punt	3-2	1:45	
MHS	2nd	M33	01:33	Punt	R00	00:49	*	TOUCHDOWN	2-67	0:44	
RHS	2nd	R20	00:49	Kickoff	M41	00:00		End of half	2-39	0:49	
MHS	3rd	M40	12:00	Possession	M40	12:00		Kickoff	0-0	0:00	
RHS	3rd	R50	12:00	Kickoff	M34	09:12		Missed FG	6-16	2:48	
MHS	3rd	M20	09:12	Missed FG	R13	06:36		Downs	12-67	2:36	#
RHS	3rd	R13	06:36	Downs	R11	05:21		Punt	4–2	1:15	
MHS	3rd	R43	05:21	Punt	R43	03:25		Punt	3-0	1:56	
RHS	3rd	R17	03:25	Punt	R22	02:03		Punt	3-5	1:22	
MHS	3rd	M45	02:03	Punt	R00	00:47	*	TOUCHDOWN	5-55	1:16	#
RHS	3rd	R50	00:47	Kickoff	M37	10:09		Punt	7-13	2:38	
MHS	4th	M19	10:09	Punt	R13	07:09		Fumble	8-68	3:00	
RHS	4th	R13	07:09	Fumble	M15	00:00		Missed FG	15-72	7:09	#
RHS	OT	M10	12:00	Missed FG	M10	00:00	*	TOUCHDOWN	3-0	0:00	#

#### **Defensive Statistics**

**Defensive Statistics (Final)** 

44.44	Mamadila HC	Colo	A - +	Takel	TEL Male	FF -	D Vala	Link Vala	Dalla	Dilled.	Cook Wale	OBL
##	Maryville HS	Solo	Ast	Total	TFL/Yds	FF F	R-Yds	Int-Yds		Blkd	Sack/Yds	QBH
27	Blackmon	6		6.0	•	•	•		•	1	•	
79	Jackson	4	3	5.5	1.5/10						0.5/5	
23	Zwolinski	4		4.0	•				•	•	•	
26	Henderson	4		4.0					2		•	
76	Murrell	3	2	4.0	0.5/5						0.5/5	
4	Russell, C.	3		3.0								
2	Shinsky	3		3.0								
3	Bristol, P.	3		3.0							•	
41	Dudley	2		2.0								
44	Clabough	2		2.0								
88	Young	2		2.0								1
20	Yoakum	2		2.0								
78	Koons	1	1	1.5								
57	Watts	1		1.0								
5	Martin	1		1.0								
90	Orren, L.	1		1.0								
16	Blevins	1		1.0								
##	Ravenwood H	IS Sol	o As	st Tota	I TFL/Yd	s FF	FR-Yo	ls Int-Yd	s BrUp	Blk	d Sack/Yd	s QB
13	Barton		7	. 7.0		1	1-0					
3	Burt		5	2 6.0			_	·				
10	Spence		-	0						1	. 1.0/14	
54	- 1		4	4 6.0						l	. 1.0/14	
٠.	Moore		4		0 1.0/5			· ·			. 1.0/14	
29	Moore Smith, J.		4	3 5.	1.0/5 5 1.0/3	. 1					. 1.0/5	
29 11	Smith, J.		4 5	3 5.5 . 5.0	1.0/5 5 1.0/3 0 1.0/1	1					. 1.0/5	
11	Smith, J. Stewart		4 5 4	3 5.5 . 5.0 2 5.0	1.0/5 5 1.0/3 0 1.0/1 0 .	. 1				· · ·	. 1.0/5	
11 33	Smith, J. Stewart McKay		4 5 4 3	3 5.8 . 5.0 2 5.0 2 4.0	1.0/5 1.0/3 1.0/1 0 .	. 1					. 1.0/5	
11 33 8	Smith, J. Stewart McKay Axon		4 5 4 3 3	3 5.9 . 5.0 2 5.0 2 4.0 . 3.0	1.0/5 1.0/3 1.0/1 0 .	. 1					. 1.0/5  	
11 33 8 15	Smith, J. Stewart McKay Axon Frawley		4 5 4 3 3 2	3 5.8 . 5.0 2 5.0 2 4.0 . 3.0 1 2.8	1.0/5 1.0/3 1.0/1 0 1.0/1 0 .	. 1					. 1.0/5   	
11 33 8 15 5	Smith, J. Stewart McKay Axon Frawley Nash		4 5 4 3 3 2 1	3 5.8 . 5.0 2 5.0 2 4.0 . 3.0 1 2.8 3 2.8	1.0/5 1.0/3 1.0/1 0 1.0/1 0 . 0 .	. 1					. 1.0/5	
11 33 8 15 5 4	Smith, J. Stewart McKay Axon Frawley Nash Jeronimus		4 5 4 3 3 2 1 2	3 5.5 2 5.0 2 4.0 . 3.0 1 2.5 3 2.5 . 2.0	1.0/5 1.0/3 1.0/1 0 0 0 0 0 0 0 0 0 0 0 0 0 0 0 0 0 0	. 1					. 1.0/5	
11 33 8 15 5 4 19	Smith, J. Stewart McKay Axon Frawley Nash Jeronimus Thompson		4 5 4 3 3 2 1 2	3 5.5 2 5.0 2 4.0 . 3.0 1 2.5 3 2.5 . 2.0 2 2.0	1.0/5 1.0/3 1.0/1 0 . 0 . 0 . 0 . 5 . 0 .	. 1					. 1.0/5	
11 33 8 15 5 4 19	Smith, J. Stewart McKay Axon Frawley Nash Jeronimus Thompson Bloedorn		4 5 4 3 3 2 1 2 1	3 5.5 . 5.0 2 5.0 2 4.0 . 3.0 1 2.5 3 2.5 . 2.0 2 2.0 1 1.5	1.0/5 1.0/3 1.0/1 0 . 0 . 0 . 0 . 5 . 0 . 5 . 0 .	. 1					. 1.0/5	
11 33 8 15 5 4 19 89	Smith, J. Stewart McKay Axon Frawley Nash Jeronimus Thompson Bloedorn Yoshihara		4 5 4 3 3 2 1 2 1 1 1	3 5.8 . 5.0 2 5.0 2 4.0 . 3.0 1 2.8 3 2.8 . 2.0 2 2.0 1 1.8 1 1.8	1.0/5 1.0/3 1.0/1 0 . 0 . 0 . 0 . 0 . 0 . 0 . 0 . 5 . 0 . 0 . 0 . 0 .	. 1					. 1.0/5	
11 33 8 15 5 4 19 89 93	Smith, J. Stewart McKay Axon Frawley Nash Jeronimus Thompson Bloedorn Yoshihara Lutgens		4 5 4 3 3 2 1 2 1 1 1 1	3 5.9 . 5.0 2 5.0 2 4.0 . 3.0 1 2.9 3 2.9 . 2.0 2 2.0 1 1.9 1 1.9	1.0/5 1.0/3 1.0/1 0 . 0 . 0 . 0 . 0 . 5 . 0 . 5 . 0 . 5 . 0 . 5 . 5 . 0 .						. 1.0/5	
11 33 8 15 5 4 19 89	Smith, J. Stewart McKay Axon Frawley Nash Jeronimus Thompson Bloedorn Yoshihara		4 5 4 3 3 2 1 2 1 1 1	3 5.8 . 5.0 2 5.0 2 4.0 . 3.0 1 2.8 3 2.8 . 2.0 2 2.0 1 1.8 1 1.8	1.0/5 1.0/3 1.0/1 0 . 0 . 0 . 0 . 0 . 5 . 0 . 5 . 0 . 5 . 0 . 5 . 5 . 0 .						. 1.0/5	

### **Participation Report**

**Participation Report (Final)** 

**Maryville HS**: 1-Vaught, 2-Shinsky, 3-Bristol, P., 4-Russell, C., 5-Martin, 6-Brock, 16-Blevins, 17-Ensley, 20-Yoakum,

21-Tillery, 23-Zwolinski, 26-Henderson, 27-Blackmon, 28-Burgess, 41-Dudley,

43-Hopkins, 44-Clabough, 57-Watts, 76-Murrell,

78-Koons, 79-Jackson, 81-Miller, 88-Young, 90-Orren, L..

**Ravenwood HS**: 2-Jefferson, 3-Burt, 4-Jeronimus, 5-Nash, 6-Percy, 8-Axon, 10-Spence, 11-Stewart, 12-Brown, 13-Barton,

15-Frawley, 16-Rappe, 17-Lutgens, 19-Thompson, 23-Rowland, C., 24-

Rowland, S., 29-Smith, J., 33-McKay, 43-Linde, 54-Moore,

89-Bloedorn, 93-Yoshihara, 97-Holt.

#### **Box Score**

Box Score (Final)

```
Score by Quarters 1 2 3 4 OT
                                   Score
_____
                   -- -- -- --
Maryville HS...... 7 13 8 0 7 - 35
                                            Record: (15-0)
Ravenwood HS...... 28 0 0 0 6 - 34
                                           Record: (14-1)
Scoring Summary:
1st 09:14 RHS - Rappe 1 yd run (Holt kick), 5-33 1:15, MHS 0 - RHS 7
   06:38 RHS - Rowland, S. 34 yd run (Holt kick), 5-54 1:02, MHS 0 - RHS 14
   03:54 MHS - Vaught 1 yd run (Orren, L. kick), 8-80 2:44, MHS 7 - RHS 14
   02:07 RHS - Brown 8 yd pass from Jefferson (Holt kick), 4-62 1:47, MHS 7 - RHS 21
   00:41 RHS - Jefferson 65 yd pass from Brown (Holt kick), 1-65 0:11, MHS 7 - RHS 28
2nd 03:18 MHS - Hopkins 5 yd run (Orren, L. kick failed), 5-37 1:27, MHS 13 - RHS 28
   00:49 MHS - Brock 65 yd pass from Vaught (Orren, L. kick), 2-67 0:44, MHS 20 - RHS 28
3rd 00:47 MHS - Miller 19 yd pass from Ensley (Miller pass from Ensley), 5-55 1:16, MHS 28
- RHS 28
OT 12:00 MHS - Vaught 3 yd run (Orren, L. kick), 3-0 0:00, MHS 35 - RHS 28
   12:00 RHS - Percy 10 yd pass from Brown (Brown pass intcpt), 3-0 0:00, MHS 35 - RHS 34
                                 MHS
                                          RHS
FIRST DOWNS.....
                                  25
                                           14
                                      32-124
RUSHES-YARDS (NET)......... 50-290
PASSING YDS (NET).....
                               198
                                         271
Passes Att-Comp-Int...... 26-11-0 25-18-0
TOTAL OFFENSE PLAYS-YARDS..... 76-488 57-395
                                        1-11
Fumble Returns-Yards.....
                                0 - 0
Punt Returns-Yards.....
                                 0 - 0
                                         0 - 0
Kickoff Returns-Yards.....
                                        3-53
                                 0 - 0
Interception Returns-Yards....
                                 0 - 0
                                        0 - 0
Punts (Number-Avg)........... 3-28.3 5-31.0
Fumbles-Lost.....
                                2-2
                                        0 - 0
                                        6-51
Penalties-Yards.....
                               1-10
                             23:49
Possession Time.....
                                       24:11
Third-Down Conversions...... 6 of 12 4 of 12
                                      1 of 1
Fourth-Down Conversions..... 1 of 3
Red-Zone Scores-Chances.....
                                3-5
                                        3-4
Sacks By: Number-Yards.....
                               1-10
                                        2-19
RUSHING: Maryville HS-Hopkins 14-129; Burgess 13-50; Vaught 13-50;
Shinsky 8-49; Ensley 2-12. Ravenwood HS-Rowland, S. 14-73; Rowland, C. 3-27;
Brown 10-10; Rappe 3-8; Jefferson 2-6.
PASSING: Maryville HS-Vaught 8-15-0-123; Ensley 3-11-0-75. Ravenwood
HS-Brown 17-22-0-263; Jefferson 1-3-0-8.
RECEIVING: Maryville HS-Brock 6-147; Miller 3-33; Tillery 2-18. Ravenwood
HS-Percy 8-127; Jefferson 7-117; Burt 2-19; Brown 1-8.
INTERCEPTIONS: Maryville HS-None. Ravenwood HS-None.
FUMBLES: Maryville HS-Brock 1-1; Hopkins 1-1. Ravenwood HS-None.
Stadium: Tucker Stadium
                             Attendance: 0
Kickoff time: 7:07 PM End of Game: 9:57 Total elapsed time: 2:50
Officials: Referee: Joseph Wilson; Umpire: Delane Rice; Linesman: Robert Casteel;
Line judge: Grant Farmer; Back judge: James Woody; Field judge: Clint Humphrey;
Side judge: Roy Cross; Alternate: ECO G. Murphy;
                    Wind: NNE@11
                                   Weather: Cold, Windy
Temperature: 43
Offensive MVP: Cole Brown (Ravenwood)
Defensive MVP: T.D. Blackmon (Maryville)
```

Maryville HS vs Ravenwood HS (Dec 06, 2014 at Cookeville, Tenn.)

**SACKS (UA-A):** Maryville HS-Murrell 0-1; Jackson 0-1. Ravenwood HS-Spence 1-0; Burt 1-0.

TACKLES (UA-A): Maryville HS-Blackmon 6-0; Jackson 4-3; Zwolinski 4-0; Henderson 4-0; Murrell 3-2; Bristol, P. 3-0; Shinsky 3-0; Russell, C. 3-0; Yoakum 2-0; Clabough 2-0; Young 2-0; Dudley 2-0; Koons 1-1; Watts 1-0; Orren, L. 1-0; Blevins 1-0; Martin 1-0. Ravenwood HS-Barton 7-0; Burt 5-2; Spence 4-4; Moore 4-3; Smith, J. 5-0; Stewart 4-2; McKay 3-2; Axon 3-0; Frawley 2-1; Nash 1-3; Jeronimus 2-0; Thompson 1-2; Yoshihara 1-1; Bloedorn 1-1; Lutgens 1-1; Percy 1-0.

#### Player participation:

Maryville HS: 1-Vaught, 2-Shinsky, 3-Bristol, P., 4-Russell, C., 5-Martin, 6-Brock, 16-Blevins, 17-Ensley, 20-Yoakum, 21-Tillery,

23-Zwolinski, 26-Henderson, 27-Blackmon, 28-Burgess, 41-Dudley, 43-Hopkins, 44-Clabough, 57-Watts, 76-Murrell, 78-Koons,

79-Jackson, 81-Miller, 88-Young, 90-Orren, L..

Ravenwood HS: 2-Jefferson, 3-Burt, 4-Jeronimus, 5-Nash, 6-Percy, 8-Axon, 10-Spence, 11-Stewart, 12-Brown, 13-Barton, 15-Frawley,

16-Rappe, 17-Lutgens, 19-Thompson, 23-Rowland, C., 24-Rowland, S., 29-Smith, J., 33-McKay, 43-Linde, 54-Moore, 89-Bloedorn,

93-Yoshihara, 97-Holt.

## Play-by-Play Summary

## Play-by-Play Summary 1st Quarter

			Contains for Devenuedd, 12 12 A and for Manuilla, 2 70 1 20
			Captains for Ravenwood: 13,12,4 and for Maryville: 3,79,1,28  Ravenwood has won the toss and will defer. Maryville will receive.
Mhs	1-	at	Change of possession, RHS ball on RHS40, 1st and 10.
	10	Mhs40	
	1-	at	Holt kickoff 60 yards to the MHS0, touchback.
Mhs	10	Mhs20	MARYVILLE HS drive start at 12:00.
Mhs	1- 10	at Mhs20	Burgess rush for 4 yards to the MHS24 (Smith, J.).
Mhs	2-6	at Mhs24	Vaught rush for 10 yards to the MHS34, <b>1ST DOWN MHS</b> (Yoshihara).
Mhs	1- 10	at Mhs34	Burgess rush for 3 yards to the MHS37 (Moore).
Mhs	2-7	at Mhs37	Vaught pass complete to Brock for loss of 3 yards to the MHS34, fumble forced by Moore, fumble by Brock recovered by RHS Jeronimus at MHS44, Jeronimus for 11 yards to the MHS33 (Watts).
			Drive: 4 plays, 24 yards, TOP 01:31
Rhs	1- 10	at Mhs33	RAVENWOOD HS drive start at 10:29, RHS ball on MHS33.
Rhs	1- 10	at Mhs33	Brown pass complete to Jefferson for 7 yards to the MHS26 (Zwolinski).
Rhs	2-3	at Mhs26	Jefferson rush for 11 yards to the MHS15, <b>1ST DOWN RHS</b> , out-of-bounds (Blackmon).
Rhs	1- 10	at Mhs15	Rowland, S. rush for 6 yards to the MHS9 (Dudley).
Rhs	2-4	at Mhs09	Rowland, S. rush for 8 yards to the MHS1, <b>1ST DOWN RHS</b> (Yoakum).
Rhs	1-G	at Mhs01	Rappe rush for 1 yard to the MHS0, TOUCHDOWN, clock 09:14.
			Holt kick attempt good.
			Ravenwood HS 7, Maryville HS 0
			Drive: 5 plays, 33 yards, TOP 01:15
			Holt kickoff 60 yards to the MHS0, touchback.
Mhs	1- 10	at Mhs20	Holt kickoff 60 yards to the MHS0, touchback.  MARYVILLE HS drive start at 09:14.
Mhs Mhs			
	10 1-	Mhs20 at	MARYVILLE HS drive start at 09:14.
Mhs	10 1- 10 2-8 3-1	Mhs20 at Mhs20 at Mhs22 at Mhs29	MARYVILLE HS drive start at 09:14.  Shinsky rush for 2 yards to the MHS22 (Stewart; Moore).
Mhs Mhs	10 1- 10 2-8 3-1 1- 10	Mhs20 at Mhs20 at Mhs22 at	MARYVILLE HS drive start at 09:14.  Shinsky rush for 2 yards to the MHS22 (Stewart; Moore).  Vaught pass complete to Tillery for 7 yards to the MHS29, out-of-bounds (Smith, J.).
Mhs Mhs Mhs	10 1- 10 2-8 3-1 1- 10 2- 24	Mhs20 at Mhs20 at Mhs22 at Mhs29 at	MARYVILLE HS drive start at 09:14.  Shinsky rush for 2 yards to the MHS22 (Stewart; Moore).  Vaught pass complete to Tillery for 7 yards to the MHS29, out-of-bounds (Smith, J.).  PENALTY RHS encroachment (Jeronimus) 5 yards to the MHS34, 1ST DOWN MHS.
Mhs Mhs Mhs	10 1- 10 2-8 3-1 1- 10 2- 24 3- 24	Mhs20 at Mhs20 at Mhs22 at Mhs29 at Mhs34 at	MARYVILLE HS drive start at 09:14.  Shinsky rush for 2 yards to the MHS22 (Stewart; Moore).  Vaught pass complete to Tillery for 7 yards to the MHS29, out-of-bounds (Smith, J.).  PENALTY RHS encroachment (Jeronimus) 5 yards to the MHS34, 1ST DOWN MHS.  Vaught sacked for loss of 14 yards to the MHS20 (Burt).
Mhs Mhs Mhs Mhs	10 1- 10 2-8 3-1 1- 10 2- 24 3-	Mhs20 at Mhs20 at Mhs22 at Mhs29 at Mhs34 at Mhs20 at	MARYVILLE HS drive start at 09:14.  Shinsky rush for 2 yards to the MHS22 (Stewart; Moore).  Vaught pass complete to Tillery for 7 yards to the MHS29, out-of-bounds (Smith, J.).  PENALTY RHS encroachment (Jeronimus) 5 yards to the MHS34, 1ST DOWN MHS.  Vaught sacked for loss of 14 yards to the MHS20 (Burt).  Vaught pass incomplete to Tillery.  Vaught pass incomplete to Brock.  Orren, L. punt 34 yards to the RHS46, downed.
Mhs Mhs Mhs Mhs Mhs	10 1- 10 2-8 3-1 1- 10 2- 24 3- 24 4- 24	Mhs20 at Mhs20 at Mhs22 at Mhs29 at Mhs34 at Mhs20 at Mhs20 at	MARYVILLE HS drive start at 09:14.  Shinsky rush for 2 yards to the MHS22 (Stewart; Moore).  Vaught pass complete to Tillery for 7 yards to the MHS29, out-of-bounds (Smith, J.).  PENALTY RHS encroachment (Jeronimus) 5 yards to the MHS34, 1ST DOWN MHS.  Vaught sacked for loss of 14 yards to the MHS20 (Burt).  Vaught pass incomplete to Tillery.  Vaught pass incomplete to Brock.
Mhs Mhs Mhs Mhs Mhs	10 1- 10 2-8 3-1 1- 10 2- 24 3- 24 4- 24	Mhs20 at Mhs20 at Mhs22 at Mhs29 at Mhs34 at Mhs20 at Mhs20 at	MARYVILLE HS drive start at 09:14.  Shinsky rush for 2 yards to the MHS22 (Stewart; Moore).  Vaught pass complete to Tillery for 7 yards to the MHS29, out-of-bounds (Smith, J.).  PENALTY RHS encroachment (Jeronimus) 5 yards to the MHS34, 1ST DOWN MHS.  Vaught sacked for loss of 14 yards to the MHS20 (Burt).  Vaught pass incomplete to Tillery.  Vaught pass incomplete to Brock.  Orren, L. punt 34 yards to the RHS46, downed.
Mhs Mhs Mhs Mhs Mhs Mhs	10 1- 10 2-8 3-1 1- 10 2- 24 3- 24 4- 24	Mhs20 at Mhs20 at Mhs22 at Mhs29 at Mhs34 at Mhs20 at Mhs20 at Mhs20 at	MARYVILLE HS drive start at 09:14.  Shinsky rush for 2 yards to the MHS22 (Stewart; Moore).  Vaught pass complete to Tillery for 7 yards to the MHS29, out-of-bounds (Smith, J.).  PENALTY RHS encroachment (Jeronimus) 5 yards to the MHS34, 1ST DOWN MHS.  Vaught sacked for loss of 14 yards to the MHS20 (Burt).  Vaught pass incomplete to Tillery.  Vaught pass incomplete to Brock.  Orren, L. punt 34 yards to the RHS46, downed.  Drive: 5 plays, 0 yards, TOP 01:34

Rhs	1- 10	at Mhs42	Rappe rush for 4 yards to the MHS38, out-of-bounds (Bristol, P.).
Rhs	2-6	at Mhs38	Brown rush for 4 yards to the MHS34, out-of-bounds (Zwolinski).
Rhs	3-2	at Mhs34	Rowland, S. rush for 34 yards to the MHS0, <b>1ST DOWN RHS</b> , TOUCHDOWN, clock 06:38.
			Holt kick attempt good.
			Ravenwood HS 14, Maryville HS 0
			Drive: 5 plays, 54 yards, TOP 01:02
			Holt kickoff 60 yards to the MHS0, touchback.
N 41	1-	at	
Mhs	10 1-	Mhs20 at	MARYVILLE HS drive start at 06:38.
Mhs	10	Mhs20	PENALTY MHS personal foul (Rose) 10 yards to the MHS10.
Mhs	1- 20	at Mhs10	1st and 10.
Mhs	1- 10	at Mhs10	Hopkins rush for 5 yards to the MHS15 (Spence; Stewart).
Mhs	2-5	at Mhs15	Hopkins rush for 22 yards to the MHS37, <b>1ST DOWN MHS</b> , out-of-bounds (Barton).
Mhs	1- 10	at Mhs37	Hopkins rush for 3 yards to the MHS40 (Nash; Bloedorn).
Mhs	2-7	at Mhs40	Hopkins rush for no gain to the MHS40 (Bloedorn).
Mhs	3-7	at Mhs40	Ensley pass complete to Brock for 45 yards to the RHS15, <b>1ST DOWN MHS</b> (Nash).
Mhs	1- 10	at Rhs15	Ensley pass incomplete to Miller.
Mhs	2- 10	at Rhs15	Shinsky rush for 14 yards to the RHS1, <b>1ST DOWN MHS</b> (Nash; McKay).
Mhs	1-G	at Rhs01	PENALTY RHS encroachment (Moore) 0 yards to the RHS1.
Mhs	1-G	at Rhs01	Vaught rush for 1 yard to the RHS0, TOUCHDOWN, clock 03:54.
			Orren, L. kick attempt good.
			Ravenwood HS 14, Maryville HS 7
			Drive: 8 plays, 80 yards, TOP 02:44
			Orren, L. kickoff 35 yards to the RHS25, Rowland, C. return 13 yards to the RHS38 (Blevins).
Rhs	1- 10	at Rhs38	RAVENWOOD HS drive start at 03:54.
Rhs	1- 10	at Rhs38	Brown pass complete to Percy for 45 yards to the MHS17, <b>1ST DOWN RHS</b> (Bristol, P.).
Rhs	1- 10	at Mhs17	Brown rush for no gain to the MHS17 (Young).
Rhs	2- 10	at Mhs17	Brown pass complete to Percy for 9 yards to the MHS8, out-of-bounds (Martin).
Rhs	3-1	at Mhs08	Jefferson pass complete to Brown for 8 yards to the MHSO, 1ST DOWN RHS, TOUCHDOWN, clock 02:07.
			Holt kick attempt good.
			Ravenwood HS 21, Maryville HS 7
			Drive: 4 plays, 62 yards, TOP 01:47
			Holt kickoff 60 yards to the MHS0, touchback.
Mhs	1- 10	at Mhs20	MARYVILLE HS drive start at 02:07.
Mhs	1- 10	at Mhs20	Vaught rush for 16 yards to the MHS36, <b>1ST DOWN MHS</b> (Barton).
Mhs	1- 10	at Mhs36	Shinsky rush for 2 yards to the MHS38 (Nash; Thompson).
Mhs	2-8	at Mhs38	Vaught rush for 2 yards to the MHS40 (Frawley).

Mhs	3-6	at Mhs40	Ensley pass incomplete to Miller.
Mhs	4-6	at Mhs40	Orren, L. punt 25 yards to the RHS35, downed.
		Mns40	Drive: 4 plays, 20 yards, TOP 01:15
Rhs	1- 10	at Rhs35	RAVENWOOD HS drive start at 00:52.
Rhs	1- 10	at Rhs35	Brown pass complete to Jefferson for 65 yards to the MHSO, 1ST DOWN RHS, TOUCHDOWN, clock 00:41.
			Holt kick attempt good.
			Ravenwood HS 28, Maryville HS 7
			Drive: 1 plays, 65 yards, TOP 00:11
			Holt kickoff 60 yards to the MHS0, touchback.
Mhs	1- 10	at Mhs20	MARYVILLE HS drive start at 00:41.
Mhs	1- 10	at Mhs20	Ensley pass incomplete to Vaught.
Mhs	2- 10	at Mhs20	Shinsky rush for 11 yards to the MHS31, <b>1ST DOWN MHS</b> (Burt).
Mhs	1- 10	at Mhs31	Ensley pass incomplete to Vaught.
Mhs	2- 10	at Mhs31	Shinsky rush for 6 yards to the MHS37 (Spence; Yoshihara).
			Drive: 4 plays, 17 yards, TOP 05:46
			Ravenwood HS 28, Maryville HS 7

## 2nd Quarter

Mhs	3-4	at Mhs37	Start of 2nd quarter, clock 12:00.
Mhs	3-4	at Mhs37	Vaught rush for 5 yards to the MHS42, <b>1ST DOWN MHS</b> (Stewart).
Mhs	1- 10	at Mhs42	Ensley pass incomplete to Miller.
Mhs	2- 10	at Mhs42	Ensley pass incomplete to Vaught.
Mhs	3- 10	at Mhs42	Ensley pass complete to Tillery for 11 yards to the RHS47, <b>1ST DOWN MHS</b> (Percy).
Mhs	1- 10	at Rhs47	Burgess rush for 6 yards to the RHS41 (Burt; Spence).
Mhs	2-4	at Rhs41	Ensley rush for 17 yards to the RHS24, <b>1ST DOWN MHS</b> (Barton).
Mhs	1- 10	at Rhs24	Burgess rush for 3 yards to the RHS21 (McKay).
Mhs	2-7	at Rhs21	Vaught rush for 3 yards to the RHS18 (Stewart).
Mhs	3-4	at Rhs18	Burgess rush for 1 yard to the RHS17 (Stewart).
Mhs	4-3	at Rhs17	Burgess rush for 3 yards to the RHS14, 1ST DOWN MHS (Spence).
Mhs	1- 10	at Rhs14	Burgess rush for 3 yards to the RHS11 (Stewart).
Mhs	2-7	at Rhs11	Hopkins rush for 1 yard to the RHS10 (Burt).
Mhs	3-6	at Rhs10	Timeout Maryville HS, clock 07:05.
Mhs	3-6	at Rhs10	Ensley pass incomplete to Tillery.
Mhs	4-6	at Rhs10	Ensley pass incomplete to Brock (Bloedorn).
			Drive: 18 plays, 70 yards, TOP 05:46
Rhs	1- 10	at Rhs10	RAVENWOOD HS drive start at 06:55.
Rhs	1- 10	at Rhs10	Jefferson rush for loss of 5 yards to the RHS5 (Jackson).
Rhs	2- 15	at Rhs05	Brown rush for no gain to the RHS5 (Dudley).
Rhs	3- 15	at Rhs05	Timeout Ravenwood HS, clock 05:38.
Rhs	3- 15	at Rhs05	Brown pass complete to Burt for no gain to the RHS5 (Shinsky).
Rhs	4- 15	at Rhs05	Linde punt 32 yards to the RHS37, out-of-bounds.
			Drive: 3 plays, minus 5 yards, TOP 02:10
Mhs	1- 10	at Rhs37	MARYVILLE HS drive start at 04:45.
Mhs	1- 10	at Rhs37	Shinsky rush for 5 yards to the RHS32 (Frawley; Thompson).
Mhs	2-5	at Rhs32	Hopkins rush for 9 yards to the RHS23, <b>1ST DOWN MHS</b> (Smith, J.).
Mhs	1- 10	at Rhs23	Vaught rush for 8 yards to the RHS15 (McKay).
Mhs	2-2	at Rhs15	Vaught rush for 10 yards to the RHS5, <b>1ST DOWN MHS</b> , out-of-bounds (Thompson).
Mhs	1-G	at Rhs05	Hopkins rush for 5 yards to the RHS0, TOUCHDOWN, clock 03:18.
			Orren, L. kick attempt failed.
			Ravenwood HS 28, Maryville HS 13
			Drive: 5 plays, 37 yards, TOP 01:27
			Orren, L. kickoff 54 yards to the RHS6, Jefferson return 19 yards to the RHS25 (Henderson).
Rhs	1- 10	at Rhs25	RAVENWOOD HS drive start at 03:18, RHS ball on RHS25.
Rhs	1- 10	at Rhs25	Rowland, S. rush for 2 yards to the RHS27 (Murrell).
Rhs	2-8	at Rhs27	Rowland, S. rush for no gain to the RHS27 (Murrell; Jackson).
Rhs	3-8	at Rhs27	Brown pass incomplete to Jefferson (Henderson).
Rhs	4-8	at Rhs27	Linde punt 40 yards to the MHS33, out-of-bounds.

			Drive: 3 plays, 2 yards, TOP 01:45
Mhs	1- 10	at Mhs33	MARYVILLE HS drive start at 01:33.
Mhs	1- 10	at Mhs33	Vaught pass complete to Brock for 2 yards to the MHS35 (Lutgens), QB hurry by Jeronimus.
Mhs	2-8	at Mhs35	Vaught pass complete to Brock for 65 yards to the RHSO, 1ST DOWN MHS, TOUCHDOWN, clock 00:49.
			Orren, L. kick attempt good.
			Ravenwood HS 28, Maryville HS 20
			Drive: 2 plays, 67 yards, TOP 00:44
			Orren, L. kickoff 60 yards to the RHSO, touchback.
Rhs	1- 10	at Rhs20	RAVENWOOD HS drive start at 00:49.
Rhs	1- 10	at Rhs20	Rowland, S. rush for 1 yard to the RHS21 (Koons).
Rhs	2-9	at Rhs21	Brown pass complete to Percy for 38 yards to the MHS41, 1ST DOWN RHS (Bristol, P.).
Rhs	1- 10	at Mhs41	End of half, clock 00:00.
			Drive: 2 plays, 39 yards, TOP 00:49

## Ravenwood HS 28, Maryville HS 20

## 3rd Quarter

Rhs	1- 10	at Mhs41	Start of 3rd quarter, clock 12:00.
Rhs	1- 10	at Mhs41	Change of possession, MHS ball on MHS40, 1st and 10.
			Drive: 2 plays, 39 yards, TOP 00:49
Mhs	1- 10	at Mhs40	MARYVILLE HS drive start at 12:00.
			Orren, L. kickoff 31 yards to the RHS29, Rowland, C. return 21 yards to the 50 yardline (Orren, L.).
Rhs	1- 10	at Rhs50	RAVENWOOD HS drive start at 12:00.
Rhs	1- 10	at Rhs50	Brown pass complete to Jefferson for 7 yards to the MHS43 (Blackmon).
Rhs	2-3	at Mhs43	Rowland, C. rush for 13 yards to the MHS30, 1ST DOWN RHS (Henderson).
Rhs	1- 10	at Mhs30	Brown pass incomplete to Percy.
Rhs	2- 10	at Mhs30	Brown sacked for loss of 10 yards to the MHS40 (Murrell; Jackson).
Rhs	3- 20	at Mhs40	Brown rush for 6 yards to the MHS34 (Young).
Rhs	4- 14	at Mhs34	Holt field goal attempt from 51 MISSED – wide right, spot at MHS20, clock 09:12.
			Drive: 6 plays, 16 yards, TOP 02:48
Mhs	1- 10	at Mhs20	MARYVILLE HS drive start at 09:12.
Mhs	1- 10	at Mhs20	Shinsky rush for 6 yards to the MHS26 (Spence; Moore).
Mhs	2-4	at Mhs26	Burgess rush for 8 yards to the MHS34, 1ST DOWN MHS (Spence).
Mhs	1- 10	at Mhs34	Vaught pass complete to Miller for 8 yards to the MHS42 (Smith, J.).
Mhs	2-2	at Mhs42	Vaught pass incomplete to Tillery.
Mhs	3-2	at Mhs42	Shinsky rush for 3 yards to the MHS45, <b>1ST DOWN MHS</b> (Moore).
Mhs	1- 10	at Mhs45	Vaught pass incomplete to Tillery.
Mhs	2- 10	at Mhs45	Hopkins rush for 26 yards to the RHS29, <b>1ST DOWN MHS</b> (Axon).
Mhs	1- 10	at Rhs29	Hopkins rush for 16 yards to the RHS13, <b>1ST DOWN MHS</b> , out-of-bounds (Barton).
Mhs	1- 10	at Rhs13	Hopkins rush for 1 yard to the RHS12 (Burt).
Mhs	2-9	at Rhs12	Vaught rush for loss of 1 yard to the RHS13, out-of-bounds (Smith, J.).
Mhs	3- 10	at Rhs13	Vaught pass incomplete to Shinsky (Burt).
Mhs	4- 10	at Rhs13	Vaught pass incomplete to Shinsky.
			Drive: 12 plays, 67 yards, TOP 02:36
Rhs	1- 10	at Rhs13	RAVENWOOD HS drive start at 06:36.
Rhs	1- 10	at Rhs13	Brown pass complete to Percy for 2 yards to the RHS15 (Zwolinski), PENALTY RHS illegal block 7 yards to the RHS8.
Rhs	1- 15	at Rhs08	1st and 15.
Rhs	1- 15	at Rhs08	Rowland, S. rush for 3 yards to the RHS11 (Blackmon).
Rhs	2- 12	at Rhs11	Brown pass incomplete to Jefferson, QB hurry by Young.
Rhs	3- 12	at Rhs11	Brown pass incomplete to Jefferson.
Rhs	4- 12	at Rhs11	Linde punt 32 yards to the RHS43, downed.

			Date Andrew retires 2 words TOP 04 45
	1		Drive: 4 plays, minus 2 yards, TOP 01:15
Mhs	1- 10	at Rhs43	MARYVILLE HS drive start at 05:21.
Mhs	1- 10	at Rhs43	Burgess rush for 2 yards to the RHS41 (Frawley).
Mhs	2-8	at Rhs41	Burgess rush for 3 yards to the RHS38 (Spence).
Mhs	3-5	at Rhs38	Ensley sacked for loss of 5 yards to the RHS43 (Spence).
Mhs	4- 10	at Rhs43	Orren, L. punt 26 yards to the RHS17, fair catch by Rowland, C
			Drive: 3 plays, 0 yards, TOP 01:56
Rhs	1- 10	at Rhs17	RAVENWOOD HS drive start at 03:25.
Rhs	1- 10	at Rhs17	Rowland, C. rush for 1 yard to the RHS18 (Jackson).
Rhs	2-9	at Rhs18	Brown pass complete to Jefferson for 4 yards to the RHS22 (Blackmon).
Rhs	3-5	at Rhs22	Brown pass incomplete to Percy.
Rhs	4-5	at Rhs22	Linde punt 33 yards to the MHS45, fair catch by Brock.
			Drive: 3 plays, 5 yards, TOP 01:22
Mhs	1- 10	at Mhs45	MARYVILLE HS drive start at 02:03.
Mhs	1- 10	at Mhs45	Hopkins rush for 14 yards to the RHS41, <b>1ST DOWN MHS</b> (Barton).
Mhs	1- 10	at Rhs41	Vaught pass complete to Brock for 22 yards to the RHS19, 1ST DOWN MHS (Barton).
Mhs	1- 10	at Rhs19	Vaught rush for no gain to the RHS19 (Jeronimus).
Mhs	2- 10	at Rhs19	Vaught pass incomplete to Tillery.
Mhs	3- 10	at Rhs19	Ensley pass complete to Miller for 19 yards to the RHSO, <b>1ST DOWN MHS</b> , TOUCHDOWN, clock 00:47.
			Ensley pass attempt to Miller good.
			Maryville HS 28, Ravenwood HS 28
			Drive: 5 plays, 55 yards, TOP 01:16
			Orren, W. kickoff 10 yards to the 50 yardline, on-side kick, recovered by RHS Percy on 50 yardline.
Rhs	1- 10	at Rhs50	RAVENWOOD HS drive start at 00:47.
Rhs	1- 10	at Rhs50	Brown rush for no gain to the 50 yardline (Zwolinski).
Rhs	2- 10	at Rhs50	Rappe rush for 3 yards to the MHS47 (Clabough).
			Drive: 2 plays, 3 yards, TOP 02:38

Maryville HS 28, Ravenwood HS 28

## 4th Quarter

Rhs	3-7	at Mhs47	Start of 4th quarter, clock 12:00.
Rhs	3-7	at Mhs47	Rowland, S. rush for 4 yards to the MHS43 (Jackson).
Rhs	4-3	at Mhs43	Brown pass complete to Percy for 5 yards to the MHS38, <b>1ST DOWN RHS</b> (Clabough).
Rhs	1- 10	at Mhs38	Jefferson pass incomplete to Percy (Henderson).
Rhs	2- 10	at Mhs38	Rowland, S. rush for 1 yard to the MHS37 (Blackmon).
Rhs	3-9	at Mhs37	Jefferson pass incomplete to Jefferson.
Rhs	4-9	at Mhs37	Linde punt 18 yards to the MHS19, out-of-bounds.
			Drive: 7 plays, 13 yards, TOP 02:38
Mhs	1- 10	at Mhs19	MARYVILLE HS drive start at 10:09.
Mhs	1- 10	at Mhs19	Burgess rush for 12 yards to the MHS31, <b>1ST DOWN MHS</b> (Burt).
Mhs	1- 10	at Mhs31	Burgess rush for 1 yard to the MHS32 (Moore).
Mhs	2-9	at Mhs32	Hopkins rush for 5 yards to the MHS37 (McKay).
Mhs	3-4	at Mhs37	Vaught pass complete to Miller for 6 yards to the MHS43, 1ST DOWN MHS (Axon).
Mhs	1- 10	at Mhs43	Vaught pass complete to Brock for 6 yards to the MHS49 (Axon).
Mhs	2-4	at Mhs49	Burgess rush for 1 yard to the 50 yardline (McKay; Moore).
Mhs	3-3	at Mhs50	Vaught pass incomplete to Brock, <i>PENALTY RHS pass interference (Barton) 15 yards to the RHS35, 1ST DOWN MHS</i> , NO PLAY.
Mhs	1- 10	at Rhs35	Hopkins rush for 14 yards to the RHS21, <b>1ST DOWN MHS</b> (Burt; Lutgens).
Mhs	1- 10	at Rhs21	Hopkins rush for 6 yards to the RHS15, fumble forced by Barton, fumble by Hopkins recovered by RHS Barton at RHS13.
			Drive: 8 plays, 68 yards, TOP 03:00
Rhs	1- 10	at Rhs13	RAVENWOOD HS drive start at 07:09.
Rhs	1- 10	at Rhs13	Brown pass complete to Jefferson for 4 yards to the RHS17 (Russell, C.).
Rhs	2-6	at Rhs17	Rowland, C. rush for 13 yards to the RHS30, <b>1ST DOWN RHS</b> (Russell, C.).
Rhs	1- 10	at Rhs30	Brown rush for 3 yards to the RHS33 (Murrell).
Rhs	2-7	at Rhs33	Brown pass complete to Jefferson for 21 yards to the MHS46, <b>1ST DOWN RHS</b> (Yoakum).
Rhs	1- 10	at Mhs46	Brown pass complete to Percy for 9 yards to the MHS37 (Henderson), <i>PENALTY RHS unsportsmanlike conduct 14 yards to the RHS49</i> .
Rhs	1- 15	at Rhs49	2nd and 15.
Rhs	2- 15	at Rhs49	Brown pass complete to Percy for 9 yards to the MHS42, out-of-bounds.
Rhs	3-6	at Mhs42	Brown rush for loss of 1 yard to the MHS43, out-of-bounds, PENALTY RHS holding 10 yards to the RHS47.
Rhs	3- 17	at Rhs47	3rd and 17.
Rhs	3- 17	at Rhs47	Brown pass complete to Burt for 19 yards to the MHS34, <b>1ST DOWN RHS</b> (Russell, C.).
Rhs	1- 10	at Mhs34	Rowland, S. rush for 6 yards to the MHS28 (Blackmon).

Rhs	2-4	at Mhs28	Rowland, S. rush for 1 yard to the MHS27 (Koons; Jackson).
Rhs	3-3	at Mhs27	Timeout Ravenwood HS, clock 02:00.
Rhs	3-3	at Mhs27	Rowland, S. rush for 4 yards to the MHS23, <b>1ST DOWN RHS</b> (Shinsky).
Rhs	1- 10	at Mhs23	Brown rush for 1 yard to the MHS22 (Shinsky).
Rhs	2-9	at Mhs22	Brown rush for 7 yards to the MHS15 (Murrell).
Rhs	3-2	at Mhs15	Rowland, S. rush for no gain to the MHS15.
Rhs	4-2	at Mhs15	Timeout Ravenwood HS, clock 00:04.
Rhs	4-2	at Mhs15	Timeout Maryville HS, clock 00:04.
Rhs	4-2	at Mhs15	Holt field goal attempt from 32 BLOCKED, recovered by MHS Cobb at MHS5 spot at MHS5, clock 00:00 (blocked by Blackmon), Cobb for no gain to the MHS5.
			Drive: 15 plays, 72 yards, TOP 07:09
			Maryville HS 28, Ravenwood HS 28
			Drive: 3 plays, 0 yards, TOP 00:00
			Maryville HS 35, Ravenwood HS 34

## **OT Quarter**

Mhs	1- 10	at Mhs05	Start of OT quarter, clock 12:00.
			Ravenwood won the toss and elected to defend. Maryville take poss.
Mhs	1- 10	at Mhs05	MHS ball on RHS10.
Mhs	1-G	at Rhs10	Vaught rush for 7 yards to the RHS3 (Jeronimus).
Mhs	2-G	at Rhs03	Vaught rush for 3 yards to the RHS0, TOUCHDOWN, clock 12:00.
			Orren, L. kick attempt good.
			Maryville HS 35, Ravenwood HS 28
Mhs	1-G	at Mhs40	MARYVILLE HS drive start at 12:00, RHS ball on MHS10.
Rhs	1-G	at Mhs10	Brown pass complete to Percy for 10 yards to the MHS0, TOUCHDOWN, clock 12:00.
Rhs	1-G	at Mhs03	Timeout Ravenwood HS, clock 12:00.
Rhs	1-G	at Mhs03	Timeout Maryville HS, clock 12:00.
			Brown pass attempt failed (intercepted).
			Maryville HS 35, Ravenwood HS 34
			Drive: 3 plays, 0 yards, TOP 00:00
			Maryville HS 35, Ravenwood HS 34

## **Play Breakdown Summary**

Play Breakdown Summary (Final)

Play	Breakdown Summary (Fi	nai)
Maryville HS	Ravenwood HS	
Down RUN PASS Total	Down RUN PA	ASS Total
OVERALL	OVERALL	8 13 1 3 0 1 6 9
Maryville HS	Ravenwood HS	
	Formation RUN PASS	
Maryville HS (Sorted by Play type)  1ST DOWN RUN (25 RUN, 10 PASS) 1-10 R10 #1 7 [ ] 1-10 M20 #1 16 [ ] 1-1 R01 #1 1 [ ] 1-10 R19 #1 0 [ ] 1-10 R23 #1 8 [ ] 1-10 R37 #2 5 [ ] 1-10 M36 #2 2 [ ] 1-10 M30 #2 6 [ ] 1-10 M20 #2 6 [ ] 1-10 M20 #2 8 3 [ ] 1-10 R24 #28 3 [ ] 1-10 R24 #28 3 [ ] 1-10 R24 #28 3 [ ] 1-10 R47 #28 6 [ ] 1-10 M31 #28 1 [ ] 1-10 R35 #43 14 [ ] 1-10 M37 #43 3 [ ] 1-10 M45 #43 14 [ ] 1-10 R13 #43 1 [ ] 1-10 R29 #43 16 [ ]		1ST DOWN PASS 1-10 M31 #17 to #1 - [ ] 1-10 M20 #17 to #1 - [ ] 1-10 M45 #1 to #21 - [ ] 1-10 M43 #1 to #6 6 [ ] 1-10 R41 #1 to #6 22 [ ] 1-10 M33 #1 to #6 2 [ ] 1-10 M34 #1 to #81 8 [ ] 1-10 M42 #17 to #81 - [ ] 1-10 R15 #17 to #81 - [ ] 1-10 M34 #1 to # SACK [ ]
1-5 R05 #43 5 [ ]  2ND-SHORT RUN (2 RUN, 1 PASS) 2-3 R03 #1 3 [ ] 2-2 R15 #1 10 [ ]		2ND-SHORT PASS 2-2 M42 #1 to #21 - [ ]
2ND-MIDDLE RUN (6 RUN, 0 PASS) 2-6 M24 #1 10 [ ] 2-4 R41 #17 17 [ ] 2-4 M26 #28 8 [ ] 2-4 M49 #28 1 [ ] 2-5 M15 #43 22 [ ] 2-5 R32 #43 9 [ ]		2ND-MIDDLE PASS
2ND-LONG RUN (11 RUN, 6 PASS) 2-8 M38 #1 2 [ ] 2-7 R21 #1 3 [ ] 2-9 R12 #1 -1 [ ] 2-10 M20 #2 11 [ ] 2-10 R15 #2 14 [ ]		2ND-LONG PASS 2-10 M42 #17 to #1 - [ ] 2-8 M22 #1 to #21 7 [ ] 2-24 M20 #1 to #21 - [ ] 2-10 R19 #1 to #21 - [ ] 2-7 M37 #1 to #6 -3 [ ]

2-10 M31 #2 6 [ ] 2-8 R41 #28 3 [ ] 2-9 M32 #43 5 [ ] 2-7 M40 #43 0 [ ] 2-10 M45 #43 26 [ ] 2-7 R11 #43 1 [ ]	2-8 M35 #1 to #6 65 [ ]
3RD-SHORT RUN (1 RUN, 0 PASS) 3-2 M42 #2 3 [ ]	3RD-SHORT PASS
3RD-MIDDLE RUN (2 RUN, 1 PASS) 3-4 M37 #1 5 [ ] 3-4 R18 #28 1 [ ]	3RD-MIDDLE PASS 3-4 M37 #1 to #81 6 [ ]
3RD-LONG RUN (0 RUN, 8 PASS)	3RD-LONG PASS 3-10 R13 #1 to #2 - [ ] 3-10 M42 #17 to #21 11 [ ] 3-6 R10 #17 to #21 - [ ] 3-24 M20 #1 to #6 - [ ] 3-7 M40 #17 to #6 45 [ ] 3-6 M40 #17 to #81 - [ ] 3-10 R19 #17 to #81 19 [ ] 3-5 R38 #17 to # SACK [ ]
4TH DOWN RUN (1 RUN, 2 PASS) 4-3 R17 #28 3 [ ]	4TH DOWN PASS 4-10 R13 #1 to #2 - [ ] 4-6 R10 #17 to #6 - [ ]
Ravenwood HS (Sorted by Play type)	
1ST DOWN RUN (14 RUN, 10 PASS) 1-10 M17 #12 0 [ ] 1-10 M23 #12 1 [ ] 1-10 R50 #12 0 [ ] 1-10 R30 #12 3 [ ] 1-10 R30 #12 3 [ ] 1-1 M01 #16 1 [ ] 1-10 M42 #16 4 [ ] 1-10 R17 #23 1 [ ] 1-10 R17 #23 1 [ ] 1-10 R25 #24 2 [ ] 1-15 R08 #24 3 [ ] 1-10 R46 #24 3 [ ] 1-10 M34 #24 6 [ ] 1-10 M34 #24 6 [ ] 1-10 R20 #24 1 [ ]	1ST DOWN PASS 1-10 R13 #12 to #2
2ND-SHORT RUN (2 RUN, 0 PASS) 2-3 M26 #2 11 [ ] 2-3 M43 #23 13 [ ]	2ND-SHORT PASS
2ND-MIDDLE RUN (4 RUN, 0 PASS) 2-6 M38 #12 4 [ ] 2-6 R17 #23 13 [ ] 2-4 M09 #24 8 [ ] 2-4 M28 #24 1 [ ]	2ND-MIDDLE PASS
2ND-LONG RUN (5 RUN, 8 PASS) 2-9 M22 #12 7 [ ] 2-15 R05 #12 0 [ ] 2-10 R50 #16 3 [ ] 2-8 R27 #24 0 [ ] 2-10 M38 #24 1 [ ]	2ND-LONG PASS 2-7 R49 #12 to #2 9 [ ] 2-9 R18 #12 to #2 4 [ ] 2-7 R33 #12 to #2 21 [ ] 2-12 R11 #12 to #2 - [ ] 2-15 R49 #12 to #6 9 [ ] 2-10 M17 #12 to #6 9 [ ] 2-9 R21 #12 to #6 38 [ ] 2-10 M30 #12 to # SACK [ ]
3RD-SHORT RUN (2 RUN, 1 PASS) 3-2 M15 #24 0 [ ] 3-2 M34 #24 34 [ ]	3RD-SHORT PASS 3-1 M08 #2 to #12 8 [ ]

	- [ - [ - [	]
3-8 R27 #12 to #2	- [	]
		]
3-9 M37 #2 to #2	Г	
3 3 113 / 112 00 112	- L	]
3-17 R47 #12 to #3 1	9 [	]
3-15 R05 #12 to #3	] 0	]
3-5 R22 #12 to #6	- [	]
4TH DOWN PASS		
4-3 M43 #12 to #6	5 [	]
	3-17 R47 #12 to #3 1 3-15 R05 #12 to #3 3-5 R22 #12 to #6  4TH DOWN PASS	3-17 R47 #12 to #3 19 [ 3-15 R05 #12 to #3 0 [ 3-5 R22 #12 to #6 - [  4TH DOWN PASS

#### 2013 Class 6A Football Playoffs

November 8 - December 7, 2013





#### 2008 Class 5A Football Playoffs

November 7 - December 6, 2008





#### 2006 Class 5A Football Playoffs

November 3 - December 2, 2006





#### Scoring Summary

Scoring Summary (Final) 2006 Blue Cross Bowl

Smyrna vs Ravenwood (Dec 02, 2006 at Murfreesboro, Tenn.)

Smyrna (13-2) vs. Ravenwood (10-5)

Date: Dec 02, 2006 Site: Murfreesboro, Tenn. Stadium: Floyd Stadium

Attendance: 10173

 Score by Quarters
 1
 2
 3
 4
 Score

 ---- - - - - - - 

 Smyrna...
 6
 15
 0
 14
 35

 Ravenwood...
 7
 7
 0
 0
 14

#### Scoring Summary:

1st 08:10 RHS - Laidlaw, C. 2 yd run (Lopez, John kick)

3 plays, 17 yards, TOP 0:46, SHS 0 - RHS 7

04:52 SHS - Wilks, Rod 31 yd pass from Gray, Sonny (Hosford, M. kick failed)

7 plays, 83 yards, TOP 3:18, SHS 6 - RHS 7

2nd 08:23 RHS - Laidlaw, C. 2 yd run (Lopez, John kick)

9 plays, 37 yards, TOP 3:09, SHS 6 - RHS 14

08:12 SHS - Wilks, Rod 91 yd kickoff return (Gray, Sonny rush)

SHS 14 - RHS 14

00:22 SHS - Wilks, Rod 9 yd pass from Gray, Sonny (Hosford, M. kick)

8 plays, 73 yards, TOP 2:48, SHS 21 - RHS 14

4th 09:36 SHS - Hendricks, A. 3 yd run (Hosford, M. kick)

13 plays, 83 yards, TOP 5:55, SHS 28 - RHS 14

05:10 SHS - Hendricks, A. 10 yd run (Hosford, M. kick)

8 plays, 63 yards, TOP 4:13, SHS 35 - RHS 14

Kickoff time: 7:07 PM End of Game: 9:33 Total elapsed time: 2:26

Officials: Referee: Jerry Carpenter; Umpire: Shawn Wortman; Linesman: George Hazelwd;

Line judge: Tom Moore; Back judge: Steve Horn; Field judge: ECO Geo. Atkins;

Scorer: Layman/Morris;

Temperature: 40 F Wind: N 8 mph Weather: Fair

Offensive MVP: Rod Wilks (SHS)
Defensive MVP: Josh Day (SHS)

## Team Statistics

# Team Statistics (Final) 2006 Blue Cross Bowl Smyrna vs Ravenwood (Dec 02, 2006 at Murfreesboro, Tenn.)

	SHS	RHS
FIRST DOWNS	22	13
Rushing	15	9
Passing	7	3
Penalty	0	1
NET YARDS RUSHING	288	133
Rushing Attempts	46	41
Average Per Rush	6.3	3.2
Yards Gained Rushing	324	153
Yards Lost Rushing	36	20
NET YARDS PASSING	109	86
Completions-Attempts-Int	8-11-0	4-14-2
Average Per Attempt	9.9	6.1
Average Per Completion	13.6	21.5
TOTAL OFFENSE YARDS	397	219
Total offense plays	57	55
Average Gain Per Play	7.0	4.0
Fumbles: Number-Lost	4-3	3-1
Penalties: Number-Yards	5-40	6-40
PUNTS-YARDS Average Yards Per Punt	1-50 50.0	3-110 36.7
Net Yards Per Punt	50.0	37.0
Inside 20	1	2
50+ Yards	1	0
Touchbacks	0	0
Fair catch	0	0
KICKOFFS-YARDS	6-227	3-144
Average Yards Per Kickoff	37.8	48.0
Net Yards Per Kickoff	26.8	9.7
Touchbacks	1	0
Punt returns: Number-Yards-TD.	11-0	0-0-0
Average Per Return	-1.0	0.0
Kickoff returns: Number-Yds-TD	3-115-1	4-46-0
Average Per Return	38.3	11.5
Interceptions: Number-Yds-TD	2-0-0	0 - 0 - 0
Fumble Returns: Number-Yds-TD.	0 - 0 - 0	0 - 0 - 0
Miscellaneous Yards	0	0
Possession Time	26:10	21:50
1st Quarter	4:58	7:02
2nd Quarter	3:27	8:33
3rd Quarter	7:32	4:28
4th Quarter	10:13	1:47
Third-Down Conversions	7 of 9	5 of 11
Fourth-Down Conversions	0 of 1	0 of 2
Red-Zone Scores-Chances	3-4	2-2
Sacks By: Number-Yards	3-25	2-11
PAT Kicks	3-4	2-2
Field Goals	0-0	0-0

## Individual Statistics

Individual Statistics (Final)
2006 Blue Cross Bowl
Smyrna vs Ravenwood (Dec 02, 2006 at Murfreesboro, Tenn.)

Smyrna									Ravenwood							
Rushing									Rushing					_		_
Hendricks, A.							9.		Laidlaw, C.					2 17		
Gray, Sonny	11	63	15	48	8 (	17	4.	4			37		24	0 12	2.3	2
Harris, Maceo	8	27	3	2	4 (	11	3.	0	TEAM	1	0	2	-2	0 0	-2.0	0
Sanders, David	3	7					1.		Ayers, M.	1	0	3	-3	0 0	-3.0	0
TEAM	1	0	2	- 2	2 (	0	-2.	0	Totals	41	153	20	133	2 17	3.3	2
Totals	46	324	36	288	8 2	42	6.	3	Danaina	3	O T-	77.5	1- mp	T	a1	_
Passing	Att-	Cmp-1	nt Y	ds '	rd I	ong	Sac	k	Passing					_		- -
								-	Becker, M.		1-4-2		36 0			2
Gray, Sonny		8-0							Ayers, M.		0-0-0			0		1
Totals	11	8-0	1	.09	2	31		2	Totals	14	1-4-2	8	36 0	44		3
Receiving		Yds		D Lo	_				Receiving		Yds	TI	Long	J		
Wilks. Rod	5	72	)	2	31				Avers, M.	3	62	C	) 44	- <u>l</u>		
Crouch, Josh	3	3 3 7	7	0	15				Wilson, John	1	12	C	) 12	2		
Totals									Laidlaw, C.				) (	)		
									Totals		86		) 44	<del>l</del>		
Punting	No.	Yds	3 <i>P</i>	vg 1	Long	, In	.20	TB								
Gray, Sonny	1	 E(				. – – – \		0	Punting							TB
Totals						) )		0	Carter, Chris						2	0
iocais	_	. 50	, ,	. 0	50	,	_	U	Totals							•
	Pu	ınts	Kic	kof	Es	Int	erce	pt	100015	_	7 110	50.	. ,	, ,	_	Ü
All Returns	No.Y	ds.Lo						-								
											ınts					
									All Returns	No.Y	ds.Lg	No.Y	ds.Lo	J No. Y	ds.	Ĺg
Wilks, Rod	1	-1 (	) 2	107				0								
Crouch, Josh Hendricks, J.	0	0 (	0	0	0			0	Ayers, M.	0			20 20		-	0
Hendricks, J.	0	0 (	) 1	8			0		Nash, Michael					3 0		
Day, Josh									Gilroy, Bo	0	0 0	1	5 5	5 0	0	
Totals	1	-1 (	) 3	115	91	2	0	0	Tanifum, G.		0 0					
Field goal atte	mnt a								Totals	0	0 0	4	46 20	0	0	0
							-		Field goal atte	_						
Kickoffs		Yds				Avg								_	-	
Hosford, M.					 0 3				Kickoffs		Yds		OB 	Avg		
			_						Lopez, John	3	3 144	0	0	48.0		

FUMBLES: Smyrna-Sanders, David 1-1; Harris, Maceo 1-1; Hendricks, A. 1-0; Gray, Sonny 1-1. Ravenwood-Becker, M. 2-0; Tanifum, G. 1-1.

## Drive Chart

# Drive Chart (Final) 2006 Blue Cross Bowl Smyrna vs Ravenwood (Dec 02, 2006 at Murfreesboro, Tenn.)

Drive Started Team Qtr Spot Time Obtained				Drive Ended				Consumed				
Team	Qtr	Spot	Time	Obtair	ned	Spot	: Time	How L	ost	Pl-Yds	TOP	
SHS	1st							Fumble			0:12	
SHS	1st	S17	08:10	Kickot	- f	R00	04:52	Fumble *TOUCH	OOWN	2-0 7-83	3:18	
SHS	1st	S08	01:28	Punt		S37	11:32	Fumble	۵ (۱۱۵۱	5-29		
SHS			08:12	Kickof	£	R00				0-0		
SHS			03:10	Downs				*TOUCH		8-73		
SHS			12:00	Kickot	£	S43	07:59	Punt	501121	6-13		
SHS			03:31	Interd						13-83		
SHS			09:23	Interd	ception	n R00	05:10	*TOUCH	DOWN	8-63	4:13#	
SHS				Fumble	2 2012 0 1 0 1	R01	04:23	Fumble	۵ (۱۱۵۱	8-63 2-37	0:47#	
			03:11	Punt	-	R27	00:25	Fumble Downs	_	5-13	2:46	
SHS		R32	00:03							12		
5115	1011	102	00.03	DOWIID		103 1	00.00	Dila O	LIMIL		0.03	
RHS	1st	R33	12:00	Kickof	Ef	R45	09:08	Punt		5-12	2:52	
RHS		S17	08.56	Fumble		900	00.10			3-17		
RHS		R41	04:52	Kickof	f	S46	01:28					
RHS		S37	11:32	Kickof Fumble	<u> </u>	S00	08:23	*TOUCH	DOWN	6-13 9-37	3:09#	
RHS		R20	08:12	Kickof	f	S26	03:10			11-54	5:02	
RHS			00:22	Kickof	f	R44	00:00	End o	f half	2-5	0:22	
RHS		R07	07:59	Punt		S21	03:31	Inter	ception	n 11-72	4:28	
RHS			09:36	Kickof	Ef	R23	09:23	Inter	ception	2-5 n 11-72 n 15	0:13	
			05:10	Kickof			05:10		-	0-0		
			04:23	Fumble	<u> </u>			Punt.		3-4	1:12	
		R27		Downs		R32	00:03	Punt Downs		3-4 4-5	0:22	
SHS				1st	2nd			1st				
				Qtr					Half			
Time of										 26:10		
3rd Down	Con	versi	ons	1/1	1/1	2/3	3/4	2/2	5/7	7/9		
3rd Down Avg Fiel	d Po	sitio	n	S14	R37	S23	R44	S33	S45	S40		
4th Down	Con	versi	ons	0/0	0/0	0/0	0/1	0/0	0/1	0/1		
1011 20111	0011		0110	0,0	0,0	0,0	0, =	0,0	0,1	0, 1		
RHS				1st	2nd	3rd	4th	1st	2nd			
				Qtr					Half			
										 21:50		
Time of 3rd Down	Con	versi	ons	1/3	2/3	2/3	0/2	3/6	2/5	5/11		
Avg Fiel												
4th Down								0/1				
ICII DOWII	0011			0,0	0, 1	0,0	0 / 1	J / 1	0 / 1	J / L		

Drive Chart (By Quarter)

		Drive S	tarted	1	Drive 1	Ended	Consu	med
Team	Qtr Spot				Time	How Lost	Pl-Yds	
RHS			Kickoff	R45	09:08	Punt	5-12	2:52
SHS	1st S17	09:08	Punt	S17		Fumble		
RHS	1st S17	08:56	Fumble			*TOUCHDOWN		0:46#
SHS	1st S17	08:10	Kickoff	R00	04:52	*TOUCHDOWN	7-83	3:18
RHS	1st R41	04:52	Kickoff			Punt		3:24
SHS	1st S08	01:28	Punt	S37	11:32	Fumble	5-29	1:56
RHS	2nd S37	11:32	Fumble	S00	08:23	*TOUCHDOWN	9-37	3:09#
SHS	2nd R00	08:12	Kickoff			*TOUCHDOWN	0 - 0	0:00
RHS	2nd R20	08:12	Kickoff	S26	03:10			
SHS	2nd S27	03:10	Downs		00:22	*TOUCHDOWN		
RHS	2nd R39	00:22	Kickoff	R44	00:00	End of half	2-5	0:22
SHS	3rd S30	12:00	Kickoff	S43	07:59	Punt	6-13	4:01
RHS	3rd R07	07:59				Interception		
SHS	3rd S17	03:31	Interception			*TOUCHDOWN		
RHS	4th R28	09:36	Kickoff	R23	09:23	Interception	15	0:13
SHS	4th S37	09:23	Interception		05:10			
RHS	4th R38	05:10	Kickoff		05:10	Fumble	0-0	0:00
SHS	4th R38	05:10	Fumble	R01	04:23	Fumble		0:47#
RHS	4th R01	04:23	Fumble		03:11	Punt		1:12
SHS	4th R40	03:11	Punt	R27	00:25	Downs	5-13	2:46
RHS	4th R27	00:25	Downs		00:03	Downs	4-5	0:22
SHS	4th R32	00:03	Downs	R34	00:00	End of half	12	0:03

## Defensive Statistics

# Defensive Statistics (Final) $2006 \ \, \text{Blue Cross Bowl}$ Smyrna vs Ravenwood (Dec 02, 2006 at Murfreesboro, Tenn.)

Smyrna ## Player	Solo	Ast	Tot	TFL/Yds	FF	FR-Yd	Intc	BrUp	Blkd	Sack/Yds	QH	
45 Day, Josh	 7	6	13	2.5/17			1-0			2/16		
17 Crouch, Josh	6	3	9	1.0/3			1-0			1/3		
31 Shadrake, R.	3	5	8					1				
62 Martin, Keith	2	5	7		1					•		
55 Rofrano, Matt	3	2	5	•							•	
50 Sutherland, C.	1	4	5	1.5/7	1					1/6		
21 Hendricks, J.	1	4	5									
4 Hendricks, A.	2	2	4									
83 King, Jeremy		2	2	•						•		
9 Martin, Will	1		1		1							
7 Martin, Orlando	1		1					1				
5 Wilks, Rod		1	1					1				
36 Bolton, M.		1	1									
53 Wilcox, J.		1	1									
10 Slater, Tyler	•	•	•	•	•	1-0	•	•	•	•	•	
Ravenwood												
Ravenwood ## Player	Solo	Ast	Tot	TFL/Yds	FF	FR-Yd	Intc	BrUp	Blkd	Sack/Yds	QН	
	<b>Solo</b> 	<b>Ast</b> 3	<b>Tot</b> 	TFL/Yds 	<b>FF</b> 	<b>FR-Yd</b> 	Intc	BrUp 	Blkd	Sack/Yds 	QH 	
## Player				TFL/Yds  3.0/12	<b>FF</b> 		Intc	BrUp 	Blkd	Sack/Yds  1/7	QН 	
## Player 10 Presley, Adam	8	3	11				Intc	BrUp 	Blkd 		QH	
## Player 10 Presley, Adam 11 Cleckner, Paul	 8 5	3	11 8				Intc	BrUp	Blkd		QH	
## Player 10 Presley, Adam 11 Cleckner, Paul 4 Ford, Scott	8 5 7	3 3	11 8 7				Intc	BrUp 	Blkd 		QH	
## Player  10 Presley, Adam 11 Cleckner, Paul 4 Ford, Scott 40 Tanifum, G.	 8 5 7 4	3 3	11 8 7 5	3.0/12			Intc	BrUp	Blkd 		QH	
## Player  10 Presley, Adam  11 Cleckner, Paul  4 Ford, Scott  40 Tanifum, G.  87 Williams, Isiah	8 5 7 4	3 3 1 2	11 8 7 5 5	3.0/12 2.5/5	1		Intc	BrUp	Blkd		QH  - - - - -	
## Player  10 Presley, Adam  11 Cleckner, Paul  4 Ford, Scott  40 Tanifum, G.  87 Williams, Isiah  7 Gilroy, Bo	8 5 7 4 3 2	3 3 1 2 3	11 8 7 5 5	3.0/12 : : 2.5/5	1		Intc	BrUp	Blkd 	1/7	QH	
## Player  10 Presley, Adam  11 Cleckner, Paul  4 Ford, Scott  40 Tanifum, G.  87 Williams, Isiah  7 Gilroy, Bo  25 Carter, Kes	8 5 7 4 3 2 2	3 3 1 2 3	11 8 7 5 5 5	3.0/12 2.5/5	1		Intc	BrUp	Blkd 	1/7	QH	
## Player  10 Presley, Adam  11 Cleckner, Paul  4 Ford, Scott  40 Tanifum, G.  87 Williams, Isiah  7 Gilroy, Bo  25 Carter, Kes  2 Nash, Michael	8 5 7 4 3 2 2 3	3 3 1 2 3	11 8 7 5 5 5 4 3	3.0/12  2.5/5  2.0/8 2.0/3	1		Intc	BrUp	Blkd	1/7	QH	
## Player  10 Presley, Adam  11 Cleckner, Paul  4 Ford, Scott  40 Tanifum, G.  87 Williams, Isiah  7 Gilroy, Bo  25 Carter, Kes  2 Nash, Michael  54 Kilcrease, T.	8 5 7 4 3 2 2 2 3	3 3 1 2 3	11 8 7 5 5 5 4 3	3.0/12 2.5/5 2.0/8 2.0/3	1		Intc	BrUp	Blkd	1/7	QH	
## Player  10 Presley, Adam  11 Cleckner, Paul  4 Ford, Scott  40 Tanifum, G.  87 Williams, Isiah  7 Gilroy, Bo  25 Carter, Kes  2 Nash, Michael  54 Kilcrease, T.  30 Barnes, Alex	8 5 7 4 3 2 2 3 2	3 3 1 2 3 2	11 8 7 5 5 5 4 3 2	3.0/12 2.5/5 2.0/8 2.0/3	1		Intc	BrUp	Blkd	1/7	QH	
## Player  10 Presley, Adam  11 Cleckner, Paul  4 Ford, Scott  40 Tanifum, G.  87 Williams, Isiah  7 Gilroy, Bo  25 Carter, Kes  2 Nash, Michael  54 Kilcrease, T.  30 Barnes, Alex  16 Ayers, M.	8 5 7 4 3 2 2 3 2 2 1	3 3 1 2 3 2	11 8 7 5 5 5 4 3 2 2	3.0/12 2.5/5 2.0/8 2.0/3	1	1-0	Intc	BrUp	Blkd	1/7	QH	
## Player  10 Presley, Adam  11 Cleckner, Paul  4 Ford, Scott  40 Tanifum, G.  87 Williams, Isiah  7 Gilroy, Bo  25 Carter, Kes  2 Nash, Michael  54 Kilcrease, T.  30 Barnes, Alex  16 Ayers, M.  33 Rowland, Tony	8 5 7 4 3 2 2 3 2 2 1 1	3 3 1 2 3 2	11 8 7 5 5 5 4 3 2 2 2	3.0/12 2.5/5 2.0/8 2.0/3	1	1-0	Intc	BrUp	Blkd	1/7	QH	

#### Play-by-Play Summary (1st Quarter)

```
Hosford, M. kickoff 32 yards to the RHS28, Gilroy, Bo return 5 yards to the
              RHS33 (Day, Josh).
                 Becker, M. rush for 3 yards to the RHS36 (Day, Josh).
     R 1-10 R33
     R 2-7 R36
                 Laidlaw, C. rush for 17 yards to the SHS47, 1ST DOWN RHS (Martin,
                 Keith; Wilks, Rod).
                 Becker, M. rush for 1 yard to the SHS46 (King, Jeremy; Wilcox, J.).
     R 1-10 S47
     R 2-9 S46
                 Laidlaw, C. rush for 2 yards to the SHS44 (Day, Josh; Sutherland, C.).
     R 3-7 S44
                 Becker, M. sacked for loss of 11 yards to the RHS45 (Day, Josh).
     R 4-18 R45 Carter, Chris punt 38 yards to the SHS17, downed.
----- 5 plays, 12 yards, TOP 02:52 ------
 S 1-10 S17
             SMYRNA drive start at 09:08 (1st).
 S 1-10 S17
             Gray, Sonny pass incomplete to Crouch, Josh.
 S 2-10 S17 Harris, Maceo rush to the SHS15, fumble by Harris, Maceo recovered by RHS
             Presley, Adam at SHS17.
----- 2 plays, 0 yards, TOP 00:12 ------
     R 1-10 S17
                 RAVENWOOD drive start at 08:56 (1st).
     R 1-10 S17
                 Laidlaw, C. rush for 5 yards to the SHS12 (Crouch, Josh; Hendricks, J.).
                 Laidlaw, C. rush for 10 yards to the SHS2, 1ST DOWN RHS (Hendricks, A.).
     R 2-5 S12
     R 1-G S02
                 Laidlaw, C. rush for 2 yards to the SHSO, TOUCHDOWN, clock 08:10.
                 Lopez, John kick attempt good.
                                   SMYRNA 0, RAVENWOOD 7
                                   ----- 3 plays, 17 yards, TOP 00:46 -----
                 Lopez, John kickoff 59 yards to the SHS1, Wilks, Rod return 16 yards to
                 the SHS17 (Nash, Michael).
 S 1-10 S17
              SMYRNA drive start at 08:10 (1st).
             Hendricks, A. rush for 11 yards to the SHS28, 1ST DOWN SHS (Gilroy, Bo; Presley, Adam).
 S 1-10 S17
 S 1-10 S28
            Hendricks, A. rush for loss of 3 yards to the SHS25 (Barnes, Alex).
 S 2-13 S25
             PENALTY RHS offside 5 yards to the SHS30.
             Gray, Sonny rush for 3 yards to the SHS33 (Gilroy, Bo).
 S 2-8 S30
 S 3-5 S33
             Gray, Sonny pass complete to Wilks, Rod for 9 yards to the SHS42, 1ST
             DOWN SHS (Tanifum, G.).
 S 1-10 S42
             Hendricks, A. rush for 22 yards to the RHS36, 1ST DOWN SHS (Presley, Adam).
             Gray, Sonny rush for 5 yards to the RHS31 (Carter, Kes).
 S 1-10 R36
 S 2-5 R31
             Gray, Sonny pass complete to Wilks, Rod for 31 yards to the RHSO, 1ST
              DOWN SHS, TOUCHDOWN, clock 04:52.
              Hosford, M. kick attempt failed.
                                   SMYRNA 6, RAVENWOOD 7
                                   ----- 7 plays, 83 yards, TOP 03:18 ------
              Hosford, M. kickoff 39 yards to the RHS21, Ayers, M. return 20 yards to the
              RHS41 (Hendricks, J.; Bolton, M.).
     R 1-10 R41
                 RAVENWOOD drive start at 04:52 (1st).
                 Ayers, M. sacked for loss of 3 yards to the RHS38 (Crouch, Josh).
     R 1-10 R41
     R 2-13 R38
                 Becker, M. pass complete to Wilson, John for 12 yards to the 50 yardline
                 (Hendricks, A.).
     R 3-1 R50
                 Laidlaw, C. rush for 1 yard to the SHS49, 1ST DOWN RHS (Day, Josh; Crouch, Josh).
     R 1-10 S49
                 Becker, M. rush for 4 yards to the SHS45 (Sutherland, C.; Shadrake, R.).
     R 2-6 S45
                 Laidlaw, C. rush for 1 yard to the SHS44 (Rofrano, Matt).
     R 3-5 S44
                 Becker, M. sacked for loss of 11 yards to the RHS45 (Sutherland, C.; Day,
                 Josh), fumble by Becker, M. recovered by RHS Bolstad, Zach at SHS46.
     R 4-7 S46
                 Carter, Chris punt 38 yards to the SHS8, out-of-bounds.
----- 6 plays, 13 yards, TOP 03:24 ------
 S 1-10 S08
             SMYRNA drive start at 01:28 (1st).
             Harris, Maceo rush for no gain to the SHS8 (Cleckner, Paul).
 S 1-10 S08
             Harris, Maceo rush for 11 yards to the SHS19, 1ST DOWN SHS (Presley, Adam).
 S 2-10 S08
             Harris, Maceo rush for 4 yards to the SHS23 (Cleckner, Paul).
 S 1-10 S19
                                   ==END OF 1st QUARTER==
                                   SMYRNA 6, RAVENWOOD 7
```

.

```
Play-by-Play Summary (2nd quarter)
 S 2-6 S23
              Start of 2nd quarter, clock 12:00.
 S 2-6 S23
              Gray, Sonny pass complete to Crouch, Josh for 15 yards to the SHS38, 1ST
              DOWN SHS (Ford, Scott).
             Gray, Sonny rush to the SHS37, fumble by Gray, Sonny recovered by RHS
 S 1-10 S38
             Wheeler, Zach at SHS37.
----- 5 plays, 29 yards, TOP 01:56 ------
                 RAVENWOOD drive start at 11:32 (2nd).
     R 1-10 S37
     R 1-10 S37
                 Becker, M. pass incomplete to Ayers, M..
                 Laidlaw, C. rush for 11 yards to the SHS26, 1ST DOWN RHS (Day,
     R 2-10 S37
     R 1-10 S26
                 Laidlaw, C. rush for 5 yards to the SHS21 (Martin, Keith).
     R 2-5 S21
                 Becker, M. rush for 1 yard to the SHS20 (Shadrake, R.).
     R 3-4 S20
                 Laidlaw, C. rush for 5 yards to the SHS15, 1ST DOWN RHS
                  (Hendricks, A.; Shadrake, R.).
     R 1-10 S15
                  Laidlaw, C. rush for 6 yards to the SHS9 (Martin, Keith; Hendricks, J.).
     R 2-4 S09
                  Laidlaw, C. rush for 4 yards to the SHS5, 1ST DOWN RHS (Crouch,
                  Josh).
     R 1-G S05
                  Timeout Smyrna, clock 08:57.
     R 1-G S05
                 Becker, M. rush to the SHS2, fumble forced by Martin, Keith, fumble by
                  Becker, M. recovered by RHS Thompson, Joe at SHS2.
     R 2-G S02
                 Laidlaw, C. rush for 2 yards to the SHSO, TOUCHDOWN, clock 08:23.
                  Lopez, John kick attempt good.
                                   SMYRNA 6, RAVENWOOD 14
                                   ----- 9 plays, 37 yards, TOP 03:20 -----
                  Lopez, John kickoff 51 yards to the SHS9, Wilks, Rod return 91 yards to
                  the RHS0, TOUCHDOWN, clock 08:12.
              Gray, Sonny rush attempt good.
                                  SMYRNA 14, RAVENWOOD 14
                                  Hosford, M. kickoff 60 yards to the RHSO, touchback.
     R 1-10 R20 RAVENWOOD drive start at 08:12 (2nd).
     R 1-10 R20
                 Laidlaw, C. rush for 1 yard to the RHS21 (Martin, Keith; Shadrake, R.).
                 Laidlaw, C. rush for 2 yards to the RHS23 (Rofrano, Matt; Martin, Keith).
     R 2-9 R21
                  Becker, M. pass complete to Ayers, M. for 5 yards to the RHS28, Laidlaw,
     R 3-7 R23
                  C. for 12 yards to the RHS40, 1ST DOWN RHS (Sutherland, C.; Day,
                  Josh).
     R 1-10 R40
                  Laidlaw, C. rush for 2 yards to the RHS42 (Rofrano, Matt).
     R 2-8 R42
                 Laidlaw, C. rush for 12 yards to the SHS46, 1ST DOWN RHS
                  (Rofrano, Matt; Hendricks, J.).
     R 1-10 S46
                 Laidlaw, C. rush for loss of 1 yard to the SHS47 (Sutherland, C.).
     R 2-11 S47
                  Becker, M. pass complete to Ayers, M. for 13 yards to the SHS34, 1ST
```

DOWN RHS (Crouch, Josh).

R 1-10 S34 Laidlaw, C. rush for 8 yards to the SHS26 (Crouch, Josh).

R 2-2 S26 Laidlaw, C. rush for loss of 1 yard to the SHS27 (Day, Josh).

R 3-3 S27 Becker, M. rush for 1 yard to the SHS26 (Crouch, Josh).

R 4-2 S26 Timeout Ravenwood, clock 03:14.

R 4-2 S26 Becker, M. pass incomplete to Cleckner, Paul (Shadrake, R.).

----- 11 plays, 54 yards, TOP 05:02 -----

```
S 1-10 S26 SMYRNA drive start at 03:10 (2nd).
```

S 1-10 S27 Hendricks, A. rush for 12 yards to the SHS39, **1ST DOWN SHS** (Presley, Adam).

S 1-10 S39 PENALTY SHS false start 5 yards to the SHS34.

S 1-15 S34 Gray, Sonny rush for 8 yards to the SHS42 (Presley, Adam; Cleckner, Paul).

S 2-7 S42 Hendricks, A. rush for loss of 3 yards to the SHS39 (Carter, Kes; Cleckner, Paul).

S 1-10 S26 SHS ball on SHS27.

- S 3-10 S39 Gray, Sonny rush for 13 yards to the RHS48, 1ST DOWN SHS (Ford, Scott).

  S 1-10 R48 Gray, Sonny pass complete to Crouch, Josh for 14 yards to the RHS34, 1ST DOWN SHS (Ford, Scott).

  S 1-10 R34 Gray, Sonny rush for 17 yards to the RHS17, 1ST DOWN SHS.

  S 1-10 R17 Hendricks, A. rush for 8 yards to the RHS9 (Tanifum, G.).

  S 2-2 R09 Gray, Sonny pass complete to Wilks, Rod for 9 yards to the RHS0, 1ST DOWN
  - SMYRNA 21, RAVENWOOD 14

----- 8 plays, 73 yards, TOP 02:48 -----

SHS, TOUCHDOWN, clock 00:22. Hosford, M. kick attempt good.

Hosford, M. kickoff 24 yards to the RHS36, Nash, Michael return 3 yards to the RHS39.

- R 1-10 R39 RAVENWOOD drive start at 00:22 (2nd).
- R 1-10 R39 Timeout Smyrna, clock 00:19.
- R 1-10 R39 Becker, M. rush for 7 yards to the RHS46 (Rofrano, Matt), PENALTY SHS personal foul 15 yards to the SHS39, 1ST DOWN RHS.
- R 1-10 S39 1st and 10.
- R 1-10 S39 Becker, M. pass incomplete to Presley, Adam (Wilks, Rod), PENALTY RHS pass interference 15 yards to the RHS46, NO PLAY.
- R 1-25 R46 TEAM rush for loss of 2 yards to the RHS44.
- R 2-27 R44 End of half, clock 00:00.

==END OF 2nd QUARTER=== SMYRNA 21, RAVENWOOD 14

#### Play-by-Play Summary (3rd quarter)

```
Start of 3rd quarter, clock 12:00.
     R 2-27 R44
----- 2 plays, 5 yards, TOP 00:22 ------
                  Lopez, John kickoff 34 yards to the SHS22, Hendricks, J. return 8 yards
                  to the SHS30 (Rowland, Tony).
 S 1-10 S30
              SMYRNA drive start at 12:00 (3rd).
 S 1-10 S30
              Gray, Sonny pass incomplete to Wilks, Rod.
 S 2-10 S30 PENALTY RHS offside 5 yards to the SHS35.
 S 2-5 S35
             Harris, Maceo rush for loss of 1 yard to the SHS34 (Williams, Isiah).
 S 3-6 S34
             Gray, Sonny pass complete to Crouch, Josh for 8 yards to the SHS42, 1ST
              DOWN SHS.
 S 1-10 S42
              Harris, Maceo rush for loss of 2 yards to the SHS40 (Williams, Isiah).
 S 2-12 S40
              Gray, Sonny pass complete to Wilks, Rod for 10 yards to the 50 yardline
              (Tanifum, G.).
 S 3-2 S50
              Gray, Sonny sacked for loss of 7 yards to the SHS43 (Cleckner, Paul).
 S 4-9 S43
              Timeout Smyrna, clock 08:12.
 S 4-9 S43 Gray, Sonny punt 50 yards to the RHS7, downed.
----- 6 plays, 13 yards, TOP 04:01 -----
     R 1-10 R07
                  RAVENWOOD drive start at 07:59 (3rd).
     R 1-10 R07
                  Laidlaw, C. rush for 3 yards to the RHS10 (Shadrake, R.).
     R 2-7 R10
                  Becker, M. pass incomplete to Presley, Adam.
     R 3-7 R10
                  PENALTY RHS delay of game 5 yards to the RHS5.
     R 3-12 R05
                  Becker, M. pass complete to Ayers, M. for 44 yards to the RHS49, 1ST
                  DOWN RHS (Martin, Orlando).
     R 1-10 R49
                  Laidlaw, C. rush for 2 yards to the SHS49 (King, Jeremy; Crouch, Josh).
     R 2-8 S49
                  Becker, M. rush for 12 yards to the SHS37, 1ST DOWN RHS
                  (Hendricks, J.).
     R 1-10 S37
                  Laidlaw, C. rush for 5 yards to the SHS32 (Day, Josh).
     R 2-5 S32
                  Laidlaw, C. rush for 4 yards to the SHS28 (Day, Josh; Shadrake, R.).
     R 3-1 S28
                  Laidlaw, C. rush for 2 yards to the SHS26, {\tt 1ST\ DOWN\ RHS} (Martin,
                  Keith; Shadrake, R.).
     R 1-10 S26
                  Laidlaw, C. rush for no gain to the SHS26 (Crouch, Josh).
     R 2-10 S26
                  Becker, M. rush for 5 yards to the SHS21 (Shadrake, R.).
     R 3-5 S21
                  Becker, M. pass intercepted by Day, Josh at the SHS17, Day, Josh return
                  0 yards to the SHS17 (Ayers, M.).
----- 11 plays, 72 yards, TOP 04:28 ------
 S 1-10 S17
              SMYRNA drive start at 03:31 (3rd).
              Hendricks, A. rush for 2 yards to the SHS19 (Presley, Adam), PENALTY SHS
 S 1-10 S17
              personal foul 10 yards to the SHS9.
 S 1-18 S09
              1st and 18.
 S 1-18 S09
              Gray, Sonny sacked for loss of 4 yards to the SHS5 (Carter, Kes).
 S 2-22 S05
              Hendricks, A. rush for 12 yards to the SHS17 (Ford, Scott).
 S 3-10 S17
              Gray, Sonny pass complete to Wilks, Rod for 13 yards to the SHS30, 1ST
              DOWN SHS (Tanifum, G.).
 S 1-10 S30
              Hendricks, A. rush for 11 yards to the SHS41, 1ST DOWN SHS (Presley,
              Adam).
 S 1-10 S41
              PENALTY RHS offside 5 yards to the SHS46.
 S 1-5 S46
              Harris, Maceo rush for 10 yards to the RHS44, 1ST DOWN SHS (Presley,
 S 1-10 R44
              Harris, Maceo rush for 2 yards to the RHS42 (Barnes, Alex).
 S 2-8 R42
              Hendricks, A. rush for 13 yards to the RHS29, 1ST DOWN SHS (Presley,
              Adam).
```

==END OF 3rd QUARTER=== SMYRNA 21, RAVENWOOD 14

#### Play-by-Play Summary (4th quarter) S 1-10 R29 Start of 4th quarter, clock 12:00. S 1-10 R29 Hendricks, A. rush to the RHS18, fumble forced by Cleckner, Paul, fumble by Hendricks, A. recovered by SHS Hendricks, A. at RHS16, 1ST DOWN SHS. Gray, Sonny rush for 1 yard to the RHS15 (Wheeler, Zach). S 1-10 R16 S 2-9 R15 Hendricks, A. rush for loss of 4 yards to the RHS19 (Williams, Isiah; Carter, S 3-13 R19 Gray, Sonny rush for 16 yards to the RHS3, 1ST DOWN SHS (Ford, Scott). S 1-G R03 Hendricks, A. rush for 3 yards to the RHSO, TOUCHDOWN, clock 09:36. Hosford, M. kick attempt good. SMYRNA 28, RAVENWOOD 14 ----- 13 plays, 83 yards, TOP 05:55 -----Hosford, M. kickoff 32 yards to the RHS28, fair catch by Gilroy, Bo. RAVENWOOD drive start at 09:36 (4th). R 1-10 R28 PENALTY RHS false start 5 yards to the RHS23. R 1-10 R28 R 1-15 R23 Becker, M. pass intercepted by Crouch, Josh at the SHS37, Crouch, Josh return 0 yards to the SHS37. ----- 1 plays, minus 5 yards, TOP 00:13 ------SMYRNA drive start at 09:23 (4th). S 1-10 S37 Gray, Sonny rush for loss of 3 yards to the SHS34 (Cleckner, Paul). S 1-10 S37 S 2-13 S34 Hendricks, A. rush for 1 yard to the SHS35 (Kilcrease, T.). S 3-12 S35 Hendricks, A. rush for 13 yards to the SHS48, 1ST DOWN SHS (Presley, Adam; Gilroy, Bo). Hendricks, A. rush for 2 yards to the 50 yardline (Kilcrease, T.). S 1-10 S48 S 2-8 S50 Hendricks, A. rush for 42 yards to the RHS8, 1ST DOWN SHS (Ford, Scott). S 1-G R08 PENALTY SHS delay of game 5 yards to the RHS13. S 1-G R13 Hendricks, A. rush for 3 yards to the RHS10 (Williams, Isiah). S 2-G R10 Gray, Sonny pass incomplete to Wilks, Rod. S 3-G R10 Hendricks, A. rush for 10 yards to the RHSO, TOUCHDOWN, clock 05:10. Hosford, M. kick attempt good. SMYRNA 35, RAVENWOOD 14 \_\_\_\_\_\_ ----- 8 plays, 63 yards, TOP 04:13 -----Hosford, M. kickoff 40 yards to the RHS20, Tanifum, G. return 18 yards to the RHS38, fumble forced by Martin, Will, fumble by Tanifum, G. recovered by SHS Slater, Tyler at RHS38. S 1-10 R38 SMYRNA drive start at 05:10 (4th). S 1-10 R38 Hendricks, A. rush for 34 yards to the RHS4, 1ST DOWN SHS (Presley, Adam). S 1-G R04 Sanders, David rush to the RHS2, fumble forced by Gilroy, Bo, fumble by Sanders, David recovered by RHS Karl, Corbin at RHS1. ----- 2 plays, 37 yards, TOP 00:47 ------RAVENWOOD drive start at 04:23 (4th). R 1-10 R01 R 1-10 R01 Laidlaw, C. rush for no gain to the RHS1 (Day, Josh). R 2-10 R01 Laidlaw, C. rush for 4 yards to the RHS5 (Hendricks, A.; Day, Josh). R 3-6 R05 Becker, M. pass incomplete to Ayers, M. (Wilks, Rod). R 4-6 R05 Carter, Chris punt 34 yards to the RHS39, Wilks, Rod return -1 yards to the RHS40 (Ayers, M.; Tanifum, G.). ----- 3 plays, 4 yards, TOP 01:12 ------S 1-10 R40 SMYRNA drive start at 03:11 (4th). S 1-10 R40 Hendricks, A. rush for 15 yards to the RHS25, 1ST DOWN SHS (Ford, Scott). S 1-10 R25 Hendricks, A. rush for loss of 1 yard to the RHS26 (Nash, Michael).

Hendricks, A. rush for loss of 3 yards to the RHS29 (Baird, Austin; Cleckner,

S 2-11 R26

Paul).

```
S 3-14 R29 Sanders, David rush for 4 yards to the RHS25 (Gilroy, Bo; Williams, Isiah).
 S 4-10 R25 Sanders, David rush for loss of 2 yards to the RHS27 (Nash, Michael).
----- 5 plays, 13 yards, TOP 02:46 -----
     R 1-10 R27
                RAVENWOOD drive start at 00:25 (4th).
     R 1-10 R27
                Becker, M. pass incomplete to Ayers, M. (Martin, Orlando).
                Becker, M. pass incomplete.
     R 2-10 R27
                PENALTY SHS substitution infraction 5 yards to the RHS32.
     R 3-10 R27
               Becker, M. pass incomplete to Ayers, M..
     R 3-5 R32
    R 4-5 R32 Becker, M. pass incomplete to Wilson, John.
----- 4 plays, 5 yards, TOP 00:22 -----
 S 1-10 R32 SMYRNA drive start at 00:03 (4th).
 S 1-10 R32 TEAM rush for loss of 2 yards to the RHS34.
 S 2-12 R34 End of game, clock 00:00.
----- 1 plays, minus 2 yards, TOP 00:03 ------
```

=====FINAL SCORE===== SMYRNA 35, RAVENWOOD 14

#### Play Breakdown Summary

Play Breakdown Summary (Final) 2006 Blue Cross Bowl

Smyrna vs Ravenwood (Dec 02, 2006 at Murfreesboro, Tenn.)

Smyrna				Ravenwood
Down	RUN	PASS	Total	Down RUN PASS Total
OVERALL	44	13	57	OVERALL 38 17 55
1ST DOWN	27	4	31	1ST DOWN 19 4 23
2ND DOWN-SHORT	0	1	1	2ND DOWN-SHORT 2 0 2
2ND DOWN-MIDDLE	1	2	3	2ND DOWN-MIDDLE 5 0 5
2ND DOWN-LONG	10	2	12	2ND DOWN-LONG 8 4 12
3RD DOWN-SHORT	0	1	1	3RD DOWN-SHORT 2 0 2
3RD DOWN-MIDDLE	0	0	0	3RD DOWN-MIDDLE 2 0 2
3RD DOWN-LONG	5	3	8	3RD DOWN-LONG 0 7 7
4TH DOWN	1	0	1	4TH DOWN 0 2 2
Smyrna				Ravenwood
Formation R	UN PA	ASS 7	Total	Formation RUN PASS Total
	44	13	57	38 17 55

#### Play Breakdown

Play Breakdown (Final) 2006 Blue Cross Bowl

Smyrna vs Ravenwood (Dec 02, 2006 at Murfreesboro, Tenn.)

Smyrna (Sorted by Play type)

```
1ST DOWN RUN (27 RUN, 4 PASS)
                                                           1ST DOWN PASS
1-10 S38 #2 -1 [ ]
                                                            1-10 S17 #2 to #17
                                                                                 - [
                                                                                     ]
1-10 R16 #2
                                                            1-10 R48 #2 to #17 14 [
             1 [
                    ]
1-10 R36 #2
             5 [
                                                            1-10 S30 #2 to #5
                    ]
                                                                                        ]
1-15 S34 #2
             ] 8
                                                           1-18 S09 #2 to #
                                                                               SACK [
1-10 R34 #2
           17 [
1-10 S37 #2
            -3 [
1-4 R04 #20 2 [
1-10 S19 #22 4 [
1-10 S08 #22 0 [
1-10 S42 #22 -2 [
1-5 S46 #22 10 [
1-10 R44 #22 2 [
1-13 R13 #4 3 [
1-10 S48 #4
            2 [
1-10 S17 #4 11 [
                  ]
1-10 S28 #4 -3 [
           22 [
1-10 S42 #4
1-3 R03 #4
             3 [
           11 [
1-10 R29 #4
           11 [
1-10 S30 #4
           34 [
1-10 R38 #4
1-10 R40 #4
           15 [
1-10 R25 #4
           -1 [
1-10 R17 #4
           8 [
1-10 S27 #4
           12 [
1-10 S17 #4
            2 [
1-10 R32 #TM -2 [
2ND-SHORT RUN (0 RUN, 1 PASS)
                                                            2ND-SHORT PASS
                                                            2-2 R09 #2 to #5
                                                                                 9 [ ]
2ND-MIDDLE RUN (1 RUN, 2 PASS)
                                                            2ND-MIDDLE PASS
2-5 S35 #22 -1 [ ]
                                                            2-6 S23 #2 to #17
                                                                                 15 [
                                                                                        ]
                                                            2-5 R31 #2 to #5
                                                                                 31 [
                                                                                        ]
2ND-LONG RUN (10 RUN, 2 PASS)
                                                            2ND-LONG PASS
2-8 S30 #2
                                                            2-12 S40 #2 to #5
                                                                                 10 [
            3 [ ]
                                                                                        1
                                                            2-10 R10 #2 to #5
2-10 S08 #22 11 [
                                                                                 - [
                   1
                                                                                        1
2-10 S17 #22 -2 [
```

```
2-8 S50 #4 42 [ ]
2-13 S34 #4 1 [
           -4 [
2-9 R15 #4
                   ]
2-8 R42 #4
            13 [
                   ]
            12 [
2-22 S05 #4
                    1
            -3 [
2-11 R26 #4
                    ]
2-7 S42 #4
            -3 [
3RD-SHORT RUN (0 RUN, 1 PASS)
                                                            3RD-SHORT PASS
                                                            3-2 S50 #2 to # SACK [ ]
3RD-MIDDLE RUN (0 RUN, 0 PASS)
                                                            3RD-MIDDLE PASS
3RD-LONG RUN (5 RUN, 3 PASS)
                                                            3RD-LONG PASS
                                                                                 8 [
3-10 S39 #2
           13 [
                                                            3-6 S34 #2 to #17
                                                                                        ]
3-13 R19 #2
           16 [
                                                            3-5 S33 #2 to #5
                                                                                 9 [
3-14 R29 #20 4 [
                                                            3-10 S17 #2 to #5
                                                                                 13 [ ]
                   ]
3-10 R10 #4
           10 [
                   ]
3-12 S35 #4
           13 [
                  ]
4TH DOWN RUN (1 RUN, 0 PASS)
                                                            4TH DOWN PASS
4-10 R25 #20 -2 [
Play Breakdown
                                     Play Breakdown (Final)
                                     2006 Blue Cross Bowl
                     Smyrna vs Ravenwood (Dec 02, 2006 at Murfreesboro, Tenn.)
                                 Ravenwood (Sorted by Play type)
```

1ST DOWN RUN (19 RUN, 4 PASS)  1-10 S26 #23 5 [ ]  1-10 S15 #23 6 [ ]  1-10 S34 #23 8 [ ]  1-10 R07 #23 3 [ ]  1-10 R20 #23 1 [ ]  1-10 R37 #23 5 [ ]  1-10 S26 #23 0 [ ]  1-10 S26 #23 0 [ ]  1-10 R01 #23 0 [ ]  1-10 R40 #23 2 [ ]  1-10 R40 #23 5 [ ]  1-10 S46 #23 -1 [ ]  1-10 S17 #23 5 [ ]  1-2 S02 #23 2 [ ]  1-10 R33 #5 3 [ ]  1-5 S05 #5 3 [ ]  1-10 R39 #5 7 [ ]  1-10 R39 #5 7 [ ]  1-10 S47 #5 1 [ ]	1ST DOWN PASS 1-10 S37 #5 to #16 - [ ] 1-10 R27 #5 to #16 - [ ] 1-15 R23 #5 to #17 INT [ ] 1-10 R41 #16 to # SACK [ ]
2ND-SHORT RUN (2 RUN, 0 PASS) 2-2 S26 #23 -1 [ ] 2-2 S02 #23 2 [ ]	2ND-SHORT PASS
2ND-MIDDLE RUN (5 RUN, 0 PASS) 2-5 S12 #23 10 [ ] 2-6 S45 #23 1 [ ] 2-5 S32 #23 4 [ ] 2-4 S09 #23 4 [ ] 2-5 S21 #5 1 [ ]	2ND-MIDDLE PASS
2ND-LONG RUN (8 RUN, 4 PASS) 2-10 S37 #23 11 [	2ND-LONG PASS 2-7 R10 #5 to #10 - [ ] 2-11 S47 #5 to #16 13 [ ] 2-13 R38 #5 to #3 12 [ ] 2-10 R27 #5 to # - [ ]

```
2-8 S49 #5 12 [ ]
3RD-SHORT RUN (2 RUN, 0 PASS)
                                                                     3RD-SHORT PASS
3-1 R50 #23 1 [ ]
3-1 S28 #23 2 [ ]
3RD-MIDDLE RUN (2 RUN, 0 PASS)
                                                                     3RD-MIDDLE PASS
3-4 S20 #23 5 [ ]
3-3 S27 #5 1 [ ]
3RD-LONG RUN (0 RUN, 7 PASS)
                                                                     3RD-LONG PASS
                                                                     3-12 R05 #5 to #16 44 [ ]
                                                                     3-6 R05 #5 to #16 - [ ]
                                                                     3-7 R23 #5 to #16 5 [
3-5 R32 #5 to #16 - [
                                                                                                     ]
                                                                     3-5 S21 #5 to #45 INT [
                                                                     3-5 S44 #5 to # - [
3-7 S44 #5 to # SACK [
                                                                                                     ]
4TH DOWN RUN (0 RUN, 2 PASS)
                                                                     4TH DOWN PASS
                                                                     4-2 S26 #5 to #11 - [ ]
4-5 R32 #5 to #3 - [ ]
```

### 2005 Class 5A Football Playoffs

November 4 - December 2, 2005





Notes:

### **Scoring Summary**

Scoring Summary (Final)
2005 Blue Cross Bowl
Ravenwood vs Oak Ridge (12/3/05 at Murfreesboro, TN)

Ravenwood (14-1) vs. Oak Ridge (13-2)

Date: 12/3/05 Site: Murfreesboro, TN Stadium: Floyd Stadium

Attendance: 5840

#### Scoring Summary:

1st 09:44 RHS - Williams, Dylan 9 yd run (Lopez, John kick)
7 plays, 51 yards, TOP 2:16, RHS 7 - ORHS 0
08:57 ORHS - Gulmire, S. 12 yd run (Kennedy, Ryan kick)
3 plays, 56 yards, TOP 0:47, RHS 7 - ORHS 7
03:06 RHS - Jennings, T.C. 7 yd run (Lopez, John kick)
5 plays, 50 yards, TOP 2:07, RHS 14 - ORHS 7

Kickoff time: 7:11 PM End of Game: 9:28 Total elapsed time: 2:17
Officials: Referee: Harold Denton; Umpire: W. Anderson; Linesman: John Cook;
Line judge: Brian Harless; Back judge: Jeremy Parker; Field judge: J. Davis ECO;

Scorer: Morris/Layman;

Temperature: 52 Wind: S 14 mph Weather: Overcast

Offensive MVP: #22 Dylan Williams (RHS) Defensive MVP: #32 Daniel Becker (RHS)

## **Team Statistics**

## Team Statistics (Final) $2005 \ \, \text{Blue Cross Bowl}$ Ravenwood vs Oak Ridge (12/3/05 at Murfreesboro, TN)

	RHS	ORHS
FIRST DOWNS	19	11
Rushing	15	9
Passing	2	2
Penalty	2	0
NET YARDS RUSHING	248	93
Rushing Attempts	51	29
Average Per Rush	4.9	3.2
Yards Gained Rushing	270	118
Yards Lost Rushing	22	25
NET YARDS PASSING	33	90
Completions-Attempts-Int	6-11-1	7-12-0
Average Per Attempt	3.0	7.5
Average Per Completion	5.5	12.9
TOTAL OFFENSE YARDS	281	183
Total offense plays	62	41
Average Gain Per Play	4.5	4.5
Fumbles: Number-Lost	0-0	0-0
Penalties: Number-Yards	8-55	6-47
PUNTS-YARDS	5-194	6-244
Average Yards Per Punt	38.8	40.7
Net Yards Per Punt	36.0	38.0
Inside 20	3	2
50+ Yards	1	1
Touchbacks	0	0
Fair catch	0	1
KICKOFFS-YARDS	3-94	2-119
Average Yards Per Kickoff	31.3	59.5
Net Yards Per Kickoff	20.0	30.5
Touchbacks	0	0
Punt returns: Number-Yards-TD.	4-16-0	2-14-0
Average Per Return	4.0	7.0
Kickoff returns: Number-Yds-TD	2-58-0	3-34-0
Average Per Return	29.0	11.3
Interceptions: Number-Yds-TD	0-0-0	1-0-0
Fumble Returns: Number-Yds-TD.	0-0-0	0-0-0
Miscellaneous Yards  Possession Time	0 27:06	0 20:54
1st Quarter	8:00	4:00
2nd Quarter	6:13	5:47
3rd Quarter	5:13	6:47
4th Ouarter	7:40	4:20
Third-Down Conversions	4 of 11	0 of 8
Fourth-Down Conversions	1 of 1	1 of 2
Red-Zone Scores-Chances	2-2	1-1
Sacks By: Number-Yards	2-21	2-5
PAT Kicks	2-2	1-1
Field Goals	0-0	0-0
	5 5	5 0

## **Individual Statistics**

Individual Statistics (Final)
2005 Blue Cross Bowl
Ravenwood vs Oak Ridge (12/3/05 at Murfreesboro, TN)

#### Ravenwood

Rushing	No	Gair	ı L	oss	Ne	t :	ľD	Lg	Av	g		_
Williams, Dylan												
Jennings, T.C.	19	100	)	5	9	5	1	15	5.	0		
TEAM Totals	51	270	)	22	24	8	2	26	4.	9	Blair Gulmi Total	ire,
Passing	At	t-Cmr	) <b>-</b> I	nt Y	ds	TD	Lo	ong	Sac	k	Passi	ina
Jennings, T.C.		 11-6-	-1		33	0		20		- 1		
Williams, Dylan										1	Gulmi	re,
Totals	:	11-6-	-1		33	0		20		2	Coffe Total	_
Receiving		o. 3				_					Recei	ivin
Williams, Dylan		5	23		0	20	)					
Collier, Scott Totals		1 6	10 33		0	1( 2(	)				Coffe	∍, J
Punting	No	o. 3	/ds	A	vg	Loi	ıg	In2	0		Gulmi Dougl Total	Las,
Jennings, T.C.											10041	
Totals		5 1	L94	38	.8	į	52		3		Punti	_
		Punts									Kenne	edy,
All Returns	No	.Yds	.Lg	No.	Yds	. Lg	j 1	Ю.Y	ds.	Lg 	Total	s
Williams, Dylan												
Ayers, Michael	0	0	0	2	58	48	3	0	0	0	All E	
Wilkerson, J. Totals	1 4	5 16	5 8	0 2	0 58	48	)	0	0	0	Coffe Vane	≘у,
Field goal atte	mpt:										Baldy Total	vin,

## Oak Ridge

Field goal attempts

Rushing	No	Gain	Lo	ss	Ne	t 1	ľD	Lg	Avg	3
Gulmire, S.	23	112		4	10	8	1	16	4.	7
Johnson, Daniel									3.0	
Blair, Leonard Gulmire, Connor									2.0	
Totals	29	118		25	9	3	1		3.2	
Passing	Att	-Cmp	-In	t Y	ds	TD	Lo	ong	Sacl	ζ
Gulmire, Connor					 56	0		28		2
Coffey, Revel	_	1-1-	0					34		)
Totals	-	L2-7-	0		90	0		34	2	2
Receiving	No	o. Y	ds	T	D L	ong	3			
Coffey, Revel		3	37		0	28	3			
Wells, J.J.		2			0	8				
Gulmire, Connor										
Douglas, A. Totals		1 7			0	3.4				
iocais		,	70		U	J -				
Punting	No	). Y	ds 	<b>A</b>	vg 	Lor	ıg	Ini	20	
Kennedy, Ryan										
Totals		6 2	44	40	. 7	5	56		2	
	I	unts		Kic	kof	fs	-	[nte	erce	ot
All Returns	No	Yds.	Lg	No.	Yds	. Lç	j l	7o.	ds.	Ĺg
Coffey, Revel	2	14			0		)	1	0	0
Vane, Jake	0	-				17			-	0
Baldwin, John									0	0
Totals	2	14	ΤТ	3	34	17	/	1	0	0

-----

FUMBLES: Ravenwood-None. Oak Ridge-None.

## **Drive Chart**

## Drive Chart (Final) 2005 Blue Cross Bowl Ravenwood vs Oak Ridge (12/3/05 at Murfreesboro, TN)

Team	Drive Started				Drive E	Cons	Consumed				
	Qtr Sp	ot	Time	Obtair	ned	Spot	Time	How L	ost	Pl-Yds	TOP
 RHS	1st R4	 19	12:00	Kickot	 ££	000	09:44	*TOUCH	DOWN	7-51 n 5-44 5-50	02:16#
RHS	1st R1	L O	08:57	Kickot	££	046	06:51	Inter	ception	n 5-44	02:06
RHS	1st R5	50	05:13	Punt		000	03:06	*TOUCH	DOWN	5-50	02:07#
RHS	1st R2	22	01:31	Punt		R47	09:49	Punt		7-25 8-31 0-0 11-31	03:42
RHS	2nd R1	L4	04:48	Punt		R45	00:46	Punt		8-31	04:02
RHS	3rd R4	10	12:00	Posses	ssion	R40	12:00	Kicko	ff	0 - 0	00:00
RHS	3rd R1	L4	10:01	Punt		R45	04:48	Punt		11-31	05:13
RHS	4th R2	29	12:00	Punt		R47	08:09	Punt		9-18	03:51
RHS	4th R2	28	06:03	Punt		R23	04:31	Punt		35	01:32
RHS										7-1	
ORHS	1st 04	10	12:00	Posses	ssion	040	12:00	Kicko	ff	0-0	00:00
ORHS	1st 04	14	09:44	Kicko	ff	R00	08:57	*TOUCH	DOWN	3-56	00:47#
ORHS	1st 01	L 0	06:51	Inter	ception	n 015	05:13	Punt		3-5	01:38
ORHS	1st 03	39	03:06	Kickot	ff	027	01:31	Punt		312 10-55 2-12 4-11 9-26	01:35
ORHS	2nd 00	)1	09:49	Punt		R44	04:48	Punt		10-55	05:01
ORHS	2nd 01	L8	00:46	Punt		030	00:00	End o	f half	2-12	00:46
ORHS	3rd 03	37	12:00	Kickot	££	048	10:01	Punt		4-11	01:59
RHS	3rd 01	1	04:48	Punt		037	00:00	Punt		9-26	04:48
ORHS	4th 02	26	08:09	Punt		032	06:03	Punt		3-6	02:06
				Punt						4-9	
RHS								1st			
				Qtr 	Qtr 	Qtr 		Half			
Time of p	possess	sion		08:00	06:13	05:13	07:40	14:13	12:53	27:06	
3rd Down	Conver	rsio	ns	2/2	0/2	1/2	1/5	2/4	2/7	4/11	
3rd Down Avg Field 4th Down	d Posit	ion		R32	R14	R14	R34	R29	R29	R29	
th Down	Conver	rsio	ns	0/0	0/0	0/0	1/1	0/0	1/1	1/1	
ORHS					2nd		4th				
				Qtr 				Half			
		sion		04:00	05:47	06:47	04:20	09:47	11:07	20:54	
Time of p											
3rd Down	Conver										
Time of p 3rd Down Avg Field 4th Down	Conver 1 Posit	cion		031	009	024	036	022	030	025	

Drive Chart (By Quarter)

Drive Started				;	Drive B	Ended	Cons	umed
Team		Time		_		How Lost		
ORHS						Kickoff		
RHS	1st R49	12:00	Kickoff	000	09:44	*TOUCHDOWN	7-51	02:16#
ORHS	1st 044	09:44	Kickoff	R00	08:57	*TOUCHDOWN	3-56	00:47#
RHS	1st R10	08:57	Kickoff	046	06:51	Interception	5-44	02:06
ORHS	1st 010	06:51	Interception	015	05:13	Punt	3-5	01:38
RHS	1st R50	05:13	Punt	000	03:06	*TOUCHDOWN	5-50	02:07#
ORHS	1st 039	03:06	Kickoff	027	01:31	Punt	312	01:35
RHS	1st R22	01:31	Punt	R47	09:49	Punt	7-25	03:42
ODIIG	0 001	00.40	Describ	D 4.4	04.40	Describ	10 55	05.01
ORHS	2nd 001	09:49	Punt			Punt		
RHS	2nd R14	04:48		R45	00:46	Punt		04:02
ORHS	2nd 018	00:46	Punt	030	00:00	End of half	2-12	00:46
RHS	3rd R40	12:00	Possession	R40	12:00	Kickoff	0-0	00:00
ORHS	3rd 037	12:00	Kickoff	048	10:01	Punt	4-11	01:59
RHS	3rd R14	10:01	Punt	R45	04:48	Punt	11-31	05:13
ORHS	3rd 011	04:48	Punt	037	00:00	Punt	9-26	04:48
RHS	4th R29	12:00	Punt	R47	08:09	Punt		03:51
ORHS	4th 026	08:09	Punt	032	06:03	Punt		02:06
RHS	4th R28	06:03	Punt	R23	04:31	Punt	35	01:32
ORHS	4th 047	04:31	Punt	R44	02:17	Downs	4-9	02:14
RHS	4th R45	02:17	Downs	R46	00:00	End of half	7-1	02:17

## **Defensive Statistics**

## Defensive Statistics (Final) 2005 Blue Cross Bowl Ravenwood vs Oak Ridge (12/3/05 at Murfreesboro, TN)

Ravenwood ## Player	Solo	Ast	Tot	TFL/Yds	FF	FR-Yd	Intc	BrUp	Blkd	Sack/Yds	QН
32 Becker, Daniel	 6	3	 9	1.0/1						/	
11 Cleckner, Paul	2	5	7	0.5/6						1/6	
5 Becker, Michael	5		5							/	
62 Hansel, Travis	3	2	5	0.5/4						1/4	
12 Nash, Andrew	4		4							/	
33 Wilkerson, J.	2	2	4	0.5/6						1/6	
10 Presley, Adam	1	2	3	0.5/5						1/5	
87 Williams, Isiah	2		2	1.0/3						/	
1 Marshall, Adam	2		2							/	
4 Ford, Scott	2		2							/	
3 Wilson, John	2		2							/	
44 Brittain, Ian	1		1							/	
35 Kho, John		1	1							/	
28 Collier, Scott		1	1	•	•	•				/	•
Oak Ridge											
## Player	Solo	Ast	Tot	TFL/Yds	FF	FR-Yd	Intc	BrUp	Blkd	Sack/Yds	QH
78 Trent, Tyler	4	4	8	1.0/1						/	
78 Trent, Tyler 42 Vane, Jake	4	4 5	8 8	1.0/1						/	
· -				1.0/1						/ /	
42 Vane, Jake	3	5	8				· · ·				
42 Vane, Jake 20 Bingham, Paul	3 5	5 2	8 7	1.0/2		·	· · · ·			/	
42 Vane, Jake 20 Bingham, Paul 1 Gulmire, S.	3 5 4	5 2 3	8 7 7	1.0/2 1.0/2		· · · · · ·	· · · · · ·	· · · · · ·		1/2	
42 Vane, Jake 20 Bingham, Paul 1 Gulmire, S. 52 Venable, Troy	3 5 4 4	5 2 3 2 3 1	8 7 7 6	1.0/2 1.0/2			1-0			1/2	
42 Vane, Jake 20 Bingham, Paul 1 Gulmire, S. 52 Venable, Troy 88 Murray, Jordan	3 5 4 4 2	5 2 3 2 3 1 2	8 7 7 6 5	1.0/2 1.0/2			1-0			1/2 1/2 1/2	
42 Vane, Jake 20 Bingham, Paul 1 Gulmire, S. 52 Venable, Troy 88 Murray, Jordan 2 Coffey, Revel	3 5 4 4 2 3	5 2 3 2 3 1	8 7 7 6 5 4	1.0/2 1.0/2			1-0			1/2 1/2 1/2	
42 Vane, Jake 20 Bingham, Paul 1 Gulmire, S. 52 Venable, Troy 88 Murray, Jordan 2 Coffey, Revel 13 Paris, Danny	3 5 4 4 2 3 2	5 2 3 2 3 1 2 2 1	8 7 7 6 5 4 4 4 3	1.0/2 1.0/2			1-0			1/2 1/2 1/2	
42 Vane, Jake 20 Bingham, Paul 1 Gulmire, S. 52 Venable, Troy 88 Murray, Jordan 2 Coffey, Revel 13 Paris, Danny 21 Wells, J.J.	3 5 4 4 2 3 2 2 2	5 2 3 2 3 1 2 2	8 7 7 6 5 4 4 4	1.0/2 1.0/2			1-0			1/2 1/2 1/2	
42 Vane, Jake 20 Bingham, Paul 1 Gulmire, S. 52 Venable, Troy 88 Murray, Jordan 2 Coffey, Revel 13 Paris, Danny 21 Wells, J.J. 45 Blair, Leonard	3 5 4 4 2 3 2 2 2	5 2 3 2 3 1 2 2 1 2 3	8 7 7 6 5 4 4 4 3	1.0/2 1.0/2 0.5/2 .			1-0			1/2 1/2 1/2 / / /	
42 Vane, Jake 20 Bingham, Paul 1 Gulmire, S. 52 Venable, Troy 88 Murray, Jordan 2 Coffey, Revel 13 Paris, Danny 21 Wells, J.J. 45 Blair, Leonard 10 Gulmire, Connor	3 5 4 4 2 3 2 2 2	5 2 3 2 3 1 2 2 1 2	8 7 6 5 4 4 3 3 3	1.0/2 1.0/2 0.5/2 .			1-0			1/2 1/2 1/2 / / /	
42 Vane, Jake 20 Bingham, Paul 1 Gulmire, S. 52 Venable, Troy 88 Murray, Jordan 2 Coffey, Revel 13 Paris, Danny 21 Wells, J.J. 45 Blair, Leonard 10 Gulmire, Connor 69 Whaley, Josh 46 Baldwin, John 25 Kirkpatrick, A.	3 5 4 4 2 3 2 2 2 1	5 2 3 2 3 1 2 2 1 2 3	8 7 7 6 5 4 4 4 3 3	1.0/2 1.0/2 0.5/2			1-0			1/2 1/2 1/2 / / /	
42 Vane, Jake 20 Bingham, Paul 1 Gulmire, S. 52 Venable, Troy 88 Murray, Jordan 2 Coffey, Revel 13 Paris, Danny 21 Wells, J.J. 45 Blair, Leonard 10 Gulmire, Connor 69 Whaley, Josh 46 Baldwin, John	3 5 4 4 2 3 2 2 2 1	5 2 3 2 3 1 2 2 1 2 3	8 7 6 5 4 4 3 3 3	1.0/2 1.0/2 0.5/2			1-0			1/2 1/2 1/2 / / /	
42 Vane, Jake 20 Bingham, Paul 1 Gulmire, S. 52 Venable, Troy 88 Murray, Jordan 2 Coffey, Revel 13 Paris, Danny 21 Wells, J.J. 45 Blair, Leonard 10 Gulmire, Connor 69 Whaley, Josh 46 Baldwin, John 25 Kirkpatrick, A.	3 5 4 4 2 3 2 2 2 1	5 2 3 2 3 1 2 2 1 2 3	8 7 6 5 4 4 3 3 3 2 2	1.0/2 1.0/2 0.5/2			1-0			1/2 1/2 1/2 / / /	
42 Vane, Jake 20 Bingham, Paul 1 Gulmire, S. 52 Venable, Troy 88 Murray, Jordan 2 Coffey, Revel 13 Paris, Danny 21 Wells, J.J. 45 Blair, Leonard 10 Gulmire, Connor 69 Whaley, Josh 46 Baldwin, John 25 Kirkpatrick, A. 44 Summers, Kevin	3 5 4 4 2 3 2 2 2 1	5 2 3 2 3 1 2 2 1 2 3	8 7 7 6 5 4 4 3 3 3 2 2	1.0/2 1.0/2 0.5/2			1-0			1/2 1/2 1/2 / / /	
42 Vane, Jake 20 Bingham, Paul 1 Gulmire, S. 52 Venable, Troy 88 Murray, Jordan 2 Coffey, Revel 13 Paris, Danny 21 Wells, J.J. 45 Blair, Leonard 10 Gulmire, Connor 69 Whaley, Josh 46 Baldwin, John 25 Kirkpatrick, A. 44 Summers, Kevin 23 Mitchell, G.	3 5 4 4 2 3 2 2 2 1 2 1 1	5 2 3 2 3 1 2 2 1 2 3	8 7 7 6 5 4 4 3 3 3 2 2 1	1.0/2 1.0/2 0.5/2			1-0			1/2 1/2 1/2 / / /	
42 Vane, Jake 20 Bingham, Paul 1 Gulmire, S. 52 Venable, Troy 88 Murray, Jordan 2 Coffey, Revel 13 Paris, Danny 21 Wells, J.J. 45 Blair, Leonard 10 Gulmire, Connor 69 Whaley, Josh 46 Baldwin, John 25 Kirkpatrick, A. 44 Summers, Kevin 23 Mitchell, G. 41 Fischer, Tim	3 5 4 4 2 3 2 2 2 1 2 1 1	5 2 3 2 3 1 2 2 1 2 3	8 7 7 6 5 4 4 3 3 3 2 2 1 1	1.0/2 1.0/2 0.5/2			1-0			1/2 1/2 1/2 / / /	

## **Quickie Statistics**

Quickie Statistics (Final) Ravenwood vs Oak Ridge (12/3/05 at Murfreesboro, TN)

	RHS	ORHS
Score	14	7
FIRST DOWNS	19	11
RUSHES-YARDS (NET)	51-248	29-93
PASSING YDS (NET)	33	90
Passes Att-Comp-Int	11-6-1	12-7-0
TOTAL OFFENSE PLAYS-YARDS	62-281	41-183
Fumble Returns-Yards	0-0	0-0
Punt Returns-Yards	4-16	2-14
Kickoff Returns-Yards	2-58	3-34
Interception Returns-Yards	0-0	1-0
Punts (Number-Avg)	5-38.8	6-40.7
Fumbles-Lost	0-0	0-0
Penalties-Yards	8-55	6-47
Possession Time	27:06	20:54
Third-Down Conversions	4 of 11	0 of 8
Fourth-Down Conversions	1 of 1	1 of 2
Red-Zone Scores-Chances	2-2	1-1

Ravenwood	Oak Ridge

Rushing Williams, Dylan Jennings, T.C. TEAM		Rushing Gulmire, S. Johnson, Daniel Blair, Leonard Gulmire, Connor	23 108 1 3 1 2	TD Lg Avg 1 16 4.7 0 3 3.0 0 2 2.0 0 1 -5.0
Passing Jennings, T.C.	AttCmpInt Yds TD Lng 11-6-1 33 0 20	Passing Gulmire, Connor Coffey, Revel	11-6-0	
Receiving Williams, Dylan Collier, Scott	5 23 0 20	Receiving Coffey, Revel Wells, J.J. Gulmire, Connor Douglas, A.	2 14 1 34	
Punting Jennings, T.C.	No. Avg Long I20 5 38.8 52 3	Punting Kennedy, Ryan		g Long I20 .7 56 2
Punt returns Williams, Dylan Wilkerson, J.	3 11 0 8	Punt returns Coffey, Revel		- 3
Kick returns Ayers, Michael	No. Yds TD Long 2 58 0 48	Kick returns Vane, Jake Baldwin, John	2 2'	

Team ORHS	Qtr Time	Scoring play	Conversion	Plays-Yards	TOP	RHS -
RHS	1st 09:44	Williams, Dylan 9 yd run	Lopez, John kick	7-51	2:16	7 - 0
ORHS	1st 08:57	Gulmire, S. 12 yd run	Kennedy, Ryan kick	3-56	0:47	7 - 7
RHS	1st 03:06	Jennings, T.C. 7 yd run	Lopez, John kick	5-50	2:07	14 - 7

### Play-by-Play Summary (1st Quarter)

```
R 1-10 R40
              Change of possession, ORHS ball on ORHS40, 1st and 10.
                  Kennedy, Ryan kickoff 59 yards to the RHS1, Ayers, Michael return 48
                  yards to the RHS49 (Coffey, Revel).
 R 1-10 R49
              RAVENWOOD drive start at 12:00 (1st).
 R 1-10 R49
              Jennings, T.C. pass incomplete to Marshall, Adam.
 R 2-10 R49
             PENALTY RHS false start 5 yards to the RHS44.
 R 2-15 R44
              Jennings, T.C. rush for 1 yard to the RHS45 (Vane, Jake).
             Jennings, T.C. pass complete to Williams, Dylan for 20 yards to the ORHS35,
 R 3-14 R45
              1ST DOWN RHS (Wells, J.J.).
             Williams, Dylan rush for 8 yards to the ORHS27 (Vane, Jake; Bingham, Paul).
 R 1-10 035
 R 2-2 O27
             Jennings, T.C. rush for 11 yards to the ORHS16, 1ST DOWN RHS (Blair,
              Leonard).
 R 1-10 016
              Williams, Dylan rush for 7 yards to the ORHS9 (Blair, Leonard).
 R 2-3 009
             Williams, Dylan rush for 9 yards to the ORHSO, 1ST DOWN RHS,
              TOUCHDOWN, clock 09:44.
              Lopez, John kick attempt good.
                                  RAVENWOOD 7, OAK RIDGE 0
                                  ----- 7 plays, 51 yards, TOP 02:16 ------
              Lopez, John kickoff 33 yards to the ORHS27, Vane, Jake return 17 yards to
              the ORHS44 (Wilson, John).
     0 1-10 044
                 OAK RIDGE drive start at 09:44 (1st).
     0 1-10 044
                 Coffey, Revel pass complete to Gulmire, Connor for 34 yards to the
                 RHS22, 1ST DOWN ORHS (Marshall, Adam).
                 Gulmire, S. rush for 10 yards to the RHS12, {\tt 1ST} {\tt DOWN} {\tt ORHS}
     O 1-10 R22
                 (Becker, Michael).
     O 1-10 R12
                 Gulmire, S. rush for 12 yards to the RHSO, 1ST DOWN ORHS,
                 TOUCHDOWN, clock 08:57.
                  Kennedy, Ryan kick attempt good.
                                  RAVENWOOD 7, OAK RIDGE 7
                                  _____
----- 3 plays, 56 yards, TOP 00:47 -----
                  Kennedy, Ryan kickoff 60 yards to the RHSO, Ayers, Michael return 10
                  yards to the RHS10 (Kirkpatrick, A.; Brown, D.).
 R 1-10 R10 RAVENWOOD drive start at 08:57 (1st).
 R 1-10 R10 Williams, Dylan rush for 4 yards to the RHS14 (Johnson, Daniel).
 R 2-6 R14
            Jennings, T.C. rush for 8 yards to the RHS22, 1ST DOWN RHS (Vane,
              Jake; Wells, J.J.).
 R 1-10 R22
             Williams, Dylan rush for 26 yards to the RHS48, 1ST DOWN RHS (Coffey,
              Revel).
             Jennings, T.C. rush for 6 yards to the ORHS46 (Venable, Troy).
 R 1-10 R48
 R 2-4 046
              Jennings, T.C. pass intercepted by Coffey, Revel at the ORHS10, Coffey,
              Revel return 0 yards to the ORHS10.
----- 5 plays, 44 yards, TOP 02:06 -----
     0 1-10 010
                 OAK RIDGE drive start at 06:51 (1st).
     0 1-10 010
                 Gulmire, S. rush for loss of 1 yard to the ORHS9 (Becker, Daniel).
     0 2-11 009
                 Gulmire, S. rush for 6 yards to the ORHS15 (Nash, Andrew).
     0 3-5 015
                 Gulmire, Connor pass incomplete to Coffey, Revel.
     0 4-5 015
                 Kennedy, Ryan punt 43 yards to the RHS42, Williams, Dylan return 8 yards
                  to the 50 yardline (Kirkpatrick, A.).
----- 3 plays, 5 yards, TOP 01:38 -----
 R 1-10 R50
             RAVENWOOD drive start at 05:13 (1st).
 R 1-10 R50
             Jennings, T.C. pass complete to Williams, Dylan for 5 yards to the ORHS45
              (Vane, Jake).
 R 2-5 045
            Williams, Dylan rush for 1 yard to the ORHS44 (Trent, Tyler; Murray, Jordan).
```

- R 3-4 O44 Jennings, T.C. rush for 15 yards to the ORHS29, 1ST DOWN RHS (Venable, Troy).

  R 1-10 O29 Williams, Dylan rush for 22 yards to the ORHS7, 1ST DOWN RHS (Coffey, Revel).
- R 1-G 007 Jennings, T.C. rush for 7 yards to the ORHS0, TOUCHDOWN, clock 03:06. Lopez, John kick attempt failed, PENALTY ORHS IP 2 yards to the ORHS1, NO PLAY.

Lopez, John kick attempt good.

RAVENWOOD 14, OAK RIDGE 7

----- 5 plays, 50 yards, TOP 02:07 ------

Lopez, John kickoff 28 yards to the ORHS32, Baldwin, John return 7 yards to the ORHS39 (Wilson, John).

- O 1-10 O39 OAK RIDGE drive start at 03:06 (1st).
- O 1-10 O39 Gulmire, Connor sacked for loss of 12 yards to the ORHS27 (Wilkerson, J.;Cleckner, Paul).
- O 2-22 O27 Gulmire, Connor pass incomplete to Gulmire, S..
- O 3-22 O27 Gulmire, Connor pass complete to Coffey, Revel for no gain to the ORHS27 (Marshall, Adam).
- O 4-22 O27 Kennedy, Ryan punt 56 yards to the RHS17, Wilkerson, J. return 5 yards to the RHS22 (Paris, Danny).

----- 3 plays, minus 12 yards, TOP 01:35 -----

- R 1-10 R22 RAVENWOOD drive start at 01:31 (1st).
- R 1-10 R22 Williams, Dylan rush for 5 yards to the RHS27 (Trent, Tyler).
- R 2-5 R27 Williams, Dylan rush for 1 yard to the RHS28 (Murray, Jordan).
- R 3-4 R28 PENALTY ORHS offside 5 yards to the RHS33, 1ST DOWN RHS.
- R 1-10 R33 Jennings, T.C. rush for 4 yards to the RHS37 (Venable, Troy).
- R 2-6 R37 Williams, Dylan rush for 9 yards to the RHS46, **1ST DOWN RHS** (Bingham, Paul).

===END OF 1st QUARTER==== RAVENWOOD 14, OAK RIDGE 7

#### Play-by-Play Summary (2nd quarter)

```
R 1-10 R46
              Start of 2nd quarter, clock 12:00.
 R 1-10 R46
              Jennings, T.C. pass complete to Williams, Dylan for no gain to the RHS46
              (Murray, Jordan).
              Williams, Dylan rush for 3 yards to the RHS49 (Gulmire, S.).
 R 2-10 R46
              Jennings, T.C. pass complete to Williams, Dylan for loss of 2 yards to the
 R 3-7 R49
              RHS47 (Bingham, Paul).
 R 4-9 R47 Jennings, T.C. punt 52 yards to the ORHS1, downed.
----- 7 plays, 25 yards, TOP 03:42 ------
     0 1-10 001
                  OAK RIDGE drive start at 09:49 (2nd).
     0 1-10 001
                  Gulmire, Connor rush for 1 yard to the ORHS2 (Hansel, Travis).
     0 2-9 002
                  Gulmire, S. rush for 9 yards to the ORHS11, 1ST DOWN ORHS
                  (Becker, Daniel).
     0 1-10 011
                  Gulmire, Connor pass complete to Coffey, Revel for 9 yards to the ORHS20
                  (Nash, Andrew).
     0 2-1 020
                  Gulmire, S. rush for 3 yards to the ORHS23, 1ST DOWN ORHS
                  (Presley, Adam).
     0 1-10 023
                  Gulmire, S. rush for 8 yards to the ORHS31 (Nash, Andrew).
     0 2-2 031
                  Timeout Ravenwood, clock 07:18.
     0 2-2 031
                  Blair, Leonard rush for 2 yards to the ORHS33, 1ST DOWN ORHS
                  (Becker, Daniel).
     0 1-10 033
                  Gulmire, Connor pass complete to Coffey, Revel for 28 yards to the
                  RHS39, 1ST DOWN ORHS (Becker, Michael).
     O 1-10 R39
                  Gulmire, S. rush for 4 yards to the RHS35 (Cleckner, Paul; Becker,
                  Daniel).
     O 2-6 R35
                  Gulmire, Connor sacked for loss of 9 yards to the RHS44 (Presley,
                  Adam; Hansel, Travis).
     O 3-15 R44
                  Timeout Oak Ridge, clock 05:01.
     O 3-15 R44
                  Gulmire, Connor pass incomplete to Douglas, A..
     O 4-15 R44
                 Kennedy, Ryan punt 30 yards to the RHS14, fair catch by Williams, Dylan.
----- 10 plays, 55 yards, TOP 05:01 -----
 R 1-10 R14
              RAVENWOOD drive start at 04:48 (2nd).
 R 1-10 R14
              Jennings, T.C. rush for 12 yards to the RHS26, 1ST DOWN RHS (Wells,
 R 1-10 R26
              Williams, Dylan rush for 15 yards to the RHS41, 1ST DOWN RHS
              (Gulmire, Connor).
 R 1-10 R41
             Jennings, T.C. rush for 10 yards to the ORHS49, 1ST DOWN RHS
              (Bingham, Paul).
 R 1-10 049
              Williams, Dylan rush for 15 yards to the ORHS34, 1ST DOWN RHS (Trent,
              Tyler; Wells, J.J.).
 R 1-10 034
              Williams, Dylan rush for no gain to the ORHS34 (Gulmire, S.), PENALTY RHS
              holding 10 yards to the ORHS44.
 R 1-20 044
              1st and 20.
 R 1-20 O44
              Williams, Dylan sacked for loss of 3 yards to the ORHS47 (Venable,
              Troy; Gulmire, Connor), PENALTY RHS intentional grounding 5 yards to the
              RHS48.
 R 2-28 R48
              2nd and 28.
 R 2-28 R48
             Jennings, T.C. rush for 3 yards to the ORHS49 (Gulmire, S.).
 R 3-25 049 Williams, Dylan rush for loss of 1 yard to the 50 yardline (Trent, Tyler).
 R 4-26 R50 PENALTY RHS delay of game 5 yards to the RHS45.
 R 4-31 R45 Jennings, T.C. punt 37 yards to the ORHS18, out-of-bounds.
----- 8 plays, 31 yards, TOP 04:02 ------
     0 1-10 018
                  OAK RIDGE drive start at 00:46 (2nd).
     0 1-10 018
                  Gulmire, S. rush for 11 yards to the ORHS29, 1ST DOWN ORHS
                  (Becker, Michael).
     0 1-10 029
                  Gulmire, S. rush for 1 yard to the ORHS30 (Hansel, Travis; Cleckner,
                  Paul).
     0 2-9 030
                  End of 1st half, clock 00:00.
```

===END OF 2nd QUARTER====
RAVENWOOD 14, OAK RIDGE 7

#### Play-by-Play Summary (3rd quarter)

```
Start of 3rd quarter, clock 12:00.
                 Change of possession, RHS ball on RHS40, 1st and 10.
 ----- 2 plays, 12 yards, TOP 00:46 ------
 R 1-10 R40 RAVENWOOD drive start at 12:00 (3rd).
              Lopez, John kickoff 33 yards to the ORHS27, Vane, Jake return 10 yards to
              the ORHS37 (Collier, Scott; Kho, John).
     0 1-10 037
                 OAK RIDGE drive start at 12:00 (3rd).
     0 1-10 037 Gulmire, S. rush for 16 yards to the RHS47, 1ST DOWN ORHS
                  (Becker, Michael).
                 Gulmire, S. rush for 1 yard to the RHS46 (Williams, Isiah).
     O 1-10 R47
     O 2-9 R46
                 Gulmire, S. rush for 4 yards to the RHS42 (Hansel, Travis).
                 Gulmire, Connor pass incomplete to Johnson, Daniel.
     O 3-5 R42
     0 4-5 R42 PENALTY ORHS false start 10 yards to the ORHS48. 0 4-15 048 Kennedy, Ryan punt 38 yards to the RHS14, downed.
 ----- 4 plays, 11 yards, TOP 01:59 ------
 R 1-10 R14
             RAVENWOOD drive start at 10:01 (3rd).
 R 1-10 R14
              Williams, Dylan rush for 3 yards to the RHS17 (Paris, Danny; Whaley, Josh).
 R 2-7 R17
              Jennings, T.C. rush for 3 yards to the RHS20 (Trent, Tyler), PENALTY ORHS
              face mask 15 yards to the RHS35, 1ST DOWN RHS.
 R 1-10 R35
             1st and 10.
 R 1-10 R35
             Williams, Dylan rush for 3 yards to the RHS38 (Trent, Tyler).
 R 2-7 R38
             Williams, Dylan rush for 12 yards to the 50 yardline, 1ST DOWN RHS
              (Vane, Jake).
 R 1-10 R50
              Williams, Dylan rush for 1 yard to the ORHS49 (Trent, Tyler; Murray, Jordan).
 R 2-9 049
              Jennings, T.C. rush for 8 yards to the ORHS41 (Paris, Danny).
              Jennings, T.C. rush for 2 yards to the ORHS39, 1ST DOWN RHS (Venable,
 R 3-1 041
              Troy).
 R 1-10 O39
              Jennings, T.C. rush for no gain to the ORHS39 (Manning, Eli), PENALTY RHS
              holding 10 yards to the ORHS49.
 R 1-20 O49
              1st and 20.
 R 1-20 049
             PENALTY RHS false start 5 yards to the RHS46.
 R 1-25 R46
             Jennings, T.C. rush for no gain to the RHS46 (Summers, Kevin).
 R 2-25 R46
             Jennings, T.C. sacked for loss of 2 yards to the RHS44 (Gulmire, S.).
             Williams, Dylan rush for 1 yard to the RHS45 (Venable, Troy; Blair, Leonard).
 R 3-27 R44
 R 4-26 R45 Jennings, T.C. punt 37 yards to the ORHS18, Coffey, Revel return 3 yards to
              the ORHS21 (Cleckner, Paul), PENALTY ORHS illegal block 10 yards to the
              ORHS11, 1st and 10, ORHS ball on ORHS11.
----- 11 plays, 31 yards, TOP 05:13 -----
     0 1-10 011
                  OAK RIDGE drive start at 04:48 (3rd).
     0 1-10 011
                  Johnson, Daniel rush for 3 yards to the ORHS14 (Wilkerson, J.).
     0 2-7 014
                  Gulmire, Connor pass complete to Wells, J.J. for 6 yards to the ORHS20
                  (Becker, Michael).
     0 3-1 020
                  Gulmire, S. rush for no gain to the ORHS20 (Nash, Andrew).
     0 4-1 020
                  Gulmire, S. rush for 3 yards to the ORHS23, 1ST DOWN ORHS
                  (Presley, Adam; Cleckner, Paul).
     0 1-10 023
                  Gulmire, S. rush for 4 yards to the ORHS27 (Becker, Daniel).
                  Gulmire, S. rush for 9 yards to the ORHS36, 1ST DOWN ORHS (Ford,
     0 2-6 027
                  Scott).
     0 1-10 036
                  Gulmire, Connor pass incomplete to Coffey, Revel.
     0 2-10 036
                  Gulmire, S. rush for loss of 3 yards to the ORHS33 (Williams, Isiah).
     0 3-13 033
                  PENALTY ORHS delay of game 5 yards to the ORHS28.
                  Gulmire, S. rush for 9 yards to the ORHS37 (Wilkerson, J.).
     0 3-18 028
                  Kennedy, Ryan punt 41 yards to the RHS22, Williams, Dylan return 7 yards
     0 4-9 037
                  to the RHS29 (Fischer, Tim).
----- 9 plays, 26 yards, TOP 04:48 ------
 R 1-10 R29 RAVENWOOD drive start at 00:00 (3rd).
                                  ===END OF 3rd QUARTER====
```

===END OF 3rd QUARTER==== RAVENWOOD 14, OAK RIDGE 7

### Play-by-Play Summary (4th quarter)

```
R 1-10 R29
              Start of 4th quarter, clock 12:00.
 R 1-10 R29
              Jennings, T.C. pass incomplete to Marshall, Adam.
 R 2-10 R29
              Williams, Dylan rush for 6 yards to the RHS35 (Gulmire, Connor; Vane, Jake).
 R 3-4 R35
              Jennings, T.C. pass complete to Collier, Scott for 10 yards to the RHS45,
              1ST DOWN RHS.
 R 1-10 R45
              Williams, Dylan rush for 8 yards to the ORHS47 (Murray, Jordan; Coffey,
              Revel).
 R 2-2 047
              Jennings, T.C. rush for 5 yards to the ORHS42, 1ST DOWN RHS (Whaley,
              Josh; Gulmire, S.).
 R 1-10 042
              Williams, Dylan rush for 1 yard to the ORHS41 (Whaley, Josh; Bingham, Paul).
 R 2-9 041
              Williams, Dylan rush for 1 yard to the ORHS40 (Gulmire, S.; Vane, Jake),
              PENALTY RHS holding 10 yards to the 50 yardline.
 R 2-18 R50
             2nd and 18.
 R 2-18 R50
              Jennings, T.C. rush for loss of 3 yards to the RHS47 (Baldwin, John).
 R 3-21 R47
             Jennings, T.C. pass incomplete to Marshall, Adam.
 R 4-21 R47 Jennings, T.C. punt 27 yards to the ORHS26, downed.
 ----- 9 plays, 18 yards, TOP 03:51 -----
     0 1-10 026
                  OAK RIDGE drive start at 08:09 (4th).
     0 1-10 026
                  Gulmire, S. rush for no gain to the ORHS26 (Becker, Daniel).
     0 2-10 026
                  Gulmire, S. rush for 1 yard to the ORHS27 (Hansel, Travis).
     0 3-9 027
                  Gulmire, Connor pass complete to Douglas, A. for 5 yards to the ORHS32
                  (Becker, Daniel).
     0 4-4 032
                  Kennedy, Ryan punt 36 yards to the RHS32, Williams, Dylan return -4
                  yards to the RHS28 (Mitchell, G.).
----- 3 plays, 6 yards, TOP 02:06 -----
 R 1-10 R28
             RAVENWOOD drive start at 06:03 (4th).
 R 1-10 R28
              Jennings, T.C. pass incomplete to Nash, Andrew.
              Williams, Dylan rush for loss of 5 yards to the RHS23 (Baldwin, John).
 R 2-10 R28
 R 3-15 R23
              Jennings, T.C. pass complete to Williams, Dylan for no gain to the RHS23
              (Bingham, Paul).
             Jennings, T.C. punt 41 yards to the ORHS36, Coffey, Revel return 11 yards to
 R 4-15 R23
             the ORHS47 (Brittain, Ian).
----- 3 plays, minus 5 yards, TOP 01:32 -----
     0 1-10 047
                  OAK RIDGE drive start at 04:31 (4th).
                  Gulmire, Connor rush for no gain to the ORHS47 (Cleckner, Paul).
     0 1-10 047
     0 2-10 047
                  Gulmire, Connor pass complete to Wells, J.J. for 8 yards to the RHS45
                  (Ford, Scott).
     O 3-2 R45
                  Gulmire, S. rush for 1 yard to the RHS44 (Wilkerson, J.; Becker, Daniel).
     O 4-1 R44
                  Gulmire, S. rush for no gain to the RHS44 (Cleckner, Paul; Becker,
                  Daniel).
----- 4 plays, 9 yards, TOP 02:14 -----
 R 1-10 R44
              RAVENWOOD drive start at 02:17 (4th).
 R 1-10 R44
              RHS ball on RHS45.
 R 1-10 R45
              Williams, Dylan rush for 4 yards to the RHS49 (Bingham, Paul).
 R 2-6 R49
             Timeout Oak Ridge, clock 02:01.
 R 2-6 R49
             Williams, Dylan rush for no gain to the RHS49 (Vane, Jake; Trent, Tyler),
              PENALTY RHS holding declined.
 R 3-6 R49
             Timeout Oak Ridge, clock 01:52.
 R 3-6 R49
             Williams, Dylan rush for 5 yards to the ORHS46 (Gulmire, S.; Paris, Danny).
 R 4-1 046 Timeout Oak Ridge, clock 01:40.
 R 4-1 O46 Timeout Ravenwood, clock 01:40.
 R 4-1 046
             Jennings, T.C. rush for 5 yards to the ORHS41, 1ST DOWN RHS.
             PENALTY RHS false start 5 yards to the ORHS46.
 R 1-10 O41
 R 1-15 046
              TEAM rush for loss of 1 yard to the ORHS47.
 R 2-16 047
              TEAM rush for loss of 2 yards to the ORHS49.
 R 3-18 049
             TEAM rush for loss of 5 yards to the RHS46.
 R 4-23 R46 End of 2nd half, clock 00:00.
----- 7 plays, 1 yards, TOP 02:17 -----
```

======FINAL SCORE====== RAVENWOOD 14, OAK RIDGE 7

## Play Breakdown Summary

Play Breakdown Summary (Final) 2005 Blue Cross Bowl

Ravenwood vs Oak Ridge (12/3/05 at Murfreesboro, TN)

Ravenwood					Oak Ridge					
Down	RUN I	PASS	Tota	1	Down	RI	JN PA	ASS T	otal	
OVERALL	49	13	6	2	OVERALL	. :	27	14	41	
1ST DOWN	23	6	2	9	1ST DOWN		L4	5	19	
2ND DOWN-SHORT	3	0		3	2ND DOWN-SHORT		2	0	2	
2ND DOWN-MIDDLE	5	1		6	2ND DOWN-MIDDLE.		1	1	2	
2ND DOWN-LONG	11	1	1	2	2ND DOWN-LONG		5	3	8	
3RD DOWN-SHORT	1	0		1	3RD DOWN-SHORT		2	0	2	
3RD DOWN-MIDDLE	1	1		2	3RD DOWN-MIDDLE.		0	0	0	
3RD DOWN-LONG	4	4		8	3RD DOWN-LONG		1	5	6	
4TH DOWN	1	0		1	4TH DOWN		2	0	2	
Ravenwood					Oak Ridge					
Formation R	RUN PA	SS T	otal		Formation	RUN	PASS	5 Tot	al	
	49	13	62			27	14	1	41	

## Play Breakdown

Play Breakdown (Final)
Ravenwood vs Oak Ridge (12/3/05 at Murfreesboro, TN)
Ravenwood (Sorted by Play type)

	Ravenwood (Sorted by Play type)
1ST DOWN RUN (23 RUN, 6 PASS) 1-10 R45 #22 8 [ ] 1-10 R26 #22 15 [ ] 1-10 O42 #22 1 [ ] 1-10 R10 #22 4 [ ] 1-10 R22 #22 26 [ ] 1-10 O49 #22 15 [ ] 1-10 O49 #22 15 [ ] 1-10 O49 #22 15 [ ] 1-10 O49 #22 22 [ ] 1-10 O16 #22 7 [ ] 1-10 R45 #22 4 [ ] 1-10 R50 #22 1 [ ] 1-10 R50 #22 1 [ ] 1-10 R35 #22 3 [ ] 1-10 R35 #22 3 [ ] 1-10 R14 #22 3 [ ] 1-10 R14 #7 12 [ ] 1-25 R46 #7 0 [ ] 1-7 O07 #7 7 [ ]	Ravenwood (Sorted by Play type)    1ST DOWN PASS     1-10 R49 #7 to #1
1-10 R33 #7 4 [ ] 1-10 R48 #7 6 [ ] 1-10 R41 #7 10 [ ] 1-15 O46 #TM -1 [ ]	
2ND-SHORT RUN (3 RUN, 0 PASS) 2-3 009 #22 9 [ ] 2-2 047 #7 5 [ ] 2-2 027 #7 11 [ ]	2ND-SHORT PASS
2ND-MIDDLE RUN (5 RUN, 1 PASS) 2-5 045 #22 1 [ ] 2-6 R37 #22 9 [ ] 2-6 R49 #22 0 [ ] 2-5 R27 #22 1 [ ] 2-6 R14 #7 8 [ ]	2ND-MIDDLE PASS 2-4 O46 #7 to #2 INT [ ]
2ND-LONG RUN (11 RUN, 1 PASS) 2-10 R46 #22 3 [ ] 2-10 R28 #22 -5 [ ] 2-10 R29 #22 6 [ ] 2-9 O41 #22 1 [ ] 2-7 R38 #22 12 [ ]	2ND-LONG PASS 2-25 R46 #7 to # SACK [ ]

2-28 R48 #7 3 [ ] 2-9 O49 #7 8 [ ]	
2-7 R17 #7 3 [ ] 2-15 R44 #7 1 [ ]	
2-18 R50 #7 -3 [ ] 2-16 O47 #TM -2 [ ]	
3RD-SHORT RUN (1 RUN, 0 PASS) 3-1 O41 #7 2 [ ]	3RD-SHORT PASS
3RD-MIDDLE RUN (1 RUN, 1 PASS)	3RD-MIDDLE PASS
3-4 044 #7 15 [ ]	3-4 R35 #7 to #28 10 [
3RD-LONG RUN (4 RUN, 4 PASS)	3RD-LONG PASS
3-27 R44 #22 1 [ ]	3-21 R47 #7 to #1 - [
3-25 049 #22 -1 [ ]	3-7 R49 #7 to #22 $-2$ [
3-6 R49 #22 5 [ ]	3-15 R23 #7 to #22 0 [
3-18 O49 #TM -5 [ ]	3-14 R45 #7 to #22 20 [
4TH DOWN RUN (1 RUN, 0 PASS) 4-1 O46 #7 5 [ ]	4TH DOWN PASS

## Play Breakdown

Play Breakdown (Final)
Ravenwood vs Oak Ridge (12/3/05 at Murfreesboro, TN)
Oak Ridge (Sorted by Play type)

	Oak Ridge (Sorted by Play type)
1ST DOWN RUN (14 RUN, 5 PASS) 1-10 029 #1	1ST DOWN PASS  1-10 044 #2 to #10 34 [ ]  1-10 036 #10 to #2 - [ ]  1-10 011 #10 to #2 9 [ ]  1-10 033 #10 to #2 28 [ ]  1-10 039 #10 to # SACK [ ]
2ND-SHORT RUN (2 RUN, 0 PASS) 2-1 020 #1 3 [ ] 2-2 031 #45 2 [ ]	2ND-SHORT PASS
2ND-MIDDLE RUN (1 RUN, 1 PASS) 2-6 027 #1 9 [ ]	2ND-MIDDLE PASS 2-6 R35 #10 to # SACK [ ]
2ND-LONG RUN (5 RUN, 3 PASS) 2-10 026 #1 1 [ ] 2-11 009 #1 6 [ ] 2-9 002 #1 9 [ ] 2-10 036 #1 -3 [ ] 2-9 R46 #1 4 [ ]	2ND-LONG PASS 2-22 027 #10 to #1 - [ ] 2-7 014 #10 to #21 6 [ ] 2-10 047 #10 to #21 8 [ ]
3RD-SHORT RUN (2 RUN, 0 PASS) 3-2 R45 #1 1 [ ] 3-1 O20 #1 0 [ ]	3RD-SHORT PASS
3RD-MIDDLE RUN (0 RUN, 0 PASS)	3RD-MIDDLE PASS
3RD-LONG RUN (1 RUN, 5 PASS) 3-18 028 #1 9 [ ]	3RD-LONG PASS 3-9 027 #10 to #16 5 [ ] 3-15 R44 #10 to #16 - [ ] 3-22 027 #10 to #2 0 [ ] 3-5 015 #10 to #2 - [ ] 3-5 R42 #10 to #33 - [ ]
4TH DOWN RUN (2 RUN, 0 PASS) 4-1 R44 #1 0 [ ] 4-1 O20 #1 3 [ ]	4TH DOWN PASS

### 2004 Class 5A Football Playoffs

November 5 - December 4, 2004





Notes: