

Nashville Christian School Football Nashville, TN



POSTSEASON HISTORY REPORTGENERATED MAY 9, 2025

Summary

Championship Record: 37-19

Appearances (21): 2024, 2023, 2022, 2021, 2020, 2019, 2018, 2017, 2016, 2015, 2014, 2013, 2012, 2011, 2010, 2000,

1999, 1998, 1997, 1996, 1986

Finals Appearances/Runners-up (4): 2015, 2021, 2022, 2024

Championships (2): 2024, 2015

Finals Appearances

Year	Class	Award	Detail
2015	Class 1A	Team Champions	(14-1)
2021	Division II-A	Team Runner-Up	(11-3)
2022	Division II-A	Team Runner-Up	(10-3)
2024	Division II-A	Team Champions	(12-1)

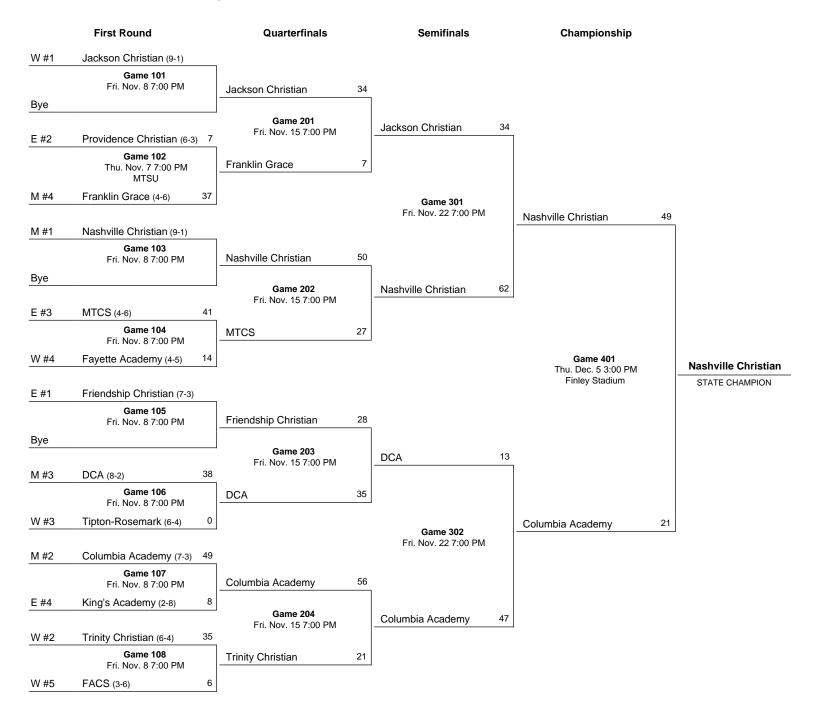
Awards

Year	Award	Name	Class
2015 Tennessee Titans Mr	. Football Lineman of the Year	Daniel Bituli	Class 1A
2017 Tennessee Titans Mr	. Football	Brant Lawless	Division II A

2024 Division II Class A State Football Playoffs







Notes:

All times are local time. The higher seeded team will host through the Semifinal Round. If two teams are the same seed, the top team will host.



Scoring Summary (Final) The Automated ScoreBook Columbia Academy vs Nashville Christian (Dec 5, 2024 at Chattanooga, TN)



Columbia Academy (10-4) vs. Nashville Christian (12-1)

Date: Dec 5, 2024 • Site: Chattanooga, TN • Stadium: Finley Stadium

Attendance:

Score by Quarters	1	2	3	4	Total
Columbia Academy	0	14	0	7	21
Nashville Christian	6	8	6	29	49

Qtr Time	Scoring Play	V-H
1st 04:37	NCS - Curtis, Jared 6 yd run (Griffin, Braden kick failed), 10-53 4:22	0 - 6
2nd 09:53	NCS - Drewelow, Javin 35 yd pass from Curtis, Jared (Browning, Pryor rush), 2-39 0:17	0 - 14
05:53	COLACAD - Brownlee, Ha. 1 yd run (Usherwood, J. kick), 10-52 3:49	7 - 14
00:04	COLACAD - Brownlee, Ha. 11 yd pass from Nieves, S. (Usherwood, J. kick), 4-64 0:56	14 - 14
3rd 06:41	NCS - Curtis, Jared 3 yd run (Griffin, Braden kick failed), 12-80 5:16	14 - 20
4th 11:13	NCS - Curtis, Jared 1 yd run (Crampton, Zane pass from Curtis, Jared), 5-85 1:54	14 - 28
07:55	NCS - Ward, Terry 64 yd run (Griffin, Braden kick), 1-64 0:17	14 - 35
05:19	NCS - Curtis, Jared 4 yd run (Griffin, Braden kick), 7-45 2:30	14 - 42
04:09	COLACAD - Brownlee, Ha. 24 yd pass from Nieves, S. (Usherwood, J. kick), 5-70 1:10	21 - 42
03:04	NCS - Crampton, Zane 31 yd pass from Curtis, Jared (Griffin, Braden kick), 3-45 1:00	21 - 49

Kickoff time: 3:07pm • End of Game: 5:55pm • Total elapsed time: 2:48

Officials: Referee: Wayne Lawless; Umpire: David Yost; Linesman: Chris McKinney;

Line judge: Jack Price; Back judge: Bradley Alley; Field judge: Blake Williams;

Side judge: Titus Phillips;

Temperature: 40 • Wind: NNW11 • Weather: Sunny Most Outstanding Player: Jared Curtis, Nashville Christian



Team Statistics (Final) The Automated ScoreBook Columbia Academy vs Nashville Christian (Dec 5, 2024 at Chattanooga, TN)



	COLACAD	NCS
FIRST DOWNS	21	17
Rushing	11	12
Passing	8	5
Penalty	2	0
NET YARDS RUSHING	212	261
Rushing Attempts	56	35
Average Per Rush	3.8 1	7.5 5
Rushing Touchdowns	237	285
Yards Gained Rushing Yards Lost Rushing	25 Z Z Z Z Z Z Z Z Z Z Z Z Z Z Z Z Z Z Z	285
NET YARDS PASSING	175	158
Completions-Attempts-Int	10-19-3	8-16-0
Average Per Attempt	9.2	9.9
Average Per Completion	17.5	19.8
Passing Touchdowns	17.5	19.0
TOTAL OFFENSE YARDS	387	419
Total offense plays	75	51
Average Gain Per Play	5.2	8.2
Fumbles: Number-Lost	3-1	1-1
Penalties: Number-Yards	13-80	7-53
PUNTS-YARDS	1-18	1-31
Average Yards Per Punt	18.0	31.0
Net Yards Per Punt	18.0	31.0
Inside 20	0	1
50+ Yards	0	0
Touchbacks	0	0
Fair catch	0	0
KICKOFFS-YARDS	3-160	8-309
Average Yards Per Kickoff	53.3	38.6
Net Yards Per Kickoff	27.7	27.1
Touchbacks	1	1
Fair Catch Yards	0	0
Punt returns: Number-Yards-TD	0-0-0	0-0-0
Average Per Return	0.0	0.0
Kickoff returns: Number-Yds-TD	6-72-0	2-57-0
Average Per Return	12.0	28.5
Interceptions: Number-Yds-TD	0-0-0	3-53-0
Fumble Returns: Number-Yds-TD	0-0-0	0-0-0
Miscellaneous Yards	0	0
Possession Time	28:02	19:58
1st Quarter	6:32	5:28
2nd Quarter	9:32	2:28
3rd Quarter	5:34	6:26
4th Quarter	6:24	5:36
Third-Down Conversions	5 of 14	6 of 8
Fourth-Down Conversions	2 of 6	0 of 1
Red-Zone Scores-Chances	2-4	4-4
Touchdowns	2-4	4-4
Field goals	0-4 2-9	0-4 2-17
Sacks By: Number-Yards PAT Kicks	3-3	3-5
Field Goals	0-0	0-0
Points off turnovers	0-0	13
TOTALS OF THE THOUGHS	U	13



Individual Statistics (Final) The Automated ScoreBook



Columbia Academy vs Nashville Christian (Dec 5, 2024 at Chattanooga, TN)

Nashville Christian

Columbia Academy

Rushing Baldwin, Montae Ayers, Wyatt Brownlee, Ha. Nash, Richard Nieves, S. Totals	No. Gain Loss Net TD Lg Avg 37 170 3 167 0 23 4.5 7 32 1 31 0 11 4.4 5 20 3 17 1 10 3.4 1 0 0 0 0 0 0 0.0 6 15 18 -3 0 5 -0.5 56 237 25 212 1 23 3.8	Rushing Ward, Terry Curtis, Jared Haywood, Brock TEAM Totals	No. Gain Loss Net TD Lg Avg 18 208 5 203 1 67 11.3 13 69 9 60 4 13 4.6 2 8 0 8 0 4 4.0 2 0 10 -10 0 0 -5.0 35 285 24 261 5 67 7.5
Passing Nieves, S. Ayers, Wyatt Totals	C-A-I Yds TD Long Sack 10-18-3 175 2 48 2 0-1-0 0 0 0 0 10-19-3 175 2 48 2	Passing Curtis, Jared Totals	C-A-I Yds TD Long Sack 8-16-0 158 2 44 2 8-16-0 158 2 44 2
Receiving Brownlee, Ha. Jackson, Ethan Ayers, Wyatt Baldwin, Montae Totals	No. Yards TD Long 6 96 2 25 2 9 0 8 1 48 0 48 1 22 0 22 10 175 2 48	Receiving Drewelow, Javin Grigsby, Kaden Crampton, Zane Totals	No. Yards TD Long 4 74 1 35 2 49 0 44 2 35 1 31 8 158 2 44
Punting Usherwood, J. Totals	No. Yds Avg Long In20 TB 1 18 18.0 18 0 0 1 18 18.0 18 0 0	Punting Curtis, Jared Totals	No. Yds Avg Long In20 TB 1 31 31.0 31 1 0 1 31 31.0 31 1 0
Returns Ayers, Wyatt Hunnicut, Aiden Totals	Punt Kickoff Intercept No Yds Lg No Yds Lg No Yds Lg 0 0 0 4 63 37 0 0 0 0 0 0 2 9 0 0 0 0 0 0 0 6 72 37 0 0 0	Returns Grigsby, Kaden Otero, Blair Totals	Punt Kickoff Intercept No Yds Lg No Yds Lg No Yds Lg 0 0 0 2 57 35 2 53 28 0 0 0 0 0 1 0 0 0 0 0 2 57 35 3 53 28
Field goals	Otr Time Dist Result	Field goals	Qtr Time Dist Result
Kickoffs Usherwood, J.	No. Yards Avg TB OB 3 160 53.3 1 0	<u>Kickoffs</u> Griffin, Braden	No. Yards Avg TB OB 8 309 38.6 1 0
All-purpose Baldwin, Montae Ayers, Wyatt Brownlee, Ha. Hunnicut, Aiden	Run Rcv KR PR IR Total 167 22 0 0 0 189 31 48 63 0 0 142 17 96 0 0 0 113 0 0 9 0 0 9	All-purpose Ward, Terry Grigsby, Kaden Drewelow, Javin Curtis, Jared	Run Rcv KR PR IR Total 203 0 0 0 203 0 49 57 0 53 159 0 74 0 0 0 74 60 0 0 0 60

FUMBLES: Columbia Academy-Hunnicut, Aiden 2-1; Ayers, Wyatt 1-0. Nashville Christian-Ward, Terry



Totals

47

34 64.0

2.0-17

Defensive Statistics (Final) The Automated ScoreBook Columbia Academy vs Nashville Christian (Dec 5, 2024 at Chattanooga, TN)



 7 Gordon, Jackson 5 Adkins, James 2 Brownlee, Ha. 31 King, Dallas 33 Love, Nixon 40 Nash, Richard 8 Jackson, Ethan 22 Hickerson, Jax 10 Ballard, Jake 	2 2 1 4 2 3 2 1 0 1 1	6 5 7 0 4 1 2 4 3 0	5.0 4.5 4.5 4.0 4.0 3.5 3.0 3.0 1.5 1.0	1.5-6 0.5-3 - - - - - -	1.5-6 1.5-6 - - - 0.5-1 -	- 1 - - -	- 1-0 - - - -	- - - -	- 1 1 - - -	- - - -	- - - -
 2 Brownlee, Ha. 31 King, Dallas 33 Love, Nixon 40 Nash, Richard 8 Jackson, Ethan 22 Hickerson, Jax 10 Ballard, Jake 	1 4 2 3 2 1 0 1	7 0 4 1 2 4 3	4.5 4.0 4.0 3.5 3.0 3.0	- - - -	- - -	1 - - - -	1-0 - - - -	- - - -	•	- - - -	- - - -
31 King, Dallas 33 Love, Nixon 40 Nash, Richard 8 Jackson, Ethan 22 Hickerson, Jax 10 Ballard, Jake	4 2 3 2 1 0 1	0 4 1 2 4 3 0	4.0 4.0 3.5 3.0 3.0	- - - -		- - - -	- - - -	- - - -	1 - - -	-	- - -
33 Love, Nixon40 Nash, Richard8 Jackson, Ethan22 Hickerson, Jax10 Ballard, Jake	2 3 2 1 0 1	4 1 2 4 3 0	4.0 3.5 3.0 3.0 1.5	- - - -		- - - -	- - -	- - -	- - -	- - -	- -
40 Nash, Richard 8 Jackson, Ethan 22 Hickerson, Jax 10 Ballard, Jake	3 2 1 0 1 1	1 2 4 3 0	3.5 3.0 3.0 1.5	- - - -		- - -	- - -	- - -	- - -	-	-
8 Jackson, Ethan22 Hickerson, Jax10 Ballard, Jake	2 1 0 1 1	2 4 3 0	3.0 3.0 1.5	- - -	0.5-1 - -	-	-	-	-	-	-
22 Hickerson, Jax 10 Ballard, Jake	1 0 1 1	4 3 0	3.0 1.5		-	-	-	-	_		
10 Ballard, Jake	0 1 1	3	1.5	-	-					-	-
	1	0		-		-	-	-	-	-	1
/ II cci i o	1	_	1.0		0.5-1	-	-	-	1	-	-
6 Heffington, S.		Ω		-	-	-	-	-	-	-	-
71 Cepicky, Daniel	1	0	1.0	-	-	-	-	-	-	-	-
16 Helms, Jacob		0	1.0	-	-	-	-	-	-	-	-
O Ayers, Wyatt	0	1	0.5	-	-	-	-	-	-	-	-
14 Karkau, N.	0	1	0.5	-	-	-	-	-	-	-	-
15 Usherwood, J.	0	0	0.0	-	-	-	-	-	1	-	-
Totals	20	34	37.0	2.0-9	4.0-14	1	1-0	0-0	4	0	2
		Ast		Sacks-Yds	TFL-Yds	FF	FR-Yds	Int-Yds	BrUp	Blks	QBH
12 Andrews, Lawson	11	4	13.0	-	-	-	-	-	-	-	-
18 Travis, Landon	7	6	10.0	-	0.5-0	-	-	-	1	-	-
1 Morris, Jake	7	2	8.0	-	1.0-1	-	-	-	-	-	-
8 McClary, Colt	4	4	6.0	-	-	-	-	-	-	-	2
62 Drewry, Skylar	3	6	6.0	-	2.5-6	-	-	-	-	-	1
44 Perkins, Ryan	2	6	5.0	-	1.0-1	-	-	-	-	-	-
22 Hoskins, M.	3	2	4.0	1.0-8	1.0-8	-	-	-	-	-	-
4 Otero, Blair	2	2	3.0	-	-	-	-	1-0	-	-	-
53 Tidwell, Javon	2	1	2.5	-	-	-	-	-	-	-	-
3 Gibson, Keandre	2	0	2.0	-	-	-	-	-	1	-	-
81 Taylor, Brock	1	0	1.0	-	-	-	-	-	1	-	-
73 Harris, Kenneth	1	0	1.0	-	-	-	-	-	-	-	_
21 Holt, Bryson	1	0	1.0	-	-	-	-	-	-	-	-
67 Santas, Vasili	1	0	1.0	1.0-9	1.0-9	-	-	-	-	-	-
7 Grigsby, Kaden	0	1	0.5	-	-	-	-	2-53	-	-	-
23 Fuqua, Jaylen	0	0	0.0			-	1-0	-	_	-	-
81 Taylor, Brock 73 Harris, Kenneth 21 Holt, Bryson 67 Santas, Vasili	1 1 1	0 0 0	1.0 1.0 1.0 1.0	-	- - - - 1.0-9	- - -	- - - -	- - -	•	- - - -	- - - -

7.0-25

1-0

3-53



Drive Chart (By Team) (Final) The Automated ScoreBook Columbia Academy vs Nashville Christian (Dec 5, 2024 at Chattanooga, TN)



			Drive Started			Drive	Consumed		
Team	Qtr	Spot	Time	Obtained	Spot	Time	How lost	PI - Yds	TOP
COLACA	1st	C24	12:00	Kickoff	N36	08:59	Interception	8 - 40	3:01
COLACA		C38	04:31	Kickoff	N39	01:21	Interception	7 - 23	3:10
COLACA		C16	00:15	Punt	C21	10:10	Punt	5 - 5	2:05
COLACA	2nd	C48	09:42	Kickoff	NOO	05:53	*TOUCHDOWN	10 - 52	3:49.
COLACA		N25	05:22	Fumble	N10	02:36	Interception	6 - 15	2:46 .
COLACA		C36	01:00	Downs	NOO	00:04	*TOUCHDOWN	4 - 64	0:56.
COLACA	3rd	C30	06:34	Kickoff	N15	01:07	Downs	12 - 55	5:27 .
COLACA	4th	C28	11:13	Kickoff	N36	08:06	Downs	11 - 36	3:07
COLACA		C36	07:55	Kickoff	C45	07:49	Fumble	0 - 9	0:06
COLACA		C30	05:19	Kickoff	NOO	04:09	*TOUCHDOWN	5 - 70	1:10
COLACA		C20	03:04	Kickoff	C38	00:57	Downs	7 - 18	2:07

	1st	2nd	3rd	4th	1st	2nd	
Columbia Academy	Qtr	Qtr	Qtr	Qtr	Half	Half	Total
Time of possession	06:32	09:32	05:34	06:24	16:04	11:58	28:02
3rd down conversions	1-2	0-3	2-3	2-6	1-5	4-9	5-14
Average field position	C26	N47	C30	C26	C39	C27	C34
4th down conversions	0-0	1-2	0-1	1-3	1-2	1-4	2-6

	Drive Started				Driv	Consumed			
Team	Qtr	Spot	Time	Obtained	Spot	Time	How lost	PI - Yds	TOP
NCS	1st	N47	08:59	Interception	C00	04:37	*TOUCHDOWN	10 - 53	4:22 .
NCS		C42	01:21	Interception	C47	00:15	Punt	3 - (5)	1:06
NCS	2nd	C39	10:10	Punt	C00	09:53	*TOUCHDOWN	2 - 39	0:17
NCS		N28	05:29	Kickoff	N25	05:22	Fumble	1 - (3)	0:07
NCS		N20	02:36	Interception	C36	01:00	Downs	5 - 44	1:36
NCS		N49	00:00	Kickoff	N49	00:00	End of half	0 - 0	0:00
NCS	3rd	N20	11:57	Kickoff	C00	06:41	*TOUCHDOWN	12 - 80	5:16.
NCS		N15	01:07	Downs	C00	11:13	*TOUCHDOWN	5 - 85	1:54.
NCS	4th	N36	08:06	Downs	C00	07:49	*TOUCHDOWN	1 - 64	0:17
NCS		C45	07:49	Fumble	C00	05:19	*TOUCHDOWN	7 - 45	2:30 .
NCS		C45	04:04	Kickoff	C00	03:04	*TOUCHDOWN	3 - 45	1:00
NCS		C38	00:57	Downs	C48	00:00	End of half	2 - (10)	0:57

	1st	2nd	3rd	4th	1st	2nd	
Nashville Christian	Qtr	Qtr	Qtr	Qtr	Half	Half	Total
Time of possession	05:28	02:28	06:26	05:36	07:56	12:02	19:58
3rd down conversions	2-3	0-1	1-1	3-3	2-4	4-4	6-8
Average field position	C48	N39	N17	C48	N43	N40	N42
4th down conversions	0-0	0-1	0-0	0-0	0-1	0-0	0-1



Drive Chart (By Quarter) (Final) The Automated ScoreBook Columbia Academy vs Nashville Christian (Dec 5, 2024 at Chattanooga, TN)



Drive Started				Drive	Consum	ned			
Team	Qtr	Spot	Time	Obtained	Spot	Time	How lost	PI - Yds	TOP
COLACA	1st	C24	12:00	Kickoff	N36	08:59	Interception	8 - 40	3:01
NCS		N47	08:59	Interception	C00	04:37	*TOUCHDOWN	10 - 53	4:22 .
COLACA		C38	04:31	Kickoff	N39	01:21	Interception	7 - 23	3:10
NCS		C42	01:21	Interception	C47	00:15	Punt	3 - (5)	1:06
COLACA		C16	00:15	Punt	C21	10:10	Punt	5 - 5	2:05
NCS	2nd	C39	10:10	Punt	C00	09:53	*TOUCHDOWN	2 - 39	0:17
COLACA		C48	09:42	Kickoff	NOO	05:53	*TOUCHDOWN	10 - 52	3:49 .
NCS		N28	05:29	Kickoff	N25	05:22	Fumble	1 - (3)	0:07
COLACA		N25	05:22	Fumble	N10	02:36	Interception	6 - 15	2:46 .
NCS		N20	02:36	Interception	C36	01:00	Downs	5 - 44	1:36
COLACA		C36	01:00	Downs	NOO	00:04	*TOUCHDOWN	4 - 64	0:56 .
NCS		N49	00:00	Kickoff	N49	00:00	End of half	0 - 0	0:00
NCS	3rd	N20	11:57	Kickoff	C00	06:41	*TOUCHDOWN	12 - 80	5:16 .
COLACA		C30	06:34	Kickoff	N15	01:07	Downs	12 - 55	5:27 .
NCS		N15	01:07	Downs	C00	11:13	*TOUCHDOWN	5 - 85	1:54 .
COLACA	4th	C28	11:13	Kickoff	N36	08:06	Downs	11 - 36	3:07
NCS		N36	08:06	Downs	C00	07:49	*TOUCHDOWN	1 - 64	0:17
COLACA		C36	07:55	Kickoff	C45	07:49	Fumble	0 - 9	0:06
NCS		C45	07:49	Fumble	C00	05:19	*TOUCHDOWN	7 - 45	2:30 .
COLACA		C30	05:19	Kickoff	NOO	04:09	*TOUCHDOWN	5 - 70	1:10
NCS		C45	04:04	Kickoff	C00	03:04	*TOUCHDOWN	3 - 45	1:00
COLACA		C20	03:04	Kickoff	C38	00:57	Downs	7 - 18	2:07
NCS		C38	00:57	Downs	C48	00:00	End of half	2 - (10)	0:57



Play-by-Play Summary (1st quarter) Columbia Academy vs Nashville Christian (Dec 5, 2024 at Chattanooga, TN)



R1

R3

R1

X5

NCS wins toss, defers; CA to receive and defend West end zone

1-10 Colacad 40 NCS ball on NCS40.

Griffin, Braden kickoff 45 yards to the COLACAD15, Ayers, Wyatt return 9 yards to the COLACAD24.

- 1-10 Colacad 24 Nieves, S. rush for 5 yards to the COLACAD29 (Perkins, Ryan; Andrews, Lawson).
- 2-5 Colacad 29 Baldwin, Montae rush for 6 yards to the COLACAD35, 1ST DOWN COLACAD (Morris, Jake).
- 1-10 Colacad 35 Baldwin, Montae rush for 3 yards to the COLACAD38 (Drewry, Skylar).
- 2-7 Colacad 38 Nieves, S. rush for 5 yards to the COLACAD43 (Perkins, Ryan; Otero, Blair).
- 3-2 Colacad 43 PENALTY COLACAD false start 5 yards to the COLACAD38.
- 3-7 Colacad 38 Nieves, S. pass complete to Brownlee, Ha. for 11 yards to the COLACAD49, 1ST DOWN COLACAD P2 (Andrews, Lawson).
- 1-10 Colacad 49 Baldwin, Montae rush for 6 yards to the NCS45 (Tidwell, Javon).
- 2-4 NCS 45 Baldwin, Montae rush for 9 yards to the NCS36, 1ST DOWN COLACAD (Morris, Jake).
- 1-10 NCS 36 Nieves, S. pass intercepted by Grigsby, Kaden at the NCS22, Grigsby, Kaden return 25 yards to the NCS47 (Cepicky, Daniel).

8 plays, 40 yards, 3:01

NASHVILLE CHRISTIAN drive start at 08:59.

- 1-10 NCS 47 Ward, Terry rush for 5 yards to the COLACAD48 (Nash, Richard).
- 2-5 Colacad 48 Ward, Terry rush for 3 yards to the COLACAD45 (Brownlee, Ha.; Love, Nixon).
- 3-2 Colacad 45 Ward, Terry rush for 6 yards to the COLACAD39, 1ST DOWN NCS (Jackson, Ethan).
- 1-10 Colacad 39 Curtis, Jared pass incomplete to Drewelow, Javin.
- 2-10 Colacad 39 Curtis, Jared pass complete to Drewelow, Javin for 7 yards to the COLACAD32 (Brownlee, Ha.; Adkins, James).
- 3-3 Colacad 32 Curtis, Jared pass complete to Grigsby, Kaden for 5 yards to the COLACAD27, 1ST DOWN NCS, P2 out-of-bounds (King, Dallas).
- 1-10 Colacad 27 PENALTY COLACAD encroachment 5 yards to the COLACAD22.
- 1-5 Colacad 22 Curtis, Jared pass incomplete to Drewelow, Javin.
- 2-5 Colacad 22 Ward, Terry rush for 5 yards to the COLACAD17, 1ST DOWN NCS (Brownlee, Ha.; Adkins, R3 James), PENALTY COLACAD face mask 8 yards to the COLACAD9.
- 1-2 Colacad 09 1st and 9.
- 1-G Colacad 09 PENALTY COLACAD encroachment 5 yards to the COLACAD4.
- 1-G Colacad 04 Ward, Terry rush for loss of 2 yards to the COLACAD6 (Nash, Richard; Ballard, Jake).
- 2-G Colacad 06 Curtis, Jared rush for 6 yards to the COLACADO, TOUCHDOWN, clock 04:37.
- 1-G Colacad 03 Griffin, Braden kick attempt failed.

Nashville Christian 6, Columbia Academy 0

1-G NCS 40 PENALTY NCS unsportsmanlike conduct (Curtis, Jared) 15 yards to the NCS25.

10 plays, 53 yards, 4:28

Griffin, Braden kickoff 45 yards to the COLACAD30, Ayers, Wyatt return 0 yards to the COLACAD30, fumble by Ayers, Wyatt recovered by COLACAD Ayers, Wyatt at COLACAD38.

COLUMBIA ACADEMY drive start at 04:31, COLACAD ball on COLACAD38.

- 1-10 Colacad 38 Baldwin, Montae rush for 6 yards to the COLACAD44 (Andrews, Lawson).
- 2-4 Colacad 44 Ayers, Wyatt rush for 11 yards to the NCS45, 1ST DOWN COLACAD (Gibson, Keandre). R4
- 1-10 NCS 45 Brownlee, Ha. rush for 3 yards to the NCS42 (Andrews, Lawson).
- 2-7 NCS 42 Baldwin, Montae rush for 2 yards to the NCS40 (Travis, Landon; Morris, Jake).
- 3-5 NCS 40 PENALTY NCS encroachment 5 yards to the NCS35, 1ST DOWN COLACAD.
- 1-10 NCS 35 Brownlee, Ha. rush for loss of 3 yards to the NCS38 (Drewry, Skylar).
- 1-10 NCS 35 Browniee, Ha. Tush for loss of 3 yards to the NCS38 (Drewry, Sk
- 2-13 NCS 38 Nieves, S. rush for loss of 1 yard to the NCS39 (Morris, Jake).
- 3-14 NCS 39 Nieves, S. pass intercepted by Grigsby, Kaden at the NCS30, Grigsby, Kaden return 28 yards to the COLACAD42 (Heffington, S.).

7 plays, 23 yards, 3:10

NASHVILLE CHRISTIAN drive start at 01:21.

- 1-10 Colacad 42 Curtis, Jared pass incomplete to Drewelow, Javin.
- 2-10 Colacad 42 Curtis, Jared pass incomplete to Crampton, Zane (Brownlee, Ha.).
- 3-10 Colacad 42 Curtis, Jared sacked for loss of 5 yards to the COLACAD47 (Adkins, James; Gordon, Jackson).
- 4-15 Colacad 47 Curtis, Jared punt 31 yards to the COLACAD16, downed.

3 plays, minus 5 yards, 1:06

COLUMBIA ACADEMY drive start at 00:15.

1-10 Colacad 16 Ayers, Wyatt rush for 9 yards to the COLACAD25 (Harris, Kenneth).

END OF 1st QUARTER: Nashville Christian 6, Columbia Academy 0

		Time		1st D	owns	5	Conver	sions			
Quarter Summary	Score	Poss	R	Р	Χ	Т	3rd	4th	Rushing	Passing	Penalties
Columbia Academy	0	06:26	3	1	1	5	1-2	0-0	13-61	1-3-2-11	4-23
Nashville Christian	6	05:34	2	1	0	3	2-3	0-0	7-18	2-6-0-12	2-20



Quickie Statistics (1st quarter) Columbia Academy vs Nashville Christian (Dec 5, 2024 at Chattanooga, TN)



	COLACAD	NCS
Score	0	6
FIRST DOWNS	5	3
RUSHES-YARDS (NET)	13-61	7-18
PASSING YDS (NET)	11	12
Passes Att-Comp-Int	3-1-2	6-2-0
TOTAL OFFENSE PLAYS-YARDS	16-72	13-30
Fumble Returns-Yards	0-0	0-0
Punt Returns-Yards	0-0	0-0
Kickoff Returns-Yards	2-17	0-0
Interception Returns-Yards	0-0	2-53
Punts (Number-Avg)	0-0.0	1-31.0
Fumbles-Lost	1-0	0-0
Penalties-Yards	4-23	2-20
Possession Time	06:26	05:34
Third-Down Conversions	1 of 2	2 of 3
Fourth-Down Conversions	0 of 0	0 of 0

Columbia Acad	lemy	Nashville Chris	tian	
Rushing Baldwin, Montae	No. Gain Loss Net TD Lg Avg 6 32 0 32 0 9 5.3	Rushing Ward, Terry	No. Gain Loss Net TD 5 19 2 17 0	Lg Avg 6 3.4
Ayers, Wyatt Nieves, S.	2 20 0 20 0 11 10.0 3 10 1 9 0 5 3.0	Curtis, Jared	2 6 5 1 1	6 0.5
Brownlee, Ha.	2 3 3 0 0 3 0.0			
Passing	C-A-I Yds TD Long Sack	Passing	C-A-I Yds TD Loi	ng Sack
Nieves, S.	1-3-2 11 0 11 0	Curtis, Jared	2-6-0 12 0	/ 1
Receiving	No. Yards TD Long	Receiving	No. Yards TD Long	•
Brownlee, Ha.	1 11 0 11	Drewelow, Javin Grigsby, Kaden	1 7 0 7 1 5 0 5	
		3. igazy, madaii	-	
Punting	No. Yds Avg Long In20 TB	<u>Punting</u> Curtis, Jared	No. Yds Avg Long I 1 31 31.0 31	n20 TB 1 0
		Curtis, Jareu	1 31 31.0 31	1 0
Punt Returns	No. Yards TD Long	Punt Returns	No. Yards TD Long	
Kick Returns	No. Yards TD Long	Kick Returns	No. Yards TD Long	
Ayers, Wyatt	2 17 0 9			
Tackles	UA-A Total Sacks TFL	Tackles	UA-A Total Sacks	TFL
Nash, Richard	1-1 1.5 0.0 0.5	Andrews, Lawson	3-1 3.5 0.0	0.0
Brownlee, Ha.	0-3 1.5 0.0 0.0	Morris, Jake	3-1 3.5 0.0	1.0
Adkins, James	0-3 1.5 0.5 0.5	Drewry, Skylar	2-0 2.0 0.0	1.0
Heffington, S.	1-0 1.0 0.0 0.0	Tidwell, Javon	1-0 1.0 0.0	0.0
Qtr Time	Scoring Play			V-H
1st 04:37	NCS - Curtis, Jared 6 yd run (Griffin, Br	aden kick failed), 10	-53 4:28	0 - 6



Play-by-Play Summary (2nd quarter) Columbia Academy vs Nashville Christian (Dec 5, 2024 at Chattanooga, TN)



		~
2-1 Colacad 25 2-1 Colacad 25 2-1 Colacad 25 1-10 Colacad 31 2-11 Colacad 30 2-26 Colacad 15 3-20 Colacad 21	Timeout Nashville Christian, clock 12:00. Brownlee, Ha. rush for 6 yards to the COLACAD31, 1ST DOWN COLACAD (McClary, Colt). Ayers, Wyatt rush for loss of 1 yard to the COLACAD30 (Drewry, Skylar; Perkins, Ryan). PENALTY COLACAD personal foul (Cepicky, Daniel) 15 yards to the COLACAD15. Ayers, Wyatt rush for 6 yards to the COLACAD21 (Morris, Jake).	R6
4-20 Colacad 21		
. 20 00.0000 2.	5 plays, 5 yards, 2:05	
NASHVILLE CHOIS	STI AN drive start at 10:10.	
	d 39 Ward, Terry rush for 4 yards to the COLACAD35 (Brownlee, Ha.).	
		D4
2-6 Colaca	d 35 Curtis, Jared pass complete to Drewelow, Javin for 35 yards to the COLACADO, 1ST DOWN	P4
1.0.0-1	NCS, TOUCHDOWN, clock 09:53.	
1-G Colaca		
100	off-setting, PENALTY COLACAD face mask off-setting, NO PLAY.	
1-G Colaca		
	Nashville Christian 14, Columbia Academy 0	
	2 plays, 39 yards, 0:28	
	Griffin, Braden kickoff 49 yards to the COLACAD11, Ayers, Wyatt return 37 yards to the	
	COLACAD48 (Otero, Blair).	
	MY drive start at 09:42.	
	PENALTY COLACAD false start 5 yards to the COLACAD43.	
1-15 Colacad 43		
2-2 NCS 44	Baldwin, Montae rush for 3 yards to the NCS41, 1ST DOWN COLACAD (McClary, Colt; Drewry,	R7
	Skylar).	
1-10 NCS 41	Baldwin, Montae rush for 3 yards to the NCS38 (Andrews, Lawson).	
2-7 NCS 38	Baldwin, Montae rush for no gain to the NCS38 (Tidwell, Javon; Morris, Jake).	
3-7 NCS 38	Nash, Richard rush for no gain to the NCS38 (Travis, Landon).	
4-7 NCS 38	Timeout Columbia Academy, clock 07:29.	
4-7 NCS 38	Nieves, S. pass complete to Baldwin, Montae for 22 yards to the NCS16, 1ST DOWN COLACAD	P8
	(Morris, Jake).	
1-10 NCS 16	Baldwin, Montae rush for 7 yards to the NCS9 (Andrews, Lawson).	
2-3 NCS 09	Baldwin, Montae rush for 7 yards to the NCS2, 1ST DOWN COLACAD (Andrews, Lawson).	R9
1-G NCS 02	Baldwin, Montae rush for 1 yard to the NCS1 (Travis, Landon).	
2-G NCS 01	Timeout Columbia Academy, clock 05:58.	
2-G NCS 01	Brownlee, Ha. rush for 1 yard to the NCSO, TOUCHDOWN, clock 05:53.	
1-G NCS 03	Usherwood, J. kick attempt good.	
	Nashville Christian 14, Columbia Academy 7	
	10 plays, 52 yards, 4:13	
	Usherwood, J. kickoff 54 yards to the NCS6, Grigsby, Kaden return 22 yards to the NCS28	
	(Hickerson, Jax; Karkau, N.).	
NASHVILLE CHRIS	STIAN drive start at 05:29.	
1-10 NCS 28	8 Ward, Terry rush for loss of 3 yards to the NCS25, fumble forced by Adkins, James, fumble	
	by Ward, Terry recovered by COLACAD Adkins, James at NCS25.	
	1 play, minus 3 yards, 0:07	
COLUMBIA ACADE	MY drive start at 05:22.	
1-10 NCS 25	Baldwin, Montae rush for 5 yards to the NCS20 (Perkins, Ryan; Andrews, Lawson).	
2-5 NCS 20	Brownlee, Ha. rush for 10 yards to the NCS10, 1ST DOWN COLACAD (Gibson, Keandre).	R10
1-G NCS 10	Baldwin, Montae rush for 5 yards to the NCS5 (Morris, Jake).	
2-G NCS 05	Baldwin, Montae rush for no gain to the NCS5 (Travis, Landon).	
3-G NCS 05	PENALTY COLACAD false start 5 yards to the NCS10.	
3-G NCS 10	Baldwin, Montae rush for no gain to the NCS10 (Drewry, Skylar; Travis, Landon).	
4-G NCS 10	Nieves, S. pass intercepted by Otero, Blair at the NCSO, Otero, Blair return 0 yards to	
	the NCSO, touchback.	
	6 plays, 15 yards, 2:46	
	STIAN drive start at 02:36.	
1-10 NCS 20	Curtis, Jared pass complete to Grigsby, Kaden for 44 yards to the COLACAD36, 1ST DOWN NCS	S P5
	(Jackson, Ethan).	
1-10 Colaca		
2-6 Colaca		
3-6 Colaca		
4-10 Colaca		
	Jax, QB hurry by Gordon, Jackson.	
0011184514 404==	5 plays, 44 yards, 1:36	
	MY drive start at 01:00.	
	Baldwin, Montae rush for 4 yards to the COLACAD40.	D44
2-6 Colacad 40	Nieves, S. pass complete to Ayers, Wyatt for 48 yards to the NCS12, 1ST DOWN COLACAD (Andrews, Lawson).	P11
	(ALIGI CWS, EGWSUIT).	

Baldwin, Montae rush for no gain to the NCS12 (McClary, Colt; Travis, Landon).

(Andrews, Lawson).

1-10 NCS 12



Play-by-Play Summary (2nd quarter) Columbia Academy vs Nashville Christian (Dec 5, 2024 at Chattanooga, TN)



2-10	NCS 12	Nieves, S. pass incomplete to Brownlee, Ha. (Gibson, Keandre), PENALTY NCS pass interference 6 yards to the NCS6, NO PLAY.	
2-4	NCS 06	Nieves, S. rush for loss of 5 yards to the NCS11, fumble by Nieves, S. recovered by COLACAD Nieves, S. at NCS12, PENALTY COLACAD illegal formation 5 yards to the NCS11, NO PLAY.	
2-9	NCS 11	Timeout Nashville Christian, clock 00:08.	
2-9	NCS 11	Nieves, S. pass complete to Brownlee, Ha. for 11 yards to the NCSO, 1ST DOWN COLACAD, TOUCHDOWN, clock 00:04.	P12
1_G	NCS 03	Usherwood I kick attempt good	

kick attempt good.

Nashville Christian 14, Columbia Academy 14

4 plays, 64 yards, 1:00
Usherwood, J. kickoff 46 yards to the NCS14, Grigsby, Kaden return 35 yards to the NCS49 (Helms, Jacob).

NASHVILLE CHRISTIAN drive start at 00:00.

End of half, clock 00:00

END OF 2nd QUARTER: Nashville Christian 14, Columbia Academy 14

		Time		1st D	owns	3	Convers	ions			
Quarter Summary	Score	Poss	R	Р	X	T	3rd	4th	Rushing	Passing	Penalties
Columbia Academy	14	09:49	4	3	0	7	0-3	1-2	19-70	3-5-1-81	4-30
Nashville Christian	8	02:11	0	2	0	2	0-1	0-1	4-1	2-4-0-79	1-6



Quickie Statistics (Halftime) Columbia Academy vs Nashville Christian (Dec 5, 2024 at Chattanooga, TN)



	COLACAD	NCS
Score	14	14
FIRST DOWNS	12	5
RUSHES-YARDS (NET)	32-131	11-19
PASSING YDS (NET)	92	91
Passes Att-Comp-Int	8-4-3	10-4-0
TOTAL OFFENSE PLAYS-YARDS	40-223	21-110
Fumble Returns-Yards	0-0	0-0
Punt Returns-Yards	0-0	0-0
Kickoff Returns-Yards	3-54	2-57
Interception Returns-Yards	0-0	3-53
Punts (Number-Avg)	1-18.0	1-31.0
Fumbles-Lost	1-0	1-1
Penalties-Yards	8-53	3-26
Possession Time	16:15	07:45
Third-Down Conversions	1 of 5	2 of 4
Fourth-Down Conversions	1 of 2	0 of 1

0 - 1	1- 1 -	A I	
Colum	bia	Academy	/

Nashville Christian

Columbia Acac	lettiy	Mashville Chilist	.iaii	
Rushing Baldwin, Montae Ayers, Wyatt Brownlee, Ha. Nieves, S.	No. Gain Loss Net TD Lg Avg 19 80 0 80 0 13 4.2 4 26 1 25 0 11 6.2 5 20 3 17 1 10 3.4 3 10 1 9 0 5 3.0	Rushing Ward, Terry Curtis, Jared	No. Gain Loss Net TE 7 23 5 18 0 4 10 9 1 1	0 6 2.6
Passing Nieves, S. Ayers, Wyatt	C-A-I Yds TD Long Sack 4-7-3 92 1 48 0 0-1-0 0 0 0 0	Passing Curtis, Jared	C-A-I Yds TD L 4-10-0 91 1	ong Sack 44 2
Receiving Brownlee, Ha. Ayers, Wyatt Baldwin, Montae	No. Yards TD Long 2 22 1 11 1 48 0 48 1 22 0 22	Receiving Grigsby, Kaden Drewelow, Javin		1 <u>q</u> 14 35
Punting Usherwood, J.	No. Yds Avg Long In20 TB 1 18 18.0 18 0 0	<u>Punting</u> Curtis, Jared	No. Yds Avg Long 1 31 31.0 31	In20 TB 1 0
Punt Returns	No. Yards TD Long	Punt Returns	No. Yards TD Lon	<u>g</u>
Kick Returns Ayers, Wyatt	No. Yards TD Long 3 54 0 37	Kick Returns Grigsby, Kaden	No. Yards TD Lon 2 57 0 3	<u>g</u> 5
Tackles	UA-A Total Sacks TFL	Tackles	UA-A Total Sacks	TFL
Nash, Richard	2-1 2.5 0.0 0.5	Andrews, Lawson	8-2 9.0 0.0	0.0
Brownlee, Ha.	1-3 2.5 0.0 0.0	Morris, Jake	6-2 7.0 0.0	1.0
Adkins, James	1-3 2.5 0.5 1.5	Travis, Landon	3-3 4.5 0.0	0.0
Jackson, Ethan	2-0 2.0 0.0 0.0	Drewry, Skylar	2-3 3.5 0.0	1.5
Otr Time	Scoring Play			V-H
1st 04:37	NCS - Curtis, Jared 6 yd run (Griffin, Br			0 - 6
2nd 09:53	NCS - Drewelow, Javin 35 yd pass from Curtis, Jared (0 - 14
05:53	COLACAD - Brownlee, Ha. 1 yd run (Usl			7 - 14
00:04	COLACAD - Brownlee, Ha. 11 yd pass from Nieves, S.	(USHERWOOD, J. KICK), 4-64 T	:00	14 - 14



Play-by-Play Summary (3rd quarter) Columbia Academy vs Nashville Christian (Dec 5, 2024 at Chattanooga, TN)



Start of 3rd quarter, clock 12:00, COLACAD ball on COLACAD40.

NASHVILLE	CHRISTIAN	I drive start	at 11.57

		diffe start at 11.57.	
	NCS 20	Curtis, Jared pass complete to Crampton, Zane for 4 yards to the NCS24.	
2-6	NCS 24	Curtis, Jared rush for 12 yards to the NCS36, 1ST DOWN NCS (Gordon, Jackson; Jackson,	R6
		Ethan).	
1-10	NCS 36	Curtis, Jared rush for 10 yards to the NCS46, 1ST DOWN NCS (Adkins, James).	R7
1-10	NCS 46	Ward, Terry rush for 5 yards to the COLACAD49 (Nash, Richard).	
2-5	Colacad 49	Ward, Terry rush for 2 yards to the COLACAD47 (King, Dallas).	
3-3	Colacad 47	Ward, Terry rush for 5 yards to the COLACAD42, 1ST DOWN NCS (Ballard, Jake; Hickerson,	R8
		Jax).	
1-10	Colacad 42	Curtis, Jared pass complete to Drewelow, Javin for 7 yards to the COLACAD35 (King,	
		Dallas).	
2-3	Colacad 35	Curtis, Jared rush for 13 yards to the COLACAD22, 1ST DOWN NCS (Brownlee, Ha.; Love,	R9
		Nixon).	
		Curtis, Jared rush for 7 yards to the COLACAD15 (Gordon, Jackson).	
2-3	Colacad 15	Haywood, Brock rush for 4 yards to the COLACAD11, 1ST DOWN NCS (Gordon, Jackson; Ballard,	R10
		Jake), PENALTY COLACAD face mask 5 yards to the COLACAD6.	
	Colacad 06	1st and 6.	
	Colacad 06	Curtis, Jared rush for 3 yards to the COLACAD3 (Love, Nixon).	
2-G	Colacad 03	Curtis, Jared rush for 3 yards to the COLACADO, TOUCHDOWN, clock 06:41.	
1-G	Colacad 03	PENALTY NCS encroachment 2 yards to the COLACAD1.	
	Colacad 01	PENALTY COLACAD encroachment 0 yards to the COLACAD1.	
1-G	Colacad 01	PENALTY NCS delay of game 5 yards to the COLACAD6.	
 1-G	Colacad 06	Griffin, Braden kick attempt failed.	
		Nashville Christian 20, Columbia Academy 14	

12 plays, 80 yards, 5:23

Griffin, Braden kickoff 39 yards to the COLACAD21, Ayers, Wyatt return 9 yards to the COLACAD30 (Travis, Landon).

COLUMBIA ACADEMY drive start at 06:34.

1-10 Colacad 30 Baldwin, Montae rush for loss of 1 yard to the COLACAD29 (Drewry, Skylar; Travis, Lando

- 2-11 Colacad 29 Baldwin, Montae rush for 10 yards to the COLACAD39 (McClary, Colt).
- 3-1 Colacad 39 Baldwin, Montae rush for 2 yards to the COLACAD41, 1ST DOWN COLACAD (Drewry, Skylar). R13
- 1-10 Colacad 41 Ayers, Wyatt rush for 1 yard to the COLACAD42 (Travis, Landon; Hoskins, M.).
- 2-9 Colacad 42 Baldwin, Montae rush for 12 yards to the NCS46, 1ST DOWN COLACAD (Andrews, Lawson). R14
- 1-10 NCS 46 Baldwin, Montae rush for 4 yards to the NCS42 (Perkins, Ryan).
- 2-6 NCS 42 Ayers, Wyatt rush for 1 yard to the NCS41 (Andrews, Lawson).
- 3-5 NCS 41 Nieves, S. pass complete to Brownlee, Ha. for 17 yards to the NCS24, 1ST DOWN COLACAD P15 (Grigsby, Kaden; Otero, Blair).
- 1-10 NCS 24 Baldwin, Montae rush for 1 yard to the NCS23 (Perkins, Ryan; McClary, Colt).
- 2-9 NCS 23 Nieves, S. rush for 5 yards to the NCS18 (Tidwell, Javon).
- 3-4 NCS 18 Baldwin, Montae rush for 2 yards to the NCS16 (Perkins, Ryan).
- 4-2 NCS 16 Baldwin, Montae rush for 1 yard to the NCS15 (Andrews, Lawson; McClary, Colt).

 12 plays, 55 yards, 5:27

NASHVILLE CHRISTIAN drive start at 01:07.

1-10 NCS 15	Ward, Terry rush for 10 yards to the	ne NCS25, 1ST DOWN NCS (Brownlee, Ha.; Jackson, Etha	an). R11
-------------	--------------------------------------	--	----------

1-10 NCS 25 Ward, Terry rush for 67 yards to the COLACAD8, 1ST DOWN NCS (Ayers, Wyatt; Brownlee, Ha.). R12

1-G Colacad 08 Ward, Terry rush for 6 yards to the COLACAD2 (Gordon, Jackson; Hickerson, Jax).

2-G Colacad 02 PENALTY NCS false start 5 yards to the COLACAD7.

END OF 3rd QUARTER: Nashville Christian 20, Columbia Academy 14

		Time		1st D	owns	S	Conve	rsions			
Quarter Summary	Score	Poss	R	Р	Χ	Т	3rd	4th	Rushing	Passing	Penalties
Columbia Academy	0	05:27	2	1	0	3	2-3	0-1	11-38	1-1-0-17	2-5
Nashville Christian	6	06:30	7	0	0	7	1-1	0-0	13-147	2-2-0-11	3-12



Quickie Statistics (3rd quarter) Columbia Academy vs Nashville Christian (Dec 5, 2024 at Chattanooga, TN)



	COLACAD	NCS
Score	14	20
FIRST DOWNS	15	12
RUSHES-YARDS (NET)	43-169	24-166
PASSING YDS (NET)	109	102
Passes Att-Comp-Int	9-5-3	12-6-0
TOTAL OFFENSE PLAYS-YARDS	52-278	36-268
Fumble Returns-Yards	0-0	0-0
Punt Returns-Yards	0-0	0-0
Kickoff Returns-Yards	4-63	2-57
Interception Returns-Yards	0-0	3-53
Punts (Number-Avg)	1-18.0	1-31.0
Fumbles-Lost	1-0	1-1
Penalties-Yards	10-58	6-38
Possession Time	21:42	14:15
Third-Down Conversions	3 of 8	3 of 5
Fourth-Down Conversions	1 of 3	0 of 1

Columi	hia .	Acad	emv

Rushing Baldwin, Montae No. Gain Loss Net TD Lg Avg 4.1 Ayers, Wyatt Brownlee, Ha. 0 11 4.5 3.4 Nieves, S. 3.5

Passing	C-A-I	Yds	TD	Long	Sack
Nieves, S.	5-8-3	109	1	48	0
Ayers, Wyatt	0-1-0	0	0	0	0

Receiving	No.	Yards	TD	Long
Brownlee, Ha.	3	39	1	17
Ayers, Wyatt	1	48	0	48
Baldwin, Montae	1	22	0	22

Punting	No.	Yds	Avg	Long	In20	ТВ
Usherwood, J.	1	18	18.0	18	0	0

Punt Returns	No.	Yards	TD	Long
Kick Poturns	No	Vardo	TD	Long
Kick Returns	No.	Yards	TD	Long

UA-A	Total	Sacks	TFL
2-4	4.0	1.5	1.5
1-6	4.0	0.0	0.0
3-1	3.5	0.0	0.5
2-3	3.5	0.5	1.5
	2-4 1-6 3-1	2-4 4.0 1-6 4.0 3-1 3.5	2-4 4.0 1.5 1-6 4.0 0.0 3-1 3.5 0.0

Nashville Christian

Rushing	No.	Gain	Loss	Net	TD	Lg	Avg
Ward, Terry	13	118	5	113	0	67	8.7
Curtis, Jared	10	58	9	49	2	13	4.9
Haywood, Brock	1	4	0	4	0	4	4.0

Passing	C-A-I	Yds	TD	Long	Sack
Curtis, Jared	6-12-0	102	1	44	2

Receiving	No.	Yards	TD	Long
Drewelow, Javin	3	49	1	35
Grigsby, Kaden	2	49	0	44
Crampton, Zane	1	4	0	4

Punting	No.	Yds	Avg	Long	In20	ТВ
Curtis Jared	1	31	31.0	31	1	

Punt Returns	NO.	yaras	וט	Long
Kick Returns	No.	Yards	TD	Long
Grigsby, Kaden	2	57	0	35

Tackles	UA-A	Total	Sacks	TFL
Andrews, Lawson	10-3	11.5	0.0	0.0
Morris, Jake	6-2	7.0	0.0	1.0
Travis, Landon	4-5	6.5	0.0	0.5
Drewry, Skylar	3-4	5.0	0.0	2.0

Qtr	Time	Scoring Play	V-H
1st	04:37	NCS - Curtis, Jared 6 yd run (Griffin, Braden kick failed), 10-53 4:28	0 - 6
2nd	09:53	NCS - Drewelow, Javin 35 yd pass from Curtis, Jared (Browning, Pryor rush), 2-39 0:28	0 - 14
	05:53	COLACAD - Brownlee, Ha. 1 yd run (Usherwood, J. kick), 10-52 4:13	7 - 14
	00:04	COLACAD - Brownlee, Ha. 11 yd pass from Nieves, S. (Usherwood, J. kick), 4-64 1:00	14 - 14
3rd	06:41	NCS - Curtis, Jared 3 yd run (Griffin, Braden kick failed), 12-80 5:23	14 - 20



NCS 40

Play-by-Play Summary (4th quarter) Columbia Academy vs Nashville Christian (Dec 5, 2024 at Chattanooga, TN)



2-G Colacad 07 Start of 4th quarter, clock 12:00.	
2-G Colacad 07 Curtis, Jared rush for 6 yards to the COLACAD1 (Love, Nixon).	
3-G Colacad 01 Curtis, Jared rush for 1 yard to the COLACADO, TOUCHDOWN, clock 11:13. 1-G Colacad 03 Curtis, Jared pass attempt to Crampton, Zane good.	
Nashville Christian 28, Columbia Academy 14	
5 plays, 85 yards, 1:54	
Griffin, Braden kickoff 32 yards to the COLACAD28, fair catch by Hunnicut, Aiden. COLUMBIA ACADEMY drive start at 11:13.	
1-10 Colacad 28 Nieves, S. pass complete to Jackson, Ethan for 8 yards to the COLACAD36 (Hoskins, M.).	
2-2 Colacad 36 Baldwin, Montae rush for loss of 2 yards to the COLACAD34 (Perkins, Ryan; Drewry, Skylar).	
 3-4 Colacad 34 Nieves, S. pass incomplete to Brownlee, Ha., QB hurry by McClary, Colt. 4-4 Colacad 34 Nieves, S. pass complete to Brownlee, Ha. for 8 yards to the COLACAD42, 1ST DOWN COLACAD 	P16
(Otero, Blair).	1 10
1-10 Colacad 42 Baldwin, Montae rush for 2 yards to the COLACAD44 (Travis, Landon).	
2-8 Colacad 44 Nieves, S. pass complete to Jackson, Ethan for 1 yard to the COLACAD45 (Morris, Jake).	
 3-7 Colacad 45 Baldwin, Montae rush for 1 yard to the COLACAD46 (Travis, Landon; Hoskins, M.). 4-6 Colacad 46 Nieves, S. pass incomplete to Brownlee, Ha. (Gibson, Keandre), PENALTY NCS pass 	X17
interference 15 yards to the NCS39, 1ST DOWN COLACAD, NO PLAY.	X17
1-10 NCS 39 Baldwin, Montae rush for 3 yards to the NCS36 (McClary, Colt).	
2-7 NCS 36 Nieves, S. pass incomplete to Ayers, Wyatt (Gibson, Keandre).	
3-7 NCS 36 Nieves, S. pass incomplete to Brownlee, Ha. (Travis, Landon).	
4-7 NCS 36 Timeout Nashville Christian, clock 08:15.4-7 NCS 36 Nieves, S. pass incomplete to Ayers, Wyatt.	
11 plays, 36 yards, 3:07	
NASHVILLE CHRISTIAN drive start at 08:06.	
1-10 NCS 36 Ward, Terry rush for 64 yards to the COLACADO, 1ST DOWN NCS, TOUCHDOWN, clock 07:55.	R13
1-G Colacad 03 Griffin, Braden kick attempt good. Nashville Christian 35, Columbia Academy 14	
1 play, 64 yards, 0:11	
Griffin, Braden kickoff 24 yards to the COLACAD36, Hunnicut, Aiden return 0 yards to the	
COLACAD36, fumble by Hunnicut, Aiden recovered by NCS Fuqua, Jaylen at COLACAD45.	
NASHVILLE CHRISTIAN drive start at 07:49.	
1-10 Colacad 45 Curtis, Jared pass incomplete to Crampton, Zane (Adkins, James).2-10 Colacad 45 Ward, Terry rush for 2 yards to the COLACAD43 (Hickerson, Jax).	
3-8 Colacad 43 Curtis, Jared pass complete to Drewelow, Javin for 25 yards to the COLACAD18, 1ST DOWN	P14
NCS (King, Dallas).	
1-10 Colacad 18 Haywood, Brock rush for 4 yards to the COLACAD14 (Brownlee, Ha.; Adkins, James).	
2-6 Colacad 14 Curtis, Jared pass incomplete to Holt, Bryson.3-6 Colacad 14 Ward, Terry rush for 10 yards to the COLACAD4, 1ST DOWN NCS (Hickerson, Jax; Love, Nixon).	R15
1-G Colacad 04 Curtis, Jared rush for 4 yards to the COLACADO, TOUCHDOWN, clock 05:19.	KIS
1-G Colacad 03 Griffin, Braden kick attempt good.	
Nashville Christian 42, Columbia Academy 14	
7 plays, 45 yards, 2:30	
Griffin, Braden kickoff 30 yards to the COLACAD30, Hunnicut, Aiden return 0 yards to the COLACAD30, fumble by Hunnicut, Aiden recovered by COLACAD Ayers, Wyatt at COLACAD30.	
COLUMBIA ACADEMY drive start at 05:19. 1-10 Colacad 30 Baldwin, Montae rush for 23 yards to the NCS47, 1ST DOWN COLACAD (McClary, Colt).	R18
1-10 NCS 47 Baldwin, Montae rush for 6 yards to the NCS41 (Andrews, Lawson).	KIO
2-4 NCS 41 Nieves, S. pass incomplete to Brownlee, Ha., QB hurry by Drewry, Skylar.	
3-4 NCS 41 Baldwin, Montae rush for 17 yards to the NCS24, 1ST DOWN COLACAD (Taylor, Brock).	R19
1-10 NCS 24 Nieves, S. pass complete to Brownlee, Ha. for 24 yards to the NCSO, 1ST DOWN COLACAD, TOUCHDOWN, clock 04:09.	P20
1-G NCS 03 Usherwood, J. kick attempt good.	
Nashville Christian 42, Columbia Academy 21	
1-G Colacad 40 PENALTY COLACAD encroachment 5 yards to the COLACAD35.	
5 plays, 70 yards, 1:15	
Usherwood, J. kickoff 10 yards to the COLACAD45, on-side kick, recovered by NCS Travis, Landon on COLACAD45.	
NASHVILLE CHRISTIAN drive start at 04:04.	
1-10 Colacad 45 Ward, Terry rush for 13 yards to the COLACAD32, 1ST DOWN NCS (Gordon, Jackson; Adkins,	R16
James).	
1-10 Colacad 32 Ward, Terry rush for 1 yard to the COLACAD31 (Love, Nixon; Gordon, Jackson).2-9 Colacad 31 Timeout Columbia Academy, clock 03:10.	
2-9 Colacad 31 Timeout Columbia Academy, clock 03: 10. 2-9 Colacad 31 Curtis, Jared pass complete to Crampton, Zane for 31 yards to the COLACADO, 1ST DOWN NCS,	P17
TOUCHDOWN, clock 03:04.	
1-G Colacad 03 PENALTY COLACAD IS 2 yards to the COLACAD1.	
1-G Colacad 01 Griffin, Braden kick attempt good.	

Nashville Christian 49, Columbia Academy 21

PENALTY COLACAD face mask 15 yards to the COLACAD45.



Play-by-Play Summary (4th quarter) Columbia Academy vs Nashville Christian (Dec 5, 2024 at Chattanooga, TN)



3 plays, 45 yards, 1:00

Griffin, Braden kickoff 45 yards to the COLACADO, touchback.

COLUMBIA ACADEMY drive start at 03:04.

1-10 Colacad 20 Baldwin, Montae rush for 2 yards to the COLACAD22 (Travis, Landon).

2-8 Colacad 22 Baldwin, Montae rush for 1 yard to the COLACAD23 (Travis, Landon).

3-7 Colacad 23 Nieves, S. pass complete to Brownlee, Ha. for 25 yards to the COLACAD48, 1ST DOWN COLACAD P21 (Holt, Bryson).

1-10 Colacad 48 Baldwin, Montae rush for 3 yards to the NCS49 (Andrews, Lawson; Drewry, Skylar).

2-7 NCS 49 Nieves, S. sacked for loss of 9 yards to the COLACAD42 (Santas, Vasili).

3-16 Colacad 42 Nieves, S. sacked for loss of 8 yards to the COLACAD34 (Hoskins, M.).

4-24 Colacad 34 Ayers, Wyatt rush for 4 yards to the COLACAD38 (Hoskins, M.).

7 plays, 18 yards, 2:07

NASHVILLE CHRISTIAN drive start at 00:57.

Columbia Academy

Nashville Christian

1-10 Colacad 38 Timeout Columbia Academy, clock 00:57.

1-10 Colacad 38 TEAM rush for loss of 5 yards to the COLACAD43.

2-15 Colacad 43 TEAM rush for loss of 5 yards to the COLACAD48.

06:35

05:25

29

2 3 1

2 0 5

End of game, clock 00:00.

2 plays, minus 10 yards, 0:57 FINAL SCORE: Nashville Christian 49, Columbia Academy 21

Time 1st Downs Conversions Quarter Summary Score Poss R P X T 3rd 4th Rushing Passing Penalties

6

2-6

3-3

1-3

0-0

13-43

11-95

5-10-0-66

2-4-0-56

3-22

1-15



Quickie Statistics (4th quarter) Columbia Academy vs Nashville Christian (Dec 5, 2024 at Chattanooga, TN)



	COLACAD	NCS
Score	21	49
FIRST DOWNS	21	17
RUSHES-YARDS (NET)	56-212	35-261
PASSING YDS (NET)	175	158
Passes Att-Comp-Int	19-10-3	16-8-0
TOTAL OFFENSE PLAYS-YARDS	75-387	51-419
Fumble Returns-Yards	0-0	0-0
Punt Returns-Yards	0-0	0-0
Kickoff Returns-Yards	6-72	2-57
Interception Returns-Yards	0-0	3-53
Punts (Number-Avg)	1-18.0	1-31.0
Fumbles-Lost	3-1	1-1
Penalties-Yards	13-80	7-53
Possession Time	28:17	19:40
Third-Down Conversions	5 of 14	6 of 8
Fourth-Down Conversions	2 of 6	0 of 1

$C \cap I_{\Gamma}$	ımbia	$\Lambda C 2 A$	$\alpha m u$
\cup	ııııdıa	Acau	CIIIV

Rushing Baldwin, Montae Net TD Lg Avg No. Gain Loss 3 23 170 167 Ο 4.5 Ayers, Wyatt Brownlee, Ha. 7 0 11 4.4 32 1 31 5 20 3.4 3 17 1 10 Nash, Richard 1 0 0 0 0 0 0.0

Passing	C-A-I	Yds	TD	Long	Sack
Nieves, S.	10-18-3	175	2	48	2
Ayers, Wyatt	0-1-0	0	0	0	0

Receiving	No.	Yards	TD	Long
Brownlee, Ha.	6	96	2	25
Jackson, Ethan	2	9	0	8
Ayers, Wyatt	1	48	0	48
Baldwin, Montae	1	22	0	22

Punting	No.	Yds	Avg	Long	In20	ТВ
Hisherwood I	1	18	18.0	18	0	

Punt Returns	No.	Yards	TD	Long
KI I D I	N.1	\	TD	
Kick Returns	NO.	Yards	TD	Long
Ayers, Wyatt	4	63	0	37
Hunnicut, Aiden	2	9	0	0

lackies	UA-A	rotai	Sacks	<u>IFL</u>
Gordon, Jackson	2-6	5.0	1.5	1.5
Adkins, James	2-5	4.5	0.5	1.5
Brownlee, Ha.	1-7	4.5	0.0	0.0
King, Dallas	4-0	4.0	0.0	0.0

Nashville Christian

Rushing	No.	Gain	Loss	Net	TD	Lg	Avg
Ward, Terry	18	208	5	203	1	67	11.3
Curtis, Jared	13	69	9	60	4	13	4.6
Haywood, Brock	2	8	0	8	0	4	4.0
TEĂM	2	0	10	-10	0	0	-5.0

Passing	C-A-I	Yds	TD	Long	Sack
Curtis, Jared	8-16-0	158	2	44	2

Receiving	No.	Yards	TD	Long
Drewelow, Javin	4	74	1	35
Grigsby, Kaden	2	49	0	44
Crampton, Zane	2	35	1	31

Punting	No.	Yds	Avg	Long	In20	TB
Curtis, Jared	1	31	31.0	31	1	0

Punt Returns	NO.	raius	טו	Long
Kick Returns	No.	Yards	TD	Long
Grigsby, Kaden	2	57	0	35

<u>Tackles</u>	UA-A	Total	Sacks	TFL
Andrews, Lawson	11-4	13.0	0.0	0.0
Travis, Landon	7-6	10.0	0.0	0.5
Morris, Jake	7-2	8.0	0.0	1.0
McClary, Colt	4-4	6.0	0.0	0.0

Qtr	Time	Scoring Play	V-H
1st	04:37	NCS - Curtis, Jared 6 yd run (Griffin, Braden kick failed), 10-53 4:28	0 - 6
2nd	09:53	NCS - Drewelow, Javin 35 yd pass from Curtis, Jared (Browning, Pryor rush), 2-39 0:28	0 - 14
	05:53	COLACAD - Brownlee, Ha. 1 yd run (Usherwood, J. kick), 10-52 4:13	7 - 14
	00:04	COLACAD - Brownlee, Ha. 11 yd pass from Nieves, S. (Usherwood, J. kick), 4-64 1:00	14 - 14
3rd	06:41	NCS - Curtis, Jared 3 yd run (Griffin, Braden kick failed), 12-80 5:23	14 - 20
4th	11:13	NCS - Curtis, Jared 1 yd run (Crampton, Zane pass from Curtis, Jared), 5-85 1:54	14 - 28
	07:55	NCS - Ward, Terry 64 yd run (Griffin, Braden kick), 1-64 0:11	14 - 35
	05:19	NCS - Curtis, Jared 4 yd run (Griffin, Braden kick), 7-45 2:30	14 - 42
	04:09	COLACAD - Brownlee, Ha. 24 yd pass from Nieves, S. (Usherwood, J. kick), 5-70 1:15	21 - 42
	03:04	NCS - Crampton, Zane 31 yd pass from Curtis, Jared (Griffin, Braden kick), 3-45 1:00	21 - 49



Quickie Statistics (Final) Columbia Academy vs Nashville Christian (Dec 5, 2024 at Chattanooga, TN)



	COLACAD	NCS
Score	21	49
FIRST DOWNS	21	17
RUSHES-YARDS (NET)	56-212	35-261
PASSING YDS (NET)	175	158
Passes Att-Comp-Int	19-10-3	16-8-0
TOTAL OFFENSE PLAYS-YARDS	75-387	51-419
Fumble Returns-Yards	0-0	0-0
Punt Returns-Yards	0-0	0-0
Kickoff Returns-Yards	6-72	2-57
Interception Returns-Yards	0-0	3-53
Punts (Number-Avg)	1-18.0	1-31.0
Fumbles-Lost	3-1	1-1
Penalties-Yards	13-80	7-53
Possession Time	28:02	19:58
Third-Down Conversions	5 of 14	6 of 8
Fourth-Down Conversions	2 of 6	0 of 1
Red-Zone Scores-Chances	2-4	4-4

$C \cap I_{\Gamma}$	ımbia	$\Lambda C 2 A$	$\alpha m u$
\cup	ııııdıa	Acau	CIIIV

Nash, Richard

Ayers, Wyatt

Rushing No. Gain Loss Net TD Lg Avg Baldwin, Montae 170 3 167 0 23 4.5 Ayers, Wyatt 7 32 31 0 11 4.4 1 Brownlee, Ha. 1 10 20 3.4 5 3 17

 Passing
 C-A-I
 Yds
 TD
 Long
 Sack

 Nieves, S.
 10-18-3
 175
 2
 48
 2

0

0

0

0

0 0

0.0

1

Receiving	No.	Yards	TD	Long	
Brownlee, Ha.	6	96	2	25	
Jackson, Ethan	2	9	0	8	
Ayers, Wyatt	1	48	0	48	
Baldwin, Montae	1	22	Ω	22	

0-1-0

Punting No. Yds Avg Long In20 TB Usherwood, J. 1 18 18.0 18 0 0

Punt Returns	No.	Yards	TD	Long

Kick ReturnsNo. YardsTDLongAyers, Wyatt463037Hunnicut, Aiden2900

lackies	UA-A	Total	Sacks	IFL
Gordon, Jackson	2-6	5.0	1.5	1.5
Adkins, James	2-5	4.5	0.5	1.5
Brownlee, Ha.	1-7	4.5	0.0	0.0
King, Dallas	4-0	4.0	0.0	0.0

Nashville Christian

Rushing	No.	<u>Gain l</u>	LOSS	Net	TD	Lg	Avg
Ward, Terry	18	208	5	203	1	67	11.3
Curtis, Jared	13	69	9	60	4	13	4.6
Haywood, Brock	2	8	0	8	0	4	4.0
TEAM	2	0	10	-10	0	0	-5.0

Passing	C-A-I	Yds	TD	Long	Sack
Curtis, Jared	8-16-0	158	2	44	2

Receiving	No.	Yards	TD	Long
Drewelow, Javin	4	74	1	35
Grigsby, Kaden	2	49	0	44
Crampton, Zane	2	35	1	31

Punting	No.	Yds	Avg	Long	In20	TB
Curtis, Jared	1	31	31.0	31	1	0

Punt Returns	INO.	raius	טו	Long
				_
Kick Returns	No.	Yards	TD	Long
Grigshy Kaden	2	57	Ω	35

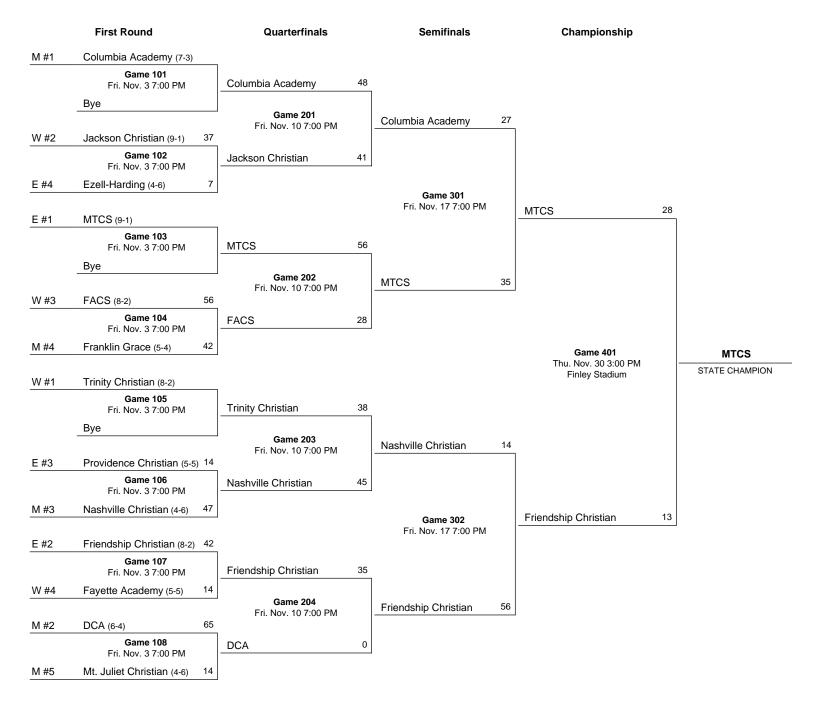
Tackles	UA-A	Total	Sacks	TFL
Andrews, Lawson	11-4	13.0	0.0	0.0
Travis, Landon	7-6	10.0	0.0	0.5
Morris, Jake	7-2	8.0	0.0	1.0
McClary, Colt	4-4	6.0	0.0	0.0

Qtr	Time	Scoring Play	V-H
1st	04:37	NCS - Curtis, Jared 6 yd run (Griffin, Braden kick failed), 10-53 4:22	0 - 6
2nd	09:53	NCS - Drewelow, Javin 35 yd pass from Curtis, Jared (Browning, Pryor rush), 2-39 0:17	0 - 14
	05:53	COLACAD - Brownlee, Ha. 1 yd run (Usherwood, J. kick), 10-52 3:49	7 - 14
	00:04	COLACAD - Brownlee, Ha. 11 yd pass from Nieves, S. (Usherwood, J. kick), 4-64 0:56	14 - 14
3rd	06:41	NCS - Curtis, Jared 3 yd run (Griffin, Braden kick failed), 12-80 5:16	14 - 20
4th	11:13	NCS - Curtis, Jared 1 yd run (Crampton, Zane pass from Curtis, Jared), 5-85 1:54	14 - 28
	07:55	NCS - Ward, Terry 64 yd run (Griffin, Braden kick), 1-64 0:17	14 - 35
	05:19	NCS - Curtis, Jared 4 yd run (Griffin, Braden kick), 7-45 2:30	14 - 42
	04:09	COLACAD - Brownlee, Ha. 24 yd pass from Nieves, S. (Usherwood, J. kick), 5-70 1:10	21 - 42
	03:04	NCS - Crampton, Zane 31 yd pass from Curtis, Jared (Griffin, Braden kick), 3-45 1:00	21 - 49

2023 Division II Class A State Football Playoffs







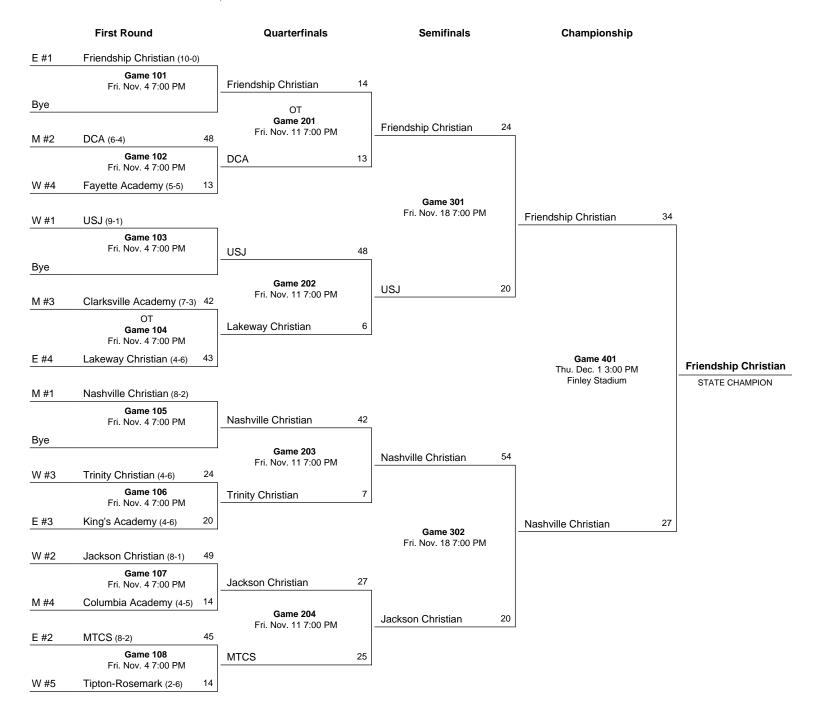
Notes

All times are local time. The higher seeded team will host through the Semifinal Round. If two teams are the same seed, the top team will host.

2022 Division II Class A State Football Playoffs







Notes:

All times are local time. If the #2 West and #2 East teams meet in the Quarterfinals, the #2 West team will host. The higher seeded team will host the Semifinal Round. If two schools are the same seed, in even-numbered years the bottom team in each bracket shall be the host team. (Exception: If #1 East and #1 West advance to the semifinals, #1 East will host the semifinal game.)



Scoring Summary (Final) TSSAA Blue Cross Bowl Friendship Christian vs Nashville Christian (Dec. 1, 2022 at Chattanooga, Tenn.)



Friendship Christian (13-0) vs. Nashville Christian (10-3) Date: Dec. 1, 2022 • Site: Chattanooga, Tenn. • Stadium: Finley Stadium Attendance:

Score by Quarters	1	2	3	4	Total
Friendship Christian	14	6	14	0	34
Nashville Christian	6	7	7	7	27

Qtr	Time	Scoring Play	V-H
1st	05:00	FCS - Montgomery, B. 56 yd pass from Weekly, Garrett (Williams, L. kick), 1-56 0:08	7 - 0
	04:48	NCS - Warmbrod, James 95 yd kickoff return (Martin, Wyatt kick blockd)	7 - 6
	01:27	FCS - Montgomery, B. 17 yd pass from Weekly, Garrett (Williams, L. kick), 4-21 1:42	14 - 6
2nd	07:08	NCS - Warmbrod, James 27 yd pass from Curtis, Jared (Martin, Wyatt kick), 2-19 0:41	14 - 13
	05:24	FCS - Montgomery, B. 4 yd pass from Weekly, Garrett (Williams, L. kick blockd), 4-42 1:28	20 - 13
3rd	09:31	NCS - Holt, Bryson 4 yd run (Martin, Wyatt kick), 6-69 2:24	20 - 20
	06:55	FCS - Wolcott, Tyson 3 yd run (Williams, L. kick), 6-80 2:34	27 - 20
	05:49	FCS - Smiley, Tyler 35 yd interception return (Williams, L. kick)	34 - 20
4th	10:54	NCS - Warmbrod, James 19 yd run (Martin, Wyatt kick), 10-94 2:50	34 - 27

Kickoff time: 3:09 pm • End of Game: 5:50 pm • Total elapsed time: 2:41

Officials: Referee: Scott Flerl; Umpire: Wesley Pittman; Linesman: Tavares Armour; Line judge: Scott Lundeen; Back judge: Tyler Love; Field judge: B. Coddington;

Side judge: Anthony Young; Center judge: C. Reese - ECO;

Temperature: 46 • Wind: E 7mph • Weather: Cloudy Most Outstanding Player: Garrett Weekly, Friendship Chr.



Team Statistics (Final) TSSAA Blue Cross Bowl Friendship Christian vs Nashville Christian (Dec. 1, 2022 at Chattanooga, Tenn.)



	FCS	NCS
FIRST DOWNS	14	15
Rushing	9	7
Passing	5	7
Penalty	0	1
NET YARDS RUSHING	154	126
Rushing Attempts	37	33
Average Per Rush	4.2	3.8
Rushing Touchdowns	1	2
Yards Gained Rushing	176	164
Yards Lost Rushing	22	38
NET YARDS PASSING	166	195
Completions-Attempts-Int	13-16-0	10-23-3
Average Per Attempt	10.4	8.5
Average Per Completion	12.8	19.5
Passing Touchdowns	3	1
TOTAL OFFENSE YARDS	320	321
Total offense plays	53	56
Average Gain Per Play	6.0	5.7
Fumbles: Number-Lost	0-0	2-1
Penalties: Number-Yards	4-30	2-23
PUNTS-YARDS	5-153	4-126
Average Yards Per Punt	30.6	31.5
Net Yards Per Punt	22.6	28.2
Inside 20	2	1
50+ Yards	0	0
Touchbacks	1	0
Fair catch	0	1
KICKOFFS-YARDS	6-245	5-236
Average Yards Per Kickoff	40.8	47.2
Net Yards Per Kickoff	17.7	31.2
Touchbacks	0	1
Fair Catch Yards	1 12 0	0
Punt returns: Number-Yards-TD	1-13-0	2-20-0
Average Per Return	13.0	10.0
Kickoff returns: Number-Yds-TD	2-60-0 30.0	4-139-1 34.8
Average Per Return Interceptions: Number-Yds-TD	3-36-1	0-0-0
Fumble Returns: Number-Yds-TD	1-8-0	0-0-0
Miscellaneous Yards	0-8-1	0-0-0
Possession Time	26:30	21:30
1st Quarter	9:12	2:48
2nd Quarter	7:37	4:23
3rd Quarter	4:17	7:43
4th Quarter	5:24	6: 36
Third-Down Conversions	5 of 12	3 of 12
Fourth-Down Conversions	1 of 2	3 of 4
Red-Zone Scores-Chances	3-3	3-5
Touchdowns	3-3	3-5
Field goals	0-3	0-5
Sacks By: Number-Yards	4-30	1-12
PAT Kicks	4-5	3-4
Field Goals	0-0	0-0
Points off turnovers	14	0



Individual Statistics (Final) TSSAA Blue Cross Bowl Friendship Christian vs Nashville Christian (Dec. 1, 2022 at Chattanooga, Tenn.)



Friendship Christian

Nashville Christian

Rushing Weekly, Garrett Wolcott, Tyson Totals	No. Gain Loss Net TD Lg Avg 17 113 19 94 0 25 5.5 20 63 3 60 1 9 3.0 37 176 22 154 1 25 4.2	Rushing No. Gain Loss Net TD Lg Avg Carden, Cameron 14 72 3 69 0 22 4.9 Curtis, Jared 12 62 30 32 0 35 2.7 Warmbrod, James 2 21 0 21 1 19 10.5 Haywood, Brock 2 5 0 5 0 4 2.5 Holt, Bryson 3 4 5 -1 1 4 -0.3 Totals 33 164 38 126 2 35 3.8
Passing Weekly, Garrett Totals	C-A-I Yds TD Long Sack 13-16-0 166 3 56 1 13-16-0 166 3 56 1	Passing C-A-I Yds TD Long Sack Curtis, Jared 10-21-3 195 1 42 4 TEAM 0-2-0 0 0 0 0 Totals 10-23-3 195 1 42 4
Receiving Montgomery, B. Eakes, Chase Anthony, C. Wolcott, Tyson Totals	No. Yards TD Long 7 111 3 56 2 51 0 47 2 7 0 8 2 -3 0 3 13 166 3 56	Receiving No. Yards TD Long Warmbrod, James 4 83 1 35 Smith, Donovan 3 68 0 42 Satterfield, J. 2 41 0 27 Carden, Cameron 1 3 0 3 Totals 10 195 1 42
Punting Williams, L. TEAM Totals	No. Yds Avg Long In20 TB 4 141 35.2 40 2 1 1 12 12.0 12 0 0 5 153 30.6 40 2 1	Punting No. Yds Avg Long In20 TB Ellis, Jacob 4 126 31.5 42 1 0 Totals 4 126 31.5 42 1 0
Returns Anthony, C. Smiley, Tyler Nelson, Reagan Barton, C. Totals	Punt Kickoff Intercept No Yds Lg No Yds Lg No Yds Lg 1 13 13 0 0 0 0 0 0 0 0 0 1 52 52 2 35 35 0 0 0 1 8 8 0 0 0 0 0 0 0 0 1 1 1 1 1 13 13 2 60 52 3 36 35	Returns Punt No Yds Lg No Yds <t< td=""></t<>
Field goals Kickoffs	Qtr Time Dist Result No. Yards Avg TB OB	Field goals
Williams, L.	6 245 40.8 0 0	Martin, Wyatt 5 236 47.2 1 2
All-purpose Montgomery, B. Weekly, Garrett Smiley, Tyler Wolcott, Tyson	Run Rcv KR PR IR Total 0 111 0 0 0 111 94 0 0 0 0 94 0 0 52 0 35 87 60 -3 0 0 0 57	All-purpose Run Rcv KR PR IR Total Warmbrod, James 21 83 95 0 0 199 Smith, Donovan 0 68 13 8 0 89 Carden, Cameron 69 3 0 0 0 72 Satterfield, J. 0 41 0 0 0 41

FUMBLES: Friendship Christian-None. Nashville Christian-Curtis, Jared 1-0; Holt, Bryson 1-1.



Totals

Defensive Statistics (Final) TSSAA Blue Cross Bowl Friendship Christian vs Nashville Christian (Dec. 1, 2022 at Chattanooga, Tenn.)



0

# Fr	riendship Christia	Solo	Ast	Total	Sacks-Yds	TFL-Yds	FF	FR-Yds	Int-Yds	BrUp	Blks	QBH
1 Ea	akes, Chase	4	3	5.5	-	-	-	1-8	-	2	-	_
55 W	eatherford, A.	4	3	5.5	-	-	-	-	-	-	-	-
5 W	olcott, Tyson	4	2	5.0	1.0-8	1.5-9	-	-	-	-	1	1
8 W	eekly, Garrett	3	3	4.5	-	-	-	-	-	-	-	-
63 Ba	arton, C.	2	5	4.5	-	2.0-15	-	-	1-1	-	-	_
44 de	e Araujo Jorge	4	0	4.0	2.0-20	3.0-24	1	-	-	-	-	-
	vely, Devin	2	2	3.0	1.0-2	2.5-4	1	-	-	-	-	1
6 Mc	ontgomery, B.	2	0	2.0	-	-	-	-	-	-	-	-
2 Sr	miley, Tyler	1	2	2.0	-	-	-	-	2-35	-	-	_
	arman, Cason	1	2	2.0	-	-	-	-	-	1	-	_
22 Ca	aron, Aiden	1	0	1.0	-	-	-	-	-	-	-	_
	nthony, C.	1	0	1.0	-	-	-	-	-	-	-	-
	nompson, Will	1	0	1.0	-	-	-	-	-	-	-	_
	uneau, Sammy	0	1	0.5	-	-	-	-	-	-	-	_
	avenport, D.	0	1	0.5	-	-	-	-	-	-	-	_
	tringer, B.	0	1	0.5	-	-	-	-	-	-	-	_
	owers, Reid	0	1	0.5	-	-	-	-	-	-	-	-
	otals	30	26	43.0	4.0-30	9.0-52	2	1-8	3-36	3	1	2
# Na	ashville Christian	Solo	Ast	Total	Sacks-Yds	TFL-Yds	FF	FR-Yds	Int-Yds	BrUp	Blks	QBH
	oodard, Peyton	9	0	9.0	_	1.0-1	_	_	_		_	
	arden, Cameron	6	3	7.5	-	1.0-1	_	-	-	_	-	_
	otts, Jaden	6	2	7.0	1.0-12	2.5-18	-	-	-	_	_	_
	armbrod, James	5	1	5.5	-	-	_	-	-	1	1	_
	obbins, J.	3	5	5.5	-	0.5-1	-	-	-	1	-	_
	radley, Kevin	3	0	3.0	-	-	_	-	-	_	-	_
	ole, Braylon	3	0	3.0	-	-	-	-	-	1	-	-
	antas, Vasili	2	0	2.0	-	-	_	-	-	-	-	_
	urtis, Jared	1	0	1.0	-	-	-	-	-	_	_	_
	olt, Bryson	1	0	1.0	-	1.0-6	_	-	-	_	1	_
	mith, Donovan	1	0	1.0	-	-	_	-	-	_	-	_
	aywood, Brock	1	0	1.0	-	-	-	-	-	-	-	_
	tero, Blair	0	1	0.5	-	-	_	-	-	_	-	_
	ayne, Daniel	0	1	0.5	-	-	-	-	-	-	-	_
	ndrews, Lawson	0	1	0.5	_	_	_	_	_	_	_	_

6.0-27

0-0

0-0

41 14 48.0 1.0-12



Drive Chart (By Team) (Final) TSSAA Blue Cross Bowl



Friendship Christian vs Nashville Christian (Dec. 1, 2022 at Chattanooga, Tenn.)

	Drive Started						Drive Ended					
Team	Qtr	Spot	Time	Obtained	Spot	Time	How lost	PI - Yds	TOP			
FCS	1st	F35	12:00	Kickoff	N25	06:07	Downs	9 - 40	5:53			
FCS		F44	05:08	Punt	NOO	05:00	*TOUCHDOWN	1 - 56	0:08			
FCS		F35	04:48	Kickoff	F41	03:19	Punt	3 - 6	1:29			
FCS		N21	03:09	Interception	NOO	01:27	*TOUCHDOWN	4 - 21	1:42.			
FCS	2nd	F35	10:04	Punt	F19	07:49	Punt	3 - (16)	2:15			
FCS		N42	06:52	Kickoff	NOO	05:24	*TOUCHDOWN	4 - 42	1:28.			
FCS		F16	03:38	Punt	N49	00:00	End of half	7 - 35	3:38			
FCS	3rd	F20	09:29	Kickoff	NOO	06:55	*TOUCHDOWN	6 - 80	2:34 .			
FCS		NOO	05:49	Interception	NOO	05:49	*TOUCHDOWN	0 - 0	0:00			
FCS		N40	03:25	Punt	N38	01:44	Punt	3 - 2	1:41			
FCS	4th	F44	10:49	Kickoff	N35	07:02	Punt	7 - 21	3:47			
FCS		F14	02:54	Fumble	F37	01:34	Punt	5 - 23	1:20			
FCS		F01	00:12	Interception	F01	00:00	End of half	1 - 0	0:12			

	1st	2nd	3rd	4th	1st	2nd	
Friendship Christian	Qtr	Qtr	Qtr	Qtr	Half	Half	Total
Time of possession	09:12	07:37	04:17	05:24	16:49	09:41	26:30
3rd down conversions	1-4	2-3	1-2	1-3	3-7	2-5	5-12
Average field position	F48	F36	F40	F19	F43	F27	F36
4th down conversions	1-2	0-0	0-0	0-0	1-2	0-0	1-2

Drive Started						Drive	Consum	ned	
Team	Qtr	Spot	Time	Obtained	Spot	Time	How lost	PI - Yds	TOP
NCS	1st	N25	06:07	Downs	N27	05:08	Punt	3 - 2	0:59
NCS		F00	04:48	Kickoff	F00	04:48	*TOUCHDOWN	0 - 0	0:00
NCS		N17	03:19	Punt	N17	03:09	Interception	1 - 0	0:10
NCS		N28	01:27	Kickoff	N44	10:04	Punt	6 - 16	3:23
NCS	2nd	F19	07:49	Punt	F00	07:08	*TOUCHDOWN	2 - 19	0:41 .
NCS		N34	05:24	Kickoff	N42	03:38	Punt	3 - 8	1:46
NCS	3rd	N31	11:55	Kickoff	FOO	09:31	*TOUCHDOWN	6 - 69	2:24 .
NCS		N35	06:49	Kickoff	N21	05:49	Interception	3 - (14)	1:00
NCS		N31	05:44	Kickoff	N19	03:25	Punt	3 - (12)	2:19
NCS		N06	01:44	Punt	F00	10:54	*TOUCHDOWN	10 - 94	2:50 .
NCS	4th	N20	07:02	Punt	F06	02:54	Fumble	9 - 74	4:08 .
NCS		N29	01:34	Punt	FO4	00:12	Interception	10 - 67	1:22.

	1st	2nd	3rd	4th	1st	2nd	
Nashville Christian	Qtr	Qtr	Qtr	Qtr	Half	Half	Total
Time of possession	02:48	04:23	07:43	06:36	07:11	14:19	21:30
3rd down conversions	1-2	0-2	1-4	1-4	1-4	2-8	3-12
Average field position	N42	F43	N25	N24	N47	N25	N36
4th down conversions	0-0	0-0	1-1	2-3	0-0	3-4	3-4



Drive Chart (By Quarter) (Final) TSSAA Blue Cross Bowl Friendship Christian vs Nashville Christian (Dec. 1, 2022 at Chattanooga, Tenn.)



Drive Started						Driv	e Ended	Consum	ned
Team	Qtr	Spot	Time	Obtained	Spot	Time	How lost	PI - Yds	TOP
FCS	1st	F35	12:00	Kickoff	N25	06:07	Downs	9 - 40	5:53
NCS		N25	06:07	Downs	N27	05:08	Punt	3 - 2	0:59
FCS		F44	05:08	Punt	NOO	05:00	*TOUCHDOWN	1 - 56	0:08
NCS		F00	04:48	Kickoff	F00	04:48	*TOUCHDOWN	0 - 0	0:00
FCS		F35	04:48	Kickoff	F41	03:19	Punt	3 - 6	1:29
NCS		N17	03:19	Punt	N17	03:09	Interception	1 - 0	0:10
FCS		N21	03:09	Interception	NOO	01:27	*TOUCHDOWN	4 - 21	1:42 .
NCS		N28	01:27	Kickoff	N44	10:04	Punt	6 - 16	3:23
FCS	2nd	F35	10:04	Punt	F19	07:49	Punt	3 - (16)	2:15
NCS		F19	07:49	Punt	F00	07:08	*TOUCHDOWN	2 - 19	0:41 .
FCS		N42	06:52	Kickoff	NOO	05:24	*TOUCHDOWN	4 - 42	1:28 .
NCS		N34	05:24	Kickoff	N42	03:38	Punt	3 - 8	1:46
FCS		F16	03:38	Punt	N49	00:00	End of half	7 - 35	3:38
NCS	3rd	N31	11:55	Kickoff	F00	09:31	*TOUCHDOWN	6 - 69	2:24 .
FCS		F20	09:29	Kickoff	NOO	06:55	*TOUCHDOWN	6 - 80	2:34 .
NCS		N35	06:49	Kickoff	N21	05:49	Interception	3 - (14)	1:00
FCS		NOO	05:49	Interception	NOO	05:49	*TOUCHDOWN	0 - 0	0:00
NCS		N31	05:44	Kickoff	N19	03:25	Punt	3 - (12)	2:19
FCS		N40	03:25	Punt	N38	01:44	Punt	3 - 2	1:41
NCS		N06	01:44	Punt	F00	10:54	*TOUCHDOWN	10 - 94	2:50 .
FCS	4th	F44	10:49	Kickoff	N35	07:02	Punt	7 - 21	3:47
NCS		N20	07:02	Punt	F06	02:54	Fumble	9 - 74	4:08.
FCS		F14	02:54	Fumble	F37	01:34	Punt	5 - 23	1:20
NCS		N29	01:34	Punt	FO4	00:12	Interception	10 - 67	1:22 .
FCS		FO1	00:12	Interception	FO1	00:00	End of half	1 - 0	0:12



NCS 35

Play-by-Play Summary (1st quarter) Friendship Christian vs Nashville Christian (Dec. 1, 2022 at Chattanooga, Tenn.)



,	Chr. Warmbrod, Smith, Beck, Ray	
	Chr. Weatherford, Lively, Weekly, Pruneau	
1-10 FCS 40	rs choice; FCS to receive; NCS defends east goal NCS ball on NCS40.	
1-10 103 40	Martin, Wyatt kickoff 50 yards to the FCS10, out-of-bounds, FCS ball on FCS35.	
1-10 FCS 35	Weekly, Garrett rush for 9 yards to the FCS44 (Warmbrod, James).	
2-1 FCS 44	Wolcott, Tyson rush for 7 yards to the NCS49, 1ST DOWN FCS (Tole, Braylon).	R1
1-10 NCS 49	Weekly, Garrett rush for 6 yards to the NCS43 (Robbins, J.).	
2-4 NCS 43	Weekly, Garrett pass incomplete to Montgomery, B., PENALTY FCS illegal shift 5 yards to	
	the NCS48, NO PLAY.	
2-9 NCS 48	Weekly, Garrett pass complete to Anthony, C. for loss of 1 yard to the NCS49 (Woodard,	
	Peyton).	
3-10 NCS 49	Weekly, Garrett rush for 15 yards to the NCS34, 1ST DOWN FCS (Robbins, J.; Andrews,	R2
1 10 NCC 24	Lawson).	
1-10 NCS 34 2-6 NCS 30	Wolcott, Tyson rush for 4 yards to the NCS30 (Robbins, J.). Wolcott, Tyson rush for 1 yard to the NCS29 (Carden, Cameron).	
3-5 NCS 29	Wolcott, Tyson rush for 2 yards to the NCS27 (Santas, Vasili).	
4-3 NCS 27	Wolcott, Tyson rush for 2 yards to the NCS27 (Santas, Vasin). Wolcott, Tyson rush for 2 yards to the NCS25 (Carden, Cameron; Robbins, J.).	
4-3 NG3 27	9 plays, 40 yards, 5:53	
NASHVILLE CHRIS	TIAN drive start at 06:07.	
1-10 NCS 25		
2-10 NCS 25		
3-8 NCS 27		
4-8 NCS 27		
	3 plays, 2 yards, 0:59	
	STIAN drive start at 05:08.	
1-10 FCS 44	Weekly, Garrett pass complete to Montgomery, B. for 56 yards to the NCSO, 1ST DOWN FCS,	P3
	TOUCHDOWN, clock 05:00.	
1-G NCS 03	Williams, L. kick attempt good.	
	Friendship Christian 7, Nashville Christian 0	
	1 play, 56 yards, 0:20 Williams, L. kickoff 55 yards to the NCS5, Warmbrod, James return 95 yards to the FCS0,	
	TOUCHDOWN, clock 04:48.	
1-G FCS 03		
1 0 100 00	Friendship Christian 7, Nashville Christian 6	
	O plays, O yards, 0:12	
	Martin, Wyatt kickoff 48 yards to the FCS12, out-of-bounds, FCS ball on FCS35.	
FRIENDSHIP CHRI	STIAN drive start at 04:48.	
1-10 FCS 35	Weekly, Garrett pass complete to Eakes, Chase for 4 yards to the FCS39 (Robbins, J.).	
2-6 FCS 39	Timeout Nashville Christian, clock 04:14.	
2-6 FCS 39	Weekly, Garrett rush for 2 yards to the FCS41 (Woodard, Peyton).	
3-4 FCS 41	Weekly, Garrett pass incomplete to Montgomery, B. (Robbins, J.).	
4-4 FCS 41	Williams, L. punt 40 yards to the NCS19, Smith, Donovan return 8 yards to the NCS27,	
	out-of-bounds, PENALTY NCS holding 10 yards to the NCS17, 1st and 10, NCS ball on NCS17.	
NACHVILLE CUDIC	3 plays, 6 yards, 1:29	
1-10 NCS 17	TIAN drive start at 03:19. Curtis, Jared pass intercepted by Barton, C. at the NCS22, Barton, C. return 1 yards to	
1-10 NC3 17	the NCS21 (Carden, Cameron; Payne, Daniel).	
	the NC321 (Carden, Cameron, Fayne, Damer). 1 play, 0 yards, 0:10	
FRIENDSHIP CHRI	STIAN drive start at 03:09.	
1-10 NCS 21	PENALTY FCS false start 5 yards to the NCS26.	
1-15 NCS 26	Wolcott, Tyson rush for no gain to the NCS26 (Woodard, Peyton).	
2-15 NCS 26	Weekly, Garrett pass complete to Montgomery, B. for 5 yards to the NCS21, out-of-bounds.	
3-10 NCS 21	Wolcott, Tyson rush for 4 yards to the NCS17 (Potts, Jaden).	
4-6 NCS 17	Timeout Friendship Christian, clock 01:33.	
4-6 NCS 17	Weekly, Garrett pass complete to Montgomery, B. for 17 yards to the NCSO, 1ST DOWN FCS,	P4
	TOUCHDOWN, clock 01:27.	
1-G NCS 03	Williams, L. kick attempt good.	
	Friendship Christian 14, Nashville Christian 6	
	4 plays, 21 yards, 1:42	
NIASHVILLE CHDIS	Williams, L. kickoff 32 yards to the NCS28, fair catch by Otero, Blair.	
1-10 NCS 28	TIAN drive start at 01:27. Carden, Cameron rush for 1 yard to the NCS29 (Wolcott, Tyson).	
2-9 NCS 29		
= /	(Lance), 5.1466).	_

Curtis, Jared pass complete to Smith, Donovan for 6 yards to the NCS41, 1ST DOWN NCS. END OF 1st QUARTER: Friendship Christian 14, Nashville Christian 6



Play-by-Play Summary (1st quarter) Friendship Christian vs Nashville Christian (Dec. 1, 2022 at Chattanooga, Tenn.)



		Time		1st D	owns	6	Conver	rsions			
Quarter Summary	Score	Poss	R	Р	Χ	Т	3rd	4th	Rushing	Passing	Penalties
Friendship Christian	14	09:24	2	2	0	4	1-4	1-2	11-52	5-6-0-81	2-10
Nashville Christian	6	02:36	0	1	0	1	0-1	0-0	3-9	1-4-1-6	1-10



Quickie Statistics (1st quarter only) Friendship Christian vs Nashville Christian (Dec. 1, 2022 at Chattanooga, Tenn.)



	FCS	NCS
Score	14	6
FIRST DOWNS	4	1
RUSHES-YARDS (NET)	11-52	3-9
PASSING YDS (NET)	81	6
Passes Att-Comp-Int	6-5-0	4-1-1
TOTAL OFFENSE PLAYS-YARDS	17-133	7-15
Fumble Returns-Yards	0-0	0-0
Punt Returns-Yards	0-0	1-8
Kickoff Returns-Yards	0-0	1-95
Interception Returns-Yards	1-1	0-0
Punts (Number-Avg)	1-40.0	1-29.0
Fumbles-Lost	0-0	0-0
Penalties-Yards	2-10	1-10
Possession Time	09:24	02:36
Third-Down Conversions	1 of 4	1 of 2
Fourth-Down Conversions	1 of 2	0 of 0

Friendship Chr	istian	Nashville Christian							
Rushing	No. Gain Loss Net TD Lg Avg	Rushing	No. Gain Loss Net T	D La Ava					
Weekly, Garrett	4 32 0 32 0 15 8.0	Carden, Cameron	2 7 0 7	0 6 3.5					
Wolcott, Tyson	7 20 0 20 0 7 2.9	Warmbrod, James	1 2 0 2	0 2 2.0					
Passing	C-A-I Yds TD Long Sack	Passing	C-A-I Yds TD	Long Sack					
Weekly, Garrett	5-6-0 81 2 56 0	Curtis, Jared	1-4-1 6 0	6 0					
Receiving	No. Yards TD Long	Receiving	No. Yards TD Lo	ong					
Montgomery, B.	3 78 2 56	Smith, Donovan	1 6 0	6					
Eakes, Chase Anthony, C.	1 4 0 4 1 -1 0 0								
Antinoriy, C.									
Punting Williams, L.	No. Yds Avg Long In20 TB 1 40 40.0 40 1 0	<u>Punting</u> Ellis, Jacob	No. Yds Avg Long						
Williams, L.	1 40 40.0 40 1 0	EIIIS, JACOD	1 29 29.0 29	9 0 0					
Punt Returns	No. Yards TD Long	Punt Returns	No. Yards TD Lo	<u>ng</u>					
		Smith, Donovan	1 8 0	8					
Kick Returns	No. Yards TD Long	Kick Returns		ng					
		Warmbrod, James	1 95 1	95					
Tackles	UA-A Total Sacks TFL	Tackles	UA-A Total Sacks	<u>TFL</u>					
Eakes, Chase	1-1 1.5 0.0 0.0	Robbins, J.	3-2 4.0 0.0	0.0					
Wolcott, Tyson Weatherford, A.	1-0 1.0 0.0 0.0 0-1 0.5 0.0 0.0	Woodard, Peyton Carden, Cameron	3-0 3.0 0.0 1-2 2.0 0.0	1.0 0.0					
weatherford, A.	0-1 0.3 0.0 0.0	Santas, Vasili	1-0 1.0 0.0	0.0					
<u> </u>	Scoring Play FCS - Montgomery, B. 56 yd pass from Weekly, Garrett	(Williams L. kick) 1-56 0.20)	V-H 7 - 0					
04:48	NCS - Warmbrod, James 95 yd kickoff r			7 - 6					
01:27	FCS - Montgomery, B. 17 yd pass from Weekly, Garrett	(Williams, L. kick), 4-21 1:42		14 - 6					



Play-by-Play Summary (2nd quarter) Friendship Christian vs Nashville Christian (Dec. 1, 2022 at Chattanooga, Tenn.)



1-10 NCS 41	Start of 2nd guarter, clock 12:00.	
1-10 NCS 41	Carden, Cameron rush for loss of 1 yard to the NCS40 (Wolcott, Tyson; Barton, C.).	
2-11 NCS 40	Curtis, Jared rush for 8 yards to the NCS48 (Eakes, Chase; Weekly, Garrett).	
3-3 NCS 48	Timeout Nashville Christian, clock 10:36.	
3-3 NCS 48	Holt, Bryson rush for loss of 4 yards to the NCS44 (de Araujo Jorge).	
4-7 NCS 44	Timeout Friendship Christian, clock 10:11.	
4-7 NCS 44	Ellis, Jacob punt 21 yards to the FCS35, out-of-bounds.	
	6 plays, 16 yards, 3:23	
FRIENDSHIP CHRIS	STIAN drive start at 10:04.	
1-10 FCS 35	Weekly, Garrett pass complete to Wolcott, Tyson for loss of 6 yards to the FCS29 (Potts,	
	Jaden).	
2-16 FCS 29	Weekly, Garrett rush for 2 yards to the FCS31 (Woodard, Peyton).	
3-14 FCS 31	Weekly, Garrett sacked for loss of 12 yards to the FCS19 (Potts, Jaden).	
4-26 FCS 19	TEAM punt 12 yards to the FCS31, Robbins, J. return 12 yards to the FCS19 (Thompson,	
	Will) (blocked by Holt, Bryson).	
	3 plays, minus 16 yards, 2:15	
	TAN drive start at 07:49.	
1-10 FCS 19	Curtis, Jared sacked for loss of 8 yards to the FCS27 (Wolcott, Tyson).	50
2-18 FCS 27	Curtis, Jared pass complete to Warmbrod, James for 27 yards to the FCSO, 1ST DOWN NCS,	P2
1.6 505.03	TOUCHDOWN, clock 07:08.	
1-G FCS 03	Martin, Wyatt kick attempt good.	
	Friendship Christian 14, Nashville Christian 13 2 plays, 19 yards, 0:57	
	Martin, Wyatt kickoff 54 yards to the FCS6, Smiley, Tyler return 52 yards to the NCS42	
	(Carden, Cameron).	
EDIENDSHID CHDIS	STI AN drive start at 06:52.	
1-10 NCS 42	Weekly, Garrett rush for 25 yards to the NCS17, 1ST DOWN FCS (Warmbrod, James; Robbins,	R5
1-10 1103 42	J.).	IX.5
1-10 NCS 17	Weekly, Garrett rush for 11 yards to the NCS6, 1ST DOWN FCS (Smith, Donovan).	R6
1-G NCS 06	Weekly, Garrett rush for 2 yards to the NCS4 (Woodard, Peyton).	
2-G NCS 04	Weekly, Garrett pass complete to Montgomery, B. for 4 yards to the NCSO, TOUCHDOWN, clock	
	05:24.	
1-G NCS 03	Williams, L. kick attempt failed (blocked) (blocked by Warmbrod, James).	
	Friendship Christian 20, Nashville Christian 13	
	4 plays, 42 yards, 1:28	
	Williams, L. kickoff 26 yards to the NCS34, fair catch by Otero, Blair.	
	TIAN drive start at 05:24.	
1-10 NCS 34	Haywood, Brock rush for 1 yard to the NCS35 (Weatherford, A.).	
2-9 NCS 35	Haywood, Brock rush for 4 yards to the NCS39 (Weatherford, A.).	
3-5 NCS 39	Curtis, Jared pass complete to Carden, Cameron for 3 yards to the NCS42 (Barton, C.).	
4-2 NCS 42	Ellis, Jacob punt 42 yards to the FCS16, downed.	
	3 plays, 8 yards, 1:46	
	STIAN drive start at 03:38.	
1-10 FCS 16	Weekly, Garrett pass complete to Wolcott, Tyson for 3 yards to the FCS19 (Carden,	
2.7 500.10	Cameron).	
2-7 FCS 19	Wolcott, Tyson rush for loss of 2 yards to the FCS17. Wookly, Carrett rush for 17 yards to the FCS24, 1ST DOWN FCS (Warmhrad, James)	דח
3-9 FCS 17	Weekly, Garrett rush for 17 yards to the FCS34, 1ST DOWN FCS (Warmbrod, James).	R7
1-10 FCS 34 2-6 FCS 38	Wolcott, Tyson rush for 4 yards to the FCS38 (Potts, Jaden).	
3-7 FCS 37	Weekly, Garrett rush for loss of 1 yard to the FCS37 (Carden, Cameron). Wolcott, Tyson rush for 9 yards to the FCS46, 1ST DOWN FCS (Warmbrod, James).	R8
1-10 FCS 46	Timeout Friendship Christian, clock 00:06.	NΟ
1-10 FCS 46	Wolcott, Tyson rush for 5 yards to the NCS49 (Bradley, Kevin).	
1 10 103 40	End of half, clock 00:00.	
	7 plane 25 yards 2-20	

7 plays, 35 yards, 3:38 END OF 2nd QUARTER: Friendship Christian 20, Nashville Christian 13

		Time		1st D	owns	5	Conver	sions			
Quarter Summary	Score	Poss	R	Р	Χ	Т	3rd	4th	Rushing	Passing	Penalties
Friendship Christian	6	07:21	4	0	0	4	2-3	0-0	11-60	3-3-0-1	0-0
Nashville Christian	7	04:39	0	1	0	1	0-2	0-0	6-0	2-2-0-30	0-0



Quickie Statistics (2nd quarter only) Friendship Christian vs Nashville Christian (Dec. 1, 2022 at Chattanooga, Tenn.)



	FCS	NCS
Score	6	7
FIRST DOWNS	4	1
RUSHES-YARDS (NET)	11-60	6-0
PASSING YDS (NET)	1	30
Passes Att-Comp-Int	3-3-0	2-2-0
TOTAL OFFENSE PLAYS-YARDS	14-61	8-30
Fumble Returns-Yards	0-0	0-0
Punt Returns-Yards	0-0	1-12
Kickoff Returns-Yards	1-52	0-0
Interception Returns-Yards	0-0	0-0
Punts (Number-Avg)	1-12.0	2-31.5
Fumbles-Lost	0-0	0-0
Penalties-Yards	0-0	0-0
Possession Time	07:21	04:39
Third-Down Conversions	2 of 3	0 of 2
Fourth-Down Conversions	0 of 0	0 of 0

Friendship Christian		Nashville Christian			
Rushing Weekly, Garrett Wolcott, Tyson	No. Gain Loss Net TD Lg Avg 7 57 13 44 0 25 6.3 4 18 2 16 0 9 4.0	Rushing Haywood, Brock Curtis, Jared Carden, Cameron Holt, Bryson	No. Gain Loss 2 5 0 2 8 8 1 0 1 1 0 4	Net TD 5 0 0 0 -1 0 -4 0	Lg Avg 4 2.5 8 0.0 0 -1.0 0 -4.0
Passing Weekly, Garrett	C-A-I Yds TD Long Sack 3-3-0 1 1 4 1	Passing Curtis, Jared	C-A-I Yd: 2-2-0 30		ng Sack 27 1
Receiving Wolcott, Tyson Montgomery, B.	No. Yards TD Long 2 -3 0 3 1 4 1 4	Receiving Warmbrod, James Carden, Cameron	No. Yards T 1 27 1 3	TD Long 1 27 0 3	-
Punting TEAM	No. Yds Avg Long In20 TB 1 12 12.0 12 0 0	Punting Ellis, Jacob	No. Yds Avg 2 63 31.		n20 TB 1 0
Punt Returns	No. Yards TD Long	Punt Returns Robbins, J.	No. Yards T	D Long 0 12	-
Kick Returns Smiley, Tyler	No. Yards TD Long 1 52 0 52	Kick Returns	No. Yards T	D Long	
Tackles Weatherford, A. Wolcott, Tyson Barton, C. de Araujo Jorge	UA-A Total Sacks TFL 2-0 2.0 0.0 0.0 1-1 1.5 1.0 1.5 1-1 1.5 0.0 0.5 1-0 1.0 0.0 1.0	Tackles Carden, Cameron Potts, Jaden Warmbrod, James Woodard, Peyton	UA-A Total 3-0 3.0 3-0 3.0 2-1 2.5 2-0 2.0	0.0 1.0 0.0 0.0	TFL 1.0 2.0 0.0 0.0
Otr Time 1st 05:00	Scoring Play FCS - Montgomery, B. 56 yd pass from Weekly, Garrett NCS - Warmbrod, James 95 yd kickoff r FCS - Montgomery, B. 17 yd pass from Weekly, Garrett NCS - Warmbrod, James 27 yd pass from Curtis, Jared FCS - Montgomery, B. 4 yd pass from Weekly, Garrett (eturn (Martin, Wyatt (Williams, L. kick), 4-21 1:42 (Martin, Wyatt kick), 2-19 0:5	kick blockd) 2 57		V-H 7 - 0 7 - 6 14 - 6 0 - 7 6 - 7



3-2

NCS 28

1-10 NCS 38

Play-by-Play Summary (3rd quarter) Friendship Christian vs Nashville Christian (Dec. 1, 2022 at Chattanooga, Tenn.)



R6

Start of 3rd quarter, clock 12:00. NCS 49 FCS ball on FCS40. Williams, L. kickoff 49 yards to the NCS11, Holt, Bryson return 20 yards to the NCS31 (Stringer, B.; Pruneau, Sammy). NASHVILLE CHRISTIAN drive start at 11:55. 1-10 NCS 31 Curtis, Jared rush for 35 yards to the FCS34, 1ST DOWN NCS (Eakes, Chase). R3 1-10 FCS 34 Carden, Cameron rush for 4 yards to the FCS30 (Wolcott, Tyson). 2-6 FCS 30 Curtis, Jared pass incomplete to Warmbrod, James (Eakes, Chase). FCS 30 Curtis, Jared rush for 4 yards to the FCS26 (Wolcott, Tyson). 3-6 4-2 FCS 26 Carden, Cameron rush for 22 yards to the FCS4, 1ST DOWN NCS (Weekly, Garrett). R4 1-G FCS 04 Holt, Bryson rush for 4 yards to the FCSO, TOUCHDOWN, clock 09:31. 1-G FCS 03 Martin, Wyatt kick attempt good. Nashville Christian 20, Friendship Christian 20 6 plays, 69 yards, 2:26 Martin, Wyatt kickoff 60 yards to the FCSO, touchback. FRIENDSHIP CHRISTIAN drive start at 09:29. 1-10 FCS 20 Weekly, Garrett rush for no gain to the FCS20 (Carden, Cameron; Potts, Jaden). 2-10 FCS 20 Weekly, Garrett pass complete to Anthony, C. for 8 yards to the FCS28. 3-2 FCS 28 Weekly, Garrett pass complete to Eakes, Chase for 47 yards to the NCS25, 1ST DOWN FCS P9 (Warmbrod, James). 1-10 NCS 25 Weekly, Garrett pass complete to Montgomery, B. for 13 yards to the NCS12, 1ST DOWN FCS, P10 out-of-bounds (Tole, Braylon). 1-10 NCS 12 Wolcott, Tyson rush for 9 yards to the NCS3 (Woodard, Peyton). Wolcott, Tyson rush for 3 yards to the NCSO, 1ST DOWN FCS, TOUCHDOWN, clock 06:55. 2-1 NCS 03 R11 1-G NCS 03 Williams, L. kick attempt good. Friendship Christian 27, Nashville Christian 20 6 plays, 80 yards, 2:40 Williams, L. kickoff 36 yards to the NCS24, Holt, Bryson return 11 yards to the NCS35 (Anthony, C.). NASHVILLE CHRISTIAN drive start at 06:49. 1-10 NCS 35 Curtis, Jared pass incomplete to Smith, Donovan. 2-10 NCS 35 Curtis, Jared sacked for loss of 10 yards to the NCS25 (de Araujo Jorge), fumble by Curtis, Jared recovered by NCS Curtis, Jared at NCS25, Curtis, Jared for loss of 4 yards to the NCS21 (Barton, C.). 3-24 NCS 21 Curtis, Jared pass intercepted by Smiley, Tyler at the NCS35, Smiley, Tyler return 35 yards to the NCSO, TOUCHDOWN, clock 05:49 3 plays, minus 14 yards, 1:00 1-G NCS 03 Williams, L. kick attempt good. Friendship Christian 34, Nashville Christian 20 PENALTY FCS encroachment 5 yards to the FCS35. 1-G FCS 40 Williams, L. kickoff 47 yards to the NCS18, Smith, Donovan return 13 yards to the NCS31 (Caron, Aiden). NASHVILLE CHRISTIAN drive start at 05:44. 1-10 NCS 31 Carden, Cameron rush for no gain to the NCS31 (Lively, Devin; Barton, C.). 2-10 NCS 31 Curtis, Jared pass incomplete to Warmbrod, James (Eakes, Chase), PENALTY NCS holding off-setting, PENALTY FCS pass interference off-setting, NO PLAY. 2-10 NCS 31 Carden, Cameron rush for 3 yards to the NCS34 (Wolcott, Tyson; Weatherford, A.). 3-7 NCS 34 Curtis, Jared pass complete to Warmbrod, James for 20 yards to the FCS46 (Eakes, Chase), PENALTY NCS illegal block 13 yards to the NCS21, NO PLAY. 3-20 NCS 21 Curtis, Jared sacked for loss of 2 yards to the NCS19 (Lively, Devin). 4-22 NCS 19 Timeout Friendship Christian, clock 03:34. 4-22 NCS 19 Ellis, Jacob punt 34 yards to the FCS47, Anthony, C. return 13 yards to the NCS40 (Haywood, Brock). 3 plays, minus 12 yards, 2:19 FRIENDSHIP CHRISTIAN drive start at 03:25. 1-10 NCS 40 Wolcott, Tyson rush for no gain to the NCS40 (Bradley, Kevin). 2-10 NCS 40 Wolcott, Tyson rush for 2 yards to the NCS38 (Potts, Jaden). Weekly, Garrett pass incomplete to Anthony, C. (Tole, Braylon). NCS 38 3-8 **NCS 38** Williams, L. punt 32 yards to the NCS6, downed. 4-8 3 plays, 2 yards, 1:41 NASHVILLE CHRISTIAN drive start at 01:44. 1-10 NCS 06 Carden, Cameron rush for 5 yards to the NCS11 (Carman, Cason; Barton, C.). Carden, Cameron rush for 9 yards to the NCS20, 1ST DOWN NCS, out-of-bounds (Eakes, Chase). 2-5 NCS 11 R5 1-10 NCS 20 Curtis, Jared pass incomplete to Smith, Donovan, QB hurry by Wolcott, Tyson. 2-10 NCS 20 Curtis, Jared pass complete to Warmbrod, James for 8 yards to the NCS28 (Carman, Cason).

Curtis, Jared rush for 10 yards to the NCS38, 1ST DOWN NCS, out-of-bounds (Weekly,

Curtis, Jared rush for 3 yards to the NCS41 (Carman, Cason; Weatherford, A.) END OF 3rd QUARTER: Friendship Christian 34, Nashville Christian 20



Play-by-Play Summary (3rd quarter) Friendship Christian vs Nashville Christian (Dec. 1, 2022 at Chattanooga, Tenn.)



		Time		1st D	owns	5	Conver	rsions			
Quarter Summary	Score	Poss	R	Р	Χ	Т	3rd	4th	Rushing	Passing	Penalties
Friendship Christian	14	04:21	1	2	0	3	1-2	0-0	5-14	3-4-0-68	1-5
Nashville Christian	7	07:29	4	0	0	4	0-3	1-1	13-83	1-5-1-8	1-13



Quickie Statistics (3rd quarter only) Friendship Christian vs Nashville Christian (Dec. 1, 2022 at Chattanooga, Tenn.)



	FCS	NCS
Score	14	7
FIRST DOWNS	3	4
RUSHES-YARDS (NET)	5-14	13-83
PASSING YDS (NET)	68	8
Passes Att-Comp-Int	4-3-0	5-1-1
TOTAL OFFENSE PLAYS-YARDS	9-82	18-91
Fumble Returns-Yards	0-0	0-0
Punt Returns-Yards	1-13	0-0
Kickoff Returns-Yards	0-0	3-44
Interception Returns-Yards	1-35	0-0
Punts (Number-Avg)	1-32.0	1-34.0
Fumbles-Lost	0-0	1-0
Penalties-Yards	1-5	1-13
Possession Time	04:21	07:29
Third-Down Conversions	1 of 2	1 of 4
Fourth-Down Conversions	0 of 0	1 of 1

Friendship Chr	ristian	Nashville Christian						
Rushing	No. Gain Loss Net TD Lg Avg	Rushing	No. Gain Loss		Lg Avg			
Wolcott, Tyson	4 14 0 14 1 9 3.5	Carden, Cameron	6 43 0		22 7.2			
Weekly, Garrett	1 0 0 0 0 0 0.0	Curtis, Jared	6 48 12		35 6.0			
		Holt, Bryson	1 4 0) 4 1	4 4.0			
Passing	C-A-I Yds TD Long Sack	Passing		ds TD Lo	ng Sack			
Weekly, Garrett	3-4-0 68 0 47 0	Curtis, Jared	1-5-1	8 0	8 2			
Receiving	No. Yards TD Long	Receiving	No. Yards	TD Long	1			
Eakes, Chase	1 47 0 47	Warmbrod, James	1 8	0 8	<u>1</u> }			
Montgomery, B.	1 13 0 13							
Anthony, C.	1 8 0 8							
Punting	No. Vds. Avg. Long. In20. TP	Punting	No Vds A	va Lona	In2O TP			
Williams, L.	No. Yds Avg Long In20 TB 1 32 32.0 32 1 0	Ellis, Jacob	No. Yds A	vg Long 4.0 34	0 0			
williams, L.	1 32 32.0 32 1 0	Lilis, Jacob	1 54 5-	1.0 54	0 0			
Punt Returns	No. Yards TD Long	Punt Returns	No. Yards	TD Long	<u>_</u>			
Anthony, C.	1 13 0 13							
Kick Returns	No. Yards TD Long	Kick Returns	No. Yards	TD Long				
		Holt, Bryson	2 31	0 20	_			
		Smith, Donovan	1 13	0 13				
Tackles	UA-A Total Sacks TFL	Tackles	UA-A Total	Sacks	TFL			
Wolcott, Tyson	2-1 2.5 0.0 0.0	Potts, Jaden	1-1 1.5	0.0	0.0			
Eakes, Chase	2-0 2.0 0.0 0.0	Haywood, Brock	1-0 1.0	0.0	0.0			
Weekly, Garrett	2-0 2.0 0.0 0.0	Warmbrod, James	1-0 1.0	0.0	0.0			
Carman, Cason	1-2 2.0 0.0 0.0	Tole, Braylon	1-0 1.0	0.0	0.0			
Qtr Time	Scoring Dlay				\/ LI			
Otr Time 1st 05:00	Scoring Play FCS - Montgomery, B. 56 yd pass from Weekly, Garrett (Williams, L. kick), 1-56 0:20 7 - 0							
04:48	NCS - Warmbrod, James 95 yd kickoff return (Martin, Wyatt kick blockd) 7 - 6							
01:27	FCS - Montgomery, B. 17 yd pass from Weekly, Garrett (Williams, L. kick), 4-21 1:42							
2nd 07:08	NCS - Warmbrod, James 27 yd pass from Curtis, Jared (Martin, Wyatt kick), 2-19 0:57 14 - 13							
05:24	FCS - Montgomery, B. 4 yd pass from Weekly, Garrett (Williams, L. kick blockd), 4-42 1:28							
3rd 09:31	NCS - Holt, Bryson 4 yd run (Martin, Wyatt kick), 6-69 2:26 0 - 7							
06:55	FCS - Wolcott, Tyson 3 yd run (Williams				7 - 7			
05:49	FCS - Smiley, Tyler 35 yd interception r	eturn (Williams, L. kid	CK)		14 - 7			



Play-by-Play Summary (4th quarter) Friendship Christian vs Nashville Christian (Dec. 1, 2022 at Chattanooga, Tenn.)



2-7 2-7	NCS 41 NCS 41	Start of 4th quarter, clock 12:00. Carden, Cameron rush for 9 yards to the 50 yardline, 1ST DOWN NCS (Weekly, Garrett).	R7
	NCS 50	Carden, Cameron rush for 4 yards to the FCS46 (Weekly, Garrett; Davenport, D.).	IX /
2-6	FCS 46	Curtis, Jared pass complete to Satterfield, J. for 27 yards to the FCS19, 1ST DOWN NCS,	P8
	FCS 19 FCS 03	out-of-bounds (Eakes, Chase). Warmbrod, James rush for 19 yards to the FCSO, 1ST DOWN NCS, TOUCHDOWN, clock 10:54. Martin, Wyatt kick attempt good.	R9
1-6	FC3 U3	Friendship Christian 34, Nashville Christian 27	
		10 plays, 94 yards, 2:55	
		Martin, Wyatt kickoff 24 yards to the FCS36, Nelson, Reagan return 8 yards to the FCS44 (Potts, Jaden).	
FRIENDSHI	P CHRIS	GTIAN drive start at 10:49.	
1-10 FCS		Weekly, Garrett rush for 11 yards to the NCS45, 1ST DOWN FCS (Bradley, Kevin).	R12
1-10 NCS 2-11 NCS		Wolcott, Tyson rush for loss of 1 yard to the NCS46 (Robbins, J.; Potts, Jaden). Weekly, Garrett rush for 5 yards to the NCS41 (Otero, Blair; Robbins, J.).	
3-6 NCS		Weekly, Garrett pass complete to Montgomery, B. for 8 yards to the NCS33, 1ST DOWN FCS	P13
		(Warmbrod, James).	
1-10 NCS 2-16 NCS		Weekly, Garrett rush for loss of 6 yards to the NCS39 (Holt, Bryson). Wolcott, Tyson rush for 4 yards to the NCS35 (Carden, Cameron).	
3-12 NCS		Weekly, Garrett pass incomplete to 7 (Warmbrod, James).	
4-12 NCS	S 35	Williams, L. punt 35 yards to the NCSO, touchback.	
NIASHVIIIE	CUDIST	<i>7 plays, 21 yards, 3:47</i> TAN drive start at 07:02.	
	NCS 20	Curtis, Jared pass incomplete to Sanders, D.	
2-10	NCS 20	Carden, Cameron rush for 8 yards to the NCS28 (Eakes, Chase; Smiley, Tyler).	
	NCS 28	Carden, Cameron rush for 1 yard to the NCS29 (Powers, Reid; Barton, C.).	D40
4-1 1-10	NCS 29 NCS 30	Curtis, Jared rush for 1 yard to the NCS30, 1ST DOWN NCS (Weatherford, A.). Curtis, Jared pass complete to Smith, Donovan for 42 yards to the FCS28, 1ST DOWN NCS	R10 P11
1-10	1105 50	(Montgomery, B.).	
	FCS 28	Curtis, Jared rush for 5 yards to the FCS23 (Smiley, Tyler; Weekly, Garrett).	
2-5 3-7	FCS 23 FCS 25	Carden, Cameron rush for loss of 2 yards to the FCS25 (Barton, C.; Lively, Devin). Curtis, Jared pass complete to Smith, Donovan for 20 yards to the FCS5, 1ST DOWN NCS	P12
3-7	103 25	(Montgomery, B.).	FIZ
1-G	FCS 05	Holt, Bryson rush for loss of 1 yard to the FCS6, fumble forced by Lively, Devin, fumble by Holt, Bryson recovered by FCS Eakes, Chase at FCS6, Eakes, Chase for 8 yards to the	
		FCS14 (Curtis, Jared). 9 plays, 74 yards, 4:08	
FRIENDSHI	P CHRIS	STIAN drive start at 02:54, FCS ball on FCS14.	
1-10 FCS	6 14	Weekly, Garrett pass complete to Montgomery, B. for 8 yards to the FCS22 (Tole, Braylon).	
2-2 FCS 1-10 FCS		Weekly, Garrett rush for 8 yards to the FCS30, 1ST DOWN FCS (Santas, Vasili). Wolcott, Tyson rush for 2 yards to the FCS32 (Woodard, Peyton).	R14
	30 32	Timeout Nashville Christian, clock 01:56.	
2-8 FCS	32	Wolcott, Tyson rush for 3 yards to the FCS35 (Woodard, Peyton).	
	35	Timeout Nashville Christian, clock 01:49.	
	35 35	Timeout Friendship Christian, clock 01:49. Wolcott, Tyson rush for 2 yards to the FCS37 (Woodard, Peyton).	
	37	Timeout Nashville Christian, clock 01:43.	
4-3 FCS	37	Williams, L. punt 34 yards to the NCS29, out-of-bounds.	
NIASHVIIIE	CHDIST	<i>5 plays, 23 yards, 1:20</i> TAN drive start at 01:34.	
	NCS 29	Curtis, Jared pass incomplete to Holt, Bryson.	
2-10	NCS 29	Curtis, Jared pass incomplete to Smith, Donovan (Montgomery, B.), PENALTY FCS holding	X13
1 10	NCS 44	declined, PENALTY FCS pass interference 15 yards to the NCS44, 1ST DOWN NCS, NO PLAY. Timeout Friendship Christian, clock 01:16.	
	NCS 44 NCS 44	Curtis, Jared sacked for loss of 10 yards to the NCS34 (de Araujo Jorge).	
	NCS 34	TEAM pass incomplete.	
3-20	NCS 34	Curtis, Jared pass complete to Warmbrod, James for 13 yards to the NCS47, out-of-bounds (Smiley, Tyler).	
4-7	NCS 47	Curtis, Jared pass complete to Satterfield, J. for 14 yards to the FCS39, 1ST DOWN NCS, out-of-bounds.	P14
1-10	FCS 39	Curtis, Jared pass complete to Warmbrod, James for 35 yards to the FCS4, 1ST DOWN NCS,	P15
1.0	FCS 04	out-of-bounds (de Araujo Jorge). Curtis, Jared rush for no gain to the FCS4 (Weatherford, A.).	
	FCS 04 FCS 04	TEAM pass incomplete.	
3-G	FCS 04	Curtis, Jared pass incomplete to Smith, Donovan (Carman, Cason).	
4-G	FCS 04	Curtis, Jared pass intercepted by Smiley, Tyler at the FCS1, Smiley, Tyler return 0 yards to the FCS1	

to the FCS1.



Play-by-Play Summary (4th quarter) Friendship Christian vs Nashville Christian (Dec. 1, 2022 at Chattanooga, Tenn.)



1-10 FCS 01

Weekly, Garrett rush for no gain to the FCS1 (Carden, Cameron). End of game, clock 00:00.

1 play, 0 yards, 0:12 FINAL SCORE: Friendship Christian 34, Nashville Christian 27

		Time		1st D	owns	S	Conver	rsions			
Quarter Summary	Score	Poss	R	Р	X	Т	3rd	4th	Rushing	Passing	Penalties
Friendship Christian	0	05:19	2	1	0	3	1-3	0-0	10-28	2-3-0-16	1-15
Nashville Christian	7	06:41	3	5	1	9	1-4	2-3	11-34	6-12-1-151	0-0



Quickie Statistics (4th quarter only) Friendship Christian vs Nashville Christian (Dec. 1, 2022 at Chattanooga, Tenn.)



	FCS	NCS
Score	0	7
FIRST DOWNS	3	9
RUSHES-YARDS (NET)	10-28	11-34
PASSING YDS (NET)	16	151
Passes Att-Comp-Int	3-2-0	12-6-1
TOTAL OFFENSE PLAYS-YARDS	13-44	23-185
Fumble Returns-Yards	1-8	0-0
Punt Returns-Yards	0-0	0-0
Kickoff Returns-Yards	1-8	0-0
Interception Returns-Yards	1-0	0-0
Punts (Number-Avg)	2-34.5	0-0.0
Fumbles-Lost	0-0	1-1
Penalties-Yards	1-15	0-0
Possession Time	05:19	06:41
Third-Down Conversions	1 of 3	1 of 4
Fourth-Down Conversions	0 of 0	2 of 3

Friendship Chi	ristian	Nashville Christian
Rushing	No. Gain Loss Net TD Lg Avg	Rushing No. Gain Loss Net TD Lg Avg
Weekly, Garrett	5 24 6 18 0 11 3.6	Carden, Cameron 5 22 2 20 0 9 4.0
Wolcott, Tyson	5 11 1 10 0 4 2.0	Warmbrod, James 1 19 0 19 1 19 19.0
		Holt, Bryson 1 0 1 -1 0 0 -1.0
		Curtis, Jared 4 6 10 -4 0 5 -1.0
		· ·
Passing	C-A-I Yds TD Long Sack	Passing C-A-I Yds TD Long Sack
Weekly, Garrett	2-3-0 16 0 8 0	Curtis, Jared 6-10-1 151 0 42 1
		TEAM 0-2-0 0 0 0
Receiving	No. Yards TD Long	Receiving No. Yards TD Long
Montgomery, B.	2 16 0 8	Smith, Donovan 2 62 0 42
		Warmbrod, James 2 48 0 35
		Satterfield, J. 2 41 0 27
D 11	N VI A I I OO TD	
Punting	No. Yds Avg Long In20 TB 2 69 34.5 35 0 1	Punting No. Yds Avg Long In20 TB
Williams, L.	2 69 34.5 35 U I	
Punt Returns	No. Yards TD Long	Punt Returns No. Yards TD Long
T diff Retains	TVO. Taras TB Long	Tant Retains No. Tards 12 Long
Kick Returns	No. Yards TD Long	Kick Returns No. Yards TD Long
Nelson, Reagan	1 8 0 8	
•		
Tackles	UA-A Total Sacks TFL	Tackles UA-A Total Sacks TFL
de Araujo Jorge	2-0 2.0 1.0 1.0	Woodard, Peyton 3-0 3.0 0.0 0.0
Montgomery, B.	2-0 2.0 0.0 0.0	Carden, Cameron 2-0 2.0 0.0 0.0
Weatherford, A.	2-0 2.0 0.0 0.0	Potts, Jaden 1-1 1.5 0.0 0.5
Weekly, Garrett	1-2 2.0 0.0 0.0	Santas, Vasili 1-0 1.0 0.0 0.0
Otr Time	Scoring Play	V-H
1st 05:00	FCS - Montgomery, B. 56 yd pass from Weekly, Garrett	
04:48	NCS - Warmbrod, James 95 yd kickoff r	
01:27	FCS - Montgomery, B. 17 yd pass from Weekly, Garrett	
2nd 07:08	NCS - Warmbrod, James 27 yd pass from Curtis, Jared	
05:24	FCS - Montgomery, B. 4 yd pass from Weekly, Garrett (
3rd 09:31	NCS - Holt, Bryson 4 yd run (Martin, Wy	
06:55	FCS - Wolcott, Tyson 3 yd run (Williams	
05:49	FCS - Smiley, Tyler 35 yd interception r	
4th 10:54	NCS - Warmbrod, James 19 yd run (Mai	rtin, Wyatt kick), 10-94 2:55 0 - 7



Quickie Statistics (Final) Friendship Christian vs Nashville Christian (Dec. 1, 2022 at Chattanooga, Tenn.)



	FCS	NCS
Score	34	27
FIRST DOWNS	14	15
RUSHES-YARDS (NET)	37-154	33-126
PASSING YDS (NET)	166	195
Passes Att-Comp-Int	16-13-0	23-10-3
TOTAL OFFENSE PLAYS-YARDS	53-320	56-321
Fumble Returns-Yards	1-8	0-0
Punt Returns-Yards	1-13	2-20
Kickoff Returns-Yards	2-60	4-139
Interception Returns-Yards	3-36	0-0
Punts (Number-Avg)	5-30.6	4-31.5
Fumbles-Lost	0-0	2-1
Penalties-Yards	4-30	2-23
Possession Time	26:30	21:30
Third-Down Conversions	5 of 12	3 of 12
Fourth-Down Conversions	1 of 2	3 of 4
Red-Zone Scores-Chances	3-3	3-5

Friendship	Christian
------------	-----------

Rushing	No.	Gain I	_oss	Net	TD	Lg	Avg
Weekly, Garrett		113					
Wolcott, Tyson	20	63	3	60	1	9	3.0

Passing	C-A-I	Yds	TD	Long	Sack
Weekly, Garrett	13-16-0	166	3	56	1

Receiving	No.	Yards	TD	Long
Montgomery, B.	7	111	3	56
Eakes, Chase	2	51	0	47
Anthony, C.	2	7	0	8
Wolcott, Tyson	2	-3	0	3

Punting	No.	Yds	Avg	Long	In20	TB
Williams, L.	4	141	35.2	40	2	1
TEAM	1	12	12.0	12	0	0

Punt Returns	No.	Yards	TD	Long
Anthony C	1	13	0	13

Kick Returns	No.	Yards	TD	Long
Smiley, Tyler	1	52	0	52
Nelson, Reagan	1	8	0	8

UA-A	Total	Sacks	TFL
4-3	5.5	0.0	0.0
4-3	5.5	0.0	0.0
4-2	5.0	1.0	1.5
3-3	4.5	0.0	0.0
	4-3 4-3 4-2	4-3 5.5 4-3 5.5 4-2 5.0	4-3 5.5 0.0 4-3 5.5 0.0 4-2 5.0 1.0

Nashville Christian

Rushing	No. 0	Gain L	LOSS	Net	TD	Lg	Avg
Carden, Cameron	14	72	3	69	0	22	4.9
Curtis, Jared	12	62	30	32	0	35	2.7
Warmbrod, James	2	21	0	21	1	19	10.5
Haywood, Brock	2	5	0	5	0	4	2.5

Passing	C-A-I	Yds	TD	Long	Sack
Curtis, Jared	10-21-3	195	1	42	4
TEAM	0-2-0	0	0	0	0

Receiving	No.	Yards	TD	Long
Warmbrod, James	4	83	1	35
Smith, Donovan	3	68	0	42
Satterfield, J.	2	41	0	27
Carden, Cameron	1	3	0	3

Punting	No.	Yds	Avg	Long	In20	ТВ
Ellis, Jacob	4	126	31.5	42	1	0

Punt Returns	No.	Yards	TD	Long
Smith, Donovan	1	8	0	8
Robbins, J.	1	12	0	12

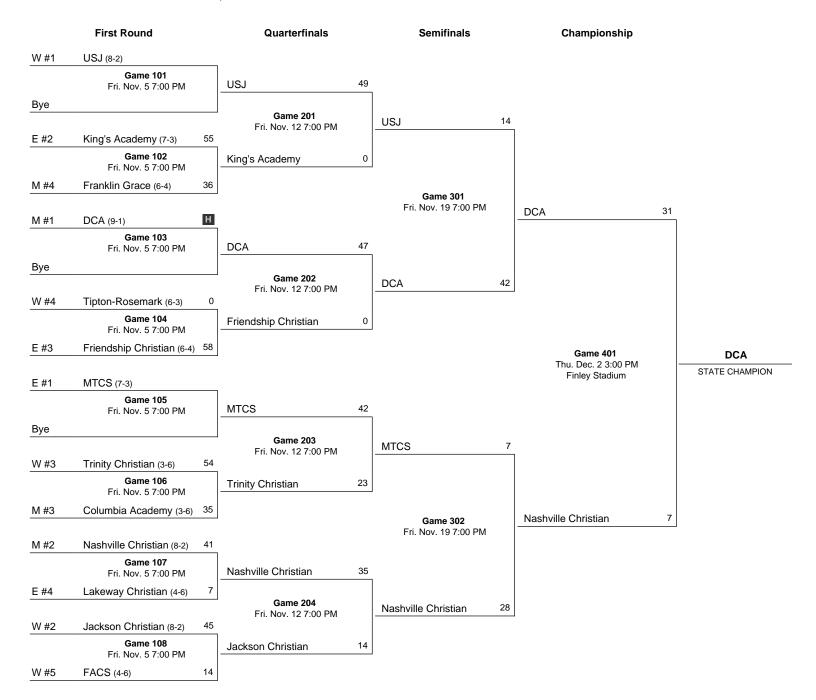
Kick Returns	No.	Yards	TD	Long
Holt, Bryson	2	31	0	20
Smith Donovan	1	13	Ω	13

Tackles	UA-A	Total	Sacks	TFL
Woodard, Peyton	9-0	9.0	0.0	1.0
Carden, Cameron	6-3	7.5	0.0	1.0
Potts, Jaden	6-2	7.0	1.0	2.5
Warmbrod, James	5-1	5.5	0.0	0.0

Qtr	Time	Scoring Play	V-H
1st	05:00	FCS - Montgomery, B. 56 yd pass from Weekly, Garrett (Williams, L. kick), 1-56 0:08	7 - 0
	04:48	NCS - Warmbrod, James 95 yd kickoff return (Martin, Wyatt kick blockd)	7 - 6
	01:27	FCS - Montgomery, B. 17 yd pass from Weekly, Garrett (Williams, L. kick), 4-21 1:42	14 - 6
2nd	07:08	NCS - Warmbrod, James 27 yd pass from Curtis, Jared (Martin, Wyatt kick), 2-19 0:41	14 - 13
	05:24	FCS - Montgomery, B. 4 yd pass from Weekly, Garrett (Williams, L. kick blockd), 4-42 1:28	20 - 13
3rd	09:31	NCS - Holt, Bryson 4 yd run (Martin, Wyatt kick), 6-69 2:24	20 - 20
	06:55	FCS - Wolcott, Tyson 3 yd run (Williams, L. kick), 6-80 2:34	27 - 20
	05:49	FCS - Smiley, Tyler 35 yd interception return (Williams, L. kick)	34 - 20
4th	10:54	NCS - Warmbrod, James 19 yd run (Martin, Wyatt kick), 10-94 2:50	34 - 27







Notes

All times are local time. If the #2 Middle and #2 West teams meet in the Quarterfinals, the #2 Middle team will host. The higher seeded team will host the Semifinal Round. If two schools are the same seed, in odd-numbered years the top team in each bracket shall be the host team.

Scoring Summary (Final) TSSAA Blue Cross Bowl

NASHVILLE CHRISTIAN vs DONELSON CHRISTIAN (Dec 02, 2021 at Chattanooga, TN)

NASHVILLE CHRISTIAN (11-3) vs. DONELSON CHRISTIAN (12-1)

Date: Dec 02, 2021 • Site: Chattanooga, TN • Stadium: Finley Stadium

Attendance:

Score by Quarters	1	2	3	4	Total
NASHVILLE CHRISTIA	0	0	7	0	7
DONELSON CHRISTIA	0	14	17	0	31

Otr Time	Scoring Play	V-H
2nd 11:55	DCA - Jones, Ashton 1 yd run (Ducharme, B. kick), 2-6 0:09	0 - 7
06:36	DCA - Jones, Ashton 1 yd run (Ducharme, B. kick), 7-57 3:21	0 - 14
3rd 07:31	DCA - Sneed, Dayton 58 yd pass from Gaines, B. (Ducharme, B. kick), 4-82 2:32	0 - 21
04:19	DCA - Ducharme, B. 21 yd field goal, 5-44 1:07	0 - 24
02:46	NCS - Satterfield, J. 62 yd pass from Morris, Tyler (Crampton, Macy kick), 5-72 1:26	7 - 24
02:33	DCA - Cook, Jacob 91 yd kickoff return (Ducharme, B. kick)	7 - 31

Kickoff time: 3:07 pm • End of Game: 5:43 pm • Total elapsed time: 2:36

Officials: Referee: Charles Lea; Umpire: Bubba Victory; Linesman: Anthony Holbert; Line judge: Bruce Bailey Sr; Back judge: Steven Webb; Field judge: Randy Mullican;

Side judge: Robert Springer; Center judge: David Erie ECO;

Temperature: 72 • Wind: SW 8 • Weather: Sunny

Most Valuable Player: Jacob Cook, DCA

Team Statistics (Final) TSSAA Blue Cross Bowl

NASHVILLE CHRISTIAN vs DONELSON CHRISTIAN (Dec 02, 2021 at Chattanooga, TN)

	NCS	DCA
FIRST DOWNS	12	10
Rushing	5	5
Passing	6	5
Penalty	1	0
NET YARDS RUSHING	101	129
Rushing Attempts	34	31
Average Per Rush	3.0	4.2
Rushing Touchdowns	0	2
Yards Gained Rushing	147	134
Yards Lost Rushing	46	5
NET YARDS PASSING	154	172
Completions-Attempts-Int	11-21-2	8-20-2
Average Per Attempt	7.3	8.6
Average Per Completion	14.0	21.5
Passing Touchdowns	1	1
TOTAL OFFENSE YARDS	255	301
Total offense plays	55	51
Average Gain Per Play	4.6	5.9
Fumbles: Number-Lost	2-1	1-0
Penalties: Number-Yards	7-49	9-67
PUNTS-YARDS	4-161	1-34
Average Yards Per Punt	40.2	34.0
Net Yards Per Punt	40.2 2	34.0
Inside 20		0
50+ Yards	1 0	0
Touchbacks Fair catch		0
KICKOFFS-YARDS	0 2-98	6-303
Average Yards Per Kickoff	49.0	50.5
Net Yards Per Kickoff	-27.0	31.3
Touchbacks	-27.0	1
Fair Catch Yards	0	0
Punt returns: Number-Yards-TD	0-0-0	0-0-0
Average Per Return	0.0	0.0
Kickoff returns: Number-Yds-TD	5-95-0	2-152-1
Average Per Return	19.0	76.0
Interceptions: Number-Yds-TD	2-11-0	2-84-0
Fumble Returns: Number-Yds-TD	0-0-0	0-0-0
Miscellaneous Yards	0	0
Possession Time	23:49	24:11
1st Quarter	5:21	6:39
2nd Quarter	6:06	5:54
3rd Quarter	8:03	3:57
4th Quarter	4:19	7:41
Third-Down Conversions	3 of 11	5 of 12
Fourth-Down Conversions	1 of 4	1 of 3
Red-Zone Scores-Chances	0-1	3-4
Touchdowns	0-1	2-4
Field goals	0-1	1-4
Sacks By: Number-Yards	0-0	4-32
PAT Kicks	1-1	4-4
Field Goals	0-0	1-1
Points off turnovers	0	7

Individual Statistics (Final) TSSAA Blue Cross Bowl

NASHVILLE CHRISTIAN vs DONELSON CHRISTIAN (Dec 02, 2021 at Chattanooga, TN)

NASHVILLE CHRISTIAN

DONELSON CHRISTIAN

Rushing No. Gain Loss Net TD Lg Avg Strickland, J. 16 76 4 72 0 27 4.5 King, Deion 4 29 5 24 0 27 6.0 King, Jamal 2 10 0 10 0 9 5.0 Morris, Tyler 12 32 37 -5 0 8 -0.4 Totals 34 147 46 101 0 27 3.0	Rushing No. Gain Loss Net TD Lg Avg Jones, Ashton 28 134 2 132 2 27 4.7 Magalei, Nathan 1 0 0 0 0 0 0.0 TEAM 2 0 3 -3 0 0 -1.5 Totals 31 134 5 129 2 27 4.2
Passing C-A-I Yds TD Long Sack Morris, Tyler 11-21-2 154 1 62 4 Totals 11-21-2 154 1 62 4	Passing C-A-I Yds TD Long Sack Gaines, B. 8-20-2 172 1 58 0 Totals 8-20-2 172 1 58 0
Receiving No. Yards TD Long Warmbrod, James 3 24 0 19 Strickland, J. 2 32 0 17 Marsh, Jaelyn 2 17 0 13 Satterfield, J. 1 62 1 62 Smith, Donovan 1 12 0 12 McClary, W. 1 7 0 7 King, Jamal 1 0 0 0 Totals 11 154 1 62	Receiving No. Yards TD Long Sneed, Dayton 4 97 1 58 Magalei, Nathan 3 60 0 43 Booker, Cameron 1 15 0 15 Totals 8 172 1 58
Punting No. Yds Avg Long In20 TB Humes, Aiden 4 161 40.2 53 2 0 Totals 4 161 40.2 53 2 0	Punting No. Yds Avg Long In20 TB Ducharme, B. 1 34 34.0 34 0 0 Totals 1 34 34.0 34 0 0
Returns No Yds Lg	Returns No Yds Lg
Field goals	Field goals Otr Time Dist Result Ducharme, B. 3rd 04:19 21 yards Good
KickoffsNo. YardsAvgTBOBMartin, Wyatt29849.000	KickoffsNo. YardsAvgTBOBDucharme, B.630350.510
All-purpose Run Rcv KR PR IR Total Marsh, Jaelyn 0 17 89 0 0 106 Strickland, J. 72 32 0 0 0 104 Satterfield, J. 0 62 0 0 0 62 Warmbrod, James 0 24 0 0 11 35	All-purpose Run Rcv KR PR IR Total Sneed, Dayton 0 97 61 0 17 175 Jones, Ashton 132 0 0 0 0 132 Magalei, Nathan 0 60 0 0 67 127 Cook, Jacob 0 91 0 0 91

FUMBLES: NASHVILLE CHRISTIAN-Morris, Tyler 2-1. DONELSON CHRISTIAN-Jones, Ashton 1-0.

Defensive Statistics (Final) TSSAA Blue Cross Bowl

NASHVILLE CHRISTIAN vs DONELSON CHRISTIAN (Dec 02, 2021 at Chattanooga, TN)

# NASHVILLE CHRIST	Solo	Ast	Total :	Sacks-Yds	TFL-Yds	FF	FR-Yds	Int-Yds	BrUp	Blks	QBH
8 Hamilton, N.	6	1	6.5	_	1.0-2	-	-	_	1	_	
71 Humes, Aiden	3	6	6.0	-	-	-	-	-	-	-	-
12 Page, Luke	2	3	3.5	-	-	-	-	1-0	-	-	-
52 Humphrey, Alex	2	2	3.0	-	-	-	-	-	-	-	1
20 Page, Logan	2	2	3.0	-	-	-	-	-	1	-	-
9 Smith, Donovan	1	3	2.5	-	-	-	-	-	1	-	-
1 Morris, Tyler	1	2	2.0	-	-	-	-	-	-	-	-
24 Carden, Cameron	0	4	2.0	-	-	-	-	-	-	-	-
66 Bradley, Kevin	0	3	1.5	-	-	-	-	-	-	-	-
3 King, Jamal	1	0	1.0	-	-	-	-	-	-	-	-
43 Andrews, Lawson	1	0	1.0	-	-	-	-	-	-	-	-
15 Satterfield, J.	1	0	1.0	-	-	-	-	-	-	-	-
45 Potts, Jaden	0	2	1.0	-	-	-	-	-	-	-	-
68 Ray, Devin	0	1	0.5	-	-	-	-	-	-	-	-
22 Hoskins, M.	0	1	0.5	-	-	-	-	-	-	-	-
13 Marsh, Jaelyn	0	1	0.5	-	-	-	-	-	-	-	-
50 Kline, Lucas	0	1	0.5	-	-	-	-	-	-	-	-
7 Warmbrod, James	0	0	0.0	-	-	-	-	1-11	-	-	-
Totals	20	32	36.0	0.0-0	1.0-2	0	0-0	2-11	3	0	1
# DONELSON CHRIST	Solo	$\Lambda c +$	T-+-1 (C 1 1/1							
0 01 11		ASI	rotai :	Sacks-Yds	TFL-Yds	FF	FR-Yds	Int-Yds	BrUp	Blks	QBH
9 Cook, Jacob	4	6	7.0	Sacks-Yds -	1.0-5	FF -	FR-Yds -	Int-Yds -	BrUp 1	Blks -	QBH -
18 Harris, Ashton			7.0 5.5	-	1.0-5 -					Blks - -	<u>QBH</u> - -
	4 5 5	6	7.0 5.5 5.5	- - 1.0-9	1.0-5				1	Blks - -	<u>QBH</u> - - 1
18 Harris, Ashton 58 Forsha, Nolan 52 Tolbert, LJ	4 5	6 1	7.0 5.5 5.5 5.0	-	1.0-5 - 2.0-12 2.5-20	-	-	-	1 -	Blks - - -	-
18 Harris, Ashton 58 Forsha, Nolan 52 Tolbert, LJ 33 Russell, Brady	4 5 5 3 3	6 1 1 4 2	7.0 5.5 5.5 5.0 4.0	- - 1.0-9	1.0-5 - 2.0-12	- - 1	- - -	-	1 -	Blks - - - -	-
18 Harris, Ashton 58 Forsha, Nolan 52 Tolbert, LJ 33 Russell, Brady 55 Schierling, G.	4 5 5 3	6 1 1 4	7.0 5.5 5.5 5.0 4.0 3.0	- - 1.0-9 2.5-20	1.0-5 - 2.0-12 2.5-20 1.0-1 -	- 1 1	- - - 1-0	-	1 -	Blks	-
18 Harris, Ashton 58 Forsha, Nolan 52 Tolbert, LJ 33 Russell, Brady 55 Schierling, G. 17 Altom, Stephen	4 5 5 3 3 2	6 1 1 4 2 2 3	7.0 5.5 5.5 5.0 4.0 3.0 2.5	- 1.0-9 2.5-20 -	1.0-5 - 2.0-12 2.5-20	- 1 1	- - - 1-0	-	1 -	Blks	-
18 Harris, Ashton 58 Forsha, Nolan 52 Tolbert, LJ 33 Russell, Brady 55 Schierling, G. 17 Altom, Stephen 64 Lyles, David	4 5 5 3 3 2 1	6 1 1 4 2 2	7.0 5.5 5.5 5.0 4.0 3.0 2.5 2.0	- 1.0-9 2.5-20 -	1.0-5 - 2.0-12 2.5-20 1.0-1 -	- 1 1 -	- - - 1-0 -	- - - - -	1 - - - -	Blks	-
18 Harris, Ashton 58 Forsha, Nolan 52 Tolbert, LJ 33 Russell, Brady 55 Schierling, G. 17 Altom, Stephen	4 5 5 3 3 2 1 1	6 1 1 4 2 2 3	7.0 5.5 5.5 5.0 4.0 3.0 2.5 2.0	- 1.0-9 2.5-20 -	1.0-5 - 2.0-12 2.5-20 1.0-1 -	- 1 1 -	- - - 1-0 -	- - - -	1 - - - -	Blks	-
18 Harris, Ashton 58 Forsha, Nolan 52 Tolbert, LJ 33 Russell, Brady 55 Schierling, G. 17 Altom, Stephen 64 Lyles, David 7 Magalei, Nathan 28 Sims, Joseph	4 5 5 3 3 2 1	6 1 1 4 2 2 3 2	7.0 5.5 5.5 5.0 4.0 3.0 2.5 2.0 1.5	- 1.0-9 2.5-20 - - -	1.0-5 - 2.0-12 2.5-20 1.0-1 -	- 1 1 -	- - - 1-0 -	- - - - -	- - - - - -	Blks	-
18 Harris, Ashton 58 Forsha, Nolan 52 Tolbert, LJ 33 Russell, Brady 55 Schierling, G. 17 Altom, Stephen 64 Lyles, David 7 Magalei, Nathan	4 5 5 3 3 2 1 1 1 1	6 1 1 4 2 2 3 2	7.0 5.5 5.5 5.0 4.0 3.0 2.5 2.0	- 1.0-9 2.5-20 - - - -	1.0-5 - 2.0-12 2.5-20 1.0-1 -	- 1 1 -	- - - 1-0 -	- - - - -	- - - - - -	Blks	-
18 Harris, Ashton 58 Forsha, Nolan 52 Tolbert, LJ 33 Russell, Brady 55 Schierling, G. 17 Altom, Stephen 64 Lyles, David 7 Magalei, Nathan 28 Sims, Joseph	4 5 5 3 3 2 1 1 1	6 1 1 4 2 2 3 2 1 1	7.0 5.5 5.5 5.0 4.0 3.0 2.5 2.0 1.5	- 1.0-9 2.5-20 - - - - -	1.0-5 - 2.0-12 2.5-20 1.0-1 -	- 1 1 -	- - - 1-0 -	- - - - - - 1-67	- - - - - -	Blks	-
18 Harris, Ashton 58 Forsha, Nolan 52 Tolbert, LJ 33 Russell, Brady 55 Schierling, G. 17 Altom, Stephen 64 Lyles, David 7 Magalei, Nathan 28 Sims, Joseph 12 Gaines, B. 22 Hackett, Conner 54 Francis, Aidan	4 5 5 3 3 2 1 1 1 1	6 1 1 4 2 2 3 2 1 1 0	7.0 5.5 5.5 5.0 4.0 3.0 2.5 2.0 1.5 1.5	- 1.0-9 2.5-20 - - - - -	1.0-5 - 2.0-12 2.5-20 1.0-1 -	- 1 1 -	- - - 1-0 -	- - - - - - 1-67	- - - - - -	Blks	-
18 Harris, Ashton 58 Forsha, Nolan 52 Tolbert, LJ 33 Russell, Brady 55 Schierling, G. 17 Altom, Stephen 64 Lyles, David 7 Magalei, Nathan 28 Sims, Joseph 12 Gaines, B. 22 Hackett, Conner	4 5 5 3 3 2 1 1 1 1 1	6 1 1 4 2 2 3 2 1 1 0 0	7.0 5.5 5.5 5.0 4.0 3.0 2.5 2.0 1.5 1.0 1.0	- 1.0-9 2.5-20 - - - - - -	1.0-5 - 2.0-12 2.5-20 1.0-1 -	- 1 1 -	- - - 1-0 -	- - - - - - 1-67	- - - - - -	Blks	-
18 Harris, Ashton 58 Forsha, Nolan 52 Tolbert, LJ 33 Russell, Brady 55 Schierling, G. 17 Altom, Stephen 64 Lyles, David 7 Magalei, Nathan 28 Sims, Joseph 12 Gaines, B. 22 Hackett, Conner 54 Francis, Aidan	4 5 5 3 3 2 1 1 1 1 1	6 1 1 4 2 2 3 2 1 1 0 0	7.0 5.5 5.5 5.0 4.0 3.0 2.5 2.0 1.5 1.0 1.0	- 1.0-9 2.5-20 - - - - - -	1.0-5 - 2.0-12 2.5-20 1.0-1 -	- 1 1 -	- - - 1-0 -	- - - - - - 1-67	- - - - - -	Blks	-
18 Harris, Ashton 58 Forsha, Nolan 52 Tolbert, LJ 33 Russell, Brady 55 Schierling, G. 17 Altom, Stephen 64 Lyles, David 7 Magalei, Nathan 28 Sims, Joseph 12 Gaines, B. 22 Hackett, Conner 54 Francis, Aidan 63 Barnett, G.	4 5 5 3 3 2 1 1 1 1 1 1	6 1 1 4 2 2 3 2 1 1 0 0 0	7.0 5.5 5.5 5.0 4.0 3.0 2.5 2.0 1.5 1.0 1.0	- 1.0-9 2.5-20 - - - - - -	1.0-5 - 2.0-12 2.5-20 1.0-1 -	- 1 1 -	- - - 1-0 -	- - - - - - 1-67 - - -	- - - - - - - - -	Blks	-
18 Harris, Ashton 58 Forsha, Nolan 52 Tolbert, LJ 33 Russell, Brady 55 Schierling, G. 17 Altom, Stephen 64 Lyles, David 7 Magalei, Nathan 28 Sims, Joseph 12 Gaines, B. 22 Hackett, Conner 54 Francis, Aidan 63 Barnett, G. 19 Sneed, Dayton	4 5 5 3 3 2 1 1 1 1 1 1 1 0 0	6 1 1 4 2 2 3 2 1 1 0 0 0 2	7.0 5.5 5.5 5.0 4.0 3.0 2.5 2.0 1.5 1.0 1.0 1.0	- 1.0-9 2.5-20 - - - - - - - - -	1.0-5 - 2.0-12 2.5-20 1.0-1 -	- 1 1 -	- - - 1-0 -	- - - - - - 1-67 - - -	- - - - - - - - -	Blks	-

Drive Chart (By Team) (Final) TSSAA Blue Cross Bowl

NASHVILLE CHRISTIAN vs DONELSON CHRISTIAN (Dec 02, 2021 at Chattanooga, TN)

			Drive S	tarted		Drive	e Ended	Consum	ned
Team	Qtr	Spot	Time	Obtained	Spot	Time	How lost	PI - Yds	TOP
NCS	1st	N11	08:09	Interception	N47	04:33	Punt	6 - 36	3:36
NCS		N49	01:49	Interception	D37	00:04	Interception	4 - 14	1:45
NCS	2nd	N20	11:55	Kickoff	N27	09:57	Punt	3 - 7	1:58
NCS		N27	06:23	Kickoff	N22	04:14	Punt	3 - (5)	2:09
NCS		N24	02:47	Punt	D46	01:01	Interception	6 - 30	1:46
NCS	3rd	N33	11:55	Kickoff	N29	10:03	Punt	3 - (4)	1:52
NCS		N20	07:21	Kickoff	N48	05:26	Downs	6 - 28	1:55
NCS		N28	04:12	Kickoff	D00	02:46	*TOUCHDOWN	5 - 72	1:26
NCS		N34	02:26	Kickoff	D40	00:05	Downs	7 - 26	2:21
NCS	4th	N42	09:05	Downs	N40	07:17	Downs	4 - (2)	1:48
NCS		N35	03:01	Downs	D27	00:30	Fumble	8 - 38	2:31 .

	1st	2nd	3rd	4th	1st	2nd	
NASHVILLE CHRISTI	Qtr	Qtr	Qtr	Qtr	Half	Half	Total
Time of possession	05:21	06:06	08:03	04:19	11:27	12:22	23:49
3rd down conversions	0-1	1-3	2-5	0-2	1-4	2-7	3-11
Average field position	N30	N23	N28	N38	N26	N32	N29
4th down conversions	0-0	0-0	0-2	1-2	0-0	1-4	1-4

			Drive S	tarted		Driv	e Ended	Consumed		
Team	Qtr	Spot	Time	Obtained	Spot	Time	How lost	PI - Yds	TOP	
DCA	1st	N26	12:00	Kickoff	N10	08:09	Interception	6 - 16	3:51.	
DCA		D11	04:33	Punt	D38	01:49	Interception	7 - 27	2:44	
DCA		N06	00:04	Interception	NOO	11:55	*TOUCHDOWN	2 - 6	0:09 .	
DCA	2nd	D43	09:57	Punt	NOO	06:36	*TOUCHDOWN	7 - 57	3:21.	
DCA		D42	04:14	Punt	D42	02:47	Punt	3 - 0	1:27	
DCA		D35	01:01	Interception	D39	00:00	End of half	3 - 4	1:01	
DCA	3rd	D18	10:03	Punt	NOO	07:31	*TOUCHDOWN	4 - 82	2:32	
DCA		N48	05:26	Downs	N04	04:19	*FIELD GOAL	5 - 44	1:07.	
DCA		NOO	02:33	Kickoff	NOO	02:33	*TOUCHDOWN	0 - 0	0:00	
DCA		D40	00:05	Downs	N42	09:05	Downs	7 - 18	3:00	
DCA	4th	N40	07:17	Downs	N35	03:01	Downs	7 - 5	4:16	
DCA		D27	00:30	Fumble	D26	00:00	End of half	1 - (1)	0:30	

	1st	2nd	3rd	4th	1st	2nd	
DONELSON CHRISTI	Qtr	Qtr	Qtr	Qtr	Half	Half	Total
Time of possession	06:39	05:54	03:57	07:41	12:33	11:38	24:11
3rd down conversions	3-4	0-3	0-1	2-4	3-7	2-5	5-12
Average field position	N41	D40	N48	D43	D49	D49	D49
4th down conversions	0-0	1-1	0-0	0-2	1-1	0-2	1-3

Drive Chart (By Quarter) (Final) TSSAA Blue Cross Bowl NASHVILLE CHRISTIAN vs DONELSON CHRISTIAN (Dec 02, 2021 at Chattanooga, TN)

			Drive S	tarted		Driv	Consum	ned	
Team	Qtr	Spot	Time	Obtained	Spot	Time	How lost	PI - Yds	TOP
DCA	1st	N26	12:00	Kickoff	N10	08:09	Interception	6 - 16	3:51.
NCS		N11	08:09	Interception	N47	04:33	Punt	6 - 36	3:36
DCA		D11	04:33	Punt	D38	01:49	Interception	7 - 27	2:44
NCS		N49	01:49	Interception	D37	00:04	Interception	4 - 14	1:45
DCA		N06	00:04	Interception	NOO	11:55	*TOUCHDOWN	2 - 6	0:09 .
NCS	2nd	N20	11:55	Kickoff	N27	09:57	Punt	3 - 7	1:58
DCA		D43	09:57	Punt	NOO	06:36	*TOUCHDOWN	7 - 57	3:21 .
NCS		N27	06:23	Kickoff	N22	04:14	Punt	3 - (5)	2:09
DCA		D42	04:14	Punt	D42	02:47	Punt	3 - 0	1:27
NCS		N24	02:47	Punt	D46	01:01	Interception	6 - 30	1:46
DCA		D35	01:01	Interception	D39	00:00	End of half	3 - 4	1:01
NCS	3rd	N33	11:55	Kickoff	N29	10:03	Punt	3 - (4)	1:52
DCA		D18	10:03	Punt	NOO	07:31	*TOUCHDOWN	4 - 82	2:32
NCS		N20	07:21	Kickoff	N48	05:26	Downs	6 - 28	1:55
DCA		N48	05:26	Downs	NO4	04:19	*FIELD GOAL	5 - 44	1:07 .
NCS		N28	04:12	Kickoff	D00	02:46	*TOUCHDOWN	5 - 72	1:26
DCA		NOO	02:33	Kickoff	NOO	02:33	*TOUCHDOWN	0 - 0	0:00
NCS		N34	02:26	Kickoff	D40	00:05	Downs	7 - 26	2:21
DCA		D40	00:05	Downs	N42	09:05	Downs	7 - 18	3:00
NCS	4th	N42	09:05	Downs	N40	07:17	Downs	4 - (2)	1:48
DCA		N40	07:17	Downs	N35	03:01	Downs	7 - 5	4:16
NCS		N35	03:01	Downs	D27	00:30	Fumble	8 - 38	2:31 .
DCA		D27	00:30	Fumble	D26	00:00	End of half	1 - (1)	0:30

Play-by-Play Summary (1st quarter) NASHVILLE CHRISTIAN vs DONELSON CHRISTIAN (Dec 02, 2021 at Chattanooga, TN)

Captains: NCS 1, 2; DCA 54, 55, 7 NCS wins toss and defers choice to 2nd half; DCA will receive Martin, Wyatt kickoff 47 yards to the DCA13, Sneed, Dayton return 61 yards to the NCS26 (Andrews, Lawson). 1-10 NCS 26 Jones, Ashton rush for 5 yards to the NCS21 (Morris, Tyler; Humes, Aiden). 2-5 NCS 21 Jones, Ashton rush for 1 yard to the NCS20 (Bradley, Kevin; Humes, Aiden). 3-4 NCS 20 Jones, Ashton rush for 17 yards to the NCS3, 1ST DOWN DCA (Page, Luke). R1 1-G NCS 03 Jones, Ashton rush for loss of 2 yards to the NCS5 (Hamilton, N.). Timeout DONELSON CHRISTIAN, clock 09:06. 2-G NCS 05 2-G NCS 05 PENALTY DCA false start 5 yards to the NCS10. Magalei, Nathan rush for no gain to the NCS10 (Page, Logan). 2-G NCS 10 Gaines, B. pass intercepted by Warmbrod, James at the NCSO, Warmbrod, James return 11 3-G NCS 10 yards to the NCS11 (Gaines, B.). 6 plays, 16 yards, 3:51 NASHVILLE CHRISTIAN drive start at 08:09. 1-10 NCS 11 Strickland, J. rush for 9 yards to the NCS20 (Harris, Ashton) 2-1 NCS 20 Strickland, J. rush for 7 yards to the NCS27, 1ST DOWN NCS (Lyles, David). R1 1-10 NCS 27 Strickland, J. rush for 27 yards to the DCA46, 1ST DOWN NCS (Cook, Jacob). R2 1-10 DCA 46 PENALTY NCS delay of game (Morris, Tyler) 5 yards to the NCS49. 1-15 NCS 49 Morris, Tyler pass incomplete to Satterfield, J. (Sneed, Dayton). 2-15 NCS 49 Timeout NASHVILLE CHRISTIAN, clock 05:48. Strickland, J. rush for loss of 4 yards to the NCS45 (Russell, Brady), PENALTY NCS 2-15 NCS 49 holding (Flowers, R.) 10 yards to the NCS39, NO PLAY. 2-25 NCS 39 Morris, Tyler pass incomplete to Smith, Donovan (Sneed, Dayton). 3-25 NCS 39 PENALTY NCS delay of game (Morris, Tyler) 5 yards to the NCS34. 3-30 NCS 34 Morris, Tyler pass complete to Marsh, Jaelyn for 13 yards to the NCS47. 4-17 NCS 47 Humes, Aiden punt 42 yards to the DCA11, out-of-bounds. 6 plays, 36 yards, 3:36 DONELSON CHRISTIAN drive start at 04:33. 1-10 DCA 11 Jones, Ashton rush for 1 yard to the DCA12 (Humphrey, Alex). 2-9 DCA 12 Gaines, B. pass incomplete to Magalei, Nathan. 3-9 DCA 12 Gaines, B. pass complete to Booker, Cameron for 15 yards to the DCA27, 1ST DOWN DCA, P2 out-of-bounds (Hamilton, N.). 1-10 DCA 27 Gaines, B. pass incomplete to Sneed, Dayton. 2-10 DCA 27 PENALTY DCA false start 5 yards to the DCA22. 2-15 DCA 22 Gaines, B. pass complete to Magalei, Nathan for 13 yards to the DCA35, out-of-bounds (Satterfield, J.). 3-2 DCA 35 Jones, Ashton rush for no gain to the DCA35, fumble by Jones, Ashton recovered by DCA R3 Tolbert, LJ at DCA38, 1ST DOWN DCA. 1-10 DCA 38 Gaines, B. pass intercepted by Page, Luke at the NCS49, Page, Luke return 0 yards to the NCS49. 7 plays, 27 yards, 2:44 NASHVILLE CHRISTIAN drive start at 01:49. King, Jamal rush for 9 yards to the DCA42 (Magalei, Nathan). 1-10 NCS 49 Strickland, J. rush for 15 yards to the DCA27, 1ST DOWN NCS, clock 01:03, PENALTY NCS 2-1 DCA 42 R3 holding (Warmbrod, James) 10 yards to the DCA37. 1-20 DCA 37 1-10 DCA 37 Strickland, J. rush for no gain to the DCA37 (Barnett, G.; Lyles, David). Morris, Tyler pass intercepted by Magalei, Nathan at the DCA27, Magalei, Nathan return 67 2-10 DCA 37 yards to the NCS6 (King, Jamal). 4 plays, 14 yards, 1:45 DONELSON CHRISTIAN drive start at 00:04.

1-G NCS 06 Jones, Ashton rush for 5 yards to the NCS1, out-of-bounds (Hamilton, N.; Hoskins, M.) END OF 1st QUARTER: DONELSON CHRISTIAN 0, NASHVILLE CHRISTIAN 0

		Time		1st D	Downs Conversions			sions			
Quarter Summary	Score	Poss	R	Р	Χ	Т	3rd	4th	Rushing	Passing	Penalties
NASHVILLE CHRISTI	0	05:21	3	0	0	3	0-1	0-0	6-67	1-4-1-13	4-30
DONELSON CHRISTI	Ο	06.39	2	1	Ω	3	3-4	Ω - Ω	8-30	2-6-2-28	2-10

Quickie Statistics (1st quarter) NASHVILLE CHRISTIAN vs DONELSON CHRISTIAN (Dec 02, 2021 at Chattanooga, TN)

	NCS	DCA
Score	0	0
FIRST DOWNS	3	3
RUSHES-YARDS (NET)	6-67	8-30
PASSING YDS (NET)	13	28
Passes Att-Comp-Int	4-1-1	6-2-2
TOTAL OFFENSE PLAYS-YARDS	10-80	14-58
Fumble Returns-Yards	0-0	0-0
Punt Returns-Yards	0-0	0-0
Kickoff Returns-Yards	0-0	1-61
Interception Returns-Yards	2-11	1-67
Punts (Number-Avg)	1-42.0	0-0.0
Fumbles-Lost	0-0	1-0
Penalties-Yards	4-30	2-10
Possession Time	05:21	06:39
Third-Down Conversions	0 of 1	3 of 4
Fourth-Down Conversions	0 of 0	0 of 0

NASHVILLE CHI	RISTIAN	DONELSON CHRISTIAN					
Rushing Strickland, J. King, Jamal	No. Gain Loss Net TD Lg Avg 5 58 0 58 0 27 11.6 1 9 0 9 0 9 9.0	Rushing No. Gain Loss Net TD Lg Avg Jones, Ashton 7 32 2 30 0 17 4.3 Magalei, Nathan 1 0 0 0 0 0 0 0 0.0					
Passing Morris, Tyler	C-A-I Yds TD Long Sack 1-4-1 13 0 13 0	Passing C-A-I Yds TD Long Sack Gaines, B. 2-6-2 28 0 15 0					
Receiving Marsh, Jaelyn	No. Yards TD Long 1 13 0 13	ReceivingNo.YardsTDLongBooker, Cameron115015Magalei, Nathan113013					
Punting Humes, Aiden	No. Yds Avg Long In20 TB 1 42 42.0 42 1 0	Punting No. Yds Avg Long In20 TB					
Punt Returns	No. Yards TD Long	Punt Returns No. Yards TD Long					
Kick Returns	No. Yards TD Long	Kick ReturnsNo. YardsTD LongSneed, Dayton1 61 0 61					
Tackles	UA-A Total Sacks TFL	Tackles UA-A Total Sacks TFL					
Hamilton, N.	2-1 2.5 0.0 1.0	Lyles, David 1-1 1.5 0.0 0.0					
King, Jamal	1-0 1.0 0.0 0.0	Gaines, B. 1-0 1.0 0.0 0.0					
Andrews, Lawson	1-0 1.0 0.0 0.0	Magalei, Nathan 1-0 1.0 0.0 0.0					
Page. Luke	1-0 1.0 0.0 0.0	Cook Jacob 1-0 1.0 0.0 0.0					

Play-by-Play Summary (2nd quarter) NASHVILLE CHRISTIAN vs DONELSON CHRISTIAN (Dec 02, 2021 at Chattanooga, TN)

2-G NCS 01 2-G NCS 01 1-G NCS 03	Start of 2nd quarter, clock 12:00. Jones, Ashton rush for 1 yard to the NCSO, TOUCHDOWN, clock 11:55. Ducharme, B. kick attempt good.	
1-0 1003 03	DONELSON CHRISTIAN 7, NASHVILLE CHRISTIAN 0	
	2 plays, 6 yards, 0:09	
NASHVILLE CHRIST 1-10 NCS 20 2-10 NCS 20 3-2 NCS 28 4-3 NCS 27	Ducharme, B. kickoff 60 yards to the NCSO, touchback. TIAN drive start at 11:55. Strickland, J. rush for no gain to the NCS20 (Cook, Jacob; Tolbert, LJ). Strickland, J. rush for 8 yards to the NCS28 (Harris, Ashton). Strickland, J. rush for loss of 1 yard to the NCS27 (Russell, Brady). Humes, Aiden punt 30 yards to the DCA43, out-of-bounds.	
501151 0011 01151 03	3 plays, 7 yards, 1:58	
1-10 DCA 43	out-of-bounds (Hamilton, N.).	P4
1-10 NCS 40 2-4 NCS 34	Jones, Ashton rush for 27 yards to the NCS7, 1ST DOWN DCA (Smith, Donovan; Potts, Jaden), PENALTY NCS illegal block (Carden, Cameron) 4 yards to the NCS3.	R5
1-G NCS 03 1-G NCS 03 2-G NCS 02	Timeout DONELSON CHRISTIAN, clock 07:46.	
2-G NCS 02 3-G NCS 01 4-G NCS 01	Jones, Ashton rush for 1 yard to the NCS1 (Humes, Aiden; Carden, Cameron). Jones, Ashton rush for no gain to the NCS1 (Carden, Cameron; Bradley, Kevin). Jones, Ashton rush for 1 yard to the NCS0, TOUCHDOWN, clock 06:36.	
1-G NCS 03		
	DONELSON CHRISTIAN 14, NASHVILLE CHRISTIAN 0	
	7 plays, 57 yards, 5:43 Ducharme, B. kickoff 57 yards to the NCS3, Marsh, Jaelyn return 34 yards to the NCS37, clock 06:23, PENALTY NCS holding (McClary, W.) 10 yards to the NCS27, 1st and 10, NCS ball on NCS27.	
1-10 NCS 27 2-10 NCS 27 2-15 NCS 22	Morris, Tyler pass complete to King, Jamal for no gain to the NCS27 (Cook, Jacob). PENALTY NCS substitution infraction 5 yards to the NCS22. Morris, Tyler pass incomplete to Warmbrod, James.	
3-15 NCS 22 4-15 NCS 22	Strickland, J. rush for no gain to the NCS22 (Barnett, G.; Sims, Joseph). Humes, Aiden punt 36 yards to the DCA42, downed. 3 plays, minus 5 yards, 2:22	
1-10 DCA 42	David) 12 yards to the DCA30, NO PLAY.	
1-22 DCA 30 2-22 DCA 30 3-10 DCA 42	Gaines, B. pass complete to Sneed, Dayton for 12 yards to the DCA42 (Hamilton, N.). Gaines, B. pass incomplete to Sneed, Dayton.	
4-10 DCA 42		
1-10 NCS 24	3 plays, 0 yards, 1:27 TIAN drive start at 02:47. Strickland, J. rush for no gain to the NCS24 (Francis, Aidan).	
2-10 NCS 24 3-10 NCS 24	Morris, Tyler pass incomplete to Strickland, J Morris, Tyler pass complete to Smith, Donovan for 12 yards to the NCS36, 1ST DOWN NCS, out-of-bounds.	P4
1-10 NCS 36 2-9 NCS 37	Morris, Tyler rush for 1 yard to the NCS37 (Tolbert, LJ). Morris, Tyler pass complete to Strickland, J. for 17 yards to the DCA46, 1ST DOWN NCS (Cook, Jacob; Harris, Ashton).	P5
1-10 DCA 46	Morris, Tyler pass intercepted by Sneed, Dayton at the DCA18, Sneed, Dayton return 17 yards to the DCA35 (Ray, Devin; Marsh, Jaelyn). 6 plays, 30 yards, 1:46	
DONELSON CHRIST	FIAN drive start at 01:01.	
1-10 DCA 35 1-15 DCA 30	Alex), PENALTY DCA illegal shift 5 yards to the DCA30, NO PLAY.	
2-10 DCA 35		
2-10 DCA 35	Jones, Ashton rush for 6 yards to the DCA41 (Page, Logan).	
3-4 DCA 41	Timeout NASHVILLE CHRISTIAN, clock 00:13.	
3-4 DCA 41	TEAM rush for loss of 2 yards to the DCA39. End of half, clock 00:00.	
	3 plays, 4 yards, 1:01	

END OF 2nd QUARTER: DONELSON CHRISTIAN 14, NASHVILLE CHRISTIAN 0

Play-by-Play Summary (2nd quarter) NASHVILLE CHRISTIAN vs DONELSON CHRISTIAN (Dec 02, 2021 at Chattanooga, TN)

		Time		1st Downs			Conver	sions			
Quarter Summary	Score	Poss	R	Р	Χ	Т	3rd	4th	Rushing	Passing	Penalties
NASHVILLE CHRISTI	0	03:44	0	2	0	2	1-3	0-0	6-8	3-6-1-29	3-19
DONELSON CHRISTI	14	08:16	1	1	0	2	0-3	1-1	10-46	2-4-0-29	2-17

Quickie Statistics (Halftime) NASHVILLE CHRISTIAN vs DONELSON CHRISTIAN (Dec 02, 2021 at Chattanooga, TN)

	NCS	DCA
Score	0	14
FIRST DOWNS	5	5
RUSHES-YARDS (NET)	12-75	18-76
PASSING YDS (NET)	42	57
Passes Att-Comp-Int	10-4-2	10-4-2
TOTAL OFFENSE PLAYS-YARDS	22-117	28-133
Fumble Returns-Yards	0-0	0-0
Punt Returns-Yards	0-0	0-0
Kickoff Returns-Yards	1-34	1-61
Interception Returns-Yards	2-11	2-84
Punts (Number-Avg)	3-36.0	1-34.0
Fumbles-Lost	0-0	1-0
Penalties-Yards	7-49	4-27
Possession Time	09:05	14:55
Third-Down Conversions	1 of 4	3 of 7
Fourth-Down Conversions	0 of 0	1 of 1

NASHVILLE CH	IRISTIAN	DONELSON CHR	RISTIAN	
Rushing	No. Gain Loss Net TD Lg Avg	Rushing	No. Gain Loss Net TD	La Ava
Strickland, J.	10 66 1 65 0 27 6.5	Jones, Ashton	16 80 2 78 2	
King, Jamal	1 9 0 9 0 9 9.0	Magalei, Nathan	1 0 0 0 0	
Morris, Tyler	1 1 0 1 0 1 1.0	TEAM	1 0 2 -2 0	
Morris, Tylei	1 1 0 1 0 1 1.0	I EAIVI	1 0 2 -2 0	0 -2.0
Passing	C-A-I Yds TD Long Sack	Passing	C-A-I Yds TD Lo	
Morris, Tyler	4-10-2 42 0 17 0	Gaines, B.	4-10-2 57 0	17 0
Receiving	No. Yards TD Long	Receiving	No. Yards TD Lon	q
Strickland, J.	1 17 0 17	Sneed, Dayton		7
Marsh, Jaelyn	1 13 0 13	Booker, Cameron	1 15 0 1	5
Smith, Donovan	1 12 0 12	Magalei, Nathan		3
King, Jamal	1 0 0 0	agairi, ilainai		
Punting	No. Yds Avg Long In20 TB	Punting	No. Yds Avg Long	In20 TB
Humes, Aiden	3 108 36.0 42 1 0	Ducharme, B.	1 34 34.0 34	0 0
Punt Returns	No. Yards TD Long	Punt Returns	No. Yards TD Long	n
T diff (Ctdiff)	140. Taras TB Long	T diff (Ctdiff)	No. Taras TD Eon	<u>9</u> .
Kick Returns	No. Yards TD Long	Kick Returns	No. Yards TD Long	9_
Marsh, Jaelyn	1 34 0 34	Sneed, Dayton	1 61 0 6	1
Tackles	UA-A Total Sacks TFL	Tackles	UA-A Total Sacks	TFL
Hamilton, N.	5-1 5.5 0.0 1.0	Cook, Jacob	2-2 3.0 0.0	0.0
Humes, Aiden	1-4 3.0 0.0 0.0	Harris, Ashton	2-1 2.5 0.0	0.0
Page, Logan	2-0 2.0 0.0 0.0	Tolbert, LJ	1-1 1.5 0.0	0.0
Humphrey, Alex	1-0 1.0 0.0 0.0	Lyles, David	1-1 1.5 0.0	0.0
riampin cy, riick	1.0 0.0 0.0	Lylos, David	1.0 0.0	0.0
Qtr Time	Scoring Play			V-H
2nd 11:55	DCA - Jones, Ashton 1 yd run (Ducharm	ne, B. kick), 2-6 0:09	,	0 - 7
06:36	DCA - Jones, Ashton 1 yd run (Ducharm			0 - 14

Play-by-Play Summary (3rd quarter) NASHVILLE CHRISTIAN vs DONELSON CHRISTIAN (Dec 02, 2021 at Chattanooga, TN)

	Start of 3rd quarter, clock 12:00.	
4-6 DCA 39		
	Ducharme, B. kickoff 50 yards to the NCS10, Marsh, Jaelyn return 23 yards to the NCS33	
NACHVILLE CUDIC	(Hackett, Conner).	
	STIAN drive start at 11:55. Strickland Lirush for 1 yard to the NCS34 (Cook, Jacob Alton, Stephen)	
1-10 NCS 33 2-9 NCS 34	Strickland, J. rush for 1 yard to the NCS34 (Cook, Jacob; Altom, Stephen). Strickland, J. rush for 4 yards to the NCS38 (Schierling, G.).	
3-5 NCS 38	Morris, Tyler sacked for loss of 9 yards to the NCS29 (Forsha, Nolan).	
4-14 NCS 29	Humes, Aiden punt 53 yards to the DCA18, out-of-bounds.	
111 1100 27	3 plays, minus 4 yards, 1:52	
DONELSON CHRIS	TIAN drive start at 10:03.	
1-10 DCA 18	Gaines, B. pass complete to Magalei, Nathan for 4 yards to the DCA22 (Smith,	
	Donovan; Page, Luke).	
2-6 DCA 22		R6
	Tyler; Smith, Donovan).	
1-10 DCA 44	, , ,	
2-7 DCA 47	, , ,	5.7
2-12 DCA 42		P7
1 C NCC 03	TOUCHDOWN, clock 07:31.	
1-G NCS 03	B Ducharme, B. kick attempt good. DONELSON CHRISTIAN 21, NASHVILLE CHRISTIAN 0	
	4 plays, 82 yards, 2:42	
	Ducharme, B. kickoff 44 yards to the NCS16, Marsh, Jaelyn return 4 yards to the NCS20	
	(Gober, Wesley; Cook, Jacob).	
NASHVILLE CHRIS	STIAN drive start at 07:21.	
1-10 NCS 20	Morris, Tyler pass complete to McClary, W. for 7 yards to the NCS27, out-of-bounds	
	(Harris, Åshton).	
2-3 NCS 27	King, Deion rush for 27 yards to the DCA46, 1ST DOWN NCS, out-of-bounds (Harris, Ashton).	R6
1-10 DCA 46	Timeout DONELSON CHRISTIAN, clock 07:02.	
1-10 DCA 46	PENALTY DCA encroachment 5 yards to the DCA41.	
1-5 DCA 41	King, Deion rush for no gain to the DCA41 (Forsha, Nolan; Cook, Jacob).	
2-5 DCA 41	Timeout NASHVILLE CHRISTIAN, clock 06:21.	
2-5 DCA 41	Morris, Tyler rush for loss of 5 yards to the DCA46 (Altom, Stephen).	
3-10 DCA 46 4-10 DCA 46	Morris, Tyler pass incomplete to Strickland, J Morris, Tyler sacked for loss of 6 yards to the NCS48 (Tolbert, LJ; Hyatt, Luke).	
4-10 DCA 40	6 plays, 28 yards, 1:55	
DONELSON CHRIS	TIAN drive start at 05:26.	
1-10 NCS 48		
1-15 DCA 47		P8
	out-of-bounds (Morris, Tyler).	
1-G NCS 10	Jones, Ashton rush for 6 yards to the NCS4 (Carden, Cameron; Humes, Aiden).	
2-G NCS 04		
3-G NCS 04		
4-G NCS 04		
	DONELSON CHRISTIAN 24, NASHVILLE CHRISTIAN 0	
	5 plays, 44 yards, 1:14 Ducharma, B. kickoff 39 yards to the NCS32, Pobbins, L. roturn 6 yards to the NCS39	
	Ducharme, B. kickoff 38 yards to the NCS22, Robbins, J. return 6 yards to the NCS28 (Sims, Joseph).	
NASHVII I F CHRIS	STIAN drive start at 04:12.	
1-10 NCS 28	Morris, Tyler rush for 5 yards to the NCS33, out-of-bounds (Russell, Brady).	
2-5 NCS 33	Morris, Tyler pass incomplete to Satterfield, J., QB hurry by Forsha, Nolan.	
3-5 NCS 33	Morris, Tyler rush for 4 yards to the NCS37, fumble forced by Forsha, Nolan, fumble by	R7
	Morris, Tyler recovered by NCS Flowers, R. at NCS38, 1ST DOWN NCS.	
1-10 NCS 38	Strickland, J. rush for no gain to the NCS38 (Schierling, G.; Tolbert, LJ).	
2-10 NCS 38	Morris, Tyler pass complete to Satterfield, J. for 62 yards to the DCAO, 1ST DOWN NCS,	P8
1.0 001.00	TOUCHDOWN, clock 02:46.	
1-G DCA 03	Crampton, Macy kick attempt good.	
	DONELSON CHRISTIAN 24, NASHVILLE CHRISTIAN 7	
	5 plays, 72 yards, 1:39 Martin, Wyatt kickoff 51 yards to the DCA9, Cook, Jacob return 91 yards to the NCSO,	
	TOUCHDOWN, clock 02:33.	
1-G NCS 03		
	DONELSON CHRISTIAN 31, NASHVILLE CHRISTIAN 7	
	0 plays, 0 yards, 0:20	
	Ducharme, B. kickoff 54 yards to the NCS6, Marsh, Jaelyn return 28 yards to the NCS34	
	(Sneed, Dayton: Altom, Stephen)	

(Sneed, Dayton; Altom, Stephen). NASHVILLE CHRISTIAN drive start at 02:26.

1-10 NCS 34 Strickland, J. rush for 4 yards to the NCS38, out-of-bounds (Magalei, Nathan; Altom, Stephen).

Play-by-Play Summary (3rd quarter) NASHVILLE CHRISTIAN vs DONELSON CHRISTIAN (Dec 02, 2021 at Chattanooga, TN)

2-6	NCS 38	King, Deion rush for 2 yards to the NCS40 (Russell, Brady; Tolbert, LJ).	
3-4	NCS 40	Morris, Tyler pass complete to Strickland, J. for 15 yards to the DCA45, 1ST DOWN NCS	P9
		(Cook, Jacob).	
1-10	DCA 45	King, Jamal rush for 1 yard to the DCA44 (Schierling, G.).	
2-9	DCA 44	Morris, Tyler pass incomplete to Marsh, Jaelyn.	
3-9	DCA 44	Morris, Tyler rush for 4 yards to the DCA40 (Lyles, David; Cook, Jacob), PENALTY NCS	
		holding declined.	
4-5	DCA 40	Morris, Tyler pass incomplete to Marsh, Jaelyn (Cook, Jacob).	
		7 plays, 26 yards, 2:21	

DONELSON CHRISTIAN drive start at 00:05.

1-10 DCA 40

Jones, Ashton rush for 2 yards to the DCA42 (Humes, Aiden; Page, Luke). END OF 3rd QUARTER: DONELSON CHRISTIAN 31, NASHVILLE CHRISTIAN 7

		Time		1st D	owns	5	Conver	sions			
Quarter Summary	Score	Poss	R	Р	Χ	Т	3rd	4th	Rushing	Passing	Penalties
NASHVILLE CHRISTI	7	07:47	2	2	0	4	2-5	0-2	14-33	3-7-0-84	0-0
DONELSON CHRISTI	17	04:01	1	2	0	3	0-1	0-0	4-33	3-5-0-105	3-15

Quickie Statistics (3rd quarter) NASHVILLE CHRISTIAN vs DONELSON CHRISTIAN (Dec 02, 2021 at Chattanooga, TN)

Score

04:19

02:46

02:33

FIRST DOWNS

RUSHES-YARDS (NET)

TOTAL OFFENSE PLAYS-YARDS

DCA - Ducharme, B. 21 yd field goal, 5-44 1:14

NCS - Satterfield, J. 62 yd pass from Morris, Tyler (Crampton, Macy kick), 5-72 1:39

DCA - Cook, Jacob 91 yd kickoff return (Ducharme, B. kick)

PASSING YDS (NET)

Passes Att-Comp-Int

NCS

26-108

17-7-2

43-234

126

7

9

DCA

22-109

15-7-2

37-271

31

162

8

0 - 24

7 - 24

7 - 31

TO THE OTTENSET EXTENSION	10 201	07 271
Fumble Returns-Yards	0-0	0-0
Punt Returns-Yards	0-0	0-0
Kickoff Returns-Yards	5-95	2-152
Interception Returns-Yards	2-11	2-84
Punts (Number-Avg)	4-40.2	1-34.0
Fumbles-Lost	1-0	1-0
Penalties-Yards	7-49	7-42
Possession Time	16:52	18:56
Third-Down Conversions	3 of 9	3 of 8
Fourth-Down Conversions	0 of 2	1 of 1
Tourth Bown conversions	0 01 2	1 01 1
NASHVILLE CHRISTIAN	DONELSON CHE	RISTIAN
Rushing No. Gain Loss Net TD Lg Avg	Rushing	No. Gain Loss Net TD Lg Avg
Strickland, J. 14 75 1 74 0 27 5.3	Jones, Ashton	20 113 2 111 2 27 5.6
King, Deion 3 29 0 29 0 27 9.7	Magalei, Nathan	1 0 0 0 0 0.0
King, Jamal 2 10 0 10 0 9 5.0	TEAM	1 0 2 -2 0 0 -2.0
Morris, Tyler 7 15 20 -5 0 5 -0.7		
Passing C-A-I Yds TD Long Sack	Passing	C-A-I Yds TD Long Sack
Morris, Tyler 7-17-2 126 1 62 2	Gaines, B.	7-15-2 162 1 58 0
,		N V I TO I
Receiving No. Yards TD Long	Receiving	No. Yards TD Long
Strickland, J. 2 32 0 17	Sneed, Dayton	3 87 1 58
Satterfield, J. 1 62 1 62	Magalei, Nathan	3 60 0 43
Marsh, Jaelyn 1 13 0 13	Booker, Cameron	1 15 0 15
Smith, Donovan 1 12 0 12		
Punting No. Yds Avg Long In20 TB	Punting	No. Yds Avg Long In20 TB
Humes, Aiden 4 161 40.2 53 2 0	Ducharme, B.	1 34 34.0 34 0 0
Punt Returns No. Yards TD Long	Punt Returns	No. Yards TD Long
		· · · · · · · · · · · · · · · · · · ·
Kick Returns No. Yards TD Long	Kick Returns	No. Yards TD Long
Marsh, Jaelyn 4 89 0 34	Cook, Jacob	1 91 1 91
Robbins, J. 1 6 0 6	Sneed, Dayton	1 61 0 61
Tackles UA-A Total Sacks TFL	Tackles	UA-A Total Sacks TFL
Hamilton, N. 5-1 5.5 0.0 1.0	Cook, Jacob	3-6 6.0 0.0 0.0
Humes, Aiden 1-6 4.0 0.0 0.0	Harris, Ashton	4-1 4.5 0.0 0.0
Page, Luke 2-2 3.0 0.0 0.0	Tolbert, LJ	1-4 3.0 0.5 0.5
Page, Logan 2-0 2.0 0.0 0.0	Schierling, G.	2-1 2.5 0.0 0.0
	5 .	
Otr Time Scoring Play	D 1111 2 1 2 -	V-H
2nd 11:55 DCA - Jones, Ashton 1 yd run (Ducharm		
06:36 DCA - Jones, Ashton 1 yd run (Ducharm		
3rd O7: 31 DCA - Sneed, Dayton 58 yd pass from Gaines, B. (Duch		0 - 21

Play-by-Play Summary (4th quarter) NASHVILLE CHRISTIAN vs DONELSON CHRISTIAN (Dec 02, 2021 at Chattanooga, TN)

2-8 DCA 4. 2-8 DCA 4. 3-4 DCA 4. 1-10 NCS 4. 2-5 NCS 4. 3-3 NCS 4. 4-3 NCS 4.	Jones, Ashton rush for 4 yards to the DCA46 (Humes, Aiden). Jones, Ashton rush for 5 yards to the NCS49, 1ST DOWN DCA (Smith, Donovan). Jones, Ashton rush for 5 yards to the NCS44 (Humphrey, Alex; Bradley, Kevin). Jones, Ashton rush for 2 yards to the NCS42 (Page, Logan; Carden, Cameron). Gaines, B. pass incomplete to Sneed, Dayton (Hamilton, N.), QB hurry by Humphrey, Alex.	R9
1-10 NCS 42	Morris, Tyler rush for 8 yards to the 50 yardline (Russell, Brady).	
2-2 NCS 50	Strickland, J. rush for 1 yard to the DCA49 (Russell, Brady; Schierling, G.).	
3-1 DCA 49	Strickland, J. rush for loss of 3 yards to the NCS48 (Forsha, Nolan).	
4-4 NCS 48	Morris, Tyler sacked for loss of 8 yards to the NCS40 (Tolbert, LJ).	
	4 plays, minus 2 yards, 1:48	
DONELSON CHRIS	TIAN drive start at 07:17.	
1-10 NCS 4		
2-9 NCS 3		
3-6 NCS 3		P10
1 10 NCC 2	(Hamilton, N.).	
1-10 NCS 20 2-9 NCS 20		
2-9 NC3 2	holding (Forsha, Nolan) 10 yards to the NCS35, NO PLAY.	
2-19 NCS 3		
3-19 NCS 3	, , , ,	
3-19 NCS 3	· · · · · · · · · · · · · · · · · · ·	
4-19 NCS 3	' I ' ' ' ' ' ' ' ' ' ' ' ' ' ' ' ' ' '	
	7 plays, 5 yards, 4:16	
	STIAN drive start at 03:01.	
1-10 NCS 35	Morris, Tyler pass complete to Warmbrod, James for no gain to the NCS35 (Forsha, Nolan).	
2-10 NCS 35	Morris, Tyler pass complete to Marsh, Jaelyn for 4 yards to the NCS39.	
3-6 NCS 39	Morris, Tyler rush for 4 yards to the NCS43, out-of-bounds.	D4.0
4-2 NCS 43	Morris, Tyler pass complete to Warmbrod, James for 5 yards to the NCS48, 1ST DOWN NCS.	P10
1-10 NCS 48	Morris, Tyler rush for 5 yards to the DCA47, out-of-bounds (Forsha, Nolan), PENALTY DCA personal foul 15 yards to the DCA32, 1ST DOWN NCS.	X11
1-10 DCA 32	1st and 10.	
1-10 DCA 32	Morris, Tyler pass complete to Warmbrod, James for 19 yards to the DCA13, 1ST DOWN NCS	P12
1 10 50/102	(Harris, Ashton).	
1-10 DCA 13	King, Deion rush for loss of 5 yards to the DCA18 (Cook, Jacob).	
2-15 DCA 18	Morris, Tyler sacked for loss of 9 yards to the DCA27 (Tolbert, LJ), fumble by Morris,	
	Tyler recovered by DCA Tolbert, LJ at DCA27.	
	8 plays, 38 yards, 2:31	
	TIAN drive start at 00:30.	
1-10 DCA 2	TEAM rush for loss of 1 yard to the DCA26.	

End of game, clock 00:00.

1 play, minus 1 yard, 0:30

FINAL SCORE: DONELSON CHRISTIAN 31, NASHVILLE CHRISTIAN 7

		Time		1st D	owns	3	Conve	rsions			
Quarter Summary	Score	Poss	R	Р	Χ	Т	3rd	4th	Rushing	Passing	Penalties
NASHVILLE CHRISTI	0	04:19	0	2	1	3	0-2	1-2	8-(-7)	4-4-0-28	0-0
DONELSON CHRISTI	0	07:41	1	1	0	2	2-4	0-2	9-20	1-5-0-10	2-25

Quickie Statistics (4th quarter) NASHVILLE CHRISTIAN vs DONELSON CHRISTIAN (Dec 02, 2021 at Chattanooga, TN)

Score

02:46

02:33

FIRST DOWNS

RUSHES-YARDS (NET)

TOTAL OFFENSE PLAYS-YARDS

PASSING YDS (NET)

Fumble Returns-Yards

Punt Returns-Yards

Passes Att-Comp-Int

NCS

34-101

21-11-2

55-255

7

12

154

0-0

0-0

DCA

31

10

172

0-0

0-0

7 - 24 7 - 31

31-129

20-8-2

51-301

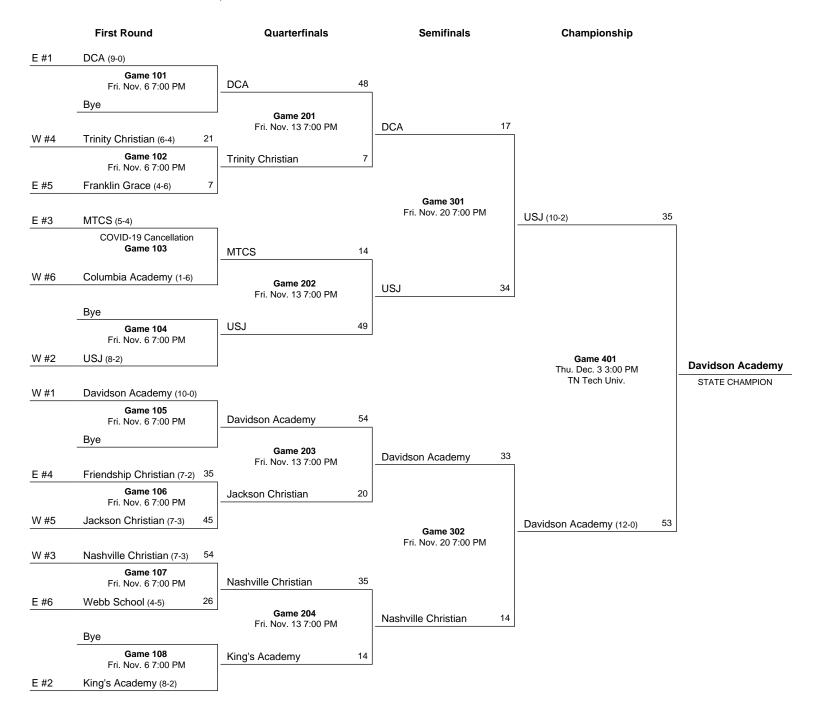
Punt Returns-yards	0-0
Kickoff Returns-Yards	5-95 2-152
Interception Returns-Yards	2-11 2-84
Punts (Number-Avg)	4-40.2 1-34.0
Fumbles-Lost	2-1 1-0
Penalties-Yards	7-49 9-67
Possession Time	21:11 26:37
Third-Down Conversions	3 of 11 5 of 12
Fourth-Down Conversions	1 of 4 1 of 3
NASHVILLE CHRISTIAN	DONELSON CHRISTIAN
Rushing No. Gain Loss Net TD Lg Avg	Rushing No. Gain Loss Net TD Lg Avg
Strickland, J. 16 76 4 72 0 27 4.5	Jones, Ashton 28 134 2 132 2 27 4.7
King, Deion 4 29 5 24 0 27 6.0 King, Jamal 2 10 0 10 0 9 5.0	Magalei, Nathan 1 0 0 0 0 0.0 TEAM 2 0 3 -3 0 0 -1.5
J.	TEAM 2 0 3 -3 0 0 -1.5
Morris, Tyler 12 32 37 -5 0 8 -0.4	
Descina CAL Vde TD Long Cook	Dossing CAL Vds TD Long Cook
Passing C-A-I Yds TD Long Sack Morris, Tyler 11-21-2 154 1 62 4	Passing C-A-I Yds TD Long Sack Gaines, B. 8-20-2 172 1 58 0
Worts, Tylei 11-21-2 134 1 62 4	Gaines, b. 6-20-2 1/2 1 56 0
Receiving No. Yards TD Long	Receiving No. Yards TD Long
Warmbrod, James 3 24 0 19	Sneed, Dayton 4 97 1 58
Strickland, J. 2 32 0 17	Magalei, Nathan 3 60 0 43
Marsh, Jaelyn 2 17 0 13	Booker, Cameron 1 15 0 15
Satterfield, J. 1 62 1 62	booker, carrieron i 13 0 13
Satterneta, J. 1 02 1 02	
Punting No. Yds Avg Long In20 TB	Punting No. Yds Avg Long In20 TB
Humes, Aiden 4 161 40.2 53 2 0	Ducharme, B. 1 34 34.0 34 0 0
Punt Returns No. Yards TD Long	Punt Returns No. Yards TD Long
Kick Returns No. Yards TD Long	Kick Returns No. Yards TD Long
Marsh, Jaelyn 4 89 0 34	Cook, Jacob 1 91 1 91
Robbins, J. 1 6 0 6	Sneed, Dayton 1 61 0 61
	· ·
Tackles UA-A Total Sacks TFL	Tackles UA-A Total Sacks TFL
Hamilton, N. 6-1 6.5 0.0 1.0	Cook, Jacob 4-6 7.0 0.0 1.0
Humes, Aiden 3-6 6.0 0.0 0.0	Harris, Ashton 5-1 5.5 0.0 0.0
Page, Luke 2-3 3.5 0.0 0.0	Forsha, Nolan 5-1 5.5 1.0 2.0
Humphrey, Alex 2-2 3.0 0.0 0.0	Tolbert, LJ 3-4 5.0 2.5 2.5
Otr Time Scoring Play	V-H
2nd 11:55 DCA - Jones, Ashton 1 yd run (Ducharm	
06:36 DCA - Jones, Ashton 1 yd run (Ducharm	
3rd O7: 31 DCA - Sneed, Dayton 58 yd pass from Gaines, B. (Duc	
04:19 DCA - Ducharme, B. 21 yd field goal, 5-	44 1:14 0 - 24
O2: 46 NCS Satterfield 1.62 vd pass from Marris Tylor (Crai	mpton Macy kick) 5.72.1:30 724

NCS - Satterfield, J. 62 yd pass from Morris, Tyler (Crampton, Macy kick), 5-72 1:39

DCA - Cook, Jacob 91 yd kickoff return (Ducharme, B. kick)





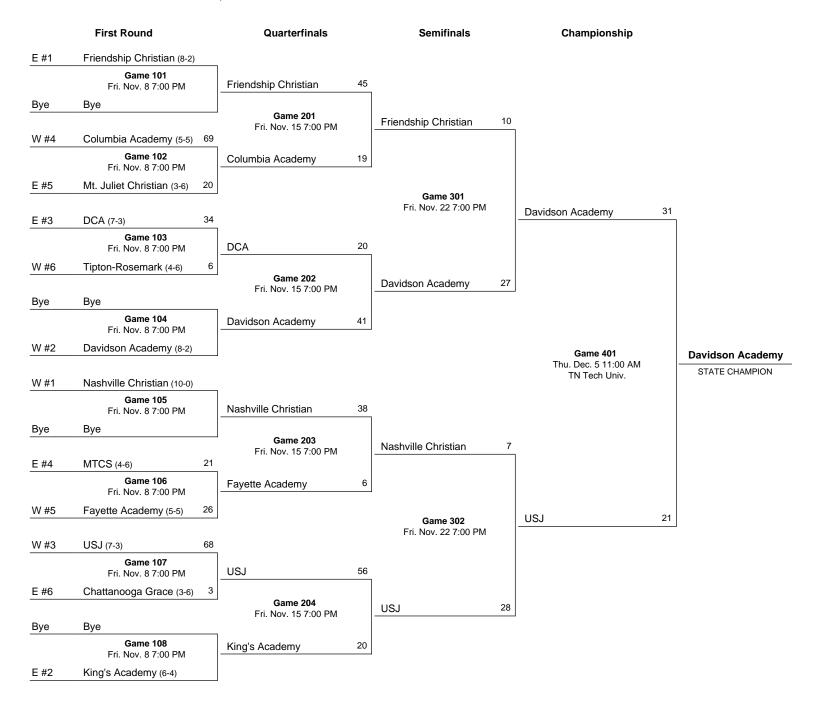


Notes

All times are local time. In the semifinal round the higher seeded team in each bracket shall host. If the two teams are the same seed, in even-numbered years the bottom team in each bracket shall be the host team.





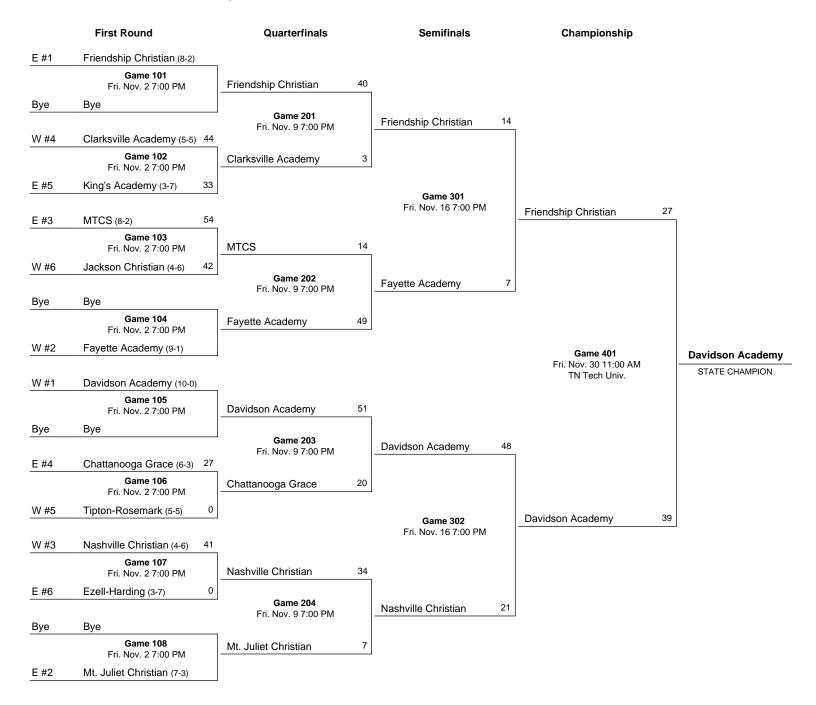


Notes

All times are local time. In the semifinal round the higher seeded team in each bracket shall host. If the two teams are the same seed, in odd-numbered years the top team in each bracket shall be the host team.





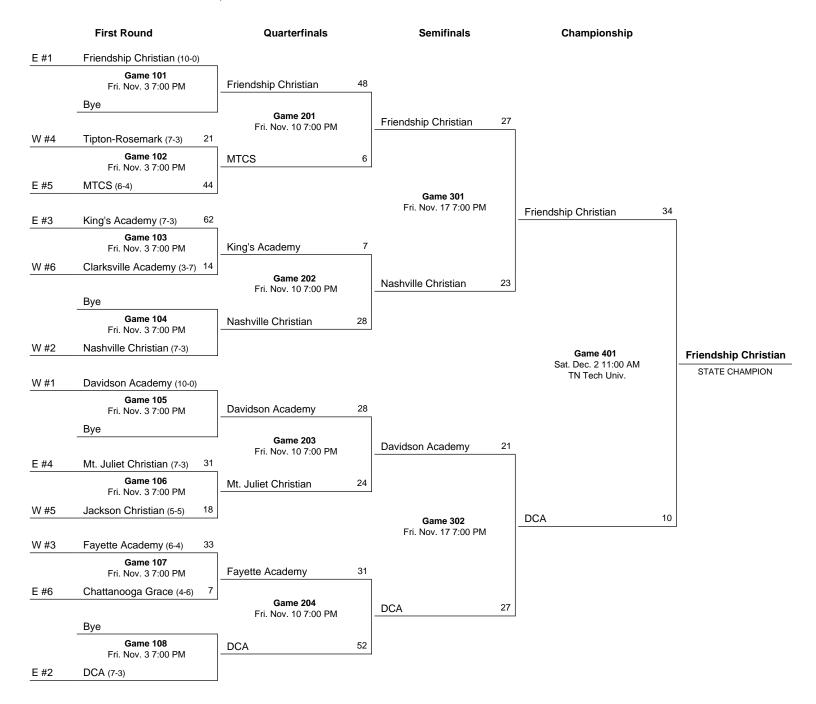


Notes

All times are local time. In the semifinal round the higher seeded team in each bracket shall host. If the two teams are the same seed, in even-numbered years the bottom team in each bracket shall be the host team.








Notes

All times are local time. In the semifinal round the higher seeded team in each bracket shall host. If the two teams are the same seed, in odd-numbered years the top team in each bracket shall be the host team.

2016 Class 1A State Football Playoffs








Notes:

All times are local time. In the first and second rounds the higher seeded team shall be the host school. In the third round and semifinals in even-numbered years the bottom team in each bracket shall be the host team. If two teams from the same region meet in the third round, the team seeded higher in the region standings shall host.

2015 Class 1A State Football Playoffs

November 6 - December 5, 2015





Notes:

All times are local time. In the first and second rounds the higher seeded team shall be the host school. In the third round and semifinals in odd-numbered years the top team in each bracket shall be the host team. If two teams from the same region meet in the third round, the team seeded higher in the region standings shall host.

Scoring Summary (Final) The Automated ScoreBook Nashville Christian vs Greenback (Dec 04, 2015 at Cookeville, Tenn.)

Nashville Christian (14-1) vs. Greenback (12-3)

Date: Dec 04, 2015 • Site: Cookeville, Tenn. • Stadium: Tucker Stadium

Attendance:

Score by Quarters	1	2	3	4	Total
Nashville Christian	14	21	7	0	42
Greenback	0	7	0	7	14

Qtr Time	Scoring Play	V-H
1st 07:03	NASH - Daniel Bituli 41 yd run (Blake Barfield rush failed), 4-74 1:57	6 - 0
02:29	NASH - Mareio McGraw 19 yd run (Kyle Tidwell rush), 8-65 3:28	14 - 0
2nd 11:05	NASH - Kyle Tidwell 13 yd run (Stetson Marlin kick), 8-80 3:04	21 - 0
07:52	NASH - Jaylon Jackson 51 yd pass from Kyle Tidwell (Stetson Marlin kick), 2-46 0:14	28 - 0
03:01	NASH - Mareio McGraw 66 yd run (Stetson Marlin kick), 2-59 0:54	35 - 0
00:28	GREEN - Tucker Brown 11 yd pass from Hunter Willis (Creed Ramsey kick), 7-32 0:56	35 - 7
3rd 00:49	NASH - Blake Barfield 30 yd run (Stetson Marlin kick), 8-52 4:13	42 - 7
4th 01:22	P GREEN - Kayne Roberts 9 yd run (Creed Ramsey kick), 15-88 11:27	42 - 14

Kickoff time: 11 AM • End of Game: 1:50 • Total elapsed time: 2:50

Officials: Referee: David Porter; Umpire: Rick Milton; Linesman: Chris Duke; Line judge: Matt Bradshaw; Back judge: Jeff Jennings; Field judge: Billy Cotten;

Side judge: Darren Brown; Center judge: ECO: James Maxey; Temperature: 48 • Wind: NNE @ 3 • Weather: Sunny and cold

Offensive MVP: Mareio McGraw - Nash. Christian Defensive MVP: Jesse Watson - Nash. Christian

Team Statistics (Final) The Automated ScoreBook Nashville Christian vs Greenback (Dec 04, 2015 at Cookeville, Tenn.)

	NASH	GREEN
FIRST DOWNS	18	11
Rushing	12	4
Passing	4	6
Penalty	2	1
NET YARDS RUSHING	281	60
Rushing Attempts	45	17
Average Per Rush	6.2	3.5
Rushing Touchdowns	5	1
Yards Gained Rushing	310	78
Yards Lost Rushing	29	18
NET YARDS PASSING	128	186
Completions-Attempts-Int	5-10-1	16-37-4
Average Per Attempt	12.8	5.0
Average Per Completion	25.6	11.6
Passing Touchdowns	1	1
TOTAL OFFENSE YARDS	409	246
Total offense plays	55	54
Average Gain Per Play	7.4	4.6
Fumbles: Number-Lost	1-1	2-2
Penalties: Number-Yards	11-91	6-56
PUNTS-YARDS	1-42	2-73
Average Yards Per Punt	42.0	36.5
Net Yards Per Punt	22.0	32.5
Inside 20	0	0
50+ Yards	0	0
Touchbacks	1	0
Fair catch	0	0
KICKOFFS-YARDS	7-335	1-19
Average Yards Per Kickoff	47.9	19.0
Net Yards Per Kickoff	33.7	19.0
Touchbacks	1	0
Punt returns: Number-Yards-TD	2-8-0	0-0-0
Average Per Return	4.0	0.0
Kickoff returns: Number-Yds-TD	1-0-0	6-79-0
Average Per Return	0.0	13.2
Interceptions: Number-Yds-TD	4-35-0	1-16-0
Fumble Returns: Number-Yds-TD	0-0-0	0-0-0
Miscellaneous Yards	0	0
Possession Time	24:52	23:08
1st Quarter	8:33	3:27
2nd Quarter	5:37	6:23
3rd Quarter	9:20	2:40
4th Quarter	1:22	10:38
Third-Down Conversions	3 of 10	4 of 11
Fourth-Down Conversions	2 of 4	2 of 4
Red-Zone Scores-Chances	2-3	2-3
Touchdowns	2-3	2-3
Field goals	0-3	0-3
Sacks By: Number-Yards	1-11	1-10
PAT Kicks	4-4	2-2
Field Goals	0-0	0-0
Points off turnovers	21	7

Individual Statistics (Final) The Automated ScoreBook Nashville Christian vs Greenback (Dec 04, 2015 at Cookeville, Tenn.)

Nashville Christian

Greenback

Rushing Mareio McGraw Kyle Tidwell Blake Barfield Daniel Bituli Lelan Wilhoite Howard TEAM Totals	No. Gain Loss Net TD Lg Avg 12 116 2 114 2 66 9.5 12 73 11 62 1 30 5.2 10 63 2 61 1 30 6.1 3 46 0 46 1 41 15.3 2 9 2 7 0 9 3.5 2 3 7 -4 0 3 -2.0 4 0 5 -5 0 0 -1.2 45 310 29 281 5 66 6.2	Rushing No. Gain Loss Net TD Lg Avg Hunter Willis 8 45 12 33 0 24 4.1 Kayne Roberts 7 31 2 29 1 9 4.1 Breeden Gilbert 1 2 0 2 0 2 2.0 Devin Divine 1 0 4 -4 0 0 -4.0 Totals 17 78 18 60 1 24 3.5
Passing Kyle Tidwell Totals	C-A-I Yds TD Long Sack 5-10-1 128 1 51 1 5-10-1 128 1 51 1	Passing C-A-I Yds TD Long Sack Hunter Willis 16-36-4 186 1 40 1 Kayne Roberts 0-1-0 0 0 0 0 Totals 16-37-4 186 1 40 1
Receiving TJ Neal Jaylon Jackson Mareio McGraw Bryce Collier Totals	No. Yards TD Long 2 44 0 30 1 51 1 51 1 26 0 26 1 7 0 7 5 128 1 51	Receiving No. Yards TD Long Tavin Kilpatrick 5 71 0 14 Kayne Roberts 4 81 0 40 Tylor Jones 2 11 0 10 Devin Divine 2 3 0 3 Tucker Brown 1 11 1 11 Breeden Gilbert 1 7 0 7 Hunter Caldwell 1 2 0 2 Totals 16 186 1 40
Punting Howard Totals	No. Yds Avg Long In20 TB 1 42 42.0 42 0 1 1 42 42.0 42 0 1	Punting No. Yds Avg Long In20 TB Hunter Willis 2 73 36.5 38 0 0 Totals 2 73 36.5 38 0 0
Returns Lelan Wilhoite DuSean Sayles Jesse Watson Howard Totals	Punt Kickoff Intercept No Yds Lg No Yds Lg No Yds Lg 2 8 5 0 0 0 0 0 0 0 0 0 0 0 0 1 16 16 0 0 0 0 0 0 3 19 19 0 0 0 1 0 0 0 0 0 2 8 5 1 0 0 4 35 19	Returns No Yds Lg
Field goals	Qtr Time Dist Result	Field goals
Kickoffs Howard	No. Yards Avg TB OB 7 335 47.9 1 0	KickoffsNo. YardsAvgTBOBHunter Willis11919.000
All-purpose Mareio McGraw Kyle Tidwell Blake Barfield Jaylon Jackson	Run Rcv KR PR IR Total 114 26 0 0 0 140 62 0 0 0 62 61 0 0 0 61 0 51 0 0 0 51	All-purpose Run Rcv KR PR IR Total Kayne Roberts 29 81 51 0 16 177 Tavin Kilpatrick 0 71 0 0 0 71 Hunter Willis 33 0 0 0 0 33 Tylor Jones 0 11 21 0 0 32

FUMBLES: Nashville Christian-Lelan Wilhoite 1-1. Greenback-Tavin Kilpatrick 1-1; Devin Divine 1-1.

Defensive Statistics (Final) The Automated ScoreBook Nashville Christian vs Greenback (Dec 04, 2015 at Cookeville, Tenn.)

# Nashville Christian	Solo	Ast	Total	Sacks-Yds	TFL-Yds	FF	FR-Yds	Int-Yds	BrUp	Blks	QBH
2 Jesse Watson	4	2	6	-	-	1	-	2-19	-	-	-
27 Andrew Sullivan	4	1	5	1.0-11	1.0-11	-	-	-	3	-	1
57 Nate Hargrove	4	0	4	-	1.0-1	-	-	-	-	-	1
55 Austin Shelton	4	0	4	-	2.0-7	1	-	-	-	-	2
22 Blake Barfield	3	0	3	-	-	-	-	-	-	-	-
35 Daniel Bituli	3	0	3	-	-	-	1-0	-	-	-	-
28 Howard	3	0	3	-	-	-	-	1-0	2	-	-
12 Mareio McGraw	2	0	2	-	-	-	-	-	2	-	-
26 Xavier Myers	2	Ο	2	-	-	-	-	-	-	-	-
6 DuSean Sayles	1	1	2	-	-	-	-	1-16	2	-	-
25 Carter Clark	1	0	1	-	-	-	-	-	-	-	-
11 Lelan Wilhoite	1	0	1	-	-	-	-	-	-	-	-
13 TJ Neal	1	Ο	1	-	-	-	-	-	-	-	-
9 Jaylon Jackson	1	0	1	-	-	-	-	-	-	-	-
56 Brant Lawless	0	0	0	-	-	-	1-0	-	-	-	
Totals	34	4	38	1.0-11	4.0-19	2	2-0	4-35	9	0	4
# Greenback	Solo			Sacks-Yds	TFL-Yds	FF	FR-Yds	Int-Yds	BrUp	Blks	QBH
50 Josh Silvey	6	2	8	0.5-5	0.5-5	-	-	-	-	-	-
2 Tylor Jones	5	1	6	-	-	-	-	-	-	-	-
44 Tucker Brown	5	0	5	-	1.0-2	-	-	-	1	-	-
53 Jaden Harris	4	1	5	-	-	-	-	-	-	-	-
76 Michael Thacker	4	0	4	-	-	1	-	-	-	-	-
20 Kevin Ogle	2	2	4	-	-	-	-	-	-	-	-
8 Hunter Willis	3	0	3	-	-	-	-	-	-	-	-
1 Kayne Roberts	3	0	3	-	1.0-7	-	-	1-16	-	-	-
33 Tavin Kilpatrick	2	1	3	-	-	-	-	-	-	-	-
9 Hunter Caldwell	2	0	2	-	1.0-1	-	-	-	-	-	-
3 Bryce Hanley	2	0	2	-	1.0-2	-	1-0	-	-	-	-
71 Ian Milsaps	1	0	1	-	-	-	-	-	-	-	-
6 Breeden Gilbert	1	Ο	1	-	-	-	-	-	-	-	-
29 Jacob Rhyne	1	0	1	-	-	-	-	-	-	-	-
16 Timmy Russell	0	1	1	-	-	-	-	-	-	-	-
54 Daniel Summers	0	1	1	0.5-5	0.5-5	-	-	-	-	-	-
15 Jake Allison	0	1	1	_	_	_	_	_	_	_	_
Totals	41	10	51	1.0-10	5.0-22	1	1-0	1-16	1	0	0

Drive Chart (By Team) (Final) The Automated ScoreBook Nashville Christian vs Greenback (Dec 04, 2015 at Cookeville, Tenn.)

			Drive S		Drive	Consum	ned		
Team	Qtr	Spot	Time	Obtained	Spot	Time	How lost	PI - Yds	TOP
NASH	1st	N30	10:50	Punt	N28	09:51	Interception	3 - (2)	0:59
NASH		N26	09:00	Downs	G00	07:03	*TOUCHDOWN	4 - 74	1:57
NASH		N35	05:57	Punt	G00	02:29	*TOUCHDOWN	8 - 65	3:28 .
NASH		N20	02:09	Interception	G00	11:05	*TOUCHDOWN	8 - 80	3:04.
NASH	2nd	G46	08:06	Downs	G00	07:52	*TOUCHDOWN	2 - 46	0:14
NASH		G35	07:03	Fumble	G27	04:06	Downs	7 - 8	2:57.
NASH		N41	03:55	Fumble	G00	03:01	*TOUCHDOWN	2 - 59	0:54
NASH		N34	01:33	Interception	N32	01:24	Fumble	1 - (2)	0:09
NASH		N41	00:28	Kickoff .	N40	00:00	End of half	1 - (1)	0:28
NASH	3rd	N45	12:00	Kickoff	G42	09:18	Punt	4 - 13	2:42
NASH		G26	08:26	Interception	G26	06:01	Downs	4 - 0	2:25
NASH		N48	05:02	Interception	G00	00:49	*TOUCHDOWN	8 - 52	4:13
NASH	4th	N43	01:22	Kickoff	N39	00:00	End of half	3 - (4)	1:22

	1st	2nd	3rd	4th	1st	2nd	
Nashville Christian	Qtr	Qtr	Qtr	Qtr	Half	Half	Total
Time of possession	08:33	05:37	09:20	01:22	14:10	10:42	24:52
3rd down conversions	2-4	0-1	1-4	0-1	2-5	1-5	3-10
Average field position	N27	N47	G45	N43	N38	G48	N42
4th down conversions	1-1	0-1	1-2	0-0	1-2	1-2	2-4

			Drive S	tarted		Driv	e Ended	Consum	ned
Team	Qtr	Spot	Time	Obtained	Spot	Time	How lost	PI - Yds	TOP
GREEN	1st	G23	12:00	Kickoff	G28	10:50	Punt	3 - 5	1:10
GREEN		N25	09:51	Interception	N26	09:00	Downs	4 - (1)	0:51
GREEN		G30	07:03	Kickoff	G32	05:57	Punt	3 - 2	1:06
GREEN		N40	02:29	Kickoff	N40	02:09	Interception	1 - 0	0:20
GREEN	2nd	G20	11:05	Kickoff	G46	08:06	Downs	7 - 26	2:59
GREEN		G34	07:52	Kickoff	G35	07:03	Fumble	2 - 1	0:49
GREEN		G27	04:06	Downs	N41	03:55	Fumble	1 - 32	0:11
GREEN		G20	03:01	Kickoff	N10	01:33	Interception	6 - 70	1:28.
GREEN		N32	01:24	Fumble	NOO	00:28	*TOUCHDOWN	7 - 32	0:56.
GREEN	3rd	G40	12:00	Possession	G40	12:00	Kickoff	0 - 0	0:00
GREEN		G20	09:18	Punt	G28	08:26	Interception	3 - 8	0:52
GREEN		G26	06:01	Downs	G15	05:02	Interception	2 - (11)	0:59
GREEN		G12	00.49	Kickoff	NOO	01.22	*TOUCHDOWN	15 - 88	11.2

	1st	2nd	3rd	4th	1st	2nd	
Greenback	Qtr	Qtr	Qtr	Qtr	Half	Half	Total
Time of possession	03:27	06:23	02:40	10:38	09:50	13:18	23:08
3rd down conversions	0-3	2-4	0-1	2-3	2-7	2-4	4-11
Average field position	G47	G33	G19	-	G39	G19	G34
4th down conversions	0-1	1-2	0-0	1-1	1-3	1-1	2-4

Drive Chart (By Quarter) (Final) The Automated ScoreBook Nashville Christian vs Greenback (Dec 04, 2015 at Cookeville, Tenn.)

			Drive S	tarted		Driv	Consum	ned	
Team	Qtr	Spot	Time	Obtained	Spot	Time	How lost	PI - Yds	TOP
GREEN	1st	G23	12:00	Kickoff	G28	10:50	Punt	3 - 5	1:10
NASH		N30	10:50	Punt	N28	09:51	Interception	3 - (2)	0:59
GREEN		N25	09:51	Interception	N26	09:00	Downs	4 - (1)	0:51
NASH		N26	09:00	Downs	G00	07:03	*TOUCHDOWN	4 - 74	1:57
GREEN		G30	07:03	Kickoff	G32	05:57	Punt	3 - 2	1:06
NASH		N35	05:57	Punt	G00	02:29	*TOUCHDOWN	8 - 65	3:28.
GREEN		N40	02:29	Kickoff	N40	02:09	Interception	1 - 0	0:20
NASH		N20	02:09	Interception	G00	11:05	*TOUCHDOWN	8 - 80	3:04 .
GREEN	2nd	G20	11:05	Kickoff	G46	08:06	Downs	7 - 26	2:59
NASH		G46	08:06	Downs	G00	07:52	*TOUCHDOWN	2 - 46	0:14
GREEN		G34	07:52	Kickoff	G35	07:03	Fumble	2 - 1	0:49
NASH		G35	07:03	Fumble	G27	04:06	Downs	7 - 8	2:57.
GREEN		G27	04:06	Downs	N41	03:55	Fumble	1 - 32	0:11
NASH		N41	03:55	Fumble	G00	03:01	*TOUCHDOWN	2 - 59	0:54
GREEN		G20	03:01	Kickoff	N10	01:33	Interception	6 - 70	1:28 .
NASH		N34	01:33	Interception	N32	01:24	Fumble	1 - (2)	0:09
GREEN		N32	01:24	Fumble	NOO	00:28	*TOUCHDOWN	7 - 32	0:56 .
NASH		N41	00:28	Kickoff	N40	00:00	End of half	1 - (1)	0:28
GREEN	3rd	G40	12:00	Possession	G40	12:00	Kickoff	0 - 0	0:00
NASH		N45	12:00	Kickoff	G42	09:18	Punt	4 - 13	2:42
GREEN		G20	09:18	Punt	G28	08:26	Interception	3 - 8	0:52
NASH		G26	08:26	Interception	G26	06:01	Downs	4 - 0	2:25
GREEN		G26	06:01	Downs	G15	05:02	Interception	2 - (11)	0:59
NASH		N48	05:02	Interception	G00	00:49	*TOUCHDOWN	8 - 52	4:13
GREEN		G12	00:49	Kickoff	NOO	01:22	*TOUCHDOWN	15 - 88	11:2 .
NASH	4th	N43	01:22	Kickoff	N39	00:00	End of half	3 - (4)	1:22

Play-by-Play Summary (1st quarter) Nashville Christian vs Greenback (Dec 04, 2015 at Cookeville, Tenn.)

Captains for Nashville Captains for Greenbac	ck: 53, 5, 76, 71	
	he toss. They will receive the football.	
1-10 Green 23 2-5 Green 28	1 1 ,	
3-5 Green 28	· ·	
4-5 Green 28		
	PENALTY NASH illegal block (McGraw) 10 yards to the NASH30, 1st and 10, NASH ball on NASH30.	
	3 plays, 5 yards, 1:10	
	TAN drive start at 10:50.	
1-10 Nash 30 2-10 Nash 30	McGraw rush for no gain to the NASH30 (Jones), PENALTY NASH IM declined. McGraw rush for loss of 2 yards to the NASH28 (T. Brown).	
3-12 Nash 28	Tidwell pass intercepted by Roberts at the NASH41, Roberts return 16 yards to the NASH25,	
0 12 114611 20	out-of-bounds (McGraw).	
	3 plays, minus 2 yards, 0:59	
GREENBACK drive s		
1-10 Nash 25		
2-11 Nash 26 3-11 Nash 26		
4-11 Nash 26	· ·	
	4 plays, minus 1 yard, 0:51	
NASHVILLE CHRIST	TAN drive start at 09:00.	
1-10 Nash 26	Barfield rush for 3 yards to the NASH29 (Milsaps).	
2-7 Nash 29 3-7 Nash 29	Tidwell rush for no gain to the NASH29 (Ogle). Timeout Nashville Christian, clock 07:36.	
3-7 Nash 29 3-7 Nash 29	Tidwell rush for 30 yards to the GREEN41, 1ST DOWN NASH (Willis).	R1
1-10 Green 41	Bituli rush for 41 yards to the GREENO, 1ST DOWN NASH, TOUCHDOWN, clock 07:03.	R2
1-G Green 03	PENALTY GREEN encroachment 2 yards to the GREEN1.	
1-G Green 01	Barfield rush attempt failed.	
	Nashville Christian 6, Greenback 0	
	4 plays, 74 yards, 1:57 Howard kickoff 48 yards to the GREEN12, Jones return 18 yards to the GREEN30 (Myers).	
GREENBACK drive s		
1-10 Green 30		
2-10 Green 30	, ,	
3-8 Green 32		
4-8 Green 32	Willis punt 38 yards to the NASH30, Wilhoite return 5 yards to the NASH35 (Gilbert). 3 plays, 2 yards, 1:06	
NASHVILLE CHRIST	TAN drive start at 05:57.	
1-10 Nash 35	Bituli rush for 4 yards to the NASH39 (Harris).	
2-6 Nash 39	Tidwell pass complete to Neal for 14 yards to the GREEN47, 1ST DOWN NASH (Willis).	P3
1-10 Green 47	PENALTY NASH false start (Shelton) 5 yards to the NASH48.	
1-15 Nash 48 2-7 Green 44	McGraw rush for 8 yards to the GREEN44 (Kilpatrick). Howard rush for 3 yards to the GREEN41 (Jones).	
3-4 Green 41	McGraw rush for 2 yards to the GREEN39 (Jones; Kilpatrick).	
4-2 Green 39	McGraw rush for 5 yards to the GREEN34, 1ST DOWN NASH (Silvey).	R4
1-10 Green 34	Tidwell rush for 15 yards to the GREEN19, 1ST DOWN NASH (T. Brown).	R5
1-10 Green 19	McGraw rush for 19 yards to the GREENO, 1ST DOWN NASH, TOUCHDOWN, clock 02:29.	R6
1-G Green 03 1-G Green 03	Timeout Nashville Christian, clock 02:29. Tidwell rush attempt good.	
1-G Green 03	Nashville Christian 14, Greenback 0	
	8 plays, 65 yards, 3:28	
	Howard kickoff 46 yards to the GREEN14, Roberts return 31 yards to the GREEN45 (Myers),	
	PENALTY NASH face mask 15 yards to the NASH40, 1st and 10, GREEN ball on NASH40.	
GREENBACK drive s		
1-10 Nash 40	Willis pass intercepted by Watson at the NASHO, Watson return 0 yards to the NASHO, touchback.	
	1 play, 0 yards, 0:20	
NASHVILLE CHRIST	TAN drive start at 02:09.	
1-10 Nash 20	Tidwell rush for 3 yards to the NASH23 (Silvey), PENALTY GREEN face mask 15 yards to the	X7
1 10 N1- 20	NASH38, 1ST DOWN NASH.	
1-10 Nash 38 1-10 Nash 38	1st and 10. McGraw rush for 2 yards to the NASH40 (Hanley).	
2-8 Nash 40	McGraw rush for 5 yards to the NASH45 (Harris).	
3-3 Nash 45	Bituli rush for 1 yard to the NASH46 (Jones), PENALTY NASH holding 10 yards to the NASH36.	
3-12 Nash 36	3rd and 12.	
3-12 Nash 36	Tidwell pass complete to McGraw for 26 yards to the GREEN38, 1ST DOWN NASH (Ogle).	P8

Play-by-Play Summary (1st quarter) Nashville Christian vs Greenback (Dec 04, 2015 at Cookeville, Tenn.)

END OF 1st QUARTER: Nashville Christian 14, Greenback 0

		Time		1st D	owns	5	Conver	sions			
Quarter Summary	Score	Poss	R	Р	Χ	Т	3rd	4th	Rushing	Passing	Penalties
Nashville Christian	14	08:33	5	2	1	8	1-3	1-1	17-139	2-3-1-40	4-40
Greenback	0	03:27	0	0	0	0	0-3	0-1	2-1	1-9-1-5	2-17

Quickie Statistics (1st quarter) Nashville Christian vs Greenback (Dec 04, 2015 at Cookeville, Tenn.)

Score

FIRST DOWNS

RUSHES-YARDS (NET)

TOTAL OFFENSE PLAYS-YARDS

PASSING YDS (NET)

Passes Att-Comp-Int

Fumble Returns-Yards

Kickoff Returns-Yards

Punts (Number-Avg)

02:29

Interception Returns-Yards

Punt Returns-Yards

NASH

17-139

3-2-1

20-179

14

8

40

0-0

2-8

0-0

1-0

0-0.0

GREEN

0

0

5

2-1

9-1-1

11-6

0-0

0-0

3-55

1-16

14 - 0

2-36.5

1 of 1		
Greenback		
Rushing	No. Gain Loss N	Net TD Lg Avg
Breeden Gilbert	1 2 0	2 0 2 2.0
Hunter Willis	1 0 1	-1 0 0 -1.0
Passing	C-A-I Yds	TD Long Sack
Hunter Willis	1-8-1 5	0 5 0
Kayne Roberts	0-1-0 0	0 0 0
Pocoivina	No Varde TI) Long
		D Long D 5
Rayric Roberts	1 5 ,	5 5
Punting	No. Yds Avg	Long In20 TB
Hunter Willis	2 73 36.5	38 0 0
Dt D. t	N - V TF)
Punt Returns	No. Yaras IL) Long
Kick Returns	No. Yards TE) Long
Tucker Brown	1 6 (
Tylor Jones	1 18 () 18
Tacklos	IIA A Total S	acks TFL
		0.0 0.0
		0.0 1.0
		0.0 0.0
	2-0 2	0.0 0.0
- 3 -		
		V-H
	-74 1:57	6 - 0
	Greenback Rushing Breeden Gilbert Hunter Willis Passing Hunter Willis Kayne Roberts Receiving Kayne Roberts Punting Hunter Willis Punt Returns Kick Returns Tucker Brown Tylor Jones Tackles Tylor Jones Tucker Brown Josh Silvey Kevin Ogle	0-0 0-0 4-40 2-17 08:33 03:27 2 of 4 0 of 3 1 of 1 0 of 1 Greenback Rushing No. Gain Loss Mark Breeden Gilbert 1 2 0 Hunter Willis 1 0 1 Passing C-A-I Yds Hunter Willis 1-8-1 5 Kayne Roberts 0-1-0 0 Receiving No. Yards TE Kayne Roberts 1 5 0 Punting No. Yards Avg Hunter Willis 2 73 36.5 Punt Returns No. Yards TE Kick Returns No. Yards TE Kicker Brown 1 6 0 Tylor Jones 1 18 0 Tucker Brown 3-0 3 Josh Silvey 2-0 2 Kevin Ogle 2-0 2 arfield rush failed), 4-74 1:57

NASH - Mareio McGraw 19 yd run (Kyle Tidwell rush), 8-65 3:28

Play-by-Play Summary (2nd quarter) Nashville Christian vs Greenback (Dec 04, 2015 at Cookeville, Tenn.)

Nasiivii	Te entratian va ercenback (Dec 04, 2013 at cookevine, Tenn.,	,
1 10 0 00		
	Start of 2nd quarter, clock 12:00. McCrow rush for 2 yeards to the CDEEN24 (Harris)	
1-10 Green 38	McGraw rush for 2 yards to the GREEN36 (Harris). Wilhoite rush for 9 yards to the GREEN27, 1ST DOWN NASH, out-of-bounds (T. Brown),	V10
		X10
	PENALTY GREEN personal foul (Gilbert) 14 yards to the GREEN13, 1ST DOWN NASH. 1st and 10.	
	Tidwell rush for 13 yards to the GREENO, 1ST DOWN NASH, TOUCHDOWN, clock 11:05.	R11
	S. Marlin kick attempt good.	IXII
1-0 dreen os	Nashville Christian 21, Greenback 0	
	8 plays, 80 yards, 3:04	
	Howard kickoff 60 yards to the GREENO, touchback.	
GREENBACK drive st		
1-10 Green 20	Roberts rush for 4 yards to the GREEN24 (Barfield).	
2-6 Green 24		
3-2 Green 28	Willis pass complete to Kilpatrick for 12 yards to the GREEN40, 1ST DOWN GREEN,	P1
	out-of-bounds (McGraw).	
1-10 Green 40		
2-9 Green 41		
3-9 Green 41		
4-4 Green 46	, , , , , , , , , , , , , , , , , , , ,	
	7 plays, 26 yards, 2:59	
	AN drive start at 08:06.	
	Tidwell pass incomplete to Neal.	
	PENALTY NASH delay of game 5 yards to the NASH49.	D10
	Tidwell pass complete to Jackson for 51 yards to the GREENO, 1ST DOWN NASH, TOUCHDOWN, clock 07:52.	P12
	S. Marlin kick attempt good.	
1-G Green 03	Nashville Christian 28, Greenback 0	
	2 plays, 46 yards, 0:14	
1	Howard kickoff 46 yards to the GREEN14, Roberts return 20 yards to the GREEN34,	
	out-of-bounds (Neal).	
GREENBACK drive st		
1-10 Green 34	Roberts rush for 5 yards to the GREEN39 (Shelton).	
2-5 Green 39		
	Divine recovered by NASH Lawless at GREEN35.	
	2 plays, 1 yard, 0:49	
NASHVILLE CHRISTI	AN drive start at 07:03.	
	Tidwell sacked for loss of 10 yards to the GREEN45 (Silvey; Summers).	
	Timeout Nashville Christian, clock 06:31.	
	Tidwell pass complete to Neal for 30 yards to the GREEN15, 1ST DOWN NASH, out-of-bounds	P13
	(Willis).	
	McGraw rush for no gain to the GREEN15, out-of-bounds (Kilpatrick), PENALTY NASH tripping	
	15 yards to the GREEN30.	
	1st and 25.	
	Tidwell pass incomplete to McGraw.	
	PENALTY GREEN encroachment (Gilbert) 5 yards to the GREEN25.	
	Tidwell rush for loss of 1 yard to the GREEN26 (Caldwell).	
	Tidwell rush for 4 yards to the GREEN22, out-of-bounds (T. Brown).	
	PENALTY NASH delay of game 5 yards to the GREEN27. Tidwell pass incomplete to Neal (T. Brown).	
4-22 Green 27	7 plays, 8 yards, 2:57	
GREENBACK drive st		
1-10 Green 27		
1-10 GICCH 27	fumble by Kilpatrick recovered by NASH Bituli at NASH41.	
	1 play, 32 yards, 0:11	
NASHVILLE CHRISTI	AN drive start at 03:55.	
	Howard rush for loss of 7 yards to the NASH34 (Roberts).	
	McGraw rush for 66 yards to the GREENO, 1ST DOWN NASH, TOUCHDOWN, clock 03:01.	R14
	S. Marlin kick attempt good.	
	Nashville Christian 35, Greenback 0	
	2 plays, 59 yards, 0:54	
	Howard kickoff 41 yards to the GREEN19, T. Brown return 1 yards to the GREEN20,	
	out-of-bounds.	
GREENBACK drive st		
1-10 Green 20		P2
1-10 Nash 40	Willis pass incomplete to Roberts, QB hurry by Sullivan.	
2-10 Nash 40	Willis pass complete to D. Divine for no gain to the NASH40 (Watson; Sullivan).	
3-10 Nash 40	Willis pass complete to Roberts for 30 yards to the NASH10, 1ST DOWN GREEN, out-of-bounds	P3
	(Howard), QB hurry by Hargrove.	
1-G Nash 10	Willis pass incomplete to lones (McGraw)	

1-G Nash 10

Willis pass incomplete to Jones (McGraw).

Play-by-Play Summary (2nd quarter) Nashville Christian vs Greenback (Dec 04, 2015 at Cookeville, Tenn.)

2-G Nash 10 Willis pass intercepted by Watson at the NASH0, Watson return 19 yards to the NASH19 (Jones), PENALTY GREEN personal foul (D. Divine) 15 yards to the NASH34, 1st and 10, NASH ball on NASH34.

6 plays, 70 yards, 1:28

NASHVILLE CHRISTIAN drive start at 01:33.

1-10 Nash 34 Wilhoite rush for 3 yards to the NASH37, fumble forced by Thacker, fumble by Wilhoite recovered by GREEN Hanley at NASH32.

1 play, minus 2 yards, 0:09

	r play, minas 2 yaras, 0.07	
GREENBACK drive st	art at 01:24.	
1-10 Nash 32	Willis pass incomplete to T. Brown, QB hurry by Shelton.	
2-10 Nash 32	Roberts rush for loss of 2 yards to the NASH34 (Shelton).	
3-12 Nash 34	Timeout Greenback, clock 01:12.	
3-12 Nash 34	Willis pass complete to Jones for 10 yards to the NASH24 (Barfield).	
4-2 Nash 24	Timeout Greenback, clock 00:53.	
4-2 Nash 24	Roberts rush for 2 yards to the NASH22, 1ST DOWN GREEN, out-of-bounds (Howard).	R4
1-10 Nash 22	Willis pass incomplete to Jones (Sullivan).	
2-10 Nash 22	Willis pass incomplete to Roberts, PENALTY NASH personal foul 11 yards to the NASH11, 1ST	X5
	DOWN GREEN, NO PLAY.	
1-10 Nash 11	Willis pass incomplete to Roberts.	
2-10 Nash 11	Willis pass complete to T. Brown for 11 yards to the NASHO, 1ST DOWN GREEN, TOUCHDOWN,	P6
	clock 00: 28.	

Nashville Christian 35, Greenback 7

7 plays, 32 yards, 0:56

Willis kickoff 19 yards to the NASH41, Howard return 0 yards to the NASH41 (Allison; Silvey).

NASHVILLE CHRISTIAN drive start at 00:28.

1-G

Nash 03

1-10 Nash 41 TEAM rush for loss of 1 yard to the NASH40.

Ramsey kick attempt good.

End of half, clock 00:00.

1 play, minus 1 yard, 0:28

END OF 2nd QUARTER: Nashville Christian 35, Greenback 7

		lime		1st D	owns	3	Conve	rsions			
Quarter Summary	Score	Poss	R	Р	X	Т	3rd	4th	Rushing	Passing	Penalties
Nashville Christian	21	05:37	3	2	1	6	0-1	0-1	11-73	2-5-0-81	4-36
Greenback	7	06:23	1	4	1	6	2-4	1-2	7-10	8-16-1-140	3-34

Quickie Statistics (Halftime) Nashville Christian vs Greenback (Dec 04, 2015 at Cookeville, Tenn.)

Score

FIRST DOWNS

RUSHES-YARDS (NET)

TOTAL OFFENSE PLAYS-YARDS

PASSING YDS (NET)

Fumble Returns-Yards

Kickoff Returns-Yards

Punts (Number-Avg)

Interception Returns-Yards

Punt Returns-Yards

Passes Att-Comp-Int

NASH

28-212

35

14

121

0-0

2-8

1-0

2-19

0-0.0

8-4-1

36-333

GREEN

7

6

9-11

25-9-2

34-156

145

0-0

0-0

5-76

1-16

2-36.5

	Punts (Number-Avg)	0-0.0	2-36.5
	Fumbles-Lost Penalties-Yards	1-1 8-76	2-2 5-51
	Possession Time	14:10 2 of 5	09:50
	Third-Down Conversions		2 of 7
	Fourth-Down Conversions	1 of 2	1 of 3
Nashville Chris	stian	Greenback	
Rushing	No. Gain Loss Net TD Lg Avg	Rushing	No. Gain Loss Net TD Lg Avg
Mareio McGraw	11 109 2 107 2 66 9.7	Kayne Roberts	5 15 2 13 0 5 2.6
Kyle Tidwell	8 65 11 54 1 30 6.8	Breeden Gilbert	1 2 0 2 0 2 2.0
Daniel Bituli	3 46 0 46 1 41 15.3	Hunter Willis	2 1 1 0 0 1 0.0
Lelan Wilhoite	2 9 2 7 0 9 3.5	Devin Divine	1 0 4 -4 0 0 -4.0
Passing	C-A-I Yds TD Long Sack	Passing	C-A-I Yds TD Long Sack
Kyle Tidwell	4-8-1 121 1 51 1	Hunter Willis	9-24-2 145 1 40 0
,		Kayne Roberts	0-1-0 0 0 0
Receiving	No. Yards TD Long	Receiving	No. Yards TD Long
TJ Neal	2 44 0 30	Kayne Roberts	3 75 0 40
Jaylon Jackson	1 51 1 51	Tavin Kilpatrick	3 49 0 12
Mareio McGraw	1 26 0 26	Tucker Brown	1 11 1 11
		Tylor Jones	1 10 0 10
Punting	No. Vds. Avg. Long In20. TD	Dtim m	
Funting	No. Yds Avg Long In20 TB	Punting	No. Yds Avg Long In20 TB
runting	No. Yas Avg Long 11120 1B	Hunter Willis	No. Yds Avg Long In20 IB 2 73 36.5 38 0 0
Punt Returns			No. Yds Avg Long In20 IB 2 73 36.5 38 0 0 No. Yards TD Long
	No. Yards TD Long 2 8 0 5	Hunter Willis	2 73 36.5 38 0 0
Punt Returns Lelan Wilhoite	No. Yards TD Long 2 8 0 5	Hunter Willis Punt Returns	2 73 36.5 38 0 0 No. Yards TD Long
Punt Returns	No. Yards TD Long 2 8 0 5	Hunter Willis	2 73 36.5 38 0 0 No. Yards TD Long
Punt Returns Lelan Wilhoite Kick Returns	No. Yards TD Long 2 8 0 5 No. Yards TD Long	Hunter Willis Punt Returns Kick Returns	2 73 36.5 38 0 0 No. Yards TD Long No. Yards TD Long
Punt Returns Lelan Wilhoite Kick Returns Howard Tackles	No. Yards TD Long 2 8 0 5 No. Yards TD Long 1 0 0 0 UA-A Total Sacks TFL	Hunter Willis Punt Returns Kick Returns Kayne Roberts	2 73 36.5 38 0 0 No. Yards TD Long No. Yards TD Long 2 51 0 31 2 7 0 6 UA-A Total Sacks TFL
Punt Returns Lelan Wilhoite Kick Returns Howard	No. Yards TD Long 2 8 0 5 No. Yards TD Long 1 0 0 0	Hunter Willis Punt Returns Kick Returns Kayne Roberts Tucker Brown Tackles Tucker Brown	2 73 36.5 38 0 0 No. Yards TD Long No. Yards TD Long 2 51 0 31 2 7 0 6
Punt Returns Lelan Wilhoite Kick Returns Howard Tackles Austin Shelton Jesse Watson	No. Yards TD Long 2 8 0 5 No. Yards TD Long 1 0 0 0 UA-A Total Sacks TFL 3-0 3 0.0 2.0 2-1 3 0.0 0.0	Hunter Willis Punt Returns Kick Returns Kayne Roberts Tucker Brown Tackles Tucker Brown Tylor Jones	2 73 36.5 38 0 0 No. Yards TD Long No. Yards TD Long 2 51 0 31 2 7 0 6 UA-A Total Sacks TFL 5-0 5 0.0 1.0 4-1 5 0.0 0.0
Punt Returns Lelan Wilhoite Kick Returns Howard Tackles Austin Shelton	No. Yards TD Long 2 8 0 5 No. Yards TD Long 1 0 0 0 UA-A Total Sacks TFL 3-0 3 0.0 2.0 2-1 3 0.0 0.0 2-0 2 0.0 0.0	Hunter Willis Punt Returns Kick Returns Kayne Roberts Tucker Brown Tackles Tucker Brown Tylor Jones Josh Silvey	2 73 36.5 38 0 0 No. Yards TD Long No. Yards TD Long 2 51 0 31 2 7 0 6 UA-A Total Sacks TFL 5-0 5 0.0 1.0 4-1 5 0.0 0.0 2-2 4 0.5 0.5
Punt Returns Lelan Wilhoite Kick Returns Howard Tackles Austin Shelton Jesse Watson	No. Yards TD Long 2 8 0 5 No. Yards TD Long 1 0 0 0 UA-A Total Sacks TFL 3-0 3 0.0 2.0 2-1 3 0.0 0.0	Hunter Willis Punt Returns Kick Returns Kayne Roberts Tucker Brown Tackles Tucker Brown Tylor Jones	2 73 36.5 38 0 0 No. Yards TD Long No. Yards TD Long 2 51 0 31 2 7 0 6 UA-A Total Sacks TFL 5-0 5 0.0 1.0 4-1 5 0.0 0.0
Punt Returns Lelan Wilhoite Kick Returns Howard Tackles Austin Shelton Jesse Watson Mareio McGraw Blake Barfield	No. Yards TD Long 2 8 0 5 No. Yards TD Long 1 0 0 0 UA-A Total Sacks TFL 3-0 3 0.0 2.0 2-1 3 0.0 0.0 2-0 2 0.0 0.0 2-0 2 0.0 0.0 2-0 2 0.0 0.0	Hunter Willis Punt Returns Kick Returns Kayne Roberts Tucker Brown Tackles Tucker Brown Tylor Jones Josh Silvey	2 73 36.5 38 0 0 No. Yards TD Long No. Yards TD Long 2 51 0 31 2 7 0 6 UA-A Total Sacks TFL 5-0 5 0.0 1.0 4-1 5 0.0 0.0 2-2 4 0.5 0.5 3-0 3 0.0 0.0
Punt Returns Lelan Wilhoite Kick Returns Howard Tackles Austin Shelton Jesse Watson Mareio McGraw Blake Barfield Otr Time	No. Yards TD Long 2 8 0 5 No. Yards TD Long 1 0 0 0 UA-A Total Sacks TFL 3-0 3 0.0 2.0 2-1 3 0.0 0.0 2-0 2 0.0 0.0 2-0 2 0.0 0.0 Scoring Play	Hunter Willis Punt Returns Kick Returns Kayne Roberts Tucker Brown Tackles Tucker Brown Tylor Jones Josh Silvey Hunter Willis	2 73 36.5 38 0 0 No. Yards TD Long No. Yards TD Long 2 51 0 31 2 7 0 6 UA-A Total Sacks TFL 5-0 5 0.0 1.0 4-1 5 0.0 0.0 2-2 4 0.5 0.5 3-0 3 0.0 0.0
Punt Returns Lelan Wilhoite Kick Returns Howard Tackles Austin Shelton Jesse Watson Mareio McGraw Blake Barfield Otr Time	No. Yards TD Long 2 8 0 5 No. Yards TD Long 1 0 0 0 UA-A Total Sacks TFL 3-0 3 0.0 2.0 2-1 3 0.0 0.0 2-0 2 0.0 0.0 2-0 2 0.0 0.0 Scoring Play NASH - Daniel Bituli 41 yd run (Blake B	Hunter Willis Punt Returns Kick Returns Kayne Roberts Tucker Brown Tackles Tucker Brown Tylor Jones Josh Silvey Hunter Willis	2 73 36.5 38 0 0 No. Yards TD Long No. Yards TD Long 2 51 0 31 2 7 0 6 UA-A Total Sacks TFL 5-0 5 0.0 1.0 4-1 5 0.0 0.0 2-2 4 0.5 0.5 3-0 3 0.0 0.0 V-H 4-74 1:57 6-0
Punt Returns Lelan Wilhoite Kick Returns Howard Tackles Austin Shelton Jesse Watson Mareio McGraw Blake Barfield Otr Time 1st 07:03	No. Yards TD Long 2 8 0 5 No. Yards TD Long 1 0 0 0 UA-A Total Sacks TFL 3-0 3 0.0 2.0 2-1 3 0.0 0.0 2-0 2 0.0 0.0 2-0 2 0.0 0.0 Scoring Play NASH - Daniel Bituli 41 yd run (Blake BNASH - Mareio McGraw 19 yd run (Kyle	Hunter Willis Punt Returns Kick Returns Kayne Roberts Tucker Brown Tackles Tucker Brown Tylor Jones Josh Silvey Hunter Willis Barfield rush failed), Tidwell rush), 8-65	2 73 36.5 38 0 0 No. Yards TD Long No. Yards TD Long 2 51 0 31 2 7 0 6 UA-A Total Sacks TFL 5-0 5 0.0 1.0 4-1 5 0.0 0.0 2-2 4 0.5 0.5 3-0 3 0.0 0.0 V-H 4-74 1:57 6 - 0 3:28 14 - 0
Punt Returns Lelan Wilhoite Kick Returns Howard Tackles Austin Shelton Jesse Watson Mareio McGraw Blake Barfield Otr Time 1st 07:03 02:29	No. Yards TD Long 2 8 0 5 No. Yards TD Long 1 0 0 0 UA-A Total Sacks TFL 3-0 3 0.0 2.0 2-1 3 0.0 0.0 2-0 2 0.0 0.0 2-0 2 0.0 0.0 Scoring Play NASH - Daniel Bituli 41 yd run (Blake B	Hunter Willis Punt Returns Kick Returns Kayne Roberts Tucker Brown Tackles Tucker Brown Tylor Jones Josh Silvey Hunter Willis Barfield rush failed), Tidwell rush), 8-65 Marlin kick), 8-80 3	2 73 36.5 38 0 0 No. Yards TD Long No. Yards TD Long 2 51 0 31 2 7 0 6 UA-A Total Sacks TFL 5-0 5 0.0 1.0 4-1 5 0.0 0.0 2-2 4 0.5 0.5 3-0 3 0.0 0.0 V-H 4-74 1:57 6 - 0 3:28 14 - 0 3:04 21 - 0
Punt Returns Lelan Wilhoite Kick Returns Howard Tackles Austin Shelton Jesse Watson Mareio McGraw Blake Barfield Otr Time 1st 07:03 02:29 2nd 11:05 07:52 03:01	No. Yards TD Long 2 8 0 5 No. Yards TD Long 1 0 0 0 UA-A Total Sacks TFL 3-0 3 0.0 2.0 2-1 3 0.0 0.0 2-0 2 0.0 0.0 2-0 2 0.0 0.0 Scoring Play NASH - Daniel Bituli 41 yd run (Blake BNASH - Mareio McGraw 19 yd run (Kyler NASH - Kyler Tidwell 13 yd run (Stetson NASH - Jaylon Jackson 51 yd pass from Kyler Tidwell (NASH - Mareio McGraw 66 yd run (Stetson NASH - Mareio McGraw 66 yd run (Stetson Stephones (Stetson Stetson Stephones (Stetson Stepho	Hunter Willis Punt Returns Kick Returns Kayne Roberts Tucker Brown Tackles Tucker Brown Tylor Jones Josh Silvey Hunter Willis Barfield rush failed), Tidwell rush), 8-65 Marlin kick), 8-80 3 (Stetson Marlin kick), 2-46 0:	2 73 36.5 38 0 0 No. Yards TD Long No. Yards TD Long 2 51 0 31 2 7 0 6 UA-A Total Sacks TFL 5-0 5 0.0 1.0 4-1 5 0.0 0.0 2-2 4 0.5 0.5 3-0 3 0.0 0.0 V-H 4-74 1:57 6-0 3:28 14-0 3:04 21-0 14 28-0 59 0:54 35-0
Punt Returns Lelan Wilhoite Kick Returns Howard Tackles Austin Shelton Jesse Watson Mareio McGraw Blake Barfield Otr Time 1st 07:03 02:29 2nd 11:05 07:52	No. Yards TD Long 2 8 0 5 No. Yards TD Long 1 0 0 0 UA-A Total Sacks TFL 3-0 3 0.0 2.0 2-1 3 0.0 0.0 2-0 2 0.0 0.0 2-0 2 0.0 0.0 Scoring Play NASH - Daniel Bituli 41 yd run (Blake BNASH - Mareio McGraw 19 yd run (Kyler NASH - Kyler Tidwell 13 yd run (Stetson NASH - Jaylon Jackson 51 yd pass from Kyler Tidwell (Stetson NASH - Jaylon Jackson 51 yd pass from Kyler Tidwell (Stetson Stetson	Hunter Willis Punt Returns Kick Returns Kayne Roberts Tucker Brown Tackles Tucker Brown Tylor Jones Josh Silvey Hunter Willis Barfield rush failed), Tidwell rush), 8-65 Marlin kick), 8-80 3 (Stetson Marlin kick), 2-46 0:	2 73 36.5 38 0 0 No. Yards TD Long No. Yards TD Long 2 51 0 31 2 7 0 6 UA-A Total Sacks TFL 5-0 5 0.0 1.0 4-1 5 0.0 0.0 2-2 4 0.5 0.5 3-0 3 0.0 0.0 V-H 4-74 1:57 6-0 3:28 14-0 3:04 21-0 14 28-0 59 0:54 35-0

Play-by-Play Summary (3rd quarter) Nashville Christian vs Greenback (Dec 04, 2015 at Cookeville, Tenn.)

Start of 3rd quarter, clock 12:00.

2-11 Nash 40 Change of possession, GREEN ball on GREEN40, 1st and 10.

GREENBACK drive start at 12:00.

Willis kickoff 14 yards to the NASH46, on-side kick, recovered by NASH Barfield on NASH45.

NASHVILLE CHRISTIAN drive start at 12:00.

1-10 Nash 45 Barfield rush for 14 yards to the GREEN41, 1ST DOWN NASH (Roberts).

R15

R16

R17

R18

- 1-10 Green 41 Barfield rush for 3 yards to the GREEN38 (Ogle; Harris).
- 2-7 Green 38 Barfield rush for loss of 2 yards to the GREEN40 (Hanley).
- 3-9 Green 40 PENALTY NASH delay of game 5 yards to the GREEN45.
- 3-14 Green 45 Barfield rush for 3 yards to the GREEN42 (Russell; Ogle).
- 4-11 Green 42 Howard punt 42 yards to the GREENO, touchback.

GREENBACK drive start at 09:18.

- 1-10 Green 20 Willis pass complete to Kilpatrick for 8 yards to the GREEN28 (Barfield).
- 2-2 Green 28 Willis pass incomplete to Roberts (Howard).
- 3-2 Green 28 Willis pass intercepted by Sayles at the GREEN42, Sayles return 16 yards to the GREEN26 (Silvey).

3 plays, 8 yards, 0:52

4 plays, 13 yards, 2:42

NASHVILLE CHRISTIAN drive start at 08:26.

- 1-10 Green 26 Tidwell rush for 1 yard to the GREEN25 (Thacker).
- 2-9 Green 25 Tidwell rush for 4 yards to the GREEN21 (Harris).
- 3-5 Green 21 Tidwell rush for no gain to the GREEN21 (Silvey).
- 4-5 Green 21 PENALTY NASH false start (Watson) 5 yards to the GREEN26.
- 4-10 Green 26 Tidwell pass incomplete to Neal.

4 plays, 0 yards, 2:25

GREENBACK drive start at 06:01.

- 1-10 Green 26 Willis sacked for loss of 11 yards to the GREEN15 (Sullivan).
- 2-21 Green 15 Willis pass intercepted by Howard at the NASH48, Watson return 0 yards to the NASH48 (Jones).

2 plays, minus 11 yards, 0:59

NASHVILLE CHRISTIAN drive start at 05:02.

- 1-10 Nash 48 Barfield rush for 1 yard to the NASH49 (Thacker).
- 2-9 Nash 49 Barfield rush for 8 yards to the GREEN43 (Rhyne).
- 3-1 Green 43 Barfield rush for no gain to the GREEN43 (Silvey).
- 4-1 Green 43 Tidwell rush for 3 yards to the GREEN40, 1ST DOWN NASH (Thacker).

1-10 Green 40 Barfield rush for 1 yard to the GREEN39 (Silvey).

- 2-9 Green 39 PENALTY NASH delay of game 5 yards to the GREEN44.
- 2-14 Green 44 Tidwell pass complete to Collier for 7 yards to the GREEN37 (Caldwell).
- 3-7 Green 37 McGraw rush for 7 yards to the GREEN30, 1ST DOWN NASH, out-of-bounds (Roberts).
- 1-10 Green 30 Barfield rush for 30 yards to the GREENO, 1ST DOWN NASH, TOUCHDOWN, clock 00:49.
- 1-G Green 03 S. Marlin kick attempt good

Nashville Christian 42, Greenback 7

8 plays, 52 yards, 4:13

Howard kickoff 51 yards to the GREEN9, Jones return 3 yards to the GREEN12 (Watson).

GREENBACK drive start at 00:49.

The clock will now run without stopping.

END OF 3rd QUARTER: Nashville Christian 42, Greenback 7

		Time		1st D	owns	5	Conve	rsions			
Quarter Summary	Score	Poss	R	Р	Χ	Т	3rd	4th	Rushing	Passing	Penalties
Nashville Christian Greenback	7 0	09:20 02:40		0	_	4 0	1-4 0-1	1-2 0-0	14-73 1-(-11)	1-2-0-7 1-4-2-8	3-15 0-0

Quickie Statistics (3rd quarter) Nashville Christian vs Greenback (Dec 04, 2015 at Cookeville, Tenn.)

Score

FIRST DOWNS

RUSHES-YARDS (NET)

TOTAL OFFENSE PLAYS-YARDS

PASSING YDS (NET)

Passes Att-Comp-Int

Fumble Returns-Yards

Kickoff Returns-Yards

Punt Returns-Yards

NASH

42-285

10-5-1

52-413

42

18

128

0-0

2-8

1-0

GREEN

7

6

10-0

153

0-0

0-0 6-79

29-10-4

39-153

Interception Returns-			-19 -16		
Punts (Number-Avg)	1-42		36.5		
Fumbles-Lost	1-		2-2		
Penalties-Yards	11-9		5-51		
Possession Time	23:3		2: 30		
Third-Down Conversion			of 8		
Fourth-Down Convers			of 3		
rourth-bown convers	2.01	7 1	01 3		
Nashville Christian	Greenback				
Rushing No. Gain Loss Net TD Lo	g Avg <u>Rushing</u>	No. G	ain Loss	Net T	D Lg Avg
Mareio McGraw 12 116 2 114 2 66			15 2		0 5 2.6
Kyle Tidwell 12 73 11 62 1 30	D 5.2 Breeden Gilber	t 1	2 0) 2 (0 2 2.0
Blake Barfield 10 63 2 61 1 30		1	0 4	1 -4 (0 0 -4.0
Daniel Bituli 3 46 0 46 1 47	1 15.3 Hunter Willis	3	1 12	2 -11 (0 1 -3.7
Passing C-A-I Yds TD Long	Sack Passing	C-A	I Y	'ds TD L	ong Sack
Kyle Tidwell 5-10-1 128 1 51	1 Hunter Willis	10-2		53 1	40 1
Tight haven a real right of	Kayne Roberts			0 0	0 0
	rayno noborto	0 .	Ü	0 0	0 0
Receiving No. Yards TD Long	Receiving		Yards	TD Lor	<u>ng</u>
TJ Neal 2 44 0 30	Tavin Kilpatric		57		12
Jaylon Jackson 1 51 1 51	Kayne Roberts		75		40
Mareio McGraw 1 26 0 26	Tucker Brown	1	11		11
	Tulor longs	1	10	0 .	10
Bryce Collier 1 7 0 7	Tylor Jones	1	10	U	10
Punting No. Yds Avg Long In2	20 TB Punting	•	Yds A	vg Long	In20 TB
	J	•	Yds A	.vg Long 6.5 38	In20 TB
Punting No. Yds Avg Long In2 Howard 1 42 42.0 42	20 TB <u>Punting</u> 0 1 Hunter Willis	No. 2	Yds A 73 36	<u>vg Long</u> 6.5 38	<u>In20 TB</u> 0 0
Punting No. Yds Avg Long In2 Howard 1 42 42.0 42 Punt Returns No. Yards TD Long	20 TB Punting	No. 2	Yds A	vg Long	<u>In20 TB</u> 0 0
Punting No. Yds Avg Long In2 Howard 1 42 42.0 42	20 TB <u>Punting</u> 0 1 Hunter Willis	No. 2	Yds A 73 36	<u>vg Long</u> 6.5 38	1n20 TB 0 0
Punting No. Yds Avg Long In2 Howard 1 42 42.0 42 Punt Returns No. Yards TD Long Lelan Wilhoite 2 8 0 5 Kick Returns No. Yards TD Long	20 TB Punting 0 1 Hunter Willis Punt Returns Kick Returns	No. 2 No. No.	Yds A 73 36 Yards Yards	vg Long 6.5 38 TD Lor TD Lor	<u>In20 TB</u> 0 0
Punting No. Yds Avg Long In2 Howard 1 42 42.0 42 Punt Returns No. Yards TD Long Lelan Wilhoite 2 8 0 5	20 TB Punting 0 1 Hunter Willis Punt Returns Kick Returns Kayne Roberts	No. 2 No. No. 2	Yds A 73 36 Yards Yards 51	vg Long 6.5 38 TD Lor TD Lor 0 3	In20 TB 0 0
Punting No. Yds Avg Long In2 Howard 1 42 42.0 42 Punt Returns No. Yards TD Long Lelan Wilhoite 2 8 0 5 Kick Returns No. Yards TD Long	20 TB Punting 0 1 Hunter Willis Punt Returns Kick Returns	No. 2 No. No.	Yds A 73 36 Yards Yards	vg Long 6.5 38 TD Lor TD Lor	In20 TB 0 0
PuntingNo.YdsAvgLongIn2Howard14242.042Punt ReturnsNo.YardsTDLongLelan Wilhoite2805Kick ReturnsNo.YardsTDLongHoward1000	20 TB Punting 0 1 Hunter Willis Punt Returns Kick Returns Kayne Roberts Tucker Brown	No. 2 S No. No. 2 2 2	Yds A 73 36 Yards Yards 51 7	TD Lor 0 3 0 3	In20 TB 0 0
Punting No. Yds Avg Long In2 Howard 1 42 42.0 42 Punt Returns No. Yards TD Long Lelan Wilhoite 2 8 0 5 Kick Returns No. Yards TD Long Howard 1 0 0 0 Tackles UA-A Total Sacks T	20 TB Punting 0 1 Hunter Willis Punt Returns Kick Returns Kayne Roberts Tucker Brown Tackles	No. 2 No. No. 2	Yds A 73 36 Yards Yards 51 7 Total	vg Long 6.5 38 TD Lor TD Lor 0 3	In20 TB 0 0
Punting No. Yds Avg Long In 2 Howard 1 42 42.0 42 Punt Returns No. Yards TD Long Lelan Wilhoite 2 8 0 5 Kick Returns No. Yards TD Long Howard 1 0 0 0 Tackles UA-A Total Sacks T Jesse Watson 3-1 4 0.0 0	Punting Hunter Willis Punt Returns Kick Returns Kayne Roberts Tucker Brown Tackles Josh Silvey	No. 2 S No. No. S 2 2 UA-A 6-2	Yds A 73 36 Yards Yards 51 7 Total 8	TD Lor 0 3 0 Sacks 0.5	In20 TB 0 0
Punting No. Yds Avg Long In 2 Howard 1 42 42.0 42 Punt Returns No. Yards TD Long Lelan Wilhoite 2 8 0 5 Kick Returns No. Yards TD Long Howard 1 0 0 0 Tackles UA-A Total Sacks T Jesse Watson 3-1 4 0.0 0 Blake Barfield 3-0 3 0.0 0	Punting Hunter Willis Punt Returns Kick Returns Kayne Roberts Tucker Brown Tackles Josh Silvey Tylor Jones	No. 2 5 No. No. 2 UA-A 6-2 5-1	Yds A 73 36 Yards Yards 51 7 Total 8 6	TD Lor TD Lor Sacks 0.5 0.0	In20 TB 0 0
Punting No. Yds Avg Long In2 Howard 1 42 42.0 42 Punt Returns No. Yards TD Long Lelan Wilhoite 2 8 0 5 Kick Returns No. Yards TD Long Howard 1 0 0 0 Tackles UA-A Total Sacks T Jesse Watson 3-1 4 0.0 0 Blake Barfield 3-0 3 0.0 0 Austin Shelton 3-0 3 0.0 2	Punting Hunter Willis Punt Returns Kick Returns Kayne Roberts Tucker Brown Tackles Josh Silvey	No. 2 S No. No. S 2 2 UA-A 6-2	Yds A 73 36 Yards Yards 51 7 Total 8	TD Lor 0 3 0 Sacks 0.5	In20 TB 0 0
Punting No. Yds Avg Long In2 Howard 1 42 42.0 42 Punt Returns No. Yards TD Long Lelan Wilhoite 2 8 0 5 Kick Returns No. Yards TD Long Howard 1 0 0 0 Tackles UA-A Total Sacks T Jesse Watson 3-1 4 0.0 0 Blake Barfield 3-0 3 0.0 0 Austin Shelton 3-0 3 0.0 2 Andrew Sullivan 2-1 3 1.0 3	Punting Hunter Willis Punt Returns Kick Returns Kayne Roberts Tucker Brown Tackles Josh Silvey Tylor Jones Tucker Brown Tucker Brown Tucker Brown	No. 2 5 No. 8 2 2 UA-A 6-2 5-1 5-0	Yds A 73 36 Yards Yards 51 7 Total 8 6 5	TD Lor TD Lor Sacks 0.5 0.0 0.0	In20 TB 0 0
Punting No. Yds Avg Long In2 Howard 1 42 42.0 42 Punt Returns No. Yards TD Long Lelan Wilhoite 2 8 0 5 Kick Returns No. Yards TD Long Howard 1 0 0 0 Tackles UA-A Total Sacks T Jesse Watson 3-1 4 0.0 0 Blake Barfield 3-0 3 0.0 0 Austin Shelton 3-0 3 0.0 2 Andrew Sullivan 2-1 3 1.0 3	Punting Hunter Willis Punt Returns Kick Returns Kayne Roberts Tucker Brown Tackles Josh Silvey Tylor Jones Tucker Brown Jaden Harris	No. 2 5 No. 6 2 2 UA-A 6-2 5-1 5-0 4-1	Yds A 73 36 Yards Yards 51 7 Total 8 6 5 5	TD Lor TD Lor Sacks 0.5 0.0 0.0	In20 TB 0 0
Punting No. Yds Avg Long In 2 Howard 1 42 42.0 42 Punt Returns No. Yards TD Long Lelan Wilhoite 2 8 0 5 Kick Returns No. Yards TD Long Howard 1 0 0 0 Tackles UA-A Total Sacks T Jesse Watson 3-1 4 0.0 0 Blake Barfield 3-0 3 0.0 0 Austin Shelton 3-0 3 0.0 2 Andrew Sullivan 2-1 3 1.0 6 Otr Time Scoring Play 1st 07:03 NASH - Daniel Bituli 41 yd run	Punting Tunter Willis Punt Returns Kick Returns Kayne Roberts Tucker Brown FL Josh Silvey Tylor Jones Tucker Brown Jaden Harris (Blake Barfield rush faile	No. 2 5 No. 8 2 2 UA-A 6-2 5-1 5-0 4-1	Yds A 73 36 Yards Yards 51 7 Total 8 6 5 5	TD Lor TD Lor Sacks 0.5 0.0 0.0	In20 TB 0 0 0 0 0 0 0 0 0 0 0 0 0 0 0 0 0 0
Punting No. Yds Avg Long In 2 Howard 1 42 42.0 42 Punt Returns No. Yards TD Long Lelan Wilhoite 2 8 0 5 Kick Returns No. Yards TD Long Howard 1 0 0 0 Tackles UA-A Total Sacks T Jesse Watson 3-1 4 0.0 0 Blake Barfield 3-0 3 0.0 0 Austin Shelton 3-0 3 0.0 2 Andrew Sullivan 2-1 3 1.0 6 Otr Time Scoring Play 1st 07:03 NASH - Daniel Bituli 41 yd run 02:29 NASH - Mareio McGraw 19 yd NASH - Mareio McGraw 19 yd 1st 07:03 1st 07:03 0.0 0.0 0 0 0 0 0 0 0 0 0	Punting Tunter Willis Punt Returns Kick Returns Kayne Roberts Tucker Brown FL Josh Silvey Josh Silvey Tylor Jones Tucker Brown Jaden Harris (Blake Barfield rush faile run (Kyle Tidwell rush), 8	No. 2 5 No. 8 2 2 UA-A 6-2 5-1 5-0 4-1 d), 4-74 1:5	Yds A 73 36 Yards Yards 51 7 Total 8 6 5 5	TD Lor TD Lor Sacks 0.5 0.0 0.0	In20 TB 0 0 0 0 0 0 0 0 0 0 0 0 0 0 0 0 0 0
Punting No. Yds Avg Long In 2 Howard 1 42 42.0 42 Punt Returns No. Yards TD Long Lelan Wilhoite 2 8 0 5 Kick Returns No. Yards TD Long Howard 1 0 0 0 Tackles UA-A Total Sacks T Jesse Watson 3-1 4 0.0 0 Blake Barfield 3-0 3 0.0 0 Austin Shelton 3-0 3 0.0 2 Andrew Sullivan 2-1 3 1.0 3 Otr Time Scoring Play 1st 07:03 NASH - Daniel Bituli 41 yd run 02:29 NASH - Mareio McGraw 19 yd NASH - Kyle Tidwell 13 yd run 13 yd run	Punting Tunter Willis Punt Returns Kick Returns Kayne Roberts Tucker Brown FL Josh Silvey Josh Silvey Tylor Jones Tucker Brown Jaden Harris (Blake Barfield rush faile run (Kyle Tidwell rush), 8- (Stetson Marlin kick), 8-	No. 2 5 No. 8 2 2 UA-A 6-2 5-1 5-0 4-1 d), 4-74 1:5 -65 3:28 30 3:04	Yds A 73 36 Yards Yards 51 7 Total 8 6 5 5	TD Lor TD Lor Sacks 0.5 0.0 0.0	In20 TB 0 0 ng TFL 0.5 0.0 1.0 0.0 V-H 6 - 0 14 - 0 21 - 0
Punting No. Yds Avg Long In2 Howard 1 42 42.0 42 Punt Returns No. Yards TD Long Lelan Wilhoite 2 8 0 5 Kick Returns No. Yards TD Long Howard 1 0 0 0 Tackles UA-A Total Sacks T Jesse Watson 3-1 4 0.0 0 Blake Barfield 3-0 3 0.0 0 Austin Shelton 3-0 3 0.0 0 Andrew Sullivan 2-1 3 1.0 0 Otr Time Scoring Play 1st 07:03 NASH - Daniel Bituli 41 yd run 02:29 NASH - Mareio McGraw 19 yd NASH - Kyle Tidwell 13 yd run 07:52 NASH - Jaylon Jackson 51 yd pass from K	Punting Tunter Willis Punt Returns Kick Returns Kayne Roberts Tucker Brown FL Tackles Josh Silvey Tylor Jones Tucker Brown Jaden Harris (Blake Barfield rush faile run (Kyle Tidwell rush), 8-1 (Stetson Marlin kick), 2-5 (yle Tidwell (Stetson Marlin kick), 2-5 (yle Tidwell (Stetson Marlin kick), 2-5	No. 2 5 No. 8 2 2 UA-A 6-2 5-1 5-0 4-1 d), 4-74 1:5 65 3:28 30 3:04 46 0:14	Yds A 73 36 Yards Yards 51 7 Total 8 6 5 5	TD Lor TD Lor Sacks 0.5 0.0 0.0	In20 TB 0 0 ng TFL 0.5 0.0 1.0 0.0 V-H 6 - 0 14 - 0 21 - 0 28 - 0
Punting No. Yds Avg Long In2 Howard 1 42 42.0 42 Punt Returns No. Yards TD Long Lelan Wilhoite 2 8 0 5 Kick Returns No. Yards TD Long Howard 1 0 0 0 Tackles UA-A Total Sacks T Jesse Watson 3-1 4 0.0 0 Blake Barfield 3-0 3 0.0 0 Austin Shelton 3-0 3 0.0 0 Andrew Sullivan 2-1 3 1.0 0 Oz:29 NASH - Daniel Bituli 41 yd run 02:29 NASH - Mareio McGraw 19 yd 2nd 11:05 NASH - Kyle Tidwell 13 yd run 07:52 NASH - Jaylon Jackson 51 yd pass from k 03:01 NASH - Mareio McGraw 66 yd 0 0 0 0	Punting Tunt Returns Kick Returns Kayne Roberts Tucker Brown FL Tackles Josh Silvey Tylor Jones Tucker Brown Tucker Brown General Silvey Tylor Jones Tucker Brown General General Silvey Tylor Jones Tyl	No. 2 5 No. No. 6 2 2 UA-A 6-2 5-1 5-0 4-1 d), 4-74 1:5 -65 3:28 30 3:04 46 0:14 2-59 0:54	Yds A 73 36 Yards Yards 51 7 Total 8 6 5 5	TD Lor TD Lor Sacks 0.5 0.0 0.0	In20 TB 0 0 19 19 19 19 10 10 10 10 10 1
Punting No. Yds Avg Long In2 Howard 1 42 42.0 42 Punt Returns No. Yards TD Long Lelan Wilhoite 2 8 0 5 Kick Returns No. Yards TD Long Howard 1 0 0 0 Tackles UA-A Total Sacks T Jesse Watson 3-1 4 0.0 0 Blake Barfield 3-0 3 0.0 0 Austin Shelton 3-0 3 0.0 0 Andrew Sullivan 2-1 3 1.0 0 Otr Time Scoring Play 1st 07:03 NASH - Daniel Bituli 41 yd run 02:29 NASH - Mareio McGraw 19 yd NASH - Kyle Tidwell 13 yd run 07:52 NASH - Jaylon Jackson 51 yd pass from K	Punting Tunt Returns Kick Returns Kayne Roberts Tucker Brown FL Tackles Josh Silvey Tylor Jones Tucker Brown Tucker Brown Glake Barfield rush faile run (Kyle Tidwell rush), 8 (Stetson Marlin kick), 2- run (Stetson Marlin kick), 1- run (Stet	No. 2 5 No. No. 6 2 2 UA-A 6-2 5-1 5-0 4-1 d), 4-74 1:5 -65 3:28 30 3:04 46 0:14 2-59 0:54	Yds A 73 36 Yards Yards 51 7 Total 8 6 5 5	TD Lor TD Lor Sacks 0.5 0.0 0.0	In20 TB 0 0 ng TFL 0.5 0.0 1.0 0.0 V-H 6 - 0 14 - 0 21 - 0 28 - 0

Play-by-Play Summary (4th quarter) Nashville Christian vs Greenback (Dec 04, 2015 at Cookeville, Tenn.)

1-10	Green 12	Start of 4th quarter, clock 12:00.	
1-10	Green 12	Roberts rush for 7 yards to the GREEN19 (Watson).	
2-3	Green 19	Willis pass complete to Roberts for 6 yards to the GREEN25, 1ST DOWN GREEN (Jackson).	P7
1-10	Green 25	Willis pass incomplete to Roberts (Sullivan).	
2-10	Green 25	Willis pass complete to D. Divine for 3 yards to the GREEN28 (Sullivan).	
3-7	Green 28	Willis pass complete to Kilpatrick for 14 yards to the GREEN42, 1ST DOWN GREEN (Sayles).	P8
1-10	Green 42	Willis pass incomplete to Roberts (Sayles).	
2-10	Green 42	Willis rush for 24 yards to the NASH34, 1ST DOWN GREEN, out-of-bounds (Bituli).	R9
1-10	Nash 34	Willis pass complete to Caldwell for 2 yards to the NASH32, out-of-bounds (Howard).	
2-8	Nash 32	Willis pass complete to Gilbert for 7 yards to the NASH25 (Watson; Sayles).	
3-1	Nash 25	Willis rush for no gain to the NASH25 (Hargrove).	
4-1	Nash 25	Willis rush for 2 yards to the NASH23, 1ST DOWN GREEN (Shelton).	R10
1-10	Nash 23	PENALTY GREEN false start (Roberts) 5 yards to the NASH28.	
1-15	Nash 28	Willis pass complete to Jones for 1 yard to the NASH27.	
2-14	Nash 27	Willis rush for 12 yards to the NASH15 (Sullivan).	
3-2	Nash 15	Willis rush for 6 yards to the NASH9, 1ST DOWN GREEN (Hargrove).	R11
1-G	Nash 09	Roberts rush for 9 yards to the NASHO, TOUCHDOWN, clock 01:22.	
1-G	Nash 03	Ramsey kick attempt good.	
The clock we	ill now run no	rmally	

The clock will now run normally.

Nashville Christian 42, Greenback 14

15 plays, 88 yards, 11:27

Willis kickoff 13 yards to the NASH47, on-side kick, recovered by NASH Irvin on NASH43, PENALTY GREEN kick catching interference declined.

NASHVILLE CHRISTIAN drive start at 01:22.

1-10 Nash 43 TEAM rush for loss of 2 yards to the NASH41.

TEAM rush for loss of 1 yard to the NASH40. TEAM rush for loss of 1 yard to the NASH39. 2-12 Nash 41

3-13 Nash 40

End of game, clock 00:00.

3 plays, minus 4 yards, 1:22

FINAL SCORE: Nashville Christian 42, Greenback 14

		Time		1st D	owns	6	Conve	rsions			
Quarter Summary	Score	Poss	R	Ρ	Χ	Т	3rd	4th	Rushing	Passing	Penalties
Nashville Christian	0	01:22	0	0	0	0	0-1	0-0	3-(-4)	0-0-0-0	0-0
Greenback	7	10:38	3	2	0	5	2-3	1-1	7-60	6-8-0-33	1-5

Quickie Statistics (4th quarter) Nashville Christian vs Greenback (Dec 04, 2015 at Cookeville, Tenn.)

Score

FIRST DOWNS

RUSHES-YARDS (NET)

TOTAL OFFENSE PLAYS-YARDS

PASSING YDS (NET)

Fumble Returns-Yards

Kickoff Returns-Yards

Punt Returns-Yards

Passes Att-Comp-Int

NASH

45-281

10-5-1

55-409

42

18

128

0-0

2-8

1-0

GREEN

14

11

186

0-0

0-0

6-79

17-60

37-16-4

54-246

	Interception Returns-Yards	4-35	6- <i>1</i> 9	
	Punts (Number-Avg)	1-42.0	2-36.5	
	Fumbles-Lost	1-1	2-2	
	Penalties-Yards	11-91	6-56	
	Possession Time	24:52	23:08	
	Third-Down Conversions	3 of 10	4 of 11	
	Fourth-Down Conversions	2 of 4	2 of 4	
	rodi (ii-bowii conversions	2 01 4	2 01 4	
Nashville Chr	istian	Greenback		
Rushing	No. Gain Loss Net TD Lg Avg	Rushing	No. Gain Loss N	Net TD Lg Avg
Mareio McGraw	12 116 2 114 2 66 9.5	Hunter Willis	8 45 12	33 0 24 4.1
Kyle Tidwell	12 73 11 62 1 30 5.2	Kayne Roberts	7 31 2	29 1 9 4.1
Blake Barfield	10 63 2 61 1 30 6.1	Breeden Gilbert	1 2 0	2 0 2 2.0
Daniel Bituli	3 46 0 46 1 41 15.3	Devin Divine	1 0 4	-4 0 0 -4.0
Passing	C-A-I Yds TD Long Sack	Passing	C-A-I Yds	TD Long Sack
Kyle Tidwell	5-10-1 128 1 51 1	Hunter Willis	16-36-4 186	1 40 1
3		Kayne Roberts	0-1-0 0	0 0 0
5		•	N	
Receiving	No. Yards TD Long	Receiving	No. Yards TI	
TJ Neal	2 44 0 30	Tavin Kilpatrick		0 14
Jaylon Jackson	1 51 1 51	Kayne Roberts		0 40
Mareio McGraw	1 26 0 26	Tylor Jones		0 10
Bryce Collier	1 7 0 7	Devin Divine	2 3 (0 3
Punting	No. Yds Avg Long In20 TB	Punting	No. Yds Avg	Long In20 TB
Howard	1 42 42.0 42 0 1	Hunter Willis	2 73 36.5	38 0 0
Punt Returns	No. Yards TD Long	Punt Returns	No. Yards TE) Long
Lelan Wilhoite	2 8 0 5			, _
Kiali Dati	No Vende TD Leave	Kiali Dati	N. Vanda TE	N 1
Kick Returns Howard	No. Yards TD Long 1 0 0 0	Kick Returns Tucker Brown	No. Yards TE	
поwaгu	1 0 0 0	Tylor Jones	2 21 (
		Tylor Jones	2 21 () 10
Tackles	UA-A Total Sacks TFL	Tackles	UA-A Total S	acks TFL
Jesse Watson	4-2 6 0.0 0.0	Josh Silvey	6-2 8	0.5 0.5
Andrew Sullivar		T		
Austin Shelton		Tylor Jones	5-1 6	0.0 0.0
	4-0 4 0.0 2.0	Tucker Brown	5-0 5	0.0 1.0
Nate Hargrove				
	4-0 4 0.0 2.0 4-0 4 0.0 1.0	Tucker Brown	5-0 5	0.0 1.0 0.0 0.0
Otr Time	4-0 4 0.0 2.0 4-0 4 0.0 1.0 Scoring Play	Tucker Brown Jaden Harris	5-0 5 4-1 5	0.0 1.0 0.0 0.0 V-H
Otr Time 1st 07:03	4-0 4 0.0 2.0 4-0 4 0.0 1.0 Scoring Play NASH - Daniel Bituli 41 yd run (Blake B	Tucker Brown Jaden Harris arfield rush failed), 4	5-0 5 4-1 5	0.0 1.0 0.0 0.0 V-H 6 - 0
Otr Time 1st 07:03 02:29	4-0 4 0.0 2.0 4-0 4 0.0 1.0 Scoring Play NASH - Daniel Bituli 41 yd run (Blake B NASH - Mareio McGraw 19 yd run (Kyle	Tucker Brown Jaden Harris arfield rush failed), 4 Tidwell rush), 8-65	5-0 5 4-1 5 4-74 1:57 3:28	0.0 1.0 0.0 0.0 V-H 6 - 0 14 - 0
Otr Time 1st 07:03 02:29 2nd 11:05	4-0 4 0.0 2.0 4-0 4 0.0 1.0 Scoring Play NASH - Daniel Bituli 41 yd run (Blake B NASH - Mareio McGraw 19 yd run (Kyle NASH - Kyle Tidwell 13 yd run (Stetson	Tucker Brown Jaden Harris arfield rush failed), 4 Tidwell rush), 8-65 Marlin kick), 8-80 3	5-0 5 4-1 5 4-74 1:57 3:28 :04	0.0 1.0 0.0 0.0 V-H 6 - 0 14 - 0 21 - 0
Otr Time 1st 07:03 02:29 2nd 11:05 07:52	4-0 4 0.0 2.0 4-0 4 0.0 1.0 Scoring Play NASH - Daniel Bituli 41 yd run (Blake B NASH - Mareio McGraw 19 yd run (Kyle NASH - Kyle Tidwell 13 yd run (Stetson NASH - Jaylon Jackson 51 yd pass from Kyle Tidwell (Tucker Brown Jaden Harris Parfield rush failed), 4 Tidwell rush), 8-65 Marlin kick), 8-80 3 Stetson Marlin kick), 2-46 0:	5-0 5 4-1 5 4-74 1:57 3:28 :04	0.0 1.0 0.0 0.0 V-H 6 - 0 14 - 0 21 - 0 28 - 0
Otr Time 1st 07:03	4-0 4 0.0 2.0 4-0 4 0.0 1.0 Scoring Play NASH - Daniel Bituli 41 yd run (Blake B NASH - Mareio McGraw 19 yd run (Kyle NASH - Kyle Tidwell 13 yd run (Stetson NASH - Jaylon Jackson 51 yd pass from Kyle Tidwell (NASH - Mareio McGraw 66 yd run (Stet	Tucker Brown Jaden Harris Parfield rush failed), 4 Tidwell rush), 8-65 Marlin kick), 8-80 3 Stetson Marlin kick), 2-46 0.5	5-0 5 4-1 5 4-74 1:57 3:28 :04 14 9 0:54	0.0 1.0 0.0 0.0 V-H 6 - 0 14 - 0 21 - 0 28 - 0 35 - 0
Otr Time 1st 07:03 02:29 2nd 11:05 07:52	4-0 4 0.0 2.0 4-0 4 0.0 1.0 Scoring Play NASH - Daniel Bituli 41 yd run (Blake B NASH - Mareio McGraw 19 yd run (Kyle NASH - Kyle Tidwell 13 yd run (Stetson NASH - Jaylon Jackson 51 yd pass from Kyle Tidwell (NASH - Mareio McGraw 66 yd run (Stet GREEN - Tucker Brown 11 yd pass from Hunter Willis	Tucker Brown Jaden Harris Farfield rush failed), 4 Tidwell rush), 8-65 Marlin kick), 8-80 3 Stetson Marlin kick), 2-46 0.5 Son Marlin kick), 2-5 (Creed Ramsey kick), 7-32 0	5-0 5 4-1 5 4-74 1:57 3:28 :04 14 :9 0:54	0.0 1.0 0.0 0.0 V-H 6 - 0 14 - 0 21 - 0 28 - 0
Otr Time 1st 07:03	4-0 4 0.0 2.0 4-0 4 0.0 1.0 Scoring Play NASH - Daniel Bituli 41 yd run (Blake B NASH - Mareio McGraw 19 yd run (Kyle NASH - Kyle Tidwell 13 yd run (Stetson NASH - Jaylon Jackson 51 yd pass from Kyle Tidwell (NASH - Mareio McGraw 66 yd run (Stet GREEN - Tucker Brown 11 yd pass from Hunter Willis NASH - Blake Barfield 30 yd run (Stetson	Tucker Brown Jaden Harris Farfield rush failed), 4 Tidwell rush), 8-65 Marlin kick), 8-80 3 Stetson Marlin kick), 2-46 0: son Marlin kick), 2-5 (Creed Ramsey kick), 7-32 0 on Marlin kick), 8-52	5-0 5 4-1 5 4-74 1:57 3:28 :04 14 :9 0:54 0:56 4:13	0.0 1.0 0.0 0.0 V-H 6 - 0 14 - 0 21 - 0 28 - 0 35 - 0 35 - 7

November 7 - December 5, 2014





November 8 - December 6, 2013





November 2 - November 30, 2012





November 4 - December 2, 2011





November 5 - December 3, 2010





November 3 - December 1, 2000





November 5 - December 3, 1999





November 6 - December 4, 1998





November 7 - December 5, 1997





November 8 - December 6, 1996





November 7 - December 6, 1986



