

Brentwood Academy Boys' Basketball Brentwood, TN



POSTSEASON HISTORY REPORT

GENERATED JUNE 14, 2025

Summary

Championship Record: 29-11

Appearances (20): 2024, 2023, 2022, 2021, 2019, 2018, 2017, 2016, 2015, 2007, 2006, 2005, 2004, 2003, 2001, 2000,

1995, 1991, 1990, 1979

Finals Appearances/Runners-up (15): 1990, 1991, 2000, 2003, 2004, 2005, 2006, 2015, 2016, 2017, 2018, 2019, 2021,

2023, 2024

Championships (9): 2023, 2018, 2017, 2016, 2015, 2006, 2005, 2004, 2003

Finals Appearances

| Year | Class | Award | Detail |
|------|----------------|----------------|---------|
| 1990 | Class AA | Team Runner-Up | (29-2) |
| 1991 | Class AA | Team Runner-Up | (29-7) |
| 2000 | Division II | Team Runner-Up | (19-10) |
| 2003 | Division II | Team Champions | (24-9) |
| 2004 | Division II | Team Champions | (27-7) |
| 2005 | Division II | Team Champions | (39-2) |
| 2006 | Division II | Team Champions | (33-2) |
| 2015 | Division II AA | Team Champions | (28-2) |
| 2016 | Division II AA | Team Champions | |
| 2017 | Division II AA | Team Champions | (30-2) |
| 2018 | Division II AA | Team Champions | (25-5) |
| 2019 | Division II AA | Team Runner-Up | (25-7) |
| 2021 | Division II AA | Team Runner-Up | (20-4) |
| 2023 | Division II AA | Team Champions | (30-3) |
| 2024 | Division II AA | Team Runner-Up | (25-8) |

Awards

| Year | Award | Name | Class |
|------|----------------------|-------------------|----------------|
| 1991 | Most Valuable Player | Al Allen | Class AA |
| 2000 | Mr. Basketball | David Harrison | Division II |
| 2001 | Mr. Basketball | David Harrison | Division II |
| 2003 | Most Valuable Player | Brandan Wright | Division II |
| 2004 | Mr. Basketball | Brandan Wright | Division II |
| 2004 | Most Valuable Player | Brandan Wright | Division II |
| 2005 | Mr. Basketball | Brandan Wright | Division II |
| 2005 | Most Valuable Player | Brandan Wright | Division II |
| 2006 | Mr. Basketball | Brandan Wright | Division II |
| 2006 | Most Valuable Player | Brandan Wright | Division II |
| 2007 | Mr. Basketball | Brandon Brown | Division II |
| 2015 | Most Valuable Player | Jeremiah Oatsvall | Division II AA |
| 2016 | Most Valuable Player | Jeremiah Oatsvall | Division II AA |
| 2016 | Mr. Basketball | Darius Garland | Division II AA |
| 2017 | Most Valuable Player | Darius Garland | Division II AA |
| 2017 | Mr. Basketball | Darius Garland | Division II AA |
| 2018 | Most Valuable Player | Darius Garland | Division II AA |
| 2018 | Mr. Basketball | Darius Garland | Division II AA |
| 2023 | Most Valuable Player | Tyler Tanner | Division II AA |
| 2024 | Mr. Basketball | Tyler Tanner | Division II AA |

2024 Division II Class AA State Boys' Basketball Tournament



February 29 - March 2, 2024 · TN Tech University - Hooper Eblen Center





Official Basketball Box Score - Final

Webb School of Knoxville at Brentwood Academy

02/29/24

Webb Knoxville vs. Brentwood Academy HS Boys'

Game Time: 5:15 PM Game Duration: 1:20

Officials:

Webb School of Knoxville - 48 Record: 24-5

| | | | FG | 3P | FT | Re | bοι | ınds | Fo | uls | TD | 46 | то | СТ | Blo | cks | +/- |
|------|------------------|-------|-------|------|-------|----|-----|------|----|-----|----|----|----|----|-----|-----|-----------------|
| NO. | Name | Min | M-A | M-A | M-A | OR | DR | TOT | PF | FD | IP | 2 | 2 | 5 | BS | ВА | - /- |
| 3 | Cam Swearengen F | 25:35 | 2-8 | 0-3 | 4-7 | 0 | 4 | 4 | 3 | 4 | 8 | 1 | 2 | 1 | 0 | 1 | -14 |
| 5 | Alex Leeth F | 30:40 | 3-10 | 0-2 | 3-6 | 2 | 3 | 5 | 2 | 6 | 9 | 1 | 4 | 1 | 0 | 1 | -14 |
| 0 | Owen Lentz G | 26:47 | 2-3 | 1-2 | 0-0 | 0 | 3 | 3 | 4 | 1 | 5 | 1 | 1 | 1 | 0 | 0 | -1 |
| 22 | Drake Ingram G | 31:31 | 3-5 | 1-2 | 2-2 | 1 | 5 | 6 | 4 | 2 | 9 | 0 | 2 | 0 | 0 | 0 | -15 |
| 1 | Jaylen Pompey PG | 31:06 | 6-13 | 1-5 | 4-4 | 2 | 2 | 4 | 1 | 4 | 17 | 2 | 2 | 1 | 0 | 0 | -12 |
| 2 | Tahj Bowers | 07:57 | 0-0 | 0-0 | 0-0 | 0 | 1 | 1 | 5 | 2 | 0 | 0 | 1 | 0 | 0 | 0 | -6 |
| 10 | Wilson Luton | 04:57 | 0-1 | 0-1 | 0-0 | 0 | 0 | 0 | 0 | 0 | 0 | 0 | 0 | 0 | 0 | 0 | -13 |
| 4 | Javon Dirl | 00:29 | 0-0 | 0-0 | 0-0 | 0 | 0 | 0 | 0 | 0 | 0 | 0 | 0 | 0 | 0 | 0 | 0 |
| 11 | Emmett Melton | 00:29 | 0-0 | 0-0 | 0-0 | 0 | 1 | 1 | 0 | 0 | 0 | 0 | 0 | 0 | 0 | 0 | 0 |
| 14 | Luke Neiss | 00:29 | 0-0 | 0-0 | 0-0 | 0 | 0 | 0 | 0 | 0 | 0 | 0 | 0 | 0 | 0 | 0 | 0 |
| Tear | n | | | | | 0 | 0 | 0 | | • | 0 | | 1 | | • | • | |
| Tota | nls | | 16-40 | 3-15 | 13-19 | 5 | 19 | 24 | 20 | 19 | 48 | 5 | 13 | 4 | 0 | 2 | -15 |

| ouls | TD | 46 | то | ст | Blo | cks | ъ/ | ; | Shootin | g By Pe | eriod |
|------|------|------|------|-------------|------|-------------------|------|-----------------|-------------|----------|------------|
| FD | IP | AS | 10 | 31 | BS | BA | +/- | 1 st | FG% | 4-8 | 50.0% |
| 4 | 8 | 1 | 2 | 1 | 0 | 1 | -14 | | 3PT% | 0-3 | 0.0% |
| 6 | 9 | 1 | 4 | 1 | 0 | 1 | -14 | | FT% | 3-4 | 75% |
| 1 | 5 | 1 | 1 | 1 | 0 | 0 | -1 | 2 nd | FG% | 5-9 | 55.6% |
| 2 | 9 | 0 | 2 | 0 | 0 | 0 | -15 | | 3PT% | 2-5 | 40.0% |
| 4 | 17 | 2 | 2 | 1 | 0 | 0 | -12 | | FT% | 0-2 | 0% |
| 2 | 0 | 0 | 1 | 0 | 0 | 0 | -6 | 3 rd | FG% | 4-10 | 40.0% |
| 0 | 0 | 0 | 0 | 0 | 0 | 0 | -13 | | 3PT% | 0-1 | 0.0% |
| 0 | 0 | 0 | 0 | 0 | 0 | 0 | 0 | | FT% | 5-7 | 71.4% |
| 0 | 0 | 0 | 0 | 0 | 0 | 0 | 0 | 4 th | FG% | 3-13 | 23.1% |
| 0 | 0 | 0 | 0 | 0 | 0 | 0 | 0 | | 3PT% | 1-6 | 16.7% |
| | 0 | | 1 | | | | | | FT% | 5-6 | 83.3% |
| 19 | 48 | 5 | 13 | 4 | 0 | 2 | -15 | GM | FG% | 16-40 | 40.0% |
| | | _ | | | · | | | | 3PT% FT% | 3-15 | 20.0% |
| Te | chni | ical | Foul | s: B | ench | า 4 th | 0:43 | | 68.4% | | |
| | | | | | | | | • | Dead B | all Rebo | unds: 3, 0 |

Brentwood Academy - 63 Record: 25-7

| | | | FG | 3P | FT | Re | bou | ınds | Fo | uls | TP | ۸۵ | то | СТ | Blo | cks | +/- |
|------|-------------------|-------|-------|------|-------|----|-----|------|----|-----|----|----|----|----|-----|-----|-------------|
| NO. | Name | Min | M-A | M-A | M-A | OR | DR | TOT | PF | FD | IF | AS | 10 | 31 | BS | BA | - /- |
| 4 | George McIntyre F | 30:10 | 3-11 | 1-5 | 3-4 | 2 | 5 | 7 | 2 | 6 | 10 | 1 | 3 | 1 | 0 | 0 | 12 |
| 15 | Jack West F | 25:57 | 1-3 | 0-2 | 1-2 | 2 | 5 | 7 | 2 | 3 | 3 | 2 | 1 | 0 | 0 | 0 | 8 |
| 23 | Justin Stewart F | 06:16 | 0-1 | 0-0 | 0-0 | 2 | 1 | 3 | 4 | 0 | 0 | 0 | 2 | 0 | 0 | 0 | -4 |
| 5 | Tyler Tanner PG | 32:00 | 13-22 | 5-10 | 5-6 | 1 | 6 | 7 | 4 | 5 | 36 | 3 | 0 | 4 | 0 | 0 | 15 |
| 20 | Jeromy Davis W | 23:23 | 2-5 | 2-5 | 0-0 | 0 | 2 | 2 | 1 | 0 | 6 | 0 | 3 | 2 | 0 | 0 | 5 |
| 21 | Ethan Hillsman | 10:10 | 1-2 | 0-0 | 2-2 | 2 | 0 | 2 | 2 | 3 | 4 | 0 | 0 | 0 | 2 | 0 | 0 |
| 13 | Bryson Wade | 10:29 | 0-1 | 0-1 | 2-2 | 0 | 0 | 0 | 2 | 1 | 2 | 0 | 1 | 0 | 0 | 0 | 14 |
| 0 | Neo Clifton | 19:40 | 1-2 | 0-0 | 0-2 | 0 | 2 | 2 | 2 | 1 | 2 | 2 | 1 | 0 | 0 | 0 | 22 |
| 3 | Joey Nixon | 01:55 | 0-0 | 0-0 | 0-0 | 0 | 0 | 0 | 0 | 0 | 0 | 0 | 0 | 0 | 0 | 0 | 3 |
| Tear | n | | | | • | 0 | 1 | 1 | | | 0 | | 0 | | | • | |
| Tota | als | | 21-47 | 8-23 | 13-18 | 9 | 22 | 31 | 19 | 19 | 63 | 8 | 11 | 7 | 2 | 0 | 15 |

| ; | Shootir | ng By P | eriod |
|-----------------|---------|---------|-------|
| 1 st | FG% | 4-14 | 28.6% |
| | 3PT% | 0-4 | 0.0% |
| | FT% | 2-2 | 100% |
| 2 nd | FG% | 4-12 | 33.3% |
| | 3PT% | 4-10 | 40.0% |
| | FT% | 0-0 | 0% |
| 3rd | FG% | 7-11 | 63.6% |
| | 3PT% | 2-6 | 33.3% |
| | FT% | 2-2 | 100% |
| 4 th | FG% | 6-10 | 60.0% |
| | 3PT% | 2-3 | 66.7% |
| | FT% | 9-14 | 64.3% |
| GM | FG% | 21-47 | 44.7% |
| | 3PT% | 8-23 | 34.8% |
| | FT% | 13-18 | 72.2% |

Technical Fouls: NONE

Dead Ball Rebounds: 3, 0

| | WKN | BWA | | | | |
|-------------------------|--------------------------|---------------------------|--|--|--|--|
| Biggest lead | 5 (1 st 2:05) | 15 (4 th 0:43) | | | | |
| Best Scoring Run | 7 (2 nd 1:56) | 8 (3 rd 2:07) | | | | |
| Lead Changes | | 7 | | | | |
| Times Tied | 2 | | | | | |
| Time with Lead | 13:47 | 15:31 | | | | |

| Points from | WKN | BWA |
|---------------|-----|-----|
| Turnovers | 9 | 17 |
| Paint | 26 | 24 |
| Second Chance | 3 | 8 |
| Fast Breaks | 2 | 10 |
| Bench | 0 | 8 |

| Perio | Period by Period Scoring | | | | | | | | | | | | |
|---------------------|--------------------------|----|----|----|----|--|--|--|--|--|--|--|--|
| 1st 2nd 3rd 4th TOT | | | | | | | | | | | | | |
| WKN | 11 | 12 | 13 | 12 | 48 | | | | | | | | |
| BWA | 10 | 12 | 18 | 23 | 63 | | | | | | | | |



Official Basketball PlaybyPlay-1st Period Webb School of Knoxville at Brentwood Academy

02/29/24

Webb Knoxville vs. Brentwood Academy HS Boys'

Game Time: 5:15 PM Game Duration: 1:20

Officials:

Period 1

Period Starters:

 BWA
 4 McIntyre G
 5 Tanner T
 15 West J
 20 Davis J
 23 Stewart J

 WKN
 0 Lentz O
 1 Pompey J
 3 Swearengen C
 5 Leeth A
 22 Ingram D

| Game Time | BWA | Score | Diff | WKN |
|-----------|---|-------|------|--|
| 08:00 | 4 MCINTYRE G jumpball won | | | 5 LEETH Ajumpball lost |
| 07:47 | 5 TANNER T 2pt FG in the paint, pull up jump shot missed | | | |
| 07:44 | | | | 22 INGRAMD defensive rebound (1) |
| 07:23 | | | | 5 LEETH A3pt FG, jump shot missed |
| 07:19 | 20 DAMS J defensive rebound (1) | | | |
| 07:03 | 4 MCINTYRE G foul drawn (1) | | | 1 POMPEY J foul personal (1 - 1) |
| 06:57 | 20 DAMS J 3pt FG, jump shot missed | | | |
| 06:54 | | | | 3 SWEARENGEN C defensive rebound (1) |
| 06:40 | | 0-2 | -2 | 1 POMPEY J 2pt FG in the paint, driving layup made (2) |
| 06:40 | | | | 5 LEETH Aassist (1) |
| 06:25 | 4 MCINTYRE G 2pt FG outside the paint, floating jump shot missed | | | |
| 06:22 | 23 STEWART J offensive rebound (1) | | | |
| 06:22 | jump ball situation | | | |
| 06:22 | 23 STEWART J turnover lost ball (1) | | | 3 SWEARENGEN C steal (1) |
| 06:10 | 5 TANNER T steal (1) | | | 5 LEETH Aturnover bad pass (1) |
| 06:04 | 5 TANNER T 2pt FG fast break from turnover in the paint, driving layup made (2) | 2-2 | 0 | |
| 05:21 | | | | 3 SWEARENGEN C turnover bad pass (1) |
| 05:09 | 5 TANNER T 3pt FG from turnover, step back jump shot missed | | | |
| 05:06 | | | | 3 SWEARENGEN C defensive rebound (2) |
| 04:57 | | 2-4 | -2 | 1 POMPEY J 2pt FG in the paint, driving layup made (4) |
| 04:42 | 4 MCINTYRE G 2pt FG in the paint, floating jump shot missed | | | |
| 04:37 | 23 STEWART J offensive rebound (2) | | | |
| 04:37 | 23 STEWART J 2pt FG second chance in the paint, jump shot missed | | | |
| 04:34 | | | | 3 SWEARENGEN C defensive rebound (3) |
| 04:28 | 23 STEWART J foul shooting (1 - 1) | | | 3 SWEARENGEN C foul drawn (1) |
| 04:28 | | | | 3 SWEARENGEN C free throw 1 - 2 missed |
| 04:28 | | | | offensive dead ball rebound (1) |
| 04:28 | 23 STEWART J substitution out | | | |
| 04:28 | 21 HILLSMAN E substitution in | | | |
| 04:28 | | | | 5 LEETH A substitution out |
| 04:28 | | | | 2 BOWERS T substitution in |
| 04:28 | | 2-5 | -3 | 3 SWEARENGEN C free throw 2 - 2 made (1) |
| 04:16 | 5 TANNER T foul drawn (1) | | | 3 SWEARENGEN C foul personal (1 - 2) |
| 04:15 | 21 HILLSMAN E foul drawn (1) | | | 2 BOWERS T foul personal (1 - 3) |
| 03:54 | 21 HILLSMAN E 2pt FG in the paint, turnaround jump shot made (2) | 4-5 | -1 | |
| 03:37 | 5 TANNER T steal (2) | | | 2 BOWERS T turnover bad pass (1) |
| 03:37 | 5 TANNER T foul drawn (2) | | | 2 BOWERS T foul personal (2 - 4) |
| 03:37 | 20 DAMS J substitution out | | | |
| 03:37 | 13 WADE B substitution in | | _ | |



Official Basketball PlaybyPlay-1st Period Webb School of Knoxville at Brentwood Academy

02/29/24

Webb Knoxville vs. Brentwood Academy HS Boys'

Officials:

Game Time: 5:15 PM

Game Duration: 1:20

| Game Time | BWA | Score | Diff | WKN |
|----------------|--|---------------|------|---|
| 03:37 | | | | 2 BOWERS T substitution out |
| 03:37 | | | | 5 LEETH Asubstitution in |
| 03:25 | 13 WADE B 3pt FG from turnover, jump shot missed | | | |
| 03:22 | | | | 5 LEETH Adefensive rebound (1) |
| 03:14 | | | | 3 SWEARENGEN C 3pt FG, jump shot missed |
| 03:10 | 5 TANNER T defensive rebound (1) | | | |
| 02:44 | 4 MCINTYRE G 2pt FG in the paint, driving layup missed | | | |
| 02:40 | | | | 0 LENTZ O defensive rebound (1) |
| 02:34 | | 4-7 | -3 | 0 LENTZ O 2pt FG in the paint, driving layup made (2) |
| 02:22 | 5 TANNER T 3pt FG, jump shot missed | | | |
| 02:17 | | | | 22 INGRAMD defensive rebound (2) |
| 02:05 | 13 WADE B foul shooting (1 - 2) | | | 5 LEETH A foul drawn (1) |
| 02:05 | | 4-8 | -4 | 5 LEETH A free throw 1 - 2 made (1) |
| 02:05 | | | | 3 SWEARENGEN C substitution out |
| 02:05 | | | | 10 LUTON W substitution in |
| 02:05 | | 4-9 | -5 | 5 LEETH A free throw 2 - 2 made (2) |
| 01:52 | 5 TANNER T 2pt FG in the paint, jump shot missed | | | |
| 01:50 | 21 HILLSMAN E offensive rebound (1) | | | |
| 01:50 | 21 HILLSMAN E foul drawn (2) | | | 22 INGRAMD foul personal (1 - 5) |
| 01:50 | 21 HILLSMAN E free throw 1 - 2 made (3) | 5-9 | -4 | |
| 01:50 | 4 MCINTYRE G substitution out | | | |
| 01:50 | 0 CLIFTON N substitution in | | | |
| 01:50 | | | | 0 LENTZ O substitution out |
| 01:50 | | | | 3 SWEARENGEN C substitution in |
| 01:50 | 21 HILLSMAN E free throw 2 - 2 made (4) | 6-9 | -3 | |
| 01:38 | 5 TANNER T steal (3) | | | 5 LEETH Aturnover lost ball (2) |
| 01:33 | 5 TANNER T 2pt FG fast break from turnover in the paint, dunk, made (4) | 8-9 | -1 | |
| 01:33 | 0 CLIFTON N assist (1) | | | |
| 01:17 | | | | 1 POMPEY J 3pt FG, jump shot missed |
| 01:14 | 5 TANNER T defensive rebound (2) | | | |
| 01:03 | | | | 1 POMPEY J substitution out |
| 01:03 | | | | 0 LENTZ O substitution in |
| 01:02 | 0 CLIFTON N turnover lost ball (1) | | | |
| 01:02 | | | | 10 LUTON W substitution out |
| 01:02 | | | | 1 POMPEY J substitution in |
| 00:54 | 13 WADE B foul personal (2 - 3) | | | 0 LENTZ O foul drawn (1) |
| 00:54 | 15 WEST J foul personal (1 - 4) | | | 22 INGRAMD foul drawn (1) |
| 00:50 | | | | 3 SWEARENGEN C 2pt FG from turnover in the paint, layup blocked |
| 00:50 | 21 HILLSMAN E block (1) | | | |
| | | | | 1 POMPEY J offensive rebound (1) |
| 00:45 | | | | 0 LENTZ O turnover lost ball (1) |
| 00:45 00:43 | 5 TANNER T steal (4) | | | |
| | 5 TANNER T steal (4) 5 TANNER T 2pt FG fast break from turnover in the paint, driving layup made (6) | 10-9 | 1 | |
| 00:43 | 5 TANNER T 2pt FG fast break from turnover in the paint, | 10-9 10-11 | 1 -1 | 3 SWEARENGEN C 2pt FG in the paint, driving layup made (3) |
| 00:43 | 5 TANNER T 2pt FG fast break from turnover in the paint, | | | 1 |



Official Basketball PlaybyPlay-1st Period Webb School of Knoxville at Brentwood Academy

02/29/24

Webb Knoxville vs. Brentwood Academy HS Boys'

Game Time: 5:15 PM Game Duration: 1:20

Officials: Game Time BWA Score Diff WKN BWA 10-11 WKN



Official Basketball Box Score - 1st Period

Webb School of Knoxville at Brentwood Academy

02/29/24

Webb Knoxville vs. Brentwood Academy HS Boys'

Officials:

Game Time: 5:15 PM

Game Duration: 1:20

Webb School of Knoxville - 11

| | | | FG | 3P | FT | Re | bou | nds | Fo | uls | TP | 46 | то | СТ | Blo | cks | +/- |
|------|------------------|-------|-----|-----|-----|----|-----|-----|----|-----|----|----|----|----|-----|-----|-----|
| NO. | Name | Min | M-A | M-A | M-A | OR | DR | TOT | PF | FD | IF | AS | 10 | 31 | BS | BA | +/- |
| 3 | Cam Swearengen F | 07:45 | 1-3 | 0-1 | 1-2 | 0 | 3 | 3 | 1 | 1 | 3 | 0 | 1 | 1 | 0 | 1 | 1 |
| 5 | Alex Leeth F | 07:09 | 0-1 | 0-1 | 2-2 | 0 | 1 | 1 | 0 | 1 | 2 | 1 | 2 | 0 | 0 | 0 | 2 |
| 0 | Owen Lentz C | 07:13 | 1-1 | 0-0 | 0-0 | 0 | 1 | 1 | 0 | 1 | 2 | 0 | 1 | 0 | 0 | 0 | 4 |
| 22 | Drake Ingram C | 08:00 | 0-0 | 0-0 | 0-0 | 0 | 2 | 2 | 1 | 1 | 0 | 0 | 0 | 0 | 0 | 0 | 1 |
| 1 | Jaylen Pompey PC | 07:57 | 2-3 | 0-1 | 0-0 | 1 | 0 | 1 | 1 | 0 | 4 | 0 | 0 | 0 | 0 | 0 | 1 |
| 2 | Tahj Bowers | 00:51 | 0-0 | 0-0 | 0-0 | 0 | 0 | 0 | 2 | 0 | 0 | 0 | 1 | 0 | 0 | 0 | -1 |
| 10 | Wilson Luton | 01:05 | 0-0 | 0-0 | 0-0 | 0 | 0 | 0 | 0 | 0 | 0 | 0 | 0 | 0 | 0 | 0 | -3 |
| Tean | n | | | | | 0 | 0 | 0 | | | 0 | | 0 | | | | |
| Tota | ls | | 4-8 | 0-3 | 3-4 | 1 | 7 | 8 | 5 | 4 | 11 | 1 | 5 | 1 | 0 | 1 | 1 |

| Shooting By Period | | | | | | | | | | | |
|---------------------|-----|-------|--|--|--|--|--|--|--|--|--|
| 1 st FG% | 4-8 | 50.0% | | | | | | | | | |
| 3PT% | 0-3 | 0.0% | | | | | | | | | |
| FT% | 3-4 | 75% | | | | | | | | | |
| GMFG% | 4-8 | 50.0% | | | | | | | | | |
| 3PT% | 0-3 | 0.0% | | | | | | | | | |
| FT% | 3-4 | 75.0% | | | | | | | | | |

Dead Ball Rebounds: 1, 0

Technical Fouls: NONE

Brentwood Academy - 10

| | | | FG | 3P | FT | Re | bou | ınds | Fo | uls | TP | 40 | то | СТ | Blo | cks | +/- |
|------|-------------------|-------|------|-----|-----|----|-----|------|----|-----|----|----|----|----|-----|-----|-----------------|
| NO. | Name | Min | M-A | M-A | M-A | OR | DR | TOT | PF | FD | IF | 2 | 2 | วิ | BS | BA | - /- |
| 4 | George McIntyre F | 06:10 | 0-3 | 0-0 | 0-0 | 0 | 0 | 0 | 0 | 1 | 0 | 0 | 0 | 0 | 0 | 0 | -4 |
| 15 | Jack West F | 08:00 | 0-0 | 0-0 | 0-0 | 0 | 0 | 0 | 1 | 0 | 0 | 0 | 0 | 0 | 0 | 0 | -1 |
| 23 | Justin Stewart F | 03:32 | 0-1 | 0-0 | 0-0 | 2 | 0 | 2 | 1 | 0 | 0 | 0 | 1 | 0 | 0 | 0 | -2 |
| 5 | Tyler Tanner PG | 08:00 | 3-7 | 0-2 | 0-0 | 0 | 2 | 2 | 0 | 2 | 6 | 0 | 0 | 4 | 0 | 0 | -1 |
| 20 | Jeromy Davis W | 04:23 | 0-1 | 0-1 | 0-0 | 0 | 1 | 1 | 0 | 0 | 0 | 0 | 0 | 0 | 0 | 0 | -1 |
| 21 | Ethan Hillsman | 04:28 | 1-1 | 0-0 | 2-2 | 1 | 0 | 1 | 0 | 2 | 4 | 0 | 0 | 0 | 1 | 0 | 1 |
| 13 | Bryson Wade | 03:37 | 0-1 | 0-1 | 0-0 | 0 | 0 | 0 | 2 | 0 | 0 | 0 | 0 | 0 | 0 | 0 | 0 |
| 0 | Neo Clifton | 01:50 | 0-0 | 0-0 | 0-0 | 0 | 0 | 0 | 0 | 0 | 0 | 1 | 1 | 0 | 0 | 0 | 3 |
| Tear | n | | | | • | 0 | 0 | 0 | | | 0 | | 0 | | | | |
| Tota | ıls | | 4-14 | 0-4 | 2-2 | 3 | 3 | 6 | 4 | 5 | 10 | 1 | 2 | 4 | 1 | 0 | -1 |

| Shootin | Shooting By Period | | | | | | | | | | |
|---------------------|--------------------|--------|--|--|--|--|--|--|--|--|--|
| 1 st FG% | 4-14 | 28.6% | | | | | | | | | |
| 3PT% | 0-4 | 0.0% | | | | | | | | | |
| FT% | 2-2 | 100% | | | | | | | | | |
| GMFG% | 4-14 | 28.6% | | | | | | | | | |
| 3PT% | 0-4 | 0.0% | | | | | | | | | |
| FT% | 2-2 | 100.0% | | | | | | | | | |

Dead Ball Rebounds: 0, 0

| | WKN | BWA |
|------------------|--------------------------|--------------------------|
| Biggest lead | 5 (1 st 2:05) | 1 (1 st 0:39) |
| Best Scoring Run | 4 (1 st 2:05) | 6 (1 st 0:39) |
| Lead Changes | 2 | 2 |
| Times Tied | • | 1 |
| Time with Lead | 04:59 | 00:34 |

| Points from | WKN | BWA |
|---------------|-----|-----|
| Turnovers | 0 | 6 |
| Paint | 8 | 8 |
| Second Chance | 0 | 2 |
| Fast Breaks | 0 | 6 |
| Bench | 0 | 4 |

| Period by Period Scoring | | | | | | | | | | | |
|--------------------------|-----|-----|-----|-----|-----|--|--|--|--|--|--|
| | 1st | 2nd | 3rd | 4th | TOT | | | | | | |
| WKN | 11 | 12 | 13 | 12 | 48 | | | | | | |
| BWA | 10 | 12 | 18 | 23 | 63 | | | | | | |



Official Basketball Play by Play - 2nd Period Webb School of Knoxville at Brentwood Academy

02/29/24

Webb Knoxville vs. Brentwood Academy HS Boys'

Game Time: 5:15 PM

Game Duration: 1:20

Officials:

Period 2

Period Starters:

BWA 0 Clifton N 4 McIntyre G 5 Tanner T 20 Davis J 23 Stewart J WKN 0 Lentz O 1 Pompey J 3 Swearengen C 5 Leeth A 22 Ingram D

| Game Time | BWA | Score | Diff | WKN |
|-----------|---|-------|------|--|
| 08:00 | 13 WADE B substitution out | | | |
| 08:00 | 15 WEST J substitution out | | | |
| 08:00 | 21 HILLSMAN E substitution out | | | |
| 08:00 | 4 MCINTYRE G substitution in | | | |
| 08:00 | 20 DAVIS J substitution in | | | |
| 08:00 | 23 STEWART J substitution in | | | |
| 08:00 | | | | 10 LUTON W substitution out |
| 08:00 | | | | 1 POMPEY J substitution in |
| 07:38 | 20 DAVIS J turnover bad pass (1) | | | 5 LEETH Asteal (1) |
| 07:28 | | 10-14 | -4 | 0 LENTZ O 3pt FG from turnover, step back jump shot made (5) |
| 07:28 | | | | 3 SWEARENGEN C assist (1) |
| 07:13 | 4 MCINTYRE G 3pt FG, jump shot missed | | | |
| 07:11 | | | | 5 LEETH A defensive rebound (2) |
| 07:11 | 23 STEWART J foul personal (2 - 1) | | | 5 LEETH A foul drawn (2) |
| 06:44 | | | | 3 SWEARENGEN C 3pt FG, jump shot missed |
| 06:41 | 23 STEWART J defensive rebound (3) | | | |
| 06:30 | 5 TANNER T 3pt FG, jump shot made (9) | 13-14 | -1 | |
| 06:30 | 4 MCINTYRE G assist (1) | | | |
| 06:11 | | | | 3 SWEARENGEN C 3pt FG, jump shot missed |
| 06:08 | 5 TANNER T defensive rebound (3) | | | |
| 06:02 | 20 DAMS J 3pt FG, jump shot missed | | | |
| 05:59 | | | | 22 INGRAMD defensive rebound (3) |
| 05:44 | 4 MCINTYRE G foul shooting (1 - 2) | | | 5 LEETH A foul drawn (3) |
| 05:44 | | | | 5 LEETH A free throw 1 - 2 missed |
| 05:44 | | | | offensive dead ball rebound (2) |
| 05:44 | 0 CLIFTON N substitution out | | | |
| 05:44 | 23 STEWART J substitution out | | | |
| 05:44 | 15 WEST J substitution in | | | |
| 05:44 | 21 HILLSMAN E substitution in | | | |
| 05:44 | | | | 1 POMPEY J substitution out |
| 05:44 | | | | 10 LUTON W substitution in |
| 05:44 | | | | 5 LEETH A free throw 2 - 2 missed |
| 05:41 | 5 TANNER T defensive rebound (4) | | | |
| 05:32 | 5 TANNER T 3pt FG, jump shot made (12) | 16-14 | 2 | |
| 05:32 | 15 WEST J assist (1) | | | |
| 05:22 | | | | Timeout 60 Sec |
| 05:22 | | | | 3 SWEARENGEN C substitution out |
| 05:22 | | | | 1 POMPEY J substitution in |
| 04:54 | | | | 10 LUTON W 3pt FG, jump shot missed |
| 04:53 | 4 MCINTYRE G defensive rebound (1) | | | |
| 04:53 | 4 MCINTYRE G foul drawn (2) | | | 5 LEETH Afoul personal (1 - 1) |
| 04:37 | 21 HILLSMAN E 2pt FG in the paint, layup missed | | | |



Official Basketball Play by Play - 2nd Period Webb School of Knoxville at Brentwood Academy

02/29/24

Webb Knoxville vs. Brentwood Academy HS Boys'

Game Time: 5:15 PM Game Duration: 1:20

Officials:

| Game Time | BWA | Score | Diff | WKN |
|-----------|---|-------------|------|---|
| 04:34 | 15 WEST J offensive rebound (1) | | | |
| 04:33 | 5 TANNER T 3pt FG second chance, step back jump shot missed | | | |
| 04:31 | 21 HILLSMAN E offensive rebound (2) | | | |
| 04:30 | 21 HILLSMAN E foul drawn (3) | | | 0 LENTZ O foul personal (1 - 2) |
| 04:30 | | | | 10 LUTON W substitution out |
| 04:30 | | | | 3 SWEARENGEN C substitution in |
| 04:24 | 4 MCINTYRE G foul drawn (3) | | | 3 SWEARENGEN C foul personal (2 - 3) |
| 04:14 | 4 MCINTYRE G 3pt FG second chance, jump shot missed | | | |
| 04:11 | | | | 1 POMPEY J defensive rebound (2) |
| 04:10 | 5 TANNER T foul personal (1 - 3) | | | 1 POMPEY J foul drawn (1) |
| 04:10 | | | | 3 SWEARENGEN C substitution out |
| 04:10 | | | | 2 BOWERS T substitution in |
| 03:50 | | 16-16 | 0 | 5 LEETH A2pt FG in the paint, floating jump shot made (4) |
| 03:50 | | | | 1 POMPEY Jassist (1) |
| 03:35 | 20 DAMS J 3pt FG, jump shot made (3) | 19-16 | 3 | |
| 03:35 | 5 TANNER T assist (1) | | | |
| 03:10 | | 19-18 | 1 | 22 INGRAMD 2pt FG in the paint, driving layup made (2) |
| 02:44 | 15 WEST J 3pt FG, jump shot missed | | | |
| 02:40 | | | | 2 BOWERS T defensive rebound (1) |
| 02:33 | | 19-21 | -2 | 1 POMPEY J 3pt FG , jump shot made (7) |
| 02:33 | | | | 0 LENTZ O assist (1) |
| 02:11 | 15 WEST J 3pt FG, jump shot missed | | | |
| 02:08 | | | | 1 POMPEY J defensive rebound (3) |
| 01:56 | | 19-23 | -4 | 1 POMPEY J 2pt FG in the paint, driving layup made (9) |
| 01:55 | Timeout 60 Sec | | | |
| 01:55 | 15 WEST J substitution out | | | |
| 01:55 | 21 HILLSMAN E substitution out | | | |
| 01:55 | 0 CLIFTON N substitution in | | | |
| 01:55 | 3 NIXON J substitution in | | | |
| 01:55 | | | | 0 LENTZ O substitution out |
| 01:55 | | | | 10 LUTON W substitution in |
| 01:41 | 5 TANNER T 3pt FG, jump shot made (15) | 22-23 | -1 | |
| 01:04 | | | | 5 LEETH A2pt FG in the paint, jump shot missed |
| 01:03 | defensive rebound (13) | | | |
| 00:45 | 5 TANNER T 2pt FG in the paint, floating jump shot missed | | | |
| 00:42 | | | | 22 INGRAMD defensive rebound (4) |
| 00:06 | 20 DAMS J steal (1) | | | 5 LEETH Aturnover lost ball (3) |
| 00:04 | 20 DAMS J turnover bad pass (2) | | | 1 POMPEY J steal (1) |
| | | D OF PERIOD | | |
| | | A 22-23 WKN | | |



Official Basketball Box Score - 2nd Period

Webb School of Knoxville at Brentwood Academy

02/29/24

Webb Knoxville vs. Brentwood Academy HS Boys'

Game Duration: 1:20

Officials:

Game Time: 5:15 PM

Webb School of Knoxville - 12

| | | | FG | 3P | FT | Re | bou | nds | Fo | uls | TP | 46 | то | СТ | Blo | cks | т, |
|------|------------------|-------|-----|-----|-----|----|-----|-----|----|-----|----|----|----|----|-----|-----|-----|
| NO. | Name | Min | M-A | M-A | M-A | OR | DR | TOT | PF | FD | IF | AS | 10 | 31 | BS | BA | +/- |
| 3 | Cam Swearengen F | 02:58 | 0-2 | 0-2 | 0-0 | 0 | 0 | 0 | 1 | 0 | 0 | 1 | 0 | 0 | 0 | 0 | -3 |
| 5 | Alex Leeth F | 08:00 | 1-2 | 0-0 | 0-2 | 0 | 1 | 1 | 1 | 2 | 2 | 0 | 1 | 1 | 0 | 0 | 0 |
| 0 | Owen Lentz G | 06:05 | 1-1 | 1-1 | 0-0 | 0 | 0 | 0 | 1 | 0 | 3 | 1 | 0 | 0 | 0 | 0 | 3 |
| 22 | Drake Ingram G | 08:00 | 1-1 | 0-0 | 0-0 | 0 | 2 | 2 | 0 | 0 | 2 | 0 | 0 | 0 | 0 | 0 | 0 |
| 1 | Jaylen Pompey PG | 07:38 | 2-2 | 1-1 | 0-0 | 0 | 2 | 2 | 0 | 1 | 5 | 1 | 0 | 1 | 0 | 0 | 3 |
| 10 | Wilson Luton | 03:09 | 0-1 | 0-1 | 0-0 | 0 | 0 | 0 | 0 | 0 | 0 | 0 | 0 | 0 | 0 | 0 | -6 |
| 2 | Tahj Bowers | 04:10 | 0-0 | 0-0 | 0-0 | 0 | 1 | 1 | 0 | 0 | 0 | 0 | 0 | 0 | 0 | 0 | 3 |
| Tean | Team | | | | | 0 | 0 | 0 | | | 0 | | 0 | | | | |
| Tota | ls | | 5-9 | 2-5 | 0-2 | 0 | 6 | 6 | 3 | 3 | 12 | 3 | 1 | 2 | 0 | 0 | 0 |

| Shootin | Shooting By Period | | | | | | | | | | | |
|---------------------|--------------------|-------|--|--|--|--|--|--|--|--|--|--|
| 2 nd FG% | 5-9 | 55.6% | | | | | | | | | | |
| 3PT% | 2-5 | 40.0% | | | | | | | | | | |
| FT% | 0-2 | 0% | | | | | | | | | | |
| GMFG% | 5-9 | 55.6% | | | | | | | | | | |
| 3PT% | 2-5 | 40.0% | | | | | | | | | | |
| FT% | 0-2 | 0.0% | | | | | | | | | | |

Dead Ball Rebounds: 1, 0

Technical Fouls: NONE

Brentwood Academy - 12

| | | | FG | 3P | FT | Re | bou | ınds | Fo | uls | TP | ۸۵ | то | ст | Blo | cks | +/- |
|------|-------------------|-------|------|------|-----|----|-----|------|----|-----|----|----|----|----|-----|-----|-------------|
| NO. | Name | Min | M-A | M-A | M-A | OR | DR | TOT | PF | FD | IF | ? | 2 | 5 | BS | BA | - /- |
| 4 | George McIntyre F | 08:00 | 0-2 | 0-2 | 0-0 | 0 | 1 | 1 | 1 | 2 | 0 | 1 | 0 | 0 | 0 | 0 | 0 |
| 15 | Jack West F | 03:49 | 0-2 | 0-2 | 0-0 | 1 | 0 | 1 | 0 | 0 | 0 | 1 | 0 | 0 | 0 | 0 | -3 |
| 23 | Justin Stewart F | 02:16 | 0-0 | 0-0 | 0-0 | 0 | 1 | 1 | 1 | 0 | 0 | 0 | 0 | 0 | 0 | 0 | 0 |
| 5 | Tyler Tanner PG | 08:00 | 3-5 | 3-4 | 0-0 | 0 | 2 | 2 | 1 | 0 | 9 | 1 | 0 | 0 | 0 | 0 | 0 |
| 20 | Jeromy Davis W | 08:00 | 1-2 | 1-2 | 0-0 | 0 | 0 | 0 | 0 | 0 | 3 | 0 | 2 | 1 | 0 | 0 | 0 |
| 13 | Bryson Wade | 00:00 | 0-0 | 0-0 | 0-0 | 0 | 0 | 0 | 0 | 0 | 0 | 0 | 0 | 0 | 0 | 0 | 0 |
| 21 | Ethan Hillsman | 03:49 | 0-1 | 0-0 | 0-0 | 1 | 0 | 1 | 0 | 1 | 0 | 0 | 0 | 0 | 0 | 0 | -3 |
| 0 | Neo Clifton | 04:11 | 0-0 | 0-0 | 0-0 | 0 | 0 | 0 | 0 | 0 | 0 | 0 | 0 | 0 | 0 | 0 | 3 |
| 3 | Joey Nixon | 01:55 | 0-0 | 0-0 | 0-0 | 0 | 0 | 0 | 0 | 0 | 0 | 0 | 0 | 0 | 0 | 0 | 3 |
| Tear | n | | | | | 0 | 1 | 1 | | | 0 | | 0 | | | | |
| Tota | ıls | | 4-12 | 4-10 | 0-0 | 2 | 5 | 7 | 3 | 3 | 12 | 3 | 2 | 1 | 0 | 0 | 0 |

| Shooting By Period | | | | | | | | | |
|---------------------|------|-------|--|--|--|--|--|--|--|
| 2 nd FG% | 4-12 | 33.3% | | | | | | | |
| 3PT% | 4-10 | 40.0% | | | | | | | |
| FT% | 0-0 | 0% | | | | | | | |
| GMFG% | 4-12 | 33.3% | | | | | | | |
| 3PT% | 4-10 | 40.0% | | | | | | | |
| FT% | 0-0 | 0.0% | | | | | | | |

Dead Ball Rebounds: 0, 0

| | WKN | BWA |
|-------------------------|--------------------------|--------------------------|
| Biggest lead | 4 (2 nd 7:28) | 3 (2 nd 3:35) |
| Best Scoring Run | 7 (2 nd 1:56) | 6 (2 nd 5:32) |
| Lead Changes | 2 | 2 |
| Times Tied | • | 1 |
| Time with Lead | 04:29 | 02:44 |

| Points from | WKN | BWA |
|---------------|-----|-----|
| Turnovers | 3 | 0 |
| Paint | 6 | 0 |
| Second Chance | 0 | 0 |
| Fast Breaks | 0 | 0 |
| Bench | 0 | 0 |

| Period by Period Scoring | | | | | | | | | |
|--------------------------|-----|-----|-----|-----|-----|--|--|--|--|
| | 1st | 2nd | 3rd | 4th | TOT | | | | |
| WKN | 11 | 12 | 13 | 12 | 48 | | | | |
| BWA | 10 | 12 | 18 | 23 | 63 | | | | |



Official Basketball Box Score - First Half

Webb School of Knoxville at Brentwood Academy

02/29/24

Webb Knoxville vs. Brentwood Academy HS Boys'

Officials:

Game Time: 5:15 PM

Game Duration: 1:20

Webb School of Knoxville - 23

| | | | | FG | 3P | FT | Re | bou | nds | Fo | uls | TP | ۸C | то | СТ | Blo | cks | +/- |
|------|----------------|----|-------|------|-----|-----|----|-----|-----|----|-----|----|----|----|----|-----|-----|-----------------|
| NO. | Name | | Min | M-A | M-A | M-A | OR | DR | TOT | PF | FD | IF | ? | 2 | 31 | BS | ВА | - /- |
| 3 | Cam Swearengen | F | 10:43 | 1-5 | 0-3 | 1-2 | 0 | 3 | 3 | 2 | 1 | 3 | 1 | 1 | 1 | 0 | 1 | -2 |
| 5 | Alex Leeth | F | 15:09 | 1-3 | 0-1 | 2-4 | 0 | 2 | 2 | 1 | 3 | 4 | 1 | 3 | 1 | 0 | 0 | 2 |
| 0 | Owen Lentz | G | 13:18 | 2-2 | 1-1 | 0-0 | 0 | 1 | 1 | 1 | 1 | 5 | 1 | 1 | 0 | 0 | 0 | 7 |
| 22 | Drake Ingram | G | 16:00 | 1-1 | 0-0 | 0-0 | 0 | 4 | 4 | 1 | 1 | 2 | 0 | 0 | 0 | 0 | 0 | 1 |
| 1 | Jaylen Pompey | PG | 15:35 | 4-5 | 1-2 | 0-0 | 1 | 2 | 3 | 1 | 1 | 9 | 1 | 0 | 1 | 0 | 0 | 4 |
| 2 | Tahj Bowers | | 05:01 | 0-0 | 0-0 | 0-0 | 0 | 1 | 1 | 2 | 0 | 0 | 0 | 1 | 0 | 0 | 0 | 2 |
| 10 | Wilson Luton | | 04:14 | 0-1 | 0-1 | 0-0 | 0 | 0 | 0 | 0 | 0 | 0 | 0 | 0 | 0 | 0 | 0 | -9 |
| Tean | n | | | | | | 0 | 0 | 0 | | | 0 | | 0 | | | | |
| Tota | ls | | | 9-17 | 2-8 | 3-6 | 1 | 13 | 14 | 8 | 7 | 23 | 4 | 6 | 3 | 0 | 1 | 1 |

| Shootin | Shooting By Period | | | | | | | |
|---------------------|--------------------|-------|--|--|--|--|--|--|
| 1 st FG% | 4-8 | 50.0% | | | | | | |
| 3PT% | 0-3 | 0.0% | | | | | | |
| FT% | 3-4 | 75% | | | | | | |
| 2 nd FG% | 5-9 | 55.6% | | | | | | |
| 3PT% | 2-5 | 40.0% | | | | | | |
| FT% | 0-2 | 0% | | | | | | |
| GMFG% | 9-17 | 52.9% | | | | | | |
| 3PT% | 2-8 | 25.0% | | | | | | |
| FT% | 3-6 | 50.0% | | | | | | |

Dead Ball Rebounds: 2, 0

Technical Fouls: NONE

Brentwood Academy - 22

| | | | FG | 3P | FT | Re | bou | ınds | Fo | uls | TD | ۸C | то | ст | Blo | cks | +/- |
|------|-------------------|-------|------|------|-----|----|-----|------|----|-----|----|----|----|----|-----|-----|-----|
| NO. | Name | Min | M-A | M-A | M-A | OR | DR | TOT | PF | FD | IF | 2 | 2 | วิ | BS | ВА | ∓/- |
| 4 | George McIntyre F | 14:10 | 0-5 | 0-2 | 0-0 | 0 | 1 | 1 | 1 | 3 | 0 | 1 | 0 | 0 | 0 | 0 | -4 |
| 15 | Jack West F | 11:49 | 0-2 | 0-2 | 0-0 | 1 | 0 | 1 | 1 | 0 | 0 | 1 | 0 | 0 | 0 | 0 | -4 |
| 23 | Justin Stewart F | 05:48 | 0-1 | 0-0 | 0-0 | 2 | 1 | 3 | 2 | 0 | 0 | 0 | 1 | 0 | 0 | 0 | -2 |
| 5 | Tyler Tanner PG | 16:00 | 6-12 | 3-6 | 0-0 | 0 | 4 | 4 | 1 | 2 | 15 | 1 | 0 | 4 | 0 | 0 | -1 |
| 20 | Jeromy Davis W | 12:23 | 1-3 | 1-3 | 0-0 | 0 | 1 | 1 | 0 | 0 | 3 | 0 | 2 | 1 | 0 | 0 | -1 |
| 21 | Ethan Hillsman | 08:17 | 1-2 | 0-0 | 2-2 | 2 | 0 | 2 | 0 | 3 | 4 | 0 | 0 | 0 | 1 | 0 | -2 |
| 13 | Bryson Wade | 03:37 | 0-1 | 0-1 | 0-0 | 0 | 0 | 0 | 2 | 0 | 0 | 0 | 0 | 0 | 0 | 0 | 0 |
| 0 | Neo Clifton | 06:01 | 0-0 | 0-0 | 0-0 | 0 | 0 | 0 | 0 | 0 | 0 | 1 | 1 | 0 | 0 | 0 | 6 |
| 3 | Joey Nixon | 01:55 | 0-0 | 0-0 | 0-0 | 0 | 0 | 0 | 0 | 0 | 0 | 0 | 0 | 0 | 0 | 0 | 3 |
| Tear | n | | • | | | 0 | 1 | 1 | | • | 0 | | 0 | | | • | |
| Tota | nls | | 8-26 | 4-14 | 2-2 | 5 | 8 | 13 | 7 | 8 | 22 | 4 | 4 | 5 | 1 | 0 | -1 |

| Shooting By Period | | | | | | | |
|---------------------|------|--------|--|--|--|--|--|
| 1 st FG% | 4-14 | 28.6% | | | | | |
| 3PT% | 0-4 | 0.0% | | | | | |
| FT% | 2-2 | 100% | | | | | |
| 2 nd FG% | 4-12 | 33.3% | | | | | |
| 3PT% | 4-10 | 40.0% | | | | | |
| FT% | 0-0 | 0% | | | | | |
| GMFG% | 8-26 | 30.8% | | | | | |
| 3PT% | 4-14 | 28.6% | | | | | |
| FT% | 2-2 | 100.0% | | | | | |

Dead Ball Rebounds: 0, 0

| | WKN | BWA | | | |
|------------------|--------------------------|--------------------------|--|--|--|
| Biggest lead | 5 (1 st 2:05) | 3 (2 nd 3:35) | | | |
| Best Scoring Run | 7 (2 nd 1:56) | 6 (1 st 0:39) | | | |
| Lead Changes | 4 | 4 | | | |
| Times Tied | 2 | | | | |
| Time with Lead | 10:00 | 03:18 | | | |

| Points from | WKN | BWA |
|---------------|-----|-----|
| Turnovers | 3 | 6 |
| Paint | 14 | 8 |
| Second Chance | 0 | 2 |
| Fast Breaks | 0 | 6 |
| Bench | 0 | 4 |

| Period by Period Scoring | | | | | | | | | | |
|--------------------------|-----|-----|-----|-----|-----|--|--|--|--|--|
| | 1st | 2nd | 3rd | 4th | TOT | | | | | |
| WKN | 11 | 12 | 13 | 12 | 48 | | | | | |
| BWA | 10 | 12 | 18 | 23 | 63 | | | | | |



Official Basketball PlaybyPlay-3rd Period Webb School of Knoxville at Brentwood Academy

02/29/24

Webb Knoxville vs. Brentwood Academy HS Boys'

Game Time: 5:15 PM Game Duration: 1:20

Officials:

Period 3

Period Starters:

BWA 4 McIntyre G 5 Tanner T 15 West J 20 Davis J 23 Stewart J WKN 0 Lentz O 1 Pompey J 3 Swearengen C 5 Leeth A 22 Ingram D

| Game Time | BWA | Score | Diff | WKN |
|-----------|---|-------|------|---|
| 08:00 | 0 CLIFTON N substitution out | | | |
| 08:00 | 3 NIXON J substitution out | | | |
| 08:00 | 15 WEST J substitution in | | | |
| 08:00 | 23 STEWART J substitution in | | | |
| 08:00 | | | | 2 BOWERS T substitution out |
| 08:00 | | | | 10 LUTON W substitution out |
| 08:00 | | | | 0 LENTZ O substitution in |
| 08:00 | | | | 3 SWEARENGEN C substitution in |
| 07:40 | | 22-25 | -3 | 3 SWEARENGEN C 2pt FG in the paint, driving layup made (5) |
| 07:40 | 23 STEWART J foul shooting (3 - 1) | | | 3 SWEARENGEN C foul drawn (2) |
| 07:40 | 23 STEWART J substitution out | | | |
| 07:40 | 21 HILLSMAN E substitution in | | | |
| 07:40 | | 22-26 | -4 | 3 SWEARENGEN C free throw 1 - 1 made (6) |
| 07:19 | 5 TANNER T 3pt FG, jump shot made (18) | 25-26 | -1 | |
| 06:56 | | 25-28 | -3 | 5 LEETH A2pt FG in the paint, jump shot made (6) |
| 06:44 | 5 TANNER T 3pt FG, jump shot missed | | | |
| 06:40 | | | | 3 SWEARENGEN C defensive rebound (4) |
| 06:15 | 21 HILLSMAN E foul shooting (1 - 2) | | | 5 LEETH A foul drawn (4) |
| 06:15 | | 25-29 | -4 | 5 LEETH A free throw 1 - 2 made (7) |
| 06:15 | | | | 5 LEETH A free throw 2 - 2 missed |
| 06:14 | 15 WEST J defensive rebound (2) | | | |
| 06:07 | 4 MCINTYRE G 3pt FG, jump shot made (3) | 28-29 | -1 | |
| 06:07 | 5 TANNER T assist (2) | | | |
| 05:51 | | | | 5 LEETH A2pt FG in the paint, layup blocked |
| 05:51 | 21 HILLSMAN E block (2) | | | |
| 05:48 | | | | 5 LEETH A offensive rebound (3) |
| 05:47 | 21 HILLSMAN E foul personal (2 - 3) | | | 5 LEETH A foul drawn (5) |
| 05:47 | 21 HILLSMAN E substitution out | | | |
| 05:47 | 0 CLIFTON N substitution in | | | |
| 05:39 | | | | 1 POMPEY J 2pt FG second chance in the paint, floating jump shot missed |
| 05:36 | | | | 5 LEETH A offensive rebound (4) |
| 05:35 | | | | 1 POMPEY J 3pt FG second chance, jump shot missed |
| 05:32 | 15 WEST J defensive rebound (3) | | | |
| 05:20 | 20 DAMS J 3pt FG, jump shot missed | | | |
| 05:17 | 15 WEST J offensive rebound (4) | | | |
| 05:07 | 0 CLIFTON N 2pt FG second chance in the paint, layup made (2) | 30-29 | 1 | |
| 04:35 | | | | 5 LEETH A2pt FG in the paint, layup missed |
| 04:33 | 4 MCINTYRE G defensive rebound (2) | | | |
| 04:27 | 4 MCINTYRE G 3pt FG, jump shot missed | | | |
| 04:24 | | | | 5 LEETH A defensive rebound (5) |
| 04:16 | | 30-31 | -1 | 1 POMPEY J 2pt FG in the paint, driving layup made (11) |



Official Basketball Play by Play - 3rd Period Webb School of Knoxville at Brentwood Academy

02/29/24

Webb Knoxville vs. Brentwood Academy HS Boys'

Officials:

Game Time: 5:15 PM

Game Duration: 1:20

| Game Time | BWA | Score | Diff | WKN |
|-----------|--|-------|------|--|
| 04:02 | 5 TANNER T foul drawn (3) | | | 0 LENTZ O foul personal (2 - 1) |
| 04:02 | 15 WEST J substitution out | | | |
| 04:02 | 13 WADE B substitution in | | | |
| 04:02 | | | | 3 SWEARENGEN C substitution out |
| 04:02 | | | | 2 BOWERS T substitution in |
| 04:01 | 4 MCINTYRE G 3pt FG, jump shot missed | | | |
| 03:58 | | | | 0 LENTZ O defensive rebound (2) |
| 03:40 | 20 DAMS J steal (2) | | | 1 POMPEY J turnover bad pass (1) |
| 03:38 | | | | 0 LENTZ O substitution out |
| 03:38 | | | | 3 SWEARENGEN C substitution in |
| 03:36 | Timeout 60 Sec | | | |
| 03:22 | 5 TANNER T 2pt FG from turnover in the paint, driving layup made (20) | 32-31 | 1 | |
| 03:13 | 4 MCINTYRE G foul personal (2 - 4) | | | 2 BOWERS T foul drawn (1) |
| 02:58 | | | | 22 INGRAMD turnover travel (1) |
| 02:42 | 4 MCINTYRE G 2pt FG from turnover in the paint, driving layup made (5) | 34-31 | 3 | |
| 02:28 | | | | 1 POMPEY J 2pt FG in the paint, driving layup missed |
| 02:25 | 4 MCINTYRE G defensive rebound (3) | | | |
| 02:21 | 5 TANNER T foul drawn (4) | | | 2 BOWERS T foul shooting (3 - 2) |
| 02:21 | 5 TANNER T free throw fast break 1 - 2 made (21) | 35-31 | 4 | |
| 02:21 | 20 DAMS J substitution out | | | |
| 02:21 | 15 WEST J substitution in | | | |
| 02:21 | | | | 2 BOWERS T substitution out |
| 02:21 | | | | 0 LENTZ O substitution in |
| 02:21 | 5 TANNER T free throw fast break 2 - 2 made (22) | 36-31 | 5 | |
| 02:15 | | | | 1 POMPEY J turnover bad pass (2) |
| 02:07 | 5 TANNER T 2pt FG from turnover in the paint, driving layup made (24) | 38-31 | 7 | |
| 01:42 | 0 CLIFTON N foul personal (1 - 5) | | | 3 SWEARENGEN C foul drawn (3) |
| 01:42 | | | | 3 SWEARENGEN C free throw 1 - 2 missed |
| 01:42 | | | | offensive dead ball rebound (3) |
| 01:42 | | 38-32 | 6 | 3 SWEARENGEN C free throw 2 - 2 made (7) |
| 01:25 | 15 WEST J turnover bad pass (1) | | | 0 LENTZ O steal (1) |
| 01:20 | 5 TANNER T foul shooting (2 - 6) | | | 22 INGRAMD foul drawn (2) |
| 01:20 | | 38-33 | 5 | 22 INGRAMD free throw fast break 1 - 2 made (3) |
| 01:20 | 15 WEST J substitution out | | | |
| 01:20 | 20 DAMS J substitution in | | | |
| 01:20 | | 38-34 | 4 | 22 INGRAMD free throw fast break 2 - 2 made (4) |
| 01:09 | 4 MCINTYRE G turnover travel (1) | | | |
| 01:09 | 20 DAMS J substitution out | | | |
| 01:09 | 15 WEST J substitution in | | | |
| 00:50 | | 38-36 | 2 | 5 LEETH A2pt FG from turnover in the paint, layup made (9) |
| 00:24 | 4 MCINTYRE G 2pt FG in the paint, floating jump shot made (7) | 40-36 | 4 | |
| 00:02 | | | | 3 SWEARENGEN C turnover bad pass (2) |
| 00:02 | 15 WEST J substitution out | | | |
| 00:02 | 20 DAMS J substitution in | | | |
| 00:02 | | | | 3 SWEARENGEN C substitution out |
| 00:02 | | | | 2 BOWERS T substitution in |



Official Basketball Play by Play - 3rd Period Webb School of Knoxville at Brentwood Academy

02/29/24

Webb Knoxville vs. Brentwood Academy HS Boys'

Officials:

Game Time: 5:15 PM

Game Duration: 1:20

| Game Time | BWA | Score | Diff | WKN | | | | | | | |
|-----------|----------------------------------|-------|------|--|--|--|--|--|--|--|--|
| 00:02 | 13 WADE B turnover bad pass (1) | | | | | | | | | | |
| 00:02 | 00:02 20 DAMS J substitution out | | | | | | | | | | |
| 00:02 | 15 WEST J substitution in | | | | | | | | | | |
| 00:02 | | | | 2 BOWERS T substitution out | | | | | | | |
| 00:02 | 00:02 | | | 3 SWEARENGEN C substitution in | | | | | | | |
| 00:00 | 00:00 | | | 5 LEETH A2pt FG from turnover outside the paint, turnaround jump shot missed | | | | | | | |
| 00:00 | 5 TANNER T defensive rebound (5) | | | | | | | | | | |
| | END OF PERIOD | | | | | | | | | | |
| | BWA 40-36 WKN | | | | | | | | | | |



Official Basketball Box Score - 3rd Period

Webb School of Knoxville at Brentwood Academy

02/29/24

Webb Knoxville vs. Brentwood Academy HS Boys'

Officials:

Game Time: 5:15 PM

Game Duration: 1:20

Webb School of Knoxville - 13

| | | | | FG | 3P | FT | Re | bou | nds | Fo | uls | TP | ۸C | то | СТ | Blo | cks | +/- |
|------|----------------|----|-------|------|-----|-----|----|-----|-----|----|-----|----|----|----|----|-----|-----|------------|
| NO. | Name | | Min | M-A | M-A | M-A | OR | DR | TOT | PF | FD | IP | AS | 10 | 31 | BS | BA | -/- |
| 3 | Cam Swearengen | F | 07:36 | 1-1 | 0-0 | 2-3 | 0 | 1 | 1 | 0 | 2 | 4 | 0 | 1 | 0 | 0 | 0 | -5 |
| 5 | Alex Leeth | F | 08:00 | 2-5 | 0-0 | 1-2 | 2 | 1 | 3 | 0 | 2 | 5 | 0 | 0 | 0 | 0 | 1 | -5 |
| 0 | Owen Lentz | G | 06:43 | 0-0 | 0-0 | 0-0 | 0 | 1 | 1 | 1 | 0 | 0 | 0 | 0 | 1 | 0 | 0 | 0 |
| 22 | Drake Ingram | G | 08:00 | 0-0 | 0-0 | 2-2 | 0 | 0 | 0 | 0 | 1 | 2 | 0 | 1 | 0 | 0 | 0 | -5 |
| 1 | Jaylen Pompey | PG | 08:00 | 1-4 | 0-1 | 0-0 | 0 | 0 | 0 | 0 | 0 | 2 | 0 | 2 | 0 | 0 | 0 | -5 |
| 10 | Wilson Luton | | 00:00 | 0-0 | 0-0 | 0-0 | 0 | 0 | 0 | 0 | 0 | 0 | 0 | 0 | 0 | 0 | 0 | 0 |
| 2 | Tahj Bowers | | 01:41 | 0-0 | 0-0 | 0-0 | 0 | 0 | 0 | 1 | 1 | 0 | 0 | 0 | 0 | 0 | 0 | -5 |
| Tear | n | | | • | | | 0 | 0 | 0 | | | 0 | | 0 | | | • | |
| Tota | ls | | | 4-10 | 0-1 | 5-7 | 2 | 3 | 5 | 2 | 6 | 13 | 0 | 4 | 1 | 0 | 1 | -5 |

| Shootin | g By P | eriod |
|---------------------|--------|-------|
| 3 rd FG% | 4-10 | 40.0% |
| 3PT% | 0-1 | 0.0% |
| FT% | 5-7 | 71.4% |
| GMFG% | 4-10 | 40.0% |
| 3PT% | 0-1 | 0.0% |
| FT% | 5-7 | 71.4% |

Dead Ball Rebounds: 1, 0

Technical Fouls: NONE

Brentwood Academy - 18

| | • | | FG | 3P | FT | Re | bou | nds | Fo | uls | | | | | Blo | cks | |
|------|-------------------|-------|------|-----|-----|----|-----|-----|----|-----|----|----|----|----|-----|-----|-----|
| NO. | Name | Min | M-A | M-A | M-A | _ | | | PF | FD | TP | AS | то | ST | BS | ВА | +/- |
| 4 | George McIntyre F | 08:00 | 3-5 | 1-3 | 0-0 | 0 | 2 | 2 | 1 | 0 | 7 | 0 | 1 | 0 | 0 | 0 | 5 |
| 15 | Jack West F | 06:08 | 0-0 | 0-0 | 0-0 | 1 | 2 | 3 | 0 | 0 | 0 | 0 | 1 | 0 | 0 | 0 | 1 |
| 23 | Justin Stewart F | 00:20 | 0-0 | 0-0 | 0-0 | 0 | 0 | 0 | 1 | 0 | 0 | 0 | 0 | 0 | 0 | 0 | -2 |
| 5 | Tyler Tanner PC | 08:00 | 3-4 | 1-2 | 2-2 | 0 | 1 | 1 | 1 | 2 | 9 | 1 | 0 | 0 | 0 | 0 | 5 |
| 20 | Jeromy Davis W | 05:50 | 0-1 | 0-1 | 0-0 | 0 | 0 | 0 | 0 | 0 | 0 | 0 | 0 | 1 | 0 | 0 | 4 |
| 3 | Joey Nixon | 00:00 | 0-0 | 0-0 | 0-0 | 0 | 0 | 0 | 0 | 0 | 0 | 0 | 0 | 0 | 0 | 0 | 0 |
| 21 | Ethan Hillsman | 01:53 | 0-0 | 0-0 | 0-0 | 0 | 0 | 0 | 2 | 0 | 0 | 0 | 0 | 0 | 1 | 0 | 2 |
| 0 | Neo Clifton | 05:47 | 1-1 | 0-0 | 0-0 | 0 | 0 | 0 | 1 | 0 | 2 | 0 | 0 | 0 | 0 | 0 | 5 |
| 13 | Bryson Wade | 04:02 | 0-0 | 0-0 | 0-0 | 0 | 0 | 0 | 0 | 0 | 0 | 0 | 1 | 0 | 0 | 0 | 5 |
| Tear | n | | | | | 0 | 0 | 0 | | | 0 | | 0 | | | | |
| Tota | ıls | | 7-11 | 2-6 | 2-2 | 1 | 5 | 6 | 6 | 2 | 18 | 1 | 3 | 1 | 1 | 0 | 5 |

| Shootin | ig By P | eriod |
|---------------------|---------|--------|
| 3 rd FG% | 7-11 | 63.6% |
| 3PT% | 2-6 | 33.3% |
| FT% | 2-2 | 100% |
| GMFG% | 7-11 | 63.6% |
| 3PT% | 2-6 | 33.3% |
| FT% | 2-2 | 100.0% |

Dead Ball Rebounds: 0, 0

| | WKN | BWA | | | | |
|------------------|--------------------------|--------------------------|--|--|--|--|
| Biggest lead | 4 (3 rd 7:40) | 7 (3 rd 2:07) | | | | |
| Best Scoring Run | 5 (3 rd 0:50) | 8 (3 rd 2:07) | | | | |
| Lead Changes | (| 3 | | | | |
| Times Tied | 0 | | | | | |
| Time with Lead | 03:27 | 04:13 | | | | |

| _ | _ | _ |
|---------------|-----|-----|
| Points from | WKN | BWA |
| Turnovers | 4 | 6 |
| Paint | 8 | 10 |
| Second Chance | 0 | 2 |
| Fast Breaks | 2 | 2 |
| Bench | 0 | 2 |

| Perio | Period by Period Scoring | | | | | | | | | | | | |
|-------|--------------------------|-----|-----|-----|-----|--|--|--|--|--|--|--|--|
| | 1st | 2nd | 3rd | 4th | TOT | | | | | | | | |
| WKN | 11 | 12 | 13 | 12 | 48 | | | | | | | | |
| BWA | 10 | 12 | 18 | 23 | 63 | | | | | | | | |



Official Basketball PlaybyPlay-4th Period Webb School of Knoxville at Brentwood Academy

02/29/24

Webb Knoxville vs. Brentwood Academy HS Boys'

Game Duration: 1:20

Game Time: 5:15 PM

Officials:

Period 4

Period Starters:

BWA 4 McIntyre G 5 Tanner T 15 West J 20 Davis J 23 Stewart J WKN 0 Lentz O 1 Pompey J 3 Swearengen C 5 Leeth A 22 Ingram D

| Game Time | BWA | Score | Diff | WKN |
|-----------|--|-------|------|---|
| 08:00 | 0 CLIFTON N substitution out | | | |
| 08:00 | 13 WADE B substitution out | | | |
| 08:00 | 20 DAMS J substitution in | | | |
| 08:00 | 23 STEWART J substitution in | | | |
| 07:52 | 23 STEWART J foul offensive (4 - 1) | | | 5 LEETH A foul drawn (6) |
| 07:52 | 23 STEWART J turnover offensive (2) | | | |
| 07:52 | 23 STEWART J substitution out | | | |
| 07:52 | 0 CLIFTON N substitution in | | | |
| 07:40 | | | | 5 LEETH A2pt FG from turnover in the paint, turnaround jump shot missed |
| 07:34 | | | | 22 INGRAMD offensive rebound (5) |
| 07:27 | 20 DAMS J foul personal (1 - 2) | | | 1 POMPEY J foul drawn (2) |
| 07:07 | | | | 22 INGRAMD turnover bad pass (2) |
| 06:48 | Timeout 30 Sec | | | |
| 06:35 | 5 TANNER T 2pt FG from turnover outside the paint, jump shot made (26) | 42-36 | 6 | |
| 06:07 | | | | 5 LEETH A3pt FG, jump shot missed |
| 06:04 | 20 DAMS J defensive rebound (2) | | | |
| 05:54 | 5 TANNER T 3pt FG, jump shot made (29) | 45-36 | 9 | |
| 05:44 | | | | Timeout 30 Sec |
| 05:21 | | | | 3 SWEARENGEN C 2pt FG in the paint, driving layup missed |
| 05:18 | | | | 1 POMPEY J offensive rebound (4) |
| 05:17 | | 45-39 | 6 | 22 INGRAMD 3pt FG second chance, jump shot made (7) |
| 05:17 | | | | 1 POMPEY Jassist (2) |
| 04:58 | 20 DAMS J 3pt FG, jump shot made (6) | 48-39 | 9 | |
| 04:58 | 5 TANNER T assist (3) | | | |
| 04:32 | | | | 1 POMPEY J 2pt FG in the paint, hook shot missed |
| 04:29 | 5 TANNER T defensive rebound (6) | | | |
| 04:27 | 5 TANNER T foul drawn (5) | | | 0 LENTZ O foul shooting (3 - 1) |
| 04:27 | 5 TANNER T free throw fast break 1 - 2 made (30) | 49-39 | 10 | |
| 04:27 | 5 TANNER T free throw fast break 2 - 2 made (31) | 50-39 | 11 | |
| 04:17 | | 50-41 | 9 | 1 POMPEY J 2pt FG in the paint, driving layup made (13) |
| 04:03 | 5 TANNER T 3pt FG, jump shot missed | | | |
| 03:59 | | | | 22 INGRAMD defensive rebound (6) |
| 03:49 | | 50-43 | 7 | 22 INGRAMD 2pt FG in the paint, driving layup made (9) |
| 03:48 | | | | Timeout 30 Sec |
| 03:41 | 15 WEST J foul drawn (1) | | | 5 LEETH A foul personal (2 - 2) |
| 03:37 | 5 TANNER T 2pt FG in the paint, floating jump shot missed | | | |
| 03:33 | | | | 0 LENTZ O defensive rebound (3) |
| 03:31 | | | | 22 INGRAMD 2pt FG in the paint, driving layup missed |
| 03:28 | 15 WEST J defensive rebound (5) | | | |
| 03:24 | 20 DAVIS J turnover bad pass (3) | | | |



Official Basketball Play by Play - 4th Period Webb School of Knoxville at Brentwood Academy

02/29/24

Webb Knoxville vs. Brentwood Academy HS Boys'

Officials:

Game Time: 5:15 PM

Game Duration: 1:20

| Game Time | BWA | Score | Diff | WKN |
|-----------|---|-------|------|--|
| 03:20 | | | | 3 SWEARENGEN C 2pt FG from turnover in the paint, jump shot missed |
| 03:18 | 15 WEST J defensive rebound (6) | | | |
| 02:58 | 4 MCINTYRE G turnover bad pass (2) | | | |
| 02:50 | 5 TANNER T foul shooting (3 - 3) | | | 1 POMPEY J foul drawn (3) |
| 02:50 | | 50-44 | 6 | 1 POMPEY J free throw 1 - 2 made (14) |
| 02:50 | 20 DAMS J substitution out | | | |
| 02:50 | 13 WADE B substitution in | | | |
| 02:50 | | 50-45 | 5 | 1 POMPEY J free throw 2 - 2 made (15) |
| 02:50 | | | | 0 LENTZ O substitution out |
| 02:50 | | | | 2 BOWERS T substitution in |
| 02:46 | 4 MCINTYRE G foul drawn (4) | | | 22 INGRAMD foul personal (2 - 3) |
| 02:38 | 4 MCINTYRE G 2pt FG in the paint, driving layup missed | | | |
| 02:34 | 5 TANNER T offensive rebound (7) | | | |
| 02:34 | 5 TANNER T 2pt FG second chance in the paint, layup made (33) | 52-45 | 7 | |
| 02:27 | 0 CLIFTON N foul shooting (2 - 4) | | | 3 SWEARENGEN C foul drawn (4) |
| 02:27 | | 52-46 | 6 | 3 SWEARENGEN C free throw 1 - 2 made (8) |
| 02:27 | | | | 3 SWEARENGEN C free throw 2 - 2 missed |
| 02:26 | 4 MCINTYRE G defensive rebound (4) | | | |
| 02:14 | 5 TANNER T 2pt FG in the paint, driving layup made (35) | 54-46 | 8 | |
| 02:14 | 15 WEST J assist (2) | | | |
| 01:56 | | | | 1 POMPEY J 3pt FG, jump shot missed |
| 01:52 | 15 WEST J defensive rebound (7) | | | |
| 01:36 | 15 WEST J foul drawn (2) | | | 2 BOWERS T foul double personal (4 - 4) |
| 01:36 | 15 WEST J foul double personal (2 - 5) | | | 2 BOWERS T foul drawn (2) |
| 01:36 | | | | 2 BOWERS T substitution out |
| 01:36 | | | | 0 LENTZ O substitution in |
| 01:36 | Timeout 60 Sec | | | |
| 01:36 | 4 MCINTYRE G foul drawn (5) | | | 3 SWEARENGEN C foul personal (3 - 5) |
| 01:36 | 4 MCINTYRE G free throw 1 - 2 made (8) | 55-46 | 9 | |
| 01:36 | 4 MCINTYRE G free throw 2 - 2 made (9) | 56-46 | 10 | |
| 01:30 | 5 TANNER T foul personal (4 - 6) | | | 1 POMPEY J foul drawn (4) |
| 01:30 | | 56-47 | 9 | 1 POMPEY J free throw 1 - 2 made (16) |
| 01:30 | | 56-48 | 8 | 1 POMPEY J free throw 2 - 2 made (17) |
| 01:23 | 0 CLIFTON N 2pt FG in the paint, driving layup missed | | | |
| 01:23 | 4 MCINTYRE G offensive rebound (5) | | | |
| 01:23 | 4 MCINTYRE G turnover offensive goal tending (3) | | | |
| 01:14 | | | | 1 POMPEY J 3pt FG from turnover, jump shot missed |
| 01:11 | 0 CLIFTON N defensive rebound (1) | | | |
| 01:02 | 15 WEST J 2pt FG in the paint, layup made (2) | 58-48 | 10 | |
| 01:02 | 0 CLIFTON N assist (2) | | | |
| 00:48 | 4 MCINTYRE G steal (1) | | | 5 LEETH Aturnover lost ball (4) |
| 00:43 | 15 WEST J foul drawn (3) | | | 22 INGRAMD foul personal (3 - 6) |
| 00:43 | 15 WEST J free throw 1 - 2 made (3) | 59-48 | 11 | |
| 00:43 | | | | 3 SWEARENGEN C substitution out |
| 00:43 | | | | 2 BOWERS T substitution in |
| 00:43 | 15 WEST J free throw 2 - 2 missed | | | |
| 00:43 | 4 MCINTYRE G offensive rebound (6) | | | |
| 00:43 | 4 MCINTYRE G foul drawn (6) | | | 2 BOWERS T foul personal (5 - 7) |



Official Basketball Play by Play - 4th Period Webb School of Knoxville at Brentwood Academy

02/29/24

Webb Knoxville vs. Brentwood Academy HS Boys'

Officials:

Game Time: 5:15 PM

Game Duration: 1:20

| Game Time | BWA | Score | Diff | WKN |
|-----------|---|---------------|------|-------------------------------------|
| 00:43 | | | | 2 BOWERS T substitution out |
| 00:43 | | | | 10 LUTON W substitution in |
| 00:43 | | | | foul bench technical (8) |
| 00:43 | 4 MCINTYRE G free throw 1 - 2 missed | | | |
| 00:43 | offensive dead ball rebound (1) | | | |
| 00:43 | 4 MCINTYRE G free throw 2 - 2 made (10) | 60-48 | 12 | |
| 00:43 | 5 TANNER T free throw 1 - 2 missed | | | |
| 00:43 | offensive dead ball rebound (2) | | | |
| 00:43 | 5 TANNER T free throw 2 - 2 made (36) | 61-48 | 13 | |
| 00:43 | Timeout 60 Sec | | | |
| 00:43 | | | | turnover (13) |
| 00:43 | 13 WADE B foul drawn (1) | | | 22 INGRAMD foul personal (4 - 9) |
| 00:43 | 13 WADE B free throw 1 - 2 made (1) | 62-48 | 14 | |
| 00:43 | 13 WADE B free throw 2 - 2 made (2) | 63-48 | 15 | |
| 00:40 | | | | 22 INGRAMD 3pt FG, jump shot missed |
| 00:37 | 0 CLIFTON N defensive rebound (2) | | | |
| 00:28 | 0 CLIFTON N foul drawn (1) | | | 0 LENTZ O foul personal (4 - 10) |
| 00:28 | 0 CLIFTON N free throw 1 - 2 missed | | | |
| 00:28 | offensive dead ball rebound (3) | | | |
| 00:28 | | | | 1 POMPEY J substitution out |
| 00:28 | | | | 5 LEETH A substitution out |
| 00:28 | | | | 22 INGRAMD substitution out |
| 00:28 | | | | 4 DIRL J substitution in |
| 00:28 | | | | 11 MELTON E substitution in |
| 00:28 | | | | 14 NEISS L substitution in |
| 00:28 | 0 CLIFTON N free throw 2 - 2 missed | | | |
| 00:27 | | | | 11 MELTON E defensive rebound (1) |
| 00:21 | | | | 0 LENTZ O 3pt FG, jump shot missed |
| 00:18 | 4 MCINTYRE G defensive rebound (7) | | | |
| | • | END OF GAME | | • |
| | | BWA 63-48 WKN | | |





Official Basketball Box Score - 4th Period

Webb School of Knoxville at Brentwood Academy

02/29/24

Webb Knoxville vs. Brentwood Academy HS Boys'

Game Time: 5:15 PM Game Duration: 1:20

Officials:

Webb School of Knoxville - 12

| | | | FG | 3P | FT | Re | bou | nds | Fo | ıls | TP | ۸۵ | то | СТ | Blo | cks | +/- |
|------|------------------|-------|------|-----|-----|----|-----|-----|----|-----|----|----|----|----|-----|-----|-----|
| NO. | Name | Min | M-A | M-A | M-A | OR | DR | TOT | PF | FD | IF | 2 | 2 | 31 | BS | BA | +/- |
| 3 | Cam Swearengen F | 07:16 | 0-2 | 0-0 | 1-2 | 0 | 0 | 0 | 1 | 1 | 1 | 0 | 0 | 0 | 0 | 0 | -7 |
| 5 | Alex Leeth F | 07:31 | 0-2 | 0-1 | 0-0 | 0 | 0 | 0 | 1 | 1 | 0 | 0 | 1 | 0 | 0 | 0 | -11 |
| 0 | Owen Lentz G | 06:46 | 0-1 | 0-1 | 0-0 | 0 | 1 | 1 | 2 | 0 | 0 | 0 | 0 | 0 | 0 | 0 | -8 |
| 22 | Drake Ingram G | 07:31 | 2-4 | 1-2 | 0-0 | 1 | 1 | 2 | 3 | 0 | 5 | 0 | 1 | 0 | 0 | 0 | -11 |
| 1 | Jaylen Pompey PG | 07:31 | 1-4 | 0-2 | 4-4 | 1 | 0 | 1 | 0 | 3 | 6 | 1 | 0 | 0 | 0 | 0 | -11 |
| 2 | Tahj Bowers | 01:15 | 0-0 | 0-0 | 0-0 | 0 | 0 | 0 | 2 | 1 | 0 | 0 | 0 | 0 | 0 | 0 | -3 |
| 10 | Wilson Luton | 00:43 | 0-0 | 0-0 | 0-0 | 0 | 0 | 0 | 0 | 0 | 0 | 0 | 0 | 0 | 0 | 0 | -4 |
| 4 | Javon Dirl | 00:29 | 0-0 | 0-0 | 0-0 | 0 | 0 | 0 | 0 | 0 | 0 | 0 | 0 | 0 | 0 | 0 | 0 |
| 11 | Emmett Melton | 00:29 | 0-0 | 0-0 | 0-0 | 0 | 1 | 1 | 0 | 0 | 0 | 0 | 0 | 0 | 0 | 0 | 0 |
| 14 | Luke Neiss | 00:29 | 0-0 | 0-0 | 0-0 | 0 | 0 | 0 | 0 | 0 | 0 | 0 | 0 | 0 | 0 | 0 | 0 |
| Tean | n | | | • | , | 0 | 0 | 0 | | | 0 | | 1 | | • | | |
| Tota | ls | | 3-13 | 1-6 | 5-6 | 2 | 3 | 5 | 10 | 6 | 12 | 1 | 3 | 0 | 0 | 0 | -11 |

| Shooting By Period | | | | | | | | | |
|---------------------|------|-------|--|--|--|--|--|--|--|
| 4 th FG% | 3-13 | 23.1% | | | | | | | |
| 3PT% | 1-6 | 16.7% | | | | | | | |
| FT% | 5-6 | 83.3% | | | | | | | |
| GMFG% | 3-13 | 23.1% | | | | | | | |
| 3PT% | 1-6 | 16.7% | | | | | | | |
| FT% | 5-6 | 83.3% | | | | | | | |

Dead Ball Rebounds: 0, 0

Technical Fouls: Bench 4 th 0:43

Brentwood Academy - 23

| | | | FG | 3P | FT | Re | bou | ınds | Fo | uls | TD | TD | 46 | то | СТ | Blo | cks | +/- |
|------|-------------------|-------|------|-----|------|----|-----|------|----|-----|----|----|----|----|----|-----|------------|-----|
| NO. | Name | Min | M-A | M-A | M-A | OR | DR | TOT | PF | FD | IP | 2 | 2 | วิ | BS | BA | T/- | |
| 4 | George McIntyre F | 08:00 | 0-1 | 0-0 | 3-4 | 2 | 2 | 4 | 0 | 3 | 3 | 0 | 2 | 1 | 0 | 0 | 11 | |
| 15 | Jack West F | 08:00 | 1-1 | 0-0 | 1-2 | 0 | 3 | 3 | 1 | 3 | 3 | 1 | 0 | 0 | 0 | 0 | 11 | |
| 23 | Justin Stewart F | 80:00 | 0-0 | 0-0 | 0-0 | 0 | 0 | 0 | 1 | 0 | 0 | 0 | 1 | 0 | 0 | 0 | 0 | |
| 5 | Tyler Tanner PG | 08:00 | 4-6 | 1-2 | 3-4 | 1 | 1 | 2 | 2 | 1 | 12 | 1 | 0 | 0 | 0 | 0 | 11 | |
| 20 | Jeromy Davis W | 05:10 | 1-1 | 1-1 | 0-0 | 0 | 1 | 1 | 1 | 0 | 3 | 0 | 1 | 0 | 0 | 0 | 2 | |
| 0 | Neo Clifton | 07:52 | 0-1 | 0-0 | 0-2 | 0 | 2 | 2 | 1 | 1 | 0 | 1 | 0 | 0 | 0 | 0 | 11 | |
| 13 | Bryson Wade | 02:50 | 0-0 | 0-0 | 2-2 | 0 | 0 | 0 | 0 | 1 | 2 | 0 | 0 | 0 | 0 | 0 | 9 | |
| Tear | n | | | | | 0 | 0 | 0 | | | 0 | | 0 | | | | | |
| Tota | ıls | | 6-10 | 2-3 | 9-14 | 3 | 9 | 12 | 6 | 9 | 23 | 3 | 4 | 1 | 0 | 0 | 11 | |

| Shooting By Period | | | | | | | | | |
|---------------------|------|-------|--|--|--|--|--|--|--|
| 4 th FG% | 6-10 | 60.0% | | | | | | | |
| 3PT% | 2-3 | 66.7% | | | | | | | |
| FT% | 9-14 | 64.3% | | | | | | | |
| GMFG% | 6-10 | 60.0% | | | | | | | |
| 3PT% | 2-3 | 66.7% | | | | | | | |
| FT% | 9-14 | 64.3% | | | | | | | |

Dead Ball Rebounds: 3, 0

| | WKN BWA | | | | | |
|------------------|--------------------------|---------------------------|--|--|--|--|
| Biggest lead | 0 (1 st 8:00) | 15 (4 th 0:43) | | | | |
| Best Scoring Run | 6 (4 th 2:50) | 7 (4 th 0:43) | | | | |
| Lead Changes | | 0 | | | | |
| Times Tied | 0 | | | | | |
| Time with Lead | 00:00 | 07:40 | | | | |

| Points from | WKN | BWA |
|---------------|-----|-----|
| Turnovers | 2 | 5 |
| Paint | 4 | 6 |
| Second Chance | 3 | 4 |
| Fast Breaks | 0 | 2 |
| Bench | 0 | 2 |

| Period by Period Scoring | | | | | | | | | |
|--------------------------|-----|-----|-----|-----|-----|--|--|--|--|
| | 1st | 2nd | 3rd | 4th | TOT | | | | |
| WKN | 11 | 12 | 13 | 12 | 48 | | | | |
| BWA | 10 | 12 | 18 | 23 | 63 | | | | |



Official Basketball Box Score - Second Half

Webb School of Knoxville at Brentwood Academy

02/29/24

Webb Knoxville vs. Brentwood Academy HS Boys'

Game Duration: 1:20

Game Time: 5:15 PM

Officials:

Webb School of Knoxville - 25

| | | | FG | 3P | FT | Re | bοι | ınds | Fo | uls | TD | ۸۵ | то | ет | Blo | cks | +/- |
|------|------------------|-------|------|-----|-------|----|-----|------|----|-----|----|----|----|----|-----|-----|-------------|
| NO. | Name | Min | M-A | M-A | M-A | OR | DR | TOT | PF | FD | IF | 2 | 2 | 31 | BS | BA | - /- |
| 3 | Cam Swearengen F | 14:52 | 1-3 | 0-0 | 3-5 | 0 | 1 | 1 | 1 | 3 | 5 | 0 | 1 | 0 | 0 | 0 | -12 |
| 5 | Alex Leeth F | 15:31 | 2-7 | 0-1 | 1-2 | 2 | 1 | 3 | 1 | 3 | 5 | 0 | 1 | 0 | 0 | 1 | -16 |
| 0 | Owen Lentz G | 13:29 | 0-1 | 0-1 | 0-0 | 0 | 2 | 2 | 3 | 0 | 0 | 0 | 0 | 1 | 0 | 0 | -8 |
| 22 | Drake Ingram G | 15:31 | 2-4 | 1-2 | 2-2 | 1 | 1 | 2 | 3 | 1 | 7 | 0 | 2 | 0 | 0 | 0 | -16 |
| 1 | Jaylen Pompey PG | 15:31 | 2-8 | 0-3 | 4-4 | 1 | 0 | 1 | 0 | 3 | 8 | 1 | 2 | 0 | 0 | 0 | -16 |
| 2 | Tahj Bowers | 02:56 | 0-0 | 0-0 | 0-0 | 0 | 0 | 0 | 3 | 2 | 0 | 0 | 0 | 0 | 0 | 0 | -8 |
| 10 | Wilson Luton | 00:43 | 0-0 | 0-0 | 0-0 | 0 | 0 | 0 | 0 | 0 | 0 | 0 | 0 | 0 | 0 | 0 | -4 |
| 4 | Javon Dirl | 00:29 | 0-0 | 0-0 | 0-0 | 0 | 0 | 0 | 0 | 0 | 0 | 0 | 0 | 0 | 0 | 0 | 0 |
| 11 | Emmett Melton | 00:29 | 0-0 | 0-0 | 0-0 | 0 | 1 | 1 | 0 | 0 | 0 | 0 | 0 | 0 | 0 | 0 | 0 |
| 14 | Luke Neiss | 00:29 | 0-0 | 0-0 | 0-0 | 0 | 0 | 0 | 0 | 0 | 0 | 0 | 0 | 0 | 0 | 0 | 0 |
| Tear | n | | | | | 0 | 0 | 0 | | | 0 | | 1 | | | | |
| Tota | als | | 7-23 | 1-7 | 10-13 | 4 | 6 | 10 | 12 | 12 | 25 | 1 | 7 | 1 | 0 | 1 | -16 |

| Shooting By Period | | | | | | | | | |
|---------------------|-------|-------|--|--|--|--|--|--|--|
| 3 rd FG% | 4-10 | 40.0% | | | | | | | |
| 3PT% | 0-1 | 0.0% | | | | | | | |
| FT% | 5-7 | 71.4% | | | | | | | |
| 4 th FG% | 3-13 | 23.1% | | | | | | | |
| 3PT% | 1-6 | 16.7% | | | | | | | |
| FT% | 5-6 | 83.3% | | | | | | | |
| GMFG% | 7-23 | 30.4% | | | | | | | |
| 3PT% | 1-7 | 14.3% | | | | | | | |
| FT% | 10-13 | 76.9% | | | | | | | |

Dead Ball Rebounds: 1, 0

Technical Fouls: Bench 4 th 0:43

Brentwood Academy - 41

| | | | FG | 3P | FT | Re | bou | ınds | Fo | uls | TD | ۸۵ | то | ст | Blo | cks | +/- |
|------|-------------------|-------|-------|-----|-------|----|-----|------|----|-----|----|----|----|----|-----|-----|-----------------|
| NO. | Name | Min | M-A | M-A | M-A | OR | DR | TOT | PF | FD | IP | 2 | 10 | 31 | BS | BA | - /- |
| 4 | George McIntyre F | 16:00 | 3-6 | 1-3 | 3-4 | 2 | 4 | 6 | 1 | З | 10 | 0 | 3 | 1 | 0 | 0 | 16 |
| 15 | Jack West F | 14:08 | 1-1 | 0-0 | 1-2 | 1 | 5 | 6 | 1 | 3 | 3 | 1 | 1 | 0 | 0 | 0 | 12 |
| 23 | Justin Stewart F | 00:28 | 0-0 | 0-0 | 0-0 | 0 | 0 | 0 | 2 | 0 | 0 | 0 | 1 | 0 | 0 | 0 | -2 |
| 5 | Tyler Tanner PG | 16:00 | 7-10 | 2-4 | 5-6 | 1 | 2 | 3 | 3 | 3 | 21 | 2 | 0 | 0 | 0 | 0 | 16 |
| 20 | Jeromy Davis W | 11:00 | 1-2 | 1-2 | 0-0 | 0 | 1 | 1 | 1 | 0 | 3 | 0 | 1 | 1 | 0 | 0 | 6 |
| 3 | Joey Nixon | 00:00 | 0-0 | 0-0 | 0-0 | 0 | 0 | 0 | 0 | 0 | 0 | 0 | 0 | 0 | 0 | 0 | 0 |
| 21 | Ethan Hillsman | 01:53 | 0-0 | 0-0 | 0-0 | 0 | 0 | 0 | 2 | 0 | 0 | 0 | 0 | 0 | 1 | 0 | 2 |
| 0 | Neo Clifton | 13:39 | 1-2 | 0-0 | 0-2 | 0 | 2 | 2 | 2 | 1 | 2 | 1 | 0 | 0 | 0 | 0 | 16 |
| 13 | Bryson Wade | 06:52 | 0-0 | 0-0 | 2-2 | 0 | 0 | 0 | 0 | 1 | 2 | 0 | 1 | 0 | 0 | 0 | 14 |
| Tear | n | | | | | 0 | 0 | 0 | | | 0 | | 0 | | | | |
| Tota | als | | 13-21 | 4-9 | 11-16 | 4 | 14 | 18 | 12 | 11 | 41 | 4 | 7 | 2 | 1 | 0 | 16 |

| Shooting By Period | | | | | | | | | | |
|---------------------|-------|-------|--|--|--|--|--|--|--|--|
| 3 rd FG% | 7-11 | 63.6% | | | | | | | | |
| 3PT% | 2-6 | 33.3% | | | | | | | | |
| FT% | 2-2 | 100% | | | | | | | | |
| 4th FG% | 6-10 | 60.0% | | | | | | | | |
| 3PT% | 2-3 | 66.7% | | | | | | | | |
| FT% | 9-14 | 64.3% | | | | | | | | |
| GM FG% | 13-21 | 61.9% | | | | | | | | |
| 3PT% | 4-9 | 44.4% | | | | | | | | |
| FT% | 11-16 | 68.8% | | | | | | | | |

Dead Ball Rebounds: 3, 0

WKN BWA Points from

| Biggest lead | 4 (3 rd 7·40) | 15 (4 th 0:43) | | | | |
|------------------|---------------|---------------------------|--|--|--|--|
| Best Scoring Run | | | | | | |
| Lead Changes | 3 | | | | | |
| Times Tied | 0 | | | | | |
| Time with Lead | 03:27 | 12:13 | | | | |

| Points from | WKN | BWA |
|----------------------|-----|-----|
| Turnovers | 6 | 11 |
| Paint | 12 | 16 |
| Second Chance | 3 | 6 |
| Fast Breaks | 2 | 4 |
| Bench | 0 | 4 |

| Period by Period Scoring | | | | | | | | | | |
|--------------------------|-----|-----|-----|-----|-----|--|--|--|--|--|
| | 1st | 2nd | 3rd | 4th | TOT | | | | | |
| WKN | 11 | 12 | 13 | 12 | 48 | | | | | |
| BWA | 10 | 12 | 18 | 23 | 63 | | | | | |



Official Basketball Box Score - Final Briarcrest Christian School at Brentwood Academy

03/02/24 BA vs BCS DII AA Boys Game Time: 1:08 PM Game Duration: 1:38

Officials:

| | | | FG | 3P | FT | Re | bou | ınds | Fo | uls | TD | ۸6 | то | ст | Blo | cks | +/- |
|------|-----------------|-------|-------|-----|-------|----|-----|------|----|-----|----|----|----|----|-----|-----|-------------|
| NO. | Name | Min | M-A | M-A | M-A | OR | DR | TOT | PF | FD | IF | 2 | 2 | 31 | BS | BA | - /- |
| 12 | Connor Mancell | 16:06 | 0-0 | 0-0 | 2-2 | 0 | 1 | 1 | 3 | 1 | 2 | 2 | 0 | 0 | 0 | 0 | 16 |
| 13 | Cooper Haynes | 32:00 | 7-11 | 1-1 | 9-10 | 0 | 2 | 2 | 3 | 8 | 24 | 0 | 2 | 0 | 0 | 0 | 9 |
| 20 | Jackson Grisham | 23:08 | 5-7 | 0-0 | 1-2 | 3 | 2 | 5 | 1 | 3 | 11 | 1 | 1 | 0 | 0 | 0 | 6 |
| 21 | Braden Bryan | 26:30 | 2-7 | 0-1 | 0-0 | 1 | 3 | 4 | 1 | 0 | 4 | 0 | 2 | 0 | 0 | 1 | 10 |
| 30 | Fred Smith | 32:00 | 12-14 | 0-0 | 5-6 | 5 | 10 | 15 | 1 | 7 | 29 | 3 | 2 | 0 | 1 | 2 | 9 |
| 1 | Greg Spight | 13:08 | 3-3 | 2-2 | 2-2 | 0 | 2 | 2 | 1 | 1 | 10 | 2 | 1 | 0 | 0 | 0 | -2 |
| 35 | Wesley Dabbs | 01:02 | 0-1 | 0-0 | 0-0 | 0 | 0 | 0 | 2 | 0 | 0 | 0 | 0 | 0 | 0 | 0 | 1 |
| 5 | Landon Rodgers | 16:06 | 0-0 | 0-0 | 0-0 | 0 | 0 | 0 | 3 | 0 | 0 | 1 | 2 | 0 | 0 | 0 | -4 |
| Tear | n | | | | | 0 | 1 | 1 | | | 0 | | 0 | | | | |
| Tota | als | | 29-43 | 3-4 | 19-22 | 9 | 21 | 30 | 15 | 20 | 80 | 9 | 10 | 0 | 1 | 3 | 9 |

Technical Fouls: NONE

| Shootir | Shooting By Period | | | | | | | | | |
|---------------------|--------------------|--------|--|--|--|--|--|--|--|--|
| 1st FG% | 8-14 | 57.1% | | | | | | | | |
| 3PT% | 1-1 | 100.0% | | | | | | | | |
| FT% | 3-6 | 50% | | | | | | | | |
| 2 nd FG% | 7-10 | 70.0% | | | | | | | | |
| 3PT% | 1-1 | 100.0% | | | | | | | | |
| FT% | 2-2 | 100% | | | | | | | | |
| 3 rd FG% | 8-12 | 66.7% | | | | | | | | |
| 3PT% | 1-1 | 100.0% | | | | | | | | |
| FT% | 2-2 | 100% | | | | | | | | |
| 4th FG% | 6-7 | 85.7% | | | | | | | | |
| 3PT% | 0-1 | 0.0% | | | | | | | | |
| FT% | 12-12 | 100% | | | | | | | | |
| GMFG% | 29-43 | 67.4% | | | | | | | | |
| 3PT% | 3-4 | 75.0% | | | | | | | | |
| FT% | 19-22 | 86.4% | | | | | | | | |

Dead Ball Rebounds: 1, 0

Brentwood Academy - 71 Record: 0-1

| | | | FG | 3P | FT | Re | bou | ınds | Fo | uls | TD | ۸6 | то | ст | Blo | cks | +/- |
|------|------------------|-------|-------|-------|-------|----|-----|------|----|-----|----|----|----|----|-----|-----|-----|
| NO. | Name | Min | M-A | M-A | M-A | OR | DR | TOT | PF | FD | IF | 2 | כ | วิ | BS | ВА | +/- |
| 4 | George MacIntyre | 28:46 | 7-13 | 5-6 | 2-3 | 0 | 1 | 1 | 5 | 2 | 21 | 1 | 2 | 0 | 0 | 0 | -4 |
| 5 | Tyler Tanner | 31:55 | 7-19 | 2-10 | 6-6 | 0 | 1 | 1 | 2 | 10 | 22 | 6 | 1 | 1 | 0 | 0 | -7 |
| 15 | Jack West | 15:53 | 2-3 | 1-2 | 0-0 | 1 | 0 | 1 | 4 | 0 | 5 | 1 | 1 | 1 | 0 | 0 | -2 |
| 20 | Jeromy Davis | 25:30 | 3-7 | 1-5 | 0-0 | 2 | 1 | 3 | 2 | 0 | 7 | 0 | 0 | 0 | 0 | 0 | -10 |
| 23 | Justin Stewart | 04:09 | 0-0 | 0-0 | 0-0 | 0 | 0 | 0 | 1 | 0 | 0 | 0 | 0 | 0 | 0 | 0 | -4 |
| 21 | Ethan Hillsman | 19:25 | 2-4 | 0-0 | 3-4 | 4 | 2 | 6 | 4 | 2 | 7 | 1 | 0 | 0 | 3 | 0 | 6 |
| 13 | Bryson Wade | 19:53 | 3-5 | 3-5 | 0-0 | 0 | 1 | 1 | 1 | 1 | 9 | 0 | 0 | 1 | 0 | 0 | -7 |
| 0 | Neo Clifton | 13:06 | 0-1 | 0-0 | 0-0 | 0 | 1 | 1 | 1 | 0 | 0 | 1 | 0 | 1 | 0 | 1 | -16 |
| 3 | Joey Nixon | 01:23 | 0-1 | 0-1 | 0-0 | 0 | 0 | 0 | 0 | 0 | 0 | 0 | 0 | 0 | 0 | 0 | -1 |
| Tea | m | | | | | 0 | 0 | 0 | | | 0 | | 0 | | | | |
| Tota | als | | 24-53 | 12-29 | 11-13 | 7 | 7 | 14 | 20 | 15 | 71 | 10 | 4 | 4 | 3 | 1 | -9 |

Technical Fouls: NONE

| Shootin | ng By P | eriod |
|---------------------|---------|-------|
| 1st FG% | 4-10 | 40.0% |
| 3PT% | 2-6 | 33.3% |
| FT% | 3-5 | 60% |
| 2 nd FG% | 6-16 | 37.5% |
| 3PT% | 4-10 | 40.0% |
| FT% | 2-2 | 100% |
| 3 rd FG% | 4-11 | 36.4% |
| 3PT% | 1-4 | 25.0% |
| FT% | 4-4 | 100% |
| 4 th FG% | 10-16 | 62.5% |
| 3PT% | 5-9 | 55.6% |
| FT% | 2-2 | 100% |
| GMFG% | 24-53 | 45.3% |
| 3PT% | 12-29 | 41.4% |
| FT% | 11-13 | 84.6% |

Dead Ball Rebounds: 3, 0

| | BCS | BAC | | | |
|------------------|---------------------------|--------------------------|--|--|--|
| Biggest lead | 12 (3 rd 0:18) | 0 (1 st 8:00) | | | |
| Best Scoring Run | 8 (1 st 4:52) | 6 (2 nd 7:31) | | | |
| Lead Changes | 0 | | | | |
| Times Tied | 1 | | | | |
| Time with Lead | 30:47 | 00:00 | | | |

| Points from | BCS | BAC |
|---------------|-----|-----|
| Turnovers | 4 | 15 |
| Paint | 46 | 18 |
| Second Chance | 15 | 11 |
| Fast Breaks | 8 | 6 |
| Bench | 10 | 16 |

| | Period by Period Scoring | | | | | | | | | | |
|-----|--------------------------|-----|-----|-----|-----|--|--|--|--|--|--|
| | 1st | 2nd | 3rd | 4th | TOT | | | | | | |
| BCS | 20 | 17 | 19 | 24 | 80 | | | | | | |
| BAC | 13 | 18 | 13 | 27 | 71 | | | | | | |

All-Tournament Team: Fred Smith, Briarcrest (MVP); Jaylen Pompey, Knoxville Webb; Fred Bailey, Pope John Paul; Jackson Grisham, Briarcrest; Cooper Haynes, Briarcrest; George McIntyre, Brentwood Academy, Tyler Tanner, Brentwood Academy.



Official Basketball PlaybyPlay-1st Period Briarcrest Christian School at Brentwood Academy

03/02/24 BA vs BCS DII AA Boys Game Time: 1:08 PM Game Duration: 1:38

Officials:

Period 1

Period Starters:

 BAC
 4 MacIntyre G
 5 Tanner T
 15 West J
 20 Davis J
 23 Stewart J

 BCS
 12 Mancell C
 13 Haynes C
 20 Grisham J
 21 Bryan B
 30 Smith F

| BCS | 12 Ivancell C 13 Haynes C | 20 | J Grisnam J | 21 Bryan B 30 Smith F |
|-----------|---|--------|-------------|---|
| Game Time | BAC | Score | Diff | BCS |
| 08:00 | 4 MACINTYRE Gjumpball won | | | 30 SMITH F jumpball lost |
| 07:45 | 5 TANNER T 3pt FG, jump shot missed | | | |
| 07:40 | | | | 21 BRYAN B defensive rebound (1) |
| 07:12 | | | | 21 BRYAN B 2pt FG in the paint, layup missed |
| 07:03 | | | | 20 GRISHAM J offensive rebound (1) |
| 07:03 | | 0-2 | -2 | 20 GRISHAM J 2pt FG second chance in the paint, layup made (2) |
| 06:53 | 4 MACINTYRE G 2pt FG outside the paint, jump shot made (2) | 2-2 | 0 | |
| 06:37 | | 2-4 | -2 | 30 SMITH F 2pt FG in the paint, layup made (2) |
| 06:26 | 4 MACINTYRE G2pt FG outside the paint, pull up jump shot missed | | | |
| 06:22 | | | | 30 SMITH F defensive rebound (1) |
| 06:16 | 23 STEWART J foul shooting (1 - 1) | | | 30 SMITH F foul drawn (1) |
| 06:16 | | 2-5 | -3 | 30 SMITH F free throw 1 - 2 made (3) |
| 06:16 | | | | 30 SMITH F free throw 2 - 2 missed |
| 06:16 | | | | 30 SMITH F offensive rebound (2) |
| 06:16 | | 2-7 | -5 | 13 HAYNES C 2pt FG second chance in the paint, driving layup made (2) |
| 06:16 | 15 WEST J 3pt FG, jump shot missed | | | |
| 06:16 | 20 DAMS J offensive rebound (1) | | | |
| 06:13 | 15 WEST J turnover travel (1) | | | |
| 06:08 | | 2-9 | -7 | 30 SMTH F 2pt FG from turnover in the paint, layup made (5) |
| 06:08 | | | | 20 GRISHAM J assist (1) |
| 05:44 | 20 DAMS J 3pt FG, jump shot missed | | | |
| 05:41 | | | | 21 BRYAN B defensive rebound (2) |
| 05:18 | | | | 13 HAYNES C 2pt FG in the paint, layup missed |
| 05:15 | | | | 20 GRISHAM J offensive rebound (2) |
| 04:52 | 20 DAMS J foul shooting (1 - 2) | | | 20 GRISHAM J foul drawn (1) |
| 04:52 | | | | 20 GRISHAM J free throw 1 - 2 missed |
| 04:52 | | | | offensive dead ball rebound (1) |
| 04:52 | | 2-10 | -8 | 20 GRISHAM J free throw 2 - 2 made (3) |
| 04:52 | <u>'</u> | Timeou | ıt media | |
| 04:52 | 23 STEWART J substitution out | | | |
| 04:52 | 21 HILLSMAN E substitution in | | | |
| 04:45 | 5 TANNER T foul drawn (1) | | | 12 MANCELL C foul personal (1 - 1) |
| 04:42 | 4 MACINTYRE G foul offensive (1 - 3) | | | 20 GRISHAM J foul drawn (2) |
| 04:42 | 4 MACINTYRE G turnover offensive (1) | | | |
| 03:58 | | | | 21 BRYAN B 2pt FG from turnover in the paint, layup blocked |
| 03:58 | 21 HILLSMAN E block (1) | | | |
| 03:51 | 20 DAMS J defensive rebound (2) | | | |
| 03:50 | 5 TANNER T foul drawn (2) | | | 12 MANCELL C foul personal (2 - 2) |
| 03:50 | | | | 12 MANCELL C substitution out |
| 03:50 | | | | 1 SPIGHT G substitution in |



Official Basketball Play by Play - 1st Period **Briarcrest Christian School at Brentwood Academy**03/02/24 BA vs BCS DII AA Boys

Game Time: 1:08 PM Game Duration: 1:38

Officials:

| Game Time | BAC | Score | Diff | BCS |
|-----------|---|-------|------|---|
| 03:42 | 5 TANNER T 3pt FG, jump shot made (3) | 5-10 | -5 | |
| 03:33 | 21 HILLSMAN E foul personal (1 - 4) | | | 30 SMITH F foul drawn (2) |
| 03:26 | 15 WEST J foul shooting (1 - 5) | | | 13 HAYNES C foul drawn (1) |
| 03:26 | | 5-11 | -6 | 13 HAYNES C free throw 1 - 2 made (3) |
| 03:26 | 15 WEST J substitution out | | | |
| 03:26 | 13 WADE B substitution in | | | |
| 03:26 | | | | 13 HAYNES C free throw 2 - 2 missed |
| 03:23 | 13 WADE B defensive rebound (1) | | | |
| 03:13 | 5 TANNER T 3pt FG, jump shot missed | | | |
| 03:07 | | | | 30 SMTH F defensive rebound (3) |
| 02:46 | | | | 30 SMITH F 2pt FG in the paint, layup blocked |
| 02:46 | 21 HILLSMAN E block (2) | | | |
| 02:39 | | | | 30 SMTH F offensive rebound (4) |
| 02:38 | | 5-13 | -8 | 21 BRYAN B 2pt FG second chance outside the paint, jump shot made (2) |
| 02:38 | | | | 30 SMTH Fassist (1) |
| 02:29 | 4 MACINTYRE G 2pt FG in the paint, driving layup made (4) | 7-13 | -6 | |
| 02:28 | 4 MACINTYRE G foul drawn (1) | | | 20 GRISHAM J foul shooting (1 - 3) |
| 02:28 | 4 MACINTYRE G free throw 1 - 1 made (5) | 8-13 | -5 | |
| 02:28 | | | | 20 GRISHAM J substitution out |
| 02:28 | | | | 35 DABBS W substitution in |
| 02:01 | | | | 35 DABBS W 2pt FG in the paint, layup missed |
| 01:54 | | | | 21 BRYAN B offensive rebound (3) |
| 01:54 | | | | 21 BRYAN B 2pt FG second chance in the paint, layup missed |
| 01:52 | 21 HILLSMAN E defensive rebound (1) | | | |
| 01:50 | 4 MACINTYRE G 2pt FG in the paint, jump shot missed | | | |
| 01:49 | 21 HILLSMAN E offensive rebound (2) | | | |
| 01:49 | 21 HILLSMAN E foul drawn (1) | | | 35 DABBS W foul shooting (1 - 4) |
| 01:49 | 21 HILLSMAN E free throw fast break 1 - 2 missed | | | |
| 01:49 | offensive dead ball rebound (1) | | | |
| 01:49 | 20 DAMS J substitution out | | | |
| 01:49 | 0 CLIFTON N substitution in | | | |
| 01:49 | | | | 21 BRYAN B substitution out |
| 01:49 | | | | 5 RODGERS L substitution in |
| 01:49 | 21 HILLSMAN E free throw fast break 2 - 2 made (1) | 9-13 | -4 | |
| 01:34 | | 9-15 | -6 | 1 SPIGHT G 2pt FG outside the paint, pull up jump shot made (2) |
| 01:26 | 4 MACINTYRE G foul drawn (2) | | | 35 DABBS W foul personal (2 - 5) |
| 01:26 | 4 MACINTYRE G free throw fast break 1 - 2 missed | | | |
| 01:26 | offensive dead ball rebound (2) | | | |
| 01:26 | | | | 35 DABBS W substitution out |
| 01:26 | | | | 20 GRISHAM J substitution in |
| 01:26 | 4 MACINTYRE G free throw fast break 2 - 2 made (6) | 10-15 | -5 | |
| 01:10 | 13 WADE B foul drawn (1) | | | 13 HAYNES C foul offensive (1 - 6) |
| 01:10 | | | | 13 HAYNES C turnover offensive (1) |
| 00:59 | 4 MACINTYRE G turnover travel (2) | | | |
| 00:48 | | 10-17 | -7 | 20 GRISHAMJ 2pt FG from turnover in the paint, dunk, made (5) |
| 00:48 | | | | 5 RODGERS L assist (1) |



Official Basketball PlaybyPlay-1stPeriod Briarcrest Christian School at Brentwood Academy

Game Time: 1:08 PM Game Duration: 1:38

03/02/24 BA vs BCS DII AA Boys

Officials:

| Game Time | BAC | Score | Diff | BCS | | | |
|-----------|---------------------------------------|-------------|------|---------------------------------------|--|--|--|
| 00:36 | 13 WADE B 3pt FG , jump shot made (3) | 13-17 | -4 | | | | |
| 00:00 | | 13-20 | -7 | 1 SPIGHT G 3pt FG, jump shot made (5) | | | |
| | EN | D OF PERIOD | | | | | |
| | BAC 13-20 BCS | | | | | | |



Official Basketball Box Score - 1st Period **Briarcrest Christian School at Brentwood Academy**

03/02/24 BA vs BCS DII AA Boys Game Time: 1:08 PM Game Duration: 1:38

Officials:

Briarcrest Christian School - 20

| | | | FG | 3P | FT | Re | bou | ınds | Fo | uls | TP | ٧٥ | то | ст | Blo | cks | +/- |
|------|-----------------|-------|------|-----|-----|----|-----|------|----|-----|----|----|----|----|-----|-----|-----|
| NO. | Name | Min | M-A | M-A | M-A | OR | DR | TOT | PF | FD | IF | 2 | 2 | 5 | BS | BA | +/- |
| 12 | Connor Mancell | 04:10 | 0-0 | 0-0 | 0-0 | 0 | 0 | 0 | 2 | 0 | 0 | 0 | 0 | 0 | 0 | 0 | 8 |
| 13 | Cooper Haynes | 08:00 | 1-2 | 0-0 | 1-2 | 0 | 0 | 0 | 1 | 1 | 3 | 0 | 1 | 0 | 0 | 0 | 7 |
| 20 | Jackson Grisham | 06:58 | 2-2 | 0-0 | 1-2 | 2 | 0 | 2 | 1 | 2 | 5 | 1 | 0 | 0 | 0 | 0 | 6 |
| 21 | Braden Bryan | 06:11 | 1-4 | 0-0 | 0-0 | 1 | 2 | 3 | 0 | 0 | 2 | 0 | 0 | 0 | 0 | 1 | 5 |
| 30 | Fred Smith | 08:00 | 2-3 | 0-0 | 1-2 | 2 | 2 | 4 | 0 | 2 | 5 | 1 | 0 | 0 | 0 | 1 | 7 |
| 1 | Greg Spight | 03:50 | 2-2 | 1-1 | 0-0 | 0 | 0 | 0 | 0 | 0 | 5 | 0 | 0 | 0 | 0 | 0 | -1 |
| 35 | Wesley Dabbs | 01:02 | 0-1 | 0-0 | 0-0 | 0 | 0 | 0 | 2 | 0 | 0 | 0 | 0 | 0 | 0 | 0 | 1 |
| 5 | Landon Rodgers | 01:49 | 0-0 | 0-0 | 0-0 | 0 | 0 | 0 | 0 | 0 | 0 | 1 | 0 | 0 | 0 | 0 | 2 |
| Team | | | , | | 0 | 0 | 0 | | • | 0 | | 0 | | • | | | |
| Tota | ıls | | 8-14 | 1-1 | 3-6 | 5 | 4 | 9 | 6 | 5 | 20 | 3 | 1 | 0 | 0 | 2 | 7 |

| Shootin | ng By P | eriod |
|---------------------|---------|--------|
| 1 st FG% | 8-14 | 57.1% |
| 3PT% | 1-1 | 100.0% |
| FT% | 3-6 | 50% |
| GMFG% | 8-14 | 57.1% |
| 3PT% | 1-1 | 100.0% |
| FT% | 3-6 | 50.0% |

Dead Ball Rebounds: 1, 0

Technical Fouls: NONE

Brentwood Academy - 13

| | • | | FG | 3P | FT | Re | bou | ınds | Fo | uls | TP | ۸۵ | то | ст | Blo | cks | +/- |
|------|------------------|-------|------|-----|-----|----|-----|------|----|-----|----|----|----|----|-----|-----|-----|
| NO. | Name | Min | M-A | M-A | M-A | OR | DR | TOT | PF | FD | IF | 2 | 2 | 5 | BS | BA | T/- |
| 4 | George MacIntyre | 08:00 | 2-4 | 0-0 | 2-3 | 0 | 0 | 0 | 1 | 2 | 6 | 0 | 2 | 0 | 0 | 0 | -7 |
| 5 | Tyler Tanner | 08:00 | 1-3 | 1-3 | 0-0 | 0 | 0 | 0 | 0 | 2 | 3 | 0 | 0 | 0 | 0 | 0 | -7 |
| 15 | Jack West | 04:34 | 0-1 | 0-1 | 0-0 | 0 | 0 | 0 | 1 | 0 | 0 | 0 | 1 | 0 | 0 | 0 | -6 |
| 20 | Jeromy Davis | 06:11 | 0-1 | 0-1 | 0-0 | 1 | 1 | 2 | 1 | 0 | 0 | 0 | 0 | 0 | 0 | 0 | -5 |
| 23 | Justin Stewart | 03:08 | 0-0 | 0-0 | 0-0 | 0 | 0 | 0 | 1 | 0 | 0 | 0 | 0 | 0 | 0 | 0 | -8 |
| 21 | Ethan Hillsman | 04:52 | 0-0 | 0-0 | 1-2 | 1 | 1 | 2 | 1 | 1 | 1 | 0 | 0 | 0 | 2 | 0 | 1 |
| 13 | Bryson Wade | 03:26 | 1-1 | 1-1 | 0-0 | 0 | 1 | 1 | 0 | 1 | 3 | 0 | 0 | 0 | 0 | 0 | -1 |
| 0 | Neo Clifton | 01:49 | 0-0 | 0-0 | 0-0 | 0 | 0 | 0 | 0 | 0 | 0 | 0 | 0 | 0 | 0 | 0 | -2 |
| Tear | Team | | | | | 0 | 0 | 0 | | | 0 | | 0 | | | | |
| Tota | nls | | 4-10 | 2-6 | 3-5 | 2 | 3 | 5 | 5 | 6 | 13 | 0 | 3 | 0 | 2 | 0 | -7 |

| Shootin | g By P | eriod |
|---------------------|--------|-------|
| 1 st FG% | 4-10 | 40.0% |
| 3PT% | 2-6 | 33.3% |
| FT% | 3-5 | 60% |
| GMFG% | 4-10 | 40.0% |
| 3PT% | 2-6 | 33.3% |
| FT% | 3-5 | 60.0% |

Dead Ball Rebounds: 2, 0

| Technical Fouls: NONE |
|-----------------------|
|-----------------------|

| | BCS | BAC |
|------------------|--------------------------|--------------------------|
| Biggest lead | 8 (1 st 4:52) | 0 (1 st 8:00) |
| Best Scoring Run | 8 (1 st 4:52) | 4 (1 st 1:49) |
| Lead Changes | (|) |
| Times Tied | • | 1 |
| Time with Lead | 06:47 | 00:00 |

| _ | _ | _ |
|---------------|-----|-----|
| Points from | BCS | BAC |
| Turnovers | 4 | 0 |
| Paint | 10 | 2 |
| Second Chance | 7 | 1 |
| Fast Breaks | 0 | 2 |
| Bench | 5 | 4 |

| Period by Period Scoring | | | | | | | | | | | | |
|--------------------------|-----|-----|-----|-----|-----|--|--|--|--|--|--|--|
| | 1st | 2nd | 3rd | 4th | TOT | | | | | | | |
| BCS | 20 | 17 | 19 | 24 | 80 | | | | | | | |
| BAC | 13 | 18 | 13 | 27 | 71 | | | | | | | |



Official Basketball Play by Play - 2nd Period Briarcrest Christian School at Brentwood Academy

03/02/24 BA vs BCS DII AA Boys Game Duration: 1:38

Officials:

Game Time: 1:08 PM

Period 2

Period Starters:

 BAC
 4 MacIntyre G
 5 Tanner T
 15 West J
 20 Davis J
 23 Stewart J

 BCS
 1 Spight G
 5 Rodgers L
 13 Haynes C
 20 Grisham J
 30 Smith F

| BCS | 1 Spight G 5 Rodgers L | 13 H | aynes C | 20 Grisham J 30 Smith F |
|-----------|---|--------|---------|---|
| Game Time | BAC | Score | Diff | BCS |
| 08:00 | 0 CLIFTON N substitution out | | | |
| 08:00 | 13 WADE B substitution out | | | |
| 08:00 | 21 HILLSMAN E substitution out | | | |
| 08:00 | 15 WEST J substitution in | | | |
| 08:00 | 20 DAMS J substitution in | | | |
| 08:00 | 23 STEWART J substitution in | | | |
| 07:45 | | | | 13 HAYNES C turnover lost ball (2) |
| 07:31 | 4 MACINTYRE G 3pt FG from turnover, jump shot made (9) | 16-20 | -4 | |
| 07:31 | 5 TANNER T assist (1) | | | |
| 07:31 | 5 TANNER T foul drawn (3) | | | 1 SPIGHT G foul offensive (1 - 1) |
| 07:31 | | | | 1 SPIGHT G turnover offensive (1) |
| 07:31 | 5 TANNER T 3pt FG from turnover, jump shot made (6) | 19-20 | -1 | |
| 07:31 | 4 MACINTYRE Gassist (1) | | | |
| 07:26 | | 19-22 | -3 | 30 SMTH F 2pt FG outside the paint, jump shot made (7) |
| 07:10 | 20 DAMS J 3pt FG, jump shot missed | | | |
| 07:06 | | | | 30 SMTH F defensive rebound (5) |
| 06:59 | 15 WEST J substitution out | | | |
| 06:59 | 23 STEWART J substitution out | | | |
| 06:59 | 13 WADE B substitution in | | | |
| 06:59 | 21 HILLSMAN E substitution in | | | |
| 06:23 | | 19-25 | -6 | 13 HAYNES C 3pt FG , jump shot made (6) |
| 06:06 | 20 DAMS J 3pt FG, jump shot made (3) | 22-25 | -3 | |
| 06:06 | 5 TANNER T assist (2) | | | |
| 05:38 | | | | 20 GRISHAM J 2pt FG in the paint, layup missed |
| 05:31 | | | | 30 SMTH F offensive rebound (6) |
| 05:31 | | 22-27 | -5 | 30 SMTH F 2pt FG second chance in the paint, layup made (9) |
| 05:24 | 5 TANNER T 3pt FG, jump shot missed | | | |
| 05:20 | 21 HILLSMAN E offensive rebound (3) | | | |
| 05:15 | 21 HILLSMAN E 2pt FG second chance in the paint, jump shot made (3) | 24-27 | -3 | |
| 04:46 | | | | 20 GRISHAM J turnover travel (1) |
| 04:46 | | Timeou | t media | • |
| 04:46 | | | | 1 SPIGHT G substitution out |
| 04:46 | | | | 21 BRYAN B substitution in |
| 04:28 | 5 TANNER T 2pt FG from turnover in the paint, jump shot missed | | | |
| 04:24 | | | | 13 HAYNES C defensive rebound (1) |
| 04:16 | | | | 30 SMTH F 2pt FG in the paint, jump shot blocked |
| 04:16 | 21 HILLSMAN E block (3) | | | |
| 04:15 | | | | 30 SMTH F offensive rebound (7) |
| 04:15 | 4 MACINTYRE G foul shooting (2 - 1) | | | 30 SMTH F foul drawn (3) |
| 04:15 | | 24-28 | -4 | 30 SMTH F free throw 1 - 2 made (10) |
| 04:15 | 4 MACINTYRE G substitution out | | | |



Official Basketball Play by Play - 2nd Period Briarcrest Christian School at Brentwood Academy

03/02/24 BA vs BCS DII AA Boys

Officials:

Game Time: 1:08 PM

Game Duration: 1:38

Game Time BAC Score BCS 04:15 0 CLIFTON N substitution in 04:15 24-29 -5 30 SMITH F free throw 2 - 2 made (11) 03:55 21 HILLSMAN E 2pt FG outside the paint, jump shot missed 03:53 20 GRISHAMJ defensive rebound (3) 03:53 20 DAMS J foul personal (2 - 2) 20 GRISHAMJ foul drawn (3) 03:40 24-31 -7 30 SMITH F 2pt FG in the paint, layup made (13) 03:28 13 WADE B 3pt FG, jump shot missed 03:25 30 SMITH F defensive rebound (8) 03:20 21 BRYAN B 2pt FG in the paint, layup missed 03:16 0 CLIFTON N defensive rebound (1) 02:54 0 CLIFTON N 2pt FG in the paint, layup blocked 02:54 30 SMITH F block (1) 02:48 13 HAYNES C defensive rebound (2) 13 HAYNES C 2pt FG fast break in the paint, driving layup 02:46 24-33 _9 made (8) 02:46 Timeout 60 Sec 02:46 0 CLIFTON N substitution out 02:46 20 DAMS J substitution out 02:46 3 NIXON J substitution in 02:46 4 MACINTYRE G substitution in 21 HILLSMAN E 2pt FG outside the paint, step back jump 02:34 shot missed 02:29 30 SMITH F defensive rebound (9) 02:23 24-35 -11 13 HAYNES C 2pt FG in the paint, driving layup made (10) 02:12 3 NIXON J 3pt FG, jump shot missed 02:03 21 HILLSMAN E offensive rebound (4) 5 TANNER T 2pt FG second chance in the paint, layup made 02:02 26-35 -9 02:02 21 HILLSMAN E assist (1) 01:35 5 RODGERS L turnover (1) 01:32 5 TANNER T 3pt FG from turnover, jump shot missed 01:28 21 HILLSMAN E offensive rebound (5) 01:28 21 HILLSMAN E foul drawn (2) 30 SMITH F foul shooting (1 - 2) 01:28 21 HILLSMAN E free throw fast break 1 - 2 made (4) 27-35 01:28 3 NIXON J substitution out 01:28 4 MACINTYRE G substitution out 01:28 0 CLIFTON N substitution in 01:28 15 WEST J substitution in 21 HILLSMAN E free throw fast break 2 - 2 made (5) 01:28 28-35 -7 01:28 20 GRISHAMJ substitution out 01:28 1 SPIGHT G substitution in 01:15 28-37 30 SMITH F 2pt FG in the paint, layup made (15) 00:52 15 WEST J 3pt FG, jump shot made (3) 31-37 -6 0 CLIFTON N assist (1) 00:52 00:24 30 SMITH F turnover (1) 00:00 5 TANNER T 3pt FG from turnover, jump shot missed 00:00 offensive dead ball rebound (3) **END OF PERIOD BAC 31-37 BCS**



Official Basketball Box Score - 2nd Period **Briarcrest Christian School at Brentwood Academy**

BA vs BCS DII AA Boys

03/02/24

Officials:

Game Time: 1:08 PM

Game Duration: 1:38

Briarcrest Christian School - 17

| | | | FG | 3P | FT | Re | Rebounds | | Fo | uls | TP | ۸C | ТО | 72 | Blo | cks | +/- |
|------|-----------------|-------|-----|-----|-----|----|----------|-----|----|-----|----|----|----|----|-----|-----|-----------------|
| NO. | Name | Min | M-A | M-A | M-A | OR | DR | TOT | PF | FD | IF | ? | 2 | 5 | BS | ВА | + /- |
| 12 | Connor Mancell | 00:00 | 0-0 | 0-0 | 0-0 | 0 | 0 | 0 | 0 | 0 | 0 | 0 | 0 | 0 | 0 | 0 | 0 |
| 13 | Cooper Haynes | 08:00 | 3-3 | 1-1 | 0-0 | 0 | 2 | 2 | 0 | 0 | 7 | 0 | 1 | 0 | 0 | 0 | -1 |
| 20 | Jackson Grisham | 06:32 | 0-1 | 0-0 | 0-0 | 0 | 1 | 1 | 0 | 1 | 0 | 0 | 1 | 0 | 0 | 0 | 0 |
| 21 | Braden Bryan | 04:46 | 0-1 | 0-0 | 0-0 | 0 | 0 | 0 | 0 | 0 | 0 | 0 | 0 | 0 | 0 | 0 | 3 |
| 30 | Fred Smith | 08:00 | 4-5 | 0-0 | 2-2 | 2 | 3 | 5 | 1 | 1 | 10 | 0 | 1 | 0 | 1 | 1 | -1 |
| 5 | Landon Rodgers | 08:00 | 0-0 | 0-0 | 0-0 | 0 | 0 | 0 | 0 | 0 | 0 | 0 | 1 | 0 | 0 | 0 | -1 |
| 1 | Greg Spight | 04:42 | 0-0 | 0-0 | 0-0 | 0 | 0 | 0 | 1 | 0 | 0 | 0 | 1 | 0 | 0 | 0 | -5 |
| Tear | Team | | | | | 0 | 0 | 0 | | | 0 | | 0 | | | | |
| Tota | Totals | | | 1-1 | 2-2 | 2 | 6 | 8 | 2 | 2 | 17 | 0 | 5 | 0 | 1 | 1 | -1 |

| Shootin | Shooting By Period | | | | | | | | | | | | | |
|---------------------|--------------------|--------|--|--|--|--|--|--|--|--|--|--|--|--|
| 2 nd FG% | 7-10 | 70.0% | | | | | | | | | | | | |
| 3PT% | 1-1 | 100.0% | | | | | | | | | | | | |
| FT% | 2-2 | 100% | | | | | | | | | | | | |
| GMFG% | 7-10 | 70.0% | | | | | | | | | | | | |
| 3PT% | 1-1 | 100.0% | | | | | | | | | | | | |
| FT% | 2-2 | 100.0% | | | | | | | | | | | | |

Dead Ball Rebounds: 0, 0

Technical Fouls: NONE

Brentwood Academy - 18

| | • | | FG | 3P | FT | Re | bou | ınds | Fo | uls | TP | ۸۵ | то | ст | Blo | cks | +/- |
|------|------------------|-------|------|------|-----|----|-----|------|----|-----|----|----|----|----|-----|-----|-----|
| NO. | Name | Min | M-A | M-A | M-A | OR | DR | TOT | PF | FD | IP | ? | 2 | 5 | BS | ВА | T/- |
| 4 | George MacIntyre | 05:03 | 1-1 | 1-1 | 0-0 | 0 | 0 | 0 | 1 | 0 | 3 | 1 | 0 | 0 | 0 | 0 | 4 |
| 5 | Tyler Tanner | 08:00 | 2-6 | 1-4 | 0-0 | 0 | 0 | 0 | 0 | 1 | 5 | 2 | 0 | 0 | 0 | 0 | 1 |
| 15 | Jack West | 02:29 | 1-1 | 1-1 | 0-0 | 0 | 0 | 0 | 0 | 0 | 3 | 0 | 0 | 0 | 0 | 0 | 6 |
| 20 | Jeromy Davis | 05:14 | 1-2 | 1-2 | 0-0 | 0 | 0 | 0 | 1 | 0 | 3 | 0 | 0 | 0 | 0 | 0 | -2 |
| 23 | Justin Stewart | 01:01 | 0-0 | 0-0 | 0-0 | 0 | 0 | 0 | 0 | 0 | 0 | 0 | 0 | 0 | 0 | 0 | 4 |
| 13 | Bryson Wade | 06:59 | 0-1 | 0-1 | 0-0 | 0 | 0 | 0 | 0 | 0 | 0 | 0 | 0 | 0 | 0 | 0 | -3 |
| 21 | Ethan Hillsman | 06:59 | 1-3 | 0-0 | 2-2 | 3 | 0 | 3 | 0 | 1 | 4 | 1 | 0 | 0 | 1 | 0 | -3 |
| 0 | Neo Clifton | 02:57 | 0-1 | 0-0 | 0-0 | 0 | 1 | 1 | 0 | 0 | 0 | 1 | 0 | 0 | 0 | 1 | -3 |
| 3 | Joey Nixon | 01:18 | 0-1 | 0-1 | 0-0 | 0 | 0 | 0 | 0 | 0 | 0 | 0 | 0 | 0 | 0 | 0 | 1 |
| Tear | Team | | | | | 0 | 0 | 0 | | | 0 | | 0 | | • | • | |
| Tota | nls | | 6-16 | 4-10 | 2-2 | 3 | 1 | 4 | 2 | 2 | 18 | 5 | 0 | 0 | 1 | 1 | 1 |

| Shooting By Period | | | | | | | | | |
|---------------------|------|--------|--|--|--|--|--|--|--|
| 2 nd FG% | 6-16 | 37.5% | | | | | | | |
| 3PT% | 4-10 | 40.0% | | | | | | | |
| FT% | 2-2 | 100% | | | | | | | |
| GMFG% | 6-16 | 37.5% | | | | | | | |
| 3PT% | 4-10 | 40.0% | | | | | | | |
| FT% | 2-2 | 100.0% | | | | | | | |

Dead Ball Rebounds: 1, 0

| T | echn | ical | Fouls | : NONE |
|---|------|------|--------------|--------|

| | BCS | BAC |
|------------------|---------------------------|--------------------------|
| Biggest lead | 11 (2 nd 2:23) | 0 (1 st 8:00) |
| Best Scoring Run | 8 (2 nd 2:23) | 6 (2 nd 7:31) |
| Lead Changes | 0 | |
| Times Tied | 0 | |
| Time with Lead | 07:31 | 00:00 |

| Points from | BCS | BAC |
|---------------|-----|-----|
| Turnovers | 0 | 8 |
| Paint | 10 | 4 |
| Second Chance | 4 | 6 |
| Fast Breaks | 2 | 2 |
| Rench | 0 | 1 |

| Period by Period Scoring | | | | | | | | | | | | |
|---------------------------------|-----|-----|-----|-----|----|--|--|--|--|--|--|--|
| | 1st | 2nd | 4th | TOT | | | | | | | | |
| BCS | 20 | 17 | 19 | 24 | 80 | | | | | | | |
| BAC | 13 | 18 | 13 | 27 | 71 | | | | | | | |



Official Basketball Box Score - First Half **Briarcrest Christian School at Brentwood Academy**

BA vs BCS DII AA Boys

03/02/24

Officials:

Game Time: 1:08 PM

Game Duration: 1:38

Briarcrest Christian School - 37

| | | | FG | 3P | FT | Re | bou | ınds | Fo | uls | TP | ۸e | то | ет | Blo | cks | +/- |
|------|-----------------|-------|-------|-----|-----|----|-----|------|----|-----|----|----|----|----|-----|-----|-----|
| NO. | Name | Min | M-A | M-A | M-A | OR | DR | TOT | PF | FD | IF | 2 | 2 | 31 | BS | BA | +/- |
| 12 | Connor Mancell | 04:10 | 0-0 | 0-0 | 0-0 | 0 | 0 | 0 | 2 | 0 | 0 | 0 | 0 | 0 | 0 | 0 | 8 |
| 13 | Cooper Haynes | 16:00 | 4-5 | 1-1 | 1-2 | 0 | 2 | 2 | 1 | 1 | 10 | 0 | 2 | 0 | 0 | 0 | 6 |
| 20 | Jackson Grisham | 13:30 | 2-3 | 0-0 | 1-2 | 2 | 1 | 3 | 1 | 3 | 5 | 1 | 1 | 0 | 0 | 0 | 6 |
| 21 | Braden Bryan | 10:57 | 1-5 | 0-0 | 0-0 | 1 | 2 | 3 | 0 | 0 | 2 | 0 | 0 | 0 | 0 | 1 | 8 |
| 30 | Fred Smith | 16:00 | 6-8 | 0-0 | 3-4 | 4 | 5 | 9 | 1 | 3 | 15 | 1 | 1 | 0 | 1 | 2 | 6 |
| 1 | Greg Spight | 08:32 | 2-2 | 1-1 | 0-0 | 0 | 0 | 0 | 1 | 0 | 5 | 0 | 1 | 0 | 0 | 0 | -6 |
| 35 | Wesley Dabbs | 01:02 | 0-1 | 0-0 | 0-0 | 0 | 0 | 0 | 2 | 0 | 0 | 0 | 0 | 0 | 0 | 0 | 1 |
| 5 | Landon Rodgers | 09:49 | 0-0 | 0-0 | 0-0 | 0 | 0 | 0 | 0 | 0 | 0 | 1 | 1 | 0 | 0 | 0 | 1 |
| Tear | n | | | | | 0 | 0 | 0 | | | 0 | | 0 | | | | |
| Tota | ıls | | 15-24 | 2-2 | 5-8 | 7 | 10 | 17 | 8 | 7 | 37 | 3 | 6 | 0 | 1 | 3 | 6 |

| Shooting By Period | | | | | | | | | | |
|---------------------|-------|--------|--|--|--|--|--|--|--|--|
| 1st FG% | 8-14 | 57.1% | | | | | | | | |
| 3PT% | 1-1 | 100.0% | | | | | | | | |
| FT% | 3-6 | 50% | | | | | | | | |
| 2 nd FG% | 7-10 | 70.0% | | | | | | | | |
| 3PT% | 1-1 | 100.0% | | | | | | | | |
| FT% | 2-2 | 100% | | | | | | | | |
| GMFG% | 15-24 | 62.5% | | | | | | | | |
| 3PT% | 2-2 | 100.0% | | | | | | | | |
| FT% | 5-8 | 62.5% | | | | | | | | |

Dead Ball Rebounds: 1, 0

Technical Fouls: NONE

Brentwood Academy - 31

| | · | | FG | 3P | FT | Re | bοι | ınds | Fo | uls | TP | 46 | то | СТ | Blo | cks | +/- |
|------|------------------|-------|-------|------|-----|----|-----|------|----|-----|----|----|----|----|-----|-----|-----|
| NO. | Name | Min | M-A | M-A | М-А | OR | DR | TOT | PF | FD | IP | AS | 10 | 31 | BS | BA | +/- |
| 4 | George MacIntyre | 13:03 | 3-5 | 1-1 | 2-3 | 0 | 0 | 0 | 2 | 2 | 9 | 1 | 2 | 0 | 0 | 0 | -3 |
| 5 | Tyler Tanner | 16:00 | 3-9 | 2-7 | 0-0 | 0 | 0 | 0 | 0 | 3 | 8 | 2 | 0 | 0 | 0 | 0 | -6 |
| 15 | Jack West | 07:03 | 1-2 | 1-2 | 0-0 | 0 | 0 | 0 | 1 | 0 | 3 | 0 | 1 | 0 | 0 | 0 | 0 |
| 20 | Jeromy Davis | 11:25 | 1-3 | 1-3 | 0-0 | 1 | 1 | 2 | 2 | 0 | 3 | 0 | 0 | 0 | 0 | 0 | -7 |
| 23 | Justin Stewart | 04:09 | 0-0 | 0-0 | 0-0 | 0 | 0 | 0 | 1 | 0 | 0 | 0 | 0 | 0 | 0 | 0 | -4 |
| 21 | Ethan Hillsman | 11:51 | 1-3 | 0-0 | 3-4 | 4 | 1 | 5 | 1 | 2 | 5 | 1 | 0 | 0 | 3 | 0 | -2 |
| 13 | Bryson Wade | 10:25 | 1-2 | 1-2 | 0-0 | 0 | 1 | 1 | 0 | 1 | 3 | 0 | 0 | 0 | 0 | 0 | -4 |
| 0 | Neo Clifton | 04:46 | 0-1 | 0-0 | 0-0 | 0 | 1 | 1 | 0 | 0 | 0 | 1 | 0 | 0 | 0 | 1 | -5 |
| 3 | Joey Nixon | 01:18 | 0-1 | 0-1 | 0-0 | 0 | 0 | 0 | 0 | 0 | 0 | 0 | 0 | 0 | 0 | 0 | 1 |
| Tear | n | | • | | | 0 | 0 | 0 | | • | 0 | | 0 | | | | |
| Tota | als | | 10-26 | 6-16 | 5-7 | 5 | 4 | 9 | 7 | 8 | 31 | 5 | 3 | 0 | 3 | 1 | -6 |

| Shooting By Period | | | | | | | | | | | |
|---------------------|-------|-------|--|--|--|--|--|--|--|--|--|
| 1 st FG% | 4-10 | 40.0% | | | | | | | | | |
| 3PT% | 2-6 | 33.3% | | | | | | | | | |
| FT% | 3-5 | 60% | | | | | | | | | |
| 2 nd FG% | 6-16 | 37.5% | | | | | | | | | |
| 3PT% | 4-10 | 40.0% | | | | | | | | | |
| FT% | 2-2 | 100% | | | | | | | | | |
| GMFG% | 10-26 | 38.5% | | | | | | | | | |
| 3PT% | 6-16 | 37.5% | | | | | | | | | |
| FT% | 5-7 | 71.4% | | | | | | | | | |

Dead Ball Rebounds: 3, 0

| | BCS | BAC |
|-------------------------|---------------------------|--------------------------|
| Biggest lead | 11 (2 nd 2:23) | 0 (1 st 8:00) |
| Best Scoring Run | 8 (1 st 4:52) | 6 (2 nd 7:31) |
| Lead Changes | 0 | |
| Times Tied | 1 | |
| Time with Lead | 14:47 | 00:00 |

| _ | _ | _ |
|---------------|-----|-----|
| Points from | BCS | BAC |
| Turnovers | 4 | 8 |
| Paint | 20 | 6 |
| Second Chance | 11 | 7 |
| Fast Breaks | 2 | 4 |
| Bench | 5 | 8 |

| Period by Period Scoring | | | | | | | | | | | | |
|--------------------------|--------------------|----|----|----|----|--|--|--|--|--|--|--|
| | 1st 2nd 3rd 4th TO | | | | | | | | | | | |
| BCS | 20 | 17 | 19 | 24 | 80 | | | | | | | |
| BAC | 13 | 18 | 13 | 27 | 71 | | | | | | | |



Official Basketball Play by Play - 3rd Period Briarcrest Christian School at Brentwood Academy

03/02/24 BA vs BCS DII AA Boys Game Time: 1:08 PM Game Duration: 1:38

Officials:

Period 3

Period Starters:

 BAC
 4 MacIntyre G
 5 Tanner T
 15 West J
 20 Davis J
 21 Hillsman E

 BCS
 12 Mancell C
 13 Haynes C
 20 Grisham J
 21 Bryan B
 30 Smith F

| BCS | 12 Mancell C 13 Haynes C | 20 G | irisham J | 21 Bryan B 30 Smith F |
|-----------|---|--------|-----------|--|
| Game Time | BAC | Score | Diff | BCS |
| 08:00 | 0 CLIFTON N substitution out | | | |
| 08:00 | 13 WADE B substitution out | | | |
| 08:00 | 4 MACINTYRE G substitution in | | | |
| 08:00 | 20 DAMS J substitution in | | | |
| 08:00 | | | | 1 SPIGHT G substitution out |
| 08:00 | | | | 5 RODGERS L substitution out |
| 08:00 | | | | 12 MANCELL C substitution in |
| 08:00 | | | | 20 GRISHAMJ substitution in |
| 07:55 | 4 MACINTYRE G 2pt FG outside the paint, turnaround jump shot missed | | | |
| 07:49 | | | | 21 BRYAN B defensive rebound (4) |
| 07:38 | 21 HILLSMAN E foul personal (2 - 1) | | | 30 SMITH F foul drawn (4) |
| 07:24 | | | | 13 HAYNES C 2pt FG outside the paint, jump shot missed |
| 07:17 | 4 MACINTYRE G defensive rebound (1) | | | |
| 07:09 | 21 HILLSMAN E 2pt FG in the paint, layup made (7) | 33-37 | -4 | |
| 07:09 | 15 WEST J assist (1) | | | |
| 06:46 | | 33-39 | -6 | 20 GRISHAMJ 2pt FG in the paint, layup made (7) |
| 06:46 | | | | 30 SMTH F assist (2) |
| 06:27 | 5 TANNER T foul drawn (4) | | | 13 HAYNES C foul shooting (2 - 1) |
| 06:27 | 5 TANNER T free throw 1 - 2 made (9) | 34-39 | -5 | |
| 06:27 | 5 TANNER T free throw 2 - 2 made (10) | 35-39 | -4 | |
| 06:06 | | | | 20 GRISHAMJ 2pt FG in the paint, layup missed |
| 06:02 | | | | 30 SMITH F offensive rebound (10) |
| 05:42 | | 35-41 | -6 | 30 SMTH F 2pt FG second chance in the paint, layup made (17) |
| 05:42 | | | | 12 MANCELL C assist (1) |
| 05:27 | 5 TANNER T 2pt FG outside the paint, jump shot missed | | | |
| 05:24 | | | | 30 SMTH F defensive rebound (11) |
| 05:21 | | | | 13 HAYNES C 2pt FG in the paint, layup missed |
| 05:18 | 5 TANNER T defensive rebound (1) | | | |
| 05:14 | 20 DAMS J 3pt FG, jump shot missed | | | |
| 05:08 | | | | 30 SMTH F defensive rebound (12) |
| 05:08 | 21 HILLSMAN E foul personal (3 - 2) | | | 30 SMITH F foul drawn (5) |
| 04:46 | 21 HILLSMAN E foul personal (4 - 3) | | | 30 SMITH F foul drawn (6) |
| 04:46 | 21 HILLSMAN E substitution out | | | |
| 04:46 | 0 CLIFTON N substitution in | | | |
| 04:46 | | Timeou | t media | |
| 04:39 | | 35-43 | -8 | 30 SMTH F 2pt FG in the paint, hook shot made (19) |
| 04:20 | 4 MACINTYRE G 2pt FG in the paint, pull up jump shot missed | | | |
| 04:14 | | | | 12 MANCELL C defensive rebound (1) |
| 04:07 | | 35-45 | -10 | 20 GRISHAM J 2pt FG in the paint, layup made (9) |
| 03:57 | 5 TANNER T foul drawn (5) | | | 12 MANCELL C foul personal (3 - 2) |
| 03:57 | | | | 12 MANCELL C substitution out |



Official Basketball Play by Play - 3rd Period **Briarcrest Christian School at Brentwood Academy**03/02/24 BA vs BCS DII AA Boys

Game Time: 1:08 PM Game Duration: 1:38

Officials:

| Game Time | BAC | Score | Diff | BCS |
|-----------|--|------------|------|---|
| 03:57 | | | | 5 RODGERS L substitution in |
| 03:53 | 5 TANNER T foul offensive (1 - 4) | | | 13 HAYNES C foul drawn (2) |
| 03:53 | 5 TANNER T turnover offensive (1) | | | |
| 03:44 | 15 WEST J steal (1) | | | 5 RODGERS L turnover bad pass (2) |
| 03:22 | 5 TANNER T foul drawn (6) | | | 5 RODGERS L foul shooting (1 - 3) |
| 03:22 | 5 TANNER T free throw 1 - 2 made (11) | 36-45 | -9 | |
| 03:22 | 15 WEST J substitution out | | | |
| 03:22 | 13 WADE B substitution in | | | |
| 03:22 | 5 TANNER T free throw 2 - 2 made (12) | 37-45 | -8 | |
| 03:04 | | | | 13 HAYNES C 2pt FG in the paint, layup missed |
| 02:58 | | | | 20 GRISHAMJ offensive rebound (4) |
| 02:58 | | 37-47 | -10 | 20 GRISHAM J 2pt FG second chance in the paint, layup made (11) |
| 02:53 | 4 MACINTYRE G3pt FG, jump shot made (12) | 40-47 | -7 | |
| 02:16 | 13 WADE B steal (1) | | | 21 BRYAN B turnover bad pass (1) |
| 02:06 | 20 DAMS J 2pt FG from turnover outside the paint, jump shot made (5) | 42-47 | -5 | |
| 01:50 | | | | 5 RODGERS L substitution out |
| 01:50 | | | | 12 MANCELL C substitution in |
| 01:39 | | 42-49 | -7 | 30 SMTH F 2pt FG in the paint, driving layup made (21) |
| 01:29 | 4 MACINTYRE G 2pt FG in the paint, pull up jump shot missed | | | |
| 01:28 | | | | 30 SMTH F defensive rebound (13) |
| 01:28 | 4 MACINTYRE G foul personal (3 - 5) | | | 30 SMITH F foul drawn (7) |
| 01:28 | 13 WADE B substitution out | | | |
| 01:28 | 15 WEST J substitution in | | | |
| 01:28 | 15 WEST J substitution out | | | |
| 01:28 | 13 WADE B substitution in | | | |
| 01:28 | | 42-50 | -8 | 30 SMTH F free throw fast break 1 - 2 made (22) |
| 01:28 | | | | 12 MANCELL C substitution out |
| 01:28 | | | | 20 GRISHAM J substitution out |
| 01:28 | | | | 1 SPIGHT G substitution in |
| 01:28 | | | | 5 RODGERS L substitution in |
| 01:28 | | 42-51 | -9 | 30 SMTH F free throw fast break 2 - 2 made (23) |
| 01:14 | 5 TANNER T 2pt FG outside the paint, jump shot made (14) | 44-51 | -7 | |
| 01:02 | | 44-54 | -10 | 1 SPIGHT G 3pt FG , jump shot made (8) |
| 00:51 | 5 TANNER T foul drawn (7) | | | 5 RODGERS L foul personal (2 - 4) |
| 00:46 | 5 TANNER T 3pt FG, jump shot missed | | | |
| 00:42 | | | | 1 SPIGHT G defensive rebound (1) |
| 00:18 | | 44-56 | -12 | 13 HAYNES C 2pt FG in the paint, driving layup made (12) |
| 00:00 | 20 DAMS J 3pt FG, jump shot missed | | | |
| 00:00 | | | | 1 SPIGHT G defensive rebound (2) |
| | END | OF PERIOD | | |
| | BAC | 244-56 BCS | | |



Official Basketball Box Score - 3rd Period **Briarcrest Christian School at Brentwood Academy**

03/02/24 BA vs BCS DII AA Boys Game Time: 1:08 PM Game Duration: 1:38

Officials:

Briarcrest Christian School - 19

| | | | FG | 3P | FT | Re | bou | ınds | Fo | uls | TP | ۸۵ | то | СТ | Blo | cks | +/- |
|------|-----------------|-------|------|-----|-----|----|-----|------|----|-----|----|----|----|----|-----|-----|------------|
| NO. | Name | Min | M-A | M-A | M-A | OR | DR | TOT | PF | FD | IF | 2 | 10 | 5 | BS | BA | -/- |
| 12 | Connor Mancell | 04:25 | 0-0 | 0-0 | 0-0 | 0 | 1 | 1 | 1 | 0 | 0 | 1 | 0 | 0 | 0 | 0 | 7 |
| 13 | Cooper Haynes | 08:00 | 1-4 | 0-0 | 0-0 | 0 | 0 | 0 | 1 | 1 | 2 | 0 | 0 | 0 | 0 | 0 | 6 |
| 20 | Jackson Grisham | 06:32 | 3-4 | 0-0 | 0-0 | 1 | 0 | 1 | 0 | 0 | 6 | 0 | 0 | 0 | 0 | 0 | 2 |
| 21 | Braden Bryan | 08:00 | 0-0 | 0-0 | 0-0 | 0 | 1 | 1 | 0 | 0 | 0 | 0 | 1 | 0 | 0 | 0 | 6 |
| 30 | Fred Smith | 08:00 | 3-3 | 0-0 | 2-2 | 1 | 3 | 4 | 0 | 4 | 8 | 1 | 0 | 0 | 0 | 0 | 6 |
| 5 | Landon Rodgers | 03:35 | 0-0 | 0-0 | 0-0 | 0 | 0 | 0 | 2 | 0 | 0 | 0 | 1 | 0 | 0 | 0 | -1 |
| 1 | Greg Spight | 01:28 | 1-1 | 1-1 | 0-0 | 0 | 2 | 2 | 0 | 0 | 3 | 0 | 0 | 0 | 0 | 0 | 4 |
| Tear | n | | | | | 0 | 0 | 0 | | | 0 | | 0 | | | | |
| Tota | als | | 8-12 | 1-1 | 2-2 | 2 | 7 | 9 | 4 | 5 | 19 | 2 | 2 | 0 | 0 | 0 | 6 |

| Shooting By Period | | | | | | | | |
|---------------------|------|--------|--|--|--|--|--|--|
| 3 rd FG% | 8-12 | 66.7% | | | | | | |
| 3PT% | 1-1 | 100.0% | | | | | | |
| FT% | 2-2 | 100% | | | | | | |
| GMFG% | 8-12 | 66.7% | | | | | | |
| 3PT% | 1-1 | 100.0% | | | | | | |
| FT% | 2-2 | 100.0% | | | | | | |

Dead Ball Rebounds: 0, 0

Technical Fouls: NONE

Brentwood Academy - 13

| | | | FG | 3P | FT | Re | bou | ınds | Fo | uls | TP | ۸C | то | СТ | Blo | cks | +/- |
|------|------------------|-------|------|-----|-----|----|-----|------|----|-----|----|----|----|----|-----|-----|------------|
| NO. | Name | Min | M-A | M-A | M-A | OR | DR | TOT | PF | FD | IF | ? | 2 | 31 | BS | BA | T/- |
| 4 | George MacIntyre | 08:00 | 1-4 | 1-1 | 0-0 | 0 | 1 | 1 | 1 | 0 | 3 | 0 | 0 | 0 | 0 | 0 | -6 |
| 5 | Tyler Tanner | 08:00 | 1-3 | 0-1 | 4-4 | 0 | 1 | 1 | 1 | 4 | 6 | 0 | 1 | 0 | 0 | 0 | -6 |
| 15 | Jack West | 04:38 | 0-0 | 0-0 | 0-0 | 0 | 0 | 0 | 0 | 0 | 0 | 1 | 0 | 1 | 0 | 0 | -3 |
| 20 | Jeromy Davis | 08:00 | 1-3 | 0-2 | 0-0 | 0 | 0 | 0 | 0 | 0 | 2 | 0 | 0 | 0 | 0 | 0 | -6 |
| 23 | Justin Stewart | 00:00 | 0-0 | 0-0 | 0-0 | 0 | 0 | 0 | 0 | 0 | 0 | 0 | 0 | 0 | 0 | 0 | 0 |
| 21 | Ethan Hillsman | 03:14 | 1-1 | 0-0 | 0-0 | 0 | 0 | 0 | 3 | 0 | 2 | 0 | 0 | 0 | 0 | 0 | 0 |
| 0 | Neo Clifton | 04:46 | 0-0 | 0-0 | 0-0 | 0 | 0 | 0 | 0 | 0 | 0 | 0 | 0 | 0 | 0 | 0 | -6 |
| 13 | Bryson Wade | 03:22 | 0-0 | 0-0 | 0-0 | 0 | 0 | 0 | 0 | 0 | 0 | 0 | 0 | 1 | 0 | 0 | -3 |
| Tear | n | | | | | 0 | 0 | 0 | | | 0 | | 0 | | | | |
| Tota | ls | | 4-11 | 1-4 | 4-4 | 0 | 2 | 2 | 5 | 4 | 13 | 1 | 1 | 2 | 0 | 0 | -6 |

| Shooting By Period | | | | | | | |
|---------------------|------|--------|--|--|--|--|--|
| 3 rd FG% | 4-11 | 36.4% | | | | | |
| 3PT% | 1-4 | 25.0% | | | | | |
| FT% | 4-4 | 100% | | | | | |
| GMFG% | 4-11 | 36.4% | | | | | |
| 3PT% | 1-4 | 25.0% | | | | | |
| FT% | 4-4 | 100.0% | | | | | |

Dead Ball Rebounds: 0, 0

| 3CS | BAC | Points f |
|-------------|---------------|----------|
| rd | 0 (4 St 0:00) | |
|) IU ().10\ | U (1 210.UU) | _ |

| biggest lead | 12 (3 ¹⁴ 0:18) | 0 (1 st 8:00) | | |
|-------------------------|---------------------------|--------------------------|--|--|
| Best Scoring Run | 6 (3 rd 4:07) | 5 (3 rd 2:06) | | |
| Lead Changes | 0 | | | |
| Times Tied | 0 | | | |
| Time with Lead | 07:55 | 00:00 | | |

| Points from | BCS | BAC |
|----------------------|-----|-----|
| Turnovers | 0 | 4 |
| Paint | 14 | 2 |
| Second Chance | 4 | 0 |
| Fast Breaks | 2 | 0 |
| Bench | વ | 2 |

| Perio | Period by Period Scoring | | | | | | | |
|-------|--------------------------|-----|-----|-----|-----|--|--|--|
| | 1st | 2nd | 3rd | 4th | TOT | | | |
| BCS | 20 | 17 | 19 | 24 | 80 | | | |
| BAC | 13 | 18 | 13 | 27 | 71 | | | |



Official Basketball PlaybyPlay-4th Period Briarcrest Christian School at Brentwood Academy

03/02/24 BA vs BCS DII AA Boys Game Time: 1:08 PM Game Duration: 1:38

Officials:

Period 4

Period Starters:

 BAC
 4 MacIntyre G
 5 Tanner T
 15 West J
 20 Davis J
 21 Hillsman E

 BCS
 1 Spight G
 5 Rodgers L
 13 Haynes C
 21 Bryan B
 30 Smith F

| Game Time | BAC | Score | Diff | BCS |
|-----------|---|-------|------|---|
| 08:00 | 0 CLIFTON N substitution out | | | |
| 08:00 | 13 WADE B substitution out | | | |
| 08:00 | 15 WEST J substitution in | | | |
| 08:00 | 21 HILLSMAN E substitution in | | | |
| 07:57 | 5 TANNER T steal (1) | | | 21 BRYAN B turnover bad pass (2) |
| 07:44 | 4 MACINTYRE G 3pt FG from turnover, jump shot made (15) | 47-56 | -9 | |
| 07:44 | 5 TANNER T assist (3) | | | |
| 07:37 | | | | 21 BRYAN B 3pt FG, jump shot missed |
| 07:33 | 21 HILLSMAN E defensive rebound (6) | | | |
| 07:31 | 5 TANNER T foul drawn (8) | | | 5 RODGERS L foul shooting (3 - 1) |
| 07:31 | 5 TANNER T free throw fast break 1 - 2 made (15) | 48-56 | -8 | |
| 07:31 | 21 HILLSMAN E substitution out | | | |
| 07:31 | 0 CLIFTON N substitution in | | | |
| 07:31 | | | | 5 RODGERS L substitution out |
| 07:31 | | | | 12 MANCELL C substitution in |
| 07:31 | 5 TANNER T free throw fast break 2 - 2 made (16) | 49-56 | -7 | |
| 07:05 | | 49-58 | -9 | 30 SMTH F 2pt FG in the paint, layup made (25) |
| 07:05 | | | | 1 SPIGHT G assist (1) |
| 06:50 | 5 TANNER T 2pt FG in the paint, driving layup missed | | | |
| 06:44 | 20 DAMS J offensive rebound (3) | | | |
| 06:44 | 20 DAMS J 2pt FG second chance in the paint, layup made (7) | 51-58 | -7 | |
| 06:28 | 0 CLIFTON N steal (1) | | | 30 SMTH F turnover lost ball (2) |
| 06:20 | 5 TANNER T 3pt FG from turnover, jump shot missed | | | |
| 06:17 | | | | 30 SMITH F defensive rebound (14) |
| 06:10 | | 51-60 | -9 | 21 BRYAN B 2pt FG in the paint, layup made (4) |
| 06:10 | | | | 12 MANCELL C assist (2) |
| 06:06 | 0 CLIFTON N substitution out | | | |
| 06:06 | 20 DAMS J substitution out | | | |
| 06:06 | 13 WADE B substitution in | | | |
| 06:06 | 21 HILLSMAN E substitution in | | | |
| 06:06 | | | | 1 SPIGHT G substitution out |
| 06:06 | | | | 20 GRISHAMJ substitution in |
| 05:57 | 15 WEST J 2pt FG in the paint, layup made (5) | 53-60 | -7 | |
| 05:57 | 5 TANNER T assist (4) | | | |
| 05:53 | 15 WEST J foul personal (2 - 1) | | | 13 HAYNES C foul drawn (3) |
| 05:53 | | | | 20 GRISHAM J substitution out |
| 05:53 | | | | 1 SPIGHT G substitution in |
| 05:36 | | 53-62 | -9 | 30 SMITH F 2pt FG in the paint, layup made (27) |
| 05:36 | | | | 1 SPIGHT G assist (2) |
| 05:23 | 13 WADE B 3pt FG , jump shot missed | | | |
| 05:19 | 15 WEST J offensive rebound (1) | | | |
| 05:15 | 5 TANNER T 2pt FG second chance in the paint, driving layup made (18) | 55-62 | -7 | |



Official Basketball Play by Play - 4th Period **Briarcrest Christian School at Brentwood Academy**03/02/24 BA vs BCS DII AA Boys

Game Time: 1:08 PM Game Duration: 1:38

Officials:

| Game Time | BAC | Score | Diff | BCS |
|-----------|--|-------|---------|--|
| 04:55 | 15 WEST J foul shooting (3 - 2) | Score | Dill | 13 HAYNES C foul drawn (4) |
| 04:55 | 10 VVECT 0 load officounting (0 2) | 55-63 | -8 | 13 HAYNES C free throw 1 - 2 made (13) |
| 04:55 | 15 WEST J substitution out | 00 00 | | TOTALINES O' HOU BIOW 1 2 HINGS (10) |
| 04:55 | 21 HILLSMAN E substitution out | | | |
| 04:55 | 0 CLIFTON N substitution in | | | |
| 04:55 | 20 DAMS J substitution in | | | |
| 04:55 | 25 27 11.0 5 5 3 3 3 3 3 1 1 1 1 | | | 1 SPIGHT G substitution out |
| 04:55 | | | | 20 GRISHAMJ substitution in |
| 04:55 | | 55-64 | -9 | 13 HAYNES C free throw 2 - 2 made (14) |
| 04:55 | | | t media | |
| 04:55 | 0 CLIFTON N substitution out | | | |
| 04:55 | 21 HILLSMAN E substitution in | | | |
| 04:43 | 4 MACINTYRE G3pt FG, jump shot made (18) | 58-64 | -6 | |
| 04:43 | 5 TANNER T assist (5) | 1 11 | | |
| 04:05 | | 58-66 | -8 | 30 SMTH F 2pt FG in the paint, driving layup made (29) |
| 03:56 | 5 TANNER T foul drawn (9) | | | 13 HAYNES C foul personal (3 - 2) |
| 03:56 | 21 HILLSMAN E substitution out | | | , , , , , , , , , , , , , , , , , , , |
| 03:56 | 0 CLIFTON N substitution in | | | |
| 03:56 | 4 MACINTYRE G 3pt FG , jump shot missed | | | |
| 03:56 | | | | 20 GRISHAM J defensive rebound (5) |
| 03:52 | | 58-68 | -10 | 13 HAYNES C 2pt FG in the paint, driving layup made (16) |
| 03:33 | 13 WADE B 3pt FG, jump shot made (6) | 61-68 | -7 | |
| 02:53 | | | | Timeout 30 Sec |
| 02:48 | 15 WEST J foul shooting (4 - 3) | | | 13 HAYNES C foul drawn (5) |
| 02:48 | 3() | 61-69 | -8 | 13 HAYNES C free throw 1 - 2 made (17) |
| 02:48 | 0 CLIFTON N substitution out | | | |
| 02:48 | 21 HILLSMAN E substitution in | | | |
| 02:48 | | 61-70 | -9 | 13 HAYNES C free throw 2 - 2 made (18) |
| 02:48 | | | | 20 GRISHAM J substitution out |
| 02:48 | | | | 5 RODGERS L substitution in |
| 02:40 | 5 TANNER T 2pt FG in the paint, turnaround jump shot made (20) | 63-70 | -7 | |
| 02:05 | | 63-72 | -9 | 13 HAYNES C 2pt FG in the paint, layup made (20) |
| 02:05 | | | | 30 SMTH Fassist (3) |
| 01:54 | 5 TANNER T 2pt FG in the paint, driving layup made (22) | 65-72 | -7 | |
| 01:45 | Timeout 60 Sec | | | |
| 01:45 | 20 DAMS J substitution out | | | |
| 01:45 | 21 HILLSMAN E substitution out | | | |
| 01:45 | 0 CLIFTON N substitution in | | | |
| 01:45 | 15 WEST J substitution in | | | |
| 01:16 | 13 WADE B foul personal (1 - 4) | | | 13 HAYNES C foul drawn (6) |
| 01:02 | 4 MACINTYRE G foul personal (4 - 5) | | | 13 HAYNES C foul drawn (7) |
| 01:02 | | 65-73 | -8 | 13 HAYNES C free throw 1 - 2 made (21) |
| 01:02 | 0 CLIFTON N substitution out | | | |
| 01:02 | 20 DAMS J substitution in | | | |
| 01:02 | | | | 5 RODGERS L substitution out |
| 01:02 | | | | 20 GRISHAMJ substitution in |
| 01:02 | | 65-74 | -9 | 13 HAYNES C free throw 2 - 2 made (22) |
| 00:55 | 5 TANNER T 3pt FG, jump shot missed | | | |



Official Basketball PlaybyPlay-4th Period Briarcrest Christian School at Brentwood Academy

03/02/24 BA vs BCS DII AA Boys

Officials:

Game Time: 1:08 PM Game Duration: 1:38

Game Time BAC Score Diff BCS 00:54 defensive rebound (29) 00:54 20 GRISHAMJ substitution out 00:54 21 BRYAN B substitution out 00:54 1 SPIGHT G substitution in 00:54 5 RODGERS L substitution in 00:39 0 CLIFTON N foul personal (1 - 6) 1 SPIGHT G foul drawn (1) 00:39 65-75 -10 1 SPIGHT G free throw 1 - 2 made (9) 00:39 15 WEST J substitution out 21 HILLSMAN E substitution in 00:39 00:39 65-76 -11 1 SPIGHT G free throw 2 - 2 made (10) 00:39 1 SPIGHT G substitution out 00:39 20 GRISHAMJ substitution in 00:34 4 MACINTYRE G 3pt FG, jump shot made (21) 68-76 -8 00:28 5 TANNER T foul personal (2 - 7) 13 HAYNES C foul drawn (8) 13 HAYNES C free throw fast break 1 - 2 made (23) 00:28 68-77 -9 00:28 -10 13 HAYNES C free throw fast break 2 - 2 made (24) 68-78 00:28 5 RODGERS L substitution out 00:28 21 BRYAN B substitution in 71-78 00:20 13 WADE B 3pt FG, jump shot made (9) -7 00:20 5 TANNER Tassist (6) 00:18 Timeout 60 Sec 00:18 20 DAMS J substitution out 00:18 21 HILLSMAN E substitution out 00:18 0 CLIFTON N substitution in 00:18 15 WEST J substitution in 00:18 20 GRISHAMJ substitution out 00:18 21 BRYAN B substitution out 00:18 1 SPIGHT G substitution in 00:18 5 RODGERS L substitution in 00:17 4 MACINTYRE G foul personal (5 - 8) 12 MANCELL C foul drawn (1) 00:17 4 MACINTYRE G substitution out 5 TANNER T substitution out 00:17 00:17 15 WEST J substitution out 00:17 3 NIXON J substitution in 00:17 20 DAMS J substitution in 00:17 21 HILLSMAN E substitution in 00:17 1 SPIGHT G substitution out 00:17 5 RODGERS L substitution out 00:17 20 GRISHAMJ substitution in 00:17 21 BRYAN B substitution in 71-79 12 MANCELL C free throw fast break 1 - 2 made (1) 00:17 00:17 71-80 -9 12 MANCELL C free throw fast break 2 - 2 made (2) 00:12 5 TANNER T foul drawn (10) 21 BRYAN B foul personal (1 - 3) 00:12 3 NIXON J substitution out 00:12 5 TANNER T substitution in 5 TANNER T 2pt FG outside the paint, floating jump shot 80:00 missed 00:03 30 SMITH F defensive rebound (15) **END OF GAME**



Official Basketball Play by Play - 4th Period **Briarcrest Christian School at Brentwood Academy**03/02/24 BA vs BCS DII AA Boys

Game Time: 1:08 PM Game Duration: 1:38

Officials:

| Game Time | BAC | Score | Diff | BCS | | | | | | | |
|-----------|---------------|-------|------|-----|--|--|--|--|--|--|--|
| | BAC 71-80 BCS | | | | | | | | | | |



Official Basketball Box Score - 4th Period **Briarcrest Christian School at Brentwood Academy**

BA vs BCS DII AA Boys

03/02/24

Officials:

Game Time: 1:08 PM

Game Duration: 1:38

| Briarcrest Christian S | School - 24 |
|------------------------|-------------|
|------------------------|-------------|

| | | | FG | 3P | FT | Re | bou | ınds | Fo | uls | TD | 40 | то | CT. | Blo | cks | +/- |
|------|-----------------|-------|-----|-----|-------|----|-----|------|----|-----|----|----|----|-----|-----|-----|-----|
| NO. | Name | Min | M-A | M-A | M-A | OR | DR | TOT | PF | FD | IP | AS | 10 | 31 | BS | BA | +/- |
| 12 | Connor Mancell | 07:31 | 0-0 | 0-0 | 2-2 | 0 | 0 | 0 | 0 | 1 | 2 | 1 | 0 | 0 | 0 | 0 | 1 |
| 13 | Cooper Haynes | 08:00 | 2-2 | 0-0 | 8-8 | 0 | 0 | 0 | 1 | 6 | 12 | 0 | 0 | 0 | 0 | 0 | -3 |
| 20 | Jackson Grisham | 03:06 | 0-0 | 0-0 | 0-0 | 0 | 1 | 1 | 0 | 0 | 0 | 0 | 0 | 0 | 0 | 0 | -2 |
| 21 | Braden Bryan | 07:33 | 1-2 | 0-1 | 0-0 | 0 | 0 | 0 | 1 | 0 | 2 | 0 | 1 | 0 | 0 | 0 | -4 |
| 30 | Fred Smith | 08:00 | 3-3 | 0-0 | 0-0 | 0 | 2 | 2 | 0 | 0 | 6 | 1 | 1 | 0 | 0 | 0 | -3 |
| 1 | Greg Spight | 03:08 | 0-0 | 0-0 | 2-2 | 0 | 0 | 0 | 0 | 1 | 2 | 2 | 0 | 0 | 0 | 0 | 0 |
| 5 | Landon Rodgers | 02:42 | 0-0 | 0-0 | 0-0 | 0 | 0 | 0 | 1 | 0 | 0 | 0 | 0 | 0 | 0 | 0 | -4 |
| Tear | n | | | | | 0 | 1 | 1 | | | 0 | | 0 | | | | |
| Tota | nls | | 6-7 | 0-1 | 12-12 | 0 | 4 | 4 | 3 | 8 | 24 | 4 | 2 | 0 | 0 | 0 | -3 |

| Shootin | Shooting By Period | | | | | | | | | | |
|---------------------|--------------------|--------|--|--|--|--|--|--|--|--|--|
| 4 th FG% | 6-7 | 85.7% | | | | | | | | | |
| 3PT% | 0-1 | 0.0% | | | | | | | | | |
| FT% | 12-12 | 100% | | | | | | | | | |
| GMFG% | 6-7 | 85.7% | | | | | | | | | |
| 3PT% | 0-1 | 0.0% | | | | | | | | | |
| FT% | 12-12 | 100.0% | | | | | | | | | |

Dead Ball Rebounds: 0, 0

Technical Fouls: NONE

Brentwood Academy - 27

| | • | | FG | 3P | FT | Re | bou | ınds | Fo | uls | TP | ۸C | то | ст | Blo | cks | +/- |
|------|------------------|-------|-------|-----|-----|----|-----|------|----|-----|----|----|----|----|-----|-----|------------|
| NO. | Name | Min | M-A | M-A | M-A | OR | DR | TOT | PF | FD | IF | 2 | 2 | ิ | В | ВА | -/- |
| 4 | George MacIntyre | 07:43 | 3-4 | 3-4 | 0-0 | 0 | 0 | 0 | 2 | 0 | 9 | 0 | 0 | 0 | 0 | 0 | 5 |
| 5 | Tyler Tanner | 07:55 | 3-7 | 0-2 | 2-2 | 0 | 0 | 0 | 1 | 3 | 8 | 4 | 0 | 1 | 0 | 0 | 5 |
| 15 | Jack West | 04:12 | 1-1 | 0-0 | 0-0 | 1 | 0 | 1 | 3 | 0 | 2 | 0 | 0 | 0 | 0 | 0 | 1 |
| 20 | Jeromy Davis | 06:05 | 1-1 | 0-0 | 0-0 | 1 | 0 | 1 | 0 | 0 | 2 | 0 | 0 | 0 | 0 | 0 | 3 |
| 23 | Justin Stewart | 00:00 | 0-0 | 0-0 | 0-0 | 0 | 0 | 0 | 0 | 0 | 0 | 0 | 0 | 0 | 0 | 0 | 0 |
| 21 | Ethan Hillsman | 04:20 | 0-0 | 0-0 | 0-0 | 0 | 1 | 1 | 0 | 0 | 0 | 0 | 0 | 0 | 0 | 0 | 8 |
| 0 | Neo Clifton | 03:34 | 0-0 | 0-0 | 0-0 | 0 | 0 | 0 | 1 | 0 | 0 | 0 | 0 | 1 | 0 | 0 | -5 |
| 13 | Bryson Wade | 06:06 | 2-3 | 2-3 | 0-0 | 0 | 0 | 0 | 1 | 0 | 6 | 0 | 0 | 0 | 0 | 0 | 0 |
| 3 | Joey Nixon | 00:05 | 0-0 | 0-0 | 0-0 | 0 | 0 | 0 | 0 | 0 | 0 | 0 | 0 | 0 | 0 | 0 | -2 |
| Tear | n | | | | | 0 | 0 | 0 | | | 0 | | 0 | | | | |
| Tota | ıls | | 10-16 | 5-9 | 2-2 | 2 | 1 | 3 | 8 | 3 | 27 | 4 | 0 | 2 | 0 | 0 | 3 |

| Shootin | Shooting By Period | | | | | | | | | |
|---------------------|--------------------|--------|--|--|--|--|--|--|--|--|
| 4 th FG% | 10-16 | 62.5% | | | | | | | | |
| 3PT% | 5-9 | 55.6% | | | | | | | | |
| FT% | 2-2 | 100% | | | | | | | | |
| GMFG% | 10-16 | 62.5% | | | | | | | | |
| 3PT% | 5-9 | 55.6% | | | | | | | | |
| FT% | 2-2 | 100.0% | | | | | | | | |

Dead Ball Rebounds: 0, 0

| Techn | ical | Fouls: | NONE |
|-------|------|--------|------|

| | BCS | BAC | | | | |
|-------------------------|---------------------------|--------------------------|--|--|--|--|
| Biggest lead | 11 (4 th 0:39) | 0 (1 st 8:00) | | | | |
| Best Scoring Run | 4 (4 th 3:52) | 5 (4 th 7:31) | | | | |
| Lead Changes | 0 | | | | | |
| Times Tied | 0 | | | | | |
| Time with Lead | 07:44 | 00:00 | | | | |
| | | | | | | |

| _ | _ | |
|---------------|-----|-----|
| Points from | BCS | BAC |
| Turnovers | 0 | 3 |
| Paint | 12 | 10 |
| Second Chance | 0 | 4 |
| Fast Breaks | 4 | 2 |
| Bench | 2 | 6 |

| Period by Period Scoring | | | | | | | | | | |
|--------------------------|-----|-----|-----|-----|-----|--|--|--|--|--|
| | 1st | 2nd | 3rd | 4th | TOT | | | | | |
| BCS | 20 | 17 | 19 | 24 | 80 | | | | | |
| BAC | 13 | 18 | 13 | 27 | 71 | | | | | |



Official Basketball Box Score - Second Half **Briarcrest Christian School at Brentwood Academy**

BA vs BCS DII AA Boys

03/02/24

Officials:

Game Time: 1:08 PM

Game Duration: 1:38

Briarcrest Christian School - 43

| | | | FG | 3P | FT | Re | bounds | | Fo | Fouls | | 5 | ТО | T2 | Blo | cks | +/- |
|------|-----------------|-------|-------|-----|-------|----|--------|-----|----|-------|----|---|----|----|-----|-----|------------|
| NO. | Name | Min | M-A | M-A | M-A | OR | DR | TOT | PF | FD | IF | ? | 2 | 31 | BS | ВА | +/- |
| 12 | Connor Mancell | 11:56 | 0-0 | 0-0 | 2-2 | 0 | 1 | 1 | 1 | 1 | 2 | 2 | 0 | 0 | 0 | 0 | 8 |
| 13 | Cooper Haynes | 16:00 | 3-6 | 0-0 | 8-8 | 0 | 0 | 0 | 2 | 7 | 14 | 0 | 0 | 0 | 0 | 0 | 3 |
| 20 | Jackson Grisham | 09:38 | 3-4 | 0-0 | 0-0 | 1 | 1 | 2 | 0 | 0 | 6 | 0 | 0 | 0 | 0 | 0 | 0 |
| 21 | Braden Bryan | 15:33 | 1-2 | 0-1 | 0-0 | 0 | 1 | 1 | 1 | 0 | 2 | 0 | 2 | 0 | 0 | 0 | 2 |
| 30 | Fred Smith | 16:00 | 6-6 | 0-0 | 2-2 | 1 | 5 | 6 | 0 | 4 | 14 | 2 | 1 | 0 | 0 | 0 | 3 |
| 5 | Landon Rodgers | 06:17 | 0-0 | 0-0 | 0-0 | 0 | 0 | 0 | 3 | 0 | 0 | 0 | 1 | 0 | 0 | 0 | -5 |
| 1 | Greg Spight | 04:36 | 1-1 | 1-1 | 2-2 | 0 | 2 | 2 | 0 | 1 | 5 | 2 | 0 | 0 | 0 | 0 | 4 |
| Tear | n | • | • | , | | 0 | 1 | 1 | | | 0 | | 0 | · | , | • | |
| Tota | ıls | | 14-19 | 1-2 | 14-14 | 2 | 11 | 13 | 7 | 13 | 43 | 6 | 4 | 0 | 0 | 0 | 3 |

| Shootir | ng By P | eriod |
|---------------------|---------|--------|
| 3 rd FG% | 8-12 | 66.7% |
| 3PT% | 1-1 | 100.0% |
| FT% | 2-2 | 100% |
| 4 th FG% | 6-7 | 85.7% |
| 3PT% | 0-1 | 0.0% |
| FT% | 12-12 | 100% |
| GMFG% | 14-19 | 73.7% |
| 3PT% | 1-2 | 50.0% |
| FT% | 14-14 | 100.0% |

Dead Ball Rebounds: 0, 0

Technical Fouls: NONE

Brentwood Academy - 40

| | | | FG | 3P | FT | Re | bou | ınds | Fo | uls | TP | ۸C | то | ст | Blo | cks | +/- |
|------|------------------|-------|-------|------|-----|----|-----|------|----|-----|----|----|----|----|-----|-----|-----|
| NO. | Name | Min | M-A | M-A | M-A | OR | DR | TOT | PF | FD | IF | ? | 2 | 31 | BS | BA | +/- |
| 4 | George MacIntyre | 15:43 | 4-8 | 4-5 | 0-0 | 0 | 1 | 1 | 3 | 0 | 12 | 0 | 0 | 0 | 0 | 0 | -1 |
| 5 | Tyler Tanner | 15:55 | 4-10 | 0-3 | 6-6 | 0 | 1 | 1 | 2 | 7 | 14 | 4 | 1 | 1 | 0 | 0 | -1 |
| 15 | Jack West | 08:50 | 1-1 | 0-0 | 0-0 | 1 | 0 | 1 | 3 | 0 | 2 | 1 | 0 | 1 | 0 | 0 | -2 |
| 20 | Jeromy Davis | 14:05 | 2-4 | 0-2 | 0-0 | 1 | 0 | 1 | 0 | 0 | 4 | 0 | 0 | 0 | 0 | 0 | -3 |
| 23 | Justin Stewart | 00:00 | 0-0 | 0-0 | 0-0 | 0 | 0 | 0 | 0 | 0 | 0 | 0 | 0 | 0 | 0 | 0 | 0 |
| 0 | Neo Clifton | 08:20 | 0-0 | 0-0 | 0-0 | 0 | 0 | 0 | 1 | 0 | 0 | 0 | 0 | 1 | 0 | 0 | -11 |
| 13 | Bryson Wade | 09:28 | 2-3 | 2-3 | 0-0 | 0 | 0 | 0 | 1 | 0 | 6 | 0 | 0 | 1 | 0 | 0 | -3 |
| 21 | Ethan Hillsman | 07:34 | 1-1 | 0-0 | 0-0 | 0 | 1 | 1 | 3 | 0 | 2 | 0 | 0 | 0 | 0 | 0 | 8 |
| 3 | Joey Nixon | 00:05 | 0-0 | 0-0 | 0-0 | 0 | 0 | 0 | 0 | 0 | 0 | 0 | 0 | 0 | 0 | 0 | -2 |
| Tear | n | | | | | 0 | 0 | 0 | | | 0 | | 0 | | | | |
| Tota | als | | 14-27 | 6-13 | 6-6 | 2 | 3 | 5 | 13 | 7 | 40 | 5 | 1 | 4 | 0 | 0 | -3 |

| Shooting By Period | | | | | | | | | | | |
|---------------------|-------|--------|--|--|--|--|--|--|--|--|--|
| 3 rd FG% | 4-11 | 36.4% | | | | | | | | | |
| 3PT% | 1-4 | 25.0% | | | | | | | | | |
| FT% | 4-4 | 100% | | | | | | | | | |
| 4 th FG% | 10-16 | 62.5% | | | | | | | | | |
| 3PT% | 5-9 | 55.6% | | | | | | | | | |
| FT% | 2-2 | 100% | | | | | | | | | |
| GMFG% | 14-27 | 51.9% | | | | | | | | | |
| 3PT% | 6-13 | 46.2% | | | | | | | | | |
| FT% | 6-6 | 100.0% | | | | | | | | | |

Dead Ball Rebounds: 0, 0

| Techr | ical Fouls | s: NONE |
|-------|------------|---------|

| | BCS | BAC |
|------------------|---------------------------|--------------------------|
| Biggest lead | 12 (3 rd 0:18) | 0 (1 st 8:00) |
| Best Scoring Run | 6 (3 rd 4:07) | 5 (3 rd 2:06) |
| Lead Changes | 0 | |
| Times Tied | 0 | |
| Time with Lead | 15:55 | 00:00 |

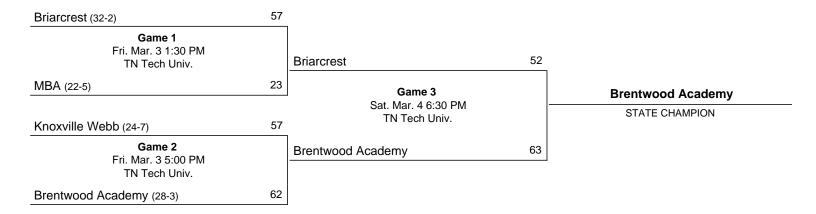
| _ | _ | |
|---------------|-----|-----|
| Points from | BCS | BAC |
| Turnovers | 0 | 7 |
| Paint | 26 | 12 |
| Second Chance | 4 | 4 |
| Fast Breaks | 6 | 2 |
| Bench | 5 | 8 |

| Ī | Period by Period Scoring | | | | | | | | | | | |
|---|--------------------------|-----|-----|-----|-----|-----|--|--|--|--|--|--|
| | | 1st | 2nd | 3rd | 4th | TOT | | | | | | |
| | BCS | 20 | 17 | 19 | 24 | 80 | | | | | | |
| | BAC | 13 | 18 | 13 | 27 | 71 | | | | | | |

2023 Division II Class AA State Boys' Basketball Tournament



March 2 - March 4, 2023 - TN Tech University - Hooper Eblen Center



Official Basketball Box Score -- Game Totals -- Final Statistics Brentwood Academy vs Knoxville Webb 03/03/23 5 PM CT at Cookeville, Tenn. - Eblen Center

Brentwood Academy 62 • 29-3

| | | | Total | 3-Ptr | | Rebounds | | | | | | | | | |
|-----|---|----------------------|--------------------------|-------------------------|-------------------------|----------|--------------------|-----|----------------------|------|----------------------|----|-------------------------|-----|--------------------------|
| ## | Player | | FG-FGA | FG-FGA | FT-FTA | Off | Def | Tot | PF | TP | Α | TO | Blk | Stl | <u>Min</u> |
| 01 | Moss, Drey | * | 5-8 | 0-0 | 3-4 | 1 | Ο | 1 | 2 | 13 | Ο | 2 | 2 | 3 | 25 |
| 02 | Nixon, Jayson | * | 2-5 | 1-4 | 1-1 | 0 | 1 | 1 | 3 | 6 | 1 | 1 | 0 | 0 | 28 |
| 04 | Macintyre, George | * | 4-9 | 2-3 | 1-1 | 2 | 6 | 8 | 2 | 11 | 4 | 2 | 0 | 0 | 24 |
| 05 | Tanner, Tyler | * | 10-17 | 3-6 | 1-1 | 1 | 2 | 3 | 2 | 24 | 1 | 2 | 0 | 5 | 31 |
| 20 | Aholt, Lincoln | * | 1-2 | 0-0 | 1-2 | 3 | 6 | 9 | 0 | 3 | 1 | 3 | 0 | 1 | 18 |
| 00 | Archie, Malik | | 0-0 | 0-0 | 0-0 | 0 | 0 | 0 | 0 | 0 | 0 | 1 | 0 | 0 | 2 |
| 11 | Pohlman, Athan | | 1-3 | 0-1 | 0-1 | 0 | 3 | 3 | 1 | 2 | 0 | 1 | 0 | 0 | 17 |
| 12 | Buisson, Max | | 0-0 | 0-0 | 0-0 | 0 | 0 | 0 | 0 | 0 | 0 | 1 | 0 | 0 | 1 |
| 15 | West, Jack | | 0-0 | 0-0 | 0-0 | 0 | 0 | 0 | 0 | 0 | 0 | 0 | 0 | 0 | 1 |
| 21 | Clemmer, Drew | | 0-1 | 0-1 | 1-2 | 0 | 1 | 1 | 0 | 1 | 0 | 1 | 0 | 0 | 1 |
| 23 | Rasmussen, Alec | | 1-2 | 0-1 | 0-0 | 0 | 1 | 1 | 0 | 2 | 1 | 1 | 0 | 0 | 11 |
| 24 | Weber, Hank | | 0-0 | 0-0 | 0-0 | 0 | 0 | 0 | 0 | 0 | 0 | 0 | 0 | 0 | 1 |
| | Team | | | | | 0 | 2 | 2 | | | | | | | |
| | Totals | | 24-47 | 6-16 | 8-12 | 7 | 22 | 29 | 10 | 62 | 8 | 15 | 2 | 9 | 160 |
| 1st | - FG %: 5-9 55.6% 2nd 3FG %: 1-4 25.0% FT %: 1-1 100.0% | : 4-10 1-3 1-1 | 40.0% 33.3% 100.0% | 3rd: 9-16 3-6 3-5 | 56.3% 50.0% 60.0% | 4th: | 6-12 1-3 3-5 | 3 | 0.0% 3.3% 0.0% | Game | e: 24- 6-1 8-1 | 6 | 51.1% 37.5% 66.7% | | Deadball ebounds 1 |

Knoxville Webb 57 • 24-8

| | | | Total | 3-Ptr | | Rebounds | | | | | | | | | |
|----|---------------------|---|--------|--------|--------|----------|-----|-----|----|----|---|----|-----|-----|-----|
| ## | Player | | FG-FGA | FG-FGA | FT-FTA | Off | Def | Tot | PF | TP | Α | TO | Blk | Stl | Min |
| 01 | Pompey, Jaylen | * | 3-10 | 0-2 | 2-2 | 0 | 1 | 1 | 3 | 8 | 3 | 5 | 0 | Ο | 23 |
| 02 | Walls, Lukas | * | 4-8 | 2-3 | 2-2 | 0 | 5 | 5 | 0 | 12 | 1 | 4 | 0 | 0 | 28 |
| 05 | Young, Shavar | * | 0-8 | 0-2 | 0-0 | 1 | 2 | 3 | 0 | 0 | 2 | 0 | 1 | 1 | 20 |
| 22 | Ingram, Drake | * | 2-3 | 1-2 | 0-0 | 0 | 4 | 4 | 3 | 5 | 1 | 1 | 0 | 0 | 26 |
| 25 | Tolsma, John | * | 0-1 | 0-0 | 1-2 | 0 | 1 | 1 | 0 | 1 | 0 | 0 | 0 | 0 | 8 |
| 00 | Lentz, Owen | | 6-8 | 5-6 | 1-2 | 0 | 0 | 0 | 3 | 18 | 0 | 0 | 0 | 1 | 10 |
| 03 | Swearengen, Cam | | 2-3 | 1-1 | 1-2 | 0 | 4 | 4 | 1 | 6 | 1 | 3 | 0 | 1 | 8 |
| 04 | Hazelbaker, Brayden | | 0-0 | 0-0 | 0-0 | 0 | 1 | 1 | 1 | 0 | 0 | 0 | 0 | 0 | 2 |
| 10 | Leeth, Alex | | 2-2 | 1-1 | 0-0 | 1 | 0 | 1 | 0 | 5 | 0 | 0 | 0 | 0 | 17 |
| 11 | Shipley, Lane | | 0-0 | 0-0 | 0-0 | 0 | 0 | 0 | 0 | 0 | 0 | 0 | 0 | 0 | 5 |
| 24 | Luton, Wilson | | 0-0 | 0-0 | 0-0 | 0 | 0 | 0 | 0 | 0 | 0 | 0 | 0 | 0 | 2 |
| 33 | Barrett, Markeis | | 1-1 | 0-0 | 0-0 | 0 | 1 | 1 | 1 | 2 | 0 | 0 | 0 | 0 | 11 |
| | Team | | | | | 0 | 0 | 0 | | | | | | | |
| | Totals | | 20-44 | 10-17 | 7-10 | 2 | 19 | 21 | 12 | 57 | 8 | 13 | 1 | 3 | 160 |
| | | | | | | | | | | | | | | | |

1st - FG %: 2-9 22.2% 2nd: 5-10 50.0% 3rd: 5-10 50.0% 4th: 8-15 53.3% Game: 20-44 45.5% Deadball 3FG %: 0-2 0.0% 2-3 66.7% 2-3 66.7% 6-9 66.7% 10-17 58.8% Rebounds 2-2 100.0% FT %: 0-0 0.0% 4-6 66.7% 1-2 50.0% 7-10 70.0% 3

Officials: Nathan Aaron, Adam Gann, Ken Roser

Technical fouls: Brentwood Academy-None. Knoxville Webb-None.

Attendance:

| Score by periods | 1st | 2nd | 3rd | 4th | Total |
|-------------------|-----|-----|-----|-----|-------|
| Brentwood Academy | 12 | 10 | 24 | 16 | 62 |
| Knoxville Webb | 4 | 16 | 13 | 24 | 57 |

| | In | Off | 2nd | Fast | |
|--------|-------|-----|--------|-------|-------|
| Points | Paint | T/O | Chance | Break | Bench |
| BA | 36 | 10 | 11 | 14 | 5 |
| KWEBB | 20 | 18 | 2 | 4 | 31 |

Brentwood Academy vs Knoxville Webb 03/03/23 5 PM CT at Cookeville, Tenn. - Eblen Center 1st PERIOD Play-by-Play (Page 1)

| HOME TEAM: Knoxville Webb | Time | Score | Margin | VISITORS: Brentwood Academy |
|--|-------|-------|--------|---------------------------------------|
| REBOUND (DEF) by Walls, Lukas | 07:37 | | | MISSED 3 PTR by Nixon, Jayson |
| MISSED JUMPER by Young, Shavar | 07:03 | | | REBOUND (DEF) by Aholt, Lincoln |
| J - 1 - 5, 1 - 1 - 1 | 06:48 | 0-2 | V 2 | GOOD! LAYUP by Moss, Drey [PNT] |
| TURNOVR by Pompey, Jaylen | 06:32 | | | , , , , , , , , , , , , , , , , , , , |
| 3 1 3 | 06:30 | | | STEAL by Tanner, Tyler |
| | 06:28 | 0-4 | V 4 | GOOD! LAYUP by Tanner, Tyler [FB/PNT] |
| TIMEOUT 30sec | 06:28 | | | , , , , , , , , , , , , , , , , , , , |
| MISSED JUMPER by Young, Shavar | 06:12 | | | REBOUND (DEF) by Aholt, Lincoln |
| , o | 05:58 | | | TURNOVR by Nixon, Jayson |
| TURNOVR by Walls, Lukas | 05:37 | | | , |
| | 05:36 | | | STEAL by Tanner, Tyler |
| | 05:34 | 0-6 | V 6 | GOOD! DUNK by Tanner, Tyler [PNT] |
| MISSED 3 PTR by Pompey, Jaylen | 05:05 | | | REBOUND (DEF) by Macintyre, George |
| REBOUND (DEF) by Ingram, Drake | 04:39 | | | MISSED 3 PTR by Tanner, Tyler |
| TURNOVR by Walls, Lukas | 04:30 | | | |
| • | 04:23 | | | STEAL by Moss, Drey |
| BLOCK by Young, Shavar | 04:22 | | | MISSED LAYUP by Moss, Drey |
| REBOUND (DEF) by Young, Shavar | 04:16 | | | |
| TURNOVR by Pompey, Jaylen | 04:09 | | | |
| 5 F-515 | 04:05 | | | STEAL by Tanner, Tyler |
| | 03:58 | | | FOUL by Macintyre, George (P1T1) |
| | 03:53 | | | TURNOVR by Macintyre, George |
| | 03:42 | | | SUB IN : Rasmussen, Alec |
| | 03:42 | | | SUB OUT: Aholt, Lincoln |
| SUB IN: Barrett, Markeis | 03:39 | | | SOD SOTT FINANCE LINGSIN |
| SUB OUT: Tolsma, John | 03:39 | | | |
| MISSED 3 PTR by Young, Shavar | 03:28 | | | |
| REBOUND (OFF) by Leeth, Alex | 03:28 | | | |
| SUB IN: Leeth, Alex | 03:16 | | | |
| SUB OUT: Ingram, Drake | 03:16 | | | |
| COD COT. Ingram, Drake | 03:12 | | | SUB IN: Pohlman, Athan |
| | 03:12 | | | SUB OUT: Macintyre, George |
| GOOD! LAYUP by Leeth, Alex [PNT] | 02:47 | 2-6 | V 4 | oob oon maamigre, coorgo |
| good, Errior by Looking rulest [i irri] | 02:26 | | | TURNOVR by Moss, Drey |
| SUB IN: Lentz, Owen | 02:26 | | | return by mose, brey |
| SUB OUT: Young, Shavar | 02:26 | | | |
| MISSED JUMPER by Pompey, Jaylen | 02:09 | | | REBOUND (DEF) by Nixon, Jayson |
| missele semi en ey rempsy sagren | 01:51 | 2-8 | V 6 | GOOD! LAYUP by Tanner, Tyler [PNT] |
| | 01:51 | 20 | • 0 | ASSIST by Rasmussen, Alec |
| FOUL by Barrett, Markeis (P1T1) | 01:46 | 2-9 | V 7 | GOOD! FT SHOT by Tanner, Tyler |
| 1002 by Barrott, Markers (1111) | 01:46 | _ , | • , | SUB IN : Aholt, Lincoln |
| | 01:46 | | | SUB OUT: Rasmussen, Alec |
| GOOD! JUMPER by Pompey, Jaylen [PNT] | 01:40 | 4-9 | V 5 | |
| REBOUND (DEF) by Tolsma, John | 00:55 | . , | • 5 | MISSED 3 PTR by Nixon, Jayson |
| TURNOVR by Walls, Lukas | 00:53 | | | |
| TORIVOVIC BY Walls, Editas | 00:52 | | | STEAL by Aholt, Lincoln |
| | 00:31 | | | FOUL by Moss, Drey (P1T2) |
| | 00:48 | | | TURNOVR by Moss, Drey |
| SUB IN: Young, Shavar | 00:48 | | | Total Ovic by Moss, Dicy |
| SUB IN: Ingram, Drake | 00:48 | | | |
| SUB IN : Tolsma, John | 00:48 | | | |
| SUB IN: Swearengen, Cam | 00:48 | | | |
| SUB OUT: Leeth, Alex | 00:48 | | | |
| SUB OUT: Pompey, Jaylen | 00:48 | | | |
| SUB OUT: Pornpey, Jayleri SUB OUT: Barrett, Markeis | 00:48 | | | |
| SUB OUT: Barrett, Markets SUB OUT: Lentz, Owen | 00:48 | | | |
| MISSED JUMPER by Walls, Lukas | 00:48 | | | BLOCK by Moss, Drey |
| WITOOLD JOIVII LIK by Walls, Lukas | 00:33 | | | REBOUND (DEF) by Tanner, Tyler |
| | 00:31 | 4-12 | V 8 | GOOD! 3 PTR by Tanner, Tyler |
| MISSED LAYUP by Tolsma, John | 00:22 | 7-12 | ٧ ٥ | JOOD: JITK by Tallilel, Tylel |
| IVITUUE DY TOISITIA, JUITIT | 00.05 | | | |

Brentwood Academy vs Knoxville Webb 03/03/23 5 PM CT at Cookeville, Tenn. - Eblen Center 1st PERIOD Play-by-Play (Page 2)

HOME TEAM: Knoxville Webb

Time Score Margin VISITORS: Brentwood Academy 00:05

REBOUND (DEF) by Pohlman, Athan

Brentwood Academy 12, Knoxville Webb 4

| | In | Off | 2nd | Fast | | |
|-------------------|-------|-----|--------|-------|-------|-------------------------|
| 1st period-only | Paint | T/O | Chance | Break | Bench | |
| Brentwood Academy | 8 | 4 | 0 | 2 | 0 | Score tied - 0 times. |
| Knoxville Webb | 4 | 2 | 2 | 0 | 2 | Lead changed - 0 times. |

Brentwood Academy vs Knoxville Webb 03/03/23 5 PM CT at Cookeville, Tenn. - Eblen Center 2nd PERIOD Play-by-Play (Page 1) HOME TEAM: Knoxville Webb Time Score Margin VISITORS: Brentwood Academ

| HOME TEAM: Knoxville Webb | Time | Score | Margin | VISITORS: Brentwood Academy |
|--|----------------|-------|--------|--|
| SUB IN: Swearengen, Cam | 07:56 | | | |
| SUB OUT: Tolsma, John | 07:56 | | | |
| GOOD! LAYUP by Walls, Lukas [PNT] | 07:51 | 6-12 | V 6 | |
| | 07:48 | | | SUB IN: Pohlman, Athan |
| | 07:48 | | | SUB OUT: Moss, Drey |
| | 07:26 | | | TURNOVR by Aholt, Lincoln |
| GOOD! LAYUP by Pompey, Jaylen [PNT] | 07:13 | 8-12 | V 4 | |
| | 06:27 | | | TURNOVR by Aholt, Lincoln |
| STEAL by Swearengen, Cam | 06:26 | | | |
| MISSED FT SHOT by Swearengen, Cam | 06:24 | | | FOUL by Nixon, Jayson (P1T3) |
| REBOUND (OFF) by (DEADBALL) | 06:24 | | | |
| GOOD! FT SHOT by Swearengen, Cam | 06:24 | 9-12 | V 3 | |
| SUB IN: Barrett, Markeis | 06:24 | | | SUB IN: Moss, Drey |
| SUB OUT: Pompey, Jaylen | 06:24 | | | SUB OUT: Pohlman, Athan |
| | 06:06 | | | MISSED JUMPER by Moss, Drey |
| | 06:06 | 0.44 | \ | REBOUND (OFF) by Moss, Drey |
| MICCED HIMDED by Verner Charles | 05:59 | 9-14 | V 5 | GOOD! LAYUP by Moss, Drey [PNT] |
| MISSED JUMPER by Young, Shavar | 05:42 | 0.17 | V 0 | REBOUND (DEF) by Tanner, Tyler |
| MICCED I AVIID by Company Com | 05:35 | 9-17 | V 8 | GOOD! 3 PTR by Tanner, Tyler |
| MISSED LAYUP by Swearengen, Cam | 05:20 | | | REBOUND (DEF) by Macintyre, George |
| CTEAL by Voung Chayer | 05:06 | | | TURNOVR by Tanner, Tyler |
| STEAL by Young, Shavar | 05:05 | 11-17 | V 6 | |
| GOOD! LAYUP by Barrett, Markeis [FB/PNT] | 05:00 | 11-17 | V O | |
| ASSIST by Young, Shavar | 05:00 04:42 | | | MISSED 3 PTR by Tanner, Tyler |
| | 04:42 | | | REBOUND (OFF) by Macintyre, George |
| | 04:42 | 11-19 | V 8 | GOOD! LAYUP by Macintyre, George [PNT] |
| FOUL by Swearengen, Cam (P1T2) | 04:37 | 11-19 | V 9 | GOOD! FT SHOT by Macintyre, George |
| | 04.37 | 11-20 | V 9 | SUB IN: Rasmussen, Alec |
| SUB IN: Leeth, Alex SUB IN: Pompey, Jaylen | 04:37 | | | SUB IN: Pohlman, Athan |
| SUB OUT: Swearengen, Cam | 04:37 | | | SUB OUT: Nixon, Jayson |
| SUB OUT: Swearengen, cann | 04:37 | | | SUB OUT: Aholt, Lincoln |
| GOOD! FT SHOT by Walls, Lukas | 04:37 | 12-20 | V 8 | FOUL by Moss, Drey (P2T4) |
| GOOD! FT SHOT by Walls, Lukas | 04:18 | 13-20 | V 7 | 1 GGE by Mess, Diey (1211) |
| GOOD. IT SHOT by Walls, Lakas | 04:18 | 10 20 | ٠, | SUB IN: Nixon, Jayson |
| | 04:18 | | | SUB OUT: Moss, Drey |
| | 04:16 | | | TURNOVR by Macintyre, George |
| SUB IN: Lentz, Owen | 04:16 | | | · · · · · · · · · · · · · · · · · · · |
| SUB OUT: Barrett, Markeis | 04:16 | | | |
| | 04:13 | | | FOUL by Nixon, Jayson (P2T5) |
| GOOD! 3 PTR by Walls, Lukas | 03:58 | 16-20 | V 4 | , , , , |
| REBOUND (DEF) by Ingram, Drake | 03:40 | | | MISSED JUMPER by Pohlman, Athan |
| MISSED 3 PTR by Lentz, Owen | 03:30 | | | REBOUND (DEF) by Macintyre, George |
| | 03:16 | | | MISSED LAYUP by Tanner, Tyler |
| | 03:16 | | | REBOUND (OFF) by Tanner, Tyler |
| REBOUND (DEF) by Ingram, Drake | 03:11 | | | MISSED LAYUP by Tanner, Tyler |
| GOOD! 3 PTR by Lentz, Owen | 03:02 | 19-20 | V 1 | • |
| ASSIST by Ingram, Drake | 03:02 | | | |
| | 02:59 | | | TIMEOUT TEAM |
| SUB IN: Barrett, Markeis | 02:59 | | | |
| SUB OUT: Lentz, Owen | 02:59 | | | |
| | 02:43 | | | SUB IN: Aholt, Lincoln |
| | 02:43 | | | SUB OUT: Macintyre, George |
| | 02:41 | 19-22 | V 3 | GOOD! LAYUP by Tanner, Tyler [PNT] |
| FOUL by Pompey, Jaylen (P1T3) | 02:32 | | | |
| TURNOVR by Pompey, Jaylen | 02:32 | | | |
| SUB IN: Young, Shavar | 02:32 | | | SUB IN: Macintyre, George |
| SUB OUT: Pompey, Jaylen | 02:32 | | | SUB OUT: Aholt, Lincoln |
| | 02:13 | | | TURNOVR by Rasmussen, Alec |
| SUB IN: Lentz, Owen | 02:13 | | | |
| SUB OUT: Barrett, Markeis | 02:13 | | | |
| MISSED JUMPER by Walls, Lukas | 01:57 | | | |
| | | | | |

Brentwood Academy vs Knoxville Webb 03/03/23 5 PM CT at Cookeville, Tenn. - Eblen Center 2nd PERIOD Play-by-Play (Page 2)

| HOME TEAM: Knoxville Webb | Time | Score | Margin | VISITORS: Brentwood Academy |
|--------------------------------|-------|-------|--------|------------------------------------|
| REBOUND (OFF) by Young, Shavar | 01:57 | | | |
| MISSED JUMPER by Young, Shavar | 01:49 | | | REBOUND (DEF) by Macintyre, George |
| REBOUND (DEF) by Young, Shavar | 01:19 | | | MISSED 3 PTR by Pohlman, Athan |
| | 00:16 | | | FOUL by Nixon, Jayson (P3T6) |
| SUB IN: Pompey, Jaylen | 00:16 | | | |
| SUB OUT: Young, Shavar | 00:16 | | | |
| MISSED FT SHOT by Lentz, Owen | 00:02 | | | FOUL by Pohlman, Athan (P1T7) |
| REBOUND (OFF) by (DEADBALL) | 00:02 | | | |
| GOOD! FT SHOT by Lentz, Owen | 00:02 | 20-22 | V 2 | |
| SUB IN: Young, Shavar | 00:02 | | | SUB IN: Aholt, Lincoln |
| SUB IN: Swearengen, Cam | 00:02 | | | SUB OUT: Nixon, Jayson |
| SUB IN: Barrett, Markeis | 00:02 | | | |
| SUB OUT: Lentz, Owen | 00:02 | | | |
| SUB OUT: Pompey, Jaylen | 00:02 | | | |
| SUB OUT: Walls, Lukas | 00:02 | | | |

Brentwood Academy 22, Knoxville Webb 20

| | In | Off | 2nd | Fast | | |
|-------------------|-------|-----|--------|-------|-------|-------------------------|
| 2nd period-only | Paint | T/O | Chance | Break | Bench | |
| Brentwood Academy | 6 | 0 | 5 | 0 | 0 | Score tied - 0 times. |
| Knoxville Webb | 6 | 8 | 0 | 2 | 7 | Lead changed - 0 times. |

Brentwood Academy vs Knoxville Webb 03/03/23 5 PM CT at Cookeville, Tenn. - Eblen Center 3rd PERIOD Play-by-Play (Page 1)

| HOME TEAM. Knoxville Webb Time Score Margin VISITORS: Brentwood Academy REBOUND (CPF) by Walls. Likas O7.49 MISSED LAYUP by Young. Shaver O6.41 MISSED LAYUP by Moss, Drey REBOUND (DEF) by Magnityre, George O6.20 O7.00 O7. | LIONE TEAM, Know tille Make | Times | Caana | Manain | VICITORS: Property and Anadamay |
|--|-------------------------------------|-------|-------|--------|---|
| MISSED LAYUP by Young, Shavar Oc. 41 | HOME TEAM: Knoxville Webb | Time | Score | Margin | |
| 06 - 33 | | | | | |
| 06-33 06-22 20-25 V 5 5 5 5 5 5 5 5 5 | MISSED LAYUP by Young, Snavar | | | | |
| Obc. 22 Obc. 22 Obc. 22 Obc. 23 Obc. 24 Obc. 24 Obc. 24 Obc. 25 Obc. | | | | | |
| MISSED FT SHOT by Tolsma, John 06-10 FOUL by Macintyre, George (P2T1) | | | | | |
| MISSED FT SHOT by Tolsma, John | | | 20-25 | V 5 | |
| REBOUND (OFF) by (DEADBALL) GOODI FT SIGNT by Tolsma, John GOODI GOODI JUMPER by Ingram, Drake [PNT] GOODI JUMPER by Pompey, Jaylen GOODI JUMPER by Jaylen GOODI JUMPER by Jaylen GOODI JUMPER by Jaylen GOODI JUMPER by Macintyre, George [FB/P] GOODI JUMPER by Macintyre, George REBOUND (OFF) by Pohlman, Althan GOODI AND GOODI LAVUP by Tanner, Tyler [FB/PNT] GOODI JUMPER by Macintyre, George REBOUND (OFF) by Pohlman, Althan GOODI LAYUP by Song, Shavar GOODI LAYUP by Young, Shavar GOODI LAYUP by Woung, Shavar GOODI | | 06:22 | | | |
| GOODI FT SHOT by Tolsma, John | MISSED FT SHOT by Tolsma, John | 06:10 | | | FOUL by Macintyre, George (P2T1) |
| GOODI FT SHOT by Tolsma, John | REBOUND (OFF) by (DEADBALL) | 06:10 | | | |
| SUB IN Leeth, Alex Sub In Sub I | | 06:10 | 21-25 | V 4 | |
| SUB CUT: Tolsma, John | | | | | |
| 06:03 | | 06:10 | | | |
| TURNOVR by Pompey, Jaylen | oob corr rolling com | | | | TURNOVR by Abolt Lincoln |
| Size 12-28 | TURNOVR by Pompey Jaylen | | | | Total Vit by Tallott, Elitooni |
| OSCIPTION OSCI | Tokkiovik by Formpey, Jaylen | | 21 20 | \/ 7 | COODL 3 PTP by Macintura, George |
| GOODI JUMPER by Ingram, Drake (PNT) | | | 21-20 | V / | |
| FOUL by Ingram, Drake (P1T1) 505.06 SUB IN : Barrett, Markeis 505.06 SUB OUT: Nixon, Jayson 04:50 04:40 04:50 04:40 04:50 04:40 04:50 04:40 04:50 04:40 04:50 04:40 04:50 04:40 04:50 04:40 04:50 04:40 04:5 | COOD HIMDED by Increase Droke [DNT] | | 22.20 | \ | ASSIST by Tarifler, Tyler |
| SUB N: Barreit, Markels | | | 23-28 | V 5 | |
| SUB OUT: Young, Shavar | | | | | |
| MISSED JUMPER by Pompey, Jaylen MISSED LAYUP by Macintyre, George [FB/P] MISSED JUMPER by Macintyre, George [FB/P] ASSIST by Macintyre, George [FB/P] ASSIST by Macintyre, George [FB/P] MISSED JUMPER | | | | | |
| MISSED JUMPER by Pompey, Jaylen 04:34 | SUB OUT: Young, Shavar | | | | |
| 04:32 | | 04:50 | 23-31 | V 8 | |
| MISSED LAYUP by Pompey, Jaylen 04:26 | MISSED JUMPER by Pompey, Jaylen | 04:34 | | | BLOCK by Moss, Drey |
| MISSED LAYUP by Pompey, Jaylen 04:12 REBOUND (DEF) by Pohlman, Athan 04:04 23-35 V 12 GOODI JUMPER by Macintyre, George [FB/P] TIMEOUT TEAM 04:02 3-35 V 12 GOODI JUMPER by Macintyre, George [FB/P] SUB IN: Young, Shavar 03:57 SUB OUT: Pompey, Jaylen 03:57 SUB OUT: Leeth, Alex 03:57 TURNOVR by Ingram, Drake 03:55 STEAL by Moss, Drey 03:51 MISSED JUMPER by Macintyre, George REBOUND (OFF) by Aholt, Lincoln MISSED FT SHOT by Aholt, Lincoln MISSED FT SHOT by Aholt, Lincoln MISSED A PIR by Young, Shavar 03:48 REBOUND (OFF) by CheADBALL) 03:48 REBOUND (OFF) by CheADBALL) 03:48 SUB OUT: Aholt, Lincoln SUB IN: Rearmussen, Alec SUB OUT: Aholt, Lincoln REBOUND (DEF) by Pohlman, Athan 03:07 26-38 V 12 ASSIST by Walls, Lukas 03:07 26-38 V 12 ASSIST by Walls, Lukas 03:00 26-40 V 14 GOODI LAYUP by Rasmussen, Alec [FB/PNT] MISSED LAYUP by Voung, Shavar 02:40 REBOUND (DEF) by Barrett, Markels 02:32 MISSED A PIR by Tanner, Tyler GOODI LAYUP by Walls, Lukas [FB/PNT] 02:27 28-40 V 12 ASSIST by Walls, Lukas [FB/PNT] 02:27 28-40 V 12 GOODI LAYUP by Walls, Lukas [FB/PNT] 02:27 28-40 V 12 ASSIST by Walls, Lukas [FB/PNT] 02 | | 04:32 | | | REBOUND (DEF) by Aholt, Lincoln |
| MISSED LAYUP by Pompey, Jaylen 04:12 REBOUND (DEF) by Pohlman, Athan 04:04 23-35 V 12 GOODI JUMPER by Macintyre, George [FB/P] TIMEOUT TEAM 04:02 3-35 V 12 GOODI JUMPER by Macintyre, George [FB/P] SUB IN: Young, Shavar 03:57 SUB OUT: Pompey, Jaylen 03:57 SUB OUT: Leeth, Alex 03:57 TURNOVR by Ingram, Drake 03:55 STEAL by Moss, Drey 03:51 MISSED JUMPER by Macintyre, George REBOUND (OFF) by Aholt, Lincoln MISSED FT SHOT by Aholt, Lincoln MISSED FT SHOT by Aholt, Lincoln MISSED A PIR by Young, Shavar 03:48 REBOUND (OFF) by CheADBALL) 03:48 REBOUND (OFF) by CheADBALL) 03:48 SUB OUT: Aholt, Lincoln SUB IN: Rearmussen, Alec SUB OUT: Aholt, Lincoln REBOUND (DEF) by Pohlman, Athan 03:07 26-38 V 12 ASSIST by Walls, Lukas 03:07 26-38 V 12 ASSIST by Walls, Lukas 03:00 26-40 V 14 GOODI LAYUP by Rasmussen, Alec [FB/PNT] MISSED LAYUP by Voung, Shavar 02:40 REBOUND (DEF) by Barrett, Markels 02:32 MISSED A PIR by Tanner, Tyler GOODI LAYUP by Walls, Lukas [FB/PNT] 02:27 28-40 V 12 ASSIST by Walls, Lukas [FB/PNT] 02:27 28-40 V 12 GOODI LAYUP by Walls, Lukas [FB/PNT] 02:27 28-40 V 12 ASSIST by Walls, Lukas [FB/PNT] 02 | | 04:26 | 23-33 | V 10 | GOOD! LAYUP by Tanner, Tyler [FB/PNT] |
| O4:04 23-35 V 12 GOODI JUMPER by Macintyre, George [FB/P | MISSED LAYUP by Pompey, Jaylen | | | | |
| TIMEOUT TEAM | | | 23-35 | V 12 | · , , |
| SUB IN : Shipley, Lane O3: 57 | TIMEOUT TEAM | | 20 00 | V 12 | COOD. Sown Err by Maonity of Cooligo [1 B/1 |
| SUB IN : Young, Shavar O3:57 | | | | | |
| SUB OUT: Pompey, Jaylen O3:57 | , , | | | | |
| SUB OUT: Leeth, Alex | * | | | | |
| TURNOVR by Ingram, Drake 03:55 03:54 03:51 MISSED JUMPER by Macintyre, George REBOUND (OFF) by Aholt, Lincoln MISSED FY SHOT by Aholt, Lincoln MISSED TS HOT by Aholt, Lincoln REBOUND (OFF) by (DEADBALL) 03:48 REBOUND (OFF) by (DEADBALL) 03:48 REBOUND (OFF) by (DEADBALL) 03:48 SUB IN: Resmussen, Alec SUB UT: Aholt, Lincoln REBOUND (DEF) by Pohlman, Athan 03:48 SUB OUT: Aholt, Lincoln REBOUND (DEF) by Pohlman, Athan 03:17 23-38 V 15 GOOD! 3 PTR by Ingram, Drake 03:07 03:00 03:07 03:00 03:00 03:00 03:00 03:00 03:00 03:00 03:00 03:00 03:00 03:00 03:00 03:00 03:00 03:00 04:00 03:0 | | | | | |
| 03:54 STEAL by Moss, Drey | | | | | |
| FOUL by Lentz, Owen (P1T2) | TURNOVR by Ingram, Drake | | | | |
| FOUL by Lentz, Owen (P1T2) 03:48 FOUL by Lentz, Owen (P1T2) 03:48 03:47 03:49 03:48 03:49 03:49 03:40 03:48 03:40 03 | | | | | |
| FOUL by Lentz, Owen (P1T2) 03:48 03:48 03:48 23-36 03:48 23-36 03:48 03:49 03:48 03:49 03:49 03:40 03:48 03:48 03:48 03:48 03:48 03:48 03:48 03:48 03:49 03:49 03:49 03:40 03:48 03:48 03:48 03:48 03:48 03:48 03:48 03:49 03 | | | | | |
| 03:48 | | 03:51 | | | |
| 03:48 23-36 V 13 GOOD! FT SHOT by Aholt, Lincoln | FOUL by Lentz, Owen (P1T2) | 03:48 | | | |
| MISSED 3 PTR by Young, Shavar O3: 48 SUB IN : Rasmussen, Alec | | 03:48 | | | REBOUND (OFF) by (DEADBALL) |
| MISSED 3 PTR by Young, Shavar 03: 48 03: 35 03: 17 23-38 V 15 GOOD! LAYUP by Tanner, Tyler [PNT] GOOD! 3 PTR by Ingram, Drake ASSIST by Walls, Lukas 03: 07 ASSIST by Walls, Lukas 03: 00 MISSED LAYUP by Young, Shavar 02: 40 MISSED LAYUP by Young, Shavar REBOUND (DEF) by Barrett, Markeis 02: 32 GOOD! LAYUP by Rasmussen, Alec [FB/PNT] ASSIST by Walls, Lukas [FB/PNT] ASSIST by Walls, Lukas [FB/PNT] ASSIST by Young, Shavar FOUL by Lentz, Owen (P2T3) D2: 10 SUB IN: Leeth, Alex SUB IN: Pompey, Jaylen SUB IN: Swearengen, Cam D2: 10 SUB OUT: Walls, Lukas O2: 10 SUB IN: Swearengen, Cam O2: 10 SUB OUT: Walls, Lukas O2: 10 SUB OUT: Walls, Lukas O2: 10 SUB OUT: Walls, Lukas O2: 10 SUB IN: Nixon, Jayson O1: 44 SUB IN: Nixon, Jayson O1: 44 SUB OUT: Macintyre, George | | 03:48 | 23-36 | V 13 | GOOD! FT SHOT by Aholt, Lincoln |
| MISSED 3 PTR by Young, Shavar 03:35 03:17 23-38 V 15 GOOD! LAYUP by Tanner, Tyler [PNT] GOOD! 3 PTR by Ingram, Drake ASSIST by Walls, Lukas 03:07 ASSIST by Walls, Lukas 03:00 MISSED LAYUP by Young, Shavar 02:40 REBOUND (DEF) by Rasmussen, Alec [FB/PNT] ASSIST by Macintyre, George REBOUND (DEF) by Rasmussen, Alec MISSED 3 PTR by Tanner, Tyler GOOD! LAYUP by Walls, Lukas [FB/PNT] ASSIST by Macintyre, George REBOUND (DEF) by Rasmussen, Alec MISSED 3 PTR by Tanner, Tyler GOOD! LAYUP by Walls, Lukas [FB/PNT] ASSIST by Young, Shavar FOUL by Lentz, Owen (P2T3) D2:10 28-41 V 13 GOOD! FT SHOT by Moss, Drey O2:10 SUB IN: Leeth, Alex O2:10 SUB IN: Swearengen, Cam O2:10 SUB OUT: Young, Shavar O2:10 SUB OUT: Walls, Lukas O2:10 SUB OUT: Walls, Lukas O1:44 FOUL by Tanner, Tyler (P1T2) SUB IN: Nixon, Jayson O1:44 SUB OUT: Macintyre, George | | 03:48 | | | SUB IN: Rasmussen, Alec |
| MISSED 3 PTR by Young, Shavar 03:35 03:17 23-38 V 15 GOOD! LAYUP by Tanner, Tyler [PNT] GOOD! 3 PTR by Ingram, Drake ASSIST by Walls, Lukas 03:07 ASSIST by Walls, Lukas 03:00 MISSED LAYUP by Young, Shavar 02:40 REBOUND (DEF) by Rasmussen, Alec [FB/PNT] ASSIST by Macintyre, George REBOUND (DEF) by Rasmussen, Alec MISSED 3 PTR by Tanner, Tyler GOOD! LAYUP by Walls, Lukas [FB/PNT] ASSIST by Macintyre, George REBOUND (DEF) by Rasmussen, Alec MISSED 3 PTR by Tanner, Tyler GOOD! LAYUP by Walls, Lukas [FB/PNT] ASSIST by Young, Shavar FOUL by Lentz, Owen (P2T3) D2:10 28-41 V 13 GOOD! FT SHOT by Moss, Drey O2:10 SUB IN: Leeth, Alex O2:10 SUB IN: Swearengen, Cam O2:10 SUB OUT: Young, Shavar O2:10 SUB OUT: Walls, Lukas O2:10 SUB OUT: Walls, Lukas O1:44 FOUL by Tanner, Tyler (P1T2) SUB IN: Nixon, Jayson O1:44 SUB OUT: Macintyre, George | | 03:48 | | | SUB OUT: Aholt, Lincoln |
| O3:17 23-38 V 15 GOOD! LAYUP by Tanner, Tyler [PNT] | MISSED 3 PTR by Young, Shavar | | | | REBOUND (DEF) by Pohlman, Athan |
| GOOD! 3 PTR by Ingram, Drake ASSIST by Walls, Lukas 03:07 03:00 26-40 V 14 GOOD! LAYUP by Rasmussen, Alec [FB/PNT] ASSIST by Macintyre, George MISSED LAYUP by Young, Shavar REBOUND (DEF) by Barrett, Markeis 02:32 GOOD! LAYUP by Walls, Lukas [FB/PNT] ASSIST by Young, Shavar GOOD! LAYUP by Walls, Lukas [FB/PNT] ASSIST by Young, Shavar FOUL by Lentz, Owen (P2T3) 02:10 28-41 V 13 GOOD! FT SHOT by Moss, Drey GOOD! FT SHOT by Moss, Drey Usualls, Lukas Usuall | 3, 1 | | 23-38 | V 15 | , , , |
| ASSIST by Walls, Lukas 03:00 03:00 03:00 03:00 03:00 ASSIST by Macintyre, George MISSED LAYUP by Young, Shavar REBOUND (DEF) by Barrett, Markeis 02:32 GOOD! LAYUP by Walls, Lukas [FB/PNT] ASSIST by Macintyre, George REBOUND (DEF) by Rasmussen, Alec MISSED 3 PTR by Tanner, Tyler MISSED 3 PTR by Tanner, Tyler MISSED 3 PTR by Tanner, Tyler 600P: LAYUP by Walls, Lukas [FB/PNT] ASSIST by Young, Shavar C2:27 FOUL by Lentz, Owen (P2T3) 02:10 02: | GOODL 3 PTR by Ingram Drake | | | | 2002 (21 to 2) (a.m.e. / 1) (e. [. 11] |
| MISSED LAYUP by Young, Shavar O2:40 REBOUND (DEF) by Barrett, Markeis O2:32 REBOUND (DEF) by Barrett, Markeis O2:32 REBOUND (DEF) by Walls, Lukas [FB/PNT] ASSIST by Young, Shavar O2:27 FOUL by Lentz, Owen (P2T3) O2:10 SUB IN: Leeth, Alex SUB IN: Pompey, Jaylen SUB OUT: Young, Shavar SUB OUT: Walls, Lukas O2:10 SUB OUT: Walls, Lukas O2:10 SUB OUT: Walls, Lukas O2:10 SUB IN: Swearengen, Cam SUB OUT: Walls, Lukas O2:10 SUB OUT: Macintyre, George | | | 20 00 | V 12 | |
| MISSED LAYUP by Young, Shavar MISSED LAYUP by Young, Shavar REBOUND (DEF) by Barrett, Markeis O2: 32 GOOD! LAYUP by Walls, Lukas [FB/PNT] ASSIST by Young, Shavar FOUL by Lentz, Owen (P2T3) O2: 10 O2: 10 SUB IN: Leeth, Alex O2: 10 SUB IN: Pompey, Jaylen SUB IN: Swearengen, Cam SUB OUT: Young, Shavar O2: 10 SUB OUT: Young, Shavar O2: 10 SUB OUT: Walls, Lukas O1: 44 FOUL by Tanner, Tyler REBOUND (DEF) by Rasmussen, Alec MISSED 3 PTR by Tanner, Tyler MISSED 3 PTR by Tanner, | 7.55151 by Walls, Edikas | | 26.40 | \/ 1/ | COODLI AVIID by Pasmusson, Aloc [FR/DNT] |
| MISSED LAYUP by Young, Shavar REBOUND (DEF) by Barrett, Markeis O2:32 GOOD! LAYUP by Walls, Lukas [FB/PNT] ASSIST by Young, Shavar FOUL by Lentz, Owen (P2T3) O2:10 SUB IN: Leeth, Alex SUB IN: Pompey, Jaylen SUB OUT: Young, Shavar SUB OUT: Walls, Lukas O2:10 SUB OUT: Walls, Lukas O2:10 SUB OUT: Walls, Lukas O2:10 SUB IN: Walls, Lukas O2:10 SUB OUT: Walls, Lukas O2:10 SUB IN: SWearengen, Cam SUB OUT: Walls, Lukas O2:10 SUB OUT: Macintyre, George | | | 20-40 | V 14 | |
| REBOUND (DEF) by Barrett, Markeis 02:32 MISSED 3 PTR by Tanner, Tyler GOOD! LAYUP by Walls, Lukas [FB/PNT] 02:27 28-40 V 12 ASSIST by Young, Shavar 02:27 FOUL by Lentz, Owen (P2T3) 02:10 28-41 V 13 GOOD! FT SHOT by Moss, Drey SUB IN : Leeth, Alex 02:10 28-42 V 14 GOOD! FT SHOT by Moss, Drey SUB IN : Pompey, Jaylen 02:10 SUB OUT: Young, Shavar 02:10 SUB OUT: Barrett, Markeis 02:10 SUB OUT: Walls, Lukas 02:10 SUB OUT: Walls, Lukas 01:44 FOUL by Tanner, Tyler (P1T2) O1:44 SUB IN : Nixon, Jayson O1:44 SUB OUT: Macintyre, George | MISSED I AVIID by Vouna Charles | | | | |
| GOOD! LAYUP by Walls, Lukas [FB/PNT] | | | | | |
| ASSIST by Young, Shavar FOUL by Lentz, Owen (P2T3) 02:10 28-41 V 13 GOOD! FT SHOT by Moss, Drey 02:10 28-42 V 14 GOOD! FT SHOT by Moss, Drey 02:10 SUB IN: Leeth, Alex 02:10 SUB IN: Pompey, Jaylen SUB IN: Swearengen, Cam 02:10 SUB OUT: Young, Shavar 02:10 SUB OUT: Walls, Lukas 02:10 SUB OUT: Walls, Lukas 01:44 FOUL by Tanner, Tyler (P1T2) 01:44 SUB OUT: Macintyre, George | | | 00.40 | 1/ 10 | MISSED 3 PIR by Tanner, Tyler |
| FOUL by Lentz, Owen (P2T3) 02:10 28-41 V 13 GOOD! FT SHOT by Moss, Drey 02:10 28-42 V 14 GOOD! FT SHOT by Moss, Drey SUB IN : Leeth, Alex 02:10 SUB IN : Pompey, Jaylen 02:10 SUB IN : Swearengen, Cam 02:10 SUB OUT: Young, Shavar 02:10 SUB OUT: Walls, Lukas 02:10 SUB OUT: Walls, Lukas 01:44 FOUL by Tanner, Tyler (P1T2) 01:44 SUB OUT: Macintyre, George | | | 28-40 | V 12 | |
| SUB IN : Leeth, Alex 02:10 28-42 V 14 GOOD! FT SHOT by Moss, Drey SUB IN : Leeth, Alex 02:10 SUB IN : Swearengen, Cam 02:10 SUB IN : Swearengen, Cam 02:10 SUB OUT: Young, Shavar 02:10 SUB OUT: Barrett, Markeis 02:10 SUB OUT: Walls, Lukas FOUL by Tanner, Tyler (P1T2) SUB OUT: Walls, Lukas 01:44 SUB IN : Nixon, Jayson 01:44 SUB OUT: Macintyre, George | | | | | |
| SUB IN : Leeth, Alex 02: 10 SUB IN : Pompey, Jaylen 02: 10 SUB IN : Swearengen, Cam 02: 10 SUB OUT: Young, Shavar 02: 10 SUB OUT: Barrett, Markeis 02: 10 SUB OUT: Walls, Lukas 02: 10 FOUL by Tanner, Tyler (P1T2) 01: 44 SUB IN : Nixon, Jayson 01: 44 SUB OUT: Macintyre, George | FOUL by Lentz, Owen (P2T3) | 02:10 | | | |
| SUB IN : Pompey, Jaylen 02:10 SUB IN : Swearengen, Cam 02:10 SUB OUT: Young, Shavar 02:10 SUB OUT: Barrett, Markeis 02:10 SUB OUT: Walls, Lukas 02:10 FOUL by Tanner, Tyler (P1T2) 01:44 SUB IN : Nixon, Jayson 01:44 SUB OUT: Macintyre, George | | 02:10 | 28-42 | V 14 | GOOD! FT SHOT by Moss, Drey |
| SUB IN : Pompey, Jaylen 02:10 SUB IN : Swearengen, Cam 02:10 SUB OUT: Young, Shavar 02:10 SUB OUT: Barrett, Markeis 02:10 SUB OUT: Walls, Lukas 02:10 FOUL by Tanner, Tyler (P1T2) 01:44 SUB IN : Nixon, Jayson 01:44 SUB OUT: Macintyre, George | SUB IN: Leeth, Alex | 02:10 | | | |
| SUB IN : Swearengen, Cam 02:10 SUB OUT: Young, Shavar 02:10 SUB OUT: Barrett, Markeis 02:10 SUB OUT: Walls, Lukas 02:10 FOUL by Tanner, Tyler (P1T2) 01:44 SUB IN : Nixon, Jayson 01:44 SUB OUT: Macintyre, George | | | | | |
| SUB OUT: Young, Shavar 02:10 SUB OUT: Barrett, Markeis 02:10 SUB OUT: Walls, Lukas 02:10 FOUL by Tanner, Tyler (P1T2) 01:44 SUB IN: Nixon, Jayson 01:44 SUB OUT: Macintyre, George | | | | | |
| SUB OUT: Barrett, Markeis O2: 10 SUB OUT: Walls, Lukas O1: 44 FOUL by Tanner, Tyler (P1T2) O1: 44 SUB IN: Nixon, Jayson O1: 44 SUB OUT: Macintyre, George | - | | | | |
| SUB OUT: Walls, Lukas 01:44 FOUL by Tanner, Tyler (P1T2) 01:44 SUB IN: Nixon, Jayson 01:44 SUB OUT: Macintyre, George | _ | | | | |
| 01:44 FOUL by Tanner, Tyler (P1T2) 01:44 SUB IN : Nixon, Jayson 01:44 SUB OUT: Macintyre, George | | | | | |
| 01: 44 SUB IN : Nixon, Jayson 01: 44 SUB OUT: Macintyre, George | JUD OUT. Walls, Lunas | | | | FOLL by Tappor Tylor (D1T2) |
| 01:44 SUB OUT: Macintyre, George | | | | | |
| | | | | | |
| TURNOVR by Swearengen, Cam 01:38 | THENOVEL | | | | SUB OUT: Macintyre, George |
| | TUKNUVK by Swearengen, Cam | 01:38 | | | |

Brentwood Academy vs Knoxville Webb 03/03/23 5 PM CT at Cookeville, Tenn. - Eblen Center 3rd PERIOD Play-by-Play (Page 2)

| HOME TEAM: Knoxville Webb | Time | Score | Margin | VISITORS: Brentwood Academy |
|-------------------------------------|-------|-------|--------|-------------------------------------|
| REBOUND (DEF) by Swearengen, Cam | 01:22 | | | MISSED 3 PTR by Nixon, Jayson |
| GOOD! 3 PTR by Swearengen, Cam | 01:07 | 31-42 | V 11 | |
| ASSIST by Pompey, Jaylen | 01:07 | | | |
| REBOUND (DEF) by Swearengen, Cam | 00:33 | | | MISSED 3 PTR by Rasmussen, Alec |
| TURNOVR by Swearengen, Cam | 00:29 | | | - |
| | 00:28 | | | STEAL by Tanner, Tyler |
| REBOUND (DEF) by Swearengen, Cam | 00:26 | | | MISSED LAYUP by Tanner, Tyler |
| TURNOVR by Swearengen, Cam | 00:22 | | | |
| | 00:21 | | | STEAL by Moss, Drey |
| | 00:21 | 31-44 | V 13 | GOOD! LAYUP by Moss, Drey [FB/PNT] |
| FOUL by Pompey, Jaylen (P2T4) | 00:21 | | | MISSED FT SHOT by Moss, Drey |
| REBOUND (DEF) by Walls, Lukas | 00:21 | | | |
| SUB IN: Walls, Lukas | 00:21 | | | |
| SUB OUT: Swearengen, Cam | 00:21 | | | |
| GOOD! LAYUP by Pompey, Jaylen [PNT] | 00:09 | 33-44 | V 11 | |
| | 00:01 | 33-46 | V 13 | GOOD! LAYUP by Pohlman, Athan [PNT] |

Brentwood Academy 46, Knoxville Webb 33

| | In | Off | 2nd | Fast | | |
|-------------------|-------|-----|--------|-------|-------|-------------------------|
| 3rd period-only | Paint | T/O | Chance | Break | Bench | |
| Brentwood Academy | 12 | 6 | 4 | 8 | 4 | Score tied - 0 times. |
| Knoxville Webb | 6 | 0 | 0 | 2 | 3 | Lead changed - 0 times. |

Brentwood Academy vs Knoxville Webb 03/03/23 5 PM CT at Cookeville, Tenn. - Eblen Center 4th PERIOD Play-by-Play (Page 1)

| HOME TEAM: Knoxville Webb | Time | Score | Margin | VISITORS: Brentwood Academy |
|---|----------------|--------|--------|---|
| SUB IN: Lentz, Owen | 08:00 | | | |
| SUB IN: Leeth, Alex | 08:00 | | | |
| SUB OUT: Tolsma, John | 08:00 | | | |
| SUB OUT: Young, Shavar | 08:00 | | | |
| MISSED 3 PTR by Pompey, Jaylen | 07:57 | _ | | REBOUND (DEF) by (TEAM) |
| | 07:41 | 33-48 | V 15 | GOOD! LAYUP by Moss, Drey [FB/PNT] |
| 50.00 | 07:41 | | | ASSIST by Macintyre, George |
| FOUL by Ingram, Drake (P2T5) | 07:41 | 33-49 | V 16 | GOOD! FT SHOT by Moss, Drey |
| SUB IN: Young, Shavar | 07:41 | | | SUB IN: Pohlman, Athan |
| SUB OUT: Leeth, Alex | 07:41 | 07.40 | 1/ 40 | SUB OUT: Aholt, Lincoln |
| GOOD! 3 PTR by Walls, Lukas | 07:19 | 36-49 | V 13 | MICCED I AVIID In Mariety was Consum |
| REBOUND (DEF) by Pompey, Jaylen | 06:53 | 27.40 | V/ 10 | MISSED LAYUP by Macintyre, George |
| GOOD! FT SHOT by Pompey, Jaylen | 06:48 | 37-49 | V 12 | FOUL by Tanner, Tyler (P2T3) |
| GOOD! FT SHOT by Pompey, Jaylen | 06:48 | 38-49 | V 11 | CHD IN ALL II II |
| SUB IN: Leeth, Alex | 06:48 | | | SUB IN: Aholt, Lincoln |
| SUB IN: Barrett, Markeis | 06:48 | | | SUB OUT: Pohlman, Athan |
| SUB OUT: Ingram, Drake | 06:48 06:48 | | | |
| SUB OUT: Lentz, Owen | 06:48 | 38-52 | V 14 | GOOD! 3 PTR by Macintyre, George |
| | 06:34 | 50-52 | v 14 | ASSIST by Nixon, Jayson |
| MISSED LAYUP by Pompey, Jaylen | 06:34 | | | REBOUND (DEF) by Macintyre, George |
| Wildeld Extrol by Fortipey, Jaylett | 06:02 | | | MISSED 3 PTR by Macintyre, George |
| | 06:02 | | | REBOUND (OFF) by Aholt, Lincoln |
| | 06:00 | 38-54 | V 16 | GOOD! LAYUP by Aholt, Lincoln [PNT] |
| TURNOVR by Pompey, Jaylen | 05:42 | 00 0 1 | • 10 | COOD. Extrol by fullott, Embourt [Fixe] |
| | 05:41 | | | STEAL by Tanner, Tyler |
| REBOUND (DEF) by Walls, Lukas | 05:37 | | | MISSED LAYUP by Macintyre, George |
| MISSED LAYUP by Walls, Lukas | 05:31 | | | REBOUND (DEF) by Aholt, Lincoln |
| , , , , , , , , , , , , , , , , , , , | 05:19 | 38-56 | V 18 | GOOD! LAYUP by Tanner, Tyler [PNT] |
| GOOD! 3 PTR by Leeth, Alex | 05:01 | 41-56 | V 15 | , , , , , , , , , , , , , , , , , , , |
| ASSIST by Pompey, Jaylen | 05:01 | | | |
| TIMEOUT 30sec | 04:57 | | | |
| SUB IN: Ingram, Drake | 04:57 | | | |
| SUB OUT: Pompey, Jaylen | 04:57 | | | |
| FOUL by Pompey, Jaylen (P3T6) | 04:54 | | | |
| | 04:54 | | | SUB IN: Pohlman, Athan |
| | 04:54 | | | SUB OUT: Macintyre, George |
| | 04:44 | | | MISSED LAYUP by Aholt, Lincoln |
| | 04:44 | | | REBOUND (OFF) by Aholt, Lincoln |
| | 04:37 | | | TURNOVR by Pohlman, Athan |
| SUB IN: Pompey, Jaylen | 04:37 | | | |
| SUB IN: Lentz, Owen | 04:37 | | | |
| SUB OUT: Barrett, Markeis | 04:37 | | | |
| SUB OUT: Young, Shavar | 04:37 | 40 = 1 | 14.40 | |
| GOOD! JUMPER by Lentz, Owen [PNT] | 04:14 | 43-56 | V 13 | TIMEOUT TEAM |
| | 03:45 | | | TIMEOUT TEAM |
| SUB IN: Barrett, Markeis | 03:45 | | | SUB IN: Macintyre, George |
| SUB IN: Young, Shavar | 03:45 | | | SUB OUT: Pohlman, Athan |
| SUB OUT: Pompey, Jaylen | 03:45 | | | |
| SUB OUT: Lentz, Owen | 03:45 | | | TUDNOVD by Tapper Tides |
| CHR IN . Democr. loider | 03:38 | | | TURNOVR by Tanner, Tyler |
| SUB IN : Pompey, Jaylen | 03:38 | | | |
| SUB IN : Lentz, Owen | 03:38 | | | |
| SUB OUT: Barrett, Markeis | 03:38 | | | |
| SUB OUT: Young, Shavar | 03:38 03:29 | | | DEPOLIND (DEE) by (TEAM) |
| MISSED JUMPER by Pompey, Jaylen REBOUND (DEF) by Ingram, Drake | 03:29 | | | REBOUND (DEF) by (TEAM) MISSED LAYUP by Tanner, Tyler |
| MISSED 3 PTR by Walls, Lukas | 03:24 | | | REBOUND (DEF) by Aholt, Lincoln |
| WITOSED SETTE BY Walls, LUKAS | 03:03 | 43-58 | V 15 | GOOD! LAYUP by Nixon, Jayson [PNT] |
| | 02:51 | 43-30 | V IO | ASSIST by Macintyre, George |
| | UZ:51 | | | Assist by Machillyre, George |

Brentwood Academy vs Knoxville Webb 03/03/23 5 PM CT at Cookeville, Tenn. - Eblen Center 4th PERIOD Play-by-Play (Page 2)

| HOME TEAM: Knoxville Webb | Time | Score | Margin | VISITORS: Brentwood Academy |
|---|----------------|---------|--------|--|
| FOUL by Lentz, Owen (P3T7) | 02:51 | 43-59 | V 16 | GOOD! FT SHOT by Nixon, Jayson |
| MISSED 3 PTR by Ingram, Drake | 02:41 | | | REBOUND (DEF) by Aholt, Lincoln |
| | 02:26 | 43-61 | V 18 | GOOD! LAYUP by Moss, Drey [FB/PNT] |
| | 02:26 | | | ASSIST by Macintyre, George |
| GOOD! 3 PTR by Lentz, Owen | 02:20 | 46-61 | V 15 | |
| ASSIST by Pompey, Jaylen | 02:20 | | | |
| TIMEOUT TEAM | 02:18 | | | |
| SUB IN: Barrett, Markeis | 02:18 | | | SUB IN: Pohlman, Athan |
| SUB IN: Young, Shavar | 02:18 | | | SUB OUT: Aholt, Lincoln |
| SUB OUT: Leeth, Alex | 02:18 | | | |
| SUB OUT: Lentz, Owen | 02:18 | | | |
| FOUL by Ingram, Drake (P3T8) | 02:17 | | | MISSED FT SHOT by Pohlman, Athan |
| REBOUND (DEF) by Walls, Lukas | 02:17 | | | |
| SUB IN: Leeth, Alex | 02:17 | | | |
| SUB IN: Lentz, Owen | 02:17 | | | |
| SUB OUT: Barrett, Markeis | 02:17 | | | |
| SUB OUT: Young, Shavar | 02:17 | | | |
| TURNOVR by Walls, Lukas | 02:14 | | | |
| SUB IN: Tolsma, John | 01:48 | | | |
| SUB IN: Luton, Wilson | 01:48 | | | |
| SUB IN : Hazelbaker, Brayden | 01:48 | | | |
| SUB IN: Swearengen, Cam | 01:48 | | | |
| SUB IN : Shipley, Lane | 01:48 | | | |
| SUB OUT: Leeth, Alex | 01:48 | | | |
| SUB OUT: Ingram, Drake | 01:48 | | | |
| SUB OUT: Pompey, Jaylen | 01:48 | | | |
| SUB OUT: Lentz, Owen | 01:48 | | | |
| SUB OUT: Walls, Lukas | 01:48 | | | TIMEOUT 20 |
| | 01:24 | | | TIMEOUT 30sec |
| | 01:24 | | | SUB IN: Weber, Hank |
| | 01:24 | | | SUB IN: Clemmer, Drew |
| | 01:24 | | | SUB IN: West, Jack |
| | 01:24 01:24 | | | SUB IN : Buisson, Max |
| | 01:24 | | | SUB IN: Archie, Malik |
| | 01:24 | | | SUB OUT: Nixon, Jayson |
| | 01:24 | | | SUB OUT: Macintyre, George SUB OUT: Moss, Drey |
| | 01:24 | | | SUB OUT: Tanner, Tyler |
| | 01:24 | | | SUB OUT: Pohlman, Athan |
| | 01:24 | | | TURNOVR by Archie, Malik |
| SUB IN: Lentz, Owen | 01:18 | | | Torrivovit by Atemie, Mank |
| SUB OUT: Tolsma, John | 01:18 | | | |
| GOOD! 3 PTR by Lentz, Owen | 01:08 | 49-61 | V 12 | |
| REBOUND (DEF) by Hazelbaker, Brayden | 00:46 | 17 01 | V 12 | MISSED 3 PTR by Clemmer, Drew |
| GOOD! 3 PTR by Lentz, Owen | 00:38 | 52-61 | V 9 | micold of the by clemmer, brow |
| FOUL by Hazelbaker, Brayden (P1T9) | 00:31 | 02 01 | • , | |
| SUB IN: Leeth, Alex | 00:31 | | | |
| SUB OUT: Shipley, Lane | 00:31 | | | |
| oob oon omploy, cano | 00:30 | 52-62 | V 10 | GOOD! FT SHOT by Clemmer, Drew |
| REBOUND (DEF) by Swearengen, Cam | 00:30 | 02 02 | | MISSED FT SHOT by Clemmer, Drew |
| GOOD! LAYUP by Swearengen, Cam [PNT] | 00:24 | 54-62 | V 8 | imeell it ener by eleminer, lien |
| 2 1 2 1 2 2 2 2 2 2 2 2 2 2 2 2 2 2 2 2 | 00:16 | | | TURNOVR by Buisson, Max |
| MISSED LAYUP by Lentz, Owen | 00:09 | | | REBOUND (DEF) by Clemmer, Drew |
| STEAL by Lentz, Owen | 00:05 | | | TURNOVR by Clemmer, Drew |
| GOOD! 3 PTR by Lentz, Owen | 00:02 | 57-62 | V 5 | , |
| ASSIST by Swearengen, Cam | 00:01 | | | |
| <u> </u> | | | | |

Brentwood Academy vs Knoxville Webb 03/03/23 5 PM CT at Cookeville, Tenn. - Eblen Center 4th PERIOD Play-by-Play (Page 3)

HOME TEAM: Knoxville Webb Time Score Margin VISITORS: Brentwood Academy

Brentwood Academy 62, Knoxville Webb 57

| | In | Off | 2nd | Fast | | |
|-------------------|-------|-----|--------|-------|-------|------------------------|
| 4th period-only | Paint | T/O | Chance | Break | Bench | |
| Brentwood Academy | 10 | 0 | 2 | 4 | 1 | Score tied - 0 times. |
| Knoxville Webb | 4 | 8 | 0 | 0 | 19 | Lead changed - 0 times |

Official Basketball Box Score -- Thru 1st Period Brentwood Academy vs Knoxville Webb 03/03/23 5 PM CT at Cookeville, Tenn. - Eblen Center

Brentwood Academy 12 • 29-3

| | | | Total | 3-Ptr | | Reb | oun | ds . | | | | | | | |
|----|-------------------|---|--------|--------|--------|-------|-----|------|----|----|---|----|-----|-----|-----|
| ## | Player | | FG-FGA | FG-FGA | FT-FTA | Off I | Def | Tot | PF | TP | Α | TO | Blk | Stl | Min |
| 01 | Moss, Drey | * | 1-2 | 0-0 | 0-0 | 0 | 0 | 0 | 1 | 2 | 0 | 2 | 1 | 1 | 8 |
| 02 | Nixon, Jayson | * | 0-2 | 0-2 | 0-0 | 0 | 1 | 1 | 0 | 0 | 0 | 1 | 0 | 0 | 8 |
| 04 | Macintyre, George | * | 0-0 | 0-0 | 0-0 | 0 | 1 | 1 | 1 | 0 | 0 | 1 | 0 | 0 | 4 |
| 05 | Tanner, Tyler | * | 4-5 | 1-2 | 1-1 | 0 | 1 | 1 | 0 | 10 | 0 | 0 | 0 | 3 | 8 |
| 20 | Aholt, Lincoln | * | 0-0 | 0-0 | 0-0 | 0 | 2 | 2 | 0 | 0 | 0 | 0 | 0 | 1 | 6 |
| 11 | Pohlman, Athan | | 0-0 | 0-0 | 0-0 | 0 | 1 | 1 | 0 | 0 | 0 | 0 | 0 | 0 | 3 |
| 23 | Rasmussen, Alec | | 0-0 | 0-0 | 0-0 | 0 | 0 | 0 | 0 | 0 | 1 | 0 | 0 | 0 | 1 |
| | Team | | | | | 0 | 0 | 0 | | | | | | | |
| | Totals | | 5-9 | 1-4 | 1-1 | 0 | 6 | 6 | 2 | 12 | 1 | 4 | 1 | 5 | - |

1st - FG %: 5-9 55.6% Game: 5-9 55.6% 3FG %: 1-4 25.0% 1-4 25.0% FT %: 1-1 100.0% 1-1 100.0% Deadball Rebounds 0

Knoxville Webb 4 • 24-8

| | | | Total | 3-Ptr | | Reb | oun | ds . | | | | | | | |
|----|------------------|---|--------|--------|--------|-------|-----|------|----|----|---|----|-----|-----|-----|
| ## | Player | | FG-FGA | FG-FGA | FT-FTA | Off [| Def | Tot | PF | TP | Α | TO | Blk | Stl | Min |
| 01 | Pompey, Jaylen | * | 1-3 | 0-1 | 0-0 | 0 | 0 | 0 | 0 | 2 | Ο | 2 | 0 | 0 | 7 |
| 02 | Walls, Lukas | * | 0-1 | 0-0 | 0-0 | 0 | 1 | 1 | 0 | 0 | 0 | 3 | 0 | 0 | 8 |
| 05 | Young, Shavar | * | 0-3 | 0-1 | 0-0 | 0 | 1 | 1 | 0 | 0 | 0 | 0 | 1 | 0 | 6 |
| 22 | Ingram, Drake | * | 0-0 | 0-0 | 0-0 | 0 | 1 | 1 | 0 | 0 | 0 | 0 | 0 | 0 | 5 |
| 25 | Tolsma, John | * | 0-1 | 0-0 | 0-0 | 0 | 1 | 1 | 0 | 0 | Ο | 0 | 0 | 0 | 5 |
| 00 | Lentz, Owen | | 0-0 | 0-0 | 0-0 | 0 | 0 | 0 | 0 | 0 | 0 | 0 | 0 | 0 | 1 |
| 03 | Swearengen, Cam | | 0-0 | 0-0 | 0-0 | 0 | 0 | 0 | 0 | 0 | 0 | 0 | 0 | 0 | 0+ |
| 10 | Leeth, Alex | | 1-1 | 0-0 | 0-0 | 1 | 0 | 1 | 0 | 2 | 0 | 0 | 0 | 0 | 2 |
| 33 | Barrett, Markeis | | 0-0 | 0-0 | 0-0 | 0 | 0 | 0 | 1 | 0 | 0 | 0 | 0 | 0 | 2 |
| | Team | | | | | 0 | 0 | 0 | | | | | | | |
| | Totals | | 2-9 | 0-2 | 0-0 | 1 | 4 | 5 | 1 | 4 | 0 | 5 | 1 | 0 | - |

1st - FG %: 2-9 22.2% Game: 2-9 22.2% 3FG %: 0-2 0.0% 0-2 0.0% FT %: 0-0 0.0% 0-0 0.0% Deadball Rebounds 0

Officials: Nathan Aaron, Adam Gann, Ken Roser
Technical fouls: Brentwood Academy-None, Knov

Technical fouls: Brentwood Academy-None. Knoxville Webb-None.

Attendance:

| Score by periods | 1st | 2nd | 3rd | 4th | Total |
|-------------------|-----|-----|-----|-----|-------|
| Brentwood Academy | 12 | 0 | 0 | 0 | 12 |
| Knoxville Webb | 4 | 0 | 0 | 0 | 4 |

Off In 2nd Fast **Points** Paint T/O Chance Break Bench BA 2 0 8 4 0 **KWEBB** 2 2 0 2

Last FG - BA 1st-00:22, KWEBB 1st-01:23. Largest lead - BA by 8 1st-00:22, KWEBB None. BA led for 30:48. KWEBB led for 00:00. Game was tied for -6:-48. Score tied - 0 times. Lead changed - 0 times.

Official Basketball Box Score -- Thru 2nd Period Brentwood Academy vs Knoxville Webb 03/03/23 5 PM CT at Cookeville, Tenn. - Eblen Center

Brentwood Academy 22 • 29-3

| | | | Total | 3-Ptr | | Rek | our | ıds | | | | | | | |
|----|-------------------|---|--------|--------|--------|-----|-----|-----|----|----|---|----|-----|-----|-----|
| ## | Player | | FG-FGA | FG-FGA | FT-FTA | Off | Def | Tot | PF | TP | Α | TO | Blk | Stl | Min |
| 01 | Moss, Drey | * | 2-4 | 0-0 | 0-0 | 1 | 0 | 1 | 2 | 4 | 0 | 2 | 1 | 1 | 10 |
| 02 | Nixon, Jayson | * | 0-2 | 0-2 | 0-0 | 0 | 1 | 1 | 3 | 0 | 0 | 1 | 0 | 0 | 15 |
| 04 | Macintyre, George | * | 1-1 | 0-0 | 1-1 | 1 | 4 | 5 | 1 | 3 | 0 | 2 | 0 | 0 | 12 |
| 05 | Tanner, Tyler | * | 6-10 | 2-4 | 1-1 | 1 | 2 | 3 | 0 | 15 | 0 | 1 | 0 | 3 | 16 |
| 20 | Aholt, Lincoln | * | 0-0 | 0-0 | 0-0 | 0 | 2 | 2 | 0 | 0 | 0 | 2 | 0 | 1 | 9 |
| 11 | Pohlman, Athan | | 0-2 | 0-1 | 0-0 | 0 | 1 | 1 | 1 | 0 | 0 | 0 | 0 | 0 | 9 |
| 23 | Rasmussen, Alec | | 0-0 | 0-0 | 0-0 | 0 | Ο | 0 | 0 | 0 | 1 | 1 | 0 | 0 | 6 |
| | Team | | | | | 0 | 0 | 0 | | | | | | | |
| | Totals | | 9-19 | 2-7 | 2-2 | 3 | 10 | 13 | 7 | 22 | 1 | 9 | 1 | 5 | _ |

1st - FG %: 5-9 55.6% 2nd: 4-10 40.0% Game: 9-19 47.4% 3FG %: 1-4 25.0% 33.3% 2-7 1-3 28.6% FT %: 1-1 100.0% 100.0% 2-2 100.0% 1-1

Deadball Rebounds 0

Knoxville Webb 20 • 24-8

| | | | Total | 3-Ptr | | Reb | oun | ds . | | | | | | | |
|----|------------------|---|--------|--------|--------|-------|-----|------|----|----|---|----|-----|-----|-----|
| ## | Player | | FG-FGA | FG-FGA | FT-FTA | Off [| Def | Tot | PF | TP | Α | TO | Blk | Stl | Min |
| 01 | Pompey, Jaylen | * | 2-4 | 0-1 | 0-0 | 0 | О | 0 | 1 | 4 | Ο | 3 | 0 | 0 | 11 |
| 02 | Walls, Lukas | * | 2-4 | 1-1 | 2-2 | 0 | 1 | 1 | 0 | 7 | 0 | 3 | 0 | 0 | 15 |
| 05 | Young, Shavar | * | 0-5 | 0-1 | 0-0 | 1 | 2 | 3 | 0 | 0 | 1 | 0 | 1 | 1 | 12 |
| 22 | Ingram, Drake | * | 0-0 | 0-0 | 0-0 | 0 | 3 | 3 | 0 | 0 | 1 | 0 | 0 | 0 | 13 |
| 25 | Tolsma, John | * | 0-1 | 0-0 | 0-0 | 0 | 1 | 1 | 0 | 0 | 0 | 0 | 0 | 0 | 5 |
| 00 | Lentz, Owen | | 1-2 | 1-2 | 1-2 | 0 | 0 | 0 | 0 | 4 | 0 | 0 | 0 | 0 | 5 |
| 03 | Swearengen, Cam | | 0-1 | 0-0 | 1-2 | 0 | 0 | 0 | 1 | 1 | 0 | 0 | 0 | 1 | 4 |
| 10 | Leeth, Alex | | 1-1 | 0-0 | 0-0 | 1 | 0 | 1 | 0 | 2 | 0 | 0 | 0 | 0 | 7 |
| 33 | Barrett, Markeis | | 1-1 | 0-0 | 0-0 | 0 | 0 | 0 | 1 | 2 | 0 | 0 | 0 | 0 | 5 |
| | Team | | | | | 0 | 0 | 0 | | | | | | | |
| | Totals | | 7-19 | 2-5 | 4-6 | 2 | 7 | 9 | 3 | 20 | 2 | 6 | 1 | 2 | - |

1st - FG %: 2-9 22.2% 5-10 50.0% Game: 7-19 36.8% 3FG %: 0-2 0.0% 2-3 66.7% 2-5 40.0% FT %: 0-0 0.0% 66.7% 4-6 66.7% 4-6

Deadball Rebounds 2

Officials: Nathan Aaron, Adam Gann, Ken Roser Technical fouls: Brentwood Academy-None. Knoxville Webb-None. Attendance:

| Score by periods | 1st | 2nd | 3rd | 4th | Total |
|-------------------|-----|-----|-----|-----|-------|
| Brentwood Academy | 12 | 10 | 0 | 0 | 22 |
| Knoxville Webb | 4 | 16 | 0 | 0 | 20 |

Off In 2nd Fast **Points** Paint T/O Chance Break Bench 14 2 0 BA 4 5 **KWEBB** 10 10 2 2 9

Last FG - BA 2nd-02:41, KWEBB 2nd-03:02. Largest lead - BA by 9 2nd-04:37, KWEBB None. BA led for 30:48. KWEBB led for 00:00. Game was tied for -6:-48. Score tied - 0 times. Lead changed - 0 times.

Official Basketball Box Score -- Thru 3rd Period Brentwood Academy vs Knoxville Webb 03/03/23 5 PM CT at Cookeville, Tenn. - Eblen Center

Brentwood Academy 46 • 29-3

| | | Total | 3-Ptr | | Rek | oun | ıds | | | | | | | |
|----|---------------------|--------|--------|--------|-----|-----|-----|----|----|---|----|-----|-----|-----|
| ## | Player | FG-FGA | FG-FGA | FT-FTA | Off | Def | Tot | PF | TP | Α | TO | Blk | Stl | Min |
| 01 | Moss, Drey * | 3-6 | 0-0 | 2-3 | 1 | 0 | 1 | 2 | 8 | 0 | 2 | 2 | 3 | 18 |
| 02 | Nixon, Jayson * | 1-4 | 1-4 | 0-0 | 0 | 1 | 1 | 3 | 3 | 0 | 1 | 0 | 0 | 20 |
| 04 | Macintyre, George * | 3-5 | 1-1 | 1-1 | 2 | 5 | 7 | 2 | 8 | 1 | 2 | 0 | 0 | 18 |
| 05 | Tanner, Tyler * | 9-15 | 3-6 | 1-1 | 1 | 2 | 3 | 1 | 22 | 1 | 1 | 0 | 4 | 24 |
| 20 | Aholt, Lincoln * | 0-0 | 0-0 | 1-2 | 1 | 3 | 4 | 0 | 1 | 1 | 3 | 0 | 1 | 13 |
| 11 | Pohlman, Athan | 1-3 | 0-1 | 0-0 | 0 | 3 | 3 | 1 | 2 | 0 | 0 | 0 | 0 | 14 |
| 23 | Rasmussen, Alec | 1-2 | 0-1 | 0-0 | 0 | 1 | 1 | 0 | 2 | 1 | 1 | 0 | 0 | 10 |
| | Team | | | | 0 | 0 | 0 | | | | | | | |
| | Totals | 18-35 | 5-13 | 5-7 | 5 | 15 | 20 | 9 | 46 | 4 | 10 | 2 | 8 | - |

| 1st - FG %: | 5-9 | 55.6% | 2nd: | 4-10 | 40.0% | 3rd: | 9-16 | 56.3% | Game: | 18-35 | 51.4% |
|-------------|-----|--------|------|------|--------|------|------|-------|-------|-------|-------|
| 3FG %: | 1-4 | 25.0% | | 1-3 | 33.3% | | 3-6 | 50.0% | | 5-13 | 38.5% |
| FT %: | 1-1 | 100.0% | | 1-1 | 100.0% | | 3-5 | 60.0% | | 5-7 | 71.4% |

Deadball Rebounds 1

Knoxville Webb 33 • 24-8

| | | Total | 3-Ptr | | Reb | oun | ds | | | | | | | |
|----|------------------|--------|--------|--------|-----|-----|-----|----|----|---|----|-----|-----|-----|
| ## | Player | FG-FGA | FG-FGA | FT-FTA | Off | Def | Tot | PF | TP | Α | TO | Blk | Stl | Min |
| 01 | Pompey, Jaylen * | 3-7 | 0-1 | 0-0 | 0 | Ο | 0 | 2 | 6 | 1 | 4 | 0 | 0 | 17 |
| 02 | Walls, Lukas * | 3-5 | 1-1 | 2-2 | 0 | 3 | 3 | 0 | 9 | 1 | 3 | 0 | 0 | 22 |
| 05 | Young, Shavar * | 0-8 | 0-2 | 0-0 | 1 | 2 | 3 | 0 | 0 | 2 | 0 | 1 | 1 | 16 |
| 22 | Ingram, Drake * | 2-2 | 1-1 | 0-0 | 0 | 3 | 3 | 1 | 5 | 1 | 1 | 0 | 0 | 21 |
| 25 | Tolsma, John * | 0-1 | 0-0 | 1-2 | 0 | 1 | 1 | 0 | 1 | 0 | 0 | 0 | 0 | 7 |
| 00 | Lentz, Owen | 1-2 | 1-2 | 1-2 | 0 | 0 | 0 | 2 | 4 | 0 | 0 | 0 | 0 | 5 |
| 03 | Swearengen, Cam | 1-2 | 1-1 | 1-2 | 0 | 3 | 3 | 1 | 4 | 0 | 3 | 0 | 1 | 5 |
| 10 | Leeth, Alex | 1-1 | 0-0 | 0-0 | 1 | 0 | 1 | 0 | 2 | 0 | 0 | 0 | 0 | 11 |
| 11 | Shipley, Lane | 0-0 | 0-0 | 0-0 | 0 | 0 | 0 | 0 | 0 | 0 | 0 | 0 | 0 | 3 |
| 33 | Barrett, Markeis | 1-1 | 0-0 | 0-0 | 0 | 1 | 1 | 1 | 2 | 0 | 0 | 0 | 0 | 8 |
| | Team | | | | 0 | 0 | 0 | | | | | | | |
| | Totals | 12-29 | 4-8 | 5-8 | 2 | 13 | 15 | 7 | 33 | 5 | 11 | 1 | 2 | - |

| 1st - FG %: | 2-9 | 22.2% | 2nd: | 5-10 | 50.0% | 3rd: | 5-10 | 50.0% | Game: | 12-29 | 41.4% |
|-------------|-----|-------|------|------|-------|------|------|-------|-------|-------|-------|
| 3FG %: | 0-2 | 0.0% | | 2-3 | 66.7% | | 2-3 | 66.7% | | 4-8 | 50.0% |
| FT %: | 0-0 | 0.0% | | 4-6 | 66.7% | | 1-2 | 50.0% | | 5-8 | 62.5% |

Deadball Rebounds 3

Officials: Nathan Aaron, Adam Gann, Ken Roser

Technical fouls: Brentwood Academy-None. Knoxville Webb-None.

Attendance:

| Score by periods | 1st | 2nd | 3rd | 4th | Total |
|-------------------|-----|-----|-----|-----|-------|
| Brentwood Academy | 12 | 10 | 24 | 0 | 46 |
| Knoxville Webb | 4 | 16 | 13 | 0 | 33 |

| | In | Off | 2nd | Fast | |
|--------|-------|-----|--------|-------|-------|
| Points | Paint | T/O | Chance | Break | Bench |
| BA | 26 | 10 | 9 | 10 | 4 |
| KWEBB | 16 | 10 | 2 | 4 | 12 |

Last FG - BA 3rd-00:01, KWEBB 3rd-00:09. Largest lead - BA by 15 3rd-03:17, KWEBB None. BA led for 30:48. KWEBB led for 00:00. Game was tied for -6:-48. Score tied - 0 times. Lead changed - 0 times.

Official Basketball Box Score -- Game Totals -- Final Statistics Brentwood Academy vs Briarcrest 03/04/23 6:30 PM CT at Cookeville, Tenn. - Eblen Center

Brentwood Academy 63 • 30-3

| | | | lotai | 3-Ptr | | . Rei | ooun | ias į | | | | | | | 1 |
|-----|---|-------------------------|--------------------------|-------------------------|-------------------------|-------|--------------------|-------|----------------------|------|---------------------|------|-------------------------|-----|---------------------------|
| ## | Player | | FG-FGA | FG-FGA | FT-FTA | Off | Def | Tot | PF | TP | Α | TO | Blk | Stl | Min |
| 01 | Moss, Drey | * | 1-4 | 0-1 | 2-5 | 1 | 0 | 1 | 4 | 4 | 1 | 2 | 0 | 1 | 17 |
| 02 | Nixon, Jayson | * | 7-12 | 5-8 | 0-1 | 0 | 2 | 2 | 2 | 19 | 0 | 2 | 0 | 1 | 32 |
| 04 | Macintyre, George | * | 1-8 | 0-4 | 8-10 | 0 | 10 | 10 | 0 | 10 | 2 | 1 | 2 | 2 | 25 |
| 05 | Tanner, Tyler | * | 8-13 | 0-2 | 6-8 | 1 | 2 | 3 | 4 | 22 | 3 | 2 | 0 | 5 | 32 |
| 20 | Aholt, Lincoln | * | 2-6 | 0-0 | 0-2 | 4 | 2 | 6 | 4 | 4 | 2 | 1 | 0 | 1 | 19 |
| 11 | Pohlman, Athan | | 1-1 | 0-0 | 2-2 | 0 | 2 | 2 | 0 | 4 | 1 | 0 | 0 | 0 | 13 |
| 23 | Rasmussen, Alec | | 0-1 | 0-0 | 0-0 | 0 | 0 | 0 | 1 | 0 | Ο | 0 | 0 | 0 | 19 |
| 24 | Weber, Hank | | 0-0 | 0-0 | 0-0 | 0 | 0 | 0 | 0 | 0 | 0 | 0 | 0 | 0 | 3 |
| | Team | | | | | 2 | 1 | 3 | | | | | | | |
| | Totals | | 20-45 | 5-15 | 18-28 | 8 | 19 | 27 | 15 | 63 | 9 | 8 | 2 | 10 | 160 |
| 1st | - FG %: 5-12 41.7% 3FG %: 1-6 16.7% FT %: 2-4 50.0% | 2nd: 7-13 1-2 1-1 | 53.8% 50.0% 100.0% | 3rd: 5-14 2-4 2-5 | 35.7% 50.0% 40.0% | 4th: | 3-6 1-3 13-1 | 3 | 0.0% 3.3% 2.2% | Game | : 20- 5-1 18- | 15 3 | 44.4% 33.3% 54.3% | R | Deadball Rebounds 4 |

Dohoundo

2 D+r

Briarcrest 52 • 33-3

| | | | Total | 3-Ptr | | Reb | oun | ds | | | | | | | |
|-----|--|------------------------|-------------------------|-------------------------|--------------------------|------|---------------------|-----|----------------------|------|---------------------|------|-------------------------|-----|--------------------------|
| ## | Player | | FG-FGA | FG-FGA | FT-FTA | Off | Def | Tot | PF | TP | Α | TO | Blk | Stl | Min |
| 02 | Nash, Jaye | * | 2-12 | 1-4 | 5-6 | 1 | 3 | 4 | 5 | 10 | 5 | 6 | 1 | 1 | 31 |
| 10 | Altmyer, Whit | * | 2-8 | 1-5 | 3-4 | 0 | 0 | 0 | 1 | 8 | Ο | 1 | 0 | 0 | 22 |
| 13 | Haynes, Cooper | * | 2-9 | 1-2 | 9-10 | 0 | 3 | 3 | 5 | 14 | Ο | 3 | 0 | 1 | 31 |
| 24 | Gazzo, Jacob | * | 1-2 | 0-0 | 4-4 | 2 | 3 | 5 | 4 | 6 | 0 | 2 | 1 | 0 | 25 |
| 30 | Smith, Fred | * | 2-4 | 0-0 | 3-4 | 6 | 9 | 15 | 2 | 7 | 1 | 1 | 0 | 0 | 25 |
| 01 | Walker, Davis | | 0-0 | 0-0 | 0-0 | 0 | 0 | 0 | 1 | 0 | 0 | 0 | 0 | 1 | 3 |
| 03 | Carroll, Max | | 1-1 | 0-0 | 0-1 | 0 | 3 | 3 | 1 | 2 | Ο | 2 | 1 | 0 | 19 |
| 12 | Mancell, Connor | | 0-0 | 0-0 | 0-0 | 0 | 0 | Ο | 0 | 0 | 0 | 0 | 0 | 0 | 1 |
| 21 | Bryan, Braden | | 2-2 | 1-1 | 0-0 | 0 | 0 | Ο | 2 | 5 | Ο | 0 | 0 | 0 | 3 |
| | Team | | | | | 2 | 2 | 4 | | | | | | | |
| | Totals | | 12-38 | 4-12 | 24-29 | 11 | 23 | 34 | 21 | 52 | 6 | 15 | 3 | 3 | 160 |
| 1st | - FG %: 2-7 28.6% 3FG %: 0-3 0.0% FT %: 6-6 100.0% | 2nd: 1-8 1-2 5-6 | 12.5% 50.0% 83.3% | 3rd: 5-11 1-1 3-4 | 45.5% 100.0% 75.0% | 4th: | 4-12 2-6 10-1 | 3 | 3.3% 3.3% 6.9% | Game | : 12- 4-1 24- | 12 3 | 31.6% 33.3% 32.8% | R | Deadball ebounds 1 |

Technical fouls: Brentwood Academy-TEAM. Briarcrest-None.

Attendance:

All Tournament- Coopoer Haynes-Briarcrest, Jayson Nixon-Brentwood Aca, Jaye Nash-Briarcrest, George McIntyre-Brentwood Aca, Fred Smith-Briarcrest, MVP/Tyler Tanner-Brentwood Aca, Lincoln Aholt-Brentwood Aca

| Score by periods | 1st | 2nd | 3rd | 4th | Total | |
|-------------------|-----|-----|-----|-----|-------|--|
| Brentwood Academy | 13 | 16 | 14 | 20 | 63 | |
| Briarcrest | 10 | 8 | 14 | 20 | 52 | |

Off In 2nd Fast **Points** Paint T/O Chance Break Bench BA 24 9 8 0 4 **BRIAR** 7 9 2 7 14

Last FG - BA 4th-00:34, BRIAR 4th-00:09. Largest lead - BA by 13 3rd-01:33, BRIAR None. BA led for 31:19. BRIAR led for 00:00. Game was tied for 00:41. Score tied - 1 time. Lead changed - 0 times.

Brentwood Academy vs Briarcrest 03/04/23 6:30 PM CT at Cookeville, Tenn. - Eblen Center 1st PERIOD Play-by-Play (Page 1)

| HOME TEAM: Briarcrest | Time | Score | | VISITORS: Brentwood Academy |
|---------------------------------------|-------|-------|-----|---------------------------------------|
| TURNOVEL O W. F. I | 07:47 | 0-2 | V 2 | GOOD! LAYUP by Tanner, Tyler [PNT] |
| TURNOVR by Smith, Fred | 07:04 | | | AUGOSED O DED L. M. J. J. |
| REBOUND (DEF) by Nash, Jaye | 06:48 | 4.0 | | MISSED 3 PTR by Macintyre, George |
| GOOD! FT SHOT by Gazzo, Jacob | 06:31 | 1-2 | V 1 | FOUL by Moss, Drey (P1T1) |
| GOOD! FT SHOT by Gazzo, Jacob | 06:31 | 2-2 | T 1 | |
| FOUL by Gazzo, Jacob (P1T1) | 06:03 | 2-3 | V 1 | GOOD! FT SHOT by Macintyre, George |
| TURNOUR ! | 06:03 | 2-4 | V 2 | GOOD! FT SHOT by Macintyre, George |
| TURNOVR by Nash, Jaye | 05:57 | | | |
| | 05:55 | | | STEAL by Tanner, Tyler |
| | 05:51 | | | MISSED 3 PTR by Nixon, Jayson |
| DED 0.1112 (DED) 1 (TEAL) | 05:51 | | | REBOUND (OFF) by Tanner, Tyler |
| REBOUND (DEF) by (TEAM) | 05:45 | | | MISSED 3 PTR by Tanner, Tyler |
| MISSED 3 PTR by Altmyer, Whit | 05:25 | | | REBOUND (DEF) by (TEAM) |
| FOUL by Gazzo, Jacob (P2T2) | 05:09 | | | MISSED FT SHOT by Aholt, Lincoln |
| | 05:09 | | | REBOUND (OFF) by (DEADBALL) |
| REBOUND (DEF) by Smith, Fred | 05:09 | | | MISSED FT SHOT by Aholt, Lincoln |
| TURNOVR by Haynes, Cooper | 04:52 | | | |
| | 04:51 | | | STEAL by Moss, Drey |
| | 04:50 | | | TURNOVR by Moss, Drey |
| TIMEOUT MEDIA | 04:50 | | | |
| SUB IN: Carroll, Max | 04:50 | | | |
| SUB OUT: Gazzo, Jacob | 04:50 | | | |
| FOUL by Carroll, Max (P1T3) | 04:32 | | | |
| TURNOVR by Carroll, Max | 04:32 | | | |
| | 04:32 | 2-7 | V 5 | GOOD! 3 PTR by Nixon, Jayson |
| | 04:32 | | | ASSIST by Aholt, Lincoln |
| GOOD! FT SHOT by Altmyer, Whit | 04:14 | 3-7 | V 4 | FOUL by Moss, Drey (P2T2) |
| GOOD! FT SHOT by Altmyer, Whit | 04:14 | 4-7 | V 3 | |
| | 04:14 | | | SUB IN: Pohlman, Athan |
| | 04:14 | | | SUB OUT: Moss, Drey |
| REBOUND (DEF) by Nash, Jaye | 03:50 | | | MISSED JUMPER by Macintyre, George |
| GOOD! LAYUP by Altmyer, Whit [FB/PNT] | 03:47 | 6-7 | V 1 | |
| ASSIST by Nash, Jaye | 03:47 | | | |
| REBOUND (DEF) by Smith, Fred | 03:20 | | | MISSED JUMPER by Nixon, Jayson |
| • | 03:05 | | | SUB IN: Rasmussen, Alec |
| | 03:05 | | | SUB OUT: Aholt, Lincoln |
| MISSED JUMPER by Haynes, Cooper | 02:54 | | | BLOCK by Macintyre, George |
| , | 02:49 | | | REBOUND (DEF) by Nixon, Jayson |
| REBOUND (DEF) by Nash, Jaye | 02:47 | | | MISSED 3 PTR by Tanner, Tyler |
| MISSED 3 PTR by Nash, Jaye | 02:43 | | | REBOUND (DEF) by Tanner, Tyler |
| y , y | 02:32 | 6-9 | V 3 | GOOD! DUNK by Macintyre, George [PNT] |
| | 02:32 | | | ASSIST by Pohlman, Athan |
| MISSED LAYUP by Nash, Jaye | 02:16 | | | , |
| REBOUND (OFF) by Smith, Fred | 02:16 | | | |
| GOOD! LAYUP by Haynes, Cooper [PNT] | 02:10 | 8-9 | V 1 | |
| ASSIST by Nash, Jaye | 02:10 | - / | | |
| | 01:50 | 8-11 | V 3 | GOOD! LAYUP by Tanner, Tyler [PNT] |
| GOOD! FT SHOT by Nash, Jaye | 01:25 | 9-11 | V 2 | FOUL by Tanner, Tyler (P1T3) |
| GOOD! FT SHOT by Nash, Jaye | 01:25 | 10-11 | V 1 | |
| 2227 Transing Masing Staye | 01:11 | 10-13 | V 3 | GOOD! LAYUP by Tanner, Tyler [PNT] |
| | 01:11 | 10 10 | • 0 | ASSIST by Macintyre, George |
| MISSED 3 PTR by Altmyer, Whit | 00:42 | | | REBOUND (DEF) by Macintyre, George |
| 35 The by rating of twint | 00:42 | | | MISSED 3 PTR by Macintyre, George |
| REBOUND (DEF) by Haynes, Cooper | 00:02 | | | |
| REDUCTION (DEL) by Hayries, Cooper | 00.01 | | | |

Brentwood Academy 13, Briarcrest 10

| | In | Off | 2nd | Fast | | |
|-------------------|-------|-----|--------|-------|-------|-------------------------|
| 1st period-only | Paint | T/O | Chance | Break | Bench | |
| Brentwood Academy | 8 | 3 | 0 | 0 | 0 | Score tied - 1 time. |
| Briarcrest | 4 | 0 | 2 | 2 | 0 | Lead changed - 0 times. |

Brentwood Academy vs Briarcrest 03/04/23 6:30 PM CT at Cookeville, Tenn. - Eblen Center 2nd PERI OD Play-by-Play (Page 1)

| HOME TEAM: Briggerest | - | Scoro | Margin | VISITORS: Brontwood Academy |
|---|----------------|-------|------------|---|
| HOME TEAM: Briarcrest SUB IN: Carroll, Max | 7ime 08:00 | Score | ıvıaı YIII | VISITORS: Brentwood Academy SUB IN: Pohlman, Athan |
| SUB OUT: Gazzo, Jacob | 08:00 | | | SUB OUT: Moss, Drey |
| MISSED JUMPER by Haynes, Cooper | 07:28 | | | REBOUND (DEF) by Pohlman, Athan |
| WI 33ED JOWI ER by Hayries, Cooper | 07:03 | 10-15 | V 5 | GOOD! LAYUP by Tanner, Tyler [PNT] |
| | 07:03 | 10-13 | v J | ASSIST by Aholt, Lincoln |
| FOUL by Haynes, Cooper (P1T4) | | 10-16 | V 6 | |
| MISSED LAYUP by Altmyer, Whit | 07:03 06:46 | 10-16 | V O | GOOD! FT SHOT by Tanner, Tyler REBOUND (DEF) by Aholt, Lincoln |
| WISSED LATOR by Allinyer, Willi | | 10 10 | V 8 | |
| MICCED 2 DTD by Neek Joyce | 06:37 | 10-18 | Vδ | GOOD! JUMPER by Tanner, Tyler [PNT] |
| MISSED 3 PTR by Nash, Jaye | 06:09 | | | REBOUND (DEF) by Aholt, Lincoln |
| REBOUND (DEF) by Smith, Fred | 05:51 | 44.40 | | MISSED 3 PTR by Macintyre, George |
| GOOD! FT SHOT by Smith, Fred | 05:45 | 11-18 | V 7 | FOUL by Aholt, Lincoln (P1T4) |
| | 05:45 | | | SUB IN: Rasmussen, Alec |
| 0000157011071 0 111 5 1 | 05:45 | 10.10 | | SUB OUT: Macintyre, George |
| GOOD! FT SHOT by Smith, Fred | 05:44 | 12-18 | V 6 | |
| SUB IN: Gazzo, Jacob | 05:44 | | | |
| SUB OUT: Smith, Fred | 05:44 | | | |
| | 05:18 | | | TURNOVR by Aholt, Lincoln |
| STEAL by Walker, Davis | 05:17 | | | |
| TURNOVR by Gazzo, Jacob | 05:03 | | | |
| | 05:02 | | | STEAL by Aholt, Lincoln |
| | 04:59 | | | TIMEOUT MEDIA |
| SUB IN: Walker, Davis | 04:59 | | | SUB IN: Weber, Hank |
| SUB OUT: Altmyer, Whit | 04:59 | | | SUB OUT: Aholt, Lincoln |
| | 04:49 | | | MISSED LAYUP by Rasmussen, Alec |
| | 04:49 | | | REBOUND (OFF) by Aholt, Lincoln |
| BLOCK by Carroll, Max | 04:42 | | | MISSED JUMPER by Aholt, Lincoln |
| REBOUND (DEF) by Haynes, Cooper | 04:38 | | | |
| MISSED FT SHOT by Haynes, Cooper | 04:36 | | | FOUL by Nixon, Jayson (P1T5) |
| REBOUND (OFF) by (DEADBALL) | 04:36 | | | |
| GOOD! FT SHOT by Haynes, Cooper | 04:36 | 13-18 | V 5 | |
| | 04:10 | 13-21 | V 8 | GOOD! 3 PTR by Nixon, Jayson |
| TURNOVR by Carroll, Max | 03:47 | | | , , , |
| FOUL by Nash, Jaye (P1T5) | 03:40 | | | |
| , , , , | 03:34 | 13-23 | V 10 | GOOD! LAYUP by Aholt, Lincoln [PNT] |
| | 03:34 | | | ASSIST by Tanner, Tyler |
| TURNOVR by Nash, Jaye | 03:21 | | | ,,,,,,, |
| · · · · · · · · · · · · · · · · · · · | 03:20 | | | STEAL by Tanner, Tyler |
| SUB IN: Smith, Fred | 03:03 | | | - · - · - · · · · · · · · · · · · · · · |
| SUB OUT: Carroll, Max | 03:03 | | | |
| SOB GOT. Garron, wax | 02:53 | | | MISSED LAYUP by Tanner, Tyler |
| | 02:53 | | | REBOUND (OFF) by Aholt, Lincoln |
| | 02:50 | 13-25 | V 12 | GOOD! TIP-IN by Aholt, Lincoln [PNT] |
| MISSED JUMPER by Nash, Jaye | 02:36 | 10 20 | v IZ | SSSS. III III Sy MISIC, Ellicolli [I Wi] |
| REBOUND (OFF) by Smith, Fred | 02:36 | | | |
| GOOD! FT SHOT by Nash, Jaye | 02:30 | 14-25 | V 11 | FOUL by Aholt, Lincoln (P2T6) |
| GOOD! FT SHOT by Nash, Jaye | 02:27 | 15-25 | V 11 | TOOL BY AHOIL, LINCOIN (FZ10) |
| · · · · · · · · · · · · · · · · · · · | 02:27 | 10-20 | V 10 | SUP IN : Macinturo Coorgo |
| SUB IN : Altmyer, Whit | | | | SUB IN: Macintyre, George |
| SUB OUT: Walker, Davis | 02:27 | | | SUB IN: Aholt, Lincoln |
| DEDOLIND (DEE) by Corre Joseph | 02:27 | | | SUB OUT: Weber, Hank |
| REBOUND (DEF) by Gazzo, Jacob | 02:23 | | | MISSED LAYUP by Macintyre, George |
| MISSED LAYUP by Altmyer, Whit | 02:05 | | | |
| REBOUND (OFF) by Smith, Fred | 02:05 | | | |
| MISSED JUMPER by Smith, Fred | 02:02 | | | |
| REBOUND (OFF) by Smith, Fred | 02:02 | | | |
| MISSED JUMPER by Smith, Fred | 02:00 | | | REBOUND (DEF) by Macintyre, George |
| | 01:54 | 15-27 | V 12 | GOOD! LAYUP by Pohlman, Athan [PNT] |
| GOOD! 3 PTR by Nash, Jaye | 01:10 | 18-27 | V 9 | |
| ASSIST by Smith, Fred | 01:10 | | | |
| | 00:15 | | | MISSED JUMPER by Macintyre, George |
| | 00:15 | | | REBOUND (OFF) by (TEAM) |
| | | | | |

Brentwood Academy vs Briarcrest 03/04/23 6:30 PM CT at Cookeville, Tenn. - Eblen Center 2nd PERI OD Play-by-Play (Page 2)

| HOME TEAM: Briarcrest | Time Score | Margin VISITORS: Brentwood Academy |
|-----------------------|-------------|------------------------------------|
| SUB IN: Carroll, Max | 00:10 | |
| SUB OUT: Gazzo, Jacob | 00:10 | |
| | 00:06 18-29 | V 11 GOOD! JUMPER by Nixon, Jayson |

Brentwood Academy 29, Briarcrest 18

| | In | Off | 2nd | Fast | | |
|-------------------|-------|-----|--------|-------|-------|-------------------------|
| 2nd period-only | Paint | T/O | Chance | Break | Bench | |
| Brentwood Academy | 10 | 4 | 4 | 0 | 2 | Score tied - 0 times. |
| Briarcrest | 0 | 0 | 2 | 0 | 0 | Lead changed - 0 times. |

Brentwood Academy vs Briarcrest 03/04/23 6:30 PM CT at Cookeville, Tenn. - Eblen Center 3rd PERIOD Play-by-Play (Page 1)

| HOME TEAM: Briarcrest | Time | Score | Margin | VISITORS: Brentwood Academy |
|-----------------------------------|--------|-------|--------|------------------------------------|
| GOOD! JUMPER by Smith, Fred | 07:43 | 20-29 | V 9 | |
| | 07:29 | | | MISSED JUMPER by Moss, Drey |
| | 07:29 | | | REBOUND (OFF) by Moss, Drey |
| FOUL by Smith, Fred (P1T1) | 07:27 | | | MISSED FT SHOT by Moss, Drey |
| • | 07:27 | | | REBOUND (OFF) by (DEADBALL) |
| | 07:27 | 20-30 | V 10 | GOOD! FT SHOT by Moss, Drey |
| MISSED JUMPER by Haynes, Cooper | 07:04 | | | REBOUND (DEF) by Macintyre, George |
| | 06:50 | | | TURNOVR by Macintyre, George |
| STEAL by Haynes, Cooper | 06:48 | | | 3 |
| GOOD! FT SHOT by Nash, Jaye | 06:44 | 21-30 | V 9 | FOUL by Moss, Drey (P3T1) |
| MISSED FT SHOT by Nash, Jaye | 06:44 | | | <i>y</i> , <i>y</i> , |
| REBOUND (OFF) by (TEAM) | 06:44 | | | |
| , , , , | 06:44 | | | SUB IN: Rasmussen, Alec |
| | 06:44 | | | SUB OUT: Moss, Drey |
| TURNOVR by Altmyer, Whit | 06:32 | | | oca com moss, and |
| BLOCK by Gazzo, Jacob | 06:24 | | | MISSED LAYUP by Aholt, Lincoln |
| 2200 N 29 Od220, 3d002 | 06:22 | | | REBOUND (OFF) by (TEAM) |
| REBOUND (DEF) by Smith, Fred | 06:12 | | | MISSED LAYUP by Aholt, Lincoln |
| MISSED LAYUP by Nash, Jaye | 06:09 | | | REBOUND (DEF) by Macintyre, George |
| WILDED LITTOT by Wash, Jaye | 05:48 | | | MISSED LAYUP by Tanner, Tyler |
| | 05:48 | | | REBOUND (OFF) by Aholt, Lincoln |
| FOUL by Haynes, Cooper (P2T2) | 05:48 | | | REDOUND (OFF) by AHOIL, EIRCOIT |
| 1 OOL by Hayries, Cooper (1 212) | 05:39 | 21-33 | V 12 | GOOD! 3 PTR by Nixon, Jayson |
| | 05:39 | 21-33 | V 12 | ASSIST by Tanner, Tyler |
| MISSED JUMPER by Gazzo, Jacob | 05: 18 | | | REBOUND (DEF) by Macintyre, George |
| BLOCK by Nash, Jaye | 03.18 | | | |
| REBOUND (DEF) by Smith, Fred | | | | MISSED LAYUP by Tanner, Tyler |
| | 04:57 | | | |
| FOUL by Nash, Jaye (P2T3) | 04:57 | | | OUR III. II |
| SUB IN: Bryan, Braden | 04:57 | | | SUB IN: Moss, Drey |
| SUB OUT: Altmyer, Whit | 04:57 | | | SUB OUT: Macintyre, George |
| | 04:51 | | | TIMEOUT media |
| | 04:43 | | | MISSED LAYUP by Aholt, Lincoln |
| FOLU | 04:43 | | | REBOUND (OFF) by Aholt, Lincoln |
| FOUL by Gazzo, Jacob (P3T4) | 04:43 | | | MICCED 2 DTD by Nivers James |
| REBOUND (DEF) by Smith, Fred | 04:39 | 04.00 | \/ O | MISSED 3 PTR by Nixon, Jayson |
| GOOD! 3 PTR by Bryan, Braden | 04:30 | 24-33 | V 9 | |
| ASSIST by Nash, Jaye | 04:30 | 04.05 | \ | COORT AVAILABLE AND FRANCE |
| 50111 L D D L (D4T5) | 04:08 | 24-35 | V 11 | GOOD! LAYUP by Moss, Drey [PNT] |
| FOUL by Bryan, Braden (P1T5) | 04:08 | | | MISSED FT SHOT by Moss, Drey |
| REBOUND (DEF) by Smith, Fred | 04:08 | | | |
| TURNOVR by Nash, Jaye | 03:52 | | | |
| FOULL B. B. L. (DOT() | 03:51 | 04.07 | 1/ 10 | STEAL by Tanner, Tyler |
| FOUL by Bryan, Braden (P2T6) | 03:32 | 24-36 | V 12 | GOOD! FT SHOT by Tanner, Tyler |
| REBOUND (DEF) by Gazzo, Jacob | 03:32 | | | MISSED FT SHOT by Tanner, Tyler |
| | 03:30 | | | FOUL by Rasmussen, Alec (P1T2) |
| MISSED JUMPER by Nash, Jaye | 03:22 | | | |
| REBOUND (OFF) by Nash, Jaye | 03:22 | | | |
| MISSED JUMPER by Nash, Jaye | 03:20 | | | |
| REBOUND (OFF) by Smith, Fred | 03:20 | | | |
| GOOD! FT SHOT by Gazzo, Jacob | 03:14 | 25-36 | V 11 | FOUL by Tanner, Tyler (P2T3) |
| GOOD! FT SHOT by Gazzo, Jacob | 03:14 | 26-36 | V 10 | |
| SUB IN: Carroll, Max | 03:14 | | | |
| SUB OUT: Bryan, Braden | 03:14 | | | |
| | 02:56 | 26-38 | V 12 | GOOD! JUMPER by Tanner, Tyler |
| GOOD! LAYUP by Gazzo, Jacob [PNT] | 02:46 | 28-38 | V 10 | - |
| ASSIST by Nash, Jaye | 02:46 | | | |
| | 02:27 | 28-40 | V 12 | GOOD! JUMPER by Nixon, Jayson |
| | 02:21 | | | ASSIST by Moss, Drey |
| TURNOVR by Haynes, Cooper | 02:11 | | | , |
| 3 3 • 1 | 02:10 | | | STEAL by Nixon, Jayson |
| | | | | , , |

Brentwood Academy vs Briarcrest 03/04/23 6:30 PM CT at Cookeville, Tenn. - Eblen Center 3rd PERIOD Play-by-Play (Page 2)

| HOME TEAM: Briarcrest | Time | Score | Margin | VISITORS: Brentwood Academy |
|-----------------------------------|-------|-------|--------|--------------------------------|
| | 02:08 | | | TURNOVR by Tanner, Tyler |
| SUB IN: Bryan, Braden | 02:08 | | | SUB IN: Macintyre, George |
| SUB OUT: Carroll, Max | 02:08 | | | SUB OUT: Aholt, Lincoln |
| MISSED LAYUP by Nash, Jaye | 01:53 | | | |
| REBOUND (OFF) by Smith, Fred | 01:53 | | | |
| GOOD! TIP-IN by Smith, Fred [PNT] | 01:51 | 30-40 | V 10 | |
| SUB IN: Carroll, Max | 01:51 | | | |
| SUB OUT: Bryan, Braden | 01:51 | | | |
| | 01:33 | 30-43 | V 13 | GOOD! 3 PTR by Nixon, Jayson |
| | 01:33 | | | ASSIST by Tanner, Tyler |
| GOOD! LAYUP by Nash, Jaye [PNT] | 01:11 | 32-43 | V 11 | |
| | 00:37 | | | TIMEOUT TEAM |
| REBOUND (DEF) by Haynes, Cooper | 00:18 | | | MISSED JUMPER by Nixon, Jayson |
| TURNOVR by Haynes, Cooper | 00:15 | | | |
| | 00:02 | | | MISSED 3 PTR by Moss, Drey |
| REBOUND (DEF) by Carroll, Max | 00:01 | | | |

Brentwood Academy 43, Briarcrest 32

| | In | Off | 2nd | Fast | | |
|-------------------|-------|-----|--------|-------|-------|-------------------------|
| 3rd period-only | Paint | T/O | Chance | Break | Bench | |
| Brentwood Academy | 2 | 1 | 4 | 0 | 0 | Score tied - 0 times. |
| Briarcrest | 6 | 3 | 4 | 0 | 3 | Lead changed - 0 times. |

Brentwood Academy vs Briarcrest 03/04/23 6:30 PM CT at Cookeville, Tenn. - Eblen Center 4th PERIOD Play-by-Play (Page 1)

| HOME TEAM: Briarcrest | Time | Score | Margin | VISITORS: Brentwood Academy |
|---------------------------------------|-------|-------|------------|--|
| SUB IN : Carroll, Max | 08:00 | 30016 | iviai giri | VISITORS. Brentwood Academy |
| SUB OUT: Altmyer, Whit | 08:00 | | | |
| REBOUND (DEF) by Smith, Fred | 07:24 | | | MISSED LAYUP by Moss, Drey |
| MISSED 3 PTR by Haynes, Cooper | 07:24 | | | REBOUND (DEF) by Macintyre, George |
| WISSED STITE By Hayries, Sooper | 06:52 | 32-45 | V 13 | GOOD! LAYUP by Tanner, Tyler [PNT] |
| MISSED 3 PTR by Nash, Jaye | 06:21 | 32 43 | V 13 | GOOD: EATOR by familier, Tyler [TWT] |
| REBOUND (OFF) by Gazzo, Jacob | 06:21 | | | |
| GOOD! FT SHOT by Smith, Fred | 06:16 | 33-45 | V 12 | FOUL by Tanner, Tyler (P3T4) |
| MISSED FT SHOT by Smith, Fred | 06:16 | 00 10 | V 12 | REBOUND (DEF) by Macintyre, George |
| SUB IN : Altmyer, Whit | 06:16 | | | REBUSINE (BELL) by Madirity 10, Goodige |
| SUB OUT: Carroll, Max | 06:16 | | | |
| FOUL by Haynes, Cooper (P3T7) | 05:47 | 33-46 | V 13 | GOOD! FT SHOT by Moss, Drey |
| REBOUND (DEF) by Gazzo, Jacob | 05:47 | 00 10 | • 10 | MISSED FT SHOT by Moss, Drey |
| GOOD! FT SHOT by Haynes, Cooper | 05:32 | 34-46 | V 12 | FOUL by Aholt, Lincoln (P3T5) |
| GOOD! FT SHOT by Haynes, Cooper | 05:32 | 35-46 | V 11 | . 332 23 |
| SUB IN : Carroll, Max | 05:32 | 00 .0 | | |
| SUB OUT: Smith, Fred | 05:32 | | | |
| FOUL by Gazzo, Jacob (P4T8) | 05:18 | 35-47 | V 12 | GOOD! FT SHOT by Macintyre, George |
| | 05:18 | 35-48 | V 13 | GOOD! FT SHOT by Macintyre, George |
| GOOD! 3 PTR by Altmyer, Whit | 05:10 | 38-48 | V 10 | |
| ASSIST by Nash, Jaye | 05:04 | | | |
| | 04:54 | | | TURNOVR by Nixon, Jayson |
| GOOD! FT SHOT by Haynes, Cooper | 04:54 | 39-48 | V 9 | FOUL TECHNCL by the bench |
| GOOD! FT SHOT by Haynes, Cooper | 04:54 | 40-48 | V 8 | , , , , , , , , , , , , , , , , , , , |
| TIMEOUT MEDIA | 04:54 | | | |
| GOOD! FT SHOT by Haynes, Cooper | 04:39 | 41-48 | V 7 | FOUL by Nixon, Jayson (P2T6) |
| GOOD! FT SHOT by Haynes, Cooper | 04:39 | 42-48 | V 6 | |
| i i j | 04:35 | | | TIMEOUT TEAM |
| | 04:20 | | | TURNOVR by Moss, Drey |
| MISSED JUMPER by Haynes, Cooper | 04:06 | | | BLOCK by Macintyre, George |
| REBOUND (OFF) by (TEAM) | 04:06 | | | in a sign of the s |
| TURNOVR by Nash, Jaye | 04:06 | | | STEAL by Macintyre, George |
| , , , , , , , , , , , , , , , , , , , | 03:51 | | | TURNOVR by Tanner, Tyler |
| STEAL by Nash, Jaye | 03:50 | | | |
| MISSED JUMPER by Haynes, Cooper | 03:48 | | | |
| REBOUND (OFF) by Gazzo, Jacob | 03:48 | | | |
| TURNOVR by Gazzo, Jacob | 03:48 | | | STEAL by Macintyre, George |
| FOUL by Nash, Jaye (P3T9) | 03:45 | | | MISSED FT SHOT by Nixon, Jayson |
| REBOUND (DEF) by Carroll, Max | 03:45 | | | , , , , , , , , , , , , , , , , , , , |
| MISSED LAYUP by Haynes, Cooper | 03:44 | | | REBOUND (DEF) by Nixon, Jayson |
| REBOUND (DEF) by Carroll, Max | 03:27 | | | MISSED 3 PTR by Macintyre, George |
| MISSED FT SHOT by Carroll, Max | 03:25 | | | FOUL by Aholt, Lincoln (P4T7) |
| - | 03:25 | | | REBOUND (DEF) by Macintyre, George |
| | 03:05 | 42-51 | V 9 | GOOD! 3 PTR by Nixon, Jayson |
| | 03:05 | | | ASSIST by Macintyre, George |
| TURNOVR by Nash, Jaye | 02:57 | | | |
| | 02:56 | | | STEAL by Tanner, Tyler |
| REBOUND (DEF) by (TEAM) | 02:33 | | | MISSED 3 PTR by Nixon, Jayson |
| TIMEOUT TEAM | 02:33 | | | |
| | 02:33 | | | SUB IN: Rasmussen, Alec |
| | 02:33 | | | SUB OUT: Aholt, Lincoln |
| GOOD! LAYUP by Carroll, Max [PNT] | 02:08 | 44-51 | V 7 | |
| TIMEOUT 30sec | 02:08 | | | |
| | 02:08 | | | TURNOVR by Nixon, Jayson |
| SUB IN: Smith, Fred | 02:08 | | | |
| SUB OUT: Carroll, Max | 02:08 | | | |
| TURNOVR by Nash, Jaye | 02:00 | | | |
| | 01:59 | | | STEAL by Tanner, Tyler |
| FOUL by Nash, Jaye (P4T10) | 01:54 | | | MISSED FT SHOT by Tanner, Tyler |
| | 01:54 | | | REBOUND (OFF) by (DEADBALL) |
| | | | | |

Brentwood Academy vs Briarcrest 03/04/23 6:30 PM CT at Cookeville, Tenn. - Eblen Center 4th PERIOD Play-by-Play (Page 2)

| HOME TEAM: Briarcrest | Time | Score | | VISITORS: Brentwood Academy |
|------------------------------------|----------------|-------|------|--------------------------------------|
| | 01:54 | 44-52 | V 8 | GOOD! FT SHOT by Tanner, Tyler |
| MISSED LAYUP by Nash, Jaye | 01:41 | | | REBOUND (DEF) by Tanner, Tyler |
| FOUL by Altmyer, Whit (P1T11) | 01:20 | 44-53 | V 9 | GOOD! FT SHOT by Tanner, Tyler |
| | 01:20 | 44-54 | V 10 | GOOD! FT SHOT by Tanner, Tyler |
| GOOD! 3 PTR by Haynes, Cooper | 01:08 | 47-54 | V 7 | |
| TIMEOUT TEAM | 01:07 | | | |
| SUB IN: Carroll, Max | 01:07 | | | |
| SUB IN: Walker, Davis | 01:07 | | | |
| SUB OUT: Gazzo, Jacob | 01:07 | | | |
| SUB OUT: Smith, Fred | 01:07 | | | |
| FOUL by Nash, Jaye (P5T12) | 01:03 | 47-55 | V 8 | GOOD! FT SHOT by Macintyre, George |
| | 01:03 | 47-56 | V 9 | GOOD! FT SHOT by Macintyre, George |
| SUB IN: Smith, Fred | 01:03 | | | |
| SUB IN: Gazzo, Jacob | 01:03 | | | |
| SUB OUT: Nash, Jaye | 01:03 | | | |
| SUB OUT: Walker, Davis | 01:03 | | | |
| GOOD! FT SHOT by Altmyer, Whit | 00:57 | 48-56 | V 8 | FOUL by Tanner, Tyler (P4T8) |
| MISSED FT SHOT by Altmyer, Whit | 00:57 | | | REBOUND (DEF) by Macintyre, George |
| SUB IN : Walker, Davis | 00:57 | | | negative (22.7 %) magnity of each go |
| SUB IN : Mancell, Connor | 00:57 | | | |
| SUB OUT: Smith, Fred | 00:57 | | | |
| SUB OUT: Gazzo, Jacob | 00:57 | | | |
| FOUL by Walker, Davis (P1T13) | 00:53 | | | MISSED FT SHOT by Macintyre, George |
| 1 OOL by Walker, Davis (1 11 13) | 00:53 | | | REBOUND (OFF) by (DEADBALL) |
| REBOUND (DEF) by Smith, Fred | 00:53 | | | MISSED FT SHOT by Macintyre, George |
| SUB IN: Smith, Fred | 00:53 | | | WISSED IT SHOT by MacIntyle, George |
| | 00:53 | | | |
| SUB IN : Gazzo, Jacob | | | | |
| SUB OUT: Walker, Davis | 00:53 | | | |
| SUB OUT: Carroll, Max | 00:53 00:45 | 49-56 | V 7 | FOUL by Moss, Drey (P4T9) |
| GOOD! FT SHOT by Haynes, Cooper | | | V / | rool by Moss, Drey (P419) |
| GOOD! FT SHOT by Haynes, Cooper | 00:45 | 50-56 | V O | CHD IN D. H. All |
| SUB IN: Walker, Davis | 00:45 | | | SUB IN: Pohlman, Athan |
| SUB IN: Carroll, Max | 00:45 | | | SUB OUT: Moss, Drey |
| SUB OUT: Smith, Fred | 00:45 | | | |
| SUB OUT: Gazzo, Jacob | 00:45 | | | |
| FOUL by Haynes, Cooper (P4T14) | 00:39 | F0 F7 | | |
| FOUL by Haynes, Cooper (P5T15) | 00:39 | 50-57 | V 7 | GOOD! FT SHOT by Macintyre, George |
| | 00:39 | 50-58 | V 8 | GOOD! FT SHOT by Macintyre, George |
| | 00:39 | | | TIMEOUT 30sec |
| | 00:39 | 50-59 | V 9 | GOOD! FT SHOT by Pohlman, Athan |
| | 00:39 | 50-60 | V 10 | GOOD! FT SHOT by Pohlman, Athan |
| SUB IN: Gazzo, Jacob | 00:39 | | | |
| SUB IN: Smith, Fred | 00:39 | | | |
| SUB IN: Bryan, Braden | 00:39 | | | |
| SUB OUT: Haynes, Cooper | 00:39 | | | |
| SUB OUT: Walker, Davis | 00:39 | | | |
| SUB OUT: Carroll, Max | 00:39 | | | |
| MISSED 3 PTR by Altmyer, Whit | 00:36 | | | REBOUND (DEF) by Macintyre, George |
| - | 00:34 | 50-62 | V 12 | GOOD! JUMPER by Tanner, Tyler [PNT] |
| GOOD! LAYUP by Bryan, Braden [PNT] | 00:09 | 52-62 | V 10 | |
| FOUL by Smith, Fred (P2T16) | 00:09 | 52-63 | V 11 | GOOD! FT SHOT by Tanner, Tyler |
| MISSED 3 PTR by Altmyer, Whit | 00:04 | | | REBOUND (DEF) by Pohlman, Athan |

Brentwood Academy 63, Briarcrest 52

| | In | Off | 2nd | Fast | | |
|-------------------|-------|-----|--------|-------|-------|-------------------------|
| 4th period-only | Paint | T/O | Chance | Break | Bench | |
| Brentwood Academy | 4 | 1 | 0 | 0 | 2 | Score tied - 0 times. |
| Briarcrest | 4 | 4 | 1 | 0 | 4 | Lead changed - 0 times. |

Official Basketball Box Score -- Thru 1st Period Brentwood Academy vs Briarcrest 03/04/23 6:30 PM CT at Cookeville, Tenn. - Eblen Center

Brentwood Academy 13 • 30-3

| | | | Total | 3-Ptr | | Reb | oun | ds . | | | | | | | |
|----|-------------------|---|--------|--------|--------|-------|-----|------|----|----|---|----|-----|-----|-----|
| ## | Player | | FG-FGA | FG-FGA | FT-FTA | Off I | Def | Tot | PF | TP | Α | TO | Blk | Stl | Min |
| 01 | Moss, Drey | * | 0-0 | 0-0 | 0-0 | 0 | 0 | 0 | 2 | 0 | 0 | 1 | 0 | 1 | 3 |
| 02 | Nixon, Jayson | * | 1-3 | 1-2 | 0-0 | 0 | 1 | 1 | 0 | 3 | 0 | 0 | 0 | 0 | 8 |
| 04 | Macintyre, George | * | 1-4 | 0-2 | 2-2 | 0 | 1 | 1 | 0 | 4 | 1 | 0 | 1 | 0 | 8 |
| 05 | Tanner, Tyler | * | 3-5 | 0-2 | 0-0 | 1 | 1 | 2 | 1 | 6 | 0 | 0 | 0 | 1 | 8 |
| 20 | Aholt, Lincoln | * | 0-0 | 0-0 | 0-2 | 0 | 0 | 0 | 0 | 0 | 1 | 0 | 0 | 0 | 4 |
| 11 | Pohlman, Athan | | 0-0 | 0-0 | 0-0 | 0 | 0 | 0 | 0 | 0 | 1 | 0 | 0 | 0 | 4 |
| 23 | Rasmussen, Alec | | 0-0 | 0-0 | 0-0 | 0 | 0 | 0 | 0 | 0 | 0 | 0 | 0 | 0 | 3 |
| | Team | | | | | 0 | 1 | 1 | | | | | | | |
| | Totals | | 5-12 | 1-6 | 2-4 | 1 | 4 | 5 | 3 | 13 | 3 | 1 | 1 | 2 | _ |

1st - FG %: 5-12 41.7% Game: 5-12 41.7% 3FG %: 1-6 16.7% 1-6 16.7% FT %: 2-4 50.0% 2-4 50.0% Deadball Rebounds 1

Briarcrest 10 • 33-3

| | | | Total | 3-Ptr | | Reb | oun | ds . | | | | | | | |
|----|----------------|---|--------|--------|--------|-------|-----|------|----|----|---|----|-----|-----|-----|
| ## | Player | | FG-FGA | FG-FGA | FT-FTA | Off [| Def | Tot | PF | TP | Α | TO | Blk | Stl | Min |
| 02 | Nash, Jaye | * | 0-2 | 0-1 | 2-2 | 0 | 3 | 3 | 0 | 2 | 2 | 1 | 0 | 0 | 8 |
| 10 | Altmyer, Whit | * | 1-3 | 0-2 | 2-2 | 0 | 0 | 0 | 0 | 4 | 0 | 0 | 0 | 0 | 8 |
| 13 | Haynes, Cooper | * | 1-2 | 0-0 | 0-0 | 0 | 1 | 1 | 0 | 2 | 0 | 1 | 0 | 0 | 8 |
| 24 | Gazzo, Jacob | * | 0-0 | 0-0 | 2-2 | 0 | 0 | 0 | 2 | 2 | 0 | 0 | 0 | 0 | 3 |
| 30 | Smith, Fred | * | 0-0 | 0-0 | 0-0 | 1 | 2 | 3 | 0 | 0 | 0 | 1 | 0 | 0 | 8 |
| 03 | Carroll, Max | | 0-0 | 0-0 | 0-0 | 0 | 0 | 0 | 1 | 0 | 0 | 1 | 0 | 0 | 4 |
| | Team | | | | | 0 | 1 | 1 | | | | | | | |
| | Totals | | 2-7 | 0-3 | 6-6 | 1 | 7 | 8 | 3 | 10 | 2 | 4 | 0 | 0 | _ |

1st - FG %: 2-7 28.6% Game: 2-7 28.6% 3FG %: 0-3 0.0% 0-3 0.0% FT %: 6-6 100.0% 6-6 100.0%

Deadball Rebounds 0

Officials

Technical fouls: Brentwood Academy-None. Briarcrest-None.

Attendance:

All Tournament- Coopoer Haynes-Briarcrest, Jayson Nixon-Brentwood Aca, Jaye Nash-Briarcrest, George McIntyre-Brentwood Aca, Fred Smith-Briarcrest, MVP/Tyler Tanner-Brentwood Aca, Lincoln Aholt-Brentwood Aca

| Score by periods | 1st | 2nd | 3rd | 4th | Total |
|-------------------|-----|-----|-----|-----|-------|
| Brentwood Academy | 13 | 0 | 0 | 0 | 13 |
| Briarcrest | 10 | 0 | 0 | 0 | 10 |

Off In 2nd Fast Points Paint T/O Chance Break Bench ВА 8 3 0 0 0 **BRIAR** 2 2 0 4 0

Last FG - BA 1st-01:11, BRIAR 1st-02:10. Largest lead - BA by 5 1st-04:32, BRIAR None. BA led for 31:19. BRIAR led for 00:00. Game was tied for -7:-19. Score tied - 1 time. Lead changed - 0 times.

Official Basketball Box Score -- Thru 2nd Period Brentwood Academy vs Briarcrest 03/04/23 6:30 PM CT at Cookeville, Tenn. - Eblen Center

Brentwood Academy 29 • 30-3

| | | Total | 3-Ptr | • | Reb | oun | ids į | | | | | | | |
|----|---------------------|--------|--------|--------|-------|-----|-------|----|----|---|----|-----|-----|-----|
| ## | Player | FG-FGA | FG-FGA | FT-FTA | Off I | Def | Tot | PF | TP | Α | TO | Blk | Stl | Min |
| 01 | Moss, Drey * | 0-0 | 0-0 | 0-0 | 0 | 0 | 0 | 2 | 0 | Ο | 1 | 0 | 1 | 3 |
| 02 | Nixon, Jayson * | 3-5 | 2-3 | 0-0 | 0 | 1 | 1 | 1 | 8 | 0 | 0 | 0 | 0 | 16 |
| 04 | Macintyre, George * | 1-7 | 0-3 | 2-2 | 0 | 2 | 2 | 0 | 4 | 1 | 0 | 1 | 0 | 12 |
| 05 | Tanner, Tyler * | 5-8 | 0-2 | 1-1 | 1 | 1 | 2 | 1 | 11 | 1 | 0 | 0 | 2 | 16 |
| 20 | Aholt, Lincoln * | 2-3 | 0-0 | 0-2 | 2 | 2 | 4 | 2 | 4 | 2 | 1 | 0 | 1 | 7 |
| 11 | Pohlman, Athan | 1-1 | 0-0 | 0-0 | 0 | 1 | 1 | 0 | 2 | 1 | 0 | 0 | 0 | 12 |
| 23 | Rasmussen, Alec | 0-1 | 0-0 | 0-0 | 0 | Ο | 0 | 0 | 0 | 0 | 0 | 0 | 0 | 9 |
| 24 | Weber, Hank | 0-0 | 0-0 | 0-0 | 0 | 0 | 0 | 0 | 0 | 0 | 0 | 0 | 0 | 2 |
| | Team | | | | 1 | 1 | 2 | | | | | | | |
| | Totals | 12-25 | 2-8 | 3-5 | 4 | 8 | 12 | 6 | 29 | 5 | 2 | 1 | 4 | - |

2nd: 7-13 Game: 12-25 1st - FG %: 5-12 41.7% 53.8% 48.0% 16.7% 2-8 25.0% 3FG %: 1-6 1-2 50.0% 3-5 FT %: 2-4 50.0% 1-1 100.0% 60.0% Deadball Rebounds 1

Briarcrest 18 • 33-3

| | | | Total | 3-Ptr | | Rel | oour | nds | | | | | | | |
|----|----------------|---|--------|--------|--------|-----|------|-----|----|----|---|----|-----|-----|-----|
| ## | Player | | FG-FGA | FG-FGA | FT-FTA | Off | Def | Tot | PF | TP | Α | TO | Blk | Stl | Min |
| 02 | Nash, Jaye | * | 1-5 | 1-3 | 4-4 | 0 | 3 | 3 | 1 | 7 | 2 | 2 | 0 | 0 | 16 |
| 10 | Altmyer, Whit | * | 1-5 | 0-2 | 2-2 | 0 | 0 | 0 | 0 | 4 | 0 | 0 | 0 | 0 | 13 |
| 13 | Haynes, Cooper | * | 1-3 | 0-0 | 1-2 | 0 | 2 | 2 | 1 | 3 | 0 | 1 | 0 | 0 | 16 |
| 24 | Gazzo, Jacob | * | 0-0 | 0-0 | 2-2 | 0 | 1 | 1 | 2 | 2 | 0 | 1 | 0 | 0 | 8 |
| 30 | Smith, Fred | * | 0-2 | 0-0 | 2-2 | 4 | 3 | 7 | 0 | 2 | 1 | 1 | 0 | 0 | 13 |
| 01 | Walker, Davis | | 0-0 | 0-0 | 0-0 | 0 | 0 | 0 | 0 | 0 | 0 | 0 | 0 | 1 | 2 |
| 03 | Carroll, Max | | 0-0 | 0-0 | 0-0 | 0 | 0 | 0 | 1 | 0 | 0 | 2 | 1 | 0 | 9 |
| | Team | | | | | 0 | 1 | 1 | | | | | | | |
| | Totals | | 3-15 | 1-5 | 11-12 | 4 | 10 | 14 | 5 | 18 | 3 | 7 | 1 | 1 | _ |

1st - FG %: 2-7 28.6% 2nd: 1-8 12.5% Game: 3-15 20.0% 3FG %: 0-3 1-2 0.0% 50.0% 1-5 20.0% FT %: 6-6 100.0% 83.3% 11-12 91.7% 5-6

Deadball Rebounds 1

Officials:

Technical fouls: Brentwood Academy-None. Briarcrest-None.

Attendance

All Tournament- Coopoer Haynes-Briarcrest, Jayson Nixon-Brentwood Aca, Jaye Nash-Briarcrest, George McIntyre-Brentwood Aca, Fred Smith-Briarcrest, MVP/Tyler Tanner-Brentwood Aca, Lincoln Aholt-Brentwood Aca

| Score b | y periods | 1st | 2nd | 3rd | 4th | Total |
|-----------|------------|-----|-----|-----|-----|-------|
| Brentwo | od Academy | 13 | 16 | 0 | 0 | 29 |
| Briarcres | st | 10 | 8 | 0 | 0 | 18 |

Off In 2nd Fast **Points** Paint T/O Chance Break Bench BA 18 7 4 0 2 **BRIAR** 2 0 4 0 4

Last FG - BA 2nd-00:06, BRIAR 2nd-01:10. Largest lead - BA by 12 2nd-02:50, BRIAR None. BA led for 31:19. BRIAR led for 00:00. Game was tied for -7:-19. Score tied - 1 time. Lead changed - 0 times.

Official Basketball Box Score -- Thru 3rd Period Brentwood Academy vs Briarcrest 03/04/23 6:30 PM CT at Cookeville, Tenn. - Eblen Center

Brentwood Academy 43 • 30-3

| | | Total | 3-Ptr | | Reb | oun | ds . | | | | | | | |
|----|---------------------|--------|--------|--------|-------|-----|------|----|----|---|----|-----|-----|-----|
| ## | Player | FG-FGA | FG-FGA | FT-FTA | Off [| Def | Tot | PF | TP | Α | TO | Blk | Stl | Min |
| 01 | Moss, Drey * | 1-3 | 0-1 | 1-3 | 1 | 0 | 1 | 3 | 3 | 1 | 1 | 0 | 1 | 9 |
| 02 | Nixon, Jayson * | 6-10 | 4-6 | 0-0 | 0 | 1 | 1 | 1 | 16 | 0 | 0 | 0 | 1 | 24 |
| 04 | Macintyre, George * | 1-7 | 0-3 | 2-2 | 0 | 5 | 5 | 0 | 4 | 1 | 1 | 1 | 0 | 17 |
| 05 | Tanner, Tyler * | 6-11 | 0-2 | 2-3 | 1 | 1 | 2 | 2 | 14 | 3 | 1 | 0 | 3 | 24 |
| 20 | Aholt, Lincoln * | 2-6 | 0-0 | 0-2 | 4 | 2 | 6 | 2 | 4 | 2 | 1 | 0 | 1 | 13 |
| 11 | Pohlman, Athan | 1-1 | 0-0 | 0-0 | 0 | 1 | 1 | 0 | 2 | 1 | 0 | 0 | 0 | 12 |
| 23 | Rasmussen, Alec | 0-1 | 0-0 | 0-0 | 0 | 0 | 0 | 1 | 0 | 0 | 0 | 0 | 0 | 15 |
| 24 | Weber, Hank | 0-0 | 0-0 | 0-0 | 0 | 0 | 0 | 0 | 0 | 0 | 0 | 0 | 0 | 2 |
| | Team | | | | 2 | 1 | 3 | | | | | | | |
| | Totals | 17-39 | 4-12 | 5-10 | 8 | 11 | 19 | 9 | 43 | 8 | 4 | 1 | 6 | - |
| | | | | | | | | | | | | | | |

2nd: 7-13 3rd: 5-14 1st - FG %: 5-12 41.7% 53.8% 35.7% Game: 17-39 43.6% 16.7% 2-4 4-12 33.3% 3FG %: 1-6 1-2 50.0% 50.0% 2-5 FT %: 2-4 50.0% 1-1 100.0% 40.0% 5-10 50.0% Deadball Rebounds 2

Briarcrest 32 • 33-3

| | | | Total | 3-Ptr | | Reb | our | ıds į | | | | | | | |
|----|----------------|---|--------|--------|--------|-----|-----|-------|----|----|---|----|-----|-----|-----|
| ## | Player | | FG-FGA | FG-FGA | FT-FTA | Off | Def | Tot | PF | TP | Α | ТО | Blk | Stl | Min |
| 02 | Nash, Jaye | * | 2-10 | 1-3 | 5-6 | 1 | 3 | 4 | 2 | 10 | 4 | 3 | 1 | 0 | 24 |
| 10 | Altmyer, Whit | * | 1-5 | 0-2 | 2-2 | 0 | 0 | 0 | 0 | 4 | 0 | 1 | 0 | 0 | 16 |
| 13 | Haynes, Cooper | * | 1-4 | 0-0 | 1-2 | 0 | 3 | 3 | 2 | 3 | 0 | 3 | 0 | 1 | 24 |
| 24 | Gazzo, Jacob | * | 1-2 | 0-0 | 4-4 | 0 | 2 | 2 | 3 | 6 | 0 | 1 | 1 | 0 | 16 |
| 30 | Smith, Fred | * | 2-4 | 0-0 | 2-2 | 6 | 7 | 13 | 1 | 6 | 1 | 1 | 0 | 0 | 21 |
| 01 | Walker, Davis | | 0-0 | 0-0 | 0-0 | 0 | 0 | 0 | 0 | 0 | 0 | 0 | 0 | 1 | 2 |
| 03 | Carroll, Max | | 0-0 | 0-0 | 0-0 | 0 | 1 | 1 | 1 | 0 | 0 | 2 | 1 | 0 | 12 |
| 21 | Bryan, Braden | | 1-1 | 1-1 | 0-0 | 0 | 0 | 0 | 2 | 3 | 0 | 0 | 0 | 0 | 2 |
| | Team | | | | | 1 | 1 | 2 | | | | | | | |
| | Totals | | 8-26 | 2-6 | 14-16 | 8 | 17 | 25 | 11 | 32 | 5 | 11 | 3 | 2 | - |

1st - FG %: 2-7 28.6% 1-8 3rd: 5-11 45.5% Game: 8-26 3FG %: 0-3 0.0% 1-2 50.0% 1-1 100.0% 2-6 33.3% FT %: 6-6 100.0% 75.0% 14-16 87.5% 5-6 83.3% 3-4

Deadball Rebounds 1

Officials

Technical fouls: Brentwood Academy-None. Briarcrest-None.

Attendance:

All Tournament- Coopoer Haynes-Briarcrest, Jayson Nixon-Brentwood Aca, Jaye Nash-Briarcrest, George McIntyre-Brentwood Aca, Fred Smith-Briarcrest, MVP/Tyler Tanner-Brentwood Aca, Lincoln Aholt-Brentwood Aca

| Score by periods | 1st | 2nd | 3rd | 4th | Total |
|-------------------|-----|-----|-----|-----|-------|
| Brentwood Academy | 13 | 16 | 14 | 0 | 43 |
| Briarcrest | 10 | 8 | 14 | 0 | 32 |

Off In 2nd Fast **Points** Paint T/O Chance Break Bench ВА 20 8 8 0 2 **BRIAR** 2 3 10 3 8

Last FG - BA 3rd-01:33, BRIAR 3rd-01:11. Largest lead - BA by 13 3rd-01:33, BRIAR None. BA led for 31:19. BRIAR led for 00:00. Game was tied for -7:-19. Score tied - 1 time. Lead changed - 0 times.

2022 Division II Class AA State Boys' Basketball Tournament



March 3 - March 5, 2022 - TN Tech University - Hooper Eblen Center



Official Basketball Box Score -- Game Totals -- Final Statistics Knoxville Catholic vs Brentwood Academy 03/03/22 5 p.m. at Cookeville, Tenn. (Hooper Eblen Center)

Knoxville Catholic 63 • 29-3

| | | | Total | 3-Ptr | | Reb | oun | ds | | | | | | | |
|-----|---|--------------------|-------------------------|-------------------------|-------------------------|------|---------------------|-----|----------------------|------|---------------------|------|-------------------------|-----|----------------------------|
| ## | Player | | FG-FGA | FG-FGA | FT-FTA | Off | Def | Tot | PF | TP | Α | TO | Blk | Stl | Min |
| 01 | Cain, Christopher | * | 6-12 | 1-3 | 3-4 | 2 | 1 | 3 | 3 | 16 | 2 | 4 | 2 | 2 | 32 |
| 02 | Lindsey, Deondrea | * | 2-6 | 0-1 | 4-4 | 3 | 3 | 6 | 2 | 8 | 0 | 0 | 2 | 0 | 24 |
| 03 | Warren, Yesan | * | 2-3 | 0-1 | 1-3 | 3 | 1 | 4 | 3 | 5 | 1 | 1 | 0 | 2 | 32 |
| 04 | Patterson, Pressley | * | 4-8 | 2-5 | 1-3 | 1 | 2 | 3 | 2 | 11 | 0 | 0 | 0 | 0 | 32 |
| 05 | Edwards, B.J. | * | 7-19 | 0-3 | 9-13 | 2 | 11 | 13 | 2 | 23 | 5 | 2 | 3 | 3 | 32 |
| 24 | Doerger, Alex | | 0-0 | 0-0 | 0-0 | 0 | 0 | 0 | 0 | 0 | 0 | 1 | 1 | 1 | 8 |
| | Team | | | | | 0 | 3 | 3 | | | | | | | |
| | Totals | | 21-48 | 3-13 | 18-27 | 11 | 21 | 32 | 12 | 63 | 8 | 8 | 8 | 8 | 160 |
| 1st | - FG %: 4-11 36.4% 2nd: 3FG %: 2-3 66.7% FT %: 0-0 0.0% | 4-12 1-6 4-6 | 33.3% 16.7% 66.7% | 3rd: 7-15 0-3 1-1 | 46.7% 0.0% 100.0% | 4th: | 6-10 0-1 13-2 | (| 0.0% 0.0% 5.0% | Game | : 21- 3-1 18- | 13 2 | 13.8% 23.1% 56.7% | | Deadball ebounds 4.2 |

Brentwood Academy 55 • 30-1

| | | | Total | 3-Ptr | | Reb | oun | ds | | | | | | | |
|-----|---|----------------|----------------|------------------|----------------|------|---------------------|-----|------|-----|---------------|----|----------------|-----|---------------------|
| ## | Player | | FG-FGA | FG-FGA | FT-FTA | Off | Def | Tot | PF | TP | Α | TO | Blk | StI | Min |
| 01 | Moss, Drey | * | 4-5 | 0-1 | 1-1 | 3 | 3 | 6 | 4 | 9 | 2 | 2 | 0 | 0 | 18 |
| 02 | Nixon, Jayson | * | 3-9 | 1-4 | 0-0 | 1 | 2 | 3 | 2 | 7 | 0 | 1 | 0 | 0 | 23 |
| 03 | McNair, Trent | * | 6-13 | 1-4 | 0-0 | 0 | 1 | 1 | 5 | 13 | 0 | 3 | 0 | 0 | 30 |
| 05 | Tanner, Tyler | * | 5-16 | 1-5 | 0-0 | 1 | 1 | 2 | 1 | 11 | 7 | 5 | 0 | 1 | 31 |
| 11 | Senter, DJ | * | 1-5 | 0-1 | 0-0 | 3 | 7 | 10 | 1 | 2 | 3 | 2 | 0 | 0 | 27 |
| 04 | Macintyre, George | | 4-6 | 1-3 | 2-2 | 2 | 3 | 5 | 4 | 11 | 0 | 0 | 0 | 0 | 16 |
| 23 | Rasmussen, Alec | | 1-3 | 0-2 | 0-1 | 0 | 2 | 2 | 0 | 2 | 1 | 0 | 0 | 0 | 15 |
| | Team | | | | | 1 | 1 | 2 | | | | | | | |
| | Totals | | 24-57 | 4-20 | 3-4 | 11 | 20 | 31 | 17 | 55 | 13 | 13 | 0 | 1 | 160 |
| 1st | - FG %: 6-18 33.3% 2nd 3FG %: 1-4 25.0% | d: 5-11 1-5 | 45.5% 20.0% | 3rd: 6-12 2-5 | 50.0% 40.0% | 4th: | 7-1 <i>6</i> 0-6 | | 3.8% | Gam | e: 24- 4-2 | | 42.1% 20.0% | | Deadball ebounds |

0-0

0.0%

3-4

75.0%

Technical fouls: Knoxville Catholic-None. Brentwood Academy-McNair, Trent.

0.0%

0-0

FT %: 0-0

2022 TSSAA Divsion II Class AA Boys Tournament

0.0%

Semifinals

| Score by periods | 1st | 2nd | 3rd | 4th | Total |
|--------------------|-----|-----|-----|-----|-------|
| Knoxville Catholic | 10 | 13 | 15 | 25 | 63 |
| Brentwood Academy | 13 | 11 | 14 | 17 | 55 |

| | In | Off | 2nd | Fast | |
|---------|-------|-----|--------|-------|-------|
| Points | Paint | T/O | Chance | Break | Bench |
| KCATH-B | 28 | 17 | 13 | 12 | 0 |
| BA | 38 | 5 | 13 | 8 | 13 |

Last FG - KCATH-B 4th-00:23, BA 4th-00:27. Largest lead - KCATH-B by 9 4th-01:24, BA by 6 3rd-06:14. KCATH-B led for 11:21. BA led for 15:31. Game was tied for 05:08.

Score tied - 7 times. Lead changed - 12 times.

3-4

75.0%

4,2

0,1

Knoxville Catholic vs Brentwood Academy 03/03/22 5 p.m. at Cookeville, Tenn. (Hooper Eblen Center) 1st PERIOD Play-by-Play (Page 1)

| 13t1 Etti OD i lay by i lay (i age | - | | | |
|---------------------------------------|-------|-------|--------|--|
| HOME TEAM: Brentwood Academy | Time | Score | Margin | VISITORS: Knoxville Catholic |
| MISSED JUMPER by Tanner, Tyler | 07:45 | | | BLOCK by Lindsey, Deondrea |
| | 07:42 | | | REBOUND (DEF) by Edwards, B.J. |
| | 07:39 | 0-2 | V 2 | GOOD! LAYUP by Edwards, B.J. [FB/PNT] |
| | 07:28 | | | FOUL by Edwards, B.J. (P1T1) |
| MISSED JUMPER by Nixon, Jayson | 07:15 | | | REBOUND (DEF) by Edwards, B.J. |
| REBOUND (DEF) by Senter, DJ | 06:38 | | | MISSED JUMPER by Cain, Christopher |
| GOOD! LAYUP by Nixon, Jayson [FB/PNT] | 06:35 | 2-2 | T 1 | , , , , , , , , , , , , , , , , , , , |
| ASSIST by Senter, DJ | 06:35 | | | |
| REBOUND (DEF) by Senter, DJ | 06:12 | | | MISSED JUMPER by Edwards, B.J. |
| MISSED 3 PTR by Moss, Drey | 05:54 | | | Wildeld Join Elv by Edwards, B.s. |
| REBOUND (OFF) by Senter, DJ | 05:54 | | | |
| MISSED LAYUP by Senter, DJ | | | | PLOCK by Lindsoy, Doondrop |
| WISSED LATUR by Seitler, DJ | 05:48 | | | BLOCK by Lindsey, Deondrea |
| | 05:46 | 0.4 | 14.0 | REBOUND (DEF) by Edwards, B.J. |
| | 05:40 | 2-4 | V 2 | GOOD! LAYUP by Cain, Christopher [FB/PNT |
| GOOD! 3 PTR by Tanner, Tyler | 05:29 | 5-4 | H 1 | |
| ASSIST by Senter, DJ | 05:29 | | | |
| REBOUND (DEF) by Senter, DJ | 05:06 | | | MISSED JUMPER by Lindsey, Deondrea |
| MISSED 3 PTR by Nixon, Jayson | 05:01 | | | |
| REBOUND (OFF) by (TEAM) | 04:56 | | | |
| | 04:56 | | | SUB IN: Doerger, Alex |
| | 04:56 | | | SUB OUT: Lindsey, Deondrea |
| GOOD! LAYUP by McNair, Trent [PNT] | 04:52 | 7-4 | H 3 | |
| REBOUND (DEF) by Senter, DJ | 04:16 | , . | 0 | MISSED JUMPER by Edwards, B.J. |
| MISSED LAYUP by Nixon, Jayson | 04:08 | | | REBOUND (DEF) by (TEAM) |
| • | 04:08 | | | REBOOND (DEI) by (TEAN) |
| SUB IN: Macintyre, George | | | | |
| SUB IN: Rasmussen, Alec | 04:02 | | | |
| SUB OUT: Nixon, Jayson | 04:02 | | | |
| SUB OUT: Senter, DJ | 04:02 | | | |
| | 03:58 | | | FOUL by Warren, Yesan (P1T2) |
| | 03:58 | | | TURNOVR by Warren, Yesan |
| MISSED JUMPER by Tanner, Tyler | 03:58 | | | BLOCK by Cain, Christopher |
| REBOUND (OFF) by Macintyre, George | 03:58 | | | |
| FOUL by Moss, Drey (P1T1) | 03:52 | | | |
| TURNOVR by Moss, Drey | 03:51 | | | |
| , , | 03:37 | | | TURNOVR by Cain, Christopher |
| STEAL by Tanner, Tyler | 03:35 | | | Territorite at a samily of miscopine. |
| MISSED LAYUP by Tanner, Tyler | 03:33 | | | |
| REBOUND (OFF) by Moss, Drey | 03:33 | | | |
| GOOD! TIP-IN by Moss, Drey [PNT] | | 9-4 | ЦΕ | |
| GOOD! TIP-IN by Moss, Drey [PNT] | 03:29 | | H 5 | COORL 2 DTD by Dathanas Brazalay |
| | 03:18 | 9-7 | H 2 | GOOD! 3 PTR by Patterson, Pressley |
| | 03:18 | | | ASSIST by Edwards, B.J. |
| SUB IN: Senter, DJ | 03:10 | | | |
| SUB OUT: Macintyre, George | 03:10 | | | |
| MISSED JUMPER by McNair, Trent | 02:52 | | | |
| REBOUND (OFF) by Senter, DJ | 02:52 | | | |
| MISSED JUMPER by Senter, DJ | 02:46 | | | REBOUND (DEF) by Edwards, B.J. |
| REBOUND (DEF) by McNair, Trent | 02:39 | | | MISSED 3 PTR by Patterson, Pressley |
| , , | 02:32 | | | FOUL by Patterson, Pressley (P1T3) |
| GOOD! JUMPER by McNair, Trent [PNT] | 02:30 | 11-7 | H 4 | ., |
| ASSIST by Moss, Drey | 02:30 | | | |
| | 02:30 | 11-10 | H 1 | GOOD! 3 PTR by Cain, Christopher |
| | 02:19 | 11-10 | 11.1 | ASSIST by Edwards, B.J. |
| MISSED LAVID by Tapper Tyler | | | | |
| MISSED LAYUP by Tanner, Tyler | 01:58 | | | REBOUND (DEF) by Edwards, B.J. |
| REBOUND (DEF) by Moss, Drey | 01:50 | 40.55 | | MISSED JUMPER by Patterson, Pressley |
| GOOD! LAYUP by Moss, Drey [FB/PNT] | 01:39 | 13-10 | H 3 | |
| FOUL by Moss, Drey (P2T2) | 01:04 | | | |
| SUB IN: Nixon, Jayson | 01:04 | | | SUB IN: Lindsey, Deondrea |
| SUB IN: Macintyre, George | 01:04 | | | SUB OUT: Doerger, Alex |
| SUB OUT: McNair, Trent | 01:04 | | | |
| SUB OUT: Moss, Drey | 01:04 | | | |
| , | 00:59 | | | MISSED JUMPER by Edwards, B.J. |
| | | | | |

Knoxville Catholic vs Brentwood Academy 03/03/22 5 p.m. at Cookeville, Tenn. (Hooper Eblen Center) 1st PERIOD Play-by-Play (Page 2)

| HOME TEAM: Brentwood Academy | Time Score | Margin VISITORS: Knoxville Catholic |
|--------------------------------|------------|-------------------------------------|
| REBOUND (DEF) by Tanner, Tyler | 00:59 | |
| MISSED 3 PTR by Nixon, Jayson | 00:03 | BLOCK by Cain, Christopher |
| | 00:00 | REBOUND (DEF) by (DEADBALL) |

Brentwood Academy 13, Knoxville Catholic 10

| | In | Off | 2nd | Fast | | |
|--------------------|-------|-----|--------|-------|-------|------------------------|
| 1st period-only | Paint | T/O | Chance | Break | Bench | |
| Knoxville Catholic | 4 | 0 | 0 | 4 | 0 | Score tied - 1 time. |
| Brentwood Academy | 10 | 2 | 4 | 4 | 0 | Lead changed - 1 time. |

Knoxville Catholic vs Brentwood Academy 03/03/22 5 p.m. at Cookeville, Tenn. (Hooper Eblen Center) 2nd PERIOD Play-by-Play (Page 1)

| Sub In Machingher George 08:00 | HOME TEAM: Brentwood Academy | Time | Score | Margin | VISITORS: Knoxville Catholic |
|--|------------------------------------|-------|--------|--------|--|
| SUB DUIL Media, Trent SUB GUIL Media, Drey GUIL Moss, Drey GUIL Senter, DJ SUB GUIL Senter, DJ GUIL Senter, DJ GUIL SENTER, DJ SUB GUIL Senter, DJ GUIL SENTER, DJ SUB GUIL SENTER, DJ GUIL SENTER | | | | ,-91 | |
| SUB DIT. Moss, Droy REBOUND (DEF) by Nixon, Jayson O7:49 REBOUND (DEF) by Warren, Yesan O7:33 O7:04 O7:03 O7:04 O7:03 O7:04 O7:05 O7:0 | SUB IN: Rasmussen, Alec | 08:00 | | | |
| REBOUND (DEF) by Nixon, Jayson 07:49 MISSED 3 PTR by Rasmussen, Alec 07:24 13-12 H 1 MISSED 3 PTR by Rasmussen, Decoration (DEF) by Marren, Yesan TURNOVR by Nixon, Jayson 07:02 MIS IN: Motals, Trent 07:02 MIS IN: MIS I | SUB OUT: McNair, Trent | 08:00 | | | |
| MISSED 3 PTR by Rasmussen, Alec | SUB OUT: Moss, Drey | 08:00 | | | |
| 12 | REBOUND (DEF) by Nixon, Jayson | 07:49 | | | MISSED 3 PTR by Lindsey, Deondrea |
| TURNOVR by NIXon, Jayson 07:02 SUB NI. McNair, Trent 07:02 SUB NI. McNair, Trent 07:02 SUB OUT: Nixon, Jayson (PITS) 08:16 CODD LAYUP by Macintyre, George (PNT) 08:32 SUB OUT: Nixon, Jayson (PITS) 08:16 SUB OUT: Nixon, Jayson (PITS) 08:16 SUB OUT: Namer, Tyler 08:08 SUB OUT: Namer, Tyler 08:01 MISSED LAYUP by Tanner, Tyler 08:01 SUB OUT: Namer, Tyler 08:01 MISSED 3 PTR by Macintyre, George 04:14 SUB OUT: Namer, Tyler 08:01 SUB OUT: Namer, Tyler 08:01 MISSED 3 PTR by Macintyre, George 04:14 SUB OUT: Namer, Tyler 08:01 MISSED 3 PTR by Macintyre, George 04:14 SUB OUT: Namer, Tyler 08:02 MISSED 3 PTR by Macintyre, George 04:14 SUB OUT: Namer, Tyler 08:02 MISSED 3 PTR by Macintyre, George 04:14 SUB OUT: Namer, Tyler 08:02 MISSED 3 PTR by Macintyre, George 04:14 SUB OUT: Namer, Tyler 08:14 SUB OUT | MISSED 3 PTR by Rasmussen, Alec | 07:33 | | | |
| SUB IN 1: Moss, Drey | | 07:24 | 13-12 | H 1 | GOOD! LAYUP by Cain, Christopher [PNT] |
| SUB IN: Moss, Drey SUB OUT: Senter, DJ SUB OUT: Senter, DJ TURNOVR by Tanner, Tyler OS 07 SUB OUT: Senter, DJ OS 10 SUB OUT: Senter, DJ SUB IN: Senter, DJ SUB IN: Senter, DJ SUB OUT: Resmussen, Alec OS 01 MISSED LAYUP by Lindsey, Deondrea [PNT] ASSIST by Edwards, B.J. REBOUND (DEF) by Edwards, B.J. REBOUND (DEF) by Edwards, B.J. SUB IN: Senter, DJ SUB OUT: Tanner, Tyler OS 01 MISSED 3 PTR by McNair, Trent ASSIST by Edwards, B.J. REBOUND (DEF) by Edwards, B.J. REBOUND (DEF) by Edwards, B.J. REBOUND (DEF) by Lindsey, Deondrea [PNT] ASSIST by Edwards, B.J. REBOUND (DEF) by Lindsey, Deondrea [PNT] ASSIST by Edwards, B.J. SUB IN: Senter, DJ SUB OUT: Tanner, Tyler OS 01 MISSED 3 PTR by McNair, Trent ASSIST by Edwards, B.J. REBOUND (DEF) by Lindsey, Deondrea MISSED LAYUP by Edwards, B.J. REBOUND (DEF) by Lindsey, Deondrea MISSED LAYUP by Edwards, B.J. REBOUND (DEF) by Lindsey, Deondrea MISSED LAYUP by Edwards, B.J. REBOUND (DEF) by Senter, DJ ASSIST by Caln, Christopher OX 12 ASSIST by Caln, Christopher OX 14 ASSIST by Caln, Christopher | TURNOVR by Nixon, Jayson | 07:03 | | | |
| SUB OUT. Name, Jayson SUB OUT. Senter: DI OF-02 REBOUND (DEF) by Rasmussen, Alec GOODI LAYUP by Macintyre, George (PNT) OF-032 ASSIST by Tanner, Tyler OF-04 ASSIST by Tanner, Tyler OF-05 OF-05 OF-06 OF-07 | SUB IN: McNair, Trent | 07:02 | | | |
| SUB OUT: Senter DJ | SUB IN: Moss, Drey | 07:02 | | | |
| REBOUND (DEF) by Rasmussen, Alec GOODIL LAYUP by Macintyre, George [PNT] ASSIST by Tanner, Tyler O6:32 ASSIST by Tanner, Tyler O6:16 O6:16 O6:16 O6:16 O6:16 O6:16 O6:16 O6:17 TURNOVR by Tanner, Tyler O6:09 O6:34 MISSED JETSHOT by Edwards, B.J. TURNOVR by Tanner, Tyler O6:09 O6:34 ASSIST by Edwards, B.J. TURNOVR by Tanner, Tyler O6:01 O6:01 TURNOVR by Tanner, Tyler O6:02 O6:07 O6:01 TURNOVR by Edwards, B.J. ASSIST by Edwards, B.J. TURNOVR by Edwards, B.J. ASSIST by Edwards, B.J. ASSIST by Edwards, B.J. TURNOVR by Moss, Drey O4:24 O4:24 TURNOVR by Moss, Drey O4:25 TURNOVR by Moss, Drey O4:26 TURNOVR by Moss, Drey O4:27 TURNOVR by Moss, Drey O4:28 TURNOVR by Moss, Drey O4:29 TURNOVR by Moss, Drey O4:29 TURNOVR by Moss, Drey O5:01 TURNOVR by Moss, Drey O5:01 TURNOVR by Moss, Drey O6:01 TURNOVR by Moss, Drey O7:01 TURNOVR by Edwards, B.J. TURNOVR by Tanner, Tyler O6:02 TURNOVR by Tanner, Tyler O7:02 TURNOVR by Tanner, Tyler O7:02 TURN | SUB OUT: Nixon, Jayson | 07:02 | | | |
| GOODI LAYUP by Macintyre, George [PNT] | | | | | |
| ASSIST by Tanner, Tyler FOUL by McNair, Trent (P1T3) 06:16 | | | | | MISSED JUMPER by Cain, Christopher |
| FOUL by McNair, Trent (P1T3) | | | 15-12 | H 3 | |
| O6:16 | | | | | |
| TURNOVR by Tanner, Tyler 06:05 05:34 15-15 T 2 GOOD! ET SHOT by Edwards, B.J. MISSED LAYUP by Tanner, Tyler 05:08 MISSED LAYUP by Tanner, Tyler 05:09 MISSED LAYUP by Tanner, Tyler 05:01 SUB IN : Senter, DJ SUB IN : Senter, DJ SUB OUT: Rasmussen, Alec SUB OUT: Tanner, Tyler OR: 15-17 OR: 15-17 OR: 15-17 OR: 15-18 MISSED LAYUP by Lindsey, Deondrea REBOUND (DEF) by Lindsey, Deondrea MISSED LAYUP by Edwards, B.J. STEAL by Cajn, Christopher OR: 15-17 OR | FOUL by McNair, Trent (P1T3) | | | | |
| TURNOVR by Tanner, Tyler 05:34 15-15 05:34 15-15 1-2 GOOD! LAYUP by Lindsey, Deondrea [PNT] 05:08 BLOCK by Edwards, B.J. ASSIST by Edwards, B.J. BLOCK by Edwards, B.J. TURNOVR by Edwards, B.J. TURNOVR by Edwards, B.J. SUB IN: Senter, DJ 05:01 SUB IN: Nixon, Jayson 05:01 SUB OIT: Rasmussen, Alec 05:01 SUB OIT: Ranner, Tyler 05:01 MISSED 3 PTR by McNair, Trent 404:24 GOOD! ASSIST by Edwards, B.J. TURNOVR by Moss, Drey 04:27 MISSED 3 PTR by Macintyre, George 04:14 REBOUND (DEF) by Senter, DJ 04:10 GOOD! ASSIST by Cain, Christopher 04:16 ASSIST by Cain, Christopher 04:17 ASSIST by Edwards, B.J. TURNOVR by Moss, Drey 04:21 ASSIST by Cain, Christopher 04:16 ASSIST by Cain, Christopher 04:16 ASSIST by Senter, DJ 05:42 SUB IN: Tanner, Tyler 03:42 SUB OIT: Moss, Drey 04:52 ASSIST by Cain, Christopher 04:64 ASSIST by Cain, Christopher 05:64 ASSIST by Cain, Christopher 06:75 ASSIST by Cain, Christopher 07:75 ASSIST by Cain, Christopher 08:42 ASSIST by Cain, Christopher 09:42 ASSIST by Cain, Christopher 09:43 ASSIST | | | | | |
| 05:34 15-15 T 2 GOODI LAYUP by Lindsey, Deondrea [PNT] O5:34 ASSIST by Edwards, B.J. | | | 15-13 | H 2 | GOOD! FT SHOT by Edwards, B.J. |
| MISSED LAYUP by Tanner, Tyler 05:08 05:07 05:01 05:08 05:07 05:01 05:01 SUB IN : Senter, DJ 05:01 SUB IN : Nixon, Jayson 05:01 SUB OUT: Tanner, Tyler 05:01 MISSED 3 PTR by McNair, Trent REBOUND (DEF) by Senter, DJ 04:14 GOODJ 3 PTR by McNair, Trent 04:11 SUBIN : Tanner, Tyler 05:01 MISSED 3 PTR by McNair, Trent 04:14 SSIST by Senter, DJ 04:14 ASSIST by Edwards, B.J. REBOUND (DEF) by Lindsey, Deondrea MISSED LAYUP by Edwards, B.J. MISSED 3 PTR by McNair, Trent 04:14 ASSIST by Cain, Christopher 04:27 GOODI JAYUP by Edwards, B.J. FIE/PNT] MISSED 3 PTR by McNair, Trent 04:11 GOODI 3 PTR by McNair, Trent 04:11 FOUL by Moss, Drey 04:27 SUB IN : Tanner, Tyler 03:42 SUB IN : Tanner, Tyler 03:42 SUB IN : Tanner, Tyler 03:42 SUB IN : Tanner, Tyler 03:28 SUB IN : Rasmussen, Alec 02:52 SUB OUT: Moss, Drey 04:57 MISSED 3 PTR by McNair, Trent 03:28 COODI JAWPER by McNair, Trent 03:28 SUB OUT: Moss, Drey 03:42 SUB OUT: Moss, Drey 02:52 MISSED 3 PTR by McNair, Trent 02:17 REBOUND (DEF) by Patterson, Pressley MISSED JAYUP by Nixon, Jayson 01:02 MISSED JAYUP by Nixon, Jayson 01:05 KERDUND (DEF) by Patterson, Pressley MISSED JAYUP by Nixon, Jayson 01:06 KERDUND (DEF) by Patterson, Pressley MISSED JAYUP by Nixon, Jayson 01:02 KEBOUND (DEF) by Patterson, Pressley | TURNOVR by Tanner, Tyler | | | | |
| MISSED LAYUP by Tanner, Tyler 05:01 05:07 05:01 TURNOVR by Edwards, B.J. REBOUND (DEF) by Lindsey, Deondrea REBOUND (DEF) by Moss, Drey 04:34 MISSED LAYUP by Edwards, B.J. TURNOVR by Moss, Drey 04:27 STEAL by Cain, Christopher 04:16 MISSED 3 PTR by McAintyre, George 04:14 REBOUND (OFF) by Senter, DJ 04:11 ASSIST by Cain, Christopher 04:11 ASSIST by Senter, DJ 03:42 GOOD! JUMPER by McNair, Trent 03:42 GOOD! JUMPER by McNair, Trent 03:28 COOD! MISSED 3 PTR by McNair, Trent 02:52 MISSED 3 PTR by McNair, Trent 02:52 MISSED 3 PTR by McNair, Trent 02:52 MISSED 3 PTR by McNair, Trent 02:01 MISSED 3 PTR by Cain, Christopher REBOUND (DEF) by Patterson, Pressley MISSED JUMPER by Edwards, B.J. TURNOVR by Senter, DJ 01:34 COOD! A PTR by Cain, Christopher REBOUND (DEF) by Patterson, Pressley MISSED JAYLP by Nixon, Jayson 01:07 STEAL by Warren, Yesan MISSED JAYLP by Nixon, Jayson 01:02 MISSED JAYLP by Nixon, Jayson 01:02 MISSED JAYLP by Nixon, Jayson 01:02 MISSED JAYLP by Nixon, Jayson MISSED JAYLP by Nixon, Jayson | | | 15-15 | T 2 | |
| O5:07 REBOUND (DEF) by Edwards, B.J. | | | | | |
| Description | MISSED LAYUP by Tanner, Tyler | | | | |
| Sub In Senter, D. | | | | | |
| SUB IN : Nixon, Jayson O5: 01 SUB OUT: Rasmussen, Alec O5: 01 SUB OUT: Rasmussen, Alec O5: 01 SUB OUT: Tanner, Tyler O4: 43 MISSED LAYUP by Edwards, B.J. TURNOVR by Moss, Drey O4: 24 15-17 V.2 GOOD! LAYUP by Edwards, B.J. [FB/PNT] O4: 14 ASSIST by Cain, Christopher O4: 14 ASSIST by Cain, Christopher O4: 14 ASSIST by Senter, D.J. O4: 14 ASSIST by Senter, D.J. O4: 11 18-17 H.1 ASSIST by Senter, D.J. O4: 14 ASSIST by Senter, D.J. O4: 14 ASSIST by Senter, D.J. O4: 14 ASSIST by Senter, D.J. O4: 15 O5: 04: 05: 05: 05: 05: 05: 05: 05: 05: 05: 05 | | | | | TURNOVR by Edwards, B.J. |
| SUB DUT: Ranner, Tyler 05:01 SUB OUT: Tanner, Tyler 05:01 MISSED 3 PTR by McNair, Trent 04:43 REBOUND (DEF) by Lindsey, Deondrea REBOUND (DEF) by Moss, Drey 04:34 MISSED LAYUP by Edwards, B.J. TURNOVR by Moss, Drey 04:27 STEAL by Cain, Christopher MISSED 3 PTR by Macintyre, George 04:16 ASSIST by Cain, Christopher MISSED 3 PTR by Macintyre, George 04:14 ASSIST by Cain, Christopher MISSED 3 PTR by McNair, Trent 04:11 B-17 H 1 GOOD! 3 PTR by McNair, Trent 04:11 B-17 H 1 FOUL by Moss, Drey (P3T4) 03:42 18-18 T 3 GOOD! FT SHOT by Cain, Christopher SUB IN: Tanner, Tyler 03:42 18-19 V 1 GOOD! FT SHOT by Cain, Christopher SUB IN: Tanner, Tyler 03:42 CGOD! JUMPER by McNair, Trent 03:42 GOOD! FT SHOT by Warren, Yesan GOOD! JUMPER by McNair, Trent 03:28 20-19 H 1 ASSIST by Tanner, Tyler MISSED 3 PTR BOT by Warren, Yesan SUB IN: Rasmussen, Alec 02:52 MISSED 3 PTR by McNair, Trent 02:52 MISS | | | | | |
| SUB OUT: Tanner, Tyler | • | | | | |
| MISSED 3 PTR by McNair, Trent 04:43 REBOUND (DEF) by Lindsey, Deondrea REBOUND (DEF) by Moss, Drey 04:34 MISSED LAYUP by Edwards, B.J. TURNOVR by Moss, Drey 04:24 15-17 V 2 GOOD! LAYUP by Edwards, B.J. [FB/PNT] MISSED 3 PTR by Macintyre, George 04:14 ASSIST by Cain, Christopher MISSED 3 PTR by McNair, Trent 04:14 ASSIST by Cain, Christopher REBOUND (OFF) by Senter, DJ 04:11 18-17 H 1 GOOD! 3 PTR by McNair, Trent 04:11 18-17 H 1 ASSIST by Senter, DJ 04:11 18-17 H 1 FOUL by Moss, Drey (P3T4) 03:42 18-18 T 3 GOOD! FT SHOT by Cain, Christopher SUB IN: Tanner, Tyler 03:42 18-19 V 1 GOOD! FT SHOT by Cain, Christopher SUB IN: Tanner, Tyler 03:42 20-19 H 1 ASSIST by Cain, Christopher SUB OUT: Moss, Drey 03:42 20-19 H 1 ASSIST by Cain, Christopher SUB IN: Tanner, Tyler 03:28 20-19 H 1 ASSIST by Cain, Christopher SUB IN: Rasmussen, Alec 02 | | | | | |
| REBOUND (DEF) by Moss, Drey | | | | | DEDOLIND (DEE) builting de sur De sur dons |
| TURNOVR by Moss, Drey 04:27 04:16 04:16 04:16 04:16 04:16 04:17 04:16 04:16 04:17 04:16 04:17 04:16 04:16 04:17 04:16 04:17 04:16 04:17 04:16 04:17 04:16 04:17 04:17 04:16 04:17 04:17 04:17 04:18 04:11 0 | | | | | |
| 04:24 15-17 V 2 GOOD! LAYUP by Edwards, B.J. [FB/PNT] O4:16 ASSIST by Cain, Christopher | | | | | |
| MISSED 3 PTR by Macintyre, George O4:14 | TURNOVR by Moss, Drey | | 15 17 | W a | |
| MISSED 3 PTR by Macintyre, George 04:14 REBOUND (OFF) by Senter, DJ 04:14 GOODI 3 PTR by McNair, Trent 04:11 18-17 H 1 ASSIST by Senter, DJ 04:11 FOUL by Moss, Drey (P3T4) 03:42 18-18 T 3 GOODI FT SHOT by Cain, Christopher SUB IN : Tanner, Tyler 03:42 18-19 V 1 GOOD! FT SHOT by Cain, Christopher SUB OUT: Moss, Drey 03:42 03:42 03:42 00:41 | | | 15-17 | V Z | |
| REBOUND (OFF) by Senter, DJ GOOD! 3 PTR by McNair, Trent ASSIST by Senter, DJ POUL by Moss, Drey (P3T4) 03:42 18-18 03:42 18-19 04:11 FOUL by Moss, Drey (P3T4) 03:42 18-19 03:42 18-19 04:11 FOUL by Moss, Drey (P3T4) 03:42 18-19 03:42 GOOD! FT SHOT by Cain, Christopher SUB IN: Tanner, Tyler 03:42 GOOD! JUMPER by McNair, Trent 03:28 GOOD! JUMPER by McNair, Trent 03:28 FOUL by Nixon, Jayson (P1T5) 02:52 SUB OUT: Macintyre, George MISSED 3 PTR by McNair, Trent 02:17 REBOUND (DEF) by Senter, DJ 02:01 REBOUND (DEF) by Senter, DJ 02:01 REBOUND (DEF) by Patterson, Pressley MISSED 3 PTR by Cain, Christopher REBOUND (DEF) by Patterson, Pressley MISSED 3 PTR by Cain, Christopher REBOUND (DEF) by Patterson, Pressley MISSED 3 PTR by Cain, Christopher REBOUND (OFF) by Patterson, Pressley GOOD! LAYUP by Nixon, Jayson [PNT] 01:07 STEAL by Warren, Yesan TURNOVR by Edwards, B.J. TURNOVR by Tanner, Tyler 01:01 REBOUND (DEF) by Patterson, Pressley MISSED 3 PTR by Patterson, Pressley REBOUND (DEF) by Nixon, Jayson REBOUND (DEF) by Nixon, Jayson O0:54 REBOUND (DEF) by Edwards, B.J. | MISSED 2 DTD by Maginture Coorgo | | | | ASSIST by Calif, Christopher |
| GOOD! 3 PTR by McNair, Trent ASSIST by Senter, DJ O4:11 FOUL by Moss, Drey (P3T4) O3:42 18-18 T 3 GOOD! FT SHOT by Cain, Christopher O3:42 18-19 V 1 GOOD! FT SHOT by Cain, Christopher O3:42 SUB IN: Tanner, Tyler O3:42 SUB OUT: Moss, Drey O3:42 GOOD! JUMPER by McNair, Trent O3:28 FOUL by Nixon, Jayson (P1T5) O2:52 SUB IN: Rasmussen, Alec O2:52 SUB OUT: Macintyre, George O2:52 SUB OUT: Macintyre, George O2:52 MISSED 3 PTR by McNair, Trent O2:17 REBOUND (DEF) by Senter, DJ O2:01 WISSED JUMPER by Cain, Christopher O2:01 WISSED JUMPER by Patterson, Pressley MISSED JUMPER by Edwards, B.J. TURNOVR by Senter, DJ O1:36 TURNOVR by Tanner, Tyler O1:11 O1:07 STEAL by Warren, Yesan MISSED 3 PTR by Patterson, Pressley MISSED 3 PTR by Cain, Christopher REBOUND (DFF) by Patterson, Pressley TURNOVR by Tanner, Tyler O1:11 O1:07 STEAL by Warren, Yesan MISSED 3 PTR by Patterson, Pressley TURNOVR by Tanner, Tyler O1:01 STEAL by Warren, Yesan MISSED 3 PTR by Patterson, Pressley REBOUND (DEF) by Nixon, Jayson O0:54 REBOUND (DEF) by Edwards, B.J. | | | | | |
| ASSIST by Senter, DJ FOUL by Moss, Drey (P3T4) 03: 42 18-18 T 3 GOOD! FT SHOT by Cain, Christopher 03: 42 SUB IN: Tanner, Tyler SUB OUT: Moss, Drey GOOD! JUMPER by McNair, Trent ASSIST by Tanner, Tyler O3: 28 FOUL by Nixon, Jayson (P1T5) REBOUND (DEF) by Rasmussen, Alec SUB OUT: Macintyre, George MISSED 3 PTR by McNair, Trent O2: 17 REBOUND (DEF) by Senter, DJ O2: 01 GOOD! FT SHOT by Warren, Yesan MISSED FT SHOT by Warren, Yesan MISSED FT SHOT by Warren, Yesan MISSED JUMPER by Edwards, B.J. TURNOVR by Senter, DJ O2: 01 MISSED 3 PTR by Cain, Christopher REBOUND (DEF) by Patterson, Pressley MISSED 3 PTR by Cain, Christopher REBOUND (OFF) by Patterson, Pressley MISSED 3 PTR by Cain, Christopher REBOUND (OFF) by Patterson, Pressley O1: 57 O2: 01 MISSED 3 PTR by Patterson, Pressley GOOD! LAYUP by Nixon, Jayson [PNT] O1: 36 TURNOVR by Tanner, Tyler REBOUND (DEF) by Nixon, Jayson REBOUND (DEF) by Nixon, Jayson O0: 54 REBOUND (DEF) by Patterson, Pressley MISSED 3 PTR by Patterson, Pressley MISSED 3 PTR by Patterson, Pressley REBOUND (DEF) by Nixon, Jayson REBOUND (DEF) by Nixon, Jayson O1: 02 MISSED 3 PTR by Patterson, Pressley REBOUND (DEF) by Nixon, Pressley MISSED 3 PTR by Patterson, Pressley REBOUND (DEF) by Nixon, Pressley REBOUND (DEF) by Nixon, Pressley REBOUND (DEF) by Nixon, Pressley MISSED 3 PTR by Patterson, Pressley REBOUND (DEF) by Nixon, Pressley REBOUND (DEF) by Nixon, Pressley MISSED 3 PTR by Patterson, Pressley REBOUND (DEF) by Nixon, Pressley MISSED 3 PTR by Patterson, Pressley REBOUND (DEF) by Nixon, Pressley MISSED 3 PTR by Patterson, Pressle | | | 10 17 | ⊔ 1 | |
| FOUL by Moss, Drey (P3T4) 03:42 18-18 03:42 18-19 V 1 GOOD! FT SHOT by Cain, Christopher 03:42 SUB IN: Tanner, Tyler 03:42 GOOD! JJMPER by McNair, Trent 03:28 FOUL by Nixon, Jayson (P1T5) CUL by Nixon, Jayson CUL 52 CUL 52 | | | 10-17 | 11 1 | |
| SUB IN : Tanner, Tyler | | | 18-18 | ТЗ | GOODLET SHOT by Cain, Christopher |
| SUB IN : Tanner, Tyler 03: 42 SUB OUT: Moss, Drey 03: 42 GOOD! JUMPER by McNair, Trent 03: 28 20-19 H 1 ASSIST by Tanner, Tyler 03: 28 20-20 T 4 GOOD! FT SHOT by Warren, Yesan FOUL by Nixon, Jayson (P1T5) 02: 52 MISSED FT SHOT by Warren, Yesan REBOUND (DEF) by Rasmussen, Alec 02: 52 MISSED FT SHOT by Warren, Yesan SUB IN : Rasmussen, Alec 02: 52 MISSED SHOT by Warren, Yesan SUB OUT: Macintyre, George 02: 52 MISSED 3 PTR by McNair, Trent 02: 17 REBOUND (DEF) by Patterson, Pressley REBOUND (DEF) by Senter, DJ 02: 13 MISSED JUMPER by Edwards, B.J. TURNOVR by Senter, DJ 02: 01 MISSED 3 PTR by Cain, Christopher 02: 01 REBOUND (OFF) by Patterson, Pressley GOOD! LAYUP by Nixon, Jayson [PNT] 01: 42 22-23 V 1 01: 07 STEAL by Warren, Yesan REBOUND (DEF) by Nixon, Jayson 01: 02 MISSED 3 PTR by Patterson, Pressley MISSED LAYUP by Nixon, Jayson 00: 54 REBOUND (DEF) by Edwards, B.J. | 100L by 11033, DICY (1314) | | | | |
| SUB OUT: Moss, Drey GOOD! JUMPER by McNair, Trent O3: 28 GOOD! JUMPER by McNair, Trent O3: 28 FOUL by Nixon, Jayson (P1T5) O2: 52 SUB OUT: Moss, Drey GOOD! FT SHOT by Warren, Yesan REBOUND (DEF) by Rasmussen, Alec O2: 52 SUB OUT: Macintyre, George MISSED 3 PTR by McNair, Trent O2: 17 REBOUND (DEF) by Patterson, Pressley REBOUND (DEF) by Senter, DJ O2: 09 REBOUND (DEF) by Senter, DJ O2: 01 MISSED 3 PTR by Cain, Christopher O2: 01 REBOUND (OFF) by Patterson, Pressley MISSED 3 PTR by Cain, Christopher O2: 01 REBOUND (OFF) by Patterson, Pressley O1: 57 O2: 02 GOOD! LAYUP by Nixon, Jayson [PNT] O1: 42 D1: 36 TURNOVR by Tanner, Tyler O1: 10 TURNOVR by Tanner, Tyler O1: 01 STEAL by Warren, Yesan REBOUND (DEF) by Nixon, Jayson MISSED 3 PTR by Patterson, Pressley MISSED 3 PTR by Patterson, Pressley MISSED 3 PTR by Patterson, Pressley REBOUND (DEF) by Nixon, Jayson O1: 02 MISSED 3 PTR by Patterson, Pressley MISSED 3 PTR by Patterson, Pressley REBOUND (DEF) by Nixon, Jayson O1: 02 MISSED 3 PTR by Patterson, Pressley REBOUND (DEF) by Nixon, Jayson O1: 02 MISSED 3 PTR by Patterson, Pressley REBOUND (DEF) by Edwards, B.J. | SUR IN : Tanner Tyler | | 10 17 | V 1 | GOOD: 11 Shot by cam, christopher |
| GOOD! JUMPER by McNair, Trent ASSIST by Tanner, Tyler FOUL by Nixon, Jayson (P1T5) REBOUND (DEF) by Rasmussen, Alec SUB IN: Rasmussen, Alec SUB OUT: Macintyre, George MISSED 3 PTR by McNair, Trent REBOUND (DEF) by Senter, DJ TURNOVR by Senter, DJ GOOD! LAYUP by Nixon, Jayson [PNT] TURNOVR by Tanner, Tyler REBOUND (DEF) by Nixon, Jayson REBOUND (DEF) by Nixon, Jayson REBOUND (DEF) by Nixon, Jayson O1:02 MISSED 3 PTR by McNair, Christopher REBOUND (DEF) by Patterson, Pressley MISSED 3 PTR by Cain, Christopher REBOUND (OFF) by Patterson, Pressley O1:57 O1:42 O2:2-23 V 3 GOOD! LAYUP by Nixon, Jayson [PNT] O1:36 TURNOVR by Edwards, B.J. TURNOVR by Tanner, Tyler O1:07 STEAL by Warren, Yesan MISSED 3 PTR by Patterson, Pressley REBOUND (DEF) by Nixon, Jayson O1:02 MISSED 3 PTR by Patterson, Pressley MISSED 3 PTR by Patterson, Pressley MISSED 1 PTR by Patterson, Pressley MISSED LAYUP by Nixon, Jayson O1:02 MISSED 1 PTR by Patterson, Pressley MISSED LAYUP by Nixon, Jayson O1:04 | • | | | | |
| ASSIST by Tanner, Tyler FOUL by Nixon, Jayson (P1T5) O2:52 Z0-20 T 4 GOOD! FT SHOT by Warren, Yesan REBOUND (DEF) by Rasmussen, Alec SUB IN: Rasmussen, Alec SUB OUT: Macintyre, George MISSED 3 PTR by McNair, Trent O2:17 REBOUND (DEF) by Patterson, Pressley REBOUND (DEF) by Senter, DJ O2:09 WISSED 3 PTR by Cain, Christopher O2:01 REBOUND (OFF) by Patterson, Pressley MISSED 3 PTR by Cain, Christopher O2:01 REBOUND (OFF) by Patterson, Pressley O1:57 Z0-23 V 3 GOOD! LAYUP by Nixon, Jayson [PNT] O1:36 TURNOVR by Tanner, Tyler O1:07 STEAL by Warren, Yesan MISSED 3 PTR by Patterson, Pressley MISSED 3 PTR by Patterson, Pressley MISSED 3 PTR by Patterson, Pressley O1:57 STEAL by Warren, Yesan MISSED 3 PTR by Patterson, Pressley MISSED 1 PTR by Patterson, Pressley MISSED 3 PTR by Patterson, Pressley MISSED 1 PTR by Patterson, Pressley MISSED 3 PTR by Patterson, Pressley MISSED 1 PTR by Patterson, Pressley | | | 20-19 | H 1 | |
| FOUL by Nixon, Jayson (P1T5) REBOUND (DEF) by Rasmussen, Alec SUB IN: Rasmussen, Alec SUB OUT: Macintyre, George MISSED 3 PTR by McNair, Trent REBOUND (DEF) by Senter, DJ TURNOVR by Senter, DJ GOOD! LAYUP by Nixon, Jayson [PNT] TURNOVR by Tanner, Tyler REBOUND (DEF) by Nixon, Jayson O2:52 MISSED T SHOT by Warren, Yesan MISSED FT SHOT by Warren, Yesan MISSED JUMPER by Edwards, B.J. TURNOVR by Fatterson, Pressley O1:57 O1:42 O2:01 TURNOVR by Edwards, B.J. TURNOVR by Warren, Yesan MISSED 3 PTR by Patterson, Pressley O1:01 TURNOVR by Warren, Yesan MISSED 3 PTR by Patterson, Pressley MISSED 1 PTR by Patterson, Pressley MISSED 3 PTR by Patterson, Pressley MISSED 3 PTR by Patterson, Pressley MISSED 1 PTR by Patterson, Pressley MISSED 3 PTR by Patterson, Pressley MISSED 1 PTR by Patterson, Pressley MISSED 3 PTR by Patterson, Pressley MISSED 3 PTR by Patterson, Pressley MISSED 1 PTR by Patterson, Pressley MISSED 3 PTR by Patterson, Pressley MISSED 1 PTR by P | | | 20 . , | | |
| REBOUND (DEF) by Rasmussen, Alec SUB IN: Rasmussen, Alec SUB OUT: Macintyre, George MISSED 3 PTR by McNair, Trent REBOUND (DEF) by Senter, DJ TURNOVR by Senter, DJ O2:01 GOOD! LAYUP by Nixon, Jayson REBOUND (DEF) by Nixon, Jayson REBOUND (DEF) by Nixon, Jayson MISSED 3 PTR SHOT by Warren, Yesan MISSED FT SHOT by Warren, Yesan MISSED JUMPER by Edwards, B.J. MISSED JUMPER by Edwards, B.J. MISSED 3 PTR by Patterson, Pressley V 3 GOOD! 3 PTR by Patterson, Pressley TURNOVR by Tanner, Tyler O1:07 STEAL by Warren, Yesan MISSED 3 PTR by Patterson, Pressley MISSED 3 PTR by Patterson, Pressley MISSED 1 PTR by Patterson, Pressley MISSED 3 PTR by Patterson, Pressley MISSED LAYUP by Nixon, Jayson O0:54 MISSED UND (DEF) by Edwards, B.J. | | | 20-20 | T 4 | GOOD! FT SHOT by Warren, Yesan |
| SUB IN: Rasmussen, Alec SUB OUT: Macintyre, George MISSED 3 PTR by McNair, Trent REBOUND (DEF) by Senter, DJ O2:13 MISSED JUMPER by Edwards, B.J. TURNOVR by Senter, DJ O2:01 MISSED 3 PTR by Cain, Christopher O2:01 REBOUND (OFF) by Patterson, Pressley MISSED 3 PTR by Cain, Christopher O2:01 REBOUND (OFF) by Patterson, Pressley O1:57 O1:57 O1:42 O1:36 TURNOVR by Tanner, Tyler TURNOVR by Tanner, Tyler O1:07 STEAL by Warren, Yesan MISSED 3 PTR by Patterson, Pressley MISSED 1 PTR by Patterson, Pressley MISSED 1 PTR by Patterson, Pressley MISSED 1 PTR by Patterson, Pressley MISSED 3 PTR by Patterson, Pressley MISSED LAYUP by Nixon, Jayson O0:54 | | | | | |
| SUB OUT: Macintyre, George MISSED 3 PTR by McNair, Trent 02:17 REBOUND (DEF) by Patterson, Pressley MISSED JUMPER by Edwards, B.J. TURNOVR by Senter, DJ 02:09 MISSED 3 PTR by Cain, Christopher 02:01 REBOUND (OFF) by Patterson, Pressley 01:57 20-23 V 3 GOOD! LAYUP by Nixon, Jayson [PNT] 01:42 01:36 TURNOVR by Edwards, B.J. TURNOVR by Edwards, B.J. TURNOVR by Tanner, Tyler 01:07 STEAL by Warren, Yesan REBOUND (DEF) by Nixon, Jayson 01:02 MISSED 3 PTR by Patterson, Pressley MISSED 1 PTR by Patterson, Pressley MISSED LAYUP by Nixon, Jayson 00:54 | | | | | , |
| MISSED 3 PTR by McNair, Trent REBOUND (DEF) by Senter, DJ O2:13 MISSED JUMPER by Edwards, B.J. TURNOVR by Senter, DJ O2:09 MISSED 3 PTR by Cain, Christopher REBOUND (OFF) by Patterson, Pressley O1:57 O2:01 REBOUND (OFF) by Patterson, Pressley O1:57 O1:42 O1:36 TURNOVR by Tanner, Tyler O1:11 REBOUND (DEF) by Patterson, Pressley O1:57 O1:11 STEAL by Warren, Yesan REBOUND (DEF) by Nixon, Jayson MISSED 3 PTR by Patterson, Pressley O1:07 STEAL by Warren, Yesan REBOUND (DEF) by Nixon, Jayson O1:02 MISSED 3 PTR by Patterson, Pressley REBOUND (DEF) by Nixon, Jayson O0:54 REBOUND (DEF) by Edwards, B.J. | | | | | |
| REBOUND (DEF) by Senter, DJ TURNOVR by Senter, DJ O2:09 MISSED JUMPER by Edwards, B.J. MISSED 3 PTR by Cain, Christopher REBOUND (OFF) by Patterson, Pressley O1:57 20-23 V 3 GOOD! 3 PTR by Patterson, Pressley O1:42 22-23 V 1 O1:36 TURNOVR by Edwards, B.J. TURNOVR by Tanner, Tyler O1:07 STEAL by Warren, Yesan REBOUND (DEF) by Nixon, Jayson O1:02 MISSED 3 PTR by Patterson, Pressley MISSED 3 PTR by Patterson, Pressley REBOUND (DEF) by Nixon, Jayson O1:02 MISSED 3 PTR by Patterson, Pressley MISSED 1 PTR by Patterson, Pressley MISSED 2 PTR by Patterson, Pressley MISSED 3 PTR by Patterson, Pressley | | | | | REBOUND (DEF) by Patterson, Pressley |
| O2:01 MISSED 3 PTR by Cain, Christopher O2:01 REBOUND (OFF) by Patterson, Pressley O1:57 20-23 V 3 GOOD! 3 PTR by Patterson, Pressley GOOD! LAYUP by Nixon, Jayson [PNT] O1:42 22-23 V 1 O1:36 TURNOVR by Edwards, B.J. TURNOVR by Tanner, Tyler O1:07 STEAL by Warren, Yesan REBOUND (DEF) by Nixon, Jayson O1:02 MISSED 3 PTR by Patterson, Pressley MISSED LAYUP by Nixon, Jayson O0:54 REBOUND (DEF) by Edwards, B.J. | | | | | |
| O2:01 MISSED 3 PTR by Cain, Christopher O2:01 REBOUND (OFF) by Patterson, Pressley O1:57 20-23 V 3 GOOD! 3 PTR by Patterson, Pressley GOOD! LAYUP by Nixon, Jayson [PNT] O1:42 22-23 V 1 O1:36 TURNOVR by Edwards, B.J. TURNOVR by Tanner, Tyler O1:07 STEAL by Warren, Yesan REBOUND (DEF) by Nixon, Jayson O1:02 MISSED 3 PTR by Patterson, Pressley MISSED LAYUP by Nixon, Jayson O0:54 REBOUND (DEF) by Edwards, B.J. | | | | | |
| O2:01 REBOUND (OFF) by Patterson, Pressley O1:57 20-23 V 3 GOOD! 3 PTR by Patterson, Pressley GOOD! LAYUP by Nixon, Jayson [PNT] O1:42 22-23 V 1 O1:36 TURNOVR by Edwards, B.J. TURNOVR by Tanner, Tyler O1:07 STEAL by Warren, Yesan REBOUND (DEF) by Nixon, Jayson O1:02 MISSED 3 PTR by Patterson, Pressley MISSED LAYUP by Nixon, Jayson O0:54 REBOUND (DEF) by Edwards, B.J. | • | | | | MISSED 3 PTR by Cain, Christopher |
| GOOD! LAYUP by Nixon, Jayson [PNT] 01:42 22-23 V 1 01:36 TURNOVR by Edwards, B.J. TURNOVR by Tanner, Tyler 01:07 STEAL by Warren, Yesan REBOUND (DEF) by Nixon, Jayson 01:02 MISSED 3 PTR by Patterson, Pressley MISSED LAYUP by Nixon, Jayson 00:54 REBOUND (DEF) by Edwards, B.J. | | 02:01 | | | REBOUND (OFF) by Patterson, Pressley |
| O1:36 TURNOVR by Edwards, B.J. TURNOVR by Tanner, Tyler O1:01 STEAL by Warren, Yesan REBOUND (DEF) by Nixon, Jayson O1:02 MISSED LAYUP by Nixon, Jayson O0:54 REBOUND (DEF) by Edwards, B.J. | | 01:57 | 20-23 | V 3 | |
| TURNOVR by Tanner, Tyler 01:36 TURNOVR by Edwards, B.J. 01:11 01:07 STEAL by Warren, Yesan REBOUND (DEF) by Nixon, Jayson 01:02 MISSED 13 PTR by Patterson, Pressley MISSED LAYUP by Nixon, Jayson 00:54 REBOUND (DEF) by Edwards, B.J. | GOOD! LAYUP by Nixon, Jayson [PNT] | | 22-23 | V 1 | |
| 01:07 STEAL by Warren, Yesan REBOUND (DEF) by Nixon, Jayson 01:02 MISSED 3 PTR by Patterson, Pressley MISSED LAYUP by Nixon, Jayson 00:54 REBOUND (DEF) by Edwards, B.J. | · | 01:36 | | | TURNOVR by Edwards, B.J. |
| REBOUND (DEF) by Nixon, Jayson 01:02 MISSED 3 PTR by Patterson, Pressley MISSED LAYUP by Nixon, Jayson 00:54 REBOUND (DEF) by Edwards, B.J. | TURNOVR by Tanner, Tyler | 01:11 | | | |
| MISSED LAYUP by Nixon, Jayson 00:54 REBOUND (DEF) by Edwards, B.J. | | | | | |
| | | | | | |
| 00:43 MISSED 3 PTR by Patterson, Pressley | MISSED LAYUP by Nixon, Jayson | | | | |
| | | 00:43 | | | MISSED 3 PTR by Patterson, Pressley |

Knoxville Catholic vs Brentwood Academy 03/03/22 5 p.m. at Cookeville, Tenn. (Hooper Eblen Center) 2nd PERI OD Play-by-Play (Page 2)

| HOME TEAM: Brentwood Academy | Time | Score | Margin | VISITORS: Knoxville Catholic |
|------------------------------------|-------|-------|--------|-------------------------------|
| REBOUND (DEF) by Senter, DJ | 00:43 | | | |
| GOOD! LAYUP by McNair, Trent [PNT] | 00:05 | 24-23 | H 1 | |
| ASSIST by Rasmussen, Alec | 00:05 | | | |
| REBOUND (DEF) by (DEADBALL) | 00:01 | | | MISSED 3 PTR by Edwards, B.J. |

Brentwood Academy 24, Knoxville Catholic 23

| | In | Off | 2nd | Fast | | |
|--------------------|-------|-----|--------|-------|-------|-------------------------|
| 2nd period-only | Paint | T/O | Chance | Break | Bench | |
| Knoxville Catholic | 6 | 7 | 3 | 2 | 0 | Score tied - 3 times. |
| Brentwood Academy | 6 | 0 | 3 | 0 | 2 | Lead changed - 6 times. |

Knoxville Catholic vs Brentwood Academy 03/03/22 5 p.m. at Cookeville, Tenn. (Hooper Eblen Center) 3rd PERIOD Play-by-Play (Page 1)

| HOME TEAM: Brentwood Academy | Time | Score | Margin | VISITORS: Knoxville Catholic |
|--|-------|-------|--------|--|
| SUB IN: Rasmussen, Alec | 08:00 | | | |
| SUB OUT: Moss, Drey | 08:00 | | | |
| GOOD! JUMPER by Rasmussen, Alec [PNT] | 07:07 | 26-23 | H 3 | |
| , | 06:51 | | | TURNOVR by Cain, Christopher |
| | 06:51 | | | FOUL by Cain, Christopher (P1T1) |
| MISSED 3 PTR by Tanner, Tyler | 06:23 | | | REBOUND (DEF) by Cain, Christopher |
| , and the second | 06:18 | | | TURNOVR by Cain, Christopher |
| GOOD! 3 PTR by Nixon, Jayson | 06:14 | 29-23 | Н 6 | · |
| ASSIST by Tanner, Tyler | 06:14 | | | |
| | 05:58 | 29-25 | H 4 | GOOD! JUMPER by Edwards, B.J. |
| MISSED LAYUP by Senter, DJ | 05:42 | | | BLOCK by Edwards, B.J. |
| | 05:39 | | | REBOUND (DEF) by Edwards, B.J. |
| | 05:36 | 29-27 | H 2 | GOOD! LAYUP by Edwards, B.J. [PNT] |
| FOUL by Senter, DJ (P1T1) | 05:36 | 29-28 | H 1 | GOOD! FT SHOT by Edwards, B.J. |
| GOOD! LAYUP by Tanner, Tyler [PNT] | 05:30 | 31-28 | H 3 | · |
| | 05:17 | | | MISSED 3 PTR by Edwards, B.J. |
| | 05:17 | | | REBOUND (OFF) by Warren, Yesan |
| | 05:14 | 31-30 | H 1 | GOOD! LAYUP by Warren, Yesan [PNT] |
| SUB IN: Moss, Drey | 04:50 | | | |
| SUB OUT: Rasmussen, Alec | 04:50 | | | |
| MISSED LAYUP by McNair, Trent | 04:45 | | | BLOCK by Edwards, B.J. |
| | 04:42 | | | REBOUND (DEF) by Patterson, Pressley |
| | 04:38 | 31-32 | V 1 | GOOD! JUMPER by Patterson, Pressley [FB] |
| MISSED 3 PTR by McNair, Trent | 04:26 | | | |
| REBOUND (OFF) by Nixon, Jayson | 04:26 | | | |
| MISSED LAYUP by Tanner, Tyler | 04:18 | | | REBOUND (DEF) by Lindsey, Deondrea |
| | 04:11 | | | TIMEOUT 30sec |
| | 03:55 | | | TURNOVR by Cain, Christopher |
| TURNOVR by Tanner, Tyler | 03:30 | | | |
| | 03:28 | | | STEAL by Edwards, B.J. |
| REBOUND (DEF) by (TEAM) | 03:26 | | | MISSED LAYUP by Edwards, B.J. |
| SUB IN: Macintyre, George | 03:22 | | | |
| SUB OUT: Nixon, Jayson | 03:22 | | | |
| GOOD! 3 PTR by Macintyre, George | 03:12 | 34-32 | H 2 | |
| ASSIST by Tanner, Tyler | 03:12 | | | |
| | 02:56 | | | MISSED LAYUP by Lindsey, Deondrea |
| | 02:56 | | | REBOUND (OFF) by Edwards, B.J. |
| | 02:53 | | | MISSED LAYUP by Edwards, B.J. |
| | 02:53 | | | REBOUND (OFF) by Cain, Christopher |
| REBOUND (DEF) by Moss, Drey | 02:46 | | | MISSED JUMPER by Cain, Christopher |
| TURNOVR by Senter, DJ | 02:34 | | | |
| | 02:32 | | | STEAL by Edwards, B.J. |
| | 02:29 | 34-34 | T 5 | GOOD! LAYUP by Patterson, Pressley [FB/P |
| | 02:29 | | | ASSIST by Edwards, B.J. |
| MISSED 3 PTR by Macintyre, George | 02:18 | | | |
| REBOUND (OFF) by Moss, Drey | 02:18 | | | |
| GOOD! LAYUP by Macintyre, George [PNT] | 02:13 | 36-34 | H 2 | |
| ASSIST by Moss, Drey | 02:13 | | | |
| REBOUND (DEF) by Senter, DJ | 01:53 | | | MISSED 3 PTR by Cain, Christopher |
| GOOD! DUNK by McNair, Trent [FB/PNT] | 01:47 | 38-34 | H 4 | |
| ASSIST by Tanner, Tyler | 01:47 | | | |
| | 01:38 | | | TIMEOUT TEAM |
| | 01:38 | | | SUB IN: Doerger, Alex |
| | 01:38 | | | SUB OUT: Lindsey, Deondrea |
| | 01:24 | | | MISSED 3 PTR by Warren, Yesan |
| | 01:24 | | | REBOUND (OFF) by Edwards, B.J. |
| | 01:18 | | | MISSED LAYUP by Edwards, B.J. |
| | 01:18 | | | REBOUND (OFF) by Cain, Christopher |
| | 01:13 | 38-36 | H 2 | GOOD! LAYUP by Cain, Christopher [PNT] |
| SUB IN: Rasmussen, Alec | 01:13 | | | |
| SUB OUT: Senter, DJ | 01:13 | | | |
| TURNOVR by McNair, Trent | 00:05 | | | |
| | | | | |

Knoxville Catholic vs Brentwood Academy 03/03/22 5 p.m. at Cookeville, Tenn. (Hooper Eblen Center) 3rd PERIOD Play-by-Play (Page 2)

| HOME TEAM: Brentwood Academy | Time | Score | Margin | VISITORS: Knoxville Catholic |
|------------------------------|-------|-------|--------|--|
| | 00:05 | | | STEAL by Doerger, Alex |
| | 00:00 | 38-38 | Т 6 | GOOD! LAYUP by Cain, Christopher [PNT] |
| | 00:00 | | | ASSIST by Edwards, B.J. |

Brentwood Academy 38, Knoxville Catholic 38

| | In | Off | 2nd | Fast | | |
|--------------------|-------|-----|--------|-------|-------|-------------------------|
| 3rd period-only | Paint | T/O | Chance | Break | Bench | |
| Knoxville Catholic | 10 | 4 | 4 | 4 | 0 | Score tied - 2 times. |
| Brentwood Academy | 8 | 3 | 2 | 2 | 7 | Lead changed - 2 times. |

Knoxville Catholic vs Brentwood Academy 03/03/22 5 p.m. at Cookeville, Tenn. (Hooper Eblen Center) 4th PERIOD Play-by-Play (Page 1)

| HOME TEAM: Brentwood Academy | Time | Score | Margin | VISITORS: Knoxville Catholic |
|--|-------|-------|--------|---|
| SUB IN: Macintyre, George | 08:00 | | | SUB IN: Doerger, Alex |
| SUB IN: Rasmussen, Alec | 08:00 | | | SUB OUT: Lindsey, Deondrea |
| SUB OUT: Nixon, Jayson | 08:00 | | | 3 |
| SUB OUT: Senter, DJ | 08:00 | | | |
| | 07:39 | | | FOUL by Patterson, Pressley (P2T2) |
| TURNOVR by McNair, Trent | 07:20 | | | , |
| FOUL by McNair, Trent (P2T2) | 07:10 | | | MISSED FT SHOT by Edwards, B.J. |
| | 07:10 | | | REBOUND (OFF) by (DEADBALL) |
| | 07:10 | 38-39 | V 1 | GOOD! FT SHOT by Edwards, B.J. |
| SUB IN: Senter, DJ | 07:10 | 000, | • • | 2002 |
| SUB OUT: Rasmussen, Alec | 07:10 | | | |
| MISSED LAYUP by McNair, Trent | 06:45 | | | BLOCK by Doerger, Alex |
| REBOUND (OFF) by Moss, Drey | 06:43 | | | bedon by boerger, ruex |
| GOOD! JUMPER by Moss, Drey [PNT] | 06:38 | 40-39 | H 1 | |
| GOOD: JOINI LIX by MOSS, DICY [TIVI] | 06:36 | 40-37 | - 11 1 | TURNOVR by Doerger, Alex |
| CUD IN . Niven Javaan | 06:36 | | | SUB IN: Lindsey, Deondrea |
| SUB IN: Nixon, Jayson | 06:36 | | | • |
| SUB OUT: Moss, Drey TURNOVR by Tanner, Tyler | | | | SUB OUT: Doerger, Alex |
| TURNOVR by Tarifier, Tyler | 06:28 | | | CTEAL by Cain Christopher |
| FOLL by Topper Tyler (D1T2) | 06:27 | 10 10 | т ¬ | STEAL by Cain, Christopher |
| FOUL by Tanner, Tyler (P1T3) | 06:25 | 40-40 | T 7 | GOOD! FT SHOT by Cain, Christopher |
| REBOUND (DEF) by Macintyre, George | 06:25 | | | MISSED FT SHOT by Cain, Christopher |
| TURNOVR by McNair, Trent | 06:04 | 10.10 | 14.0 | STEAL by Warren, Yesan |
| | 05:49 | 40-42 | V 2 | GOOD! JUMPER by Edwards, B.J. |
| | 05:45 | | | ASSIST by Warren, Yesan |
| | 05:34 | | | FOUL by Edwards, B.J. (P2T3) |
| | 05:20 | | | FOUL by Warren, Yesan (P2T4) |
| MISSED 3 PTR by Tanner, Tyler | 05:17 | | | REBOUND (DEF) by Edwards, B.J. |
| | 05:07 | 40-44 | V 4 | GOOD! JUMPER by Edwards, B.J. [FB/PNT] |
| | 04:49 | | | FOUL by Cain, Christopher (P2T5) |
| GOOD! DUNK by Macintyre, George [PNT] | 04:47 | 42-44 | V 2 | |
| ASSIST by Tanner, Tyler | 04:47 | | | |
| TIMEOUT TEAM | 04:47 | | | |
| SUB IN: Moss, Drey | 04:47 | | | |
| SUB OUT: Macintyre, George | 04:47 | | | |
| | 04:23 | | | MISSED JUMPER by Edwards, B.J. |
| | 04:23 | | | REBOUND (OFF) by Warren, Yesan |
| | 04:19 | | | MISSED 3 PTR by Edwards, B.J. |
| | 04:19 | | | REBOUND (OFF) by Lindsey, Deondrea |
| FOUL by Moss, Drey (P4T4) | 04:15 | 42-45 | V 3 | GOOD! FT SHOT by Lindsey, Deondrea |
| | 04:15 | 42-46 | V 4 | GOOD! FT SHOT by Lindsey, Deondrea |
| SUB IN: Macintyre, George | 04:15 | | | · |
| SUB OUT: Moss, Drey | 04:15 | | | |
| MISSED JUMPER by McNair, Trent | 04:02 | | | REBOUND (DEF) by Lindsey, Deondrea |
| FOUL by McNair, Trent (P3T5) | 03:52 | | | MISSED FT SHOT by Patterson, Pressley |
| ` , | 03:52 | | | REBOUND (OFF) by (DEADBALL) |
| | 03:52 | 42-47 | V 5 | GOOD! FT SHOT by Patterson, Pressley |
| MISSED LAYUP by Tanner, Tyler | 03:37 | | | REBOUND (DEF) by Edwards, B.J. |
| | 03:30 | | | MISSED LAYUP by Cain, Christopher |
| | 03:30 | | | REBOUND (OFF) by Lindsey, Deondrea |
| FOUL by Macintyre, George (P1T6) | 03:24 | 42-48 | V 6 | GOOD! FT SHOT by Lindsey, Deondrea |
| J. 1, 222. g. (. 1. 0) | 03:24 | 42-49 | V 7 | GOOD! FT SHOT by Lindsey, Deondrea |
| | 03:08 | , | • , | FOUL by Cain, Christopher (P3T6) |
| GOOD! LAYUP by Tanner, Tyler [PNT] | 03:02 | 44-49 | V 5 | , |
| | 02:49 | 44-51 | V 7 | GOOD! JUMPER by Edwards, B.J. |
| MISSED 3 PTR by Nixon, Jayson | 02:37 | | • , | bj Lawardo, D.o. |
| REBOUND (OFF) by Macintyre, George | 02:37 | | | |
| GOOD! LAYUP by Tanner, Tyler [PNT] | 02:37 | 46-51 | V 5 | |
| TIMEOUT TEAM | 02:18 | 10 01 | v J | |
| SUB IN: Moss, Drey | 02:17 | | | |
| | 02:17 | | | |
| SUB OUT: Macintyre, George | 02:17 | 46-53 | V 7 | GOOD! LAYUP by Cain, Christopher [PNT] |
| | 02.00 | 40-00 | V / | GOOD: LATOR by Calli, Chilistophiel [PNT] |

Knoxville Catholic vs Brentwood Academy 03/03/22 5 p.m. at Cookeville, Tenn. (Hooper Eblen Center) 4th PERIOD Play-by-Play (Page 2)

| Till Elitiob Hay by Hay (Fag |) - / | | | |
|------------------------------------|------------------|---------|--------|---|
| HOME TEAM: Brentwood Academy | Time | Score | Margin | VISITORS: Knoxville Catholic |
| MISSED 3 PTR by Senter, DJ | 01:46 | | | |
| REBOUND (OFF) by Tanner, Tyler | 01:46 | | | |
| TURNOVR by Tanner, Tyler | 01:36 | | | |
| | 01:34 | | | STEAL by Edwards, B.J. |
| | 01:24 | 46-55 | V 9 | GOOD! DUNK by Lindsey, Deondrea [PNT] |
| | 01:24 | | | ASSIST by Cain, Christopher |
| GOOD! LAYUP by Moss, Drey [FB/PNT] | 01:15 | 48-55 | V 7 | , , , , , , , , , , , , , , , , , , , |
| GOOD! FT SHOT by Moss, Drey | 01:15 | 49-55 | V 6 | FOUL by Lindsey, Deondrea (P1T7) |
| SUB IN : Macintyre, George | 01:15 | ., | , 0 | . 3 2 2 2 2 2 1 1 d 3 3 7 2 3 3 1 d 3 3 7 7 7 7 7 7 7 7 7 7 7 7 7 7 7 7 7 |
| SUB OUT: Moss, Drey | 01:15 | | | |
| FOUL by Nixon, Jayson (P2T7) | 01:01 | | | MISSED FT SHOT by Warren, Yesan |
| REBOUND (DEF) by Macintyre, George | 01:01 | | | WISSED IT SHOT by Warren, result |
| GOOD! LAYUP by Senter, DJ [PNT] | 00:49 | 51-55 | V 4 | |
| ASSIST by Tanner, Tyler | 00:49 | 31-33 | V 4 | |
| TIMEOUT 30sec | 00:47 | | | |
| TIMEOUT Susec | 00:47 | | | CUD IN December Alexa |
| | | | | SUB IN: Doerger, Alex |
| | 00:47 | | | SUB OUT: Warren, Yesan |
| FOLIL by Magintuma Course (DOTO) | 00:44 | | | TIMEOUT 30sec |
| FOUL by Macintyre, George (P2T8) | 00:42 | | | MISSED FT SHOT by Patterson, Pressley |
| | 00:42 | | | REBOUND (OFF) by Lindsey, Deondrea |
| SUB IN: Rasmussen, Alec | 00:42 | | | SUB IN: Warren, Yesan |
| SUB OUT: Senter, DJ | 00:42 | | | SUB OUT: Doerger, Alex |
| REBOUND (DEF) by Macintyre, George | 00:37 | | | MISSED LAYUP by Lindsey, Deondrea |
| | 00:36 | | | FOUL by Lindsey, Deondrea (P2T8) |
| | 00:36 | | | SUB IN: Doerger, Alex |
| | 00:36 | | | SUB OUT: Warren, Yesan |
| MISSED FT SHOT by Rasmussen, Alec | 00:34 | | | REBOUND (DEF) by (TEAM) |
| SUB IN: Senter, DJ | 00:34 | | | |
| SUB IN: Moss, Drey | 00:34 | | | |
| SUB OUT: Macintyre, George | 00:34 | | | |
| SUB OUT: Rasmussen, Alec | 00:34 | | | |
| FOUL by McNair, Trent (P4T9) | 00:33 | 51-56 | V 5 | GOOD! FT SHOT by Edwards, B.J. |
| • | 00:33 | 51-57 | V 6 | GOOD! FT SHOT by Edwards, B.J. |
| SUB IN: Macintyre, George | 00:33 | | | SUB IN: Warren, Yesan |
| SUB IN: Rasmussen, Alec | 00:33 | | | SUB OUT: Doerger, Alex |
| SUB OUT: Senter, DJ | 00:33 | | | |
| SUB OUT: Moss, Drey | 00:33 | | | |
| GOOD! LAYUP by Tanner, Tyler [PNT] | 00:27 | 53-57 | V 4 | |
| TIMEOUT 30sec | 00:26 | | | |
| SUB IN: Moss, Drey | 00:26 | | | SUB IN: Doerger, Alex |
| SUB IN: Senter, DJ | 00:26 | | | SUB OUT: Warren, Yesan |
| SUB OUT: Macintyre, George | 00:26 | | | |
| SUB OUT: Rasmussen, Alec | 00:26 | | | |
| FOUL by McNair, Trent (P5T10) | 00:24 | 53-58 | V 5 | GOOD! FT SHOT by Edwards, B.J. |
| . 552 5g Morian / 1151/1 (1 51 10) | 00:24 | 00 00 | • 0 | MISSED FT SHOT by Edwards, B.J. |
| | 00:24 | | | REBOUND (OFF) by Warren, Yesan |
| SUB IN: Macintyre, George | 00:24 | | | SUB IN: Warren, Yesan |
| 3 7 8 | 00:24 | | | |
| SUB IN: Rasmussen, Alec | | | | SUB OUT: Doerger, Alex |
| SUB OUT: McNair, Trent | 00:24 | | | |
| SUB OUT: Senter, DJ | 00:24 | E2 /0 | \/ 7 | COODI I AVIID by Warran Vasan IDNT |
| FOLII TECHNICI bu Maniala Tarat | 00:23 | 53-60 | V 7 | GOOD! LAYUP by Warren, Yesan [PNT] |
| FOUL TECHNOL by McNair, Trent | 00:21 | E 4 (0 | 1// | FOUL by Manage Van (DOTO) |
| GOOD! FT SHOT by Macintyre, George | 00:21 | 54-60 | V 6 | FOUL by Warren, Yesan (P3T9) |
| GOOD! FT SHOT by Macintyre, George | 00:21 | 55-60 | V 5 | DEDOLIND (DEE) 1 5 1 |
| MISSED 3 PTR by Tanner, Tyler | 00:14 | | | REBOUND (DEF) by Edwards, B.J. |
| FOUL by Macintyre, George (P3T11) | 00:11 | 55-61 | V 6 | GOOD! FT SHOT by Edwards, B.J. |
| | 00:11 | 55-62 | V 7 | GOOD! FT SHOT by Edwards, B.J. |
| MISSED 3 PTR by Rasmussen, Alec | 00:11 | | | REBOUND (DEF) by (TEAM) |
| FOUL by Macintyre, George (P4T12) | 00:05 | | | MISSED FT SHOT by Edwards, B.J. |
| | 00:05 | | | REBOUND (OFF) by (DEADBALL) |
| | 00:05 | 55-63 | 8 V | GOOD! FT SHOT by Edwards, B.J. |
| | | | | • |

Knoxville Catholic vs Brentwood Academy 03/03/22 5 p.m. at Cookeville, Tenn. (Hooper Eblen Center) 4th PERIOD Play-by-Play (Page 3)

HOME TEAM: Brentwood AcademyTimeScoreMarginVI SI TORS: Knoxville CatholicMISSED 3 PTR by Tanner, Tyler00:01REBOUND (DEF) by (DEADBALL)

Knoxville Catholic 63, Brentwood Academy 55

| | In | Off | 2nd | Fast | | |
|--------------------|-------|-----|--------|-------|-------|-------------------------|
| 4th period-only | Paint | T/O | Chance | Break | Bench | |
| Knoxville Catholic | 8 | 6 | 6 | 2 | 0 | Score tied - 1 time. |
| Brentwood Academy | 14 | 0 | 4 | 2 | 4 | Lead changed - 3 times. |

Official Basketball Box Score -- 1st Period-Only Knoxville Catholic vs Brentwood Academy 03/03/22 5 p.m. at Cookeville, Tenn. (Hooper Eblen Center)

Knoxville Catholic 10 • 29-3

| | | | Total | 3-Ptr | | Rek | oun | ds . | | | | | | | |
|----|---------------------|---|--------|--------|--------|-----|-----|------|----|----|---|----|-----|-----|-----|
| ## | Player | | FG-FGA | FG-FGA | FT-FTA | Off | Def | Tot | PF | TP | Α | TO | Blk | Stl | Min |
| 01 | Cain, Christopher | k | 2-3 | 1-1 | 0-0 | 0 | 0 | 0 | 0 | 5 | Ο | 1 | 2 | Ο | 8 |
| 02 | Lindsey, Deondrea | k | 0-1 | 0-0 | 0-0 | 0 | 0 | 0 | 0 | 0 | 0 | 0 | 2 | 0 | 4 |
| 03 | Warren, Yesan | k | 0-0 | 0-0 | 0-0 | 0 | Ο | 0 | 1 | 0 | 0 | 1 | 0 | 0 | 8 |
| 04 | Patterson, Pressley | k | 1-3 | 1-2 | 0-0 | 0 | 0 | 0 | 1 | 3 | 0 | 0 | 0 | 0 | 8 |
| 05 | Edwards, B.J. | k | 1-4 | 0-0 | 0-0 | 0 | 5 | 5 | 1 | 2 | 2 | 0 | 0 | 0 | 8 |
| 24 | Doerger, Alex | | 0-0 | 0-0 | 0-0 | 0 | 0 | 0 | 0 | 0 | 0 | 0 | 0 | 0 | 3 |
| | Team | | | | | 0 | 2 | 2 | | | | | | | |
| | Totals | | 4-11 | 2-3 | 0-0 | 0 | 7 | 7 | 3 | 10 | 2 | 2 | 4 | 0 | - |

FG %: 4-11 36.4% 3FG %: 2-3 66.7% FT %: 0-0 0.0% Deadball Rebounds 0,1

Brentwood Academy 13 • 30-1

| | | | Total | 3-Ptr | | Reb | oun | ds . | | | | | | | |
|----|-------------------|---|--------|--------|--------|-----|-----|------|----|----|---|----|-----|-----|-----|
| ## | Player | | FG-FGA | FG-FGA | FT-FTA | Off | Def | Tot | PF | TP | Α | TO | Blk | Stl | Min |
| 01 | Moss, Drey | * | 2-3 | 0-1 | 0-0 | 1 | 1 | 2 | 2 | 4 | 1 | 1 | 0 | 0 | 6 |
| 02 | Nixon, Jayson | * | 1-5 | 0-2 | 0-0 | 0 | 0 | 0 | 0 | 2 | 0 | 0 | 0 | 0 | 5 |
| 03 | McNair, Trent | * | 2-3 | 0-0 | 0-0 | 0 | 1 | 1 | 0 | 4 | 0 | 0 | 0 | 0 | 6 |
| 05 | Tanner, Tyler | * | 1-5 | 1-1 | 0-0 | 0 | 1 | 1 | 0 | 3 | 0 | 0 | 0 | 1 | 8 |
| 11 | Senter, DJ | * | 0-2 | 0-0 | 0-0 | 2 | 4 | 6 | 0 | 0 | 2 | 0 | 0 | 0 | 7 |
| 04 | Macintyre, George | | 0-0 | 0-0 | 0-0 | 1 | 0 | 1 | 0 | 0 | 0 | 0 | 0 | 0 | 1 |
| 23 | Rasmussen, Alec | | 0-0 | 0-0 | 0-0 | 0 | Ο | 0 | 0 | 0 | 0 | 0 | 0 | 0 | 4 |
| | Team | | | | | 1 | 0 | 1 | | | | | | | |
| | Totals | | 6-18 | 1-4 | 0-0 | 5 | 7 | 12 | 2 | 13 | 3 | 1 | 0 | 1 | - |

FG %: 6-18 33.3% 3FG %: 1-4 25.0% FT %: 0-0 0.0% Deadball Rebounds 0

Officials:

Technical fouls: Knoxville Catholic-None. Brentwood Academy-None.

Attendance:

2022 TSSAA Divsion II Class AA Boys Tournament

Semifinals

| Score by periods | 1st | 2nd | 3rd | 4th | Total |
|--------------------|-----|-----|-----|-----|-------|
| Knoxville Catholic | 10 | 0 | 0 | 0 | 10 |
| Brentwood Academy | 13 | 0 | 0 | 0 | 13 |

| | In | Off | 2nd | Fast | |
|---------|-------|-----|--------|-------|-------|
| Points | Paint | T/O | Chance | Break | Bench |
| KCATH-B | 4 | 0 | 0 | 4 | 0 |
| BA | 10 | 2 | 4 | 4 | 0 |

Last FG - KCATH-B 1st-02:19, BA 1st-01:39. Largest lead - KCATH-B by 2 1st-07:39, BA by 5 1st-03:29. KCATH-B led for 01:15. BA led for 29:29. Game was tied for -6:-44. Score tied - 1 time. Lead changed - 1 time.

Official Basketball Box Score -- 2nd Period-Only Knoxville Catholic vs Brentwood Academy 03/03/22 5 p.m. at Cookeville, Tenn. (Hooper Eblen Center)

Knoxville Catholic 13 • 29-3

| | | | Total | 3-Ptr | | Reb | oun | ds ˌ | | | | | | | |
|----|---------------------|---|--------|--------|--------|-------|-----|------|----|----|---|----|-----|-----|-----|
| ## | Player | | FG-FGA | FG-FGA | FT-FTA | Off I | Def | Tot | PF | TP | Α | TO | Blk | Stl | Min |
| 01 | Cain, Christopher | * | 1-3 | 0-1 | 2-2 | 0 | Ο | 0 | 0 | 4 | 1 | 0 | 0 | 1 | 8 |
| 02 | Lindsey, Deondrea | * | 1-2 | 0-1 | 0-0 | 0 | 1 | 1 | 0 | 2 | 0 | 0 | 0 | 0 | 8 |
| 03 | Warren, Yesan | * | 0-0 | 0-0 | 1-2 | 0 | 1 | 1 | 0 | 1 | 0 | 0 | 0 | 1 | 8 |
| 04 | Patterson, Pressley | * | 1-3 | 1-3 | 0-0 | 1 | 1 | 2 | 0 | 3 | 0 | 0 | 0 | 0 | 8 |
| 05 | Edwards, B.J. | * | 1-4 | 0-1 | 1-2 | 0 | 2 | 2 | 0 | 3 | 1 | 2 | 1 | 0 | 8 |
| | Team | | | | | 0 | 0 | 0 | | | | | | | |
| | Totals | | 4-12 | 1-6 | 4-6 | 1 | 5 | 6 | 0 | 13 | 2 | 2 | 1 | 2 | _ |

FG %: 4-12 33.3% 3FG %: 1-6 16.7% FT %: 4-6 66.7% Deadball Rebounds 1

Brentwood Academy 11 • 30-1

| | | | Total | 3-Ptr | | Rek | oun | ds | | | | | | | |
|----|-------------------|---|--------|--------|--------|-----|-----|-----|----|----|---|----|-----|-----|-----|
| ## | Player | | FG-FGA | FG-FGA | FT-FTA | Off | Def | Tot | PF | TP | Α | TO | Blk | Stl | Min |
| 01 | Moss, Drey | * | 0-0 | 0-0 | 0-0 | 0 | 1 | 1 | 1 | 0 | 0 | 1 | 0 | 0 | 3 |
| 02 | Nixon, Jayson | * | 1-2 | 0-0 | 0-0 | 0 | 2 | 2 | 1 | 2 | 0 | 1 | 0 | 0 | 5 |
| 03 | McNair, Trent | * | 3-5 | 1-3 | 0-0 | 0 | 0 | 0 | 1 | 7 | 0 | 0 | 0 | 0 | 7 |
| 05 | Tanner, Tyler | * | 0-1 | 0-0 | 0-0 | 0 | 0 | 0 | 0 | 0 | 2 | 2 | 0 | 0 | 6 |
| 11 | Senter, DJ | * | 0-0 | 0-0 | 0-0 | 1 | 2 | 3 | 0 | 0 | 1 | 1 | 0 | 0 | 5 |
| 04 | Macintyre, George | | 1-2 | 0-1 | 0-0 | 0 | 0 | 0 | 0 | 2 | 0 | 0 | 0 | 0 | 5 |
| 23 | Rasmussen, Alec | | 0-1 | 0-1 | 0-0 | 0 | 2 | 2 | 0 | 0 | 1 | 0 | 0 | 0 | 5 |
| | Team | | | | | 0 | 1 | 1 | | | | | | | |
| | Totals | | 5-11 | 1-5 | 0-0 | 1 | 8 | 9 | 3 | 11 | 4 | 5 | 0 | 0 | - |

FG %: 5-11 45.5% 3FG %: 1-5 20.0% FT %: 0-0 0.0% Deadball Rebounds 0,1

Officials:

Technical fouls: Knoxville Catholic-None. Brentwood Academy-None.

Attendance:

2022 TSSAA Divsion II Class AA Boys Tournament

Semifinals

| Score by periods | 1st | 2nd | 3rd | 4th | Total |
|--------------------|-----|-----|-----|-----|-------|
| Knoxville Catholic | 0 | 13 | 0 | 0 | 13 |
| Brentwood Academy | 0 | 11 | 0 | 0 | 11 |

| | In | Off | 2nd | Fast | |
|---------|-------|-----|--------|-------|-------|
| Points | Paint | T/O | Chance | Break | Bench |
| KCATH-B | 6 | 7 | 3 | 2 | 0 |
| BA | 6 | 0 | 3 | 0 | 2 |

Last FG - KCATH-B 2nd-01:57, BA 2nd-00:05. Largest lead - KCATH-B by 3 2nd-01:57, BA by 5 1st-03:29. KCATH-B led for 02:19. BA led for 11:36. Game was tied for 02:05. Score tied - 3 times. Lead changed - 6 times.

Official Basketball Box Score -- 3rd Period-Only Knoxville Catholic vs Brentwood Academy 03/03/22 5 p.m. at Cookeville, Tenn. (Hooper Eblen Center)

Knoxville Catholic 15 • 29-3

| | | | Total | 3-Ptr | | Reb | oour | ıds | | | | | | | |
|----|---------------------|---|--------|--------|--------|-----|------|-----|----|----|---|----|-----|-----|-----|
| ## | Player | | FG-FGA | FG-FGA | FT-FTA | Off | Def | Tot | PF | TP | Α | TO | Blk | Stl | Min |
| 01 | Cain, Christopher | * | 2-4 | 0-1 | 0-0 | 2 | 1 | 3 | 1 | 4 | Ο | 3 | 0 | Ο | 8 |
| 02 | Lindsey, Deondrea | * | 0-1 | 0-0 | 0-0 | 0 | 1 | 1 | 0 | 0 | 0 | 0 | 0 | 0 | 6 |
| 03 | Warren, Yesan | * | 1-2 | 0-1 | 0-0 | 1 | 0 | 1 | 0 | 2 | 0 | 0 | 0 | 0 | 8 |
| 04 | Patterson, Pressley | * | 2-2 | 0-0 | 0-0 | 0 | 1 | 1 | 0 | 4 | 0 | 0 | 0 | 0 | 8 |
| 05 | Edwards, B.J. | * | 2-6 | 0-1 | 1-1 | 2 | 1 | 3 | 0 | 5 | 2 | 0 | 2 | 2 | 8 |
| 24 | Doerger, Alex | | 0-0 | 0-0 | 0-0 | 0 | 0 | 0 | 0 | 0 | 0 | 0 | 0 | 1 | 1 |
| | Team | | | | | 0 | 0 | 0 | | | | | | | |
| | Totals | | 7-15 | 0-3 | 1-1 | 5 | 4 | 9 | 1 | 15 | 2 | 3 | 2 | 3 | - |

FG %: 7-15 46.7% 3FG %: 0-3 0.0% FT %: 1-1 100.0 Deadball Rebounds 0

Brentwood Academy 14 • 30-1

| | | | Total | 3-Ptr | | Reb | oun | ds . | | | | | | | |
|----|-------------------|---|--------|--------|--------|-----|-----|------|----|----|---|----|-----|-----|-----|
| ## | Player | | FG-FGA | FG-FGA | FT-FTA | Off | Def | Tot | PF | TP | Α | TO | Blk | Stl | Min |
| 01 | Moss, Drey | * | 0-0 | 0-0 | 0-0 | 1 | 1 | 2 | 0 | 0 | 1 | 0 | 0 | 0 | 4 |
| 02 | Nixon, Jayson | * | 1-1 | 1-1 | 0-0 | 1 | 0 | 1 | 0 | 3 | 0 | 0 | 0 | 0 | 4 |
| 03 | McNair, Trent | * | 1-3 | 0-1 | 0-0 | 0 | Ο | 0 | 0 | 2 | 0 | 1 | 0 | 0 | 8 |
| 05 | Tanner, Tyler | * | 1-3 | 0-1 | 0-0 | 0 | 0 | 0 | 0 | 2 | 3 | 1 | 0 | 0 | 8 |
| 11 | Senter, DJ | * | 0-1 | 0-0 | 0-0 | 0 | 1 | 1 | 1 | 0 | 0 | 1 | 0 | 0 | 6 |
| 04 | Macintyre, George | | 2-3 | 1-2 | 0-0 | 0 | 0 | 0 | 0 | 5 | 0 | 0 | 0 | 0 | 3 |
| 23 | Rasmussen, Alec | | 1-1 | 0-0 | 0-0 | 0 | Ο | 0 | 0 | 2 | 0 | 0 | 0 | 0 | 4 |
| | Team | | | | | 0 | 1 | 1 | | | | | | | |
| | Totals | | 6-12 | 2-5 | 0-0 | 2 | 3 | 5 | 1 | 14 | 4 | 3 | 0 | 0 | - |

FG %: 6-12 50.0% 3FG %: 2-5 40.0% FT %: 0-0 0.0% Deadball Rebounds 0

Officials:

Technical fouls: Knoxville Catholic-None. Brentwood Academy-None.

Attendance:

2022 TSSAA Divsion II Class AA Boys Tournament

Semifinals

| Score by periods | 1st | 2nd | 3rd | 4th | Total |
|--------------------|-----|-----|-----|-----|-------|
| Knoxville Catholic | 0 | 0 | 15 | 0 | 15 |
| Brentwood Academy | 0 | 0 | 14 | 0 | 14 |

Off 2nd Fast In T/O Chance Bench Points Paint Break KCATH-B 10 4 4 4 0 8 3 2 2 7

Last FG - KCATH-B 3rd-00:00, BA 3rd-01:47. Largest lead - KCATH-B by 3 2nd-01:57, BA by 6 3rd-06:14. KCATH-B led for 01:26. BA led for -1:-47. Game was tied for 08:21. Score tied - 2 times. Lead changed - 2 times.

Official Basketball Box Score -- 4th Period-Only Knoxville Catholic vs Brentwood Academy 03/03/22 5 p.m. at Cookeville, Tenn. (Hooper Eblen Center)

Knoxville Catholic 25 • 29-3

| | | Total | 3-Ptr | | Reb | oun | ds . | | | | | | | |
|----|-----------------------|--------|--------|--------|-------|-----|------|----|----|---|----|-----|-----|-----|
| ## | Player | FG-FGA | FG-FGA | FT-FTA | Off I | Def | Tot | PF | TP | Α | TO | Blk | StI | Min |
| 01 | Cain, Christopher * | 1-2 | 0-0 | 1-2 | 0 | 0 | 0 | 2 | 3 | 1 | 0 | 0 | 1 | 8 |
| 02 | Lindsey, Deondrea * | 1-2 | 0-0 | 4-4 | 3 | 1 | 4 | 2 | 6 | 0 | 0 | 0 | 0 | 6 |
| 03 | Warren, Yesan * | 1-1 | 0-0 | 0-1 | 2 | 0 | 2 | 2 | 2 | 1 | 0 | 0 | 1 | 7 |
| 04 | Patterson, Pressley * | 0-0 | 0-0 | 1-3 | 0 | 0 | 0 | 1 | 1 | 0 | 0 | 0 | 0 | 8 |
| 05 | Edwards, B.J. * | 3-5 | 0-1 | 7-10 | 0 | 3 | 3 | 1 | 13 | 0 | 0 | 0 | 1 | 8 |
| 24 | Doerger, Alex | 0-0 | 0-0 | 0-0 | 0 | 0 | 0 | 0 | 0 | 0 | 1 | 1 | 0 | 1 |
| | Team | | | | 0 | 3 | 3 | | | | | | | |
| | Totals | 6-10 | 0-1 | 13-20 | 5 | 7 | 12 | 8 | 25 | 2 | 1 | 1 | 3 | _ |

FG %: 6-10 60.0% 3FG %: 0-1 0.0%

FT %: 13-20 65.0%

Deadball Rebounds 3,1

Brentwood Academy 17 • 30-1

| | | | Total | 3-Ptr | | Reb | oun | ds . | | | | | | | |
|----|-------------------|---|--------|--------|--------|-------|-----|------|----|----|---|----|-----|-----|-----|
| ## | Player | | FG-FGA | FG-FGA | FT-FTA | Off I | Def | Tot | PF | TP | Α | TO | Blk | Stl | Min |
| 01 | Moss, Drey | * | 2-2 | 0-0 | 1-1 | 1 | 0 | 1 | 1 | 5 | 0 | 0 | 0 | 0 | 3 |
| 02 | Nixon, Jayson | * | 0-1 | 0-1 | 0-0 | 0 | 0 | 0 | 1 | 0 | 0 | 0 | 0 | 0 | 6 |
| 03 | McNair, Trent | * | 0-2 | 0-0 | 0-0 | 0 | Ο | 0 | 4 | 0 | 0 | 2 | 0 | 0 | 7 |
| 05 | Tanner, Tyler | * | 3-7 | 0-3 | 0-0 | 1 | 0 | 1 | 1 | 6 | 2 | 2 | 0 | 0 | 8 |
| 11 | Senter, DJ | * | 1-2 | 0-1 | 0-0 | 0 | Ο | 0 | 0 | 2 | 0 | 0 | 0 | 0 | 6 |
| 04 | Macintyre, George | | 1-1 | 0-0 | 2-2 | 1 | 3 | 4 | 4 | 4 | 0 | 0 | 0 | 0 | 6 |
| 23 | Rasmussen, Alec | | 0-1 | 0-1 | 0-1 | 0 | Ο | 0 | 0 | 0 | 0 | 0 | 0 | 0 | 1 |
| | Team | | | | | 0 | 0 | 0 | | | | | | | |
| | Totals | | 7-16 | 0-6 | 3-4 | 3 | 3 | 6 | 11 | 17 | 2 | 4 | 0 | 0 | - |

FG %: 7-16 43.8% 3FG %: 0-6 0.0% FT %: 3-4 75.0% Deadball Rebounds 0

Officials:

Technical fouls: Knoxville Catholic-None. Brentwood Academy-McNair, Trent.

Attendance:

2022 TSSAA Divsion II Class AA Boys Tournament

Semifinals

| Score by periods | 1st | 2nd | 3rd | 4th | Total |
|--------------------|-----|-----|-----|-----|-------|
| Knoxville Catholic | 0 | 0 | 0 | 25 | 25 |
| Brentwood Academy | 0 | 0 | 0 | 17 | 17 |

| | In | Off | 2nd | Fast | |
|---------|-------|-----|--------|-------|-------|
| Points | Paint | T/O | Chance | Break | Bench |
| KCATH-B | 8 | 6 | 6 | 2 | 0 |
| BA | 14 | 0 | 4 | 2 | 4 |

Last FG - KCATH-B 4th-00:23, BA 4th-00:27. Largest lead - KCATH-B by 9 4th-01:24, BA by 6 3rd-06:14. KCATH-B led for 06:21. BA led for 00:13. Game was tied for -6:-34. Score tied - 2 times. Lead changed - 3 times.

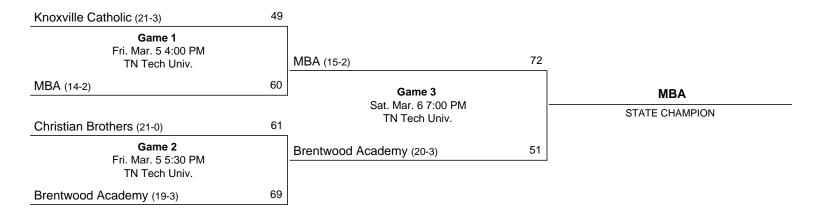
Play Analysis [Final] Knoxville Catholic vs Brentwood Academy 03/03/22 5 p.m. at Cookeville, Tenn. (Hooper Eblen Center)

| POINTS OFF TURNOVERS | 1 | 2 | 3 | 4 | Total |
|----------------------|----|---|----|---------------|-------|
| Knoxville Catholic | 0 | 7 | 4 | 6 | 17 |
| Brentwood Academy | 2 | 0 | 3 | 0 | 5 |
| | | | | | |
| POINTS IN PAINT | 1 | 2 | 3 | 4 | Total |
| Knoxville Catholic | 4 | 6 | 10 | 8 | 28 |
| Brentwood Academy | 10 | 6 | 8 | 14 | 38 |
| 2ND CHANCE POINTS | 1 | 2 | 3 | 4 | Total |
| Knoxville Catholic | 0 | 3 | 4 | 6 | 13 |
| Brentwood Academy | 4 | 3 | 2 | 4 | 13 |
| FAST BREAK POINTS | 1 | 2 | 3 | 4 | Total |
| Knoxville Catholic | 4 | | 4 | <u>4</u> 2 | 12 |
| Brentwood Academy | 4 | 0 | 2 | 2 | 8 |
| BENCH POINTS | 1 | 2 | 3 | 4 | Total |
| Knoxville Catholic | 0 | 0 | 0 | 0 | 0 |
| Brentwood Academy | 0 | 2 | 7 | 4 | 13 |
| SCORE TIED BY | 1 | 2 | 3 | 4 | Total |
| Knoxville Catholic | 0 | | | 1 | 6 |
| Brentwood Academy | 1 | 0 | 0 | 0 | 1 |
| LEAD GAINED BY | 1_ | 2 | 3 | 4 | Total |
| Knoxville Catholic | 0 | 3 | 1 | 2 | 6 |
| Brentwood Academy | 1 | 3 | 1 | 1 | 6 |

2021 Division II Class AA State Boys' Basketball Tournament



March 5 - March 6, 2021 - TN Tech University - Hooper Eblen Center





Official Basketball Box Score -- Game Totals -- Final Statistics Brentwood Academy vs Christian Brothers 03/05/21 5:30 PM at Cookeville, Tenn. (Hooper Eblen Center)



Brentwood Academy 69 • 20-3

| | | | Total | 3-Ptr | | Reb | oun | ds . | | | | | | | |
|-----|--|------------------------|--------------------------|-------------------------|--------------------------|-------|--------------------|------|----------------------|------|----------------------|----|-------------------------|-----|--------------------------|
| ## | Player | | FG-FGA | FG-FGA | FT-FTA | Off I | Def | Tot | PF | TP | Α | TO | Blk | Stl | Min |
| 03 | McNair, Trent | * | 5-7 | 2-2 | 2-2 | 0 | 9 | 9 | 1 | 14 | 5 | 5 | 0 | 0 | 32 |
| 05 | Tanner, Tyler | * | 5-8 | 4-5 | 8-12 | 0 | 2 | 2 | 2 | 22 | 3 | 1 | 0 | 1 | 25 |
| 15 | Brooks, Caleb | * | 5-8 | 1-2 | 0-0 | 2 | 3 | 5 | 4 | 11 | 2 | 2 | 0 | 0 | 28 |
| 22 | Moss, Drey | * | 1-2 | 0-1 | 3-6 | 0 | 3 | 3 | 1 | 5 | 1 | 2 | 0 | 0 | 24 |
| 35 | Senter, DJ | * | 3-4 | 0-0 | 1-2 | 0 | 6 | 6 | 3 | 7 | 6 | 4 | 1 | 1 | 29 |
| 12 | Nixon, Jayson | | 0-0 | 0-0 | 0-0 | 0 | 0 | 0 | 0 | 0 | 0 | 0 | 0 | 0 | 2 |
| 20 | Pohlman, Athan | | 1-1 | 0-0 | 2-2 | 0 | 2 | 2 | 3 | 4 | 1 | 1 | Ο | 1 | 12 |
| 23 | Sutton, Eli | | 3-4 | 0-0 | 0-0 | 0 | 1 | 1 | 4 | 6 | 0 | 3 | 0 | 0 | 8 |
| | Team | | | | | 1 | Ο | 1 | | | | | | | |
| | Totals | | 23-34 | 7-10 | 16-24 | 3 | 26 | 29 | 18 | 69 | 18 | 18 | 1 | 3 | 160 |
| 1st | t - FG %: 4-8 50.0% 3FG %: 0-1 0.0% FT %: 0-2 0.0% | 2nd: 6-9 1-3 5-5 | 66.7% 33.3% 100.0% | 3rd: 7-11 4-4 1-2 | 63.6% 100.0% 50.0% | 4th: | 6-6 2-2 10-1 | 100 | 0.0% 0.0% 6.7% | Game | e: 23- 7-1 16- | 10 | 67.6% 70.0% 66.7% | | Deadball ebounds 3 |

Christian Brothers 61 • 21-1

| | | | Total | 3-Ptr | | Reb | oun | ds į | | | | | | | |
|-----|---------------------------|------|--------|-----------|--------|------|------|------|------|------|--------|-------|-------|-----|----------|
| ## | Player | | FG-FGA | FG-FGA | FT-FTA | Off | Def | Tot | PF | TP | Α | TO | Blk | Stl | Min |
| 01 | Jackson, Chandler | * | 10-21 | 0-0 | 4-5 | 1 | 7 | 8 | 4 | 24 | 1 | 3 | 0 | 0 | 31 |
| 02 | Federman, Elijah | * | 1-3 | 1-2 | 2-2 | 0 | 1 | 1 | 5 | 5 | 6 | 2 | 0 | 1 | 26 |
| 10 | Kelly, Harrison | * | 5-11 | 4-10 | 2-2 | 0 | 0 | 0 | 4 | 16 | 1 | 0 | 0 | 1 | 28 |
| 11 | McMullen, Reese | * | 1-13 | 0-6 | 2-2 | 0 | 1 | 1 | 2 | 4 | 7 | 1 | 0 | 0 | 31 |
| 32 | Pratt, Hunter | * | 0-1 | 0-0 | 0-0 | 1 | 2 | 3 | 4 | 0 | 0 | 1 | 2 | 0 | 12 |
| 12 | Owens, Zion | | 0-1 | 0-0 | 0-0 | 1 | 0 | 1 | 1 | 0 | 0 | 4 | 0 | 0 | 10 |
| 22 | Scifres, Colin | | 5-6 | 1-1 | 1-1 | 5 | 2 | 7 | 4 | 12 | 1 | 0 | 0 | 3 | 21 |
| 24 | Lakey, Sam | | 0-1 | 0-1 | 0-0 | 2 | 0 | 2 | 0 | 0 | 0 | 0 | 0 | 0 | 1 |
| | Team | | | | | 0 | 0 | 0 | | | | | | | |
| | Totals | | 22-57 | 6-20 | 11-12 | 10 | 13 | 23 | 24 | 61 | 16 | 11 | 2 | 5 | 160 |
| 1st | - FG %: 6-12 50.0% 2nd: 3 | 3-15 | 20.0% | 3rd: 7-16 | 43.8% | 4th: | 6-14 | 1 4: | 2.9% | Game | e: 22- | .57 (| 38.6% | [| Deadball |

1-4

25.0%

1-1 100.0%

2-5

6-7

40.0%

85.7%

6-20

30.0%

11-12 91.7%

Rebounds

0

Officials: Troy Baker, Adam Buckles, Chuck White

40.0%

100.0%

Technical fouls: Brentwood Academy-None. Christian Brothers-None.

1-6

2-2

Attendance:

3FG %: 2-5

FT %:

2-2

2021 TSSAA Division II Class AA State Boys' Basketball Tournament Semifinals

16.7%

100.0%

| Score by periods | 1st | 2nd | 3rd | 4th | Total |
|--------------------|-----|-----|-----|-----|-------|
| Brentwood Academy | 8 | 18 | 19 | 24 | 69 |
| Christian Brothers | 16 | 9 | 16 | 20 | 61 |



Brentwood Academy vs Christian Brothers 03/05/21 5:30 PM at Cookeville, Tenn. (Hooper Eblen Center) 1st PERIOD Play-by-Play (Page 1)



| HOME TEAM: Christian Brothers | Time | Score | Margin | VISITORS: Brentwood Academy |
|---|-------|-------|--------|--|
| GOOD! 3 PTR by Federman, Elijah | 07:33 | 3-0 | H 3 | |
| ASSIST by Kelly, Harrison | 07:33 | | | |
| | 07:12 | | | TURNOVR by Senter, DJ |
| GOOD! JUMPER by Jackson, Chandler [PNT] | 06:45 | 5-0 | H 5 | |
| ASSIST by Federman, Elijah | 06:45 | | | |
| BLOCK by Pratt, Hunter | 06:19 | | | MISSED LAYUP by McNair, Trent |
| REBOUND (DEF) by Jackson, Chandler | 06:15 | | | |
| GOOD! JUMPER by Jackson, Chandler [PNT] | 05:59 | 7-0 | H 7 | |
| ASSIST by McMullen, Reese | 05:59 | | | |
| BLOCK by Pratt, Hunter | 05:49 | | | MISSED LAYUP by Tanner, Tyler |
| REBOUND (DEF) by Jackson, Chandler | 05:47 | | | |
| | 05:47 | | | FOUL by Moss, Drey (P1T1) |
| GOOD! JUMPER by McMullen, Reese [PNT] | 05:39 | 9-0 | H 9 | |
| ASSIST by Federman, Elijah | 05:39 | | | |
| FOUL by Federman, Elijah (P1T1) | 05:19 | | | |
| | 05:08 | 9-2 | H 7 | GOOD! LAYUP by Brooks, Caleb [PNT] |
| MISSED JUMPER by Jackson, Chandler | 04:51 | | | REBOUND (DEF) by Brooks, Caleb |
| FOUL by Pratt, Hunter (P1T2) | 04:42 | | | MISSED FT SHOT by Moss, Drey |
| | 04:42 | | | REBOUND (OFF) by (DEADBALL) |
| REBOUND (DEF) by Jackson, Chandler | 04:42 | | | MISSED FT SHOT by Moss, Drey |
| | 04:42 | | | SUB IN : Sutton, Eli |
| | 04:42 | | | SUB OUT: Brooks, Caleb |
| GOOD! 3 PTR by Kelly, Harrison [FB] | 04:35 | 12-2 | H 10 | |
| ASSIST by McMullen, Reese | 04:35 | | | |
| | 04:18 | | | TURNOVR by Sutton, Eli |
| | 04:18 | | | SUB IN: Nixon, Jayson |
| | 04:18 | | | SUB OUT: Moss, Drey |
| MISSED 3 PTR by McMullen, Reese | 03:57 | | | REBOUND (DEF) by Tanner, Tyler |
| | 03:50 | 12-4 | H 8 | GOOD! JUMPER by McNair, Trent [FB/PNT] |
| | 03:50 | | | ASSIST by Tanner, Tyler |
| MISSED 3 PTR by Kelly, Harrison | 03:29 | | | REBOUND (DEF) by Sutton, Eli |
| REBOUND (DEF) by Pratt, Hunter | 03:22 | | | MISSED 3 PTR by Tanner, Tyler |
| MISSED 3 PTR by McMullen, Reese | 03:01 | | | REBOUND (DEF) by McNair, Trent |
| SUB IN: Scifres, Colin | 02:53 | | | SUB IN: Brooks, Caleb |
| SUB IN: Owens, Zion | 02:53 | | | SUB IN: Pohlman, Athan |
| SUB OUT: Federman, Elijah | 02:53 | | | SUB OUT: Senter, DJ |
| SUB OUT: Pratt, Hunter | 02:53 | | | SUB OUT: Tanner, Tyler |
| | 02:41 | 12-6 | H 6 | GOOD! LAYUP by Sutton, Eli [PNT] |
| | 02:41 | | | ASSIST by McNair, Trent |
| GOOD! FT SHOT by McMullen, Reese | 02:27 | 13-6 | H 7 | FOUL by Sutton, Eli (P1T2) |
| GOOD! FT SHOT by McMullen, Reese | 02:27 | 14-6 | H 8 | |
| | 02:09 | | | TURNOVR by McNair, Trent |
| | 02:09 | | | FOUL by Sutton, Eli (P2T3) |
| | 02:09 | | | SUB IN: Moss, Drey |
| | 02:09 | | | SUB IN: Tanner, Tyler |
| | 02:09 | | | SUB IN: Senter, DJ |
| | 02:09 | | | SUB OUT: Sutton, Eli |
| | 02:09 | | | SUB OUT: Pohlman, Athan |
| 00001 | 02:09 | 4 | | SUB OUT: Nixon, Jayson |
| GOOD! JUMPER by Kelly, Harrison [PNT] | 01:50 | 16-6 | H 10 | |
| ASSIST by McMullen, Reese | 01:50 | | | TUDNOVEL |
| MICOED HIMPER I I I I I I I I I I I I I I I I I I I | 01:40 | | | TURNOVR by Moss, Drey |
| MISSED JUMPER by Jackson, Chandler | 01:08 | | | |
| REBOUND (OFF) by Jackson, Chandler | 01:08 | | | |
| TURNOVR by Owens, Zion | 01:03 | | | |
| SUB IN: Federman, Elijah | 01:02 | | | |
| SUB OUT: Kelly, Harrison | 01:02 | | | |
| | 00:49 | | | FOUL by Tanner, Tyler (P1T4) |
| | 00:49 | | | TURNOVR by Tanner, Tyler |
| TURNOVR by Jackson, Chandler | 00:29 | | | |



Brentwood Academy vs Christian Brothers 03/05/21 5:30 PM at Cookeville, Tenn. (Hooper Eblen Center) 1st PERIOD Play-by-Play (Page 2)



| HOME TEAM: Christian Brothers | Time | Score | Margin VISITORS: Brentwood Academy |
|------------------------------------|-------|-------|---|
| REBOUND (DEF) by Jackson, Chandler | 00:19 | | MISSED LAYUP by Tanner, Tyler |
| MISSED LAYUP by Federman, Elijah | 00:11 | | REBOUND (DEF) by Moss, Drey |
| • | 00:05 | 16-8 | H 8 GOOD! LAYUP by McNair, Trent [FB/PNT] |

Christian Brothers 16, Brentwood Academy 8

| | In | Off | 2nd | Fast | | |
|--------------------|-------|-----|--------|-------|-------|-------------------------|
| 1st period-only | Paint | T/O | Chance | Break | Bench | |
| Brentwood Academy | 8 | 0 | 0 | 4 | 2 | Score tied - 0 times. |
| Christian Brothers | 8 | 4 | 0 | 3 | 0 | Lead changed - 0 times. |



Brentwood Academy vs Christian Brothers 03/05/21 5:30 PM at Cookeville, Tenn. (Hooper Eblen Center) 2nd PERI OD Play-by-Play (Page 1)



| HOME TEAM: Christian Brothers | Time | Score | Margin | VISITORS: Brentwood Academy |
|--------------------------------------|-------|-------|--------|-------------------------------------|
| SUB IN: Owens, Zion | 08:00 | | | |
| SUB IN: Scifres, Colin | 08:00 | | | |
| SUB OUT: Kelly, Harrison | 08:00 | | | |
| SUB OUT: McMullen, Reese | 08:00 | | | |
| MISSED LAYUP by Pratt, Hunter | 07:47 | | | |
| REBOUND (OFF) by Scifres, Colin | 07:47 | | | |
| MISSED JUMPER by Jackson, Chandler | 07:41 | | | |
| REBOUND (OFF) by Pratt, Hunter | 07:41 | | | |
| MISSED JUMPER by Jackson, Chandler | 07:34 | | | |
| REBOUND (OFF) by Scifres, Colin | 07:34 | | | |
| GOOD! LAYUP by Scifres, Colin [PNT] | 07:31 | 18-8 | H 10 | |
| GOOD! FT SHOT by Scifres, Colin | 07:30 | 19-8 | H 11 | FOUL by Brooks, Caleb (P1T5) |
| • | 07:16 | 19-10 | H 9 | GOOD! JUMPER by Brooks, Caleb [PNT] |
| FOUL by Owens, Zion (P1T3) | 06:58 | | | |
| TURNOVR by Owens, Zion | 06:58 | | | |
| | 06:46 | | | TURNOVR by McNair, Trent |
| SUB IN: McMullen, Reese | 06:45 | | | |
| SUB OUT: Scifres, Colin | 06:45 | | | |
| FOUL by McMullen, Reese (P1T4) | 06:24 | | | |
| TURNOVR by McMullen, Reese | 06:24 | | | |
| SUB IN : Kelly, Harrison | 06:24 | | | |
| SUB OUT: Owens, Zion | 06:24 | | | |
| | 06:12 | 19-12 | H 7 | GOOD! JUMPER by Brooks, Caleb |
| | 05:57 | | | FOUL by Tanner, Tyler (P2T6) |
| MISSED JUMPER by Jackson, Chandler | 05:46 | | | REBOUND (DEF) by McNair, Trent |
| FOUL by Pratt, Hunter (P2T5) | 05:44 | | | |
| SUB IN: Scifres, Colin | 05:44 | | | SUB IN: Pohlman, Athan |
| SUB OUT: Pratt, Hunter | 05:44 | | | SUB IN : Sutton, Eli |
| | 05:44 | | | SUB OUT: Tanner, Tyler |
| | 05:44 | | | SUB OUT: Senter, DJ |
| | 05:29 | 19-14 | H 5 | GOOD! LAYUP by Sutton, Eli [PNT] |
| | 05:29 | | | ASSIST by McNair, Trent |
| GOOD! 3 PTR by Kelly, Harrison | 05:09 | 22-14 | H 8 | , |
| ASSIST by Scifres, Colin | 05:09 | | | |
| GOOD! FT SHOT by Kelly, Harrison | 05:08 | 23-14 | Н 9 | FOUL by Pohlman, Athan (P1T7) |
| ,, | 04:52 | | | MISSED JUMPER by Sutton, Eli |
| | 04:52 | | | REBOUND (OFF) by Brooks, Caleb |
| FOUL by Scifres, Colin (P1T6) | 04:50 | | | (1) |
| , , | 04:47 | 23-16 | H 7 | GOOD! LAYUP by Sutton, Eli [PNT] |
| | 04:47 | | | ASSIST by McNair, Trent |
| MISSED JUMPER by Jackson, Chandler | 04:22 | | | REBOUND (DEF) by Pohlman, Athan |
| ., | 04:15 | 23-19 | H 4 | GOOD! 3 PTR by McNair, Trent [FB] |
| | 04:15 | | | ASSIST by Brooks, Caleb |
| MISSED 3 PTR by Federman, Elijah | 03:49 | | | |
| | 03:44 | | | REBOUND (DEF) by McNair, Trent |
| | 03:32 | | | TURNOVR by Moss, Drey |
| | 03:32 | | | SUB IN : Senter, DJ |
| | 03:32 | | | SUB OUT: Brooks, Caleb |
| TURNOVR by Federman, Elijah | 03:18 | | | oob oon broke, oales |
| . e.m. e.m. e.g. r. e.g. man, e.g. m | 03:08 | | | FOUL by Sutton, Eli (P3T8) |
| | 03:08 | | | TURNOVR by Sutton, Eli |
| | 03:08 | | | SUB IN : Brooks, Caleb |
| | 03:08 | | | SUB OUT: Sutton, Eli |
| MISSED 3 PTR by Kelly, Harrison | 02:53 | | | REBOUND (DEF) by Senter, DJ |
| | 02:47 | | | TURNOVR by Senter, DJ |
| STEAL by Federman, Elijah | 02:46 | | | |
| MISSED 3 PTR by McMullen, Reese | 02:42 | | | REBOUND (DEF) by Senter, DJ |
| REBOUND (DEF) by McMullen, Reese | 02:42 | | | MISSED 3 PTR by Moss, Drey |
| FOUL by Jackson, Chandler (P1T7) | 02:02 | | | |
| TURNOVR by Jackson, Chandler | 02:02 | | | |
| | 32.02 | | | |



Brentwood Academy vs Christian Brothers 03/05/21 5:30 PM at Cookeville, Tenn. (Hooper Eblen Center) 2nd PERI OD Play-by-Play (Page 2)



| HOME TEAM: Christian Brothers | Time | Score | Margin | VISITORS: Brentwood Academy |
|------------------------------------|-------|-------|--------|------------------------------------|
| SUB IN: Owens, Zion (| 02:02 | | • | |
| SUB OUT: Federman, Elijah | 02:02 | | | |
| REBOUND (DEF) by Scifres, Colin | 01:42 | | | MISSED 3 PTR by Brooks, Caleb |
| MISSED JUMPER by Jackson, Chandler | 01:27 | | | REBOUND (DEF) by Brooks, Caleb |
| FOUL by Kelly, Harrison (P1T8) | 01:18 | 23-20 | H 3 | GOOD! FT SHOT by Pohlman, Athan |
| | 01:18 | 23-21 | H 2 | GOOD! FT SHOT by Pohlman, Athan |
| SUB IN: Lakey, Sam | 01:18 | | | |
| SUB OUT: Jackson, Chandler (| 01:18 | | | |
| MISSED JUMPER by McMullen, Reese | 01:05 | | | |
| REBOUND (OFF) by Lakey, Sam | 01:05 | | | |
| MISSED 3 PTR by McMullen, Reese | 00:46 | | | REBOUND (DEF) by McNair, Trent |
| | 00:40 | 23-23 | T 1 | GOOD! LAYUP by Moss, Drey [FB/PNT] |
| | 00:40 | | | ASSIST by McNair, Trent |
| FOUL by Kelly, Harrison (P2T9) | 00:40 | 23-24 | V 1 | GOOD! FT SHOT by Moss, Drey |
| SUB IN: Jackson, Chandler (| 00:40 | | | |
| SUB OUT: Owens, Zion | 00:40 | | | |
| GOOD! JUMPER by Jackson, Chandler | 00:21 | 25-24 | H 1 | |
| FOUL by Jackson, Chandler (P2T10) | 00:09 | 25-25 | T 2 | GOOD! FT SHOT by McNair, Trent |
| | 00:09 | 25-26 | V 1 | GOOD! FT SHOT by McNair, Trent |
| SUB IN: Owens, Zion | 00:09 | | | SUB IN: Nixon, Jayson |
| SUB OUT: Jackson, Chandler (| 00:09 | | | SUB OUT: Pohlman, Athan |
| MISSED 3 PTR by Lakey, Sam | 00:01 | | | BLOCK by Senter, DJ |
| REBOUND (OFF) by Lakey, Sam | 00:00 | | | |

Brentwood Academy 26, Christian Brothers 25

| | In | Off | 2nd | Fast | | |
|--------------------|-------|-----|--------|-------|-------|-------------------------|
| 2nd period-only | Paint | T/O | Chance | Break | Bench | |
| Brentwood Academy | 8 | 2 | 2 | 5 | 6 | Score tied - 2 times. |
| Christian Brothers | 2 | 0 | 3 | 0 | 3 | Lead changed - 3 times. |



Official Basketball Box Score -- 1st Half-Only Brentwood Academy vs Christian Brothers 03/05/21 5:30 PM at Cookeville, Tenn. (Hooper Eblen Center)



Brentwood Academy

| | | | Total | 3-Ptr | | Reb | our | ıds | | | | | | | |
|-----|--|------------------------|--------------------------|-------------------------|--------------------------|-------|--------------------|-----|----------------------|------|---------------------|----|-------------------------|-----|-----|
| ## | Player | | FG-FGA | FG-FGA | FT-FTA | Off I | Def | Tot | PF | TP | Α | TO | Blk | Stl | Min |
| 03 | McNair, Trent | * | 3-4 | 1-1 | 2-2 | 0 | 4 | 4 | 0 | 9 | 4 | 2 | 0 | 0 | 16 |
| 05 | Tanner, Tyler | * | 0-3 | 0-1 | 0-0 | 0 | 1 | 1 | 2 | 0 | 1 | 1 | 0 | 0 | 9 |
| 15 | Brooks, Caleb | * | 3-4 | 0-1 | 0-0 | 1 | 2 | 3 | 1 | 6 | 1 | 0 | 0 | 0 | 14 |
| 22 | Moss, Drey | * | 1-2 | 0-1 | 1-3 | 0 | 1 | 1 | 1 | 3 | 0 | 2 | 0 | 0 | 14 |
| 35 | Senter, DJ | * | 0-0 | 0-0 | 0-0 | 0 | 2 | 2 | 0 | 0 | Ο | 2 | 1 | 0 | 13 |
| 12 | Nixon, Jayson | | 0-0 | 0-0 | 0-0 | 0 | 0 | 0 | 0 | 0 | 0 | 0 | 0 | 0 | 2 |
| 20 | Pohlman, Athan | | 0-0 | 0-0 | 2-2 | 0 | 1 | 1 | 1 | 2 | Ο | 0 | 0 | 0 | 6 |
| 23 | Sutton, Eli | | 3-4 | 0-0 | 0-0 | 0 | 1 | 1 | 3 | 6 | 0 | 2 | 0 | 0 | 6 |
| | Team | | | | | 0 | 0 | 0 | | | | | | | |
| | Totals | | 10-17 | 1-4 | 5-7 | 1 | 12 | 13 | 8 | 26 | 6 | 9 | 1 | 0 | 80 |
| 1st | - FG %: 4-8 50.0% 3FG %: 0-1 0.0% FT %: 0-2 0.0% | 2nd: 6-9 1-3 5-5 | 66.7% 33.3% 100.0% | 3rd: 7-11 4-4 1-2 | 63.6% 100.0% 50.0% | 4th: | 6-6 2-2 10-1 | | 0.0% 0.0% 5.7% | Game | e: 23- 7- 16- | 10 | 67.6% 70.0% 56.7% | | |

Christian Brothers

| | | | Total | 3-Ptr | | Reb | oun | ds | | | | | | | |
|-----|--|------------------|----------------|------------------|----------------|-------|-------------|-----|--------------|------|---------------|------|----------------|-----|-----|
| ## | Player | | FG-FGA | FG-FGA | FT-FTA | Off [| Def | Tot | PF | TP | Α | TO | Blk | StI | Min |
| 01 | Jackson, Chandler | * | 3-10 | 0-0 | 0-0 | 1 | 4 | 5 | 2 | 6 | 0 | 2 | 0 | 0 | 15 |
| 02 | Federman, Elijah | * | 1-3 | 1-2 | 0-0 | 0 | 0 | 0 | 1 | 3 | 2 | 1 | 0 | 1 | 12 |
| 10 | Kelly, Harrison | * | 3-5 | 2-4 | 1-1 | 0 | 0 | 0 | 2 | 9 | 1 | 0 | 0 | 0 | 14 |
| 11 | McMullen, Reese | * | 1-6 | 0-4 | 2-2 | 0 | 1 | 1 | 1 | 4 | 3 | 1 | 0 | 0 | 15 |
| 32 | Pratt, Hunter | * | 0-1 | 0-0 | 0-0 | 1 | 1 | 2 | 2 | 0 | 0 | 0 | 2 | 0 | 7 |
| 12 | Owens, Zion | | 0-0 | 0-0 | 0-0 | 0 | 0 | 0 | 1 | 0 | 0 | 2 | 0 | 0 | 6 |
| 22 | Scifres, Colin | | 1-1 | 0-0 | 1-1 | 2 | 1 | 3 | 1 | 3 | 1 | 0 | 0 | 0 | 10 |
| 24 | Lakey, Sam | | 0-1 | 0-1 | 0-0 | 2 | 0 | 2 | 0 | 0 | 0 | 0 | 0 | 0 | 1 |
| | Team | | | | | 0 | 0 | 0 | | | | | | | |
| | Totals | | 9-27 | 3-11 | 4-4 | 6 | 7 | 13 | 10 | 25 | 7 | 6 | 2 | 1 | 80 |
| 1st | - FG %: 6-12 50.0% 3FG %: 2-5 40.0% | 2nd: 3-15 1-6 | 20.0% 16.7% | 3rd: 7-16 1-4 | 43.8% 25.0% | 4th: | 6-14 2-5 | 40 | 2.9% 0.0% | Game | e: 22- 6-2 | 20 : | 38.6% 30.0% | | |

Officials: Troy Baker, Adam Buckles, Chuck White

Technical fouls: Brentwood Academy-None. Christian Brothers-None.

Attendance:

2021 TSSAA Division II Class AA State Boys' Basketball Tournament Semifinals

| Score by periods | 1st | 2nd | Total |
|--------------------|-----|-----|-------|
| Brentwood Academy | 8 | 18 | 26 |
| Christian Brothers | 16 | 9 | 25 |



Brentwood Academy vs Christian Brothers 03/05/21 5:30 PM at Cookeville, Tenn. (Hooper Eblen Center) 3rd PERI OD Play-by-Play (Page 1)



| HOME TEAM: Christian Brothers | Time | Score | Margin | VISITORS: Brentwood Academy |
|---|-------|-------|--------|-----------------------------------|
| REBOUND (DEF) by Pratt, Hunter | 07:46 | | | MISSED JUMPER by Brooks, Caleb |
| GOOD! LAYUP by Jackson, Chandler [PNT] | 07:29 | 27-26 | H 1 | |
| ASSIST by McMullen, Reese | 07:29 | | | |
| GOOD! FT SHOT by Jackson, Chandler | 07:28 | 28-26 | H 2 | FOUL by Brooks, Caleb (P2T1) |
| | 07:10 | | | TURNOVR by McNair, Trent |
| FOUL by Pratt, Hunter (P3T1) | 06:42 | | | |
| TURNOVR by Pratt, Hunter | 06:42 | | | |
| SUB IN: Scifres, Colin | 06:42 | | | |
| SUB OUT: Pratt, Hunter | 06:42 | | | |
| | 06:28 | 28-29 | V 1 | GOOD! 3 PTR by Tanner, Tyler |
| | 06:28 | | | ASSIST by Senter, DJ |
| GOOD! JUMPER by Jackson, Chandler | 06:10 | 30-29 | H 1 | |
| | 05:56 | 30-31 | V 1 | GOOD! LAYUP by Senter, DJ [PNT] |
| MISSED JUMPER by McMullen, Reese | 05:30 | | | |
| REBOUND (OFF) by Scifres, Colin | 05:30 | | | |
| MISSED LAYUP by Scifres, Colin | 05:26 | | | REBOUND (DEF) by Brooks, Caleb |
| | 05:17 | | | TURNOVR by McNair, Trent |
| GOOD! JUMPER by Jackson, Chandler | 05:01 | 32-31 | H 1 | |
| | 04:43 | 32-34 | V 2 | GOOD! 3 PTR by Brooks, Caleb |
| | 04:43 | | | ASSIST by Senter, DJ |
| GOOD! JUMPER by Jackson, Chandler | 04:28 | 34-34 | T 3 | |
| ASSIST by Federman, Elijah | 04:28 | | | |
| REBOUND (DEF) by Federman, Elijah | 04:11 | | | MISSED JUMPER by Senter, DJ |
| GOOD! 3 PTR by Kelly, Harrison [FB] | 04:05 | 37-34 | H 3 | |
| ASSIST by Federman, Elijah | 04:05 | | | |
| FOUL by Federman, Elijah (P2T2) | 03:51 | | | MISSED FT SHOT by Tanner, Tyler |
| | 03:51 | | | REBOUND (OFF) by (DEADBALL) |
| | 03:51 | 37-35 | H 2 | GOOD! FT SHOT by Tanner, Tyler |
| SUB IN: Owens, Zion | 03:51 | | | |
| SUB OUT: Federman, Elijah | 03:51 | | | |
| GOOD! JUMPER by Jackson, Chandler [PNT] | 03:35 | 39-35 | H 4 | |
| REBOUND (DEF) by Jackson, Chandler | 03:19 | | | MISSED JUMPER by Brooks, Caleb |
| MISSED JUMPER by Jackson, Chandler | 03:10 | | | REBOUND (DEF) by McNair, Trent |
| REBOUND (DEF) by Jackson, Chandler | 03:02 | | | MISSED LAYUP by McNair, Trent |
| MISSED LAYUP by Owens, Zion | 02:56 | | | |
| REBOUND (OFF) by Owens, Zion | 02:56 | | | |
| MISSED 3 PTR by Kelly, Harrison | 02:52 | | | REBOUND (DEF) by Moss, Drey |
| | 02:41 | 39-38 | H 1 | GOOD! 3 PTR by Tanner, Tyler |
| | 02:41 | | | ASSIST by Brooks, Caleb |
| | 02:38 | | | TIMEOUT TEAM |
| SUB IN : Federman, Elijah | 02:38 | | | SUB IN : Sutton, Eli |
| SUB OUT: Kelly, Harrison | 02:38 | | | SUB OUT: Brooks, Caleb |
| GOOD! JUMPER by Scifres, Colin [PNT] | 02:19 | 41-38 | H 3 | |
| ASSIST by McMullen, Reese | 02:19 | | | |
| | 01:58 | 41-40 | H 1 | GOOD! LAYUP by Senter, DJ [PNT] |
| | 01:58 | | | ASSIST by Tanner, Tyler |
| TURNOVR by Owens, Zion | 01:41 | | | |
| | 01:40 | | | STEAL by Tanner, Tyler |
| | 01:35 | 41-43 | V 2 | GOOD! 3 PTR by McNair, Trent [FB] |
| | 01:35 | | | ASSIST by Moss, Drey |
| MISSED JUMPER by Jackson, Chandler | 01:12 | | | REBOUND (DEF) by McNair, Trent |
| | 00:56 | | | TURNOVR by Sutton, Eli |
| SUB IN: Kelly, Harrison | 00:56 | | | SUB IN: Brooks, Caleb |
| SUB OUT: Owens, Zion | 00:56 | | | SUB IN: Pohlman, Athan |
| | 00:56 | | | SUB OUT: Moss, Drey |
| | 00:56 | | | SUB OUT: McNair, Trent |
| MICCED O DTD I IV II III | 00:46 | | | FOUL by Brooks, Caleb (P3T2) |
| MISSED 3 PTR by Kelly, Harrison | 00:39 | | | |
| REBOUND (OFF) by Scifres, Colin | 00:39 | | | FOUL 1 C 11 - FU (D (TO) |
| | 00:33 | | | FOUL by Sutton, Eli (P4T3) |



Brentwood Academy vs Christian Brothers 03/05/21 5:30 PM at Cookeville, Tenn. (Hooper Eblen Center) 3rd PERIOD Play-by-Play (Page 2)



| HOME TEAM: Christian Brothers | Time | Score | Margin | VISITORS: Brentwood Academy |
|----------------------------------|-------|-------|--------|---------------------------------------|
| | 00:33 | | | SUB IN: McNair, Trent |
| | 00:33 | | | SUB OUT: Sutton, Eli |
| | 00:29 | | | FOUL by Pohlman, Athan (P2T4) |
| MISSED 3 PTR by McMullen, Reese | 00:24 | | | REBOUND (DEF) by Pohlman, Athan |
| - | 00:18 | 41-45 | V 4 | GOOD! LAYUP by Brooks, Caleb [FB/PNT] |
| | 00:18 | | | ASSIST by Pohlman, Athan |
| MISSED JUMPER by McMullen, Reese | 00:04 | | | REBOUND (DEF) by Senter, DJ |

Brentwood Academy 45, Christian Brothers 41

| | In | Off | 2nd | Fast | | |
|--------------------|-------|-----|--------|-------|-------|-------------------------|
| 3rd period-only | Paint | T/O | Chance | Break | Bench | |
| Brentwood Academy | 6 | 6 | 0 | 5 | 0 | Score tied - 1 time. |
| Christian Brothers | 6 | 2 | 0 | 3 | 2 | Lead changed - 8 times. |



Brentwood Academy vs Christian Brothers 03/05/21 5:30 PM at Cookeville, Tenn. (Hooper Eblen Center) 4th PERIOD Play-by-Play (Page 1)



| HOME TEAM: Christian Brothers | Time | Score | Margin | VISITORS: Brentwood Academy |
|--|-------|--------|--------|---|
| | 08:00 | | | SUB IN: Pohlman, Athan |
| | 08:00 | | | SUB OUT: Moss, Drey |
| TURNOVR by Jackson, Chandler | 07:48 | | | |
| | 07:46 | | | STEAL by Pohlman, Athan |
| | 07:39 | | | FOUL by Senter, DJ (P1T5) |
| | 07:39 | | | TURNOVR by Senter, DJ |
| MISSED LAYUP by Jackson, Chandler | 07:17 | | | REBOUND (DEF) by McNair, Trent |
| | 06:58 | 41-47 | V 6 | GOOD! LAYUP by Pohlman, Athan [PNT] |
| | 06:58 | | | ASSIST by McNair, Trent |
| MISSED 3 PTR by McMullen, Reese | 06:45 | | | REBOUND (DEF) by McNair, Trent |
| , | 06:29 | 41-50 | V 9 | GOOD! 3 PTR by Tanner, Tyler |
| | 06:29 | | | ASSIST by Senter, DJ |
| GOOD! LAYUP by Jackson, Chandler [PNT] | 06:15 | 43-50 | V 7 | |
| ASSIST by McMullen, Reese | 06:15 | .0 00 | . , | |
| FOUL by Kelly, Harrison (P3T3) | 06:02 | | | |
| root by Kelly, Harrison (1919) | 05:39 | 43-53 | V 10 | GOOD! 3 PTR by Tanner, Tyler |
| | 05:37 | 40 00 | V 10 | ASSIST by Senter, DJ |
| MISSED JUMPER by Jackson, Chandler | 05:21 | | | REBOUND (DEF) by McNair, Trent |
| FOUL by Jackson, Chandler (P3T4) | 05:21 | | | REDOUND (DEI) by Wichall, Helli |
| TOOL by Jackson, Chandlet (P314) | 04:48 | | | FOUL by Senter, DJ (P2T6) |
| | | | | TURNOVR by Senter, DJ |
| MISSED LAVID by McMullon Doors | 04:48 | | | REBOUND (DEF) by Senter, DJ |
| MISSED LAYUP by McMullen, Reese | 04:31 | | | REBOUND (DEF) by Senter, DJ |
| FOUL by Pratt, Hunter (P4T5) | 04:03 | | | |
| TIMEOUT TEAM | 04:03 | | | |
| SUB IN: Scifres, Colin | 04:03 | | | |
| SUB OUT: Pratt, Hunter | 04:03 | | | 000011111111111111111111111111111111111 |
| | 04:02 | 43-55 | V 12 | GOOD! LAYUP by Senter, DJ [PNT] |
| | 04:02 | | | ASSIST by Tanner, Tyler |
| GOOD! FT SHOT by Federman, Elijah | 03:46 | 44-55 | V 11 | FOUL by Pohlman, Athan (P3T7) |
| GOOD! FT SHOT by Federman, Elijah | 03:46 | 45-55 | V 10 | |
| | 03:46 | | | SUB IN: Moss, Drey |
| | 03:46 | | | SUB OUT: Pohlman, Athan |
| | 03:37 | | | TURNOVR by Brooks, Caleb |
| STEAL by Scifres, Colin | 03:36 | | | |
| GOOD! FT SHOT by Jackson, Chandler | 03:31 | 46-55 | V 9 | FOUL by McNair, Trent (P1T8) |
| MISSED FT SHOT by Jackson, Chandler | 03:31 | | | REBOUND (DEF) by Moss, Drey |
| | 03:15 | 46-57 | V 11 | GOOD! LAYUP by McNair, Trent [PNT] |
| | 03:15 | | | ASSIST by Senter, DJ |
| MISSED 3 PTR by Kelly, Harrison | 03:00 | | | · · |
| REBOUND (OFF) by Scifres, Colin | 03:00 | | | |
| GOOD! LAYUP by Scifres, Colin [PNT] | 02:58 | 48-57 | V 9 | |
| FOUL by Scifres, Colin (P2T6) | 02:47 | | | |
| FOUL by Federman, Elijah (P3T7) | 02:35 | 48-58 | V 10 | GOOD! FT SHOT by Moss, Drey |
| | 02:35 | 48-59 | V 11 | GOOD! FT SHOT by Moss, Drey |
| MISSED 3 PTR by Kelly, Harrison | 02:22 | 10 0 7 | | REBOUND (DEF) by Senter, DJ |
| WISSED STIR by Kelly, Harrison | 02:22 | | | SUB IN : Pohlman, Athan |
| | 02:18 | | | SUB OUT: Moss, Drey |
| | 02:16 | | | TURNOVR by Brooks, Caleb |
| STEAL by Scifres, Colin | 02:16 | | | TORNOVIC by brooks, Caleb |
| GOOD! FT SHOT by Jackson, Chandler | | 49-59 | V 10 | FOUL by Brooks, Caleb (P4T9) |
| | 02:11 | | V 10 | FOUL BY DIOUKS, Caleb (P419) |
| GOOD! FT SHOT by Jackson, Chandler | 02:11 | 50-59 | v 9 | TUDNOVD by Manair Trant |
| CTEAL by Caifron Callin | 02:07 | | | TURNOVR by McNair, Trent |
| STEAL by Scifres, Colin | 02:06 | | | |
| TURNOVR by Federman, Elijah | 02:03 | | | OTEN LOCAL SI |
| | 02:02 | F.C | | STEAL by Senter, DJ |
| | 01:58 | 50-61 | V 11 | GOOD! LAYUP by Tanner, Tyler [FB/PNT] |
| | 01:58 | | | ASSIST by Senter, DJ |
| GOOD! 3 PTR by Kelly, Harrison | 01:47 | 53-61 | V 8 | |
| ASSIST by Jackson, Chandler | 01:47 | | | |
| | 01:46 | | | FOUL by Senter, DJ (P3T10) |
| | | | | - · · · · · · · · · · · · · · · · · · · |



Brentwood Academy vs Christian Brothers 03/05/21 5:30 PM at Cookeville, Tenn. (Hooper Eblen Center) 4th PERIOD Play-by-Play (Page 2)



| LIONAE TEAMA Charletian Durathan | T! | | | VICITORS Described and Association |
|--|-------|-------|----------|------------------------------------|
| HOME TEAM: Christian Brothers | Time | Score | iviargin | VISITORS: Brentwood Academy |
| | 01:46 | | | TIMEOUT TEAM |
| GOOD! FT SHOT by Kelly, Harrison | 01:46 | 54-61 | V 7 | |
| | 01:19 | | | TURNOVR by Pohlman, Athan |
| STEAL by Kelly, Harrison | 01:18 | | | |
| GOOD! LAYUP by Scifres, Colin [FB/PNT] | 01:14 | 56-61 | V 5 | |
| ASSIST by Federman, Elijah | 01:14 | | | |
| TIMEOUT TEAM | 01:13 | | | |
| | 01:13 | | | SUB IN: Moss, Drey |
| | 01:13 | | | SUB OUT: Pohlman, Athan |
| FOUL by Kelly, Harrison (P4T8) | 01:09 | | | MISSED FT SHOT by Moss, Drey |
| | 01:09 | | | REBOUND (OFF) by (TEAM) |
| FOUL by Scifres, Colin (P3T9) | 01:06 | 56-62 | V 6 | GOOD! FT SHOT by Senter, DJ |
| | 01:06 | | | MISSED FT SHOT by Senter, DJ |
| | 01:06 | | | REBOUND (OFF) by Brooks, Caleb |
| FOUL by Federman, Elijah (P4T10) | 00:56 | | | MISSED FT SHOT by Tanner, Tyler |
| | 00:56 | | | REBOUND (OFF) by (DEADBALL) |
| | 00:56 | 56-63 | V 7 | GOOD! FT SHOT by Tanner, Tyler |
| SUB IN: Pratt, Hunter | 00:56 | | | • • • • |
| SUB OUT: Scifres, Colin | 00:56 | | | |
| GOOD! JUMPER by Jackson, Chandler | 00:49 | 58-63 | V 5 | |
| ASSIST by Federman, Elijah | 00:49 | | | |
| TIMEOUT 30sec | 00:47 | | | |
| SUB IN: Scifres, Colin | 00:47 | | | |
| SUB OUT: Pratt, Hunter | 00:47 | | | |
| FOUL by Federman, Elijah (P5T11) | 00:43 | 58-64 | V 6 | GOOD! FT SHOT by Tanner, Tyler |
| | 00:43 | 58-65 | V 7 | GOOD! FT SHOT by Tanner, Tyler |
| | 00:43 | | . , | TIMEOUT 30sec |
| SUB IN: Owens, Zion | 00:43 | | | 11WE331 3333 |
| SUB OUT: Federman, Elijah | 00:43 | | | |
| MISSED JUMPER by McMullen, Reese | 00:37 | | | REBOUND (DEF) by Senter, DJ |
| FOUL by McMullen, Reese (P2T12) | 00:30 | 58-66 | V 8 | GOOD! FT SHOT by Tanner, Tyler |
| REBOUND (DEF) by Jackson, Chandler | 00:30 | 30 00 | , , | MISSED FT SHOT by Tanner, Tyler |
| TURNOVR by Owens, Zion | 00:35 | | | WISSED IT SHOT by Parificit, Tyles |
| FOUL by Jackson, Chandler (P4T13) | 00:20 | 58-67 | V 9 | GOOD! FT SHOT by Tanner, Tyler |
| TOOL by Jackson, Chandler (F4113) | 00:20 | 58-68 | V 7 | GOOD! FT SHOT by Tanner, Tyler |
| COODI 2 DTD by Scifros Colin [ED] | 00:20 | 61-68 | V 10 | GOOD! FT SHOT by Tallilet, Tylet |
| GOOD! 3 PTR by Scifres, Colin [FB] | | 01-00 | V / | |
| ASSIST by McMullen, Reese | 00:15 | | | |
| TIMEOUT TEAM | 00:13 | 41 40 | V 0 | COODI ET SUOT by Tapper Tyler |
| FOUL by Scifres, Colin (P4T14) | 00:11 | 61-69 | V 8 | GOOD! FT SHOT by Tanner, Tyler |
| REBOUND (DEF) by Scifres, Colin | 00:11 | | | MISSED FT SHOT by Tanner, Tyler |
| MISSED JUMPER by McMullen, Reese | 00:05 | | | REBOUND (DEF) by Tanner, Tyler |

Brentwood Academy 69, Christian Brothers 61

| | In | Off | 2nd | Fast | | |
|--------------------|-------|-----|--------|-------|-------|-------------------------|
| 4th period-only | Paint | T/O | Chance | Break | Bench | |
| Brentwood Academy | 8 | 4 | 2 | 2 | 2 | Score tied - 0 times. |
| Christian Brothers | 6 | 5 | 2 | 5 | 7 | Lead changed - 0 times. |



Official Basketball Box Score -- Game Totals -- Final Statistics Brentwood Academy vs MBA 03/06/21 7:00 PM at Cookeville, Tenn. (Hooper Eblen Center)



Deadball

3

Brentwood Academy 51 • 20-4

| | | | Total | 3-Ptr | | Rek | oun | ds į | | | | | | | |
|-----|--|-------------------------|------------------------|-------------------------|------------------------|------|--------------------|------|----------------------|-----|----------------------|----|------------------------|-----|---------------------|
| ## | Player | | FG-FGA | FG-FGA | FT-FTA | Off | Def | Tot | PF | TP | Α | TO | Blk | Stl | Min |
| 03 | McNair, Trent | * | 5-17 | 1-5 | 6-8 | 1 | 4 | 5 | 2 | 17 | 7 | 3 | 0 | 3 | 31 |
| 05 | Tanner, Tyler | * | 0-5 | 0-4 | 4-4 | 0 | 0 | 0 | 4 | 4 | 2 | 3 | 0 | 0 | 31 |
| 15 | Brooks, Caleb | * | 0-3 | 0-0 | 0-0 | 0 | 1 | 1 | 3 | 0 | 0 | 0 | 1 | 0 | 20 |
| 22 | Moss, Drey | * | 4-5 | 0-0 | 2-5 | 3 | 4 | 7 | 1 | 10 | 2 | 1 | 0 | 3 | 25 |
| 35 | Senter, DJ | * | 4-9 | 0-1 | 0-0 | 3 | 1 | 4 | 2 | 8 | 1 | 5 | 0 | 1 | 25 |
| 12 | Nixon, Jayson | | 0-0 | 0-0 | 0-0 | 0 | 0 | 0 | 0 | 0 | 0 | 0 | 0 | 0 | 1 |
| 20 | Pohlman, Athan | | 0-2 | 0-1 | 0-2 | 1 | 3 | 4 | 1 | 0 | 0 | 0 | 1 | 1 | 10 |
| 23 | Sutton, Eli | | 4-6 | 0-0 | 4-4 | 1 | 2 | 3 | 3 | 12 | 1 | 1 | 1 | 0 | 12 |
| 34 | Rasmussen, Alec | | 0-0 | 0-0 | 0-0 | 0 | 0 | 0 | 1 | 0 | 0 | 0 | 1 | 0 | 5 |
| | Team | | | | | 4 | 2 | 6 | | | | | | | |
| | Totals | | 17-47 | 1-11 | 16-23 | 13 | 17 | 30 | 17 | 51 | 13 | 13 | 4 | 8 | 160 |
| 1st | - FG %: 6-11 54.5% 3FG %: 0-1 0.0% FT %: 3-4 75.0% | 2nd: 4-12 0-3 5-7 | 33.3% 0.0% 71.4% | 3rd: 3-10 0-1 3-4 | 30.0% 0.0% 75.0% | 4th: | 4-14 1-6 5-8 | 1 | 8.6% 6.7% 2.5% | Gam | e: 17- 1-1 16- | 11 | 36.2% 9.1% 69.6% | | Deadball ebounds |

MBA 72 • 16-2

| | | Total | 3-Ptr | | Rek | ooun | ids | | | | | | | |
|----|--------------------|--------|--------|--------|-----|------|-----|----|----|----|----|-----|-----|-----|
| ## | Player | FG-FGA | FG-FGA | FT-FTA | Off | Def | Tot | PF | TP | Α | ТО | Blk | StI | Min |
| 00 | Montana, Will * | 10-12 | 5-7 | 0-0 | 2 | 3 | 5 | 2 | 25 | 3 | 4 | 1 | 0 | 27 |
| 01 | Versa, Miles * | 3-8 | 0-2 | 4-4 | 1 | 3 | 4 | 2 | 10 | 1 | 4 | 0 | 1 | 24 |
| 05 | Reed, Marcel * | 3-12 | 2-7 | 0-1 | 0 | 2 | 2 | 2 | 8 | 5 | 1 | 0 | 1 | 29 |
| 22 | Francis, Jackson * | 5-10 | 0-0 | 3-3 | 3 | 4 | 7 | 3 | 13 | 3 | 0 | 0 | 3 | 28 |
| 30 | Morgan, Grayson * | 3-3 | 0-0 | 0-0 | 1 | 3 | 4 | 4 | 6 | 1 | 0 | 0 | 0 | 12 |
| 03 | Dillon, Max | 0-0 | 0-0 | 0-0 | 0 | 0 | 0 | 0 | 0 | 0 | 0 | 0 | 0 | 0+ |
| 04 | Cooke, Kayman | 0-3 | 0-1 | 0-0 | 1 | 0 | 1 | 2 | 0 | 1 | 0 | 0 | 0 | 12 |
| 11 | Bennett, Nicky | 0-0 | 0-0 | 0-0 | 0 | 0 | 0 | 0 | 0 | 1 | 0 | 0 | 0 | 5 |
| 14 | Roberts, Joshua | 1-4 | 1-2 | 7-10 | 2 | 3 | 5 | 1 | 10 | 4 | 1 | 1 | 2 | 22 |
| 21 | Jackson, Luke | 0-0 | 0-0 | 0-0 | 0 | 0 | 0 | 0 | 0 | 0 | 0 | 0 | 0 | 0+ |
| 24 | Bennett, Arthur | 0-0 | 0-0 | 0-0 | 0 | 0 | 0 | 1 | 0 | 0 | 1 | 0 | 0 | 1 |
| 32 | Gaw, Daniel | 0-1 | 0-0 | 0-0 | 0 | 1 | 1 | 0 | 0 | 0 | 0 | 0 | 0 | 0+ |
| | Team | | | | 2 | 1 | 3 | | | | | | | |
| | Totals | 25-53 | 8-19 | 14-18 | 12 | 20 | 32 | 17 | 72 | 19 | 11 | 2 | 7 | 160 |

2nd: 8-15 3rd: 5-14 Game: 25-53 47.2% 1st - FG %: 8-13 53.3% 3FG %: 2-4 FT %: 4-6 2-2 100.0% 50.0% 2-6 33.3% 2-7 28.6% 8-19 42.1% Rebounds 66.7% 2-2 100.0% 2-2 100.0% 6-8 75.0% 14-18 77.8%

35.7%

4th: 4-11

36.4%

Officials: Stacey Rymer, Sam Lyne, Tad Roberts

61.5%

Technical fouls: Brentwood Academy-None. MBA-None.

Attendance:

2021 TSSAA Division II Class AA State Boys' Basketball Tournament Championship All-Tournament Team: Chandler Jackson - Christian Brothers, Trent McNair - BA,

Jackson Francis - MBA, Tyler Tanner - BA, Marcel Reed - MBA

MVP: Will Montana - MBA

| Score by periods | 1st | 2nd | 3rd | 4th | Total |
|-------------------|-----|-----|-----|-----|-------|
| Brentwood Academy | 15 | 13 | 9 | 14 | 51 |
| MBA | 22 | 20 | 14 | 16 | 72 |



Brentwood Academy vs MBA 03/06/21 7:00 PM at Cookeville, Tenn. (Hooper Eblen Center) 1st PERIOD Play-by-Play (Page 1)



| HOME TEAM: MBA | Time | Score | Margin | VISITORS: Brentwood Academy |
|---------------------------------------|-------|-------|--------|------------------------------------|
| GOOD! JUMPER by Morgan, Grayson [PNT] | 07:40 | 2-0 | H 2 | |
| ASSIST by Montana, Will | 07:40 | | | |
| | 07:23 | 2-2 | T 1 | GOOD! LAYUP by Senter, DJ [PNT] |
| | 07:23 | | | ASSIST by McNair, Trent |
| GOOD! 3 PTR by Montana, Will | 07:06 | 5-2 | H 3 | |
| ASSIST by Reed, Marcel | 07:06 | | | |
| REBOUND (DEF) by Francis, Jackson | 06:48 | | | MISSED LAYUP by Senter, DJ |
| MISSED 3 PTR by Versa, Miles | 06:39 | | | |
| REBOUND (OFF) by Versa, Miles | 06:39 | | | |
| GOOD! JUMPER by Versa, Miles | 06:37 | 7-2 | H 5 | |
| REBOUND (DEF) by Morgan, Grayson | 06:24 | | | MISSED 3 PTR by McNair, Trent |
| GOOD! LAYUP by Versa, Miles [PNT] | 06:15 | 9-2 | H 7 | |
| | 06:07 | | | MISSED LAYUP by McNair, Trent |
| | 06:07 | | | REBOUND (OFF) by McNair, Trent |
| | 06:04 | 9-4 | H 5 | GOOD! JUMPER by Senter, DJ |
| | 06:04 | | | ASSIST by McNair, Trent |
| TURNOVR by Reed, Marcel | 05:42 | | | |
| | 05:41 | | | STEAL by McNair, Trent |
| FOUL by Morgan, Grayson (P1T1) | 05:36 | | | MISSED FT SHOT by Moss, Drey |
| | 05:36 | | | REBOUND (OFF) by (DEADBALL) |
| | 05:36 | 9-5 | H 4 | GOOD! FT SHOT by Moss, Drey |
| MISSED JUMPER by Reed, Marcel | 05:23 | | | |
| REBOUND (OFF) by Morgan, Grayson | 05:23 | | | |
| GOOD! LAYUP by Morgan, Grayson [PNT] | 04:52 | 11-5 | H 6 | |
| SUB IN: Cooke, Kayman | 04:43 | | | |
| SUB IN: Roberts, Joshua | 04:43 | | | |
| SUB OUT: Morgan, Grayson | 04:43 | | | |
| SUB OUT: Reed, Marcel | 04:43 | | | |
| FOUL by Francis, Jackson (P1T2) | 04:31 | 11-6 | H 5 | GOOD! FT SHOT by Tanner, Tyler |
| | 04:31 | 11-7 | H 4 | GOOD! FT SHOT by Tanner, Tyler |
| | 04:31 | | | TIMEOUT media |
| | 04:31 | | | SUB IN: Sutton, Eli |
| | 04:31 | | | SUB IN: Pohlman, Athan |
| | 04:31 | | | SUB OUT: Senter, DJ |
| | 04:31 | | | SUB OUT: Moss, Drey |
| GOOD! 3 PTR by Roberts, Joshua | 04:20 | 14-7 | H 7 | |
| ASSIST by Cooke, Kayman | 04:20 | | | |
| REBOUND (DEF) by Versa, Miles | 03:57 | | | MISSED JUMPER by McNair, Trent |
| GOOD! FT SHOT by Versa, Miles | 03:50 | 15-7 | H 8 | FOUL by Brooks, Caleb (P1T1) |
| GOOD! FT SHOT by Versa, Miles | 03:50 | 16-7 | H 9 | |
| | 03:40 | 16-9 | H 7 | GOOD! LAYUP by McNair, Trent [PNT] |
| MISSED LAYUP by Cooke, Kayman | 03:25 | | | BLOCK by Pohlman, Athan |
| REBOUND (OFF) by (TEAM) | 03:24 | | | |
| SUB IN: Reed, Marcel | 03:24 | | | SUB IN: Moss, Drey |
| SUB OUT: Francis, Jackson | 03:24 | | | SUB IN: Senter, DJ |
| | 03:24 | | | SUB OUT: Sutton, Eli |
| | 03:24 | | | SUB OUT: Pohlman, Athan |
| TURNOVR by Versa, Miles | 03:11 | | | |
| | 03:08 | | | STEAL by McNair, Trent |
| | 03:05 | 16-11 | H 5 | GOOD! LAYUP by Senter, DJ [FB/PNT] |
| | 03:05 | | | ASSIST by Moss, Drey |
| MISSED 3 PTR by Versa, Miles | 02:50 | | | |
| REBOUND (OFF) by Roberts, Joshua | 02:50 | | | |
| MISSED FT SHOT by Roberts, Joshua | 02:45 | | | FOUL by Brooks, Caleb (P2T2) |
| REBOUND (OFF) by (DEADBALL) | 02:45 | | | |
| GOOD! FT SHOT by Roberts, Joshua | 02:45 | 17-11 | H 6 | |
| SUB IN: Morgan, Grayson | 02:45 | | | SUB IN: Sutton, Eli |
| SUB IN: Francis, Jackson | 02:45 | | | SUB OUT: Brooks, Caleb |
| SUB OUT: Versa, Miles | 02:45 | | | |
| SUB OUT: Montana, Will | 02:45 | | | |
| | 02:28 | | | FOUL by McNair, Trent (P1T3) |



Brentwood Academy vs MBA 03/06/21 7:00 PM at Cookeville, Tenn. (Hooper Eblen Center) 1st PERIOD Play-by-Play (Page 2)



| HOME TEAM: MBA | Time | Score | Margin | VISITORS: Brentwood Academy |
|--|-------|-------|--------|----------------------------------|
| | 02:28 | | | TURNOVR by McNair, Trent |
| MISSED LAYUP by Francis, Jackson | 02:09 | | | REBOUND (DEF) by Sutton, Eli |
| REBOUND (DEF) by Roberts, Joshua | 01:58 | | | MISSED JUMPER by McNair, Trent |
| GOOD! LAYUP by Francis, Jackson [FB/PNT] | 01:53 | 19-11 | H 8 | |
| ASSIST by Roberts, Joshua | 01:53 | | | |
| | 01:30 | 19-13 | H 6 | GOOD! LAYUP by Senter, DJ [PNT] |
| | 01:30 | | | ASSIST by Sutton, Eli |
| MISSED FT SHOT by Roberts, Joshua | 01:07 | | | FOUL by Sutton, Eli (P1T4) |
| REBOUND (OFF) by (DEADBALL) | 01:07 | | | |
| GOOD! FT SHOT by Roberts, Joshua | 01:07 | 20-13 | H 7 | |
| SUB IN: Montana, Will | 01:07 | | | |
| SUB OUT: Roberts, Joshua | 01:07 | | | |
| | 00:55 | 20-15 | H 5 | GOOD! LAYUP by Sutton, Eli [PNT] |
| | 00:55 | | | ASSIST by McNair, Trent |
| GOOD! JUMPER by Montana, Will | 00:38 | 22-15 | H 7 | |
| ASSIST by Morgan, Grayson | 00:38 | | | |
| | 00:01 | | | TURNOVR by Moss, Drey |

MBA 22, Brentwood Academy 15

| | In | Off | 2nd | Fast | | |
|-------------------|-------|-----|--------|-------|-------|-------------------------|
| 1st period-only | Paint | T/O | Chance | Break | Bench | |
| Brentwood Academy | 10 | 3 | 2 | 2 | 2 | Score tied - 1 time. |
| MBA | 8 | 0 | 5 | 2 | 5 | Lead changed - 0 times. |



Brentwood Academy vs MBA 03/06/21 7:00 PM at Cookeville, Tenn. (Hooper Eblen Center) 2nd PERI OD Play-by-Play (Page 1)



| HOME TEAM: MBA | Time | Score | Margin | VISITORS: Brentwood Academy |
|---------------------------------------|-------|-------|--------|----------------------------------|
| | 08:00 | | | SUB IN : Sutton, Eli |
| | 08:00 | | | SUB OUT: Brooks, Caleb |
| MISSED 3 PTR by Reed, Marcel | 07:48 | | | REBOUND (DEF) by Moss, Drey |
| FOUL by Reed, Marcel (P1T3) | 07:38 | | | , , , |
| | 07:28 | | | MISSED 3 PTR by McNair, Trent |
| | 07:28 | | | REBOUND (OFF) by Senter, DJ |
| | 07:24 | | | TURNOVR by Senter, DJ |
| STEAL by Versa, Miles | 07:24 | | | TORROVE by Serier, by |
| MISSED LAYUP by Versa, Miles | 07:20 | | | REBOUND (DEF) by Moss, Drey |
| WITSSED LATOR by Versa, Willes | | | | MISSED LAYUP by Sutton, Eli |
| | 07:14 | | | |
| FOUL 1 M (DOT 4) | 07:14 | | | REBOUND (OFF) by (TEAM) |
| FOUL by Morgan, Grayson (P2T4) | 07:09 | | | |
| SUB IN: Roberts, Joshua | 07:09 | | | |
| SUB OUT: Morgan, Grayson | 07:09 | | | |
| | 07:05 | 22-17 | H 5 | GOOD! LAYUP by Sutton, Eli [PNT] |
| | 07:05 | | | ASSIST by McNair, Trent |
| GOOD! LAYUP by Montana, Will [PNT] | 06:54 | 24-17 | H 7 | |
| ASSIST by Versa, Miles | 06:54 | | | |
| · · | 06:39 | | | TURNOVR by Sutton, Eli |
| TURNOVR by Versa, Miles | 06:27 | | | , |
| ., | 06:26 | | | STEAL by McNair, Trent |
| BLOCK by Roberts, Joshua | 06:16 | | | MISSED LAYUP by McNair, Trent |
| DECOR By Roberts, Joshua | 06:15 | | | REBOUND (OFF) by (TEAM) |
| REBOUND (DEF) by Francis, Jackson | 06:13 | | | MISSED LAYUP by Sutton, Eli |
| | | | | WISSED LATOR by Sutton, Eli |
| FOUL by Versa, Miles (P1T5) | 06:05 | | | |
| TURNOVR by Versa, Miles | 06:05 | | | MICCED ET CHOT L. M. N. L. T. L. |
| FOUL by Montana, Will (P1T6) | 05:50 | | | MISSED FT SHOT by McNair, Trent |
| | 05:50 | | | REBOUND (OFF) by (DEADBALL) |
| | 05:50 | 24-18 | H 6 | GOOD! FT SHOT by McNair, Trent |
| | 05:50 | | | SUB IN: Nixon, Jayson |
| | 05:50 | | | SUB OUT: Tanner, Tyler |
| MISSED 3 PTR by Montana, Will | 05:36 | | | REBOUND (DEF) by Sutton, Eli |
| FOUL by Roberts, Joshua (P1T7) | 05:34 | 24-19 | H 5 | GOOD! FT SHOT by Sutton, Eli |
| | 05:34 | 24-20 | H 4 | GOOD! FT SHOT by Sutton, Eli |
| SUB IN : Cooke, Kayman | 05:34 | | | SUB IN: Brooks, Caleb |
| SUB OUT: Versa, Miles | 05:34 | | | SUB OUT: McNair, Trent |
| | 05:17 | | | FOUL by Sutton, Eli (P2T5) |
| MISSED 3 PTR by Montana, Will | 05:10 | | | REBOUND (DEF) by (TEAM) |
| FOUL by Cooke, Kayman (P1T8) | 04:39 | 24-21 | H 3 | GOOD! FT SHOT by Sutton, Eli |
| TOOL by Cooke, Rayman (1 116) | 04:39 | 24-21 | H 2 | GOOD! FT SHOT by Sutton, Eli |
| TIMEOUT MEDIA | 04.39 | 24-22 | ПΖ | GOOD! I'I SHOT by Sutton, Lii |
| | | | | OUD IN T |
| SUB IN: Bennett, Nicky | 04:39 | | | SUB IN: Tanner, Tyler |
| SUB OUT: Cooke, Kayman | 04:39 | | | SUB IN: McNair, Trent |
| | 04:39 | | | SUB IN: Pohlman, Athan |
| | 04:39 | | | SUB OUT: Brooks, Caleb |
| | 04:39 | | | SUB OUT: Nixon, Jayson |
| | 04:39 | | | SUB OUT: Sutton, Eli |
| GOOD! 3 PTR by Montana, Will | 04:22 | 27-22 | H 5 | |
| ASSIST by Francis, Jackson | 04:22 | | | |
| | 04:06 | | | TURNOVR by Tanner, Tyler |
| STEAL by Roberts, Joshua | 04:04 | | | , , |
| MISSED 3 PTR by Reed, Marcel | 03:54 | | | REBOUND (DEF) by Pohlman, Athan |
| REBOUND (DEF) by Montana, Will | 03:44 | | | MISSED 3 PTR by Tanner, Tyler |
| GOOD! JUMPER by Reed, Marcel [PNT] | 03:32 | 29-22 | H 7 | |
| | | 21-22 | 11 / | |
| ASSIST by Bennett, Nicky | 03:32 | 20.24 | UE | COODI LAVIID by Moss, Droy [DNT] |
| | 03:09 | 29-24 | H 5 | GOOD! LAYUP by Moss, Drey [PNT] |
| 00001141/101 5 1 1 1 5 | 03:09 | 04.04 | | ASSIST by McNair, Trent |
| GOOD! LAYUP by Francis, Jackson [PNT] | 02:48 | 31-24 | H 7 | |
| ASSIST by Roberts, Joshua | 02:48 | | | |
| | 02:45 | | | FOUL by McNair, Trent (P2T6) |
| | | | | |



Brentwood Academy vs MBA 03/06/21 7:00 PM at Cookeville, Tenn. (Hooper Eblen Center) 2nd PERI OD Play-by-Play (Page 2)



| HOME TEAM: MBA | Time | Score | Margin | VISITORS: Brentwood Academy |
|--|-------|-------|--------|------------------------------------|
| GOOD! FT SHOT by Francis, Jackson | 02:45 | 32-24 | H 8 | |
| SUB IN: Bennett, Arthur | 02:45 | | | SUB IN: Brooks, Caleb |
| SUB IN: Versa, Miles | 02:45 | | | SUB OUT: Pohlman, Athan |
| SUB OUT: Montana, Will | 02:45 | | | |
| SUB OUT: Roberts, Joshua | 02:45 | | | |
| SUB IN: Cooke, Kayman | 02:42 | | | |
| SUB OUT: Bennett, Arthur | 02:42 | | | |
| | 02:33 | 32-26 | H 6 | GOOD! LAYUP by McNair, Trent [PNT] |
| | 02:33 | | | ASSIST by Senter, DJ |
| MISSED JUMPER by Versa, Miles | 02:23 | | | REBOUND (DEF) by McNair, Trent |
| REBOUND (DEF) by Reed, Marcel | 02:15 | | | MISSED LAYUP by Moss, Drey |
| GOOD! LAYUP by Francis, Jackson [FB/PNT] | 02:09 | 34-26 | H 8 | |
| ASSIST by Reed, Marcel | 02:09 | | | |
| | 02:00 | | | MISSED JUMPER by Brooks, Caleb |
| | 02:00 | | | REBOUND (OFF) by Moss, Drey |
| FOUL by Cooke, Kayman (P2T9) | 01:58 | | | MISSED FT SHOT by Moss, Drey |
| REBOUND (DEF) by Montana, Will | 01:58 | | | |
| SUB IN: Montana, Will | 01:58 | | | |
| SUB OUT: Cooke, Kayman | 01:58 | | | |
| TURNOVR by Bennett, Arthur | 01:39 | | | |
| | 01:38 | | | STEAL by Moss, Drey |
| | 01:30 | | | MISSED 3 PTR by Tanner, Tyler |
| | 01:30 | | | REBOUND (OFF) by Senter, DJ |
| STEAL by Reed, Marcel | 01:26 | | | TURNOVR by Senter, DJ |
| SUB IN: Roberts, Joshua | 01:22 | | | |
| SUB IN: Bennett, Arthur | 01:22 | | | |
| SUB OUT: Bennett, Nicky | 01:22 | | | |
| GOOD! LAYUP by Francis, Jackson [FB/PNT] | 01:20 | 36-26 | H 10 | |
| ASSIST by Montana, Will | 01:20 | | | |
| GOOD! FT SHOT by Francis, Jackson | 01:17 | 37-26 | H 11 | FOUL by Brooks, Caleb (P3T7) |
| | 01:17 | | | SUB IN: Sutton, Eli |
| | 01:17 | | | SUB OUT: Brooks, Caleb |
| | 00:58 | 37-28 | H 9 | GOOD! LAYUP by McNair, Trent [PNT] |
| | 00:58 | | | ASSIST by Tanner, Tyler |
| MISSED LAYUP by Roberts, Joshua | 00:42 | | | BLOCK by Sutton, Eli |
| REBOUND (OFF) by Francis, Jackson | 00:41 | | | |
| GOOD! 3 PTR by Montana, Will | 00:38 | 40-28 | H 12 | |
| ASSIST by Francis, Jackson | 00:38 | | | |
| | 00:18 | | | TURNOVR by Senter, DJ |
| GOOD! LAYUP by Versa, Miles [PNT] | 00:04 | 42-28 | H 14 | |
| | | | | |

MBA 42, Brentwood Academy 28

| | In | Off | 2nd | Fast | | |
|-------------------|-------|-----|--------|-------|-------|-------------------------|
| 2nd period-only | Paint | T/O | Chance | Break | Bench | |
| Brentwood Academy | 8 | 1 | 2 | 0 | 6 | Score tied - 0 times. |
| MBA | 12 | 5 | 3 | 4 | 0 | Lead changed - 0 times. |



Official Basketball Box Score -- 1st Half-Only Brentwood Academy vs MBA



03/06/21 7:00 PM at Cookeville, Tenn. (Hooper Eblen Center)

Brentwood Academy

| | | | Total | otal 3-Ptr Reb | | | | Rebounds | | | | | | | |
|-----|--|-------------------------|------------------------|-------------------------|------------------------|-------|--------------------|----------|----------------------|------|----------------------|----|------------------------|-----|-----|
| ## | Player | | FG-FGA | FG-FGA | FT-FTA | Off I | Def | Tot | PF | TP | Α | ТО | Blk | StI | Min |
| 03 | McNair, Trent | * | 3-9 | 0-2 | 1-2 | 1 | 1 | 2 | 2 | 7 | 5 | 1 | 0 | 3 | 15 |
| 05 | Tanner, Tyler | * | 0-2 | 0-2 | 2-2 | 0 | 0 | 0 | 0 | 2 | 1 | 1 | 0 | 0 | 15 |
| 15 | Brooks, Caleb | * | 0-1 | 0-0 | 0-0 | 0 | Ο | 0 | 3 | 0 | 0 | 0 | 0 | 0 | 7 |
| 22 | Moss, Drey | * | 1-2 | 0-0 | 1-3 | 1 | 2 | 3 | 0 | 3 | 1 | 1 | 0 | 1 | 15 |
| 35 | Senter, DJ | * | 4-5 | 0-0 | 0-0 | 2 | Ο | 2 | 0 | 8 | 1 | 3 | 0 | 0 | 15 |
| 12 | Nixon, Jayson | | 0-0 | 0-0 | 0-0 | 0 | 0 | 0 | 0 | 0 | 0 | 0 | 0 | 0 | 1 |
| 20 | Pohlman, Athan | | 0-0 | 0-0 | 0-0 | 0 | 1 | 1 | 0 | 0 | 0 | 0 | 1 | 0 | 3 |
| 23 | Sutton, Eli | | 2-4 | 0-0 | 4-4 | 0 | 2 | 2 | 2 | 8 | 1 | 1 | 1 | 0 | 9 |
| 34 | Rasmussen, Alec | | 0-0 | 0-0 | 0-0 | 0 | Ο | 0 | 0 | 0 | 0 | 0 | 0 | 0 | Ο |
| | Team | | | | | 2 | 1 | 3 | | | | | | | |
| | Totals | | 10-23 | 0-4 | 8-11 | 6 | 7 | 13 | 7 | 28 | 9 | 7 | 2 | 4 | 80 |
| 1st | - FG %: 6-11 54.5% 3FG %: 0-1 0.0% FT %: 3-4 75.0% | 2nd: 4-12 0-3 5-7 | 33.3% 0.0% 71.4% | 3rd: 3-10 0-1 3-4 | 30.0% 0.0% 75.0% | 4th: | 4-14 1-6 5-8 | 1 | 3.6% 5.7% 2.5% | Game | e: 17- 1-1 16- | 11 | 36.2% 9.1% 59.6% | | |

MBA

| | | | Total | al 3-Ptr Rebounds | | | | | | | | | | | |
|-----|-----------------------|---------|--------|-------------------|--------|-------|-----|------|------|-----|--------|------|-------|-----|-----|
| ## | Player | | FG-FGA | FG-FGA | FT-FTA | Off I | Def | Tot | PF | TP | Α | TO | Blk | StI | Min |
| 00 | Montana, Will | * | 5-7 | 3-5 | 0-0 | 0 | 2 | 2 | 1 | 13 | 2 | Ο | 0 | 0 | 13 |
| 01 | Versa, Miles | * | 3-7 | 0-2 | 2-2 | 1 | 1 | 2 | 1 | 8 | 1 | 3 | 0 | 1 | 10 |
| 05 | Reed, Marcel | * | 1-4 | 0-2 | 0-0 | 0 | 1 | 1 | 1 | 2 | 2 | 1 | 0 | 1 | 15 |
| 22 | Francis, Jackson | * | 4-5 | 0-0 | 2-2 | 1 | 2 | 3 | 1 | 10 | 2 | 0 | 0 | 0 | 15 |
| 30 | Morgan, Grayson | * | 2-2 | 0-0 | 0-0 | 1 | 1 | 2 | 2 | 4 | 1 | 0 | 0 | 0 | 7 |
| 03 | Dillon, Max | | 0-0 | 0-0 | 0-0 | 0 | 0 | 0 | 0 | 0 | 0 | 0 | 0 | 0 | 0 |
| 04 | Cooke, Kayman | | 0-1 | 0-0 | 0-0 | 0 | Ο | 0 | 2 | 0 | 1 | 0 | 0 | 0 | 7 |
| 11 | Bennett, Nicky | | 0-0 | 0-0 | 0-0 | 0 | 0 | 0 | 0 | 0 | 1 | 0 | 0 | 0 | 3 |
| 14 | Roberts, Joshua | | 1-2 | 1-1 | 2-4 | 1 | 1 | 2 | 1 | 5 | 2 | 0 | 1 | 1 | 10 |
| 21 | Jackson, Luke | | 0-0 | 0-0 | 0-0 | 0 | 0 | 0 | 0 | 0 | 0 | 0 | 0 | 0 | 0 |
| 24 | Bennett, Arthur | | 0-0 | 0-0 | 0-0 | 0 | Ο | 0 | 0 | 0 | 0 | 1 | 0 | 0 | 0+ |
| 32 | Gaw, Daniel | | 0-0 | 0-0 | 0-0 | 0 | 0 | 0 | 0 | 0 | 0 | 0 | 0 | 0 | 0 |
| | Team | | | | | 1 | 0 | 1 | | | | | | | |
| | Totals | | 16-28 | 4-10 | 6-8 | 5 | 8 | 13 | 9 | 42 | 12 | 5 | 1 | 3 | 80 |
| 1st | - FG %: 8-13 61.5% 2n | d: 8-15 | 53.3% | 3rd: 5-14 | 35.7% | 4th: | 4-1 | 1 36 | 5.4% | Gam | e: 25- | 53 4 | 17.2% | | |

2-7

28.6%

2-2 100.0%

2-2 100.0%

75.0%

6-8

8-19

14-18 77.8%

42.1%

Officials: Stacey Rymer, Sam Lyne, Tad Roberts

50.0%

66.7%

Technical fouls: Brentwood Academy-None. MBA-None.

Attendance:

3FG %: 2-4

FT %: 4-6

2021 TSSAA Division II Class AA State Boys' Basketball Tournament Championship All-Tournament Team: Chandler Jackson - Christian Brothers, Trent McNair - BA,

33.3%

100.0%

Jackson Francis - MBA, Tyler Tanner - BA, Marcel Reed - MBA

2-6

2-2

MVP: Will Montana - MBA

| Score by periods | 1st | 2nd | Total |
|-------------------|-----|-----|-------|
| Brentwood Academy | 15 | 13 | 28 |
| MBA | 22 | 20 | 42 |



Brentwood Academy vs MBA 03/06/21 7:00 PM at Cookeville, Tenn. (Hooper Eblen Center) 3rd PERIOD Play-by-Play (Page 1)



| HOME TEAM: MBA | Time | Score | Margin | VISITORS: Brentwood Academy |
|---|-------|-------|--------------|---------------------------------|
| REBOUND (DEF) by Reed, Marcel | 07:27 | 44.00 | | MISSED JUMPER by McNair, Trent |
| GOOD! LAYUP by Morgan, Grayson [FB/PNT | 07:21 | 44-28 | H 16 | |
| ASSIST by Reed, Marcel | 07:21 | 44.00 | | 000015701071 MM 1 7 |
| FOUL by Morgan, Grayson (P3T1) | 06:42 | 44-29 | H 15 | GOOD! FT SHOT by McNair, Trent |
| REBOUND (DEF) by Francis, Jackson | 06:42 | | | MISSED FT SHOT by McNair, Trent |
| SUB IN: Roberts, Joshua | 06:42 | | | SUB IN: Rasmussen, Alec |
| SUB OUT: Morgan, Grayson | 06:42 | | | SUB OUT: Senter, DJ |
| MISSED LAYUP by Reed, Marcel | 06:32 | | | |
| REBOUND (OFF) by Montana, Will | 06:32 | | | |
| GOOD! LAYUP by Montana, Will [PNT] | 06:27 | 46-29 | H 17 | |
| | 06:11 | | | TURNOVR by McNair, Trent |
| GOOD! 3 PTR by Reed, Marcel | 05:51 | 49-29 | H 20 | |
| ASSIST by Roberts, Joshua | 05:51 | | | |
| BLOCK by Montana, Will | 05:25 | | | MISSED JUMPER by McNair, Trent |
| | 05:24 | | | REBOUND (OFF) by Moss, Drey |
| | 05:21 | 49-31 | H 18 | GOOD! LAYUP by Moss, Drey [PNT] |
| MISSED JUMPER by Francis, Jackson | 04:47 | | | REBOUND (DEF) by McNair, Trent |
| | 04:38 | 49-33 | H 16 | GOOD! LAYUP by Moss, Drey [PNT] |
| | 04:38 | | | ASSIST by McNair, Trent |
| | 04:36 | | | TIMEOUT 30sec |
| TIMEOUT media | 04:36 | | | |
| | 04:36 | | | SUB IN: Pohlman, Athan |
| | 04:36 | | | SUB OUT: Moss, Drey |
| MISSED LAYUP by Versa, Miles | 04:08 | | | BLOCK by Rasmussen, Alec |
| REBOUND (OFF) by (TEAM) | 04:07 | | | • |
| GOOD! 3 PTR by Reed, Marcel | 04:03 | 52-33 | H 19 | |
| ASSIST by Montana, Will | 04:03 | | | |
| REBOUND (DEF) by Versa, Miles | 03:43 | | | MISSED JUMPER by Brooks, Caleb |
| , | 03:02 | | | FOUL by Rasmussen, Alec (P1T1) |
| SUB IN: Cooke, Kayman | 03:02 | | | SUB IN : Senter, DJ |
| SUB OUT: Versa, Miles | 03:02 | | | SUB OUT: Brooks, Caleb |
| MISSED JUMPER by Cooke, Kayman | 03:01 | | | |
| REBOUND (OFF) by Francis, Jackson | 03:01 | | | |
| MISSED 3 PTR by Roberts, Joshua | 02:50 | | | |
| REBOUND (OFF) by Cooke, Kayman | 02:50 | | | |
| MISSED 3 PTR by Reed, Marcel | 02:47 | | | REBOUND (DEF) by Pohlman, Athan |
| FOUL by Francis, Jackson (P2T2) | 02:27 | 52-34 | H 18 | GOOD! FT SHOT by McNair, Trent |
| (= . = , | 02:27 | 52-35 | H 17 | GOOD! FT SHOT by McNair, Trent |
| SUB IN: Morgan, Grayson | 02:27 | | | SUB IN : Moss, Drey |
| SUB IN: Bennett, Nicky | 02:27 | | | SUB OUT: Pohlman, Athan |
| SUB OUT: Francis, Jackson | 02:27 | | | SSE SST. Formitall, Athan |
| SUB OUT: Reed, Marcel | 02:27 | | | |
| TURNOVR by Montana, Will | 02:13 | | | |
| . S. M. O VIC Dy Moritana, Will | 02:13 | | | SUB IN: Pohlman, Athan |
| | 02:13 | | | SUB OUT: Moss, Drey |
| | 02:13 | | | MISSED 3 PTR by Pohlman, Athan |
| | 02:00 | | | REBOUND (OFF) by Senter, DJ |
| REBOUND (DEF) by Morgan, Grayson | 02:00 | | | MISSED LAYUP by Senter, DJ |
| MISSED 3 PTR by Cooke, Kayman | 01:56 | | | WIISSED EATOR BY Sellier, DJ |
| REBOUND (OFF) by Roberts, Joshua | | | | |
| GOOD! FT SHOT by Roberts, Joshua | 01:47 | 53-35 | ⊔ 10 | FOUL by Senter, DJ (P1T2) |
| | 01:44 | | H 18 H 19 | TOOL by Senter, DJ (FTIZ) |
| GOOD! FT SHOT by Roberts, Joshua | 01:44 | 54-35 | 11 19 | CUD IN . Prooks Colob |
| SUB IN : Bennett, Arthur | 01:44 | | | SUB IN: Brooks, Caleb |
| SUB IN: Reed, Marcel | 01:44 | | | SUB IN : Sutton, Eli |
| SUB OUT: Roberts, Joshua | 01:44 | | | SUB OUT: Senter, DJ |
| SUB OUT: Montana, Will | 01:44 | | | SUB OUT: Rasmussen, Alec |
| REBOUND (DEF) by Morgan, Grayson | 01:30 | | | MISSED JUMPER by McNair, Trent |
| MISSED 3 PTR by Reed, Marcel | 00:48 | | | REBOUND (DEF) by McNair, Trent |
| FOUL by Bennett, Arthur (P1T3) | 00:45 | | | |
| SUB IN: Versa, Miles | 00:45 | | | |
| SUB IN: Francis, Jackson | 00:45 | | | |
| SUB OUT: Bennett, Arthur | 00:45 | | | |
| SUB OUT: Bennett, Nicky | 00:45 | | | |
| | 00:28 | | | MISSED LAYUP by Tanner, Tyler |



Brentwood Academy vs MBA 03/06/21 7:00 PM at Cookeville, Tenn. (Hooper Eblen Center) 3rd PERIOD Play-by-Play (Page 2)



| HOME TEAM: MBA | Time | Score | Margin | VISITORS: Brentwood Academy |
|-------------------------------------|-------|-------|--------|----------------------------------|
| | 00:28 | | | REBOUND (OFF) by Sutton, Eli |
| | 00:27 | 54-37 | H 17 | GOOD! LAYUP by Sutton, Eli [PNT] |
| | 00:25 | | | TIMEOUT 30sec |
| SUB IN: Montana, Will | 00:25 | | | |
| SUB OUT: Cooke, Kayman | 00:25 | | | |
| | 00:09 | | | FOUL by Tanner, Tyler (P1T3) |
| MISSED 3 PTR by Reed, Marcel | 00:03 | | | |
| REBOUND (OFF) by Montana, Will | 00:03 | | | |
| GOOD! TIP-IN by Montana, Will [PNT] | 00:01 | 56-37 | H 19 | |

MBA 56, Brentwood Academy 37

| | In | Off | 2nd | Fast | | |
|-------------------|-------|-----|--------|-------|-------|-------------------------|
| 3rd period-only | Paint | T/O | Chance | Break | Bench | |
| Brentwood Academy | 6 | 0 | 4 | 0 | 2 | Score tied - 0 times. |
| MBA | 6 | 3 | 9 | 2 | 2 | Lead changed - 0 times. |



Brentwood Academy vs MBA 03/06/21 7:00 PM at Cookeville, Tenn. (Hooper Eblen Center) 4th PERIOD Play-by-Play (Page 1)



| HOME TEAM: MBA | Time | Score | Margin | VISITORS: Brentwood Academy |
|--|-------|-------|--------|---------------------------------------|
| | 08:00 | | | SUB IN: Sutton, Eli |
| | 08:00 | | | SUB IN: Pohlman, Athan |
| | 08:00 | | | SUB OUT: Moss, Drey |
| | 08:00 | | | SUB OUT: Senter, DJ |
| GOOD! 3 PTR by Montana, Will | 07:47 | 59-37 | H 22 | |
| ASSIST by Reed, Marcel | 07:47 | | | |
| | 07:34 | | | TURNOVR by Tanner, Tyler |
| STEAL by Francis, Jackson | 07:33 | | | |
| MISSED LAYUP by Reed, Marcel | 07:29 | | | BLOCK by Brooks, Caleb |
| | 07:26 | | | REBOUND (DEF) by McNair, Trent |
| FOUL by Morgan, Grayson (P4T4) | 07:16 | 59-38 | H 21 | GOOD! FT SHOT by McNair, Trent |
| | 07:16 | 59-39 | H 20 | GOOD! FT SHOT by McNair, Trent |
| SUB IN: Roberts, Joshua | 07:16 | | | SUB IN: Moss, Drey |
| SUB OUT: Morgan, Grayson | 07:16 | | | SUB IN: Senter, DJ |
| | 07:16 | | | SUB OUT: Brooks, Caleb |
| | 07:16 | | | SUB OUT: Sutton, Eli |
| | 07:02 | | | FOUL by Senter, DJ (P2T4) |
| MISSED LAYUP by Francis, Jackson | 06:43 | | | REBOUND (DEF) by Senter, DJ |
| | 06:38 | | | TURNOVR by Senter, DJ |
| STEAL by Roberts, Joshua | 06:37 | | | |
| GOOD! LAYUP by Francis, Jackson [FB/PNT] | 06:35 | 61-39 | H 22 | |
| ASSIST by Roberts, Joshua | 06:35 | | | |
| GOOD! FT SHOT by Francis, Jackson | 06:34 | 62-39 | H 23 | FOUL by Pohlman, Athan (P1T5) |
| FOUL by Versa, Miles (P2T5) | 06:25 | | | MISSED FT SHOT by Pohlman, Athan |
| | 06:25 | | | REBOUND (OFF) by (DEADBALL) |
| REBOUND (DEF) by Francis, Jackson | 06:25 | | | MISSED FT SHOT by Pohlman, Athan |
| SUB IN : Cooke, Kayman | 06:25 | | | |
| SUB OUT: Reed, Marcel | 06:25 | | | |
| TURNOVR by Versa, Miles | 06:10 | | | |
| | 06:09 | | | STEAL by Pohlman, Athan |
| FOUL by Francis, Jackson (P3T6) | 06:01 | 62-40 | H 22 | GOOD! FT SHOT by Tanner, Tyler |
| | 06:01 | 62-41 | H 21 | GOOD! FT SHOT by Tanner, Tyler |
| | 06:01 | | | TIMEOUT TEAM |
| TIMEOUT MEDIA | 06:01 | | | |
| | 06:01 | | | SUB IN: Brooks, Caleb |
| | 06:01 | | | SUB OUT: Pohlman, Athan |
| | 05:02 | | | FOUL by Tanner, Tyler (P2T6) |
| SUB IN: Reed, Marcel | 05:02 | | | |
| SUB OUT: Cooke, Kayman | 05:02 | | | |
| GOOD! 3 PTR by Montana, Will | 04:52 | 65-41 | H 24 | |
| ASSIST by Reed, Marcel | 04:52 | | | |
| REBOUND (DEF) by Roberts, Joshua | 04:37 | | | MISSED JUMPER by McNair, Trent |
| MISSED LAYUP by Francis, Jackson | 04:30 | | | REBOUND (DEF) by Moss, Drey |
| | 04:25 | 65-43 | H 22 | GOOD! LAYUP by McNair, Trent [FB/PNT] |
| | 04:25 | | | ASSIST by Moss, Drey |
| TURNOVR by Roberts, Joshua | 04:06 | | | |
| | 04:05 | | | STEAL by Senter, DJ |
| | 04:01 | | | MISSED 3 PTR by Tanner, Tyler |
| | 04:01 | | | REBOUND (OFF) by Moss, Drey |
| | 03:59 | 65-45 | H 20 | GOOD! LAYUP by Moss, Drey [PNT] |
| TIMEOUT TEAM | 03:56 | | | |
| SUB IN: Cooke, Kayman | 03:56 | | | |
| SUB OUT: Francis, Jackson | 03:56 | | | |
| GOOD! FT SHOT by Versa, Miles | 03:21 | 66-45 | H 21 | FOUL by Tanner, Tyler (P3T7) |
| GOOD! FT SHOT by Versa, Miles | 03:21 | 67-45 | H 22 | • |
| SUB IN: Francis, Jackson | 03:21 | | | |
| SUB OUT: Cooke, Kayman | 03:21 | | | |
| | 03:09 | | | MISSED LAYUP by Senter, DJ |
| | 03:09 | | | REBOUND (OFF) by (TEAM) |
| | 03:06 | 67-48 | H 19 | GOOD! 3 PTR by McNair, Trent |
| | | | | • |



Brentwood Academy vs MBA 03/06/21 7:00 PM at Cookeville, Tenn. (Hooper Eblen Center) 4th PERIOD Play-by-Play (Page 2)



| 1011 21 | | | | (· -·g) |
|--------------------------------------|-------|-------|--------|-------------------------------------|
| HOME TEAM: MBA | | Score | Margin | VISITORS: Brentwood Academy |
| | 03:06 | | | ASSIST by Tanner, Tyler |
| | 03:03 | | | TIMEOUT TEAM |
| TURNOVR by Montana, Will | 02:58 | | | |
| | 02:57 | | | STEAL by Moss, Drey |
| REBOUND (DEF) by Versa, Miles | 02:54 | | | MISSED JUMPER by Brooks, Caleb |
| TURNOVR by Montana, Will | 02:32 | | | |
| | 02:31 | | | STEAL by Moss, Drey |
| | 02:28 | | | TURNOVR by McNair, Trent |
| STEAL by Francis, Jackson | 02:27 | | | • |
| TIMEOUT 30sec | 02:23 | | | |
| MISSED LAYUP by Reed, Marcel | 02:19 | | | REBOUND (DEF) by Moss, Drey |
| FOUL by Reed, Marcel (P2T7) | 02:08 | | | MISSED FT SHOT by Moss, Drey |
| , | 02:08 | | | REBOUND (OFF) by (DEADBALL) |
| | 02:08 | 67-49 | H 18 | GOOD! FT SHOT by Moss, Drey |
| MISSED LAYUP by Roberts, Joshua | 02:02 | 0, ,, | | acce, and a second |
| REBOUND (OFF) by Francis, Jackson | 02:02 | | | |
| MISSED LAYUP by Francis, Jackson | 01:59 | | | REBOUND (DEF) by (TEAM) |
| REBOUND (DEF) by Roberts, Joshua | 01:52 | | | MISSED 3 PTR by McNair, Trent |
| GOOD! FT SHOT by Roberts, Joshua | 01:32 | 68-49 | H 19 | FOUL by Moss, Drey (P1T8) |
| | | 69-49 | H 20 | root by woss, brey (F116) |
| GOOD! FT SHOT by Roberts, Joshua | 01:46 | 09-49 | П 20 | CHD IN D. I.I. All |
| | 01:46 | | | SUB IN: Pohlman, Athan |
| | 01:46 | | | SUB OUT: Moss, Drey |
| | 01:38 | | | TURNOVR by Senter, DJ |
| | 01:38 | | | SUB IN: Moss, Drey |
| | 01:38 | | | SUB OUT: Pohlman, Athan |
| MISSED FT SHOT by Reed, Marcel | 01:29 | | | FOUL by Tanner, Tyler (P4T9) |
| | 01:29 | | | REBOUND (DEF) by Brooks, Caleb |
| | 01:29 | | | SUB IN: Pohlman, Athan |
| | 01:29 | | | SUB OUT: Moss, Drey |
| REBOUND (DEF) by Montana, Will | 01:18 | | | MISSED JUMPER by Senter, DJ |
| FOUL by Montana, Will (P2T8) | 01:04 | | | |
| TURNOVR by Montana, Will | 01:04 | | | |
| | 01:04 | | | SUB IN: Sutton, Eli |
| | 01:04 | | | SUB OUT: Pohlman, Athan |
| | 01:00 | | | MISSED 3 PTR by Senter, DJ |
| | 01:00 | | | REBOUND (OFF) by (TEAM) |
| | 00:56 | | | TURNOVR by Tanner, Tyler |
| STEAL by Francis, Jackson | 00:55 | | | , |
| GOOD! DUNK by Montana, Will [FB/PNT] | 00:52 | 71-49 | H 22 | |
| ASSIST by Francis, Jackson | 00:52 | | | |
| | 00:45 | 71-51 | H 20 | GOOD! LAYUP by Sutton, Eli [FB/PNT] |
| | 00:45 | | | ASSIST by McNair, Trent |
| MISSED FT SHOT by Roberts, Joshua | 00:43 | | | FOUL by Sutton, Eli (P3T10) |
| REBOUND (OFF) by (DEADBALL) | 00:22 | | | 1 OOL by Sutton, Ell (1 31 10) |
| GOOD! FT SHOT by Roberts, Joshua | 00:22 | 72-51 | H 21 | |
| SUB IN: Gaw, Daniel | 00:22 | 72-51 | 11 2 1 | CUD IN Debles in Alberta |
| | | | | SUB IN : Pohlman, Athan |
| SUB IN: Jackson, Luke | 00:22 | | | SUB IN: Moss, Drey |
| SUB IN : Dillon, Max | 00:22 | | | SUB OUT: Sutton, Eli |
| SUB OUT: Montana, Will | 00:22 | | | SUB OUT: Brooks, Caleb |
| SUB OUT: Versa, Miles | 00:22 | | | |
| SUB OUT: Reed, Marcel | 00:22 | | | |
| | 00:19 | | | MISSED 3 PTR by Tanner, Tyler |
| | 00:19 | | | REBOUND (OFF) by Pohlman, Athan |
| REBOUND (DEF) by Gaw, Daniel | 00:16 | | | MISSED JUMPER by Pohlman, Athan |
| MISSED JUMPER by Gaw, Daniel | 00:09 | | | REBOUND (DEF) by Pohlman, Athan |
| REBOUND (DEF) by (TEAM) | 00:01 | | | MISSED 3 PTR by McNair, Trent |


MBA 72, Brentwood Academy 51

| | In | Off | 2nd | Fast | | |
|-------------------|-------|-----|--------|-------|-------|------------------------|
| 4th period-only | Paint | T/O | Chance | Break | Bench | |
| Brentwood Academy | 6 | 4 | 5 | 4 | 2 | Score tied - 0 times. |
| MBA | 4 | 5 | Ο | 4 | 3 | Lead changed - 0 times |

2019 Division II Class AA State Boys' Basketball Tournament



February 28 - March 2, 2019 · Lipscomb University - Allen Arena



Official Basketball Box Score -- Game Totals -- Final Statistics Baylor vs Brentwood Academy 02/28/19 1:30 PM at Lipscomb Univ., Allen Arena

Baylor 37 • 22-6

| | | Total | 3-Ptr Rebounds | | | | | | | | | | | |
|---------------------------|--|---|--|---|---|---|---|---|--|--|--|--|---|--|
| Player | | FG-FGA | FG-FGA | FT-FTA | Off | Def | Tot | PF | TP | Α | TO | Blk | Stl | Min |
| Kurtz, Nick | f | 3-8 | 0-0 | 0-0 | 1 | 5 | 6 | 1 | 6 | 0 | 0 | 2 | 0 | 31 |
| Pippenger, Wiley | f | 2-4 | 0-1 | 1-2 | 4 | 1 | 5 | 1 | 5 | 2 | 0 | 0 | 1 | 20 |
| Hendricks, Beyuan | g | 2-10 | 0-5 | 4-4 | 1 | 5 | 6 | 3 | 8 | 2 | 1 | 0 | 1 | 28 |
| White, Lorenzo | g | 2-6 | 1-4 | 2-2 | 2 | 1 | 3 | 5 | 7 | 2 | 5 | 0 | 0 | 23 |
| Linderman, Greyson | g | 2-5 | 1-3 | 0-0 | 0 | Ο | 0 | 2 | 5 | 0 | 2 | 0 | 1 | 26 |
| Pruitt, Blake | | 2-4 | 2-4 | 0-0 | 2 | 1 | 3 | 2 | 6 | 0 | 2 | 0 | 0 | 22 |
| Moore, Christian | | 0-1 | 0-0 | 0-0 | 0 | 0 | 0 | 3 | 0 | 2 | 0 | 0 | 0 | 8 |
| Baker, Mekos | | 0-0 | 0-0 | 0-0 | 0 | 0 | 0 | 0 | 0 | 0 | 0 | 0 | 0 | 2 |
| Team | | | | | 0 | 3 | 3 | | | | 1 | | | |
| Totals | | 13-38 | 4-17 | 7-8 | 10 | 16 | 26 | 17 | 37 | 8 | 11 | 2 | 3 | 160 |
| : - FG %: 2-10 20.0% 2nd: | 3-10 | 30.0% | 3rd: 5-9 | 55.6% | 4th: | | | | Game: | | | | [| Deadball |
| | | | | | | | | | | | | | | ebounds 0 |
| | Kurtz, Nick Pippenger, Wiley Hendricks, Beyuan White, Lorenzo Linderman, Greyson Pruitt, Blake Moore, Christian Baker, Mekos Team Totals | Kurtz, Nick f Pippenger, Wiley f Hendricks, Beyuan g White, Lorenzo g Linderman, Greyson g Pruitt, Blake Moore, Christian Baker, Mekos Team Totals 1-FG %: 2-10 20.0% 2nd: 3-10 3FG %: 1-6 16.7% 0-4 | Player FG-FGA Kurtz, Nick f 3-8 Pippenger, Wiley f 2-4 Hendricks, Beyuan g 2-10 White, Lorenzo g 2-6 Linderman, Greyson g 2-5 Pruitt, Blake 2-4 Moore, Christian 0-1 Baker, Mekos 0-0 Team 13-38 1-FG %: 2-10 20.0% 20.0% 2nd: 3-10 30.0% 31-0 30. | Player FG-FGA FG-FGA Kurtz, Nick f 3-8 0-0 Pippenger, Wiley f 2-4 0-1 Hendricks, Beyuan g 2-10 0-5 White, Lorenzo g 2-6 1-4 Linderman, Greyson g 2-5 1-3 Pruitt, Blake 2-4 2-4 Moore, Christian 0-1 0-0 Baker, Mekos 0-0 0-0 Team 13-38 4-17 1-FG %: 2-10 20.0% 2nd: 3-10 30.0% 3rd: 5-9 3FG %: 1-6 16.7% 0-4 0.0% 3rd: 5-9 | Player FG-FGA FG-FGA FT-FTA Kurtz, Nick f 3-8 0-0 0-0 Pippenger, Wiley f 2-4 0-1 1-2 Hendricks, Beyuan g 2-10 0-5 4-4 White, Lorenzo g 2-6 1-4 2-2 Linderman, Greyson g 2-5 1-3 0-0 Pruitt, Blake 2-4 2-4 0-0 Moore, Christian 0-1 0-0 0-0 Baker, Mekos 0-0 0-0 0-0 Team 13-38 4-17 7-8 3-FG %: 2-10 20.0% 2nd: 3-10 30.0% 3rd: 5-9 55.6% 3FG %: 1-6 16.7% 0-4 0.0% 3-4 75.0% | Player FG-FGA FG-FGA FT-FTA Off Kurtz, Nick f 3-8 0-0 0-0 1 Pippenger, Wiley f 2-4 0-1 1-2 4 Hendricks, Beyuan g 2-10 0-5 4-4 1 White, Lorenzo g 2-6 1-4 2-2 2 Linderman, Greyson g 2-5 1-3 0-0 0 Pruitt, Blake 2-4 2-4 0-0 2 Moore, Christian 0-1 0-0 0-0 0 Baker, Mekos 0-0 0-0 0-0 0 Team 13-38 4-17 7-8 10 1-FG %: 2-10 20.0% 2nd: 3-10 30.0% 3rd: 5-9 55.6% 4th: 75.0% | Player FG-FGA FG-FGA FT-FTA Off Def Kurtz, Nick f 3-8 0-0 0-0 1 5 Pippenger, Wiley f 2-4 0-1 1-2 4 1 Hendricks, Beyuan g 2-10 0-5 4-4 1 5 White, Lorenzo g 2-6 1-4 2-2 2 1 Linderman, Greyson g 2-5 1-3 0-0 0 0 Pruitt, Blake 2-4 2-4 0-0 2 1 Moore, Christian 0-1 0-0 0-0 0 0 Baker, Mekos 0-0 0-0 0-0 0 0 0 Team 13-38 4-17 7-8 10 16 4-FG %: 2-10 20.0% 2nd: 3-10 30.0% 3rd: 5-9 55.6% 4th: 3-9 3-FG %: 1-6 16.7% 0-4 0.0% 3-4 75.0% 0-3 | Player FG-FGA FG-FGA FT-FTA Off Def Tot Kurtz, Nick f 3-8 0-0 0-0 1 5 6 Pippenger, Wiley f 2-4 0-1 1-2 4 1 5 6 Hendricks, Beyuan g 2-10 0-5 4-4 1 5 6 White, Lorenzo g 2-6 1-4 2-2 2 1 3 Linderman, Greyson g 2-5 1-3 0-0 0 0 0 Pruitt, Blake 2-4 2-4 0-0 2 1 3 Moore, Christian 0-1 0-0 0-0 0 0 0 Baker, Mekos 0-0 0-0 0-0 0-0 0 0 0 Team 13-38 4-17 7-8 10 16 26 4-FG %: 2-10 20.0% 2nd: 3-10 30.0% 3rd: 5-9 55.6% 4th: 3-9 36 <tr< td=""><td>Player FG-FGA FG-FGA FT-FTA Off Def Tot PF Kurtz, Nick f 3-8 0-0 0-0 1 5 6 1 Pippenger, Wiley f 2-4 0-1 1-2 4 1 5 1 Hendricks, Beyuan g 2-10 0-5 4-4 1 5 6 3 White, Lorenzo g 2-6 1-4 2-2 2 1 3 5 Linderman, Greyson g 2-5 1-3 0-0 0 0 0 2 Pruitt, Blake 2-4 2-4 0-0 2 1 3 2 Moore, Christian 0-1 0-0 0-0 0 0 0 0 0 Team 0-0 0-0 0-0 0 0 0 0 0 0 0 0 0 0 0 0 0 0 0 0 0 <td< td=""><td>Player FG-FGA FG-FGA FT-FTA Off Def Tot PF TP Kurtz, Nick f 3-8 0-0 0-0 1 5 6 1 6 Pippenger, Wiley f 2-4 0-1 1-2 4 1 5 1 5 Hendricks, Beyuan g 2-10 0-5 4-4 1 5 6 3 8 White, Lorenzo g 2-6 1-4 2-2 2 1 3 5 7 Linderman, Greyson g 2-5 1-3 0-0 0 0 0 2 5 Pruitt, Blake 2-4 2-4 0-0 2 1 3 2 6 Moore, Christian 0-1 0-0 0-0 0</td><td>Player FG-FGA FG-FGA FT-FTA Off Def Tot PF TP A Kurtz, Nick f 3-8 0-0 0-0 1 5 6 1 6 0 Pippenger, Wiley f 2-4 0-1 1-2 4 1 5 1 5 2 Hendricks, Beyuan g 2-10 0-5 4-4 1 5 6 3 8 2 White, Lorenzo g 2-6 1-4 2-2 2 1 3 5 7 2 Linderman, Greyson g 2-5 1-3 0-0 0 0 0 2 5 0 Pruitt, Blake 2-4 2-4 0-0 2 1 3 2 6 0 Moore, Christian 0-1 0-0 0-0 0 0 0 0 0 0 0 0 0 0 0 0 0 0</td><td>Player FG-FGA FG-FGA FT-FTA Off Def Tot PF TP A TO Kurtz, Nick f 3-8 0-0 0-0 1 5 6 1 6 0 0 0 Pippenger, Wiley f 2-4 0-1 1-2 4 1 5 1 5 2 0 1 5 6 3 8 2 1 2 0 Hendricks, Beyuan g 2-10 0-5 4-4 1 5 6 3 8 2 1 3 5 7 2 5 1 3 5 7 2 5 Linderman, Greyson g 2-6 1-4 2-2 2 1 3 5 7 2 5 2 5 0 2 Pruitt, Blake 2-4 2-4 0-0 2 1 3 2 6 0 2 Moore, Christian 0-1 0-0 0-0 0 0 0 0 3 0 2 0 Baker, Mekos 0-0 0-0 0-0 0-0 0 0 0 0 0 0 0 0 0 Team 13-38 4-17 7-8 10 16 26 17 37 8 11 Totals 13-38 4-17 7-8 56.6% 4th: 3-9 33.3% Game: 13-38 36.6%: 1-6 16.7% 0-4 0.0% 3-4 75.0% 0-3 0.0% 4-17</td><td>Player FG-FGA FG-FGA FT-FTA Off Def Tot PF TP A TO Blk Kurtz, Nick f 3-8 0-0 0-0 1 5 6 1 6 0 0 0 2 Pippenger, Wiley f 2-4 0-1 1-2 4 1 5 1 5 2 0 0 Hendricks, Beyuan g 2-10 0-5 4-4 1 5 6 3 8 2 1 0 White, Lorenzo g 2-6 1-4 2-2 2 1 3 5 7 2 5 0 Linderman, Greyson g 2-5 1-3 0-0 0 0 0 2 5 0 2 0 Pruitt, Blake 2-4 2-4 0-0 2 1 3 2 6 0 2 0 Moore, Christian 0-1 0-0 0-0 0-0 0 0 0 3 0 2 0 Baker, Mekos 0-0 0-0 0-0 0 0 0 0 0 0 0 0 0 0 Team 13-38 4-17 7-8 10 16 26 17 37 8 11 2 1-FG %: 2-10 20.0% 21: 3-10 30.0% 37d: 5-9 35.6% 3-4 75.0% 0-3 0.0% 4-17 23.5%</td><td>Player FG-FGA FG-FGA FT-FTA Off Def Tot PF TP A TO Blk Stl Kurtz, Nick f 3-8 0-0 0-0 1 5 6 1 6 0 0 2 0 Pippenger, Wiley f 2-4 0-1 1-2 4 1 5 1 5 2 0 0 1 Hendricks, Beyuan g 2-10 0-5 4-4 1 5 6 3 8 2 1 0 1 White, Lorenzo g 2-6 1-4 2-2 2 1 3 5 7 2 5 0 0 Linderman, Greyson g 2-5 1-3 0-0 0 0 0 2 5 0 2 0 1 Pruitt, Blake 2-4 2-4 0-0 2 1 3 2 6 0 2 0 0 Moore, Christian 0-1 0-0 0-0 0 0 0 3 0 2 0 0 0 Baker, Mekos 0-0 0-0 0-0 0 0 0 0 0 0 0 0 0 0 0 0 Team 13-38 4-17 7-8 10 16 26 17 37 8 11 2 3 Totals 13-38 4-17 7-8 10 16 26 17 37 8 11 2 3</td></td<></td></tr<> | Player FG-FGA FG-FGA FT-FTA Off Def Tot PF Kurtz, Nick f 3-8 0-0 0-0 1 5 6 1 Pippenger, Wiley f 2-4 0-1 1-2 4 1 5 1 Hendricks, Beyuan g 2-10 0-5 4-4 1 5 6 3 White, Lorenzo g 2-6 1-4 2-2 2 1 3 5 Linderman, Greyson g 2-5 1-3 0-0 0 0 0 2 Pruitt, Blake 2-4 2-4 0-0 2 1 3 2 Moore, Christian 0-1 0-0 0-0 0 0 0 0 0 Team 0-0 0-0 0-0 0 0 0 0 0 0 0 0 0 0 0 0 0 0 0 0 0 <td< td=""><td>Player FG-FGA FG-FGA FT-FTA Off Def Tot PF TP Kurtz, Nick f 3-8 0-0 0-0 1 5 6 1 6 Pippenger, Wiley f 2-4 0-1 1-2 4 1 5 1 5 Hendricks, Beyuan g 2-10 0-5 4-4 1 5 6 3 8 White, Lorenzo g 2-6 1-4 2-2 2 1 3 5 7 Linderman, Greyson g 2-5 1-3 0-0 0 0 0 2 5 Pruitt, Blake 2-4 2-4 0-0 2 1 3 2 6 Moore, Christian 0-1 0-0 0-0 0</td><td>Player FG-FGA FG-FGA FT-FTA Off Def Tot PF TP A Kurtz, Nick f 3-8 0-0 0-0 1 5 6 1 6 0 Pippenger, Wiley f 2-4 0-1 1-2 4 1 5 1 5 2 Hendricks, Beyuan g 2-10 0-5 4-4 1 5 6 3 8 2 White, Lorenzo g 2-6 1-4 2-2 2 1 3 5 7 2 Linderman, Greyson g 2-5 1-3 0-0 0 0 0 2 5 0 Pruitt, Blake 2-4 2-4 0-0 2 1 3 2 6 0 Moore, Christian 0-1 0-0 0-0 0 0 0 0 0 0 0 0 0 0 0 0 0 0</td><td>Player FG-FGA FG-FGA FT-FTA Off Def Tot PF TP A TO Kurtz, Nick f 3-8 0-0 0-0 1 5 6 1 6 0 0 0 Pippenger, Wiley f 2-4 0-1 1-2 4 1 5 1 5 2 0 1 5 6 3 8 2 1 2 0 Hendricks, Beyuan g 2-10 0-5 4-4 1 5 6 3 8 2 1 3 5 7 2 5 1 3 5 7 2 5 Linderman, Greyson g 2-6 1-4 2-2 2 1 3 5 7 2 5 2 5 0 2 Pruitt, Blake 2-4 2-4 0-0 2 1 3 2 6 0 2 Moore, Christian 0-1 0-0 0-0 0 0 0 0 3 0 2 0 Baker, Mekos 0-0 0-0 0-0 0-0 0 0 0 0 0 0 0 0 0 Team 13-38 4-17 7-8 10 16 26 17 37 8 11 Totals 13-38 4-17 7-8 56.6% 4th: 3-9 33.3% Game: 13-38 36.6%: 1-6 16.7% 0-4 0.0% 3-4 75.0% 0-3 0.0% 4-17</td><td>Player FG-FGA FG-FGA FT-FTA Off Def Tot PF TP A TO Blk Kurtz, Nick f 3-8 0-0 0-0 1 5 6 1 6 0 0 0 2 Pippenger, Wiley f 2-4 0-1 1-2 4 1 5 1 5 2 0 0 Hendricks, Beyuan g 2-10 0-5 4-4 1 5 6 3 8 2 1 0 White, Lorenzo g 2-6 1-4 2-2 2 1 3 5 7 2 5 0 Linderman, Greyson g 2-5 1-3 0-0 0 0 0 2 5 0 2 0 Pruitt, Blake 2-4 2-4 0-0 2 1 3 2 6 0 2 0 Moore, Christian 0-1 0-0 0-0 0-0 0 0 0 3 0 2 0 Baker, Mekos 0-0 0-0 0-0 0 0 0 0 0 0 0 0 0 0 Team 13-38 4-17 7-8 10 16 26 17 37 8 11 2 1-FG %: 2-10 20.0% 21: 3-10 30.0% 37d: 5-9 35.6% 3-4 75.0% 0-3 0.0% 4-17 23.5%</td><td>Player FG-FGA FG-FGA FT-FTA Off Def Tot PF TP A TO Blk Stl Kurtz, Nick f 3-8 0-0 0-0 1 5 6 1 6 0 0 2 0 Pippenger, Wiley f 2-4 0-1 1-2 4 1 5 1 5 2 0 0 1 Hendricks, Beyuan g 2-10 0-5 4-4 1 5 6 3 8 2 1 0 1 White, Lorenzo g 2-6 1-4 2-2 2 1 3 5 7 2 5 0 0 Linderman, Greyson g 2-5 1-3 0-0 0 0 0 2 5 0 2 0 1 Pruitt, Blake 2-4 2-4 0-0 2 1 3 2 6 0 2 0 0 Moore, Christian 0-1 0-0 0-0 0 0 0 3 0 2 0 0 0 Baker, Mekos 0-0 0-0 0-0 0 0 0 0 0 0 0 0 0 0 0 0 Team 13-38 4-17 7-8 10 16 26 17 37 8 11 2 3 Totals 13-38 4-17 7-8 10 16 26 17 37 8 11 2 3</td></td<> | Player FG-FGA FG-FGA FT-FTA Off Def Tot PF TP Kurtz, Nick f 3-8 0-0 0-0 1 5 6 1 6 Pippenger, Wiley f 2-4 0-1 1-2 4 1 5 1 5 Hendricks, Beyuan g 2-10 0-5 4-4 1 5 6 3 8 White, Lorenzo g 2-6 1-4 2-2 2 1 3 5 7 Linderman, Greyson g 2-5 1-3 0-0 0 0 0 2 5 Pruitt, Blake 2-4 2-4 0-0 2 1 3 2 6 Moore, Christian 0-1 0-0 0-0 0 | Player FG-FGA FG-FGA FT-FTA Off Def Tot PF TP A Kurtz, Nick f 3-8 0-0 0-0 1 5 6 1 6 0 Pippenger, Wiley f 2-4 0-1 1-2 4 1 5 1 5 2 Hendricks, Beyuan g 2-10 0-5 4-4 1 5 6 3 8 2 White, Lorenzo g 2-6 1-4 2-2 2 1 3 5 7 2 Linderman, Greyson g 2-5 1-3 0-0 0 0 0 2 5 0 Pruitt, Blake 2-4 2-4 0-0 2 1 3 2 6 0 Moore, Christian 0-1 0-0 0-0 0 0 0 0 0 0 0 0 0 0 0 0 0 0 | Player FG-FGA FG-FGA FT-FTA Off Def Tot PF TP A TO Kurtz, Nick f 3-8 0-0 0-0 1 5 6 1 6 0 0 0 Pippenger, Wiley f 2-4 0-1 1-2 4 1 5 1 5 2 0 1 5 6 3 8 2 1 2 0 Hendricks, Beyuan g 2-10 0-5 4-4 1 5 6 3 8 2 1 3 5 7 2 5 1 3 5 7 2 5 Linderman, Greyson g 2-6 1-4 2-2 2 1 3 5 7 2 5 2 5 0 2 Pruitt, Blake 2-4 2-4 0-0 2 1 3 2 6 0 2 Moore, Christian 0-1 0-0 0-0 0 0 0 0 3 0 2 0 Baker, Mekos 0-0 0-0 0-0 0-0 0 0 0 0 0 0 0 0 0 Team 13-38 4-17 7-8 10 16 26 17 37 8 11 Totals 13-38 4-17 7-8 56.6% 4th: 3-9 33.3% Game: 13-38 36.6%: 1-6 16.7% 0-4 0.0% 3-4 75.0% 0-3 0.0% 4-17 | Player FG-FGA FG-FGA FT-FTA Off Def Tot PF TP A TO Blk Kurtz, Nick f 3-8 0-0 0-0 1 5 6 1 6 0 0 0 2 Pippenger, Wiley f 2-4 0-1 1-2 4 1 5 1 5 2 0 0 Hendricks, Beyuan g 2-10 0-5 4-4 1 5 6 3 8 2 1 0 White, Lorenzo g 2-6 1-4 2-2 2 1 3 5 7 2 5 0 Linderman, Greyson g 2-5 1-3 0-0 0 0 0 2 5 0 2 0 Pruitt, Blake 2-4 2-4 0-0 2 1 3 2 6 0 2 0 Moore, Christian 0-1 0-0 0-0 0-0 0 0 0 3 0 2 0 Baker, Mekos 0-0 0-0 0-0 0 0 0 0 0 0 0 0 0 0 Team 13-38 4-17 7-8 10 16 26 17 37 8 11 2 1-FG %: 2-10 20.0% 21: 3-10 30.0% 37d: 5-9 35.6% 3-4 75.0% 0-3 0.0% 4-17 23.5% | Player FG-FGA FG-FGA FT-FTA Off Def Tot PF TP A TO Blk Stl Kurtz, Nick f 3-8 0-0 0-0 1 5 6 1 6 0 0 2 0 Pippenger, Wiley f 2-4 0-1 1-2 4 1 5 1 5 2 0 0 1 Hendricks, Beyuan g 2-10 0-5 4-4 1 5 6 3 8 2 1 0 1 White, Lorenzo g 2-6 1-4 2-2 2 1 3 5 7 2 5 0 0 Linderman, Greyson g 2-5 1-3 0-0 0 0 0 2 5 0 2 0 1 Pruitt, Blake 2-4 2-4 0-0 2 1 3 2 6 0 2 0 0 Moore, Christian 0-1 0-0 0-0 0 0 0 3 0 2 0 0 0 Baker, Mekos 0-0 0-0 0-0 0 0 0 0 0 0 0 0 0 0 0 0 Team 13-38 4-17 7-8 10 16 26 17 37 8 11 2 3 Totals 13-38 4-17 7-8 10 16 26 17 37 8 11 2 3 |

Brentwood Academy 39 • 25-6

| | J | | Total | 3-Ptr | | Reb | oun | ds | _ | | | | | | |
|-----|---|------------------------|-------------------------|-------------------------|-------------------------|------|--------------------|-----|----------------------|------|-------------------|----|-------------------------|-----|-----------------------------|
| ## | Player | | FG-FGA | FG-FGA | FT-FTA | Off | Def | Tot | PF | TP | Α | TO | Blk | Stl | Min |
| 23 | Reynolds, Cory | f | 0-1 | 0-1 | 0-0 | 0 | 1 | 1 | 1 | 0 | 0 | 0 | 1 | Ο | 16 |
| 32 | Curtis, Devyn | f | 3-4 | 0-0 | 0-0 | 6 | 3 | 9 | 2 | 6 | 0 | 0 | 2 | 0 | 28 |
| 05 | Fitzgerald, Marcus | g | 2-13 | 1-6 | 5-7 | 1 | 3 | 4 | 0 | 10 | 0 | 5 | 0 | 0 | 29 |
| 20 | Wass, Adam | g | 0-0 | 0-0 | 0-0 | 0 | 0 | 0 | 3 | 0 | 0 | 0 | 0 | 1 | 15 |
| 34 | Brady, Randy | g | 6-12 | 0-0 | 2-3 | 3 | 3 | 6 | 1 | 14 | 2 | 3 | 0 | 0 | 30 |
| 03 | Davis, BJ | | 3-8 | 2-3 | 1-2 | 1 | 1 | 2 | 2 | 9 | 0 | 2 | 0 | 0 | 26 |
| 24 | Holmes, Clay | | 0-4 | 0-2 | 0-0 | 2 | 2 | 4 | 1 | 0 | 0 | 0 | 0 | 1 | 12 |
| 44 | Sutton, Eli | | 0-0 | 0-0 | 0-0 | 0 | 0 | 0 | 1 | 0 | 0 | 0 | 0 | 0 | 4 |
| | Team | | | | | 1 | 2 | 3 | | | | | | | |
| | Totals | | 14-42 | 3-12 | 8-12 | 14 | 15 | 29 | 11 | 39 | 2 | 10 | 3 | 2 | 160 |
| 1st | - FG %: 2-9 22.2% 2 3FG %: 0-3 0.0% FT %: 1-2 50.0% | nd: 4-10 1-3 3-4 | 40.0% 33.3% 75.0% | 3rd: 4-11 1-3 1-2 | 36.4% 33.3% 50.0% | 4th: | 4-12 1-3 3-4 | 3 | 3.3% 3.3% 5.0% | Game | : 14- 3- 8- | 12 | 33.3% 25.0% 66.7% | R | Deadball lebounds 2,1 |

Technical fouls: Baylor-None. Brentwood Academy-None.

Attendance:

| Score by periods | 1st | 2nd | 3rd | 4th | Total |
|-------------------|-----|-----|-----|-----|-------|
| Baylor | 9 | 8 | 14 | 6 | 37 |
| Brentwood Academy | 5 | 12 | 10 | 12 | 39 |

Baylor vs Brentwood Academy 02/28/19 1:30 PM at Lipscomb Univ., Allen Arena 1st PERIOD Play-by-Play (Page 1)

| 13t1 Etti OD i lay by i lay (i age | - | | | |
|---|-------|-------|--------|-------------------------------------|
| HOME TEAM: Brentwood Academy | Time | Score | Margin | VISITORS: Baylor |
| MISSED 3 PTR by Fitzgerald, Marcus | 07:28 | | | REBOUND (DEF) by (TEAM) |
| REBOUND (DEF) by (TEAM) | 06:38 | | | MISSED 3 PTR by Hendricks, Beyuan |
| MISSED JUMPER by Brady, Randy | 06:22 | | | REBOUND (DEF) by Pippenger, Wiley |
| FOUL by Brady, Randy (P1T1) | 06:00 | | | |
| | 05:53 | | | MISSED 3 PTR by White, Lorenzo |
| | 05:53 | | | REBOUND (OFF) by Pippenger, Wiley |
| | 05:40 | 0-3 | V 3 | GOOD! 3 PTR by Linderman, Greyson |
| | 05:40 | | | ASSIST by White, Lorenzo |
| TURNOVR by Fitzgerald, Marcus | 05:11 | | | |
| | 05:09 | | | STEAL by Hendricks, Beyuan |
| FOUL by Wass, Adam (P1T2) | 05:07 | 0-4 | V 4 | GOOD! FT SHOT by Hendricks, Beyuan |
| | 05:07 | 0-5 | V 5 | GOOD! FT SHOT by Hendricks, Beyuan |
| SUB IN: Davis, BJ | 05:07 | | | SUB IN : Pruitt, Blake |
| SUB OUT: Wass, Adam | 05:07 | | | SUB OUT: Pippenger, Wiley |
| MISSED FT SHOT by Brady, Randy | 04:44 | | | FOUL by White, Lorenzo (P1T1) |
| REBOUND (OFF) by (DEADBALL) | 04:44 | | | |
| GOOD! FT SHOT by Brady, Randy | 04:44 | 1-5 | V 4 | |
| SUB IN: Holmes, Clay | 04:44 | | | |
| SUB OUT: Reynolds, Cory | 04:44 | | | |
| FOUL by Davis, BJ (P1T3) | 04:02 | 1-6 | V 5 | GOOD! FT SHOT by White, Lorenzo |
| | 04:02 | 1-7 | V 6 | GOOD! FT SHOT by White, Lorenzo |
| SUB IN: Sutton, Eli | 04:02 | | | |
| SUB OUT: Curtis, Devyn | 04:02 | | | |
| MISSED JUMPER by Holmes, Clay | 03:54 | | | REBOUND (DEF) by Kurtz, Nick |
| FOUL by Sutton, Eli (P1T4) | 03:33 | | | , , , |
| • | 03:31 | | | MISSED 3 PTR by Linderman, Greyson |
| | 03:31 | | | REBOUND (OFF) by White, Lorenzo |
| | 03:21 | | | TURNOVR by White, Lorenzo |
| SUB IN: Wass, Adam | 03:21 | | | |
| SUB OUT: Fitzgerald, Marcus | 03:21 | | | |
| MISSED 3 PTR by Holmes, Clay | 03:09 | | | REBOUND (DEF) by (TEAM) |
| | 02:48 | | | TIMEOUT 30sec |
| | 02:48 | | | SUB IN: Moore, Christian |
| | 02:48 | | | SUB OUT: Linderman, Greyson |
| REBOUND (DEF) by Brady, Randy | 02:42 | | | MISSED JUMPER by Kurtz, Nick |
| (= , | 02:35 | | | FOUL by Moore, Christian (P1T2) |
| SUB IN: Curtis, Devyn | 02:35 | | | SUB IN: Pippenger, Wiley |
| SUB OUT: Sutton, Eli | 02:35 | | | SUB OUT: Kurtz, Nick |
| TURNOVR by Davis, BJ | 02:27 | | | SSB SST. Raitz, McK |
| FOUL by Holmes, Clay (P1T5) | 02:11 | | | |
| SUB IN : Fitzgerald, Marcus | 02:11 | | | |
| SUB IN: Reynolds, Cory | 02:11 | | | |
| SUB OUT: Brady, Randy | 02:11 | | | |
| SUB OUT: Wass, Adam | 02:11 | | | |
| REBOUND (DEF) by Reynolds, Cory | 01:57 | | | MISSED 3 PTR by White, Lorenzo |
| MISSED 3 PTR by Fitzgerald, Marcus | 01:49 | | | WISSED STITK by Willie, Edicize |
| REBOUND (OFF) by Holmes, Clay | | | | |
| REDUCIND (OIT) by Hollines, Clay | 01:49 | | | FOLL by Handricks Payuan (D1T2) |
| | 01:41 | | | FOUL by Hendricks, Beyuan (P1T3) |
| | 01:41 | | | SUB IN: Kurtz, Nick |
| | 01:41 | | | SUB IN: Linderman, Greyson |
| | 01:41 | | | SUB OUT: Pruitt, Blake |
| MISSED HIMDED by Fitzgorold Marsus | 01:41 | | | SUB OUT: Pippenger, Wiley |
| MISSED JUMPER by Fitzgerald, Marcus | 01:33 | | | |
| REBOUND (OFF) by Curtis, Devyn | 01:33 | 2 7 | \ | |
| GOOD! LAYUP by Curtis, Devyn [PNT] | 01:30 | 3-7 | V 4 | MISSED HIMDED by Handriaka Dayrea |
| | 01:10 | | | MISSED JUMPER by Hendricks, Beyuan |
| | 01:10 | 2.2 | 11.7 | REBOUND (OFF) by White, Lorenzo |
| | 01:06 | 3-9 | V 6 | GOOD! LAYUP by White, Lorenzo [PNT] |
| | 00:54 | | | FOUL by Moore, Christian (P2T4) |
| SUB IN: Brady, Randy | 00:54 | | | SUB IN: Pruitt, Blake |
| SUB OUT: Holmes, Clay | 00:54 | | | SUB OUT: Moore, Christian |
| MISSED JUMPER by Fitzgerald, Marcus | 00:43 | | | |
| | | | | |

Baylor vs Brentwood Academy 02/28/19 1:30 PM at Lipscomb Univ., Allen Arena 1st PERIOD Play-by-Play (Page 2)

| HOME TEAM: Brentwood Academy | Time | Score | Margin VISITORS: Baylor |
|------------------------------------|-------|-------|---------------------------------|
| | 00:43 | | REBOUND (DEF) by White, Lorenzo |
| BLOCK by Curtis, Devyn | 00:32 | | MISSED JUMPER by Kurtz, Nick |
| | 00:30 | | REBOUND (OFF) by Kurtz, Nick |
| BLOCK by Reynolds, Cory | 00:29 | | MISSED 3 PTR by Pruitt, Blake |
| | 00:29 | | REBOUND (OFF) by Pruitt, Blake |
| | 00:29 | | TURNOVR by Pruitt, Blake |
| GOOD! JUMPER by Brady, Randy [PNT] | 00:01 | 5-9 | V 4 |

Baylor 9, Brentwood Academy 5

| | In | Off | 2nd | Fast | | |
|-------------------|-------|-----|--------|-------|-------|-------------------------|
| 1st period-only | Paint | T/O | Chance | Break | Bench | |
| Baylor | 2 | 2 | 5 | 0 | 0 | Score tied - 0 times. |
| Brentwood Academy | 4 | 2 | 2 | 0 | 0 | Lead changed - 0 times. |

Baylor vs Brentwood Academy 02/28/19 1:30 PM at Lipscomb Univ., Allen Arena 2nd PERIOD Play-by-Play (Page 1)

| HOME TEAM: Brentwood Academy | Time | Score | Margin | VISITORS: Baylor |
|-------------------------------------|-------|-------|--------|---|
| SUB IN : Davis, BJ | 08:00 | | | SUB IN : Pruitt, Blake |
| SUB OUT: Wass, Adam | 08:00 | | | SUB OUT: Pippenger, Wiley |
| | 07:43 | | | FOUL by White, Lorenzo (P2T5) |
| | 07:43 | | | SUB IN : Moore, Christian |
| | 07:43 | | | SUB OUT: White, Lorenzo |
| | 07:41 | | | FOUL by Moore, Christian (P3T6) |
| | 07:41 | | | SUB IN : Pippenger, Wiley |
| | 07:41 | | | SUB OUT: Moore, Christian |
| MISSED JUMPER by Curtis, Devyn | 07:29 | | | Sep est mester emission |
| REBOUND (OFF) by Curtis, Devyn | 07:29 | | | |
| TURNOVR by Fitzgerald, Marcus | 07:22 | | | STEAL by Pippenger, Wiley |
| REBOUND (DEF) by Fitzgerald, Marcus | 07:22 | | | MISSED 3 PTR by Hendricks, Beyuan |
| GOOD! LAYUP by Brady, Randy [PNT] | | 7-9 | V 2 | WISSED 5 FTK by Helidricks, Deydair |
| GOOD! LATUP by brady, Raildy [PN1] | 06:52 | 7-9 | V Z | FOUL by Lindorman Craycan (D1T7) |
| | 06:35 | | | FOUL by Linderman, Greyson (P1T7) |
| MICCED O DED L E'L LL M | 06:35 | | | TURNOVR by Linderman, Greyson |
| MISSED 3 PTR by Fitzgerald, Marcus | 06:25 | | | REBOUND (DEF) by Hendricks, Beyuan |
| REBOUND (DEF) by Brady, Randy | 06:17 | | | MISSED LAYUP by Linderman, Greyson |
| MISSED JUMPER by Fitzgerald, Marcus | 05:56 | | | |
| REBOUND (OFF) by Brady, Randy | 05:56 | | | |
| MISSED LAYUP by Brady, Randy | 05:52 | | | |
| REBOUND (OFF) by Curtis, Devyn | 05:52 | | | |
| GOOD! LAYUP by Curtis, Devyn [PNT] | 05:45 | 9-9 | T 1 | |
| | 05:28 | 9-11 | V 2 | GOOD! DUNK by Kurtz, Nick [PNT] |
| GOOD! FT SHOT by Fitzgerald, Marcus | 05:16 | 10-11 | V 1 | FOUL by Kurtz, Nick (P1T8) |
| GOOD! FT SHOT by Fitzgerald, Marcus | 05:16 | 11-11 | T 2 | |
| | 05:16 | | | SUB IN: White, Lorenzo |
| | 05:16 | | | SUB OUT: Hendricks, Beyuan |
| REBOUND (DEF) by Curtis, Devyn | 04:45 | | | MISSED JUMPER by White, Lorenzo |
| GOOD! 3 PTR by Davis, BJ | 04:36 | 14-11 | H 3 | WII 3 2 LD 3 GWII LIK BY WIII C, LOI CH20 |
| ASSIST by Brady, Randy | 04:36 | 14-11 | 11.5 | |
| | 04:30 | | | MISSED 2 DTD by Dippongor Wiley |
| REBOUND (DEF) by Fitzgerald, Marcus | | | | MISSED 3 PTR by Pippenger, Wiley |
| | 04:17 | | | SUB IN: Hendricks, Beyuan |
| TUDNOVD In Constant | 04:17 | | | SUB OUT: White, Lorenzo |
| TURNOVR by Davis, BJ | 04:03 | | | CTEAL L. L. O |
| | 04:01 | 4440 | | STEAL by Linderman, Greyson |
| | 03:46 | 14-13 | H 1 | GOOD! JUMPER by Hendricks, Beyuan [PNT] |
| | 03:46 | | | ASSIST by Pippenger, Wiley |
| MISSED FT SHOT by Davis, BJ | 03:21 | | | FOUL by Linderman, Greyson (P2T9) |
| REBOUND (OFF) by (DEADBALL) | 03:21 | | | |
| GOOD! FT SHOT by Davis, BJ | 03:21 | 15-13 | H 2 | |
| SUB IN: Sutton, Eli | 03:21 | | | |
| SUB IN: Holmes, Clay | 03:21 | | | |
| SUB IN: Wass, Adam | 03:21 | | | |
| SUB OUT: Curtis, Devyn | 03:21 | | | |
| SUB OUT: Reynolds, Cory | 03:21 | | | |
| SUB OUT: Fitzgerald, Marcus | 03:21 | | | |
| STEAL by Wass, Adam | 03:01 | | | TURNOVR by Linderman, Greyson |
| | 03:01 | | | SUB IN : Baker, Mekos |
| | 03:01 | | | SUB OUT: Pruitt, Blake |
| TURNOVR by Brady, Randy | 02:56 | | | |
| REBOUND (DEF) by Holmes, Clay | 02:12 | | | MISSED 3 PTR by Linderman, Greyson |
| TURNOVR by Brady, Randy | 02:12 | | | |
| FOUL by Wass, Adam (P2T6) | 01:49 | | | |
| SUB IN : Curtis, Devyn | 01:49 | | | |
| | 01:49 | | | |
| SUB IN: Fitzgerald, Marcus | | | | |
| SUB IN: Reynolds, Cory | 01:49 | | | |
| SUB OUT: Sutton, Eli | 01:49 | | | |
| SUB OUT: Holmes, Clay | 01:49 | | | |
| SUB OUT: Wass, Adam | 01:49 | 15 15 | т о | COORL HIMPER booking to a |
| | 01:42 | 15-15 | T 3 | GOOD! JUMPER by Linderman, Greyson |

Baylor vs Brentwood Academy 02/28/19 1:30 PM at Lipscomb Univ., Allen Arena 2nd PERIOD Play-by-Play (Page 2)

| HOME TEAM: Brentwood Academy | Time | Score | Margin | VISITORS: Baylor |
|-------------------------------------|-------|-------|--------|------------------------------------|
| MISSED 3 PTR by Davis, BJ | 01:23 | | | REBOUND (DEF) by (TEAM) |
| | 01:04 | | | MISSED JUMPER by Hendricks, Beyuan |
| | 01:04 | | | REBOUND (OFF) by Hendricks, Beyuan |
| FOUL by Davis, BJ (P2T7) | 00:56 | 15-16 | V 1 | GOOD! FT SHOT by Hendricks, Beyuan |
| | 00:56 | 15-17 | V 2 | GOOD! FT SHOT by Hendricks, Beyuan |
| SUB IN: Wass, Adam | 00:56 | | | SUB IN: Pruitt, Blake |
| SUB OUT: Davis, BJ | 00:56 | | | SUB IN: White, Lorenzo |
| | 00:56 | | | SUB OUT: Hendricks, Beyuan |
| | 00:56 | | | SUB OUT: Baker, Mekos |
| MISSED JUMPER by Fitzgerald, Marcus | 00:14 | | | |
| REBOUND (OFF) by Curtis, Devyn | 00:14 | | | |
| GOOD! LAYUP by Curtis, Devyn [PNT] | 00:10 | 17-17 | T 4 | |
| | 00:01 | | | MISSED 3 PTR by White, Lorenzo |
| | 00:01 | | | REBOUND (OFF) by Pippenger, Wiley |

Brentwood Academy 17, Baylor 17

| | In | Off | 2nd | Fast | | |
|-------------------|-------|-----|--------|-------|-------|-------------------------|
| 2nd period-only | Paint | T/O | Chance | Break | Bench | |
| Baylor | 4 | 4 | 2 | 0 | 0 | Score tied - 4 times. |
| Brentwood Academy | 6 | 0 | 4 | 0 | 4 | Lead changed - 2 times. |

Baylor vs Brentwood Academy 02/28/19 1:30 PM at Lipscomb Univ., Allen Arena 3rd PERIOD Play-by-Play (Page 1)

| HOME TEAM: Brentwood Academy | Time | Score | Margin | VISITORS: Baylor |
|---|-------|-------|--------|---------------------------------------|
| FOUL by Reynolds, Cory (P1T1) | 07:50 | 17-18 | V 1 | GOOD! FT SHOT by Pippenger, Wiley |
| , | 07:50 | | | MISSED FT SHOT by Pippenger, Wiley |
| | 07:50 | | | REBOUND (OFF) by Pippenger, Wiley |
| | 07:33 | 17-21 | V 4 | GOOD! 3 PTR by White, Lorenzo |
| | 07:33 | | | ASSIST by Pippenger, Wiley |
| MISSED JUMPER by Brady, Randy | 07:19 | | | REBOUND (DEF) by Hendricks, Beyuan |
| REBOUND (DEF) by Curtis, Devyn | 06:42 | | | MISSED JUMPER by Pippenger, Wiley |
| GOOD! LAYUP by Fitzgerald, Marcus [PNT] | 06:26 | 19-21 | V 2 | 3 11 3 . 3 |
| <i>y y</i> | 05:48 | 19-23 | V 4 | GOOD! LAYUP by Kurtz, Nick [PNT] |
| | 05:48 | | | ASSIST by Hendricks, Beyuan |
| TURNOVR by Fitzgerald, Marcus | 05:38 | | | |
| SUB IN: Davis, BJ | 05:38 | | | |
| SUB OUT: Reynolds, Cory | 05:38 | | | |
| | 05:22 | 19-25 | V 6 | GOOD! LAYUP by Pippenger, Wiley [PNT] |
| | 05:22 | | | ASSIST by White, Lorenzo |
| MISSED JUMPER by Davis, BJ | 05:08 | | | REBOUND (DEF) by Kurtz, Nick |
| REBOUND (DEF) by Holmes, Clay | 04:53 | | | MISSED 3 PTR by Hendricks, Beyuan |
| GOOD! LAYUP by Brady, Randy [PNT] | 04:43 | 21-25 | V 4 | , |
| REBOUND (DEF) by (DEADBALL) | 04:22 | | | MISSED JUMPER by Kurtz, Nick |
| SUB IN : Reynolds, Cory | 04:22 | | | SUB IN : Pruitt, Blake |
| SUB OUT: Wass, Adam | 04:22 | | | SUB OUT: Hendricks, Beyuan |
| SUB IN: Wass, Adam | 04:04 | | | SUB IN: Moore, Christian |
| SUB OUT: Fitzgerald, Marcus | 04:04 | | | SUB OUT: Linderman, Greyson |
| GOOD! JUMPER by Davis, BJ | 03:37 | 23-25 | V 2 | · |
| REBOUND (DEF) by Brady, Randy | 03:12 | | | MISSED JUMPER by Moore, Christian |
| MISSED LAYUP by Brady, Randy | 03:02 | | | , |
| REBOUND (OFF) by Curtis, Devyn | 03:02 | | | |
| MISSED 3 PTR by Reynolds, Cory | 02:58 | | | REBOUND (DEF) by Kurtz, Nick |
| SUB IN : Fitzgerald, Marcus | 02:38 | | | SUB IN : Hendricks, Beyuan |
| SUB OUT: Brady, Randy | 02:38 | | | SUB OUT: Pippenger, Wiley |
| FOUL by Wass, Adam (P3T2) | 02:25 | | | , , , , , , , , , , , , , , , , , , , |
| | 02:23 | 23-28 | V 5 | GOOD! 3 PTR by Pruitt, Blake |
| | 02:23 | | | ASSIST by Hendricks, Beyuan |
| MISSED JUMPER by Davis, BJ | 01:58 | | | REBOUND (DEF) by Kurtz, Nick |
| FOUL by Curtis, Devyn (P1T3) | 01:54 | | | , , , |
| SUB IN : Sutton, Eli | 01:54 | | | |
| SUB OUT: Curtis, Devyn | 01:54 | | | |
| | 01:40 | 23-31 | V 8 | GOOD! 3 PTR by Pruitt, Blake |
| | 01:40 | | | ASSIST by Moore, Christian |
| MISSED JUMPER by Fitzgerald, Marcus | 01:19 | | | |
| REBOUND (OFF) by Fitzgerald, Marcus | 01:19 | | | |
| GOOD! FT SHOT by Fitzgerald, Marcus | 01:15 | 24-31 | V 7 | FOUL by White, Lorenzo (P3T1) |
| MISSED FT SHOT by Fitzgerald, Marcus | 01:15 | | | REBOUND (DEF) by Kurtz, Nick |
| SUB IN : Brady, Randy | 01:15 | | | , , , |
| SUB IN: Holmes, Clay | 01:15 | | | |
| SUB IN : Curtis, Devyn | 01:15 | | | |
| SUB OUT: Reynolds, Cory | 01:15 | | | |
| SUB OUT: Sutton, Eli | 01:15 | | | |
| SUB OUT: Wass, Adam | 01:15 | | | |
| | 01:05 | | | FOUL by Hendricks, Beyuan (P2T2) |
| | 01:05 | | | TURNOVR by White, Lorenzo |
| TURNOVR by Brady, Randy | 00:48 | | | |
| | 00:47 | | | TURNOVR by White, Lorenzo |
| STEAL by Holmes, Clay | 00:44 | | | |
| GOOD! 3 PTR by Davis, BJ | 00:40 | 27-31 | V 4 | |
| SSSS. STITES, Davis, DS | 00:40 | 2, 51 | v T | FOUL by Pruitt, Blake (P1T3) |
| | 00:25 | | | TURNOVR by Pruitt, Blake |
| MISSED 3 PTR by Holmes, Clay | 00:09 | | | REBOUND (DEF) by Pruitt, Blake |
| 2 2 2 7 1 1 1 1 1 1 1 1 1 1 1 1 1 1 1 1 | 55.57 | | | Joing (J.E.) by France |

Baylor 31, Brentwood Academy 27

| | In | Off | 2nd | Fast | | |
|-------------------|-------|-----|--------|-------|-------|-------------------------|
| 3rd period-only | Paint | T/O | Chance | Break | Bench | |
| Baylor | 4 | 2 | 3 | 0 | 6 | Score tied - 0 times. |
| Brentwood Academy | 4 | 3 | 1 | 0 | 5 | Lead changed - 0 times. |

Baylor vs Brentwood Academy 02/28/19 1:30 PM at Lipscomb Univ., Allen Arena 4th PERIOD Play-by-Play (Page 1)

| HOME TEAM: Brentwood Academy | Time | Score | Margin | VISITORS: Baylor |
|---------------------------------------|-------|----------|------------|---|
| SUB IN : Holmes, Clay | 08:00 | <u> </u> | - Mar giri | Violiteno. Baylor |
| SUB IN: Davis, BJ | 08:00 | | | |
| SUB OUT: Wass, Adam | 08:00 | | | |
| SUB OUT: Reynolds, Cory | 08:00 | | | |
| 30B 001. Reynolds, cory | 07:43 | | | TURNOVR by White, Lorenzo |
| GOOD! 3 PTR by Fitzgerald, Marcus | 07:32 | 30-31 | V 1 | TORNOVIC by WHITE, EURIEZO |
| ASSIST by Brady, Randy | 07:32 | 30-31 | VI | |
| A33131 by brady, italiay | 06:51 | | | TIMEOUT TEAM |
| | 06:51 | | | |
| | 06:51 | | | SUB IN: Pruitt, Blake |
| | | | | SUB OUT: Pippenger, Wiley |
| MISSED 3 PTR by Fitzgerald, Marcus | 06:34 | | | TURNOVR by Hendricks, Beyuan |
| MISSED 3 PTR by Fitzgerald, Marcus | 06:19 | 20.22 | V/ 2 | REBOUND (DEF) by Hendricks, Beywan |
| MICCED HIMDED I D | 06:06 | 30-33 | V 3 | GOOD! JUMPER by Hendricks, Beyuan [PNT] |
| MISSED JUMPER by Davis, BJ | 05:48 | | | BLOCK by Kurtz, Nick |
| REBOUND (OFF) by Davis, BJ | 05:48 | | | |
| MISSED JUMPER by Brady, Randy | 05:44 | | | |
| REBOUND (OFF) by Brady, Randy | 05:44 | | | |
| GOOD! LAYUP by Brady, Randy [PNT] | 05:41 | 32-33 | V 1 | |
| REBOUND (DEF) by (TEAM) | 05:14 | | | MISSED LAYUP by Kurtz, Nick |
| MISSED 3 PTR by Fitzgerald, Marcus | 04:50 | | | |
| REBOUND (OFF) by Holmes, Clay | 04:50 | | | |
| MISSED LAYUP by Holmes, Clay | 04:46 | | | BLOCK by Kurtz, Nick |
| REBOUND (OFF) by (TEAM) | 04:45 | | | |
| MISSED LAYUP by Brady, Randy | 04:41 | | | |
| REBOUND (OFF) by Brady, Randy | 04:41 | | | |
| GOOD! LAYUP by Brady, Randy [PNT] | 04:37 | 34-33 | H 1 | |
| 3 3 - 3 - | 04:32 | | | SUB IN: Moore, Christian |
| | 04:32 | | | SUB OUT: Linderman, Greyson |
| | 04:14 | 34-35 | V 1 | GOOD! LAYUP by Kurtz, Nick [PNT] |
| | 04:14 | | | ASSIST by Moore, Christian |
| TURNOVR by Fitzgerald, Marcus | 04:07 | | | |
| SUB IN: Wass, Adam | 04:07 | | | |
| SUB OUT: Holmes, Clay | 04:07 | | | |
| REBOUND (DEF) by Davis, BJ | 03:46 | | | MISSED 3 PTR by Pruitt, Blake |
| GOOD! JUMPER by Brady, Randy [FB/PNT] | 03:37 | 36-35 | H 1 | modeb of the by traite, blake |
| GOOD! FT SHOT by Brady, Randy | 03:36 | 37-35 | H 2 | FOUL by White, Lorenzo (P4T4) |
| GOOD: 11 Shor by Brady, Randy | 03:36 | 37 33 | 112 | SUB IN: Linderman, Greyson |
| | 03:36 | | | SUB OUT: Moore, Christian |
| BLOCK by Curtis, Devyn | 03:30 | | | MISSED JUMPER by Kurtz, Nick |
| block by curtis, bevyii | 03:23 | | | REBOUND (OFF) by Pruitt, Blake |
| | | | | FOUL by White, Lorenzo (P5T5) |
| | 03:18 | | | |
| | 03:18 | | | TURNOVR by White, Lorenzo |
| SUB IN: Holmes, Clay | 03:18 | | | SUB IN: Moore, Christian |
| SUB OUT: Wass, Adam | 03:18 | | | SUB OUT: White, Lorenzo |
| MISSED LAYUP by Fitzgerald, Marcus | 03:08 | | | |
| REBOUND (OFF) by Curtis, Devyn | 03:08 | | | |
| MISSED JUMPER by Davis, BJ | 02:27 | | | REBOUND (DEF) by Hendricks, Beyuan |
| | 02:11 | | | TIMEOUT TEAM |
| SUB IN: Wass, Adam | 02:11 | | | SUB IN: Pippenger, Wiley |
| SUB OUT: Holmes, Clay | 02:11 | | | SUB OUT: Moore, Christian |
| REBOUND (DEF) by Curtis, Devyn | 02:02 | | | MISSED JUMPER by Hendricks, Beyuan |
| | 00:48 | | | FOUL by Hendricks, Beyuan (P3T6) |
| SUB IN: Reynolds, Cory | 00:48 | | | |
| SUB IN: Holmes, Clay | 00:48 | | | |
| SUB OUT: Wass, Adam | 00:48 | | | |
| SUB OUT: Curtis, Devyn | 00:48 | | | |
| MISSED FT SHOT by Fitzgerald, Marcus | 00:40 | | | FOUL by Pippenger, Wiley (P1T7) |
| | 00:40 | | | REBOUND (DEF) by Hendricks, Beyuan |
| SUB IN : Curtis, Devyn | 00:40 | | | - |
| SUB IN: Wass, Adam | 00:40 | | | |
| SUB OUT: Reynolds, Cory | 00:40 | | | |
| SUB OUT: Holmes, Clay | 00:40 | | | |
| FOUL by Curtis, Devyn (P2T4) | 00:20 | | | |
| | | | | |

Baylor vs Brentwood Academy 02/28/19 1:30 PM at Lipscomb Univ., Allen Arena 4th PERIOD Play-by-Play (Page 2)

| HOME TEAM: Brentwood Academy | Time | Score | Margin | VISITORS: Baylor |
|-------------------------------------|-------|-------|--------|---------------------------------------|
| | 00:20 | | | TIMEOUT TEAM |
| REBOUND (DEF) by Fitzgerald, Marcus | 00:13 | | | MISSED 3 PTR by Hendricks, Beyuan |
| TURNOVR by Fitzgerald, Marcus | 00:09 | | | |
| | 00:09 | | | TIMEOUT 30sec |
| TIMEOUT 30sec | 00:09 | | | |
| | 00:09 | | | TURNOVR by (TEAM) |
| TIMEOUT TEAM | 00:09 | | | |
| SUB IN: Holmes, Clay | 00:09 | | | |
| SUB IN: Reynolds, Cory | 00:09 | | | |
| SUB OUT: Curtis, Devyn | 00:09 | | | |
| SUB OUT: Wass, Adam | 00:09 | | | |
| GOOD! FT SHOT by Fitzgerald, Marcus | 00:08 | 38-35 | H 3 | FOUL by Pruitt, Blake (P2T8) |
| GOOD! FT SHOT by Fitzgerald, Marcus | 00:08 | 39-35 | H 4 | |
| TIMEOUT 30sec | 00:08 | | | |
| SUB IN: Curtis, Devyn | 00:08 | | | |
| SUB IN: Wass, Adam | 00:08 | | | |
| SUB OUT: Holmes, Clay | 00:08 | | | |
| SUB OUT: Reynolds, Cory | 00:08 | | | |
| | 00:04 | | | MISSED 3 PTR by Hendricks, Beyuan |
| | 00:04 | | | REBOUND (OFF) by Pippenger, Wiley |
| | 00:00 | 39-37 | H 2 | GOOD! LAYUP by Pippenger, Wiley [PNT] |

Brentwood Academy 39, Baylor 37

| | In | Off | 2nd | Fast | | |
|-------------------|-------|-----|--------|-------|-------|-------------------------|
| 4th period-only | Paint | T/O | Chance | Break | Bench | |
| Baylor | 6 | 0 | 2 | 0 | 0 | Score tied - 0 times. |
| Brentwood Academy | 6 | 5 | 4 | 2 | 0 | Lead changed - 3 times. |

Official Basketball Box Score -- Thru 1st Period Baylor vs Brentwood Academy 02/28/19 1:30 PM at Lipscomb Univ., Allen Arena

Baylor 9 • 22-6

| | | | Total | 3-Ptr | | Reb | oun | ds | | | | | | | |
|----|--------------------|---|--------|--------|--------|-------|-----|-----|----|----|---|----|-----|-----|-----|
| ## | Player | | FG-FGA | FG-FGA | FT-FTA | Off I | Def | Tot | PF | TP | Α | TO | Blk | Stl | Min |
| 35 | Kurtz, Nick | f | 0-2 | 0-0 | 0-0 | 1 | 1 | 2 | 0 | 0 | 0 | 0 | 0 | 0 | 7 |
| 40 | Pippenger, Wiley | f | 0-0 | 0-0 | 0-0 | 1 | 1 | 2 | 0 | 0 | 0 | 0 | 0 | 0 | 3 |
| 10 | Hendricks, Beyuan | g | 0-2 | 0-1 | 2-2 | 0 | 0 | 0 | 1 | 2 | 0 | 0 | 0 | 1 | 8 |
| 12 | White, Lorenzo | g | 1-3 | 0-2 | 2-2 | 2 | 1 | 3 | 1 | 4 | 1 | 1 | 0 | 0 | 8 |
| 33 | Linderman, Greyson | g | 1-2 | 1-2 | 0-0 | 0 | 0 | 0 | 0 | 3 | 0 | 0 | 0 | 0 | 6 |
| 04 | Pruitt, Blake | | 0-1 | 0-1 | 0-0 | 1 | 0 | 1 | 0 | 0 | 0 | 1 | 0 | 0 | 4 |
| 20 | Moore, Christian | | 0-0 | 0-0 | 0-0 | 0 | 0 | 0 | 2 | 0 | 0 | 0 | 0 | 0 | 1 |
| | Team | | | | | 0 | 2 | 2 | | | | | | | |
| | Totals | | 2-10 | 1-6 | 4-4 | 5 | 5 | 10 | 4 | 9 | 1 | 2 | 0 | 1 | - |

1st - FG %: 2-10 20.0% Game: 2-10 20.0% 3FG %: 1-6 16.7% 1-6 16.7% FT %: 4-4 100.0% 4-4 100.0% Deadball Rebounds 0

Brentwood Academy 5 • 25-6

| | | | Total | 3-Ptr | | Reb | oun | ds . | | | | | | | |
|----|--------------------|---|--------|--------|--------|-------|-----|------|----|----|---|----|-----|-----|-----|
| ## | Player | | FG-FGA | FG-FGA | FT-FTA | Off I | Def | Tot | PF | TP | Α | TO | Blk | StI | Min |
| 23 | Reynolds, Cory | f | 0-0 | 0-0 | 0-0 | 0 | 1 | 1 | 0 | 0 | 0 | 0 | 1 | 0 | 5 |
| 32 | Curtis, Devyn | f | 1-1 | 0-0 | 0-0 | 1 | 0 | 1 | 0 | 2 | 0 | 0 | 1 | 0 | 6 |
| 05 | Fitzgerald, Marcus | g | 0-4 | 0-2 | 0-0 | 0 | 0 | 0 | 0 | 0 | 0 | 1 | 0 | 0 | 6 |
| 20 | Wass, Adam | g | 0-0 | 0-0 | 0-0 | 0 | 0 | 0 | 1 | 0 | 0 | 0 | 0 | 0 | 4 |
| 34 | Brady, Randy | g | 1-2 | 0-0 | 1-2 | 0 | 1 | 1 | 1 | 3 | 0 | 0 | 0 | 0 | 6 |
| 03 | Davis, BJ | | 0-0 | 0-0 | 0-0 | 0 | 0 | 0 | 1 | 0 | 0 | 1 | 0 | 0 | 5 |
| 24 | Holmes, Clay | | 0-2 | 0-1 | 0-0 | 1 | 0 | 1 | 1 | 0 | 0 | 0 | 0 | 0 | 3 |
| 44 | Sutton, Eli | | 0-0 | 0-0 | 0-0 | 0 | 0 | 0 | 1 | 0 | 0 | 0 | 0 | 0 | 1 |
| | Team | | | | | 0 | 1 | 1 | | | | | | | |
| | Totals | | 2-9 | 0-3 | 1-2 | 2 | 3 | 5 | 5 | 5 | 0 | 2 | 2 | 0 | _ |

1st - FG %: 2-9 22.2% Game: 2-9 22.2% 3FG %: 0-3 0.0% 0-3 0.0% FT %: 1-2 50.0% 1-2 50.0% Deadball Rebounds 1

Officials:

Technical fouls: Baylor-None. Brentwood Academy-None. Attendance:

| Score by periods | 1st | 2nd | 3rd | 4th | Total |
|-------------------|-----|-----|-----|-----|-------|
| Baylor | 9 | 0 | 0 | 0 | 9 |
| Brentwood Academy | 5 | 0 | 0 | 0 | 5 |

Official Basketball Box Score -- Thru 2nd Period Baylor vs Brentwood Academy 02/28/19 1:30 PM at Lipscomb Univ., Allen Arena

Baylor 17

| | | Total | 3-Ptr | | . Reb | oun | ıds | | | | | | | |
|----|----------------------|--------|--------|--------|-------|-----|-----|----|----|---|----|-----|-----|-----|
| ## | Player | FG-FGA | FG-FGA | FT-FTA | Off [| Def | Tot | PF | TP | Α | TO | Blk | Stl | Min |
| 35 | Kurtz, Nick f | 1-3 | 0-0 | 0-0 | 1 | 1 | 2 | 1 | 2 | Ο | 0 | 0 | 0 | 15 |
| 40 | Pippenger, Wiley f | 0-1 | 0-1 | 0-0 | 2 | 1 | 3 | 0 | 0 | 1 | 0 | 0 | 1 | 11 |
| 10 | Hendricks, Beyuan g | 1-5 | 0-2 | 4-4 | 1 | 1 | 2 | 1 | 6 | Ο | 0 | 0 | 1 | 14 |
| 12 | White, Lorenzo g | 1-5 | 0-3 | 2-2 | 2 | 1 | 3 | 2 | 4 | 1 | 1 | 0 | 0 | 10 |
| 33 | Linderman, Greyson g | 2-5 | 1-3 | 0-0 | 0 | 0 | 0 | 2 | 5 | Ο | 2 | 0 | 1 | 14 |
| 04 | Pruitt, Blake | 0-1 | 0-1 | 0-0 | 1 | 0 | 1 | 0 | 0 | 0 | 1 | 0 | 0 | 10 |
| 20 | Moore, Christian | 0-0 | 0-0 | 0-0 | 0 | 0 | 0 | 3 | 0 | 0 | 0 | 0 | 0 | 1 |
| 42 | Baker, Mekos | 0-0 | 0-0 | 0-0 | 0 | 0 | 0 | 0 | 0 | 0 | 0 | 0 | 0 | 2 |
| | Team | | | | 0 | 3 | 3 | | | | | | | |
| | Totals | 5-20 | 1-10 | 6-6 | 7 | 7 | 14 | 9 | 17 | 2 | 4 | 0 | 3 | _ |

1st - FG %: 2-10 20.0% 2nd: 3-10 30.0% Game: 5-20 25.0% 3FG %: 1-6 16.7% 0-4 0.0% 1-10 10.0% FT %: 4-4 100.0% 2-2 100.0% 6-6 100.0%

Deadball Rebounds 0

Brentwood Academy 17

| | | Total | 3-Ptr | | Reb | oun | ids | | | | | | | |
|----|--------------------|--------|--------|--------|-------|-----|-----|----|----|---|----|-----|-----|-----|
| ## | Player | FG-FGA | FG-FGA | FT-FTA | Off I | Def | Tot | PF | TP | Α | TO | Blk | Stl | Min |
| 23 | Reynolds, Cory | 0-0 | 0-0 | 0-0 | 0 | 1 | 1 | 0 | 0 | Ο | 0 | 1 | 0 | 11 |
| 32 | Curtis, Devyn | 3-4 | 0-0 | 0-0 | 4 | 1 | 5 | 0 | 6 | 0 | 0 | 1 | 0 | 13 |
| 05 | Fitzgerald, Marcus | 0-7 | 0-3 | 2-2 | 0 | 2 | 2 | 0 | 2 | 0 | 2 | 0 | 0 | 13 |
| 20 | Wass, Adam | 0-0 | 0-0 | 0-0 | 0 | 0 | 0 | 2 | 0 | 0 | 0 | 0 | 1 | 6 |
| 34 | Brady, Randy | 2-4 | 0-0 | 1-2 | 1 | 2 | 3 | 1 | 5 | 1 | 2 | 0 | 0 | 14 |
| 03 | Davis, BJ | 1-2 | 1-2 | 1-2 | 0 | 0 | 0 | 2 | 4 | 0 | 2 | 0 | 0 | 12 |
| 24 | Holmes, Clay | 0-2 | 0-1 | 0-0 | 1 | 1 | 2 | 1 | 0 | 0 | 0 | 0 | 0 | 5 |
| 44 | Sutton, Eli | 0-0 | 0-0 | 0-0 | 0 | 0 | 0 | 1 | 0 | 0 | 0 | 0 | 0 | 2 |
| | Team | | | | 0 | 1 | 1 | | | | | | | |
| | Totals | 6-19 | 1-6 | 4-6 | 6 | 8 | 14 | 7 | 17 | 1 | 6 | 2 | 1 | - |

1st - FG %: 2-9 22.2% 2nd: 4-10 40.0% Game: 6-19 31.6% 3FG %: 0-3 0.0% 1-3 33.3% 1-6 16.7% FT %: 1-2 50.0% 3-4 75.0% 4-6 66.7%

Deadball Rebounds 2

Officials

Technical fouls: Baylor-None. Brentwood Academy-None.

| Score by periods | 1st | 2nd | 3rd | 4th | Total |
|-------------------|-----|-----|-----|-----|-------|
| Baylor | 9 | 8 | 0 | 0 | 17 |
| Brentwood Academy | 5 | 12 | 0 | 0 | 17 |

Official Basketball Box Score -- Thru 3rd Period Baylor vs Brentwood Academy 02/28/19 1:30 PM at Lipscomb Univ., Allen Arena

Baylor 31 • 22-6

| | | Tota | I 3-Ptr | | Re | bour | nds | | | | | | | |
|----|--------------------|-------|----------|----------|-----|------|-----|----|----|---|----|-----|-----|-----|
| ## | Player | FG-F0 | GA FG-FG | A FT-FTA | Off | Def | Tot | PF | TP | Α | TO | Blk | Stl | Min |
| 35 | Kurtz, Nick | 2-5 | 0-0 | 0-0 | 1 | 5 | 6 | 1 | 4 | 0 | 0 | 0 | 0 | 23 |
| 40 | Pippenger, Wiley | 1-3 | 0-1 | 1-2 | 3 | 1 | 4 | 0 | 3 | 2 | 0 | 0 | 1 | 16 |
| 10 | Hendricks, Beyuan | 1-6 | 0-3 | 4-4 | 1 | 2 | 3 | 2 | 6 | 2 | 0 | 0 | 1 | 20 |
| 12 | White, Lorenzo | 2-6 | 1-4 | 2-2 | 2 | 1 | 3 | 3 | 7 | 2 | 3 | 0 | 0 | 18 |
| 33 | Linderman, Greyson | 2-5 | 1-3 | 0-0 | 0 | 0 | 0 | 2 | 5 | 0 | 2 | 0 | 1 | 18 |
| 04 | Pruitt, Blake | 2-3 | 2-3 | 0-0 | 1 | 1 | 2 | 1 | 6 | 0 | 2 | 0 | 0 | 14 |
| 20 | Moore, Christian | 0-1 | 0-0 | 0-0 | 0 | 0 | 0 | 3 | 0 | 1 | 0 | 0 | 0 | 6 |
| 42 | Baker, Mekos | 0-0 | 0-0 | 0-0 | 0 | 0 | 0 | 0 | 0 | 0 | 0 | 0 | 0 | 2 |
| | Team | | | | 0 | 3 | 3 | | | | | | | |
| | Totals | 10-2 | 9 4-14 | 7-8 | 8 | 13 | 21 | 12 | 31 | 7 | 7 | 0 | 3 | - |

| 1st - FG %: | 2-10 | 20.0% | 2nd: | 3-10 | 30.0% | 3rd: | 5-9 | 55.6% | Game: 10-29 | 34.5% | |
|-------------|------|--------|------|------|--------|------|-----|-------|-------------|-------|--|
| 3FG %: | 1-6 | 16.7% | | 0-4 | 0.0% | | 3-4 | 75.0% | 4-14 | 28.6% | |
| FT %: | 4-4 | 100.0% | | 2-2 | 100.0% | | 1-2 | 50.0% | 7-8 | 87.5% | |

Deadball Rebounds 0

Brentwood Academy 27 • 25-6

| | | | Total | 3-Ptr | Rebounds | | | | | | | | | | |
|----|--------------------|---|--------|--------|----------|-----|-----|-----|----|----|---|----|-----|-----|-----|
| ## | Player | | FG-FGA | FG-FGA | FT-FTA | Off | Def | Tot | PF | TP | Α | TO | Blk | Stl | Min |
| 23 | Reynolds, Cory | f | 0-1 | 0-1 | 0-0 | 0 | 1 | 1 | 1 | 0 | 0 | 0 | 1 | 0 | 17 |
| 32 | Curtis, Devyn | f | 3-4 | 0-0 | 0-0 | 5 | 2 | 7 | 1 | 6 | 0 | 0 | 1 | 0 | 20 |
| 05 | Fitzgerald, Marcus | 9 | 1-9 | 0-3 | 3-4 | 1 | 2 | 3 | 0 | 5 | 0 | 3 | 0 | 0 | 19 |
| 20 | Wass, Adam | , | 0-0 | 0-0 | 0-0 | 0 | 0 | 0 | 3 | 0 | 0 | 0 | 0 | 1 | 12 |
| 34 | Brady, Randy | 9 | 3-7 | 0-0 | 1-2 | 1 | 3 | 4 | 1 | 7 | 1 | 3 | 0 | 0 | 21 |
| 03 | Davis, BJ | | 3-6 | 2-3 | 1-2 | 0 | 0 | 0 | 2 | 9 | 0 | 2 | 0 | 0 | 17 |
| 24 | Holmes, Clay | | 0-3 | 0-2 | 0-0 | 1 | 2 | 3 | 1 | 0 | 0 | 0 | 0 | 1 | 6 |
| 44 | Sutton, Eli | | 0-0 | 0-0 | 0-0 | 0 | 0 | 0 | 1 | 0 | 0 | 0 | 0 | 0 | 3 |
| | Team | | | | | 0 | 2 | 2 | | | | | | | |
| | Totals | | 10-30 | 2-9 | 5-8 | 8 | 12 | 20 | 10 | 27 | 1 | 8 | 2 | 2 | - |

| 1st - FG %: | 2-9 | 22.2% | 2nd: | 4-10 | 40.0% | 3rd: | 4-11 | 36.4% | Game: | 10-30 | 33.3% |
|-------------|-----|-------|------|------|-------|------|------|-------|-------|-------|-------|
| 3FG %: | 0-3 | 0.0% | | 1-3 | 33.3% | | 1-3 | 33.3% | | 2-9 | 22.2% |
| FT %: | 1-2 | 50.0% | | 3-4 | 75.0% | | 1-2 | 50.0% | | 5-8 | 62.5% |

Deadball Rebounds 2,1

Officials:

Technical fouls: Baylor-None. Brentwood Academy-None.

| Score by periods | 1st | 2nd | 3rd | 4th | Total |
|-------------------|-----|-----|-----|-----|-------|
| Baylor | 9 | 8 | 14 | 0 | 31 |
| Brentwood Academy | 5 | 12 | 10 | 0 | 27 |

Official Basketball Box Score -- Game Totals -- Final Statistics Briarcrest vs Brentwood Academy 03/02/19 2:00 PM at Lipscomb Univ., Allen Arena

Briarcrest 65 • 29-2

| | | | Total | 3-Ptr | Rebounds | | | ıds | | | | | | | |
|-----|----------------------|-------------|----------------|-----------------|---------------|------|------|-----|------|------|-----|-----|----------------|-----|----------------------|
| ## | Player | | FG-FGA | FG-FGA | FT-FTA | Off | Def | Tot | PF | TP | Α | TO | Blk | Stl | Min |
| 00 | Thomas, Omari | f | 3-6 | 0-0 | 8-8 | 2 | 4 | 6 | 3 | 14 | 1 | 3 | 1 | 1 | 23 |
| 01 | Chandler, Kennedy | g | 5-8 | 2-3 | 8-9 | 1 | 4 | 5 | 4 | 20 | 2 | 5 | 0 | 1 | 30 |
| 02 | Malone, Jr., Michael | g | 3-3 | 0-0 | 1-3 | 1 | 1 | 2 | 3 | 7 | 1 | 2 | 0 | 2 | 26 |
| 03 | Harrington, Tyler | g | 1-2 | 1-2 | 1-2 | 0 | 0 | 0 | 2 | 4 | 1 | 0 | 0 | 0 | 15 |
| 04 | Brigham, Marcellus | g | 6-11 | 1-2 | 5-8 | 0 | 4 | 4 | 3 | 18 | 3 | 0 | 2 | 1 | 26 |
| 05 | Neely, Reggie | | 0-0 | 0-0 | 0-0 | 0 | 1 | 1 | 2 | 0 | 0 | 0 | 0 | 0 | 7 |
| 11 | Yates, Cleveland | | 0-0 | 0-0 | 0-0 | 0 | Ο | 0 | 1 | 0 | 0 | 1 | 0 | Ο | 4 |
| 13 | Newsom, Rodney | | 1-3 | 0-0 | 0-2 | 1 | 2 | 3 | 0 | 2 | 0 | 0 | 0 | 0 | 7 |
| 21 | Hunt, Richard | | 0-0 | 0-0 | 0-0 | 0 | Ο | 0 | 0 | 0 | 0 | 0 | 0 | Ο | 2 |
| 35 | Davis, Wayne | | 0-1 | 0-0 | 0-0 | 1 | 2 | 3 | 0 | 0 | 3 | 1 | 0 | 0 | 20 |
| | Team | | | | | 1 | 0 | 1 | | | | | | | |
| | Totals | | 19-34 | 4-7 | 23-32 | 7 | 18 | 25 | 18 | 65 | 11 | 12 | 3 | 5 | 160 |
| 1st | 3FG %: 1-1 100.0% | 4-12 3-6 | 33.3% 50.0% | 3rd: 5-8 0-0 | 62.5% 0.0% | 4th: | 0-0 |) (| 0.0% | Game | 4- | 7 5 | 55.9% 57.1% | | Deadball Rebounds |
| | FT %: 2-3 66.7% | 4-6 | 66.7% | 4-6 | 66.7% | | 13-1 | 7 7 | 5.5% | | 23- | 32 | 71.9% | | 3 |

Brentwood Academy 54 • 25-7

| | _ | | Total | 3-Ptr Rebounds | | | | | | | | | | | |
|-----|-------------------------|-----|--------|----------------|--------|------|-----|-----|------|------|----|----|-------|-----|----------|
| ## | Player | | FG-FGA | FG-FGA | FT-FTA | Off | Def | Tot | PF | TP | Α | TO | Blk | Stl | Min |
| 23 | Reynolds, Cory | f | 1-6 | 0-2 | 0-0 | 2 | 5 | 7 | 3 | 2 | 0 | 1 | 0 | 0 | 22 |
| 32 | Curtis, Devyn | f | 1-2 | 0-0 | 0-1 | 3 | 1 | 4 | 4 | 2 | 1 | 2 | 1 | 1 | 22 |
| 05 | Fitzgerald, Marcus | g | 7-11 | 3-6 | 1-4 | 0 | 2 | 2 | 2 | 18 | 1 | 1 | 0 | 2 | 32 |
| 20 | Wass, Adam | g | 4-6 | 1-1 | 0-0 | 0 | 0 | 0 | 5 | 9 | Ο | 1 | 0 | 1 | 20 |
| 34 | Brady, Randy | g | 5-13 | 2-4 | 4-4 | 0 | 4 | 4 | 4 | 16 | 1 | 5 | 0 | 0 | 30 |
| 12 | McNair, Trent | | 0-0 | 0-0 | 2-2 | 0 | 0 | 0 | 0 | 2 | Ο | 0 | 0 | 2 | 3 |
| 22 | Husband, Tom | | 0-0 | 0-0 | 0-0 | 0 | 0 | 0 | 0 | 0 | Ο | 0 | 0 | 0 | 0+ |
| 24 | Holmes, Clay | | 1-4 | 1-4 | 0-2 | 1 | 0 | 1 | 2 | 3 | 1 | 3 | 0 | 0 | 18 |
| 35 | Senter, DJ | | 0-0 | 0-0 | 0-0 | 0 | 0 | 0 | 1 | 0 | Ο | 0 | 0 | 0 | 0+ |
| 44 | Sutton, Eli | | 1-2 | 0-0 | 0-0 | 1 | 1 | 2 | 3 | 2 | 1 | 0 | 1 | 1 | 13 |
| | Team | | | | | 2 | 1 | 3 | | | | | | | |
| | Totals | | 20-44 | 7-17 | 7-13 | 9 | 14 | 23 | 24 | 54 | 5 | 13 | 2 | 7 | 160 |
| 1st | - FG %: 6-14 42.9% 2nd: | 6-8 | 75.0% | 3rd: 4-13 | | 4th: | | | 4.4% | Game | | | 45.5% | | Deadball |
| | 3FG %: 4-7 57.1% | 2-3 | 66.7% | 0-3 | 0.0% | | 1-4 | | 5.0% | | 7- | | 41.2% | R | ebounds |

0-0

0.0%

0-0

0.0%

Officials:

Technical fouls: Briarcrest-Harrington, Tyler. Brentwood Academy-Holmes,

7-13 53.8%

Clay.

Attendance

FT %: 0-0

0.0%

Omari Thomas - Briarcrest; Marcus Fitzgerald - BA; Kennedy Chandler(MVP) - Briarcrest; Marcellus Brigham - Briarcrest; Randy Brady - BA; Lewis McDaniel - Ensworth

| Score by periods | 1st | 2nd | 3rd | 4th | Total |
|-------------------|-----|-----|-----|-----|-------|
| Briarcrest | 15 | 15 | 14 | 21 | 65 |
| Brentwood Academy | 16 | 21 | 8 | 9 | 54 |

| | In | Off | 2nd | Fast | |
|---------------|-------|-----|--------|-------|-------|
| Points | Paint | T/O | Chance | Break | Bench |
| BRCRES | 24 | 16 | 10 | 4 | 2 |
| BA | 16 | 12 | 6 | 0 | 7 |

7-13 53.8%

3

Briarcrest vs Brentwood Academy 03/02/19 2:00 PM at Lipscomb Univ., Allen Arena 1st PERIOD Play-by-Play (Page 1)

| HOME TEAM: Brentwood Academy | Time | Score | Margin | VISITORS: Briarcrest |
|--|-------|-------|--------|---|
| | 07:43 | | | TURNOVR by Chandler, Kennedy |
| | 07:18 | | | FOUL by Brigham, Marcellus (P1T1) |
| MISSED LAYUP by Brady, Randy | 07:13 | | | BLOCK by Brigham, Marcellus |
| REBOUND (OFF) by Curtis, Devyn | 07:11 | | | 3 |
| GOOD! 3 PTR by Wass, Adam | 07:09 | 3-0 | H 3 | |
| FOUL by Curtis, Devyn (P1T1) | 06:49 | 3-1 | H 2 | GOOD! FT SHOT by Harrington, Tyler |
| REBOUND (DEF) by Reynolds, Cory | 06:49 | | | MISSED FT SHOT by Harrington, Tyler |
| MISSED JUMPER by Reynolds, Cory | 06:29 | | | 3 . 3 |
| REBOUND (OFF) by Reynolds, Cory | 06:29 | | | |
| MISSED LAYUP by Reynolds, Cory | 06:23 | | | REBOUND (DEF) by Thomas, Omari |
| | 06:22 | 3-3 | T 1 | GOOD! LAYUP by Chandler, Kennedy [FB/PN |
| FOUL by Wass, Adam (P1T2) | 06:22 | 3-4 | V 1 | GOOD! FT SHOT by Chandler, Kennedy |
| SUB IN: Holmes, Clay | 06:22 | | | |
| SUB OUT: Reynolds, Cory | 06:22 | | | |
| MISSED JUMPER by Fitzgerald, Marcus | 06:07 | | | REBOUND (DEF) by Malone, Jr., Michael |
| | 05:58 | | | FOUL by Malone, Jr., Michael (P1T2) |
| | 05:58 | | | TURNOVR by Malone, Jr., Michael |
| MISSED 3 PTR by Holmes, Clay | 05:48 | | | REBOUND (DEF) by Chandler, Kennedy |
| middle of the symptomics, diay | 05:39 | | | FOUL by Thomas, Omari (P1T3) |
| | 05:37 | | | TURNOVR by Thomas, Omari |
| GOOD! 3 PTR by Fitzgerald, Marcus | 05:37 | 6-4 | H 2 | Torrivo Vic by Thornas, Omari |
| GOOD: 31 TK by Titzgerala, Marcas | 05:05 | 0 7 | 112 | MISSED JUMPER by Brigham, Marcellus |
| | 05:05 | | | REBOUND (OFF) by Thomas, Omari |
| | 05:00 | 6-7 | V 1 | GOOD! 3 PTR by Brigham, Marcellus |
| | 05:00 | 0-7 | V I | ASSIST by Harrington, Tyler |
| MISSED 2 DTD by Fitzgorold Marcus | 03.00 | | | ASSIST by Harrington, Tyler |
| MISSED 3 PTR by Fitzgerald, Marcus | 04:38 | | | |
| REBOUND (OFF) by (TEAM) | | | | |
| TIMEOUT MEDIA | 04:34 | | | |
| TURNOVR by Wass, Adam | 04:18 | | | CTEAL by Chandler Kennedy |
| | 04:16 | / 0 | V/ 2 | STEAL by Chandler, Kennedy |
| | 04:14 | 6-9 | V 3 | GOOD! LAYUP by Chandler, Kennedy [FB/PN |
| COOD HIMDED by Fitzgereld Mercus [DNT] | 04:14 | 8-9 | V 1 | ASSIST by Thomas, Omari |
| GOOD! JUMPER by Fitzgerald, Marcus [PNT] | 03:56 | | | COODI IIIMPED by Malana Ir Michael |
| COOD HIMPED by Wass Adams | 03:30 | 8-11 | V 3 | GOOD! JUMPER by Malone, Jr., Michael |
| GOOD! JUMPER by Wass, Adam | 03:15 | 10-11 | V 1 | MICCED I AVIID by Chandler Kannady |
| REBOUND (DEF) by Fitzgerald, Marcus | 02:54 | | | MISSED LAYUP by Chandler, Kennedy |
| | 02:47 | | | FOUL by Harrington, Tyler (P1T4) |
| | 02:47 | | | SUB IN: Davis, Wayne |
| COOR 2 PTD by Product Poor dec | 02:47 | 10 11 | 11.0 | SUB OUT: Malone, Jr., Michael |
| GOOD! 3 PTR by Brady, Randy | 02:31 | 13-11 | H 2 | |
| ASSIST by Fitzgerald, Marcus | 02:31 | 10 10 | т о | COODI IIIMPED by Drightons Marsallys |
| | 02:04 | 13-13 | T 2 | GOOD! JUMPER by Brigham, Marcellus |
| | 02:04 | | | ASSIST by Davis, Wayne |
| SUB IN : Sutton, Eli | 01:50 | | | SUB IN: Neely, Reggie |
| SUB IN : Reynolds, Cory | 01:50 | | | SUB IN: Newsom, Rodney |
| SUB OUT: Curtis, Devyn | 01:50 | | | SUB OUT: Thomas, Omari |
| SUB OUT: Holmes, Clay | 01:50 | | | SUB OUT: Harrington, Tyler |
| MISSED LAYUP by Brady, Randy | 01:48 | | | REBOUND (DEF) by Davis, Wayne |
| FOUL by Wass, Adam (P2T3) | 01:34 | | | |
| SUB IN: Holmes, Clay | 01:34 | | | |
| SUB OUT: Wass, Adam | 01:34 | | | MICOED LAVIUR LANGE |
| REBOUND (DEF) by Sutton, Eli | 01:29 | | | MISSED LAYUP by Newsom, Rodney |
| | 01:23 | | | FOUL by Chandler, Kennedy (P1T5) |
| MISSED 3 PTR by Reynolds, Cory | 01:06 | | | REBOUND (DEF) by Newsom, Rodney |
| FOUL by Sutton, Eli (P1T4) | 01:05 | | | |
| | 00:45 | 13-15 | V 2 | GOOD! JUMPER by Brigham, Marcellus [PNT |
| | 00:45 | | | ASSIST by Davis, Wayne |
| GOOD! 3 PTR by Holmes, Clay | 00:00 | 16-15 | H 1 | |
| | | | | |

Briarcrest vs Brentwood Academy 03/02/19 2:00 PM at Lipscomb Univ., Allen Arena 1st PERIOD Play-by-Play (Page 2)

HOME TEAM: Brentwood Academy Time Score Margin VISITORS: Briarcrest

Brentwood Academy 16, Briarcrest 15

| | In | Off | 2nd | Fast | | |
|-------------------|-------|-----|--------|-------|-------|-------------------------|
| 1st period-only | Paint | T/O | Chance | Break | Bench | |
| Briarcrest | 6 | 2 | 3 | 4 | 0 | Score tied - 2 times. |
| Brentwood Academy | 2 | 6 | 3 | 0 | 3 | Lead changed - 6 times. |

Briarcrest vs Brentwood Academy 03/02/19 2:00 PM at Lipscomb Univ., Allen Arena 2nd PERIOD Play-by-Play (Page 1)

| HOME TEAM: Brentwood Academy | Time | Score | Margin | VISITORS: Briarcrest |
|---|-------|--------|----------|---|
| SUB IN: Holmes, Clay | 08:00 | | <u>J</u> | SUB IN: Newsom, Rodney |
| SUB IN : Sutton, Eli | 08:00 | | | SUB IN : Davis, Wayne |
| SUB OUT: Wass, Adam | 08:00 | | | SUB IN: Neely, Reggie |
| SUB OUT: Curtis, Devyn | 08:00 | | | SUB OUT: Malone, Jr., Michael |
| , , , , , , , , , , , , , , , , , , , | 08:00 | | | SUB OUT: Thomas, Omari |
| | 08:00 | | | SUB OUT: Harrington, Tyler |
| | 07:43 | 16-18 | V 2 | GOOD! 3 PTR by Chandler, Kennedy |
| | 07:43 | 10 10 | V Z | ASSIST by Brigham, Marcellus |
| FOUL by Brady, Randy (P1T5) | 07:43 | | | A33131 by brigham, Marcellas |
| | | | | |
| TURNOVR by Brady, Randy | 07:30 | | | MICCED HIMDED by Driebane Managhus |
| | 07:23 | | | MISSED JUMPER by Brigham, Marcellus |
| | 07:23 | 4 . 00 | | REBOUND (OFF) by Newsom, Rodney |
| | 07:15 | 16-20 | V 4 | GOOD! LAYUP by Brigham, Marcellus [PNT] |
| GOOD! 3 PTR by Brady, Randy | 07:01 | 19-20 | V 1 | |
| ASSIST by Holmes, Clay | 07:01 | | | |
| REBOUND (DEF) by (TEAM) | 06:45 | | | MISSED JUMPER by Newsom, Rodney |
| SUB IN: Curtis, Devyn | 06:43 | | | |
| SUB OUT: Sutton, Eli | 06:43 | | | |
| MISSED JUMPER by Brady, Randy | 06:30 | | | |
| REBOUND (OFF) by Reynolds, Cory | 06:30 | | | |
| MISSED FT SHOT by Fitzgerald, Marcus | 06:10 | | | FOUL by Neely, Reggie (P1T6) |
| REBOUND (OFF) by (DEADBALL) | 06:10 | | | |
| GOOD! FT SHOT by Fitzgerald, Marcus | 06:10 | 20-20 | T 3 | |
| GOOD: 11 Shot by the gerald, wareds | 06:10 | 20 20 | 1 3 | SUB IN: Malone, Jr., Michael |
| | | | | |
| DEDOUND (DEE) by Etterand Maraus | 06:10 | | | SUB OUT: Neely, Reggie |
| REBOUND (DEF) by Fitzgerald, Marcus | 05:56 | | | MISSED 3 PTR by Brigham, Marcellus |
| MISSED FT SHOT by Fitzgerald, Marcus | 05:52 | | | FOUL by Brigham, Marcellus (P2T7) |
| | 05:52 | | | REBOUND (DEF) by Davis, Wayne |
| | 05:52 | | | SUB IN: Thomas, Omari |
| | 05:52 | | | SUB IN: Harrington, Tyler |
| | 05:52 | | | SUB OUT: Newsom, Rodney |
| | 05:52 | | | SUB OUT: Brigham, Marcellus |
| REBOUND (DEF) by Reynolds, Cory | 05:28 | | | MISSED 3 PTR by Harrington, Tyler |
| GOOD! 3 PTR by Fitzgerald, Marcus | 05:21 | 23-20 | H 3 | |
| STEAL by Curtis, Devyn | 05:04 | | | TURNOVR by Davis, Wayne |
| MISSED FT SHOT by Curtis, Devyn | 05:04 | | | FOUL by Harrington, Tyler (P2T8) |
| | 05:04 | | | REBOUND (DEF) by Thomas, Omari |
| | 04:52 | | | MISSED LAYUP by Chandler, Kennedy |
| | 04:52 | | | REBOUND (OFF) by Davis, Wayne |
| | 04:47 | | | TIMEOUT MEDIA |
| | 04:38 | 23-23 | T 4 | GOOD! 3 PTR by Harrington, Tyler |
| | 04:38 | 25-25 | 1 4 | ASSIST by Malone, Jr., Michael |
| MISSED ET SHOT by Halmas Clay | | | | FOUL TECHNCL by Harrington, Tyler |
| MISSED FT SHOT by Holmes, Clay | 04:35 | | | FOUL TECHNICE by Harrington, Tylei |
| REBOUND (OFF) by (DEADBALL) | 04:35 | | | |
| MISSED FT SHOT by Holmes, Clay | 04:35 | | | |
| REBOUND (OFF) by (DEADBALL) | 04:35 | | | |
| | 04:35 | | | SUB IN: Yates, Cleveland |
| | 04:35 | | | SUB OUT: Harrington, Tyler |
| GOOD! LAYUP by Fitzgerald, Marcus [PNT] | 04:23 | 25-23 | H 2 | |
| FOUL by Fitzgerald, Marcus (P1T6) | 04:14 | | | |
| | 04:07 | 25-26 | V 1 | GOOD! 3 PTR by Chandler, Kennedy |
| | 04:07 | | | ASSIST by Davis, Wayne |
| GOOD! LAYUP by Curtis, Devyn [PNT] | 03:48 | 27-26 | H 1 | |
| FOUL by Curtis, Devyn (P2T7) | 03:38 | 27-27 | T 5 | GOOD! FT SHOT by Thomas, Omari |
| | 03:38 | 27-28 | V 1 | GOOD! FT SHOT by Thomas, Omari |
| SUB IN: Sutton, Eli | 03:38 | 2, 20 | • 1 | 23 22. 11 3113 1 3, mornas, omari |
| SUB OUT: Curtis, Devyn | 03:38 | | | |
| FOUL by Reynolds, Cory (P1T8) | 03:36 | | | |
| | | | | |
| TURNOVR by Reynolds, Cory | 03:24 | | | MICCED LAVID by Thomas Correct |
| | 03:03 | | | MISSED LAYUP by Thomas, Omari |

Briarcrest vs Brentwood Academy 03/02/19 2:00 PM at Lipscomb Univ., Allen Arena 2nd PERIOD Play-by-Play (Page 2)

| HOME TEAM: Brentwood Academy | Time | Score | Margin | VISITORS: Briarcrest |
|---|-------|-------|---|--------------------------------------|
| REBOUND (DEF) by Reynolds, Cory | 03:03 | | • | |
| MISSED 3 PTR by Holmes, Clay | 02:56 | | | |
| REBOUND (OFF) by Sutton, Eli | 02:56 | | | |
| GOOD! LAYUP by Sutton, Eli [PNT] | 02:51 | 29-28 | H 1 | |
| REBOUND (DEF) by Brady, Randy | 02:41 | | | MISSED 3 PTR by Chandler, Kennedy |
| , , , | 02:40 | | | FOUL by Thomas, Omari (P2T9) |
| | 02:40 | | | SUB IN: Hunt, Richard |
| | 02:40 | | | SUB OUT: Thomas, Omari |
| TURNOVR by Holmes, Clay | 02:26 | | | |
| FOUL TECHNCL by Holmes, Clay | 02:26 | | | |
| FOUL by Holmes, Clay (P1T9) | 02:26 | 29-29 | Т 6 | GOOD! FT SHOT by Chandler, Kennedy |
| 1 3 3 1 1 1 1 1 1 1 1 1 1 1 1 1 1 1 1 1 | 02:26 | 29-30 | V 1 | GOOD! FT SHOT by Chandler, Kennedy |
| SUB IN: McNair, Trent | 02:26 | 2700 | ٧. | COOD. IT SHOT By Chandler, Refinedy |
| SUB OUT: Holmes, Clay | 02:26 | | | |
| 30B 001. Holliles, Glay | 02:25 | | | TURNOVR by Chandler, Kennedy |
| TURNOVR by Brady, Randy | 02:03 | | | Toknovic by Chandler, Refinedy |
| TORNOVE by Brady, Raildy | | | | CUD IN Neels Descie |
| | 02:03 | | | SUB IN: Neely, Reggie |
| | 02:03 | | | SUB OUT: Malone, Jr., Michael |
| CTEAL by MaNair Trant | 01:40 | | | TURNOVR by Chandler, Kennedy |
| STEAL by McNair, Trent | 01:38 | 20.20 | т э | FOUL by Charallan Karanash (DOT10) |
| GOOD! FT SHOT by McNair, Trent | 01:38 | 30-30 | T 7 | FOUL by Chandler, Kennedy (P2T10) |
| GOOD! FT SHOT by McNair, Trent | 01:38 | 31-30 | H 1 | |
| | 01:38 | | | SUB IN: Newsom, Rodney |
| | 01:38 | | | SUB OUT: Hunt, Richard |
| | 01:22 | | | TURNOVR by Yates, Cleveland |
| STEAL by McNair, Trent | 01:21 | | | |
| GOOD! FT SHOT by Brady, Randy | 01:16 | 32-30 | H 2 | FOUL by Yates, Cleveland (P1T11) |
| GOOD! FT SHOT by Brady, Randy | 01:16 | 33-30 | H 3 | |
| | 01:16 | | | SUB IN: Malone, Jr., Michael |
| | 01:16 | | | SUB OUT: Yates, Cleveland |
| BLOCK by Sutton, Eli | 01:05 | | | MISSED LAYUP by Davis, Wayne |
| REBOUND (DEF) by Brady, Randy | 01:03 | | | |
| GOOD! LAYUP by Fitzgerald, Marcus [PNT] | 00:53 | 35-30 | H 5 | |
| MISSED FT SHOT by Fitzgerald, Marcus | 00:53 | | | FOUL by Malone, Jr., Michael (P2T12) |
| 3 0 | 00:53 | | | REBOUND (DEF) by Newsom, Rodney |
| FOUL by Reynolds, Cory (P2T10) | 00:52 | | | MISSED FT SHOT by Newsom, Rodney |
| 3 3 , 3 , , | 00:52 | | | REBOUND (OFF) by (DEADBALL) |
| REBOUND (DEF) by Brady, Randy | 00:52 | | | MISSED FT SHOT by Newsom, Rodney |
| SUB IN : Holmes, Clay | 00:52 | | | SUB IN: Yates, Cleveland |
| SUB OUT: Reynolds, Cory | 00:52 | | | SUB OUT: Chandler, Kennedy |
| GOOD! FT SHOT by Brady, Randy | 00:30 | 36-30 | Н 6 | FOUL by Neely, Reggie (P2T13) |
| GOOD! FT SHOT by Brady, Randy | 00:30 | 37-30 | H 7 | 1 OOL by Neerly, Neggie (1 21 10) |
| SSSS. 11 SHOT by Blady, Randy | 00:30 | 37 30 | 11.7 | SUB IN: Hunt, Richard |
| | 00:30 | | | SUB IN: Harrington, Tyler |
| | 00:30 | | | 5 7 |
| | | | | SUB IN: Chandler, Kennedy |
| | 00:30 | | | SUB OUT: Newsom, Rodney |
| | 00:30 | | | SUB OUT: Davis, Wayne |
| | 00:30 | | | SUB OUT: Neely, Reggie |
| CTEAL by Coddon Ell | 00:03 | | | TURNOVR by Chandler, Kennedy |
| STEAL by Sutton, Eli | 00:01 | | | |

Brentwood Academy 37, Briarcrest 30

| | In | Off | 2nd | Fast | | |
|-------------------|-------|-----|--------|-------|-------|-------------------------|
| 2nd period-only | Paint | T/O | Chance | Break | Bench | |
| Briarcrest | 2 | 4 | 5 | 0 | 0 | Score tied - 5 times. |
| Brentwood Academy | 8 | 4 | 3 | 0 | 4 | Lead changed - 8 times. |

Briarcrest vs Brentwood Academy 03/02/19 2:00 PM at Lipscomb Univ., Allen Arena 3rd PERIOD Play-by-Play (Page 1)

| HOME TEAM: Brentwood Academy | Time | Score | Margin | VISITORS: Briarcrest |
|------------------------------------|----------------|-------|--------|---|
| MISSED LAYUP by Reynolds, Cory | 07:37 | 000.0 | 9 | BLOCK by Thomas, Omari |
| | 07:35 | | | REBOUND (DEF) by Chandler, Kennedy |
| | 07:30 | | | MISSED LAYUP by Brigham, Marcellus |
| | 07:30 | | | REBOUND (OFF) by Chandler, Kennedy |
| | 07:13 | 37-32 | H 5 | GOOD! LAYUP by Chandler, Kennedy [PNT] |
| MISSED 3 PTR by Brady, Randy | 07:07 | 0, 02 | | coop, z.v.o. sy onanaio, voimos, [.v.] |
| REBOUND (OFF) by Curtis, Devyn | 07:07 | | | |
| MISSED 3 PTR by Fitzgerald, Marcus | 07:02 | | | REBOUND (DEF) by Chandler, Kennedy |
| FOUL by Brady, Randy (P2T1) | 06:58 | | | nessens (ser, sy anamaier, nermeay |
| . 332 by 2. aay,aay (. 2) | 06:38 | | | TURNOVR by Chandler, Kennedy |
| STEAL by Fitzgerald, Marcus | 06:37 | | | Total of the by offering of the find of |
| MISSED LAYUP by Brady, Randy | 06:31 | | | |
| REBOUND (OFF) by (TEAM) | 06:31 | | | |
| MISSED JUMPER by Brady, Randy | 06:27 | | | REBOUND (DEF) by Thomas, Omari |
| Micold John Livery Brady, Randy | 06:07 | 37-34 | H 3 | GOOD! JUMPER by Thomas, Omari [PNT] |
| GOOD! LAYUP by Brady, Randy [PNT] | 05:40 | 39-34 | H 5 | GOOD: Joini Elv by Thomas, Oman [1111] |
| BLOCK by Curtis, Devyn | 05:40 | 37 34 | 11.5 | MISSED JUMPER by Thomas, Omari |
| DECOR by Curtis, Devyii | 05:20 | | | REBOUND (OFF) by Thomas, Omari |
| | 05:20 | | | MISSED LAYUP by Thomas, Omari |
| | 05:19 | | | REBOUND (OFF) by (TEAM) |
| | 05:19 | | | FOUL by Thomas, Omari (P3T1) |
| | 05:16 | | | TURNOVR by Thomas, Omari |
| TURNOVR by Curtis, Devyn | 05:04 | | | TORNOVIC by Momas, Oman |
| TORNOVE by Curtis, Devyii | 05:04 | | | STEAL by Malone, Jr., Michael |
| FOUL by Brady, Randy (P3T2) | 05:03 | | | MISSED FT SHOT by Malone, Jr., Michael |
| FOUL by Brady, Raildy (P312) | | | | REBOUND (OFF) by (DEADBALL) |
| | 05:00 05:00 | 39-35 | H 4 | GOOD! FT SHOT by Malone, Jr., Michael |
| | | 39-35 | П 4 | 2 |
| MICCED 2 DTD by Eitzgerald Manage | 05:00 | | | TIMEOUT MEDIA |
| MISSED 3 PTR by Fitzgerald, Marcus | 04:50 | | | |
| REBOUND (OFF) by Curtis, Devyn | 04:50 | | | DEDOLIND (DEE) by Drighton Margallya |
| MISSED LAYUP by Curtis, Devyn | 04:46 | | | REBOUND (DEF) by Brigham, Marcellus |
| FOUL by Wass, Adam (P3T3) | 04:38 | | | MISSED FT SHOT by Brigham, Marcellus |
| | 04:38 | 20.27 | 11.2 | REBOUND (OFF) by (DEADBALL) |
| | 04:38 | 39-36 | H 3 | GOOD! FT SHOT by Brigham, Marcellus |
| SUB IN: Holmes, Clay | 04:38 | | | |
| SUB OUT: Wass, Adam | 04:38 | 41.27 | | |
| GOOD! LAYUP by Brady, Randy [PNT] | 04:22 | 41-36 | H 5 | |
| | 04:01 | 41-38 | H 3 | GOOD! LAYUP by Thomas, Omari [PNT] |
| TIMEQUE | 04:01 | | | ASSIST by Chandler, Kennedy |
| TIMEOUT 30sec | 03:38 | 10.00 | | |
| GOOD! JUMPER by Fitzgerald, Marcus | 03:03 | 43-38 | H 5 | |
| ASSIST by Brady, Randy | 03:03 | | | |
| | 02:55 | 43-40 | H 3 | GOOD! LAYUP by Thomas, Omari [PNT] |
| | 02:44 | | | FOUL by Chandler, Kennedy (P3T2) |
| SUB IN : Sutton, Eli | 02:44 | | | |
| SUB IN: Wass, Adam | 02:44 | | | |
| SUB OUT: Reynolds, Cory | 02:44 | | | |
| SUB OUT: Fitzgerald, Marcus | 02:44 | | | |
| MISSED LAYUP by Brady, Randy | 02:42 | | | BLOCK by Brigham, Marcellus |
| REBOUND (OFF) by Holmes, Clay | 02:40 | | | |
| MISSED JUMPER by Sutton, Eli | 02:35 | | | REBOUND (DEF) by Neely, Reggie |
| FOUL by Sutton, Eli (P2T4) | 02:20 | 43-41 | H 2 | GOOD! FT SHOT by Thomas, Omari |
| | 02:20 | 43-42 | H 1 | GOOD! FT SHOT by Thomas, Omari |
| SUB IN: Fitzgerald, Marcus | 02:20 | | | SUB IN: Neely, Reggie |
| SUB OUT: Brady, Randy | 02:20 | | | SUB IN: Davis, Wayne |
| | 02:20 | | | SUB IN: Newsom, Rodney |
| | 02:20 | | | SUB OUT: Chandler, Kennedy |
| | 02:20 | | | SUB OUT: Thomas, Omari |
| | 02:20 | | | SUB OUT: Harrington, Tyler |
| TURNOVR by Holmes, Clay | 01:39 | | | <u>-</u> |
| , J | | | | |

Briarcrest vs Brentwood Academy 03/02/19 2:00 PM at Lipscomb Univ., Allen Arena 3rd PERIOD Play-by-Play (Page 2)

| HOME TEAM: Brentwood Academy | Time | Score | Margin | VISITORS: Briarcrest |
|------------------------------|-------|-------|--------|-------------------------------------|
| | 01:39 | | | STEAL by Malone, Jr., Michael |
| FOUL by Curtis, Devyn (P3T5) | 01:39 | | | |
| SUB IN: Reynolds, Cory | 01:39 | | | |
| SUB OUT: Curtis, Devyn | 01:39 | | | |
| | 01:31 | 43-44 | V 1 | GOOD! LAYUP by Newsom, Rodney [PNT] |
| | 01:31 | | | ASSIST by Brigham, Marcellus |
| GOOD! JUMPER by Wass, Adam | 00:08 | 45-44 | H 1 | |

Brentwood Academy 45, Briarcrest 44

| | In | Off | 2nd | Fast | | |
|-------------------|-------|-----|--------|-------|-------|-------------------------|
| 3rd period-only | Paint | T/O | Chance | Break | Bench | |
| Briarcrest | 10 | 3 | 2 | 0 | 2 | Score tied - 0 times. |
| Brentwood Academy | 4 | 0 | 0 | 0 | 0 | Lead changed - 2 times. |

Briarcrest vs Brentwood Academy 03/02/19 2:00 PM at Lipscomb Univ., Allen Arena 4th PERIOD Play-by-Play (Page 1)

| HOME TEAM: Brentwood Academy | Time | Score | Margin | VISITORS: Briarcrest |
|---------------------------------------|-------|--------|----------|---|
| SUB IN : Sutton, Eli | 08:00 | 20010 | mai giii | i ortor briandicot |
| SUB OUT: Reynolds, Cory | 08:00 | | | |
| TURNOVR by Brady, Randy | 07:29 | | | |
| · · · · · · · · · · · · · · · · · · · | 07:29 | | | SUB IN: Davis, Wayne |
| | 07:29 | | | SUB OUT: Harrington, Tyler |
| FOUL by Sutton, Eli (P3T6) | 07:07 | 45-45 | T 8 | GOOD! FT SHOT by Thomas, Omari |
| 1 302 by Sutton, En (1 313) | 07:07 | 45-46 | V 1 | GOOD! FT SHOT by Thomas, Omari |
| TURNOVR by Brady, Randy | 06:55 | 10 10 | • • | accent to the tag internacy contain |
| Tottivo vit by Brady, Haridy | 06:53 | | | STEAL by Thomas, Omari |
| | 06:50 | | | MISSED LAYUP by Brigham, Marcellus |
| | 06:50 | | | REBOUND (OFF) by Malone, Jr., Michael |
| | 06:45 | | | TURNOVR by Malone, Jr., Michael |
| STEAL by Fitzgerald, Marcus | 06:43 | | | Total of St. Maiorio, St., Mioriao |
| over all and the second | 06:43 | | | FOUL by Malone, Jr., Michael (P3T3) |
| GOOD! JUMPER by Wass, Adam | 06:26 | 47-46 | H 1 | 1 002 by Maiorie, 31., Michael (1 010) |
| ASSIST by Sutton, Eli | 06:26 | 47 40 | | |
| FOUL by Wass, Adam (P4T7) | 06:07 | 47-47 | T 9 | GOOD! FT SHOT by Brigham, Marcellus |
| REBOUND (DEF) by Curtis, Devyn | 06:07 | 47-47 | 1 / | MISSED FT SHOT by Brigham, Marcellus |
| MISSED JUMPER by Wass, Adam | 05:50 | | | REBOUND (DEF) by Brigham, Marcellus |
| Wildeld Join Liv by Wass, Addin | 05:37 | 47-49 | V 2 | GOOD! LAYUP by Malone, Jr., Michael [PNT] |
| | 05:37 | 41-47 | V Z | ASSIST by Brigham, Marcellus |
| FOUL by Curtis, Devyn (P4T8) | 05:37 | | | MISSED FT SHOT by Malone, Jr., Michael |
| REBOUND (DEF) by Reynolds, Cory | 05.37 | | | WIBSED FT SHOT by Waldrie, Jr., Wichael |
| | 05:37 | | | |
| SUB IN: Reynolds, Cory | | | | |
| SUB OUT: Sutton, Eli | 05:37 | | | |
| TIMEOUT TEAM | 05:29 | | | |
| TIMEOUT MEDIA | 05:29 | | | FOLL by Drightons Marsally (D2T4) |
| COOR LAVID by Prody Dondy [DNT] | 04:52 | 40 40 | T 10 | FOUL by Brigham, Marcellus (P3T4) |
| GOOD! LAYUP by Brady, Randy [PNT] | 04:49 | 49-49 | T 10 | COORLET CHOT by Brish and Managhan |
| FOUL by Brady, Randy (P4T9) | 04:28 | 49-50 | V 1 | GOOD! FT SHOT by Brigham, Marcellus |
| REBOUND (DEF) by Reynolds, Cory | 04:28 | | | MISSED FT SHOT by Brigham, Marcellus |
| TURNOVR by Fitzgerald, Marcus | 04:03 | 40.50 | | COORDINAVUR LANGUE LANGUE LERNITA |
| | 03:43 | 49-52 | V 3 | GOOD! LAYUP by Malone, Jr., Michael [PNT] |
| TURNOVR by Brady, Randy | 03:18 | | | TURNOVE L. T |
| CTEAL LAW AL | 03:09 | | | TURNOVR by Thomas, Omari |
| STEAL by Wass, Adam | 03:08 | | | DEDOLIND (DEE) by Themes Organi |
| MISSED JUMPER by Wass, Adam | 03:06 | | | REBOUND (DEF) by Thomas, Omari |
| | 02:56 | 40.54 | \ | TIMEOUT 30sec |
| 00001 MDED D 11 0 | 02:30 | 49-54 | V 5 | GOOD! JUMPER by Brigham, Marcellus |
| GOOD! JUMPER by Reynolds, Cory | 02:13 | 51-54 | V 3 | |
| ASSIST by Curtis, Devyn | 02:13 | | | |
| TIMEOUT 30sec | 02:10 | E4 E (| | 00001140/4101 011 |
| | 02:02 | 51-56 | V 5 | GOOD! LAYUP by Brigham, Marcellus [PNT] |
| TURNOUR ! | 02:02 | | | ASSIST by Chandler, Kennedy |
| TURNOVR by Curtis, Devyn | 01:42 | | | |
| FOUL by Fitzgerald, Marcus (P2T10) | 01:24 | 51-57 | V 6 | GOOD! FT SHOT by Chandler, Kennedy |
| | 01:24 | 51-58 | V 7 | GOOD! FT SHOT by Chandler, Kennedy |
| MISSED 3 PTR by Reynolds, Cory | 01:14 | | | REBOUND (DEF) by Brigham, Marcellus |
| SUB IN: Husband, Tom | 01:09 | | | |
| SUB OUT: Brady, Randy | 01:09 | | | |
| FOUL by Reynolds, Cory (P3T11) | 01:07 | 51-59 | V 8 | GOOD! FT SHOT by Thomas, Omari |
| | 01:07 | 51-60 | V 9 | GOOD! FT SHOT by Thomas, Omari |
| SUB IN: Brady, Randy | 01:07 | | | |
| SUB IN: Holmes, Clay | 01:07 | | | |
| SUB OUT: Curtis, Devyn | 01:07 | | | |
| SUB OUT: Husband, Tom | 01:07 | | | |
| MISSED 3 PTR by Holmes, Clay | 01:01 | | | REBOUND (DEF) by Chandler, Kennedy |
| | 00:54 | | | TIMEOUT 30sec |
| SUB IN: Husband, Tom | 00:54 | | | |
| SUB IN: Senter, DJ | 00:54 | | | |
| SUB OUT: Wass, Adam | 00:54 | | | |
| SUB OUT: Brady, Randy | 00:54 | | | |
| FOUL by Senter, DJ (P1T12) | 00:47 | | | |
| | 55.17 | | | |

Briarcrest vs Brentwood Academy 03/02/19 2:00 PM at Lipscomb Univ., Allen Arena 4th PERIOD Play-by-Play (Page 2)

| HOME TEAM: Brentwood Academy | Time | Score | Margin | VISITORS: Briarcrest |
|-----------------------------------|-------|-------|--------|-------------------------------------|
| | 00:47 | 51-61 | V 10 | GOOD! FT SHOT by Chandler, Kennedy |
| | 00:47 | 51-62 | V 11 | GOOD! FT SHOT by Chandler, Kennedy |
| SUB IN: Wass, Adam | 00:47 | | | |
| SUB IN: Brady, Randy | 00:47 | | | |
| SUB OUT: Husband, Tom | 00:47 | | | |
| SUB OUT: Senter, DJ | 00:47 | | | |
| | 00:40 | | | FOUL by Chandler, Kennedy (P4T5) |
| TURNOVR by Holmes, Clay | 00:34 | | | |
| · · | 00:32 | | | STEAL by Brigham, Marcellus |
| FOUL by Wass, Adam (P5T13) | 00:27 | 51-63 | V 12 | GOOD! FT SHOT by Chandler, Kennedy |
| REBOUND (DEF) by Brady, Randy | 00:27 | | | MISSED FT SHOT by Chandler, Kennedy |
| SUB IN: Curtis, Devyn | 00:27 | | | |
| SUB OUT: Wass, Adam | 00:27 | | | |
| MISSED 3 PTR by Brady, Randy | 00:22 | | | REBOUND (DEF) by Brigham, Marcellus |
| FOUL by Holmes, Clay (P2T14) | 00:19 | 51-64 | V 13 | GOOD! FT SHOT by Brigham, Marcellus |
| | 00:19 | 51-65 | V 14 | GOOD! FT SHOT by Brigham, Marcellus |
| GOOD! 3 PTR by Fitzgerald, Marcus | 00:15 | 54-65 | V 11 | |
| TIMEOUT TEAM | 00:14 | | | |
| SUB IN: Senter, DJ | 00:14 | | | SUB IN: Harrington, Tyler |
| SUB IN: Husband, Tom | 00:14 | | | SUB OUT: Davis, Wayne |
| SUB OUT: Brady, Randy | 00:14 | | | |
| SUB OUT: Holmes, Clay | 00:14 | | | |
| | 00:10 | | | TIMEOUT TEAM |

Briarcrest 65, Brentwood Academy 54

| | In | Off | 2nd | Fast | | |
|-------------------|-------|-----|--------|-------|-------|-------------------------|
| 4th period-only | Paint | T/O | Chance | Break | Bench | |
| Briarcrest | 6 | 7 | 0 | 0 | 0 | Score tied - 3 times. |
| Brentwood Academy | 2 | 2 | 0 | 0 | 0 | Lead changed - 3 times. |

Official Basketball Box Score -- Thru 1st Period Briarcrest vs Brentwood Academy 03/02/19 2:00 PM at Lipscomb Univ., Allen Arena

Briarcrest 15 • 29-2

| | | Total | 3-Ptr | | Reb | oun | ds ˌ | | | | | | | |
|----|------------------------|--------|--------|--------|-------|-----|------|----|----|---|----|-----|-----|-----|
| ## | Player | FG-FGA | FG-FGA | FT-FTA | Off [| Def | Tot | PF | TP | Α | TO | Blk | Stl | Min |
| 00 | Thomas, Omari f | 0-0 | 0-0 | 0-0 | 1 | 1 | 2 | 1 | 0 | 1 | 1 | 0 | 0 | 6 |
| 01 | Chandler, Kennedy g | 2-3 | 0-0 | 1-1 | 0 | 1 | 1 | 1 | 5 | 0 | 1 | 0 | 1 | 8 |
| 02 | Malone, Jr., Michael g | 1-1 | 0-0 | 0-0 | 0 | 1 | 1 | 1 | 2 | 0 | 1 | 0 | 0 | 5 |
| 03 | Harrington, Tyler g | 0-0 | 0-0 | 1-2 | 0 | 0 | 0 | 1 | 1 | 1 | 0 | 0 | 0 | 6 |
| 04 | Brigham, Marcellus g | 3-4 | 1-1 | 0-0 | 0 | 0 | 0 | 1 | 7 | 0 | 0 | 1 | 0 | 8 |
| 05 | Neely, Reggie | 0-0 | 0-0 | 0-0 | 0 | 0 | 0 | 0 | 0 | 0 | 0 | 0 | 0 | 1 |
| 13 | Newsom, Rodney | 0-1 | 0-0 | 0-0 | 0 | 1 | 1 | 0 | 0 | 0 | 0 | 0 | 0 | 1 |
| 35 | Davis, Wayne | 0-0 | 0-0 | 0-0 | 0 | 1 | 1 | 0 | 0 | 2 | 0 | 0 | 0 | 2 |
| | Team | | | | 0 | 0 | 0 | | | | | | | |
| | Totals | 6-9 | 1-1 | 2-3 | 1 | 5 | 6 | 5 | 15 | 4 | 3 | 1 | 1 | - |

 1st - FG %:
 6-9
 66.7%
 Game:
 6-9
 66.7%

 3FG %:
 1-1
 100.0%
 1-1
 100.0%

 FT %:
 2-3
 66.7%
 2-3
 66.7%

Deadball Rebounds 0

Brentwood Academy 16 • 25-7

| | | | Total | 3-Ptr | | Rel | ooun | ids _ | | | | | | | |
|----|--------------------|---|--------|--------|--------|-----|------|-------|----|----|---|----|-----|-----|-----|
| ## | Player | | FG-FGA | FG-FGA | FT-FTA | Off | Def | Tot | PF | TP | Α | TO | Blk | Stl | Min |
| 23 | Reynolds, Cory | f | 0-3 | 0-1 | 0-0 | 1 | 1 | 2 | 0 | 0 | 0 | 0 | 0 | 0 | 3 |
| 32 | Curtis, Devyn | f | 0-0 | 0-0 | 0-0 | 1 | 0 | 1 | 1 | 0 | 0 | 0 | 0 | 0 | 6 |
| 05 | Fitzgerald, Marcus | g | 2-4 | 1-2 | 0-0 | 0 | 1 | 1 | 0 | 5 | 1 | 0 | 0 | 0 | 8 |
| 20 | Wass, Adam | g | 2-2 | 1-1 | 0-0 | 0 | 0 | 0 | 2 | 5 | 0 | 1 | 0 | 0 | 6 |
| 34 | Brady, Randy | g | 1-3 | 1-1 | 0-0 | 0 | 0 | 0 | 0 | 3 | 0 | 0 | 0 | 0 | 8 |
| 24 | Holmes, Clay | | 1-2 | 1-2 | 0-0 | 0 | 0 | 0 | 0 | 3 | 0 | 0 | 0 | 0 | 6 |
| 44 | Sutton, Eli | | 0-0 | 0-0 | 0-0 | 0 | 1 | 1 | 1 | 0 | 0 | 0 | 0 | 0 | 1 |
| | Team | | | | | 1 | 0 | 1 | | | | | | | |
| | Totals | | 6-14 | 4-7 | 0-0 | 3 | 3 | 6 | 4 | 16 | 1 | 1 | 0 | 0 | _ |

1st - FG %: 6-14 42.9% Game: 6-14 42.9% 3FG %: 4-7 57.1% 4-7 57.1% FT %: 0-0 0.0% 0-0 0.0% Deadball Rebounds 0

Officials:

Technical fouls: Briarcrest-None. Brentwood Academy-None.

Attendance:

Omari Thomas - Briarcrest; Marcus Fitzgerald - BA; Kennedy Chandler(MVP) - Briarcrest; Marcellus Brigham - Briarcrest; Randy Brady - BA; Lewis McDaniel -

Ensworth

| Score by periods | 1st | 2nd | 3rd | 4th | Total |
|-------------------|-----|-----|-----|-----|-------|
| Briarcrest | 15 | 0 | 0 | 0 | 15 |
| Brentwood Academy | 16 | 0 | 0 | 0 | 16 |

Off 2nd In Fast Points Paint T/O Chance Break Bench **BRCRES** 6 2 3 4 0 0 BA 2 6 3 3

Last FG - BRCREST 1st-00:45, BA 1st-00:00. Largest lead - BRCREST by 3 1st-04:14, BA by 3 1st-07:09. BRCREST led for 03:31. BA led for 26:19. Game was tied for -5:-50. Score tied - 2 times. Lead changed - 6 times.

Official Basketball Box Score -- Thru 2nd Period Briarcrest vs Brentwood Academy 03/02/19 2:00 PM at Lipscomb Univ., Allen Arena

Briarcrest 30 • 29-2

| | | Total | 3-Ptr | | Reb | oun | ds | | | | | | | |
|----|------------------------|--------|--------|--------|-------|-----|-----|----|----|---|----|-----|-----|-----|
| ## | Player | FG-FGA | FG-FGA | FT-FTA | Off [| Def | Tot | PF | TP | Α | TO | Blk | Stl | Min |
| 00 | Thomas, Omari f | 0-1 | 0-0 | 2-2 | 1 | 2 | 3 | 2 | 2 | 1 | 1 | 0 | 0 | 9 |
| 01 | Chandler, Kennedy g | 4-7 | 2-3 | 3-3 | 0 | 1 | 1 | 2 | 13 | 0 | 4 | 0 | 1 | 15 |
| 02 | Malone, Jr., Michael g | 1-1 | 0-0 | 0-0 | 0 | 1 | 1 | 2 | 2 | 1 | 1 | 0 | 0 | 10 |
| 03 | Harrington, Tyler g | 1-2 | 1-2 | 1-2 | 0 | 0 | 0 | 2 | 4 | 1 | 0 | 0 | 0 | 7 |
| 04 | Brigham, Marcellus g | 4-7 | 1-2 | 0-0 | 0 | 0 | 0 | 2 | 9 | 1 | 0 | 1 | 0 | 10 |
| 05 | Neely, Reggie | 0-0 | 0-0 | 0-0 | 0 | 0 | 0 | 2 | 0 | 0 | 0 | 0 | 0 | 5 |
| 11 | Yates, Cleveland | 0-0 | 0-0 | 0-0 | 0 | 0 | 0 | 1 | 0 | 0 | 1 | 0 | 0 | 4 |
| 13 | Newsom, Rodney | 0-2 | 0-0 | 0-2 | 1 | 2 | 3 | 0 | 0 | 0 | 0 | 0 | 0 | 5 |
| 21 | Hunt, Richard | 0-0 | 0-0 | 0-0 | 0 | 0 | 0 | 0 | 0 | 0 | 0 | 0 | 0 | 1 |
| 35 | Davis, Wayne | 0-1 | 0-0 | 0-0 | 1 | 2 | 3 | 0 | 0 | 3 | 1 | 0 | 0 | 10 |
| | Team | | | | 0 | 0 | 0 | | | | | | | |
| | Totals | 10-21 | 4-7 | 6-9 | 3 | 8 | 11 | 13 | 30 | 7 | 8 | 1 | 1 | _ |

1st - FG %: 6-9 66.7% 2nd: 4-12 33.3% Game: 10-21 47.6% 3FG %: 1-1 100.0% 3-6 50.0% 4-7 57.1% FT %: 2-3 66.7% 6-9 66.7% 66.7% 4-6

Deadball Rebounds 1

Brentwood Academy 37 • 25-7

| | | Total | 3-Ptr | | Rek | oun | ids į | | | | | | | |
|----|----------------------|--------|--------|--------|-----|-----|-------|----|----|---|----|-----|-----|-----|
| ## | Player | FG-FGA | FG-FGA | FT-FTA | Off | Def | Tot | PF | TP | Α | TO | Blk | Stl | Min |
| 23 | Reynolds, Cory f | 0-3 | 0-1 | 0-0 | 2 | 3 | 5 | 2 | 0 | Ο | 1 | 0 | 0 | 10 |
| 32 | Curtis, Devyn f | 1-1 | 0-0 | 0-1 | 1 | 0 | 1 | 2 | 2 | 0 | 0 | 0 | 1 | 9 |
| 05 | Fitzgerald, Marcus g | 5-7 | 2-3 | 1-4 | 0 | 2 | 2 | 1 | 13 | 1 | 0 | 0 | 0 | 16 |
| 20 | Wass, Adam g | 2-2 | 1-1 | 0-0 | 0 | 0 | 0 | 2 | 5 | 0 | 1 | 0 | 0 | 6 |
| 34 | Brady, Randy g | 2-5 | 2-2 | 4-4 | 0 | 3 | 3 | 1 | 10 | 0 | 2 | 0 | 0 | 16 |
| 12 | McNair, Trent | 0-0 | 0-0 | 2-2 | 0 | 0 | 0 | 0 | 2 | 0 | 0 | 0 | 2 | 2 |
| 24 | Holmes, Clay | 1-3 | 1-3 | 0-2 | 0 | 0 | 0 | 1 | 3 | 1 | 1 | 0 | 0 | 12 |
| 44 | Sutton, Eli | 1-1 | 0-0 | 0-0 | 1 | 1 | 2 | 1 | 2 | 0 | 0 | 1 | 1 | 6 |
| | Team | | | | 1 | 1 | 2 | | | | | | | |
| | Totals | 12-22 | 6-10 | 7-13 | 5 | 10 | 15 | 10 | 37 | 2 | 5 | 1 | 4 | - |

 Deadball Rebounds 3

Officials:

Technical fouls: Briarcrest-Harrington, Tyler. Brentwood Academy-Holmes,

Clay.

Attendance:

Omari Thomas - Briarcrest; Marcus Fitzgerald - BA; Kennedy Chandler(MVP) - Briarcrest; Marcellus Brigham - Briarcrest; Randy Brady - BA; Lewis McDaniel - Ensworth

| Score by periods | 1st | 2nd | 3rd | 4th | Total |
|-------------------|-----|-----|-----|-----|-------|
| Briarcrest | 15 | 15 | 0 | 0 | 30 |
| Brentwood Academy | 16 | 21 | 0 | 0 | 37 |

In Off 2nd Fast Points Paint T/O Chance Break Bench **BRCRES** 8 8 4 0 6 BA 10 10 6 0 7

Official Basketball Box Score -- Thru 3rd Period Briarcrest vs Brentwood Academy 03/02/19 2:00 PM at Lipscomb Univ., Allen Arena

Briarcrest 44 • 29-2

| | | Total 3-Ptr Rebounds | | | | | | | | | | | | |
|----|------------------------|----------------------|--------|--------|-----|-----|-----|----|----|---|----|-----|-----|-----|
| ## | Player | FG-FGA | FG-FGA | FT-FTA | Off | Def | Tot | PF | TP | Α | TO | Blk | Stl | Min |
| 00 | Thomas, Omari f | 3-6 | 0-0 | 4-4 | 2 | 3 | 5 | 3 | 10 | 1 | 2 | 1 | 0 | 15 |
| 01 | Chandler, Kennedy g | 5-8 | 2-3 | 3-3 | 1 | 3 | 4 | 3 | 15 | 1 | 5 | 0 | 1 | 21 |
| 02 | Malone, Jr., Michael g | 1-1 | 0-0 | 1-2 | 0 | 1 | 1 | 2 | 3 | 1 | 1 | 0 | 2 | 18 |
| 03 | Harrington, Tyler g | 1-2 | 1-2 | 1-2 | 0 | 0 | 0 | 2 | 4 | 1 | 0 | 0 | 0 | 13 |
| 04 | Brigham, Marcellus g | 4-8 | 1-2 | 1-2 | 0 | 1 | 1 | 2 | 10 | 2 | 0 | 2 | 0 | 18 |
| 05 | Neely, Reggie | 0-0 | 0-0 | 0-0 | 0 | 1 | 1 | 2 | 0 | 0 | 0 | 0 | 0 | 7 |
| 11 | Yates, Cleveland | 0-0 | 0-0 | 0-0 | 0 | 0 | 0 | 1 | 0 | 0 | 1 | 0 | 0 | 4 |
| 13 | Newsom, Rodney | 1-3 | 0-0 | 0-2 | 1 | 2 | 3 | 0 | 2 | 0 | 0 | 0 | 0 | 7 |
| 21 | Hunt, Richard | 0-0 | 0-0 | 0-0 | 0 | 0 | 0 | 0 | 0 | 0 | 0 | 0 | 0 | 1 |
| 35 | Davis, Wayne | 0-1 | 0-0 | 0-0 | 1 | 2 | 3 | 0 | 0 | 3 | 1 | 0 | 0 | 12 |
| | Team | | | | 1 | 0 | 1 | | | | | | | |
| | Totals | 15-29 | 4-7 | 10-15 | 6 | 13 | 19 | 15 | 44 | 9 | 10 | 3 | 3 | _ |
| | | | | | | | | | - | | | | | |

| 1st - FG %: | 6-9 | 66.7% | 2nd: | 4-12 | 33.3% | 3rd: | 5-8 | 62.5% | Game: | 15-29 | 51.7% |
|-------------|-----|--------|------|------|-------|------|-----|-------|-------|-------|-------|
| 3FG %: | 1-1 | 100.0% | | 3-6 | 50.0% | | 0-0 | 0.0% | | 4-7 | 57.1% |
| FT %: | 2-3 | 66.7% | | 4-6 | 66.7% | | 4-6 | 66.7% | | 10-15 | 66.7% |

Deadball Rebounds 3

Brentwood Academy 45 • 25-7

| | | Total | 3-Ptr | | Rebounds | | | | | | | | | |
|----|----------------------|--------|--------|--------|----------|-----|-----|----|----|---|----|-----|-----|-----|
| ## | Player | FG-FGA | FG-FGA | FT-FTA | Off | Def | Tot | PF | TP | Α | TO | Blk | Stl | Min |
| 23 | Reynolds, Cory f | 0-4 | 0-1 | 0-0 | 2 | 3 | 5 | 2 | 0 | 0 | 1 | 0 | 0 | 17 |
| 32 | Curtis, Devyn f | 1-2 | 0-0 | 0-1 | 3 | 0 | 3 | 3 | 2 | 0 | 1 | 1 | 1 | 15 |
| 05 | Fitzgerald, Marcus g | 6-10 | 2-5 | 1-4 | 0 | 2 | 2 | 1 | 15 | 1 | 0 | 0 | 1 | 23 |
| 20 | Wass, Adam g | 3-3 | 1-1 | 0-0 | 0 | 0 | 0 | 3 | 7 | 0 | 1 | 0 | 0 | 12 |
| 34 | Brady, Randy g | 4-11 | 2-3 | 4-4 | 0 | 3 | 3 | 3 | 14 | 1 | 2 | 0 | 0 | 21 |
| 12 | McNair, Trent | 0-0 | 0-0 | 2-2 | 0 | 0 | 0 | 0 | 2 | 0 | 0 | 0 | 2 | 2 |
| 24 | Holmes, Clay | 1-3 | 1-3 | 0-2 | 1 | 0 | 1 | 1 | 3 | 1 | 2 | 0 | 0 | 17 |
| 44 | Sutton, Eli | 1-2 | 0-0 | 0-0 | 1 | 1 | 2 | 2 | 2 | 0 | 0 | 1 | 1 | 9 |
| | Team | | | | 2 | 1 | 3 | | | | | | | |
| | Totals | 16-35 | 6-13 | 7-13 | 9 | 10 | 19 | 15 | 45 | 3 | 7 | 2 | 5 | - |

| 1st - FG %: | 6-14 | 42.9% | 2nd: | 6-8 | 75.0% | 3rd: | 4-13 | 30.8% | Game: | 16-35 | 45.7% |
|-------------|------|-------|------|------|-------|------|------|-------|-------|-------|-------|
| 3FG %: | 4-7 | 57.1% | | 2-3 | 66.7% | | 0-3 | 0.0% | | 6-13 | 46.2% |
| FT %: | 0-0 | 0.0% | | 7-13 | 53.8% | | 0-0 | 0.0% | | 7-13 | 53.8% |

Deadball Rebounds 3

Officials:

Technical fouls: Briarcrest-Harrington, Tyler. Brentwood Academy-Holmes,

Clay.

Attendance

Omari Thomas - Briarcrest; Marcus Fitzgerald - BA; Kennedy Chandler(MVP) - Briarcrest; Marcellus Brigham - Briarcrest; Randy Brady - BA; Lewis McDaniel - Ensworth

| Score by periods | 1st | 2nd | 3rd | 4th | Total |
|-------------------|-----|-----|-----|-----|-------|
| Briarcrest | 15 | 15 | 14 | 0 | 44 |
| Brentwood Academy | 16 | 21 | 8 | 0 | 45 |

| | In | Off | 2nd | Fast | |
|--------|-------|-----|--------|-------|-------|
| Points | Paint | T/O | Chance | Break | Bench |
| BRCRES | 18 | 9 | 10 | 4 | 2 |
| BA | 14 | 10 | 6 | 0 | 7 |

2018 Division II Class AA State Boys' Basketball Tournament



March 1 - March 3, 2018 · Lipscomb University - Allen Arena



Official Basketball Box Score -- Game Totals -- Final Statistics MUS vs BA 20180302 2:45 pm at Lipscomb Univ. Allen Arena

MUS 27 • 16-11

| | | | Total | | | | | | | | | | | | |
|----|------------------------------------|-----------------------|------------------------|-------------------------|------------------------|-------|-------------------|-----|----------------------|-------|------------------|----|-------------------------|-----|--------------------------|
| ## | Player | | FG-FGA | FG-FGA | FT-FTA | Off I | Def | Tot | PF | TP | Α | TO | Blk | Stl | Min |
| 12 | Shy, Sellers | f | 2-7 | 0-1 | 0-0 | 1 | 1 | 2 | 2 | 4 | 0 | 4 | 0 | 0 | 21 |
| 23 | McBride, John | f | 3-11 | 2-7 | 0-0 | 0 | 9 | 9 | 3 | 8 | 2 | 4 | 0 | 2 | 31 |
| 01 | Tannenbaum, Josh | g | 0-0 | 0-0 | 0-0 | 0 | 1 | 1 | 2 | 0 | 0 | 4 | 0 | 0 | 9 |
| 03 | Scott, Dekari | g | 2-8 | 2-7 | 2-2 | 2 | 3 | 5 | 3 | 8 | 0 | 0 | 0 | 0 | 28 |
| 31 | Street, Zach | g | 2-5 | 1-2 | 0-0 | 1 | 2 | 3 | 2 | 5 | 2 | 2 | 0 | Ο | 31 |
| 04 | Warren, Tra | | 0-1 | 0-0 | 1-3 | 0 | 1 | 1 | 2 | 1 | 1 | 1 | 0 | 0 | 12 |
| 05 | Wunderlich, Phillip | | 0-0 | 0-0 | 0-0 | 0 | Ο | 0 | 0 | 0 | 0 | 0 | 0 | Ο | 5 |
| 10 | Mckay, Aedan | | 0-1 | 0-0 | 0-0 | 0 | 0 | 0 | 0 | 0 | 0 | 0 | 0 | 0 | 1 |
| 13 | Rogers, Matthew | | 0-0 | 0-0 | 0-0 | 0 | Ο | 0 | 0 | 0 | 0 | 0 | 0 | 0 | 1 |
| 15 | Hollimon, Jalen | | 0-1 | 0-1 | 1-2 | 2 | 1 | 3 | 4 | 1 | 0 | 2 | 1 | 1 | 17 |
| 33 | Miles, Sloan | | 0-0 | 0-0 | 0-0 | 0 | Ο | 0 | 0 | 0 | 0 | 1 | 0 | 0 | 4 |
| | Team | | | | | 1 | 0 | 1 | | | | | | | |
| | Totals | | 9-34 | 5-18 | 4-7 | 7 | 18 | 25 | 18 | 27 | 5 | 18 | 1 | 3 | 160 |
| | 3FG %: 3-5 60.0% FT %: 0-0 0.0% | nd: 1-5 0-2 2-3 | 20.0% 0.0% 66.7% | 3rd: 3-11 2-7 0-0 | 27.3% 28.6% 0.0% | 4th: | 0-8 0-4 2-4 | . (| 0.0% 0.0% 0.0% | Game: | 9-3 5-1 4- | 18 | 26.5% 27.8% 57.1% | | Deadball ebounds 1 |
| BA | 48 • 24-5 | | | | | | | | | | | | | | |

| | | | Total | 3-Ptr | Rebounds | | | | | | | | | | |
|----|---------------------|---|--------|--------|----------|-----|-----|-----|----|----|----|----|-----|-----|-----|
| ## | Player | | FG-FGA | FG-FGA | FT-FTA | Off | Def | Tot | PF | TP | Α | TO | Blk | Stl | Min |
| 05 | Lyons, Kamron | * | 1-4 | 1-4 | 0-0 | 0 | 1 | 1 | 3 | 3 | 0 | 0 | 0 | 0 | 14 |
| 10 | Garland, Darius | * | 4-11 | 0-4 | 4-4 | 1 | 10 | 11 | 1 | 12 | 4 | 4 | 1 | 2 | 30 |
| 15 | Archie, Michael | * | 1-2 | 0-0 | 0-0 | 0 | 0 | 0 | 2 | 2 | 1 | 1 | 0 | 1 | 23 |
| 22 | Johnson, Camron | * | 8-12 | 0-1 | 4-7 | 1 | 4 | 5 | 1 | 20 | 4 | 2 | 0 | 2 | 27 |
| 35 | Curtis, Devyn | * | 0-1 | 0-0 | 1-2 | 3 | 1 | 4 | 1 | 1 | 0 | 0 | 0 | 1 | 23 |
| 03 | Davis, Barnell (bj) | | 0-0 | 0-0 | 0-0 | 0 | 0 | 0 | 2 | 0 | 0 | 1 | 0 | 0 | 8 |
| 20 | Conklin, Will | | 1-1 | 0-0 | 0-0 | 0 | 0 | 0 | 0 | 2 | 0 | 0 | 0 | 0 | 2 |
| 23 | Reynolds, Cory | | 1-2 | 0-0 | 0-0 | 0 | 0 | 0 | 0 | 2 | 0 | 0 | 0 | 0 | 5 |
| 24 | Green, Sid | | 0-1 | 0-1 | 0-0 | 0 | 1 | 1 | 1 | 0 | 0 | 0 | 0 | 0 | 8 |
| 25 | Fitzgerald, Marcus | | 2-5 | 1-4 | 1-2 | 0 | 1 | 1 | 4 | 6 | 1 | 0 | 0 | 0 | 12 |
| 45 | Clifton, Nate | | 0-0 | 0-0 | 0-0 | 1 | 1 | 2 | 1 | 0 | 0 | 0 | 0 | 0 | 8 |
| | Team | | | | | 0 | 2 | 2 | | | | | | | |
| | Totals | | 18-39 | 2-14 | 10-15 | 6 | 21 | 27 | 16 | 48 | 10 | 8 | 1 | 6 | 160 |
| | | | - | - | | | | | | | | | | • | |

| 1st - FG %: | 4-9 | 44.4% | 2nd: | 7-14 | 50.0% | 3rd: | 4-10 | 40.0% | 4th: | 3-6 | 50.0% | Game: 18-39 | 46.2% | Deadball |
|-------------|-----|-------|------|------|-------|------|------|--------|------|-----|-------|-------------|-------|----------|
| 3FG %: | 1-3 | 33.3% | | 1-7 | 14.3% | | 0-4 | 0.0% | | 0-0 | 0.0% | 2-14 | 14.3% | Rebounds |
| FT %: | 0-0 | 0.0% | | 1-4 | 25.0% | | 2-2 | 100.0% | | 7-9 | 77.8% | 10-15 | 66.7% | 1 |

Officials:

Technical fouls: MUS-None. BA-None.

| Score by periods | 1st | 2nd | 3rd | 4th | Total |
|------------------|-----|-----|-----|-----|-------|
| MUS | 13 | 4 | 8 | 2 | 27 |
| BA | 9 | 16 | 10 | 13 | 48 |

MUS vs BA 20180302 2:45 pm at Lipscomb Univ. Allen Arena 1st PERIOD Play-by-Play (Page 1)

| J J J J J | - . | 6 | | VICITORS MUS |
|--|------------|-------|--------|--|
| HOME TEAM: BA | Time | Score | Margin | VISITORS: MUS |
| MISSED JUMPER by Johnson, Camron | 07:30 | | | REBOUND (DEF) by McBride, John |
| REBOUND (DEF) by Garland, Darius | 07:07 | | | MISSED 3 PTR by McBride, John |
| | 07:05 | | | FOUL by Shy, Sellers (P1T1) |
| MISSED 3 PTR by Garland, Darius | 06:47 | | | REBOUND (DEF) by Scott, Dekari |
| | 06:14 | 0-3 | V 3 | GOOD! 3 PTR by McBride, John |
| GOOD! LAYUP by Archie, Michael [PNT] | 06:00 | 2-3 | V 1 | |
| ASSIST by Garland, Darius | 06:00 | | | |
| | 05:39 | | | TURNOVR by Tannenbaum, Josh |
| STEAL by Garland, Darius | 05:38 | | | |
| GOOD! LAYUP by Johnson, Camron [PNT] | 05:32 | 4-3 | H 1 | |
| ASSIST by Garland, Darius | 05:32 | | | |
| | 04:54 | | | TURNOVR by Tannenbaum, Josh |
| STEAL by Archie, Michael | 04:53 | | | Total of the System in State of the State of |
| MISSED LAYUP by Archie, Michael | 04:50 | | | REBOUND (DEF) by McBride, John |
| WITSOLD LATTON by Allerine, Wileriaen | 04:43 | 4-5 | V 1 | GOOD! JUMPER by Street, Zach |
| GOOD! 3 PTR by Lyons, Kamron | 04:43 | 7-5 | H 2 | GOOD: JOINI ER by Street, Zach |
| ASSIST by Johnson, Camron | 04:32 | 7-3 | 112 | |
| | | | | |
| FOUL by Lyons, Kamron (P1T1) | 04:10 | | | CHD IN THE |
| SUB IN: Davis, Barnell (bj) | 04:10 | | | SUB IN: Hollimon, Jalen |
| SUB IN: Reynolds, Cory | 04:10 | | | SUB OUT: Tannenbaum, Josh |
| SUB OUT: Archie, Michael | 04:10 | | | |
| SUB OUT: Johnson, Camron | 04:10 | | | |
| REBOUND (DEF) by (TEAM) | 04:05 | | | MISSED 3 PTR by McBride, John |
| FOUL by Davis, Barnell (bj) (P1T2) | 04:04 | | | |
| TURNOVR by Davis, Barnell (bj) | 04:04 | | | |
| FOUL by Curtis, Devyn (P1T3) | 03:53 | | | |
| REBOUND (DEF) by Garland, Darius | 03:53 | | | MISSED JUMPER by McBride, John |
| MISSED 3 PTR by Garland, Darius | 03:51 | | | REBOUND (DEF) by Scott, Dekari |
| REBOUND (DEF) by Lyons, Kamron | 03:27 | | | MISSED LAYUP by Shy, Sellers |
| TURNOVR by Garland, Darius | 03:23 | | | |
| SUB IN: Clifton, Nate | 03:21 | | | |
| SUB OUT: Curtis, Devyn | 03:21 | | | |
| | 02:58 | 7-8 | V 1 | GOOD! 3 PTR by Street, Zach |
| | 02:52 | | | ASSIST by McBride, John |
| MISSED LAYUP by Reynolds, Cory | 02:35 | | | REBOUND (DEF) by McBride, John |
| FOUL by Clifton, Nate (P1T4) | 02:34 | | | |
| SUB IN : Green, Sid | 02:34 | | | |
| SUB IN : Johnson, Camron | 02:34 | | | |
| SUB OUT: Lyons, Kamron | 02:34 | | | |
| SUB OUT: Reynolds, Cory | 02:34 | | | |
| SSE SST. Regilolas, SSTy | 02:05 | | | TURNOVR by Shy, Sellers |
| | 01:50 | | | FOUL by Hollimon, Jalen (P1T2) |
| TURNOVR by Johnson, Camron | 01:42 | | | TOOL by Hollimon, Salem (1 112) |
| TORNOVIC by Johnson, Camilon | 01:42 | | | STEAL by Hollimon, Jalen |
| REBOUND (DEF) by Garland, Darius | | | | MISSED JUMPER by Shy, Sellers |
| | 01:21 | 0.0 | H 1 | WISSED JUMPER by SITY, SellerS |
| GOOD! LAYUP by Johnson, Camron [FB/PNT | 01:14 | 9-8 | пі | |
| ASSIST by Garland, Darius | 01:14 | 0.10 | 1/1 | COORT AVUID by Clay Callage [DAIT] |
| | 00:48 | 9-10 | V 1 | GOOD! LAYUP by Shy, Sellers [PNT] |
| TUDNOVD by Corlond Darius | 00:48 | | | ASSIST by Street, Zach |
| TURNOVR by Garland, Darius | 00:06 | | | OUD III. III. |
| SUB IN : Conklin, Will | 00:06 | | | SUB IN: Warren, Tra |
| SUB IN: Lyons, Kamron | 00:06 | | | SUB OUT: Shy, Sellers |
| SUB OUT: Davis, Barnell (bj) | 00:06 | | | |
| SUB OUT: Garland, Darius | 00:06 | | | |
| | 00:02 | 9-13 | V 4 | GOOD! 3 PTR by McBride, John |
| | 00:02 | | | ASSIST by Street, Zach |

MUS 13, BA 9

| | In | Off | 2nd | Fast | | |
|-----------------|-------|-----|--------|-------|-------|-------------------------|
| 1st period-only | Paint | T/O | Chance | Break | Bench | |
| MUS | 2 | 6 | 0 | 0 | 0 | Score tied - 0 times. |
| BA | 6 | 2 | 0 | 2 | 0 | Lead changed - 6 times. |

MUS vs BA 20180302 2:45 pm at Lipscomb Univ. Allen Arena 2nd PERI OD Play-by-Play (Page 1)

| HOME TEAM: BA | Time | Score | Margin | VISITORS: MUS |
|---|--------|-------|--------|-----------------------------------|
| SUB IN: Conklin, Will | 08:00 | | | SUB IN: Warren, Tra |
| SUB IN: Green, Sid | 08:00 | | | SUB IN: Hollimon, Jalen |
| SUB OUT: Archie, Michael | 08:00 | | | SUB OUT: Tannenbaum, Josh |
| SUB OUT: Garland, Darius | 08:00 | | | SUB OUT: Shy, Sellers |
| | 07:47 | | | TURNOVR by McBride, John |
| MISSED JUMPER by Johnson, Camron | 07:20 | | | , |
| REBOUND (OFF) by Curtis, Devyn | 07:20 | | | |
| GOOD! FT SHOT by Curtis, Devyn | 07:15 | 10-13 | V 3 | FOUL by Hollimon, Jalen (P2T3) |
| MISSED FT SHOT by Curtis, Devyn | 07:15 | | | |
| SUB IN : Archie, Michael | 07:15 | | | SUB IN: Shy, Sellers |
| SUB IN: Garland, Darius | 07:15 | | | SUB IN: Wunderlich, Phillip |
| SUB OUT: Conklin, Will | 07:15 | | | SUB OUT: Scott, Dekari |
| SUB OUT: Green, Sid | 07:15 | | | SUB OUT: Hollimon, Jalen |
| 30B 001. Green, 3id | 07:13 | | | REBOUND (OFF) by Shy, Sellers |
| FOUL by Lyons, Kamron (P2T5) | 07:14 | | | REBOOND (OIT) by Sity, Sellers |
| | 07:12 | | | MISSED JUMPER by McBride, John |
| REBOUND (DEF) by Green, Sid | | | | |
| CUR IN FILL II M | 06:58 | | | FOUL by Warren, Tra (P1T4) |
| SUB IN: Fitzgerald, Marcus | 06:58 | | | |
| SUB OUT: Lyons, Kamron | 06:58 | | | DEDOLIND (DEE) L. C. LL D. L. L |
| MISSED 3 PTR by Garland, Darius | 06:49 | | | REBOUND (DEF) by Scott, Dekari |
| REBOUND (DEF) by Garland, Darius | 06:39 | | | MISSED JUMPER by Street, Zach |
| | 06:24 | | | FOUL by Warren, Tra (P2T5) |
| GOOD! 3 PTR by Fitzgerald, Marcus | 06:19 | 13-13 | T 1 | |
| ASSIST by Johnson, Camron | 06:19 | | | |
| | 06:01 | 13-15 | V 2 | GOOD! LAYUP by Shy, Sellers [PNT] |
| | 06:01 | | | ASSIST by McBride, John |
| MISSED 3 PTR by Fitzgerald, Marcus | 05:40 | | | REBOUND (DEF) by McBride, John |
| | 05:22 | | | TIMEOUT 30sec |
| | 05:22 | | | SUB IN : Scott, Dekari |
| | 05:04 | | | TURNOVR by McBride, John |
| STEAL by Garland, Darius | 05:03 | | | |
| TURNOVR by Garland, Darius | 05:02 | | | |
| | 04:50 | | | TURNOVR by Shy, Sellers |
| MISSED 3 PTR by Johnson, Camron | 04:38 | | | |
| REBOUND (OFF) by Garland, Darius | 04:38 | | | |
| GOOD! LAYUP by Garland, Darius [PNT] | 04:32 | 15-15 | T 2 | |
| FOUL by Johnson, Camron (P1T6) | 04:25 | | | |
| , | 04:25 | | | SUB IN: Miles, Sloan |
| | 04:25 | | | SUB OUT: Shy, Sellers |
| REBOUND (DEF) by (TEAM) | 04:16 | | | MISSED 3 PTR by McBride, John |
| GOOD! LAYUP by Fitzgerald, Marcus [PNT] | 03:58 | 17-15 | H 2 | micold of the by mobile of some |
| ASSIST by Archie, Michael | 03:58 | 17 10 | 112 | |
| 7.33131 by Artific, Michael | 03:39 | | | TURNOVR by Street, Zach |
| | 03:37 | | | SUB OUT: Wunderlich, Phillip |
| MISSED 3 PTR by Fitzgerald, Marcus | 03: 19 | | | 305 Cot. Wallacilloti, Fillilip |
| REBOUND (OFF) by Johnson, Camron | | | | |
| MISSED FT SHOT by Johnson, Camron | 03:19 | | | FOUL by McBride, John (P1T6) |
| | 03:16 | | | TOOL BY MICBINE, JUHIT (PTTO) |
| REBOUND (OFF) by (DEADBALL) | 03:16 | | | DEDOLIND (DEE) by Madrida Jahr |
| MISSED FT SHOT by Johnson, Camron | 03:16 | | | REBOUND (DEF) by McBride, John |
| FOUL by Archie, Michael (P1T7) | 03:06 | | | MISSED FT SHOT by Warren, Tra |
| REBOUND (DEF) by Johnson, Camron | 03:06 | | | |
| TURNOVR by Johnson, Camron | 02:44 | | | CTEAL L. M. D. L. L. |
| | 02:42 | | | STEAL by McBride, John |
| | 02:30 | | | TURNOVR by Miles, Sloan |
| | 02:30 | | | SUB IN: Hollimon, Jalen |
| | 02:30 | | | SUB OUT: Warren, Tra |
| MISSED 3 PTR by Fitzgerald, Marcus | 02:20 | | | |
| REBOUND (OFF) by Curtis, Devyn | 02:20 | | | |
| GOOD! JUMPER by Johnson, Camron [PNT] | 02:13 | 19-15 | H 4 | |
| | 01:43 | | | TURNOVR by McBride, John |
| | | | | |

MUS vs BA 20180302 2:45 pm at Lipscomb Univ. Allen Arena 2nd PERI OD Play-by-Play (Page 2)

| HOME TEAM: BA | Time | Score | Margin | VISITORS: MUS |
|--|-------|-------|--------|---------------------------------|
| STEAL by Johnson, Camron | 01:41 | | | |
| GOOD! LAYUP by Johnson, Camron [FB/PNT | 01:40 | 21-15 | H 6 | |
| | 01:38 | | | TIMEOUT 30sec |
| SUB IN: Clifton, Nate | 01:38 | | | SUB IN: Shy, Sellers |
| SUB OUT: Curtis, Devyn | 01:38 | | | SUB OUT: Miles, Sloan |
| | 01:07 | | | FOUL by Hollimon, Jalen (P3T7) |
| | 01:07 | | | TURNOVR by Hollimon, Jalen |
| GOOD! JUMPER by Johnson, Camron [PNT] | 00:58 | 23-15 | H 8 | |
| REBOUND (DEF) by Garland, Darius | 00:49 | | | MISSED 3 PTR by Hollimon, Jalen |
| GOOD! LAYUP by Johnson, Camron [PNT] | 00:41 | 25-15 | H 10 | |
| FOUL by Fitzgerald, Marcus (P1T8) | 00:26 | 25-16 | H 9 | GOOD! FT SHOT by Scott, Dekari |
| | 00:26 | 25-17 | H 8 | GOOD! FT SHOT by Scott, Dekari |
| SUB IN: Lyons, Kamron | 00:26 | | | SUB IN: Tannenbaum, Josh |
| SUB OUT: Fitzgerald, Marcus | 00:26 | | | SUB OUT: Hollimon, Jalen |
| MISSED 3 PTR by Garland, Darius | 00:01 | | | |
| REBOUND (OFF) by Clifton, Nate | 00:01 | | | |
| | | | | |

BA 25, MUS 17

| | In | Off | 2nd | Fast | | |
|-----------------|-------|-----|--------|-------|-------|------------------------|
| 2nd period-only | Paint | T/O | Chance | Break | Bench | |
| MUS | 2 | 0 | 0 | 0 | 0 | Score tied - 2 times. |
| BA | 12 | 9 | 5 | 2 | 5 | Lead changed - 1 time. |

MUS vs BA 20180302 2:45 pm at Lipscomb Univ. Allen Arena 3rd PERIOD Play-by-Play (Page 1)

| HOME TEAM: BA | Time | Score | Margin | VISITORS: MUS |
|---|--------|-------|--------|-----------------------------------|
| MISSED 3 PTR by Lyons, Kamron | 07:35 | | 3 | REBOUND (DEF) by Street, Zach |
| BLOCK by Garland, Darius | 06:55 | | | MISSED LAYUP by Shy, Sellers |
| REBOUND (DEF) by Johnson, Camron | 06:52 | | | |
| MISSED 3 PTR by Lyons, Kamron | 06:47 | | | REBOUND (DEF) by Tannenbaum, Josh |
| | 06:29 | | | TIMEOUT TEAM |
| | 06:17 | | | TURNOVR by Tannenbaum, Josh |
| MISSED 3 PTR by Lyons, Kamron | 06:06 | | | REBOUND (DEF) by Shy, Sellers |
| ee 22 e 25 25ee,a e | 05:56 | 25-20 | H 5 | GOOD! 3 PTR by Scott, Dekari |
| | 05:46 | | 0 | FOUL by Scott, Dekari (P1T1) |
| | 05:37 | | | FOUL by Tannenbaum, Josh (P1T2) |
| GOOD! LAYUP by Garland, Darius [PNT] | 05:35 | 27-20 | H 7 | TOOL by Tarmeribaam, 30311 (TTT2) |
| ASSIST by Johnson, Camron | 05:35 | 27-20 | 11 / | |
| 703131 by 301113011, Carrillott | 05: 18 | | | TURNOVR by Shy, Sellers |
| SUB IN: Green, Sid | 05:18 | | | TORNOVIC by Sity, Schers |
| | 05:18 | | | |
| SUB IN: Davis, Barnell (bj) | 05:18 | | | |
| SUB OUT: Lyons, Kamron | | | | |
| SUB OUT: Archie, Michael | 05:18 | | | FOUL by Tannanhaum, Josh (D2T2) |
| | 05:08 | | | FOUL by Tannenbaum, Josh (P2T3) |
| | 05:08 | | | SUB IN: Warren, Tra |
| MICCED HIMDED I I I I | 05:08 | | | SUB OUT: Tannenbaum, Josh |
| MISSED JUMPER by Johnson, Camron | 04:56 | | | REBOUND (DEF) by Warren, Tra |
| FOUL by Garland, Darius (P1T1) | 04:55 | 07.00 | 11.4 | |
| | 04:42 | 27-23 | H 4 | GOOD! 3 PTR by Scott, Dekari |
| | 04:42 | | | ASSIST by Warren, Tra |
| | 04:30 | | | FOUL by Scott, Dekari (P2T4) |
| GOOD! FT SHOT by Johnson, Camron | 04:18 | 28-23 | H 5 | FOUL by McBride, John (P2T5) |
| GOOD! FT SHOT by Johnson, Camron | 04:18 | 29-23 | H 6 | |
| SUB IN: Clifton, Nate | 04:18 | | | SUB IN: Hollimon, Jalen |
| SUB OUT: Curtis, Devyn | 04:18 | | | SUB OUT: Shy, Sellers |
| REBOUND (DEF) by Garland, Darius | 04:09 | | | MISSED 3 PTR by McBride, John |
| MISSED LAYUP by Garland, Darius | 04:00 | | | REBOUND (DEF) by McBride, John |
| REBOUND (DEF) by Garland, Darius | 03:43 | | | MISSED LAYUP by Warren, Tra |
| GOOD! LAYUP by Garland, Darius [FB/PNT] | 03:37 | 31-23 | H 8 | |
| REBOUND (DEF) by Garland, Darius | 03:29 | | | MISSED 3 PTR by Scott, Dekari |
| • | 03:17 | | | FOUL by Scott, Dekari (P3T6) |
| GOOD! JUMPER by Johnson, Camron [PNT] | 03:15 | 33-23 | H 10 | . , |
| ASSIST by Garland, Darius | 03:15 | | | |
| FOUL by Davis, Barnell (bj) (P2T2) | 02:46 | | | |
| SUB IN : Archie, Michael | 02:46 | | | |
| SUB OUT: Davis, Barnell (bj) | 02:46 | | | |
| | 02:38 | 33-25 | H 8 | GOOD! JUMPER by McBride, John |
| MISSED 3 PTR by Green, Sid | 02:20 | | | REBOUND (DEF) by Street, Zach |
| | 02:07 | | | MISSED 3 PTR by Scott, Dekari |
| | 02:07 | | | REBOUND (OFF) by Hollimon, Jalen |
| FOUL by Green, Sid (P1T3) | 02:06 | | | Janua (J) by Hollin Holly Julion |
| SUB IN: Curtis, Devyn | 02:06 | | | |
| SUB IN: Reynolds, Cory | 02:06 | | | |
| SUB IN: Fitzgerald, Marcus | 02:06 | | | |
| | 02:06 | | | |
| SUB OUT: Johnson Comron | | | | |
| SUB OUT: Johnson, Camron | 02:06 | | | |
| SUB OUT: Clifton, Nate | 02:06 | | | |
| FOUL by Fitzgerald, Marcus (P2T4) | 02:02 | | | |
| FOUL by Fitzgerald, Marcus (P3T5) | 01:39 | | | MICCED HIMDED by Madrida I-I |
| REBOUND (DEF) by Curtis, Devyn | 01:33 | 25 25 | 11.40 | MISSED JUMPER by McBride, John |
| GOOD! LAYUP by Reynolds, Cory [PNT] | 01:06 | 35-25 | H 10 | |
| ASSIST by Fitzgerald, Marcus | 01:06 | | | TUDNOVDI |
| | 00:28 | | | TURNOVR by Warren, Tra |
| TURNOVR by Garland, Darius | 00:25 | | | |
| | 00:13 | | | MISSED 3 PTR by Street, Zach |
| | 00:13 | | | REBOUND (OFF) by (TEAM) |
| | | | | |

MUS vs BA 20180302 2:45 pm at Lipscomb Univ. Allen Arena 3rd PERIOD Play-by-Play (Page 2)

| HOME TEAM: BA | Time Score | Margin VISITORS: MUS |
|----------------------------------|------------|-------------------------------|
| SUB IN: Johnson, Camron | 00:08 | |
| SUB OUT: Reynolds, Cory | 00:08 | |
| REBOUND (DEF) by Johnson, Camron | 00:02 | MISSED 3 PTR by Scott, Dekari |

BA 35, MUS 25

| | In | Off | 2nd | Fast | | |
|-----------------|-------|-----|--------|-------|-------|-------------------------|
| 3rd period-only | Paint | T/O | Chance | Break | Bench | |
| MUS | 0 | 0 | 0 | 0 | 0 | Score tied - 0 times. |
| BA | 8 | 0 | 0 | 2 | 2 | Lead changed - 0 times. |

MUS vs BA 20180302 2:45 pm at Lipscomb Univ. Allen Arena 4th PERIOD Play-by-Play (Page 1)

| SUB IN H. Hellmont, Jalen | HOME TEAM: BA | Time | Score | Margin | VISITORS: MUS |
|--|---------------------------------------|-------|--------|----------|--|
| SUB OUT. Symme, Karmon Common C | | | 3001 E | mar giri | |
| TURNOVR by Archie, Michael 07:35 STEAL by Johnson, Camron 07:10 STEAL by Johnson, Camron 17:10 STEAL by Johnson, Camron 17: | | | | | |
| STEAL by Johnson, Camron | | | | | 302 COT. Talmenbaam, 30311 |
| STEAL by Johnson, Camron | | | | | STEAL by McBride. John |
| MISSED FT SHOT by Johnson, Camron 07:10 | STEAL by Johnson, Camron | | | | |
| COOD Fr. SHOT by Garland, Darlus Coop | | | | | |
| OFF ON | wheels it ener by somison, earnion | | | | |
| COODI FT SHOT by Garland, Darlus | | | | | |
| GOODI FT SHOT by Garland, Darius 07:07 36-25 H 112 COODI FT SHOT by Garland, Darius 07:07 37-25 H 12 COODI FT SHOT by Garland, Darius 06:58 SUB N. Lyner, Samon 06:58 Cooping FT SHOT by Garland, Darius 06:59 Cooping FT SHOT by Garland, Darius 02:38 Cooping FT SHOT by Garland, Darius 02:39 Cooping FT SHOT by Garland, Darius 02:31 Cooping FT SHOT by Garland, Darius 02:32 Cooping FT SHOT by Garland, Darius 02:33 Cooping FT SHOT by Garland, Darius 02:34 Cooping FT SHOT by Garland, Darius 02:35 Cooping FT SHOT by Garland, Darius 02:34 Cooping FT SHOT by Garland, Darius 02:35 Cooping FT SHOT by Garland, Darius 02:36 Cooping FT SHOT by Garland, Darius 02:37 Cooping FT SHOT by Garland, Darius 02:38 Cooping FT SHOT by Garland, Darius 02:39 Cooping FT SHOT by Garland, Darius 02:30 Cooping FT SHOT by Johnson, Camron 02:30 Cooping FT SHOT by Johnson, Camron 02:30 Cooping FT SHOT by Johnson, Camron | | | | | |
| GOODI FT SHOT by Garland, Darius POUL by Fitzgerald, Marcus (P4T6) 66:58 SUB IN Lyons, Kamron O6:58 SUB IN Lyons, Kamron O6:58 SUB IN Lyons, Kamron O6:58 O6:53 O6:54 O6:55 O6 | GOOD! FT SHOT by Garland, Darius | | 36-25 | H 11 | ., ., ., ., |
| FOUL by Fitzgerald, Marcus (P4T6) | | | | | |
| SUB NU L Lyons, Karmon | | | | | |
| SUB OUT. Fitzgerald, Marcus | 3 3 | | | | |
| One | | | | | |
| FOUL by Archie, Michael (P2T7) 06:53 06:53 06:53 06:53 37-26 GODI LAYUP by Johnson, Camron [PNT] 06:40 39-26 GODI LAYUP by Johnson, Camron [PNT] 06:40 39-26 GODI LAYUP by Johnson, Camron [PNT] 05:40 39-26 H 111 GOODI FT SHOT by Hollimon, Jalen TIMEOUT TEAM TURNOVR by Hollimon, Jalen TIMEOUT TEAM TURNOVR by Hollimon, Jalen TURNOVR by Hollimon, Jalen TURNOVR by Hollimon, Jalen TURNOVR by Hollimon, Jalen BLOCK by Hollimon, Jalen TURNOVR by Hollimon, Jalen TURNOVR by Hollimon, Jalen BLOCK by Hollimon, Jalen REBOUND (DEF) by McBride, John TURNOVR by Street, Zach TURNOVR by Street, Zach H 15 ASSIST by Johnson, Camron 33:48 ASSIST by Johnson, Camron 33:48 ASSIST by Johnson, Camron 33:49 ASSIST by Johnson, Camron 33:49 ASSIST by Johnson, Camron 33:49 ASSIST by Johnson, Camron 33:40 ASSIST by Johnson, Camron 33:41 ASSIST by Johnson, Camron 33:41 BURNOVR by Street, Zach MISSED AYER by Shy, Sellers REBOUND (DEF) by McBride, John 33:11 BURNOVR by Street, Zach MISSED LAYUP by McBride, John 33:11 BURNOVR by Street, Zach MISSED AYER by Shy, Sellers ASSIST by Johnson, Camron 30:31 BURNOVR by Sellers ASSIST by Johnson, Camron 30:42 ASSIST by Johnson, Camron 40:253 ASSIST by Johnson, Camron 40:243 ASSIST by Johnson, Camron 40:243 ASSIST by Sellers ASSIST by Sellers | | 06:53 | | | MISSED LAYUP by Shy, Sellers |
| FOUL by Archie, Michael (P2T7) 06:53 06:53 06:53 06:53 37-26 GODI LAYUP by Johnson, Camron [PNT] 06:40 39-26 GODI LAYUP by Johnson, Camron [PNT] 06:40 39-26 GODI LAYUP by Johnson, Camron [PNT] 05:40 39-26 H 111 GOODI FT SHOT by Hollimon, Jalen TIMEOUT TEAM TURNOVR by Hollimon, Jalen TIMEOUT TEAM TURNOVR by Hollimon, Jalen TURNOVR by Hollimon, Jalen TURNOVR by Hollimon, Jalen TURNOVR by Hollimon, Jalen BLOCK by Hollimon, Jalen TURNOVR by Hollimon, Jalen TURNOVR by Hollimon, Jalen BLOCK by Hollimon, Jalen REBOUND (DEF) by McBride, John TURNOVR by Street, Zach TURNOVR by Street, Zach H 15 ASSIST by Johnson, Camron 33:48 ASSIST by Johnson, Camron 33:48 ASSIST by Johnson, Camron 33:49 ASSIST by Johnson, Camron 33:49 ASSIST by Johnson, Camron 33:49 ASSIST by Johnson, Camron 33:40 ASSIST by Johnson, Camron 33:41 ASSIST by Johnson, Camron 33:41 BURNOVR by Street, Zach MISSED AYER by Shy, Sellers REBOUND (DEF) by McBride, John 33:11 BURNOVR by Street, Zach MISSED LAYUP by McBride, John 33:11 BURNOVR by Street, Zach MISSED AYER by Shy, Sellers ASSIST by Johnson, Camron 30:31 BURNOVR by Sellers ASSIST by Johnson, Camron 30:42 ASSIST by Johnson, Camron 40:253 ASSIST by Johnson, Camron 40:243 ASSIST by Johnson, Camron 40:243 ASSIST by Sellers ASSIST by Sellers | | 06:53 | | | |
| Oc.520 Control Contr | FOUL by Archie, Michael (P2T7) | 06:53 | | | |
| GOOD! LAYUP by Johnson, Camron [PNT] | | 06:53 | | | REBOUND (OFF) by (DEADBALL) |
| 05:05 | | 06:53 | 37-26 | H 11 | GOOD! FT SHOT by Hollimon, Jalen |
| STEAL by Curtis, Devyn | GOOD! LAYUP by Johnson, Camron [PNT] | 05:40 | 39-26 | H 13 | |
| STEAL by Curlis, Devyn 04:47 MISSED JUMPER by Garland, Darlus 04:39 REBOUND (OFF) by Curtis, Devyn 04:37 MISSED LAYUP by Carland, Darius 03:48 ASSIST by Johnson, Camron 03:48 REBOUND (DEF) by Garland, Darius 03:31 MISSED LAYUP by Garland, Darius 03:13 MISSED LAYUP by Garland, Darius 03:11 O2:53 MISSED S PTR by Shy, Sellers FOUL by Lyons, Kamron (P3T8) 02:53 MISSED S PTR by Shy, Sellers FOUL by Lyons, Kamron (P3T8) 02:53 MISSED S PTR by Shy, Sellers REBOUND (DEF) by Garland, Darius 02:53 MISSED S PTR by Shy, Sellers REBOUND (DEF) by Garland, Darius 02:48 MISSED S PTR by Warren, Tra GOODI FT SHOT by Garland, Darius 02:43 42:27 H 15 GOODI FT SHOT by Garland, Darius 02:43 42:27 H 15 GOODI FT SHOT by Garland, Darius 02:43 42:27 H 16 | | 05:05 | | | |
| MISSED JUMPER by Garland, Darius PEBOUND (OFF) by Curtis, Devyn 04:37 | | 04:49 | | | TURNOVR by Hollimon, Jalen |
| REBOUND (OFF) by Curtis, Devyn MISSED LAYUP by Curtis, Devyn 04:35 04:25 04:25 TURNOVR by Street, Zach COOD! JUMPER by Garland, Darius ASSIST by Johnson, Camron REBOUND (DEF) by McBride, John TURNOVR by Street, Zach TURNOVR by Street, Zach MISSED 3 PTR by Shy, Sellers REBOUND (DEF) by Garland, Darius 03:13 REBOUND (DEF) by Garland, Darius 03:11 SUB IN: Warren, Tra REBOUND (DEF) by Garland, Darius 02:53 MISSED 1 SHOT by Warren, Tra REBOUND (DEF) by Garland, Darius 02:53 MISSED 3 PTR by Shy, Sellers REBOUND (DEF) by McBride, John MISSED TSHOT by Warren, Tra REBOUND (DEF) by Garland, Darius 02:53 REBOUND (DEF) by Garland, Darius 02:43 COOD! FT SHOT by Johnson, Camron 02:43 REBOUND (DEF) by Johnson, Camron 02:24 REBOUND (DEF) by Johnson, Camron 02:24 REBOUND (DEF) by Johnson, Camron 02:24 COOD! FT SHOT by Johnson, Camron 02:213 ASUB IN: Tannenbaum, Josh MISSED LAYUP by Scott, Dekari FOUL by Street, Zach (P119) MISSED LAYUP by Scott, Dekari FOUL by Hollimon, Jalen (P4T10) FOUL by Street, Zach (P2T11) MISSED LAYUP by Scott, Dekari FOUL by Hollimon, Jalen TURNOVR by Tannenbaum, Josh SUB IN: Flitzgerald, Marcus MISSED TSHOT by Fitzgerald, | | 04:47 | | | |
| MISSED LAYUP by Curtis, Devyn | | 04:39 | | | |
| O4.35 | REBOUND (OFF) by Curtis, Devyn | 04:39 | | | |
| OA:22 | MISSED LAYUP by Curtis, Devyn | 04:37 | | | |
| GOODI JUMPER by Garland, Darius ASSIST by Johnson, Camron REBOUND (DEF) by Garland, Darius MISSED LAYUP by Garland, Darius O3:11 SUB IN: Fitzgerald, Marcus COODI FT SHOT by Johnson, Camron COODI FT SHOT by Fitzgerald, Marcus COODI FT SHOT by Fitzge | | 04:35 | | | |
| ASSIST by Johnson, Camron REBOUND (DEF) by Garland, Darius MISSED LAYUP by Garland, Darius MISSED LAYUP by Garland, Darius MISSED LAYUP by Garland, Darius 03:11 SUB IN : Warren, Tra SUB IN : Warren, Tra SUB IN : Warren, Tra SUB UND (DEF) by McBride, John SUB IN : Warren, Tra SUB OUT: SUB OUT: SUB OUT: ARTHUR SUB OUT: Regers, Matthew MISSED 3 PTR by Shy, Sellers FOUL by Lyons, Kamron (P3T8) 02:53 41-27 H 14 GOODI FT SHOT by Warren, Tra MISSED 3 PTR by Scott, Dekari MISSED 3 PTR by McBride, John REBOUND (DEF) by Johnson, Camron 02:43 02:43 02:43 02:43 02:43 02:43 02:43 MISSED 3 PTR by McBride, John REBOUND (DEF) by Johnson, Camron 02:44 MISSED 3 PTR by McBride, John REBOUND (DEF) by Johnson, Camron 02:44 MISSED AUT Warren, Tra MISSED 3 PTR by McBride, John REBOUND (DEF) by Johnson, Camron 02:44 MISSED AUT Warren, Tra MISSED 3 PTR by McBride, John REBOUND (DEF) by Johnson, Camron 02:44 MISSED AUT Warren, Tra MISSED 3 PTR by McBride, John REBOUND (DEF) by Johnson, Camron 02:43 MISSED AUT Warren, Tra MISSED AUT Warren, Tra MISSED AUT Warren, Tra MISSED AUT Warren, Tra SUB IN : Rogers, Matthew 02:43 02:13 SUB IN : Mickay, Aedan SUB IN : Cintino, Nate 01:03 SUB IN : Cintino, Nate 01:03 SUB OUT: Archie, Michael 01:03 SUB OUT: Archie, Michael 01:03 | | 04:22 | | | TURNOVR by Street, Zach |
| REBOUND (DEF) by Garland, Darius 03:30 MISSED 3 PTR by Shy, Sellers MISSED LAYUP by Garland, Darius 03:11 SUB IN: Warren, Tra FOUL by Lyons, Kamron (P3T8) 02:53 41-27 H 14 GOOD! FT SHOT by Warren, Tra REBOUND (DEF) by Garland, Darius 02:53 REBOUND (OFF) by Scott, Dekari GOOD! FT SHOT by Garland, Darius 02:43 42-27 H 15 FOUL by Street, Zach (P1T9) GOOD! FT SHOT by Garland, Darius 02:43 42-27 H 15 FOUL by Street, Zach (P1T9) GOOD! FT SHOT by Garland, Darius 02:43 43-27 H 16 SUB IN: Tannenbaum, Josh GOOD! FT SHOT by Garland, Darius 02:43 SUB OUT: Warren, Tra SUB OUT: Warren, Tra MISSED 3 PTR by McBride, John REBOUND (DEF) by Johnson, Camron 02:24 MISSED 3 PTR by McBride, John REBOUND (DEF) by Johnson, Camron 02:13 44-27 H 17 GOOD! FT SHOT by Johnson, Camron 02:13 45-27 H 18 TIMEOUT TEAM 02:13 SUB IN: Rogers, Matthew SUB IN: Fitzgerald, Marcus 01:26 SUB IN: Wunderlich, Phillip SUB OUT: Curtis, Devyn< | | 03:48 | 41-26 | H 15 | |
| MISSED LAYUP by Garland, Darius 03:13 SUB IN : Warren, Tra 03:11 SUB OUT: Shy, Sellers SUB OUT: ShOT by Warren, Tra O2:53 MISSED SPT SHOT by Warren, Tra SUB OUT: ShOT by Garland, Darius O2:43 42-27 H 15 SUB IN : Tannenbaum, Josh O2:43 SUB OUT: Warren, Tra SUB OUT: Warren, Tra O2:43 SUB OUT: Warren, Tra O2:43 SUB OUT: Warren, Tra O2:44 SUB OUT: Warren, Tra O2:45 SUB OUT: Warren, Tra O2:46 SUB OUT: ShOT by Johnson, Camron O2:13 44-27 H 17 FOUL by Hollimon, Jalen (P4T10) GOODI FT SHOT by Johnson, Camron O2:13 44-27 H 18 TIMEOUT TEAM O2:13 SUB OUT: Hollimon, Jalen (P4T10) O2:13 SUB OUT: Hollimon, Jalen O2:45 SUB OUT: Hollimon, Jalen O2:46 SUB OUT: Hollimon, Jalen O1:26 SUB OUT: Hollimon, Josh O1:26 SUB OUT: Tannenbaum, Josh O1:26 SUB IN : Wunderlich, Phillip O1:03 SUB IN : McKay, Aedan SUB IN : Reynolds, Cory O1:03 SUB IN : McKay, Aedan SUB OUT: Rogers, Matthew O1:03 SUB IN : McKay, Aedan SUB OUT: Lyons, Kamron O1:03 SUB OUT: Lyons, Kamron O1:03 SUB OUT: Northe, Michael O1:03 SUB | | 03:48 | | | |
| FOUL by Lyons, Kamron (P3T8) | | | | | |
| FOUL by Lyons, Kamron (P3T8) 02:53 02:53 REBOUND (DEF) by Garland, Darius O2:53 REBOUND (DEF) by Garland, Darius O2:43 O2:44 O2:43 O2:43 O2:45 O2:45 O2:45 O2:45 O2:47 O2:40 O2:48 O2:48 O2:49 O2:49 O2:49 O2:40 O2:40 O2:40 O2:40 O2:40 O2:40 O2:40 O2:40 O2:41 O2:41 O2:41 O2:41 O2:41 O2:41 O2:42 O3:42 O3:43 O3:44-27 O3:4 | MISSED LAYUP by Garland, Darius | | | | · · · · · · · · · · · · · · · · · · · |
| FOUL by Lyons, Kamron (P3T8) 02:53 02:53 REBOUND (DEF) by Garland, Darius O2:48 GOOD! FT SHOT by Warren, Tra MISSED TS SHOT by Warren, Tra MISSED 3 PTR by Scott, Dekari FOUL by Street, Zach (P1T9) SUB IN: Tannenbaum, Josh SUB OUT: Warren, Tra MISSED 3 PTR by McBride, John MISSED 4 PTR by McBride, John MISSED 5 PTR by McBride, John MISSED 5 PTR by McBride, John MISSED 6 PTR by McBride, | | | | | |
| Name | | | | | |
| REBOUND (DEF) by Garland, Darius O2:53 | FOUL by Lyons, Kamron (P3T8) | | 41-27 | H 14 | |
| REBOUND (DEF) by Garland, Darius 02:48 MISSED 3 PTR by Scott, Dekari GOOD! FT SHOT by Garland, Darius 02:43 42-27 H 15 FOUL by Street, Zach (P1T9) GOOD! FT SHOT by Garland, Darius 02:43 43-27 H 16 02:43 SUB IN : Tannenbaum, Josh SUB OUT: Warren, Tra SUB OUT: Warren, Tra REBOUND (DEF) by Johnson, Camron 02:24 MISSED AYUP by Scott, Dekari GOOD! FT SHOT by Johnson, Camron 02:13 44-27 H 17 FOUL by Hollimon, Jalen (P4T10) O2:13 45-27 H 18 TIMEOUT TEAM 02:13 45-27 H 18 SUB IN : Rogers, Matthew SUB IN : Fitzgerald, Marcus 01:59 SUB OUT: Hollimon, Jalen TURNOVR by Tannenbaum, Josh SUB OUT: Curtis, Devyn 01:59 SUB IN : Wunderlich, Phillip TIMEOUT 30sec 01:26 SUB IN : Wunderlich, Phillip GOOD! FT SHOT by Fitzgerald, Marcus 01:03 46-27 H 19 FOUL by Street, Zach (P2T11) MISSED FT SHOT by Fitzgerald, Marcus 01:03 SUB IN : McKay, Aedan SUB IN : Conklin, Will 01:03 SUB OUT: R | | | | | |
| GOOD! FT SHOT by Garland, Darius GOOD! FT SHOT by Garland, Darius GOOD! FT SHOT by Garland, Darius 02:43 02:30 03:30 03 | | | | | |
| GOOD! FT SHOT by Garland, Darius 02:43 | | | 40.07 | | |
| O2: 43 | | | | | FOUL by Street, Zach (P119) |
| O2:43 | GOOD! FT SHOT by Garland, Darius | | 43-27 | H 16 | |
| D2: 30 | | | | | |
| Name | | | | | |
| REBOUND (DEF) by Johnson, Camron 02:24 MISSED LAYUP by Scott, Dekari GOOD! FT SHOT by Johnson, Camron 02:13 44-27 H 17 FOUL by Hollimon, Jalen (P4T10) GOOD! FT SHOT by Johnson, Camron 02:13 45-27 H 18 TIMEOUT TEAM 02:13 SUB IN : Rogers, Matthew 02:13 SUB OUT: Hollimon, Jalen 02:04 TURNOVR by Tannenbaum, Josh SUB IN : Fitzgerald, Marcus 01:59 SUB OUT: Curtis, Devyn 01:59 TIMEOUT 30sec 01:26 01:26 SUB IN : Wunderlich, Phillip 01:26 SUB OUT: Tannenbaum, Josh GOOD! FT SHOT by Fitzgerald, Marcus 01:03 SUB OUT: Tannenbaum, Josh GOOD! FT SHOT by Fitzgerald, Marcus 01:03 REBOUND (DEF) by McBride, John SUB IN : Conklin, Will 01:03 SUB IN : Mckay, Aedan SUB IN : Davis, Barnell (bj) 01:03 SUB OUT: Rogers, Matthew SUB OUT: Lyons, Kamron 01:03 SUB OUT: Archie, Michael | | | | | |
| GOOD! FT SHOT by Johnson, Camron GOOD! FT SHOT by Johnson, Camron TIMEOUT TEAM O2:13 02:13 02:13 02:13 02:13 02:13 02:13 02:13 02:13 03:13 | DEDOLIND (DEE) by Johnson Common | | | | |
| GOOD! FT SHOT by Johnson, Camron TIMEOUT TEAM 02:13 02:13 02:13 SUB IN : Rogers, Matthew SUB OUT: Hollimon, Jalen TURNOVR by Tannenbaum, Josh TURNOVR by Tannenbaum, Josh TURNOVR by Tannenbaum, Josh SUB OUT: Curtis, Devyn TIMEOUT 30sec 01:26 01:26 01:26 01:26 01:26 SUB IN : Wunderlich, Phillip SUB OUT: Tannenbaum, Josh GOOD! FT SHOT by Fitzgerald, Marcus 01:03 SUB IN : SUB OUT: Tannenbaum, Josh GOOD! FT SHOT by Fitzgerald, Marcus 01:03 REBOUND (DEF) by McBride, John SUB IN : Reynolds, Cory SUB IN : Reynolds, Cory SUB IN : Davis, Barnell (bj) SUB IN : Clifton, Nate 01:03 SUB OUT: Lyons, Kamron 01:03 SUB OUT: Archie, Michael | | | 44.27 | 11.17 | |
| TIMEOUT TEAM 02:13 02:13 02:13 SUB IN : Rogers, Matthew 02:13 SUB OUT: Hollimon, Jalen TURNOVR by Tannenbaum, Josh SUB OUT: Curtis, Devyn TIMEOUT 30sec 01:26 01:26 SUB IN : Wunderlich, Phillip 01:26 SUB OUT: Tannenbaum, Josh GOOD! FT SHOT by Fitzgerald, Marcus MISSED FT SHOT by Fitzgerald, Marcus MISSED FT SHOT by Fitzgerald, Marcus 01:03 MISSED FT SHOT by Fitzgerald, Marcus 01:03 SUB IN : Wunderlich, Phillip FOUL by Street, Zach (P2T11) REBOUND (DEF) by McBride, John SUB IN : Conklin, Will O1:03 SUB IN : Reynolds, Cory O1:03 SUB IN : Rogers, Matthew SUB IN : Clifton, Nate O1:03 SUB OUT: Rogers, Matthew SUB OUT: Rogers, Matthew | | | | | FOUL by Hollimon, Jalen (P4110) |
| O2:13 SUB IN : Rogers, Matthew | | | 45-27 | пю | |
| O2:13 | TIMEOUT TEAM | | | | CUD IN Designs Mettlesin |
| SUB IN : Fitzgerald, Marcus 01:59 SUB OUT: Curtis, Devyn 01:59 TIMEOUT 30sec 01:26 01:26 SUB IN : Wunderlich, Phillip 01:26 SUB OUT: Tannenbaum, Josh GOOD! FT SHOT by Fitzgerald, Marcus 01:03 46-27 H 19 FOUL by Street, Zach (P2T11) MISSED FT SHOT by Fitzgerald, Marcus 01:03 REBOUND (DEF) by McBride, John SUB IN : Conklin, Will 01:03 SUB IN : Mckay, Aedan SUB IN : Reynolds, Cory 01:03 SUB OUT: Rogers, Matthew SUB IN : Davis, Barnell (bj) 01:03 SUB IN : Clifton, Nate 01:03 SUB OUT: Lyons, Kamron 01:03 SUB OUT: Archie, Michael 01:03 | | | | | |
| SUB IN : Fitzgerald, Marcus 01:59 SUB OUT: Curtis, Devyn 01:59 TIMEOUT 30sec 01:26 01:26 SUB IN : Wunderlich, Phillip SUB OUT: Tannenbaum, Josh 01:03 GOOD! FT SHOT by Fitzgerald, Marcus 01:03 46-27 H 19 FOUL by Street, Zach (P2T11) MISSED FT SHOT by Fitzgerald, Marcus 01:03 REBOUND (DEF) by McBride, John SUB IN : Conklin, Will 01:03 SUB IN : Mckay, Aedan SUB IN : Reynolds, Cory 01:03 SUB OUT: Rogers, Matthew SUB IN : Clifton, Nate 01:03 SUB OUT: Lyons, Kamron 01:03 SUB OUT: Archie, Michael 01:03 | | | | | |
| SUB OUT: Curtis, Devyn 01:59 TIMEOUT 30sec 01:26 01:26 SUB IN: Wunderlich, Phillip 01:26 SUB OUT: Tannenbaum, Josh GOOD! FT SHOT by Fitzgerald, Marcus 01:03 46-27 H 19 FOUL by Street, Zach (P2T11) MISSED FT SHOT by Fitzgerald, Marcus 01:03 REBOUND (DEF) by McBride, John SUB IN: Conklin, Will 01:03 SUB IN: Mckay, Aedan SUB IN: Reynolds, Cory 01:03 SUB OUT: Rogers, Matthew SUB IN: Clifton, Nate 01:03 SUB OUT: Lyons, Kamron 01:03 SUB OUT: Archie, Michael 01:03 | SHD IN - Eitzgorald Margus | | | | TOKNOVK DY TAHILEHDAUITI, JUSTI |
| TIMEOUT 30sec 01:26 | · · · · · · · · · · · · · · · · · · · | | | | |
| O1:26 O1:26 SUB IN: Wunderlich, Phillip O1:26 SUB OUT: Tannenbaum, Josh GOOD! FT SHOT by Fitzgerald, Marcus O1:03 VEROUTE BOUL by Street, Zach (P2T11) REBOUND (DEF) by McBride, John SUB IN: Conklin, Will O1:03 SUB IN: Mckay, Aedan SUB IN: Reynolds, Cory O1:03 SUB IN: Davis, Barnell (bj) O1:03 SUB IN: Clifton, Nate O1:03 SUB OUT: Lyons, Kamron O1:03 SUB OUT: Archie, Michael O1:03 | | | | | |
| O1:26 GOOD! FT SHOT by Fitzgerald, Marcus O1:03 MISSED FT SHOT by Fitzgerald, Marcus O1:03 MISSED FT SHOT by Fitzgerald, Marcus O1:03 SUB IN : Conklin, Will O1:03 SUB IN : Mckay, Aedan SUB IN : Reprolds, Cory O1:03 SUB IN : Davis, Barnell (bj) O1:03 SUB IN : Clifton, Nate O1:03 SUB OUT: Tannenbaum, Josh FOUL by Street, Zach (P2T11) REBOUND (DEF) by McBride, John SUB IN : Mckay, Aedan SUB OUT: Rogers, Matthew O1:03 SUB OUT: Lyons, Kamron O1:03 SUB OUT: Archie, Michael O1:03 | THAIFOOL 203GC | | | | SHP IN : Wunderlich Phillip |
| GOOD! FT SHOT by Fitzgerald, Marcus 01:03 46-27 H 19 FOUL by Street, Zach (P2T11) REBOUND (DEF) by McBride, John SUB IN : Conklin, Will 01:03 SUB IN : Mckay, Aedan SUB IN : Davis, Barnell (bj) SUB IN : Clifton, Nate 01:03 SUB OUT: Lyons, Kamron 01:03 SUB OUT: Archie, Michael 01:03 | | | | | · · · · · · · · · · · · · · · · · · · |
| MISSED FT SHOT by Fitzgerald, Marcus 01:03 REBOUND (DEF) by McBride, John SUB IN: Conklin, Will 01:03 SUB IN: Mckay, Aedan SUB IN: Reynolds, Cory 01:03 SUB OUT: Rogers, Matthew SUB IN: Davis, Barnell (bj) 01:03 SUB IN: Clifton, Nate 01:03 SUB OUT: Lyons, Kamron 01:03 SUB OUT: Archie, Michael 01:03 | GOODI ET SHOT by Fitzgerald Marcus | | 46-27 | H 10 | |
| SUB IN : Conklin, Will 01:03 SUB IN : Mckay, Aedan SUB IN : Reynolds, Cory 01:03 SUB OUT: Rogers, Matthew SUB IN : Davis, Barnell (bj) 01:03 SUB IN : Clifton, Nate 01:03 SUB OUT: Lyons, Kamron 01:03 SUB OUT: Archie, Michael 01:03 | | | 70-21 | 11 17 | |
| SUB IN : Reynolds, Cory 01:03 SUB OUT: Rogers, Matthew SUB IN : Davis, Barnell (bj) 01:03 SUB IN : Clifton, Nate 01:03 SUB OUT: Lyons, Kamron 01:03 SUB OUT: Archie, Michael 01:03 | • | | | | The state of the s |
| SUB IN : Davis, Barnell (bj) 01:03 SUB IN : Clifton, Nate 01:03 SUB OUT: Lyons, Kamron 01:03 SUB OUT: Archie, Michael 01:03 | | | | | |
| SUB IN : Clifton, Nate 01:03 SUB OUT: Lyons, Kamron 01:03 SUB OUT: Archie, Michael 01:03 | • | | | | 305 301. Rogers, Matthew |
| SUB OUT: Lyons, Kamron 01:03 SUB OUT: Archie, Michael 01:03 | · | | | | |
| SUB OUT: Archie, Michael 01:03 | | | | | |
| | • | | | | |
| | SUB OUT: Johnson, Camron | 01:03 | | | |

MUS vs BA 20180302 2:45 pm at Lipscomb Univ. Allen Arena 4th PERIOD Play-by-Play (Page 2)

| HOME TEAM: BA | Time | Score | Margin | VISITORS: MUS |
|-------------------------------------|-------|-------|--------|-------------------------------|
| | 00:52 | | | REBOUND (OFF) by Street, Zach |
| REBOUND (DEF) by Fitzgerald, Marcus | 00:48 | | | MISSED 3 PTR by Scott, Dekari |
| GOOD! LAYUP by Conklin, Will [PNT] | 00:32 | 48-27 | H 21 | |
| SUB IN: Green, Sid | 00:31 | | | SUB IN: Warren, Tra |
| SUB OUT: Fitzgerald, Marcus | 00:31 | | | SUB IN: Miles, Sloan |
| | 00:31 | | | SUB OUT: McBride, John |
| | 00:31 | | | SUB OUT: Street, Zach |
| REBOUND (DEF) by Clifton, Nate | 00:21 | | | MISSED JUMPER by Mckay, Aedan |

BA 48, MUS 27

| | In | Off | 2nd | Fast | | |
|-----------------|-------|-----|--------|-------|-------|-------------------------|
| 4th period-only | Paint | T/O | Chance | Break | Bench | |
| MUS | 0 | 0 | 1 | 0 | 2 | Score tied - 0 times. |
| ВА | 4 | 5 | 0 | 0 | 3 | Lead changed - 0 times. |
| | | | | | | |

Official Basketball Box Score -- Thru 1st Period MUS vs BA 20180302 2:45 pm at Lipscomb Univ. Allen Arena

MUS 13 • 16-11

| | | | Total | 3-Ptr | Reb | ds . | | | | | | | | | |
|----|------------------|---|--------|--------|--------|-------|-----|-----|----|----|---|----|-----|-----|-----|
| ## | Player | | FG-FGA | FG-FGA | FT-FTA | Off I | Def | Tot | PF | TP | Α | TO | Blk | Stl | Min |
| 12 | Shy, Sellers | f | 1-3 | 0-0 | 0-0 | 0 | 0 | 0 | 1 | 2 | Ο | 1 | 0 | Ο | 7 |
| 23 | McBride, John | f | 2-5 | 2-4 | 0-0 | 0 | 3 | 3 | 0 | 6 | 1 | 0 | 0 | 0 | 8 |
| 01 | Tannenbaum, Josh | g | 0-0 | 0-0 | 0-0 | 0 | 0 | 0 | 0 | 0 | 0 | 2 | 0 | 0 | 3 |
| 03 | Scott, Dekari | g | 0-0 | 0-0 | 0-0 | 0 | 2 | 2 | 0 | 0 | 0 | 0 | 0 | 0 | 8 |
| 31 | Street, Zach | g | 2-2 | 1-1 | 0-0 | 0 | 0 | 0 | 0 | 5 | 2 | 0 | 0 | 0 | 8 |
| 04 | Warren, Tra | | 0-0 | 0-0 | 0-0 | 0 | 0 | 0 | 0 | 0 | 0 | 0 | 0 | 0 | 0+ |
| 15 | Hollimon, Jalen | | 0-0 | 0-0 | 0-0 | 0 | 0 | 0 | 1 | 0 | 0 | 0 | 0 | 1 | 4 |
| | Team | | | | | 0 | 0 | 0 | | | | | | | |
| | Totals | | 5-10 | 3-5 | 0-0 | 0 | 5 | 5 | 2 | 13 | 3 | 3 | 0 | 1 | _ |

1st - FG %: 5-10 50.0% Game: 5-10 50.0% 3FG %: 3-5 60.0% 3-5 60.0% FT %: 0-0 0.0% 0-0 0.0% Deadball Rebounds 0

BA 9 • 24-5

| | | . To | otal | 3-Ptr | 3-Ptr | | | ds . | | | | | | | |
|----|---------------------|------|------|--------|--------|-------|------------------|------|----|----|---|----|-----|-----|-----|
| ## | Player | FG- | FGA | FG-FGA | FT-FTA | Off I | Def [*] | Tot | PF | TP | Α | TO | Blk | Stl | Min |
| 05 | Lyons, Kamron * | 1 | -1 | 1-1 | 0-0 | 0 | 1 | 1 | 1 | 3 | 0 | 0 | 0 | 0 | 5 |
| 10 | Garland, Darius | 0 | -2 | 0-2 | 0-0 | 0 | 3 | 3 | 0 | 0 | 3 | 2 | 0 | 1 | 7 |
| 15 | Archie, Michael | 1 | -2 | 0-0 | 0-0 | 0 | 0 | 0 | 0 | 2 | 0 | 0 | 0 | 1 | 3 |
| 22 | Johnson, Camron * | 2 | -3 | 0-0 | 0-0 | 0 | 0 | 0 | 0 | 4 | 1 | 1 | 0 | 0 | 6 |
| 35 | Curtis, Devyn * | 0 | -0 | 0-0 | 0-0 | 0 | 0 | 0 | 1 | 0 | 0 | 0 | 0 | 0 | 4 |
| 03 | Davis, Barnell (bj) | 0 | -0 | 0-0 | 0-0 | 0 | 0 | 0 | 1 | 0 | 0 | 1 | 0 | 0 | 4 |
| 20 | Conklin, Will | 0 | -0 | 0-0 | 0-0 | 0 | 0 | 0 | 0 | 0 | 0 | 0 | 0 | 0 | 0+ |
| 23 | Reynolds, Cory | 0 | -1 | 0-0 | 0-0 | 0 | 0 | 0 | 0 | 0 | 0 | 0 | 0 | 0 | 1 |
| 24 | Green, Sid | 0 | -0 | 0-0 | 0-0 | 0 | 0 | 0 | 0 | 0 | 0 | 0 | 0 | 0 | 2 |
| 45 | Clifton, Nate | 0 | -0 | 0-0 | 0-0 | 0 | 0 | 0 | 1 | 0 | 0 | 0 | 0 | 0 | 3 |
| | Team | | | | | 0 | 1 | 1 | | | | | | | |
| | Totals | 4 | -9 | 1-3 | 0-0 | 0 | 5 | 5 | 4 | 9 | 4 | 4 | 0 | 2 | - |

1st - FG %: 4-9 44.4% Game: 4-9 44.4% 3FG %: 1-3 33.3% 1-3 33.3% 1-3 33.3% 0-0 0.0%

Deadball Rebounds 0

Officials:

Technical fouls: MUS-None. BA-None.

| Score by periods | 1st | 2nd | 3rd | 4th | Total |
|------------------|-----|-----|-----|-----|-------|
| MUS | 13 | 0 | 0 | 0 | 13 |
| ВА | 9 | 0 | 0 | 0 | 9 |

Official Basketball Box Score -- Thru 2nd Period MUS vs BA 20180302 2:45 pm at Lipscomb Univ. Allen Arena

MUS 17 • 16-11

| | | Total | 3-Ptr | | Reb | oun | ds ˌ | | | | | | | |
|----|---------------------|--------|--------|--------|-------|-----|------|----|----|---|----|-----|-----|-----|
| ## | Player | FG-FGA | FG-FGA | FT-FTA | Off I | Def | Tot | PF | TP | Α | TO | Blk | Stl | Min |
| 12 | Shy, Sellers f | 2-4 | 0-0 | 0-0 | 1 | 0 | 1 | 1 | 4 | 0 | 2 | 0 | 0 | 12 |
| 23 | McBride, John f | 2-7 | 2-5 | 0-0 | 0 | 5 | 5 | 1 | 6 | 2 | 3 | 0 | 1 | 16 |
| 01 | Tannenbaum, Josh g | 0-0 | 0-0 | 0-0 | 0 | Ο | 0 | 0 | 0 | 0 | 2 | 0 | 0 | 4 |
| 03 | Scott, Dekari g | 0-0 | 0-0 | 2-2 | 0 | 3 | 3 | 0 | 2 | 0 | 0 | 0 | 0 | 12 |
| 31 | Street, Zach g | 2-3 | 1-1 | 0-0 | 0 | 0 | 0 | 0 | 5 | 2 | 1 | 0 | 0 | 16 |
| 04 | Warren, Tra | 0-0 | 0-0 | 0-1 | 0 | 0 | 0 | 2 | 0 | 0 | 0 | 0 | 0 | 5 |
| 05 | Wunderlich, Phillip | 0-0 | 0-0 | 0-0 | 0 | Ο | 0 | 0 | 0 | 0 | 0 | 0 | 0 | 3 |
| 15 | Hollimon, Jalen | 0-1 | 0-1 | 0-0 | 0 | 0 | 0 | 3 | 0 | 0 | 1 | 0 | 1 | 6 |
| 33 | Miles, Sloan | 0-0 | 0-0 | 0-0 | 0 | Ο | 0 | 0 | 0 | 0 | 1 | 0 | 0 | 2 |
| | Team | | | | 0 | 0 | 0 | | | | | | | |
| | Totals | 6-15 | 3-7 | 2-3 | 1 | 8 | 9 | 7 | 17 | 4 | 10 | 0 | 2 | _ |

 1st - FG %:
 5-10
 50.0%
 2nd:
 1-5
 20.0%
 Game:
 6-15
 40.0%

 3FG %:
 3-5
 60.0%
 0-2
 0.0%
 3-7
 42.9%

 FT %:
 0-0
 0.0%
 2-3
 66.7%
 2-3
 66.7%

Deadball Rebounds 0

BA 25 • 24-5

| | | Total 3-Ptr Rebounds | | | | | | | | | | | | | |
|----|---------------------|----------------------|--------|--------|--------|-----|-----|-----|----|----|---|----|-----|-----|-----|
| ## | Player | | FG-FGA | FG-FGA | FT-FTA | Off | Def | Tot | PF | TP | Α | TO | Blk | Stl | Min |
| 05 | Lyons, Kamron | * | 1-1 | 1-1 | 0-0 | 0 | 1 | 1 | 2 | 3 | 0 | 0 | 0 | 0 | 6 |
| 10 | Garland, Darius | * | 1-5 | 0-4 | 0-0 | 1 | 5 | 6 | 0 | 2 | 3 | 3 | 0 | 2 | 15 |
| 15 | Archie, Michael | * | 1-2 | 0-0 | 0-0 | 0 | Ο | 0 | 1 | 2 | 1 | 0 | 0 | 1 | 11 |
| 22 | Johnson, Camron | * | 6-9 | 0-1 | 0-2 | 1 | 1 | 2 | 1 | 12 | 2 | 2 | 0 | 1 | 14 |
| 35 | Curtis, Devyn | * | 0-0 | 0-0 | 1-2 | 2 | Ο | 2 | 1 | 1 | 0 | 0 | 0 | 0 | 11 |
| 03 | Davis, Barnell (bj) | | 0-0 | 0-0 | 0-0 | 0 | 0 | 0 | 1 | 0 | 0 | 1 | 0 | 0 | 4 |
| 20 | Conklin, Will | | 0-0 | 0-0 | 0-0 | 0 | 0 | 0 | 0 | 0 | 0 | 0 | 0 | 0 | 0+ |
| 23 | Reynolds, Cory | | 0-1 | 0-0 | 0-0 | 0 | 0 | 0 | 0 | 0 | 0 | 0 | 0 | 0 | 1 |
| 24 | Green, Sid | | 0-0 | 0-0 | 0-0 | 0 | 1 | 1 | 0 | 0 | 0 | 0 | 0 | 0 | 3 |
| 25 | Fitzgerald, Marcus | | 2-5 | 1-4 | 0-0 | 0 | 0 | 0 | 1 | 5 | 0 | 0 | 0 | 0 | 6 |
| 45 | Clifton, Nate | | 0-0 | 0-0 | 0-0 | 1 | 0 | 1 | 1 | 0 | 0 | 0 | 0 | 0 | 4 |
| | Team | | | | | 0 | 2 | 2 | | | | | | | |
| | Totals | | 11-23 | 2-10 | 1-4 | 5 | 10 | 15 | 8 | 25 | 6 | 6 | 0 | 4 | - |

1st - FG %: 4-9 44.4% 2nd: 7-14 50.0% Game: 11-23 47.8% 3FG %: 1-3 33.3% 1-7 14.3% 2-10 20.0% FT %: 0-0 0.0% 1-4 25.0% 1-4 25.0%

Deadball Rebounds 1

Officials:

Technical fouls: MUS-None. BA-None.

| Score by periods | 1st | 2nd | 3rd | 4th | Total |
|------------------|-----|-----|-----|-----|-------|
| MUS | 13 | 4 | 0 | 0 | 17 |
| BA | 9 | 16 | 0 | 0 | 25 |

Official Basketball Box Score -- Thru 3rd Period MUS vs BA 20180302 2:45 pm at Lipscomb Univ. Allen Arena

MUS 25 • 16-11

| | | Total | Rebounds | | | | | | | | | | | |
|----|---------------------|--------|----------|--------|-----|-----|-----|----|----|---|----|-----|-----|-----|
| ## | Player | FG-FGA | FG-FGA | FT-FTA | Off | Def | Tot | PF | TP | Α | TO | Blk | Stl | Min |
| 12 | Shy, Sellers f | 2-5 | 0-0 | 0-0 | 1 | 1 | 2 | 1 | 4 | 0 | 3 | 0 | 0 | 16 |
| 23 | McBride, John f | 3-10 | 2-6 | 0-0 | 0 | 6 | 6 | 2 | 8 | 2 | 3 | 0 | 1 | 24 |
| 01 | Tannenbaum, Josh g | 0-0 | 0-0 | 0-0 | 0 | 1 | 1 | 2 | 0 | Ο | 3 | 0 | 0 | 7 |
| 03 | Scott, Dekari g | 2-5 | 2-5 | 2-2 | 0 | 3 | 3 | 3 | 8 | 0 | 0 | 0 | 0 | 20 |
| 31 | Street, Zach g | 2-4 | 1-2 | 0-0 | 0 | 2 | 2 | 0 | 5 | 2 | 1 | 0 | 0 | 24 |
| 04 | Warren, Tra | 0-1 | 0-0 | 0-1 | 0 | 1 | 1 | 2 | 0 | 1 | 1 | 0 | 0 | 10 |
| 05 | Wunderlich, Phillip | 0-0 | 0-0 | 0-0 | 0 | Ο | Ο | 0 | 0 | 0 | 0 | 0 | 0 | 3 |
| 15 | Hollimon, Jalen | 0-1 | 0-1 | 0-0 | 1 | 0 | 1 | 3 | 0 | 0 | 1 | 0 | 1 | 11 |
| 33 | Miles, Sloan | 0-0 | 0-0 | 0-0 | 0 | 0 | Ο | 0 | 0 | 0 | 1 | 0 | 0 | 2 |
| | Team | | | | 1 | 0 | 1 | | | | | | | |
| | Totals | 9-26 | 5-14 | 2-3 | 3 | 14 | 17 | 13 | 25 | 5 | 13 | 0 | 2 | |
| | | | | | | | | | | | | | | |

| 1st - FG %: | 5-10 | 50.0% | 2nd: | 1-5 | 20.0% | 3rd: | 3-11 | 27.3% | Game: | 9-26 | 34.6% | |
|-------------|------|-------|------|-----|-------|------|------|-------|-------|------|-------|--|
| 3FG %: | 3-5 | 60.0% | | 0-2 | 0.0% | | 2-7 | 28.6% | | 5-14 | 35.7% | |
| FT %: | 0-0 | 0.0% | | 2-3 | 66.7% | | 0-0 | 0.0% | | 2-3 | 66.7% | |

Deadball Rebounds 0

BA 35 • 24-5

| | | Total 3-Ptr Rebounds | | | | | | | | | | | | | |
|----|---------------------|----------------------|--------|--------|--------|-----|-----|-----|----|----|---|----|-----|-----|-----|
| ## | Player | | FG-FGA | FG-FGA | FT-FTA | Off | Def | Tot | PF | TP | Α | TO | Blk | Stl | Min |
| 05 | Lyons, Kamron | * | 1-4 | 1-4 | 0-0 | 0 | 1 | 1 | 2 | 3 | 0 | 0 | 0 | 0 | 9 |
| 10 | Garland, Darius | * | 3-8 | 0-4 | 0-0 | 1 | 8 | 9 | 1 | 6 | 4 | 4 | 1 | 2 | 23 |
| 15 | Archie, Michael | * | 1-2 | 0-0 | 0-0 | 0 | Ο | 0 | 1 | 2 | 1 | 0 | 0 | 1 | 16 |
| 22 | Johnson, Camron | * | 7-11 | 0-1 | 2-4 | 1 | 3 | 4 | 1 | 16 | 3 | 2 | 0 | 1 | 20 |
| 35 | Curtis, Devyn | * | 0-0 | 0-0 | 1-2 | 2 | 1 | 3 | 1 | 1 | 0 | 0 | 0 | 0 | 16 |
| 03 | Davis, Barnell (bj) | | 0-0 | 0-0 | 0-0 | 0 | 0 | 0 | 2 | 0 | 0 | 1 | 0 | 0 | 6 |
| 20 | Conklin, Will | | 0-0 | 0-0 | 0-0 | 0 | Ο | 0 | 0 | 0 | 0 | 0 | 0 | 0 | 0+ |
| 23 | Reynolds, Cory | | 1-2 | 0-0 | 0-0 | 0 | 0 | 0 | 0 | 2 | 0 | 0 | 0 | 0 | 3 |
| 24 | Green, Sid | | 0-1 | 0-1 | 0-0 | 0 | 1 | 1 | 1 | 0 | 0 | 0 | 0 | 0 | 6 |
| 25 | Fitzgerald, Marcus | | 2-5 | 1-4 | 0-0 | 0 | 0 | 0 | 3 | 5 | 1 | 0 | 0 | 0 | 8 |
| 45 | Clifton, Nate | | 0-0 | 0-0 | 0-0 | 1 | Ο | 1 | 1 | 0 | 0 | 0 | 0 | 0 | 7 |
| | Team | | | | | 0 | 2 | 2 | | | | | | | |
| | Totals | | 15-33 | 2-14 | 3-6 | 5 | 16 | 21 | 13 | 35 | 9 | 7 | 1 | 4 | - |

| 1st - FG %: | 4-9 | 44.4% | 2nd: | 7-14 | 50.0% | 3rd: | 4-10 | 40.0% | Game: | 15-33 | 45.5% |
|-------------|-----|-------|------|------|-------|------|------|--------|-------|-------|-------|
| 3FG %: | 1-3 | 33.3% | | 1-7 | 14.3% | | 0-4 | 0.0% | | 2-14 | 14.3% |
| FT %: | 0-0 | 0.0% | | 1-4 | 25.0% | | 2-2 | 100.0% | | 3-6 | 50.0% |

Deadball Rebounds 1

Officials:

Technical fouls: MUS-None. BA-None.

| Score by periods | 1st | 2nd | 3rd | 4th | Total |
|------------------|-----|-----|-----|-----|-------|
| MUS | 13 | 4 | 8 | 0 | 25 |
| BA | 9 | 16 | 10 | 0 | 35 |

Official Basketball Box Score -- Game Totals -- Final Statistics BA vs BAYLOR

20180303 7:30 pm at Lipscomb Univ. Allen Arena

BA 50 • 25-5

| | | | Total | 3-Ptr | - | Reb | oun | ds | | | | | | | |
|-----|--|--------------------|-------------------------|------------------------|-------------------------|------|--------------------|-----|----------------------|------|---------------------|------|-------------------------|-----|---------------------------|
| ## | Player | | FG-FGA | FG-FGA | FT-FTA | Off | Def | Tot | PF | TP | Α | TO | Blk | Stl | Min |
| 05 | Lyons, Kamron | * | 0-5 | 0-4 | 1-2 | 2 | 0 | 2 | 0 | 1 | 0 | 1 | 0 | Ο | 25 |
| 10 | Garland, Darius | * | 9-18 | 5-12 | 12-13 | 1 | 3 | 4 | 4 | 35 | Ο | 1 | 0 | 1 | 29 |
| 15 | Archie, Michael | * | 0-0 | 0-0 | 0-0 | 2 | 1 | 3 | 1 | 0 | Ο | 0 | 0 | 0 | 24 |
| 22 | Johnson, Camron | * | 2-6 | 0-0 | 5-10 | 4 | 6 | 10 | 3 | 9 | 2 | 1 | 1 | 0 | 27 |
| 35 | Curtis, Devyn | * | 0-0 | 0-0 | 0-1 | 1 | 1 | 2 | 2 | 0 | 2 | 0 | 0 | 1 | 25 |
| 03 | Davis, Barnell (bj) | | 0-0 | 0-0 | 0-0 | 0 | 1 | 1 | 1 | 0 | 0 | 1 | 0 | 0 | 5 |
| 12 | Werts, Konata | | 0-1 | 0-1 | 0-0 | 0 | Ο | 0 | 0 | 0 | 0 | 1 | 0 | Ο | 0 |
| 23 | Reynolds, Cory | | 0-2 | 0-0 | 0-0 | 0 | 0 | 0 | 0 | 0 | Ο | 0 | 0 | 0 | 6 |
| 25 | Fitzgerald, Marcus | | 2-6 | 0-4 | 1-2 | 0 | 1 | 1 | 2 | 5 | 1 | 1 | 0 | 0 | 12 |
| 45 | Clifton, Nate | | 0-0 | 0-0 | 0-0 | 0 | 0 | 0 | 2 | 0 | Ο | 0 | 0 | 0 | 7 |
| | Team | | | | | 1 | 0 | 1 | | | | | | | |
| | Totals | | 13-38 | 5-21 | 19-28 | 11 | 13 | 24 | 15 | 50 | 5 | 6 | 1 | 2 | 160 |
| 1st | - FG %: 5-12 41.7% 2nd: 3FG %: 1-6 16.7% FT %: 1-2 50.0% | 3-12 1-6 3-4 | 25.0% 16.7% 75.0% | 3rd: 3-8 2-5 3-5 | 37.5% 40.0% 60.0% | 4th: | 2-6 1-4 12-1 | 2! | 3.3% 5.0% 0.6% | Game | : 13- 5-2 19- | 21 2 | 34.2% 23.8% 67.9% | | Deadball lebounds 7 |

BAYLOR 44 • 19-7

| | | | _. Total | 3-Ptr | | _. Reb | oun | ıds | | | | | | | |
|-----|------------------------------------|------------|--------------------|------------|---------------|------------------|------------|-----|--------------|-------|------------|----|----------------|-----|----------|
| ## | Player | | FG-FGA | FG-FGA | FT-FTA | Off I | Def | Tot | PF | TP | Α | TO | Blk | Stl | Min |
| 35 | Urey, Patrick | | 2-6 | 0-0 | 1-4 | 0 | 4 | 4 | 3 | 5 | 2 | 1 | 0 | 0 | 32 |
| 42 | Simpkins, Niko | (| 4-4 | 0-0 | 0-0 | 3 | 6 | 9 | 4 | 8 | 0 | 2 | 0 | 0 | 26 |
| 05 | Jackson, Tre | (| 2-8 | 1-6 | 5-6 | 2 | 0 | 2 | 5 | 10 | 3 | 2 | 0 | Ο | 31 |
| 10 | Hendricks, Beyuan | (| 3-11 | 1-7 | 0-1 | 0 | 3 | 3 | 4 | 7 | 3 | 3 | 0 | 0 | 32 |
| 34 | Brady, Randy | (| 5-5 | 0-0 | 2-3 | 3 | 1 | 4 | 3 | 12 | 1 | 2 | 0 | 1 | 24 |
| 04 | Pruitt, Blake | | 0-0 | 0-0 | 0-0 | 0 | 0 | 0 | 0 | 0 | 0 | 0 | 0 | 0 | 1 |
| 12 | Ristanovic, Boris | | 0-0 | 0-0 | 0-0 | 0 | 2 | 2 | 1 | 0 | 0 | 1 | 0 | 0 | 10 |
| 40 | Pippenger, Wiley | | 1-2 | 0-0 | 0-0 | 0 | 0 | 0 | 1 | 2 | 0 | 0 | 0 | 0 | 4 |
| | Team | | | | | 1 | 0 | 1 | | | | | | | |
| | Totals | | 17-36 | 2-13 | 8-14 | 9 | 16 | 25 | 21 | 44 | 9 | 11 | 0 | 1 | 160 |
| 1st | - FG %: 4-9 44.4% | 2nd: 5-1 | | 3rd: 4-8 | 50.0% | 4th: | 4-8 | | 0.0% | Game: | | | 47.2% | | Deadball |
| | 3FG %: 1-3 33.3% FT %: 0-0 0.0% | 1-4 1-2 | 25.0% 50.0% | 0-2 2-5 | 0.0% 40.0% | | 0-4 5-7 | | 0.0% 1.4% | | 2-1 8-1 | | 15.4% 57.1% | R | ebounds |

Officials:

Technical fouls: BA-Garland, Darius. BAYLOR-None.

Attendance:

All-Tournament Team: Cedic Henderson - Briarcrest; Camron Johnson - Brentwood Academy; Niko Simpkins - Baylor; *** MVP Darius Garland - Brentwood Academy; Patrick Urey - Baylor; Marcus Fitzgerald - Brentwood Academy; Randy Brady - Baylor

| Score by periods | 1st | 2nd | 3rd | 4th | Total |
|------------------|-----|-----|-----|-----|-------|
| ВА | 12 | 10 | 11 | 17 | 50 |
| BAYLOR | 9 | 12 | 10 | 13 | 44 |

In Off 2nd Fast Points Paint T/O Chance Break Bench 16 12 10 4 5 **BAYLOR** 2 26 14 6

Last FG - BA 4th-02:02, BAYLOR 4th-00:56. Largest lead - BA by 8 4th-00:22, BAYLOR by 5 1st-03:09. BA led for 17:12. BAYLOR led for 07:51. Game was tied for 06:02. Score tied - 7 times. Lead changed - 5 times.

BA vs BAYLOR 20180303 7:30 pm at Lipscomb Univ. Allen Arena 1st PERIOD Play-by-Play (Page 1)

| HOME TEAM: BAYLOR | Time | Score | Margin | VISITORS: BA |
|---------------------------------------|-------|-------|--------|--|
| REBOUND (DEF) by Hendricks, Beyuan | 07:25 | | | MISSED 3 PTR by Lyons, Kamron |
| MISSED JUMPER by Urey, Patrick | 07:00 | | | REBOUND (DEF) by Johnson, Camron |
| REBOUND (DEF) by Simpkins, Niko | 06:51 | | | MISSED LAYUP by Johnson, Camron |
| MISSED LAYUP by Jackson, Tre | 06:27 | | | 9 |
| REBOUND (OFF) by Brady, Randy | 06:27 | | | |
| GOOD! LAYUP by Brady, Randy [PNT] | 06:21 | 2-0 | H 2 | |
| 3 3 3 2 2 | 06:10 | 2-2 | T 1 | GOOD! JUMPER by Garland, Darius [PNT] |
| TURNOVR by Simpkins, Niko | 05:49 | | | |
| REBOUND (DEF) by Urey, Patrick | 05:32 | | | MISSED 3 PTR by Garland, Darius |
| MISSED 3 PTR by Hendricks, Beyuan | 05:25 | | | |
| REBOUND (OFF) by Simpkins, Niko | 05:25 | | | |
| | 05:23 | | | FOUL by Curtis, Devyn (P1T1) |
| GOOD! LAYUP by Brady, Randy [PNT] | 05:23 | 4-2 | H 2 | |
| STEAL by Brady, Randy | 05:23 | | | TURNOVR by Lyons, Kamron |
| GOOD! LAYUP by Urey, Patrick [FB/PNT] | 05:23 | 6-2 | H 4 | |
| ASSIST by Brady, Randy | 05:23 | | | |
| | 05:23 | | | MISSED 3 PTR by Garland, Darius |
| | 05:23 | | | REBOUND (OFF) by Archie, Michael |
| FOUL by Brady, Randy (P1T1) | 04:27 | | | , , , |
| | 04:26 | | | TIMEOUT media |
| | 04:26 | | | SUB IN: Clifton, Nate |
| | 04:26 | | | SUB IN: Fitzgerald, Marcus |
| | 04:26 | | | SUB IN: Reynolds, Cory |
| | 04:26 | | | SUB IN: Davis, Barnell (bj) |
| | 04:26 | | | SUB OUT: Johnson, Camron |
| | 04:26 | | | SUB OUT: Curtis, Devyn |
| | 04:26 | | | SUB OUT: Archie, Michael |
| | 04:26 | | | SUB OUT: Lyons, Kamron |
| REBOUND (DEF) by Hendricks, Beyuan | 04:06 | | | MISSED JUMPER by Reynolds, Cory |
| SUB IN : Ristanovic, Boris | 04:01 | | | Micold seim Lively Regineras, eery |
| SUB OUT: Simpkins, Niko | 04:01 | | | |
| MISSED JUMPER by Urey, Patrick | 03:43 | | | REBOUND (DEF) by Davis, Barnell (bj) |
| meelb com in an ay energy raminent | 03:25 | 6-4 | H 2 | GOOD! LAYUP by Garland, Darius [PNT] |
| | 03:25 | | | ASSIST by Fitzgerald, Marcus |
| | 03:11 | | | FOUL by Garland, Darius (P1T2) |
| GOOD! 3 PTR by Hendricks, Beyuan | 03:09 | 9-4 | H 5 | |
| ASSIST by Jackson, Tre | 03:09 | , , | 0 | |
| FOUL by Hendricks, Beyuan (P1T2) | 02:45 | 9-5 | H 4 | GOOD! FT SHOT by Fitzgerald, Marcus |
| REBOUND (DEF) by Ristanovic, Boris | 02:45 | | | MISSED FT SHOT by Fitzgerald, Marcus |
| | 02:45 | | | SUB IN : Curtis, Devyn |
| | 02:45 | | | SUB IN: Johnson, Camron |
| | 02:45 | | | SUB OUT: Clifton, Nate |
| | 02:45 | | | SUB OUT: Reynolds, Cory |
| TURNOVR by Ristanovic, Boris | 02:41 | | | |
| | 02:40 | | | STEAL by Curtis, Devyn |
| | 02:39 | 9-7 | H 2 | GOOD! LAYUP by Johnson, Camron [PNT] |
| TURNOVR by Urey, Patrick | 02:25 | | | |
| | 02:12 | 9-10 | V 1 | GOOD! 3 PTR by Garland, Darius |
| | 01:54 | | | FOUL by Garland, Darius (P2T3) |
| | 01:54 | | | SUB IN : Lyons, Kamron |
| | 01:54 | | | SUB IN : Archie, Michael |
| | 01:54 | | | SUB OUT: Garland, Darius |
| | 01:54 | | | SUB OUT: Davis, Barnell (bj) |
| MISSED 3 PTR by Jackson, Tre | 01:48 | | | REBOUND (DEF) by Fitzgerald, Marcus |
| . J 222 | 01:41 | 9-12 | V 3 | GOOD! JUMPER by Fitzgerald, Marcus [FB/P |
| FOUL by Hendricks, Beyuan (P2T3) | 01:26 | | _ | |
| TURNOVR by Hendricks, Beyuan | 01:26 | | | |
| TIMEOUT 30sec | 01:26 | | | |
| REBOUND (DEF) by Ristanovic, Boris | 01:07 | | | MISSED 3 PTR by Fitzgerald, Marcus |
| FOUL by Brady, Randy (P2T4) | 00:57 | | | |
| | | | | |

BA vs BAYLOR

20180303 7:30 pm at Lipscomb Univ. Allen Arena

1st PERIOD Play-by-Play (Page 2)

| HOME TEAM: BAYLOR | Time Score | Margin VISITORS: BA |
|------------------------------|------------|---------------------------------|
| TURNOVR by Brady, Randy | 00:57 | |
| FOUL by Urey, Patrick (P1T5) | 00:08 | |
| SUB IN: Pippenger, Wiley | 00:08 | |
| SUB OUT: Brady, Randy | 00:08 | |
| | 00:02 | MISSED 3 PTR by Garland, Darius |
| | 00:02 | REBOUND (OFF) by (DEADBALL) |

BA 12, BAYLOR 9

| | In | Off | 2nd | Fast | | |
|-----------------|-------|-----|--------|-------|-------|------------------------|
| 1st period-only | Paint | T/O | Chance | Break | Bench | |
| BA | 8 | 5 | 0 | 2 | 3 | Score tied - 1 time. |
| BAYLOR | 6 | 2 | 4 | 2 | 0 | Lead changed - 1 time. |

BA vs BAYLOR 20180303 7:30 pm at Lipscomb Univ. Allen Arena 2nd PERI OD Play-by-Play (Page 1)

| HOME TEAM: BAYLOR | Time | Score | Margin | VISITORS: BA |
|--|-------|-------|--------|--|
| SUB IN: Ristanovic, Boris | 08:00 | | | |
| SUB IN: Pippenger, Wiley | 08:00 | | | |
| SUB OUT: Simpkins, Niko | 08:00 | | | |
| SUB OUT: Brady, Randy | 08:00 | | | |
| GOOD! 3 PTR by Jackson, Tre | 07:35 | 12-12 | T 2 | |
| ASSIST by Hendricks, Beyuan | 07:35 | | | |
| FOUL by Jackson, Tre (P1T6) | 07:15 | | | |
| SUB IN : Simpkins, Niko | 07:15 | | | |
| SUB OUT: Pippenger, Wiley | 07:15 | | | |
| Sob Son Tippenger, Wiley | 07:05 | | | TURNOVR by Garland, Darius |
| MISSED LAYUP by Hendricks, Beyuan | 07:03 | | | REBOUND (DEF) by Archie, Michael |
| REBOUND (DEF) by Simpkins, Niko | 06:55 | | | MISSED LAYUP by Garland, Darius |
| MISSED 3 PTR by Jackson, Tre | 06:39 | | | REBOUND (DEF) by Garland, Darius |
| WIBSED 3 FTK by Jackson, Tie | 06:27 | | | TURNOVR by Johnson, Camron |
| | 06:27 | | | |
| | | | | SUB IN: Fitzgerald, Marcus |
| COOD I AVID by Heavy Dataisk [DNT] | 06:23 | 14 10 | 11.0 | SUB OUT: Archie, Michael |
| GOOD! LAYUP by Urey, Patrick [PNT] | 06:22 | 14-12 | H 2 | |
| ASSIST by Jackson, Tre | 06:22 | | | MICCED O DED L. E'L. LL M |
| REBOUND (DEF) by Simpkins, Niko | 06:09 | | | MISSED 3 PTR by Fitzgerald, Marcus |
| MICOED LAWID L. H. S. C. C. | 06:06 | | | FOUL by Johnson, Camron (P1T4) |
| MISSED LAYUP by Urey, Patrick | 05:28 | | | BLOCK by Johnson, Camron |
| REBOUND (OFF) by (TEAM) | 05:28 | | | |
| MISSED 3 PTR by Hendricks, Beyuan | 05:26 | | | REBOUND (DEF) by Johnson, Camron |
| | 05:17 | 14-14 | T 3 | GOOD! LAYUP by Garland, Darius [PNT] |
| MISSED 3 PTR by Hendricks, Beyuan | 05:03 | | | REBOUND (DEF) by Curtis, Devyn |
| FOUL by Simpkins, Niko (P1T7) | 05:00 | | | MISSED FT SHOT by Curtis, Devyn |
| REBOUND (DEF) by Hendricks, Beyuan | 05:00 | | | |
| SUB IN: Pippenger, Wiley | 05:00 | | | |
| SUB OUT: Ristanovic, Boris | 05:00 | | | |
| GOOD! JUMPER by Simpkins, Niko | 04:47 | 16-14 | H 2 | |
| ASSIST by Hendricks, Beyuan | 04:47 | | | |
| | 04:24 | | | MISSED 3 PTR by Fitzgerald, Marcus |
| | 04:24 | | | REBOUND (OFF) by Lyons, Kamron |
| REBOUND (DEF) by Simpkins, Niko | 04:20 | | | MISSED JUMPER by Lyons, Kamron |
| GOOD! LAYUP by Pippenger, Wiley [FB/PNT] | 04:11 | 18-14 | H 4 | , , |
| ASSIST by Hendricks, Beyuan | 04:11 | | | |
| | 04:02 | 18-16 | H 2 | GOOD! JUMPER by Fitzgerald, Marcus [PNT] |
| | 03:15 | | | FOUL by Fitzgerald, Marcus (P1T5) |
| TIMEOUT media | 03:15 | | | |
| 11112331 1113did | 03:15 | | | SUB IN: Reynolds, Cory |
| | 03:15 | | | SUB IN: Archie, Michael |
| | 03:15 | | | SUB IN: Clifton, Nate |
| | 03:15 | | | SUB OUT: Johnson, Camron |
| | 03:15 | | | SUB OUT: Curtis, Devyn |
| | 03:15 | | | SUB OUT: Curtis, Devyii SUB OUT: Lyons, Kamron |
| MISSED LAYUP by Pippenger, Wiley | 03:15 | | | 3 . |
| FOUL by Pippenger, Wiley (P1T8) | | 18-17 | H 1 | REBOUND (DEF) by Garland, Darius |
| TOOL by ripperiger, writey (PTT8) | 02:11 | | | GOOD! FT SHOT by Carland, Darius |
| CUD IN District Distr | 02:11 | 18-18 | T 4 | GOOD! FT SHOT by Garland, Darius |
| SUB IN: Ristanovic, Boris | 02:11 | | | |
| SUB OUT: Pippenger, Wiley | 02:11 | | | |
| | 02:10 | | | SUB IN: Johnson, Camron |
| | 02:10 | | | SUB OUT: Garland, Darius |
| | 02:02 | | | MISSED 3 PTR by Werts, Konata |
| | 02:02 | | | REBOUND (OFF) by Lyons, Kamron |
| MISSED FT SHOT by Urey, Patrick | 01:40 | | | FOUL by Johnson, Camron (P2T6) |
| REBOUND (OFF) by (DEADBALL) | 01:40 | | | |
| GOOD! FT SHOT by Urey, Patrick | 01:40 | 19-18 | H 1 | |
| | 01:40 | | | SUB IN: Garland, Darius |
| | 01:40 | | | SUB OUT: Fitzgerald, Marcus |
| | 01:05 | | | MISSED JUMPER by Reynolds, Cory |
| | | | | , , , |

BA vs BAYLOR 20180303 7:30 pm at Lipscomb Univ. Allen Arena 2nd PERIOD Play-by-Play (Page 2)

| HOME TEAM: BAYLOR | Time | Score | Margin | VISITORS: BA |
|-------------------------------------|-------|-------|--------|------------------------------------|
| | 01:05 | | | REBOUND (OFF) by Johnson, Camron |
| | 01:01 | | | MISSED JUMPER by Johnson, Camron |
| | 01:01 | | | REBOUND (OFF) by (TEAM) |
| | 00:52 | 19-21 | V 2 | GOOD! 3 PTR by Garland, Darius |
| | 00:52 | | | ASSIST by Johnson, Camron |
| FOUL by Jackson, Tre (P2T9) | 00:51 | 19-22 | V 3 | GOOD! FT SHOT by Garland, Darius |
| | 00:51 | | | SUB IN: Fitzgerald, Marcus |
| | 00:51 | | | SUB IN: Lyons, Kamron |
| | 00:51 | | | SUB OUT: Johnson, Camron |
| | 00:51 | | | SUB OUT: Garland, Darius |
| GOOD! LAYUP by Simpkins, Niko [PNT] | 00:33 | 21-22 | V 1 | |
| ASSIST by Urey, Patrick | 00:33 | | | |
| REBOUND (DEF) by Simpkins, Niko | 00:13 | | | MISSED 3 PTR by Fitzgerald, Marcus |
| TURNOVR by Simpkins, Niko | 00:01 | | | |
| | 00:00 | | | MISSED 3 PTR by Garland, Darius |
| | 00:00 | | | REBOUND (OFF) by (DEADBALL) |

BA 22, BAYLOR 21

| | In | Off | 2nd | Fast | | |
|-----------------|-------|-----|--------|-------|-------|-------------------------|
| 2nd period-only | Paint | T/O | Chance | Break | Bench | |
| BA | 4 | 0 | 4 | 0 | 2 | Score tied - 3 times. |
| BAYLOR | 6 | 2 | 0 | 2 | 2 | Lead changed - 2 times. |

BA vs BAYLOR 20180303 7:30 pm at Lipscomb Univ. Allen Arena 3rd PERIOD Play-by-Play (Page 1)

| HOME TEAM: BAYLOR | <u>Time</u> 07:25 | Score | iviargin | VISITORS: BA MISSED JUMPER by Johnson, Camron |
|---|----------------------|-------|----------|---|
| | 07:25 | | | REBOUND (OFF) by Curtis, Devyn |
| | 07:25 | 21-25 | V 4 | GOOD! 3 PTR by Garland, Darius |
| | 07:19 | 21-25 | V 4 | ASSIST by Curtis, Devyn |
| TIDNOVD by Handricks Poyuan | | | | ASSIST by Curtis, Devyii |
| URNOVR by Hendricks, Beyuan | 06:51 | | | MICCED 2 DTD by Lyons Komron |
| | 06:39 06:39 | | | MISSED 3 PTR by Lyons, Kamron REBOUND (OFF) by Johnson, Camron |
| DEDOLIND (DEE) by Hroy Datrick | 06:39 | | | |
| REBOUND (DEF) by Urey, Patrick | | | | MISSED LAYUP by Johnson, Camron |
| URNOVR by Jackson, Tre | 06:23 | 21 20 | \/ 7 | COODI 2 DTD by Corlord Dorivo |
| | 06:05 | 21-28 | V 7 | GOOD! 3 PTR by Garland, Darius |
| ALCCED HIMDED by Handricks Dayyon | 06:05 | | | ASSIST by Curtis, Devyn |
| MISSED JUMPER by Hendricks, Beyuan | 05:28 | | | |
| REBOUND (OFF) by Jackson, Tre | 05:28 | 22.20 | \ | |
| GOOD! LAYUP by Jackson, Tre [PNT] | 05:22 | 23-28 | V 5 | |
| IMEOUT 30sec | 05:22 | | | TIMEOUT MEDIA |
| DEDOUND (DEE) I II DII'I | 05:22 | | | TIMEOUT MEDIA |
| REBOUND (DEF) by Urey, Patrick | 05:04 | | | MISSED 3 PTR by Garland, Darius |
| GOOD! LAYUP by Hendricks, Beyuan [FB/PN | 04:56 | 25-28 | V 3 | |
| AISSED FT SHOT by Hendricks, Beyuan | 04:56 | | | FOUL by Archie, Michael (P1T1) |
| | 04:56 | | | REBOUND (DEF) by Johnson, Camron |
| | 04:29 | 25-30 | V 5 | GOOD! JUMPER by Johnson, Camron [PNT] |
| MISSED 3 PTR by Jackson, Tre | 03:56 | | | |
| REBOUND (OFF) by Brady, Randy | 03:56 | | | |
| GOOD! LAYUP by Brady, Randy [PNT] | 03:52 | 27-30 | V 3 | |
| REBOUND (DEF) by Brady, Randy | 03:22 | | | MISSED 3 PTR by Lyons, Kamron |
| GOOD! LAYUP by Brady, Randy [PNT] | 03:10 | 29-30 | V 1 | |
| OUL by Simpkins, Niko (P2T1) | 02:02 | | | MISSED FT SHOT by Johnson, Camron |
| | 02:02 | | | REBOUND (OFF) by (DEADBALL) |
| REBOUND (DEF) by Urey, Patrick | 02:02 | | | MISSED FT SHOT by Johnson, Camron |
| | 02:02 | | | SUB IN: Clifton, Nate |
| | 02:02 | | | SUB IN: Fitzgerald, Marcus |
| | 02:02 | | | SUB IN: Davis, Barnell (bj) |
| | 02:02 | | | SUB OUT: Curtis, Devyn |
| | 02:02 | | | SUB OUT: Archie, Michael |
| | 02:02 | | | SUB OUT: Lyons, Kamron |
| | 01:53 | | | FOUL by Davis, Barnell (bj) (P1T2) |
| | 01:53 | | | SUB IN : Reynolds, Cory |
| | 01:53 | | | SUB OUT: Johnson, Camron |
| OUL by Hendricks, Beyuan (P3T2) | 01:48 | | | |
| URNOVR by Hendricks, Beyuan | 01:48 | | | |
| | 01:32 | | | TURNOVR by Davis, Barnell (bj) |
| MISSED 3 PTR by Jackson, Tre | 01:18 | | | |
| REBOUND (OFF) by Simpkins, Niko | 01:18 | | | |
| LEBOONE (OTT) By OIMPINITE, WINCE | 01:08 | | | FOUL by Clifton, Nate (P1T3) |
| MISSED FT SHOT by Urey, Patrick | 01:01 | | | FOUL by Clifton, Nate (P2T4) |
| REBOUND (OFF) by (DEADBALL) | 01:01 | | | 1 OOL by Chiton, Nate (1214) |
| MISSED FT SHOT by Urey, Patrick | 01:01 | | | REBOUND (DEF) by Garland, Darius |
| 1193ED 11 SHOT by Grey, Father | 00:40 | | | TURNOVR by Fitzgerald, Marcus |
| MISSED JUMPER by Urey, Patrick | 00:40 | | | TORNOVIC by Trizgerald, Marcus |
| REBOUND (OFF) by Jackson, Tre | 00:32 | | | |
| | | 20.20 | TE | FOUL by Fitzgerald, Marcus (P2T5) |
| GOOD! FT SHOT by Jackson, Tre | 00:30 | 30-30 | T 5 | FOUL by Fitzgeraid, Marcus (P215) |
| GOOD! FT SHOT by Jackson, Tre | 00:30 | 31-30 | H 1 | CUD IN Contin Dec |
| | 00:30 | | | SUB IN: Curtis, Devyn |
| | 00:30 | | | SUB IN : Johnson, Camron |
| | 00:30 | | | SUB IN: Archie, Michael |
| | 00:30 | | | SUB IN : Lyons, Kamron |
| | 00:30 | | | SUB OUT: Reynolds, Cory |
| | | | | CUD OUT Clift N-t- |
| | 00:30 | | | SUB OUT: Clifton, Nate |
| | 00:30 | | | SUB OUT: Fitzgerald, Marcus |
| OUL by Jackson, Tre (P3T3) | | | | |

BA vs BAYLOR 20180303 7:30 pm at Lipscomb Univ. Allen Arena 3rd PERIOD Play-by-Play (Page 2)

| HOME TEAM: BAYLOR | Time | Score | Margin | VISITORS: BA |
|-------------------|-------|-------|--------|----------------------------------|
| | 00:00 | 31-31 | Т 6 | GOOD! FT SHOT by Garland, Darius |
| | 00:00 | 31-32 | V 1 | GOOD! FT SHOT by Garland, Darius |
| | 00:00 | 31-33 | V 2 | GOOD! FT SHOT by Garland, Darius |
| | 00:00 | | | SUB IN: Clifton, Nate |
| | 00:00 | | | SUB OUT: Curtis, Devyn |

BA 33, BAYLOR 31

| | In | Off | 2nd | Fast | | |
|-----------------|-------|-----|--------|-------|-------|-------------------------|
| 3rd period-only | Paint | T/O | Chance | Break | Bench | |
| BA | 2 | 3 | 3 | 0 | 0 | Score tied - 2 times. |
| BAYLOR | 8 | 2 | 6 | 2 | 0 | Lead changed - 2 times. |

BA vs BAYLOR 20180303 7:30 pm at Lipscomb Univ. Allen Arena 4th PERIOD Play-by-Play (Page 1)

| HOME TEAM, DAYLOD | - | Ccc=- | Monethe | VISITORS, RA |
|---|-------------|-------|---------|---|
| HOME TEAM: BAYLOR | <u>Time</u> | Score | wargin | VISITORS: BA |
| MISSED 3 PTR by Hendricks, Beyuan | 07:31 | | | REBOUND (DEF) by Johnson, Camron |
| | 07:19 | | | MISSED LAYUP by Garland, Darius |
| | 07:19 | | | REBOUND (OFF) by Johnson, Camron |
| | 07:15 | | | MISSED 3 PTR by Lyons, Kamron |
| | 07:15 | | | REBOUND (OFF) by Johnson, Camron |
| FOUL by Simpkins, Niko (P3T4) | 06:57 | 31-34 | V 3 | GOOD! FT SHOT by Johnson, Camron |
| | 06:57 | 31-35 | V 4 | GOOD! FT SHOT by Johnson, Camron |
| MISSED FT SHOT by Jackson, Tre | 06:39 | | | FOUL by Curtis, Devyn (P2T6) |
| REBOUND (OFF) by (DEADBALL) | 06:39 | | | |
| GOOD! FT SHOT by Jackson, Tre | 06:39 | 32-35 | V 3 | |
| | 06:08 | 32-38 | V 6 | GOOD! 3 PTR by Garland, Darius |
| | 06:08 | | | ASSIST by Johnson, Camron |
| | 06:04 | | | FOUL TECHNCL by Garland, Darius |
| GOOD! FT SHOT by Jackson, Tre | 06:04 | 33-38 | V 5 | FOUL by Garland, Darius (P3T7) |
| GOOD! FT SHOT by Jackson, Tre | 06:04 | 34-38 | V 4 | |
| GOOD! JUMPER by Simpkins, Niko | 05:49 | 36-38 | V 2 | |
| ASSIST by Urey, Patrick | 05:49 | | | |
| FOUL by Urey, Patrick (P2T5) | 05:23 | 36-39 | V 3 | GOOD! FT SHOT by Johnson, Camron |
| REBOUND (DEF) by Simpkins, Niko | 05:23 | | | MISSED FT SHOT by Johnson, Camron |
| MISSED 3 PTR by Hendricks, Beyuan | 05:04 | | | |
| REBOUND (OFF) by Simpkins, Niko | 05:04 | | | |
| GOOD! LAYUP by Simpkins, Niko [PNT] | 05:00 | 38-39 | V 1 | |
| eeeb. Errier by emplaine, take [1747] | 04:20 | 00 07 | • • | MISSED 3 PTR by Garland, Darius |
| | 04:20 | | | REBOUND (OFF) by Archie, Michael |
| FOUL by Simpkins, Niko (P4T6) | 03:50 | | | MISSED FT SHOT by Johnson, Camron |
| 1 OOL by Simpkins, Miko (1 410) | 03:50 | | | REBOUND (OFF) by (DEADBALL) |
| | 03:50 | 38-40 | V 2 | GOOD! FT SHOT by Johnson, Camron |
| | 03:50 | 30-40 | V Z | TIMEOUT media |
| COODLI AVUD by Prady Dandy [DNT] | | 40-40 | T 7 | Thire of the dia |
| GOOD! LAYUP by Brady, Randy [PNT] | 03:30 | 40-40 | 1 / | |
| ASSIST by Jackson, Tre | 03:30 | | | FOLL by Johnson Comron (D2T0) |
| MISSED FT SHOT by Brady, Randy | 03:30 | | | FOUL by Johnson, Camron (P3T8) |
| FOLU by lookeen Tro (D4T7) | 03:30 | 10 11 | \/ 1 | REBOUND (DEF) by Johnson, Camron |
| FOUL by Jackson, Tre (P4T7) | 02:28 | 40-41 | V 1 | GOOD! FT SHOT by Garland, Darius |
| TUDNOVDI | 02:28 | 40-42 | V 2 | GOOD! FT SHOT by Garland, Darius |
| TURNOVR by Jackson, Tre | 02:06 | | | |
| | 02:04 | 40.44 | | STEAL by Garland, Darius |
| | 02:02 | 40-44 | V 4 | GOOD! LAYUP by Garland, Darius [FB/PNT] |
| FOUL by Urey, Patrick (P3T8) | 02:02 | 40-45 | V 5 | GOOD! FT SHOT by Garland, Darius |
| MISSED 3 PTR by Jackson, Tre | 01:49 | | | REBOUND (DEF) by Johnson, Camron |
| FOUL by Jackson, Tre (P5T9) | 01:09 | 40-46 | V 6 | GOOD! FT SHOT by Garland, Darius |
| | 01:09 | 40-47 | V 7 | GOOD! FT SHOT by Garland, Darius |
| SUB IN: Pippenger, Wiley | 01:09 | | | |
| SUB OUT: Jackson, Tre | 01:09 | | | |
| TIMEOUT TEAM | 01:04 | | | |
| SUB IN: Ristanovic, Boris | 01:04 | | | |
| SUB OUT: Pippenger, Wiley | 01:04 | | | |
| GOOD! LAYUP by Hendricks, Beyuan [PNT] | 00:56 | 42-47 | V 5 | |
| TIMEOUT TEAM | 00:55 | | | |
| FOUL by Hendricks, Beyuan (P4T10) | 00:55 | | | MISSED FT SHOT by Garland, Darius |
| , | 00:55 | | | REBOUND (OFF) by (DEADBALL) |
| | 00:55 | 42-48 | V 6 | GOOD! FT SHOT by Garland, Darius |
| SUB IN: Pippenger, Wiley | 00:55 | | _ | SUB IN : Fitzgerald, Marcus |
| SUB IN: Pruitt, Blake | 00:55 | | | J |
| SUB OUT: Simpkins, Niko | 00:55 | | | |
| SOB COT. SIMPRIMS, MIKO | 00:52 | | | MISSED 3 PTR by Garland, Darius |
| | 00:52 | | | REBOUND (OFF) by Garland, Darius |
| | 00:32 | | | TURNOVR by Werts, Konata |
| FOUL by Ristanovic, Boris (P1T11) | | | | MISSED FT SHOT by Johnson, Camron |
| TOUL BY KISLAHOVIC, DULIS (PTTTT) | 00:31 | | | |
| | 00:31 | 40.40 | \/ 7 | REBOUND (OFF) by (DEADBALL) |
| | 00:31 | 42-49 | V 7 | GOOD! FT SHOT by Johnson, Camron |

BA vs BAYLOR 20180303 7:30 pm at Lipscomb Univ. Allen Arena 4th PERIOD Play-by-Play (Page 2)

| HOME TEAM: BAYLOR | Time | Score | Margin | VISITORS: BA |
|-----------------------------------|-------|-------|--------|---------------------------------|
| TURNOVR by Brady, Randy | 00:27 | | | |
| | 00:27 | | | TIMEOUT 30sec |
| | 00:27 | | | SUB OUT: Curtis, Devyn |
| FOUL by Brady, Randy (P3T12) | 00:22 | | | MISSED FT SHOT by Lyons, Kamron |
| | 00:22 | | | REBOUND (OFF) by (DEADBALL) |
| | 00:22 | 42-50 | V 8 | GOOD! FT SHOT by Lyons, Kamron |
| | 00:22 | | | SUB IN: Curtis, Devyn |
| | 00:22 | | | SUB OUT: Fitzgerald, Marcus |
| MISSED 3 PTR by Hendricks, Beyuan | 00:17 | | | |
| REBOUND (OFF) by Brady, Randy | 00:17 | | | |
| GOOD! FT SHOT by Brady, Randy | 00:12 | 43-50 | V 7 | FOUL by Garland, Darius (P4T9) |
| GOOD! FT SHOT by Brady, Randy | 00:12 | 44-50 | V 6 | |
| | 00:12 | | | SUB IN: Fitzgerald, Marcus |
| | 00:12 | | | SUB OUT: Curtis, Devyn |

BA 50, BAYLOR 44

| | In | Off | 2nd | Fast | | |
|-----------------|-------|-----|--------|-------|-------|-------------------------|
| 4th period-only | Paint | T/O | Chance | Break | Bench | |
| BA | 2 | 4 | 3 | 2 | 0 | Score tied - 1 time. |
| BAYLOR | 6 | 0 | 4 | 0 | 0 | Lead changed - 0 times. |

Official Basketball Box Score -- Thru 1st Period BA vs BAYLOR

20180303 7:30 pm at Lipscomb Univ. Allen Arena

BA 12 • 25-5

| | | | Total | 3-Ptr | | Reb | oun | ds . | | | | | | | |
|----|---------------------|---|--------|--------|--------|-------|-----|------|----|----|---|----|-----|-----|-----|
| ## | Player | | FG-FGA | FG-FGA | FT-FTA | Off [| Def | Tot | PF | TP | Α | TO | Blk | Stl | Min |
| 05 | Lyons, Kamron | * | 0-1 | 0-1 | 0-0 | 0 | 0 | 0 | 0 | 0 | Ο | 1 | 0 | 0 | 5 |
| 10 | Garland, Darius | * | 3-6 | 1-4 | 0-0 | 0 | Ο | 0 | 2 | 7 | 0 | 0 | 0 | 0 | 6 |
| 15 | Archie, Michael | * | 0-0 | 0-0 | 0-0 | 1 | Ο | 1 | 0 | 0 | 0 | 0 | 0 | 0 | 5 |
| 22 | Johnson, Camron | * | 1-2 | 0-0 | 0-0 | 0 | 1 | 1 | 0 | 2 | 0 | 0 | 0 | 0 | 6 |
| 35 | Curtis, Devyn | * | 0-0 | 0-0 | 0-0 | 0 | Ο | 0 | 1 | 0 | 0 | 0 | 0 | 1 | 6 |
| 03 | Davis, Barnell (bj) | | 0-0 | 0-0 | 0-0 | 0 | 1 | 1 | 0 | 0 | 0 | 0 | 0 | 0 | 2 |
| 23 | Reynolds, Cory | | 0-1 | 0-0 | 0-0 | 0 | Ο | 0 | 0 | 0 | 0 | 0 | 0 | 0 | 1 |
| 25 | Fitzgerald, Marcus | | 1-2 | 0-1 | 1-2 | 0 | 1 | 1 | 0 | 3 | 1 | 0 | 0 | 0 | 4 |
| 45 | Clifton, Nate | | 0-0 | 0-0 | 0-0 | 0 | Ο | 0 | 0 | 0 | 0 | 0 | 0 | 0 | 1 |
| | Team | | | | | 0 | 0 | 0 | | | | | | | |
| · | Totals | | 5-12 | 1-6 | 1-2 | 1 | 3 | 4 | 3 | 12 | 1 | 1 | 0 | 1 | |

1st - FG %: 5-12 41.7% Game: 5-12 41.7% 3FG %: 1-6 16.7% 1-6 16.7% FT %: 1-2 50.0% 1-2 50.0% Deadball Rebounds 1

BAYLOR 9 • 19-7

| | | | Total | 3-Ptr | | Reb | oun | ds | | | | | | | |
|----|-------------------|---|--------|--------|--------|-----|-----|-----|----|----|---|----|-----|-----|-----|
| ## | Player | | FG-FGA | FG-FGA | FT-FTA | Off | Def | Tot | PF | TP | Α | TO | Blk | StI | Min |
| 35 | Urey, Patrick | f | 1-3 | 0-0 | 0-0 | 0 | 1 | 1 | 1 | 2 | Ο | 1 | 0 | 0 | 8 |
| 42 | Simpkins, Niko | С | 0-0 | 0-0 | 0-0 | 1 | 1 | 2 | 0 | 0 | 0 | 1 | 0 | 0 | 3 |
| 05 | Jackson, Tre | g | 0-2 | 0-1 | 0-0 | 0 | Ο | 0 | 0 | 0 | 1 | 0 | 0 | 0 | 8 |
| 10 | Hendricks, Beyuan | g | 1-2 | 1-2 | 0-0 | 0 | 2 | 2 | 2 | 3 | 0 | 1 | 0 | 0 | 8 |
| 34 | Brady, Randy | g | 2-2 | 0-0 | 0-0 | 1 | Ο | 1 | 2 | 4 | 1 | 1 | 0 | 1 | 7 |
| 12 | Ristanovic, Boris | | 0-0 | 0-0 | 0-0 | 0 | 2 | 2 | 0 | 0 | 0 | 1 | 0 | 0 | 4 |
| 40 | Pippenger, Wiley | | 0-0 | 0-0 | 0-0 | 0 | Ο | 0 | 0 | 0 | 0 | 0 | 0 | 0 | 0+ |
| | Team | | | | | 0 | 0 | 0 | | | | | | | |
| | Totals | | 4-9 | 1-3 | 0-0 | 2 | 6 | 8 | 5 | 9 | 2 | 5 | 0 | 1 | - |

1st - FG %: 4-9 44.4% Game: 4-9 44.4% 3FG %: 1-3 33.3% 1-3 33.3% FT %: 0-0 0.0% 0-0 0.0% Deadball Rebounds 0

Officials

Technical fouls: BA-None. BAYLOR-None.

Attendance:

All-Tournament Team: Cedic Henderson - Briarcrest; Camron Johnson - Brentwood Academy; Niko Simpkins - Baylor; *** MVP Darius Garland - Brentwood Academy; Patrick Urey - Baylor; Marcus Fitzgerald - Brentwood Academy; Randy Brady - Baylor

| Score by periods | 1st | 2nd | 3rd | 4th | Total |
|------------------|-----|-----|-----|-----|-------|
| BA | 12 | 0 | 0 | 0 | 12 |
| BAYLOR | 9 | 0 | 0 | 0 | 9 |

In Off 2nd Fast Paint T/O Chance Break **Points** Bench ВА 8 5 0 2 3 2 **BAYLOR** 2 0 6 4

Last FG - BA 1st-01:41, BAYLOR 1st-03:09. Largest lead - BA by 3 1st-01:41, BAYLOR by 5 1st-03:09. BA led for 25:17. BAYLOR led for 03:22. Game was tied for -5:-34.

Score tied - 1 time. Lead changed - 1 time. Official Basketball Box Score -- Thru 2nd Period BA vs BAYLOR

20180303 7:30 pm at Lipscomb Univ. Allen Arena

BA 22 • 25-5

| | | | Total | 3-Ptr | | Reb | our | ıds į | | | | | | | |
|----|---------------------|---|--------|--------|--------|-------|-----|-------|----|----|---|----|-----|-----|-----|
| ## | Player | | FG-FGA | FG-FGA | FT-FTA | Off I | Def | Tot | PF | TP | Α | TO | Blk | Stl | Min |
| 05 | Lyons, Kamron | * | 0-2 | 0-1 | 0-0 | 2 | 0 | 2 | 0 | 0 | Ο | 1 | 0 | 0 | 10 |
| 10 | Garland, Darius | * | 5-10 | 2-6 | 3-3 | 0 | 2 | 2 | 2 | 15 | 0 | 1 | 0 | 0 | 12 |
| 15 | Archie, Michael | * | 0-0 | 0-0 | 0-0 | 1 | 1 | 2 | 0 | 0 | 0 | 0 | 0 | 0 | 10 |
| 22 | Johnson, Camron | * | 1-3 | 0-0 | 0-0 | 1 | 2 | 3 | 2 | 2 | 1 | 1 | 1 | 0 | 12 |
| 35 | Curtis, Devyn | * | 0-0 | 0-0 | 0-1 | 0 | 1 | 1 | 1 | 0 | 0 | 0 | 0 | 1 | 11 |
| 03 | Davis, Barnell (bj) | | 0-0 | 0-0 | 0-0 | 0 | 1 | 1 | 0 | 0 | 0 | 0 | 0 | 0 | 2 |
| 12 | Werts, Konata | | 0-1 | 0-1 | 0-0 | 0 | 0 | 0 | 0 | 0 | 0 | 0 | 0 | 0 | - |
| 23 | Reynolds, Cory | | 0-2 | 0-0 | 0-0 | 0 | 0 | 0 | 0 | 0 | 0 | 0 | 0 | 0 | 4 |
| 25 | Fitzgerald, Marcus | | 2-6 | 0-4 | 1-2 | 0 | 1 | 1 | 1 | 5 | 1 | 0 | 0 | 0 | 10 |
| 45 | Clifton, Nate | | 0-0 | 0-0 | 0-0 | 0 | 0 | 0 | 0 | 0 | 0 | 0 | 0 | 0 | 4 |
| | Team | | | | | 1 | 0 | 1 | | | | | | | |
| | Totals | | 8-24 | 2-12 | 4-6 | 5 | 8 | 13 | 6 | 22 | 2 | 3 | 1 | 1 | _ |

1st - FG %: 5-12 41.7% 2nd: 3-12 25.0% Game: 8-24 33.3% 3FG %: 1-6 16.7% 1-6 16.7% 2-12 16.7% FT %: 1-2 50.0% 75.0% 4-6 66.7% 3-4

Deadball Rebounds 2

BAYLOR 21 • 19-7

| | | | Total | 3-Ptr | | Rek | oour | nds | | | | | | | |
|----|-------------------|---|--------|--------|--------|-----|------|-----|----|----|---|----|-----|-----|-----|
| ## | Player | | FG-FGA | FG-FGA | FT-FTA | Off | Def | Tot | PF | TP | Α | TO | Blk | Stl | Min |
| 35 | Urey, Patrick | f | 2-5 | 0-0 | 1-2 | 0 | 1 | 1 | 1 | 5 | 1 | 1 | 0 | 0 | 16 |
| 42 | Simpkins, Niko | С | 2-2 | 0-0 | 0-0 | 1 | 5 | 6 | 1 | 4 | 0 | 2 | 0 | 0 | 11 |
| 05 | Jackson, Tre | g | 1-4 | 1-3 | 0-0 | 0 | 0 | 0 | 2 | 3 | 2 | 0 | 0 | 0 | 16 |
| 10 | Hendricks, Beyuan | g | 1-5 | 1-4 | 0-0 | 0 | 3 | 3 | 2 | 3 | 3 | 1 | 0 | 0 | 16 |
| 34 | Brady, Randy | g | 2-2 | 0-0 | 0-0 | 1 | 0 | 1 | 2 | 4 | 1 | 1 | 0 | 1 | 7 |
| 12 | Ristanovic, Boris | | 0-0 | 0-0 | 0-0 | 0 | 2 | 2 | 0 | 0 | 0 | 1 | 0 | 0 | 9 |
| 40 | Pippenger, Wiley | | 1-2 | 0-0 | 0-0 | 0 | 0 | 0 | 1 | 2 | 0 | 0 | 0 | 0 | 3 |
| | Team | | | | | 1 | 0 | 1 | | | | | | | |
| | Totals | | 9-20 | 2-7 | 1-2 | 3 | 11 | 14 | 9 | 21 | 7 | 6 | 0 | 1 | _ |

1st - FG %: 4-9 44.4% 2nd: 5-11 45.5% Game: 9-20 45.0% 3FG %: 1-3 33.3% 1-4 25.0% 2-7 28.6% FT %: 0-0 1-2 0.0% 1-2 50.0% 50.0% Deadball Rebounds 1

Officials:

Technical fouls: BA-None. BAYLOR-None.

Attendance

All-Tournament Team: Cedic Henderson - Briarcrest; Camron Johnson - Brentwood Academy; Niko Simpkins - Baylor; *** MVP Darius Garland - Brentwood Academy; Patrick Urey - Baylor; Marcus Fitzgerald - Brentwood Academy; Randy Brady - Baylor

| Score by periods | 1st | 2nd | 3rd | 4th | Total |
|------------------|-----|-----|-----|-----|-------|
| ВА | 12 | 10 | 0 | 0 | 22 |
| BAYLOR | 9 | 12 | 0 | 0 | 21 |

| | In | Off | 2nd | Fast | |
|---------------|-------|-----|--------|-------|-------|
| Points | Paint | T/O | Chance | Break | Bench |
| BA | 12 | 5 | 4 | 2 | 5 |
| BAVLOR | 12 | 1 | 1 | 1 | 2 |

Last FG - BA 2nd-00:52, BAYLOR 2nd-00:33. Largest lead - BA by 3 1st-01:41, BAYLOR by 5 1st-03:09. BA led for 18:34. BAYLOR led for 07:51. Game was tied for -3:-20. Score tied - 4 times. Lead changed - 3 times. Official Basketball Box Score -- Thru 3rd Period BA vs BAYLOR

20180303 7:30 pm at Lipscomb Univ. Allen Arena

BA 33 • 25-5

| | | Total | 3-Ptr | | Rebounds | | | | | | | | | |
|----|---------------------|--------|--------|--------|----------|-----|-----|----|----|---|----|-----|-----|-----|
| ## | Player | FG-FGA | FG-FGA | FT-FTA | Off | Def | Tot | PF | TP | Α | TO | Blk | Stl | Min |
| 05 | Lyons, Kamron * | 0-4 | 0-3 | 0-0 | 2 | 0 | 2 | 0 | 0 | 0 | 1 | 0 | 0 | 17 |
| 10 | Garland, Darius * | 7-13 | 4-9 | 6-6 | 0 | 3 | 3 | 2 | 24 | 0 | 1 | 0 | 0 | 20 |
| 15 | Archie, Michael * | 0-0 | 0-0 | 0-0 | 1 | 1 | 2 | 1 | 0 | 0 | 0 | 0 | 0 | 16 |
| 22 | Johnson, Camron * | 2-6 | 0-0 | 0-2 | 2 | 3 | 5 | 2 | 4 | 1 | 1 | 1 | 0 | 19 |
| 35 | Curtis, Devyn * | 0-0 | 0-0 | 0-1 | 1 | 1 | 2 | 1 | 0 | 2 | 0 | 0 | 1 | 17 |
| 03 | Davis, Barnell (bj) | 0-0 | 0-0 | 0-0 | 0 | 1 | 1 | 1 | 0 | 0 | 1 | 0 | 0 | 4 |
| 12 | Werts, Konata | 0-1 | 0-1 | 0-0 | 0 | 0 | 0 | 0 | 0 | 0 | 0 | 0 | 0 | - |
| 23 | Reynolds, Cory | 0-2 | 0-0 | 0-0 | 0 | 0 | 0 | 0 | 0 | 0 | 0 | 0 | 0 | 6 |
| 25 | Fitzgerald, Marcus | 2-6 | 0-4 | 1-2 | 0 | 1 | 1 | 2 | 5 | 1 | 1 | 0 | 0 | 11 |
| 45 | Clifton, Nate | 0-0 | 0-0 | 0-0 | 0 | 0 | 0 | 2 | 0 | 0 | 0 | 0 | 0 | 6 |
| | Team | | | | 1 | 0 | 1 | | | | | | | |
| | Totals | 11-32 | 4-17 | 7-11 | 7 | 10 | 17 | 11 | 33 | 4 | 5 | 1 | 1 | - |
| | | | | | | | | | | | | | | |

| 1st - FG %: | 5-12 | 41.7% | 2nd: | 3-12 | 25.0% | 3rd: | 3-8 | 37.5% | Game: | 11-32 | 34.4% |
|-------------|------|-------|------|------|-------|------|-----|-------|-------|-------|-------|
| 3FG %: | 1-6 | 16.7% | | 1-6 | 16.7% | | 2-5 | 40.0% | | 4-17 | 23.5% |
| FT %: | 1-2 | 50.0% | | 3-4 | 75.0% | | 3-5 | 60.0% | | 7-11 | 63.6% |

Deadball Rebounds 3

BAYLOR 31 • 19-7

| | | Total | 3-Ptr | | Rebounds | | | | | | | | | |
|----|---------------------|--------|--------|--------|----------|-----|-----|----|----|---|----|-----|-----|-----|
| ## | Player | FG-FGA | FG-FGA | FT-FTA | Off | Def | Tot | PF | TP | Α | TO | Blk | Stl | Min |
| 35 | Urey, Patrick f | 2-6 | 0-0 | 1-4 | 0 | 4 | 4 | 1 | 5 | 1 | 1 | 0 | 0 | 24 |
| 42 | Simpkins, Niko c | 2-2 | 0-0 | 0-0 | 2 | 5 | 7 | 2 | 4 | 0 | 2 | 0 | 0 | 19 |
| 05 | Jackson, Tre g | 2-7 | 1-5 | 2-2 | 2 | 0 | 2 | 3 | 7 | 2 | 1 | 0 | 0 | 24 |
| 10 | Hendricks, Beyuan g | 2-7 | 1-4 | 0-1 | 0 | 3 | 3 | 3 | 5 | 3 | 3 | 0 | 0 | 24 |
| 34 | Brady, Randy g | 4-4 | 0-0 | 0-0 | 2 | 1 | 3 | 2 | 8 | 1 | 1 | 0 | 1 | 15 |
| 12 | Ristanovic, Boris | 0-0 | 0-0 | 0-0 | 0 | 2 | 2 | 0 | 0 | 0 | 1 | 0 | 0 | 9 |
| 40 | Pippenger, Wiley | 1-2 | 0-0 | 0-0 | 0 | 0 | 0 | 1 | 2 | 0 | 0 | 0 | 0 | 3 |
| | Team | | | | 1 | 0 | 1 | | | | | | | |
| | Totals | 13-28 | 2-9 | 3-7 | 7 | 15 | 22 | 12 | 31 | 7 | 9 | Ο | 1 | - |

| 1st - FG %: | 4-9 | 44.4% | 2nd: | 5-11 | 45.5% | 3rd: | 4-8 | 50.0% | Game: | 13-28 | 46.4% |
|-------------|-----|-------|------|------|-------|------|-----|-------|-------|-------|-------|
| 3FG %: | 1-3 | 33.3% | | 1-4 | 25.0% | | 0-2 | 0.0% | | 2-9 | 22.2% |
| FT %: | 0-0 | 0.0% | | 1-2 | 50.0% | | 2-5 | 40.0% | | 3-7 | 42.9% |

Deadball Rebounds 2

Officials:

Technical fouls: BA-None. BAYLOR-None.

Attendance

All-Tournament Team: Cedic Henderson - Briarcrest; Camron Johnson - Brentwood Academy; Niko Simpkins - Baylor; *** MVP Darius Garland - Brentwood Academy; Patrick Urey - Baylor; Marcus Fitzgerald - Brentwood Academy; Randy Brady - Baylor

| Score by periods | 1st | 2nd | 3rd | 4th | Total |
|------------------|-----|-----|-----|-----|-------|
| ВА | 12 | 10 | 11 | 0 | 33 |
| BAYLOR | 9 | 12 | 10 | 0 | 31 |

| | In | Off | 2nd | Fast | |
|---------------|-------|-----|--------|-------|-------|
| Points | Paint | T/O | Chance | Break | Bench |
| BA | 14 | 8 | 7 | 2 | 5 |
| BAYLOR | 20 | 6 | 10 | 6 | 2 |

2017 Division II Class AA State Boys' Basketball Tournament



March 2 - March 4, 2017 · Lipscomb University - Allen Arena



Official Basketball Box Score -- Game Totals -- Final Statistics Ensworth vs Brentwood Academy 03022017 11:30 AM at Lipscomb Univ.

Ensworth 42 • 18-10

| l Min |
|---------------|
| |
| 30 |
| 14 |
| 8 |
| 28 |
| 23 |
| 1 |
| 18 |
| 20 |
| 16 |
| 0+ |
| 2 |
| |
| 160 |
| Deadball |
| Rebounds 3 |
| |

Brentwood Academy 56 • 29-2

| | | Total | 3-Ptr | Rebounds | | | | | | | | | | |
|----|---------------------|--------|--------|----------|-----|-----|-----|----|----|---|----|-----|-----|-----|
| ## | Player | FG-FGA | FG-FGA | FT-FTA | Off | Def | Tot | PF | TP | Α | TO | Blk | Stl | Min |
| 10 | Garland, Darius * | 7-17 | 1-7 | 8-9 | 1 | 2 | 3 | 2 | 23 | 0 | 3 | 0 | 4 | 30 |
| 15 | Suedekum, Garrett * | 1-2 | 0-0 | 4-6 | 1 | 0 | 1 | 4 | 6 | 0 | 0 | 0 | 0 | 17 |
| 21 | Schoenwald, Gavin * | 2-4 | 0-0 | 2-2 | 2 | 4 | 6 | 3 | 6 | 0 | 0 | 0 | 1 | 28 |
| 22 | Johnson, Camron * | 4-11 | 0-1 | 5-6 | 2 | 2 | 4 | 2 | 13 | 1 | 4 | 0 | 4 | 26 |
| 33 | Pierson, Tate * | 1-2 | 0-0 | 1-2 | 1 | 4 | 5 | 3 | 3 | 0 | 0 | 0 | 1 | 15 |
| 05 | Lyons, Kamron | 0-1 | 0-1 | 0-0 | 0 | 0 | 0 | 1 | 0 | 0 | 0 | 0 | 0 | 7 |
| 12 | Archie, Michael | 0-0 | 0-0 | 0-0 | 0 | Ο | 0 | 0 | 0 | 0 | 1 | 0 | 0 | 4 |
| 20 | Oatsvall, Jeremiah | 1-6 | 0-3 | 2-2 | 3 | 2 | 5 | 0 | 4 | 5 | 2 | 0 | 3 | 22 |
| 24 | McDonald, Jack | 0-1 | 0-1 | 0-0 | 0 | Ο | 0 | 2 | 0 | 0 | 0 | 0 | 3 | 5 |
| 25 | Conklin, Will | 0-0 | 0-0 | 0-0 | 0 | 0 | 0 | 0 | 0 | 0 | 0 | 0 | 0 | 1 |
| 32 | Mtetwa, Kristian | 0-0 | 0-0 | 0-0 | 0 | Ο | 0 | 0 | 0 | 0 | 0 | 0 | 0 | 1 |
| 35 | Pittman, Jeremiah | 0-0 | 0-0 | 0-0 | 0 | 0 | 0 | 0 | 0 | 0 | 0 | 0 | 0 | 3 |
| 42 | Reynolds, Cory | 0-0 | 0-0 | 1-2 | 0 | Ο | 0 | 0 | 1 | 0 | 0 | 0 | 1 | 1 |
| | Team | | | | 1 | 1 | 2 | | | | | | | |
| | Totals | 16-44 | 1-13 | 23-29 | 11 | 15 | 26 | 17 | 56 | 6 | 10 | 0 | 17 | 160 |

| Deadball | 36.4% | Game: 16-44 | 50.0% | 4th: 5-10 | 30.8% | 3rd: 4-13 | 36.4% | 2nd: 4-11 | 30.0% | Ist - FG %: 3-10 | 1 |
|----------|-------|-------------|-------|-----------|--------|-----------|-------|-----------|-------|------------------|---|
| Rebounds | 7.7% | 1-13 | 0.0% | 0-0 | 16.7% | 1-6 | 0.0% | 0-3 | 0.0% | 3FG %: 0-4 | |
| 3 | 79.3% | 23-29 | 75.0% | 12-16 | 100.0% | 2-2 | 81.8% | 9-11 | 0.0% | FT %: 0-0 | |

Officials:

Technical fouls: Ensworth-None. Brentwood Academy-None.

Attendance:

| Score by periods | 1st | 2nd | 3rd | 4th | Total |
|-------------------|-----|-----|-----|-----|-------|
| Ensworth | 7 | 10 | 11 | 14 | 42 |
| Brentwood Academy | 6 | 17 | 11 | 22 | 56 |

| | In | Off | 2nd | Fast | |
|---------------|-------|-----|--------|-------|-------|
| Points | Paint | T/O | Chance | Break | Bench |
| ENSWOR | 18 | 9 | 9 | 2 | 13 |
| BA | 28 | 21 | 11 | 6 | 5 |

Ensworth vs Brentwood Academy 03022017 11:30 AM at Lipscomb Univ. 1st PERIOD Play-by-Play (Page 1)

| T: | C | N / a mari | HOMENICITOR | T: |
|------|-------|------------|---|------|
| | Score | iviargi | HOME/VISITOR | Time |
| 07:3 | | | MISSED JUMPER by Johnson, Camron | 02:2 |
| 07:3 | | | REBOUND (DEF) by Calloway, Keyonte | 02:1 |
| 07:3 | | | TURNOVR by Starling, Imani | 02:0 |
| 07:2 | 2.0 | 11.2 | STEAL by Garland, Darius | 02:0 |
| 07:2 | 2-0 | H 2 | GOOD! JUMPER by Suedekum, Garrett | 02:0 |
| 07:1 | | | SUB IN : Owens, Rodney | 02:0 |
| 07:1 | | | SUB IN: King, Jaylon | 02:0 |
| 07:1 | | | SUB OUT: Calloway, Keyonte | 01:5 |
| 07:1 | | | SUB OUT: Upkins, Caleb | 01:4 |
| 07:1 | | | MISSED JUMPER by Zager, Warren | 01:4 |
| 07:1 | 4.0 | | REBOUND (OFF) by Johnson, Camron | 01:2 |
| 06:4 | 4-0 | H 4 | GOOD! JUMPER by Pierson, Tate [PNT] | 01:2 |
| 06:2 | | | TURNOVR by Wiseman, James | 01:0 |
| 06:2 | | | STEAL by Schoenwald, Gavin | 01:0 |
| 06:2 | | | FOUL by Owens, Rodney (P1T1) | 01:0 |
| 06:2 | | | SUB IN: Calloway, Keyonte | 01:0 |
| 06:2 | | | SUB IN: Lawrence, Keshawn | 00:5 |
| 06:2 | | | SUB OUT: Starling, Imani | 00:5 |
| 06:2 | | | SUB OUT: King, Jaylon | 00:5 |
| 06:0 | | | MISSED LAYUP by Garland, Darius | 00:5 |
| 06:0 | | | REBOUND (DEF) by Wiseman, James | 00:5 |
| 05:3 | 4-2 | H 2 | GOOD! JUMPER by Wiseman, James | 00:5 |
| 05:3 | | | ASSIST by Calloway, Keyonte | 00:5 |
| 05:3 | | | TURNOVR by Johnson, Camron | 00:5 |
| 05:3 | | | SUB IN : Starling, Imani | 00:1 |
| 05:3 | | | SUB OUT: Calloway, Keyonte | 00:1 |
| 05:1 | | | SUB IN: McDonald, Jack | 00:1 |
| 05:1 | | | SUB IN : Archie, Michael | 00:0 |
| 05:1 | | | SUB IN: Oatsvall, Jeremiah | 00:0 |
| 05:1 | | | SUB OUT: Suedekum, Garrett | |
| 05:1 | | | SUB OUT: Pierson, Tate | |
| 05:1 | | | SUB OUT: Johnson, Camron | |
| 05:1 | | | TURNOVR by Zager, Warren | |
| 04:5 | | | TURNOVR by Garland, Darius | |
| 04:5 | | | STEAL by Starling, Imani | |
| 04:5 | 4-4 | T 1 | GOOD! LAYUP by Starling, Imani [FB/PNT] | |
| 04:3 | | | MISSED 3 PTR by Garland, Darius | |
| 04:3 | | | REBOUND (DEF) by Wiseman, James | |
| 04:1 | | | FOUL by McDonald, Jack (P1T1) | |
| 04:1 | | | SUB IN : King, Jaylon | |
| 04:1 | | | SUB OUT: Owens, Rodney | |
| 03:5 | | | TURNOVR by Lawrence, Keshawn | |
| 03:5 | | | STEAL by Oatsvall, Jeremiah | |
| 03:4 | | | MISSED 3 PTR by McDonald, Jack | |
| 03:4 | | | REBOUND (DEF) by Zager, Warren | |
| 03:3 | | | FOUL by Wiseman, James (P1T2) | |
| 03:3 | | | TURNOVR by Wiseman, James | |
| 03:3 | | | SUB IN: Owens, Rodney | |
| 03:3 | | | SUB IN : Calloway, Keyonte | |
| 03:3 | | | SUB OUT: Wiseman, James | |
| 03:3 | | | SUB OUT: Lawrence, Keshawn | |
| 03:3 | | | SUB IN : Pierson, Tate | |
| 03:3 | | | SUB IN : Suedekum, Garrett | |
| 03:3 | | | SUB IN : Johnson, Camron | |
| 03:3 | | | SUB OUT: McDonald, Jack | |
| 03:3 | | | SUB OUT: Schoenwald, Gavin | |
| 03:3 | | | SUB OUT: Garland, Darius | |
| 03:1 | | | TURNOVR by Archie, Michael | |
| 03:1 | | | SUB IN: Lawrence, Keshawn | |
| 03:1 | | | SUB OUT: Zager, Warren | |
| 02:4 | | | TURNOVR by King, Jaylon | |
| 02:4 | | | STEAL by Oatsvall, Jeremiah | |
| 02:4 | | | FOUL by Owens, Rodney (P2T3) | |
| 02:4 | | | SUB IN: Wiseman, James | |
| 02:4 | | | SUB OUT: Owens, Rodney | |
| 02:4 | | | SUB IN : Garland, Darius | |
| 02:4 | | | SUB OUT: Archie, Michael | |
| 02:2 | | | MISSED 3 PTR by Oatsvall, Jeremiah | |
| | | | | |

| Time | Score | Margi | HOME/VISITOR |
|------|-------|-------|--|
| 02:2 | | | REBOUND (DEF) by King, Jaylon |
| 02:1 | | | TURNOVR by Wiseman, James |
| 02:0 | | | FOUL by Starling, Imani (P1T4) |
| 02:0 | | | SUB IN : Zager, Warren |
| 02:0 | | | SUB OUT: King, Jaylon |
| 02:0 | 6-4 | H 2 | GOOD! LAYUP by Garland, Darius [PNT] |
| 02:0 | | | ASSIST by Oatsvall, Jeremiah |
| 01:5 | | | FOUL by Johnson, Camron (P1T2) |
| 01:4 | 6-6 | T 2 | GOOD! LAYUP by Lawrence, Keshawn [PNT] |
| 01:4 | | | ASSIST by Zager, Warren |
| 01:2 | | | MISSED 3 PTR by Johnson, Camron |
| 01:2 | | | REBOUND (DEF) by Lawrence, Keshawn |
| 01:0 | | | TURNOVR by Wiseman, James |
| 01:0 | | | STEAL by Johnson, Camron |
| 01:0 | | | MISSED LAYUP by Garland, Darius |
| 01:0 | | | REBOUND (DEF) by Calloway, Keyonte |
| 00:5 | | | FOUL by Pierson, Tate (P1T3) |
| 00:5 | 6-7 | V 1 | GOOD! FT SHOT by Lawrence, Keshawn |
| 00:5 | | | MISSED FT SHOT by Lawrence, Keshawn |
| 00:5 | | | REBOUND (DEF) by Schoenwald, Gavin |
| 00:5 | | | SUB IN : King, Jaylon |
| 00:5 | | | SUB OUT: Wiseman, James |
| 00:5 | | | SUB IN : Schoenwald, Gavin |
| 00:5 | | | SUB OUT: Pierson, Tate |
| 00:1 | | | TURNOVR by Johnson, Camron |
| 00:1 | | | SUB IN: Wiseman, James |
| 00:1 | | | SUB OUT: King, Jaylon |
| 00:0 | | | MISSED JUMPER by Starling, Imani |
| 00:0 | | | REBOUND (OFF) by (DEADBALL) |

| | In | Off | 2nd | Fast | |
|-------------------|-------|-----|--------|-------|-------|
| 1st period-only | Paint | T/O | Chance | Break | Bench |
| Ensworth | 4 | 2 | 0 | 2 | 3 |
| Brentwood Academy | 4 | 4 | 2 | 0 | 0 |

Ensworth vs Brentwood Academy 03022017 11:30 AM at Lipscomb Univ. 2nd PERIOD Play-by-Play (Page 1)

03:3

03:2

SUB OUT: Lyons, Kamron

MISSED LAYUP by Starling, Imani

| ZIIU | | וטט | iay-by-i iay (i age i) | | | | |
|--------------|-------|-------|--|--------------|----------------|-------------|---|
| Time | Score | Margi | HOME/VISITOR | Time | Score | Margi | HOME/VISITOR |
| 08:0 | | | SUB IN: Lawrence, Keshawn | 03:2 | | | REBOUND (DEF) by Johnson, Camron |
| 08:0 | | | SUB OUT: Upkins, Caleb | 03:2 | 10 15 | V/ 2 | FOUL by Zager, Warren (P1T8) |
| 08:0 | | | SUB IN : Oatsvall, Jeremiah SUB OUT: Pierson, Tate | | 13-15 14-15 | V 2 V 1 | GOOD! FT SHOT by Johnson, Camron GOOD! FT SHOT by Johnson, Camron |
| 07:5 | | | FOUL by Suedekum, Garrett (P1T4) | 03.2 | 14-13 | VI | TURNOVR by Upkins, Caleb |
| 07:5 | 6-8 | V 2 | GOOD! FT SHOT by Zager, Warren | 03:1 | | | STEAL by Johnson, Camron |
| 07:5 | 6-9 | V 3 | GOOD! FT SHOT by Zager, Warren | 03:0 | | | FOUL by Lawrence, Keshawn (P1T9) |
| 07:5 | | | SUB IN : King, Jaylon | | 15-15 | Т3 | GOOD! FT SHOT by Johnson, Camron |
| 07:5 | | | SUB OUT: Calloway, Keyonte | 03:0 | 16-15 | H 1 | GOOD! FT SHOT by Johnson, Camron |
| 07:2 | 8-9 | V 1 | GOOD! JUMPER by Garland, Darius [PNT] | 03:0 | | | SUB IN : Calloway, Keyonte |
| 07:1 | | | FOUL by King, Jaylon (P1T5) | 03:0 | | | SUB OUT: Upkins, Caleb |
| 07:1 | | | MISSED FT SHOT by Garland, Darius | 02:3 | | | MISSED JUMPER by Starling, Imani |
| 07:1 | | | REBOUND (DEF) by Starling, Imani | 02:3 | | | REBOUND (DEF) by Pierson, Tate |
| 07:1 07:1 | | | MISSED JUMPER by Lawrence, Keshawn | 02:3 02:3 | | | FOUL by Zager, Warren (P2T10) MISSED FT SHOT by Pierson, Tate |
| 07:1 | | | REBOUND (OFF) by King, Jaylon MISSED JUMPER by King, Jaylon | 02.3 | | | REBOUND (OFF) by (DEADBALL) |
| 07:0 | | | REBOUND (OFF) by (TEAM) | | 17-15 | H 2 | GOOD! FT SHOT by Pierson, Tate |
| 07:0 | | | SUB IN : Calloway, Keyonte | 02:1 | 17 13 | 112 | SUB IN : King, Jaylon |
| 07:0 | | | SUB OUT: King, Jaylon | 02:1 | | | SUB OUT: Owens, Rodney |
| 06:5 | | | TURNOVR by Calloway, Keyonte | 02:0 | | | MISSED 3 PTR by Starling, Imani |
| 06:5 | | | STEAL by Oatsvall, Jeremiah | 02:0 | | | REBOUND (DEF) by Pierson, Tate |
| 06:4 | 10-9 | H 1 | GOOD! LAYUP by Garland, Darius [FB/PNT] | 01:5 | | | FOUL by Calloway, Keyonte (P1T11) |
| 06:4 | | | ASSIST by Oatsvall, Jeremiah | | 18-15 | H 3 | GOOD! FT SHOT by Schoenwald, Gavin |
| | 10-11 | V 1 | GOOD! JUMPER by Zager, Warren [PNT] | | 19-15 | H 4 | GOOD! FT SHOT by Schoenwald, Gavin |
| 06:3 | | | MISSED LAYUP by Johnson, Camron | 01:5 | | | SUB IN: Wiseman, James |
| 06:3 06:3 | | | REBOUND (DEF) by Wiseman, James TURNOVR by Wiseman, James | 01:5 01:4 | | | SUB OUT: Lawrence, Keshawn TURNOVR by Calloway, Keyonte |
| 06:2 | | | STEAL by Garland, Darius | 01:3 | | | STEAL by Johnson, Camron |
| 06:1 | | | TURNOVR by Johnson, Camron | 01:3 | | | MISSED LAYUP by Johnson, Camron |
| 06:1 | | | SUB IN : Pierson, Tate | 01:3 | | | REBOUND (OFF) by Pierson, Tate |
| 06:1 | | | SUB OUT: Oatsvall, Jeremiah | 01:3 | | | MISSED LAYUP by Pierson, Tate |
| 06:0 | | | FOUL by Suedekum, Garrett (P2T5) | 01:3 | | | REBOUND (OFF) by (TEAM) |
| 05:3 | | | FOUL by Suedekum, Garrett (P3T6) | 01:3 | | | SUB IN : Lawrence, Keshawn |
| 05:3 | | | SUB IN: Upkins, Caleb | 01:3 | | | SUB IN: Owens, Rodney |
| 05:3 | | | SUB IN: King, Jaylon | 01:3 | | | SUB OUT: Wiseman, James |
| 05:3 05:3 | | | SUB OUT: Zager, Warren SUB OUT: Calloway, Keyonte | 01:3 01:2 | | | SUB OUT: Calloway, Keyonte MISSED LAYUP by Schoenwald, Gavin |
| 05:3 | | | SUB IN : Oatsvall, Jeremiah | 01:2 | | | REBOUND (OFF) by Schoenwald, Gavin |
| 05:3 | | | SUB OUT: Suedekum, Garrett | | 21-15 | Н 6 | GOOD! LAYUP by Schoenwald, Gavin [PNT] |
| 05:2 | | | FOUL by Schoenwald, Gavin (P1T7) | 01:1 | 20 | | MISSED JUMPER by Starling, Imani |
| 05:2 | 10-12 | V 2 | GOOD! FT SHOT by Wiseman, James | 01:1 | | | REBOUND (DEF) by Garland, Darius |
| | 10-13 | V 3 | GOOD! FT SHOT by Wiseman, James | | 23-15 | H 8 | GOOD! LAYUP by Johnson, Camron [FB/PNT] |
| 05:2 | | | SUB IN: Zager, Warren | 00:3 | | | FOUL by Johnson, Camron (P2T8) |
| 05:2 | | | SUB OUT: Upkins, Caleb | | 23-16 | H 7 | GOOD! FT SHOT by King, Jaylon |
| 05:1 | | | TURNOVR by Oatsvall, Jeremiah | | 23-17 | H 6 | GOOD! FT SHOT by King, Jaylon |
| 05:1 | 10-15 | V 5 | STEAL by Zager, Warren GOOD! JUMPER by Starling, Imani [PNT] | 00:3 | | | SUB IN : Upkins, Caleb SUB IN : McDaniel, Lewis |
| 05:0 | 10-13 | V J | MISSED 3 PTR by Garland, Darius | 00:3 | | | SUB OUT: Zager, Warren |
| 05:0 | | | REBOUND (DEF) by King, Jaylon | 00:3 | | | SUB OUT: Owens, Rodney |
| 05:0 | | | SUB IN: Upkins, Caleb | 00:3 | | | SUB IN : Lyons, Kamron |
| 05:0 | | | SUB OUT: Lawrence, Keshawn | 00:3 | | | SUB OUT: Johnson, Camron |
| 04:5 | | | FOUL by Wiseman, James (P2T6) | 00:0 | | | MISSED 3 PTR by Garland, Darius |
| 04:5 | | | TURNOVR by Wiseman, James | 00:0 | | | REBOUND (OFF) by Oatsvall, Jeremiah |
| 04:5 | | | SUB IN : Lyons, Kamron | 00:0 | | | TURNOVR by Oatsvall, Jeremiah |
| 04:5 | | | SUB OUT: Johnson, Camron | | | | In Off and Foot |
| 04:5 04:5 | | | SUB IN : Owens, Rodney SUB OUT: Wiseman, James | | ე, | nd perio | In Off 2nd Fast od-only Paint T/O Chance Break Bench |
| 03:5 | | | MISSED 3 PTR by Lyons, Kamron | | 21 | | od-only Paint T/O Chance Break Bench sworth 4 4 0 0 2 |
| 03.5 | | | REBOUND (DEF) by Owens, Rodney | | Brentw | ood Aca | |
| 03:4 | | | TURNOVR by Owens, Rodney | | O. 11.VV | , , , , , , | |
| 03:3 | | | STEAL by Pierson, Tate | | | | |
| 03:3 | | | FOUL by King, Jaylon (P2T7) | | | | |
| 03:3 | 11-15 | V 4 | GOOD! FT SHOT by Garland, Darius | | | | |
| 03:3 | 12-15 | V 3 | GOOD! FT SHOT by Garland, Darius | | | | |
| 03:3 | | | SUB IN: Lawrence, Keshawn | | | | |
| 03:3 | | | SUB OUT: King, Jaylon | | | | |
| 03:3 | | | SUB IN: Johnson, Camron | | | | |

Ensworth vs Brentwood Academy 03022017 11:30 AM at Lipscomb Univ. 3rd PERIOD Play-by-Play (Page 1)

| Time : | Caara | | HOMENICITOD | T: | C = = = = | 11000: | LIONAE | AUCITOD |
|--------------|-------|-------|--|--------------|-----------|----------|--------|-----------------------------|
| 08:0 | Score | wargi | HOME/VISITOR SUB OUT: Upkins, Caleb | 03:1 | Score | iviargi | | /VISITOR . by McDor |
| 08:0 | | | SUB IN : Owens, Rodney | 03:1 | | | | D LAYUP |
| 07:1 | 26-17 | H 9 | GOOD! 3 PTR by Garland, Darius | 03:1 | | | | OUND (DE |
| 07:0 | | | MISSED JUMPER by Zager, Warren | 02:4 | | | | IN : Starlin |
| 07:0 | | | REBOUND (OFF) by Zager, Warren | 02:4 | | | SUB | OUT: Call |
| 06:5 | | | FOUL by Pierson, Tate (P2T1) | 02:4 | | | | by McDona |
| 06:5 | | | MISSED FT SHOT by Zager, Warren | 02:4 | | | | IN: Ower |
| 06:5 | | | REBOUND (OFF) by (DEADBALL) | 02:4 | | | | OUT: Upk |
| 06:5 | | | MISSED FT SHOT by Zager, Warren | 02:4 | | | | NOVR by |
| 06:5 | | | REBOUND (DEF) by Pierson, Tate | 02:3 | 20.05 | | | by McDor |
| 06:5 | | | MISSED 3 PTR by Garland, Darius | 01:5 | 32-25 | H 7 | | ! JUMPER |
| 06:5 06:2 | | | REBOUND (DEF) by Zager, Warren FOUL by Schoenwald, Gavin (P2T2) | 01:4 01:4 | | | | by Lyons, I I : Lyons, I |
| 06:2 | | | MISSED JUMPER by Wiseman, James | 01:4 | | | | ut: Lyons, r UT: Johns |
| 06:2 | | | REBOUND (DEF) by Schoenwald, Gavin | 01:4 | | | | by Garland |
| 06:2 | | | SUB IN: Upkins, Caleb | 01:4 | 32-26 | Н6 | | DI FT SH |
| 06:2 | | | SUB OUT: Owens, Rodney | 01:4 | | | | SED FT SI |
| 06:1 | | | TURNOVR by Johnson, Camron | 01:4 | | | | OUND (OF |
| 06:1 | | | STEAL by Starling, Imani | 01:4 | 32-28 | H 4 | | D! LAYUF |
| 06:1 | | | MISSED JUMPER by Wiseman, James | 01:3 | | | FOU | L by Starli |
| 06:1 | | | REBOUND (OFF) by Zager, Warren | 01:3 | | | | IN : King, |
| 06:1 | 26-19 | H 7 | GOOD! JUMPER by Zager, Warren [PNT] | 01:3 | | | | OUT: Wis |
| 06:1 | | | FOUL by Suedekum, Garrett (P4T3) | 01:1 | | | | L by Zage |
| 06:1 | 26-20 | H 6 | GOOD! FT SHOT by Zager, Warren | 01:0 | | | | by Garland |
| 06:1 | | | SUB IN: Owens, Rodney | 01:0 | | | | DVR by Ga |
| 06:1 | | | SUB OUT: Upkins, Caleb | 01:0 | | | | IN : Wise |
| 06:1 | | | SUB IN : Oatsvall, Jeremiah SUB OUT: Suedekum, Garrett | 01:0 | | | | OUT: Ow |
| 06:1 05:5 | | | FOUL by Calloway, Keyonte (P2T1) | 00:5 00:4 | | | | NOVR by by by McDor |
| 05:4 | | | MISSED 3 PTR by Oatsvall, Jeremiah | 00:4 | | | | D 3 PTR b |
| 05:4 | | | REBOUND (DEF) by Wiseman, James | 00:4 | | | | OUND (DE |
| 05:2 | 26-22 | H 4 | GOOD! JUMPER by Owens, Rodney [PNT] | 00:3 | | | | NOVR by |
| 05:2 | | | FOUL by Starling, Imani (P2T2) | 00:3 | | | | IN : Ower |
| 05:2 | 28-22 | H 6 | GOOD! LAYUP by Johnson, Camron [PNT] | 00:3 | | | | OUT: Wis |
| 05:2 | | | ASSIST by Oatsvall, Jeremiah | 00:3 | | | SUB IN | l : Johnsor |
| 05:0 | 28-24 | H 4 | GOOD! JUMPER by Zager, Warren | 00:3 | | | SUB IN | I : Oatsvall |
| 04:3 | | | MISSED 3 PTR by Garland, Darius | 00:3 | | | | UT: McDo |
| 04:3 | | | REBOUND (OFF) by Oatsvall, Jeremiah | 00:3 | | | | UT: Pittma |
| 04:2 | | | MISSED 3 PTR by Oatsvall, Jeremiah | 00:1 | | | | D JUMPER |
| 04:2 | | | REBOUND (DEF) by Owens, Rodney | 00:1 | 04.00 | 11.7 | | JND (OFF) |
| 04:1 | | | MISSED JUMPER by Zager, Warren | 00:1 | 34-28 | H 6 | GOOD | ! LAYUP b |
| 04:1 | | | REBOUND (DEF) by Schoenwald, Gavin | | | | | In |
| 04:0 04:0 | | | MISSED JUMPER by Garland, Darius REBOUND (DEF) by Starling, Imani | | 3 | rd nario | d-only | In Paint ⁻ |
| 03:5 | | | MISSED LAYUP by Owens, Rodney | | 3 | | sworth | |
| 03:5 | | | REBOUND (DEF) by Pierson, Tate | | Brentwe | ood Aca | | 6 |
| 03:5 | | | MISSED LAYUP by Johnson, Camron | | Di Onti | 0007100 | idoniy | Ü |
| 03:5 | | | REBOUND (DEF) by Wiseman, James | | | | | |
| 03:4 | | | FOUL by Pierson, Tate (P3T4) | | | | | |
| 03:4 | | | MISSED FT SHOT by Calloway, Keyonte | | | | | |
| 03:4 | | | REBOUND (OFF) by (DEADBALL) | | | | | |
| 03:4 | 28-25 | H 3 | GOOD! FT SHOT by Calloway, Keyonte | | | | | |
| 03:4 | | | SUB IN: Upkins, Caleb | | | | | |
| 03:4 | | | SUB IN: King, Jaylon | | | | | |
| 03:4 | | | SUB IN: Lawrence, Keshawn | | | | | |
| 03:4 | | | SUB OUT: Zager, Warren | | | | | |
| 03:4 | | | SUB OUT: Calloway, Keyonte SUB OUT: Owens, Rodney | | | | | |
| 03:4 | | | SUB IN : McDonald, Jack | | | | | |
| 03:4 | | | SUB IN : Pittman, Jeremiah | | | | | |
| 03:4 | | | SUB OUT: Oatsvall, Jeremiah | | | | | |
| 03:4 | | | SUB OUT: Pierson, Tate | | | | | |
| 03:2 | | | FOUL by Upkins, Caleb (P1T3) | | | | | |
| 03:2 | 29-25 | H 4 | GOOD! FT SHOT by Garland, Darius | | | | | |
| 03:2 | 30-25 | H 5 | GOOD! FT SHOT by Garland, Darius | | | | | |
| 03:2 | | | SUB IN: Zager, Warren | | | | | |
| 03:2 | | | SUB IN: Calloway, Keyonte | | | | | |
| 03:2 | | | SUB OUT: Starling, Imani | | | | | |
| 03:2 | | | SUB OUT: King, Jaylon | | | | | |
| 03:2 | | | TURNOVR by Calloway, Keyonte | | | | | |
| | | | | | | | | |

| ne_ | Score | iviargi | HOME/VISITOR |
|-----|-------|---------|--|
| :1 | | | STEAL by McDonald, Jack |
| :1 | | | MISSED LAYUP by Johnson, Camron |
| :1 | | | REBOUND (DEF) by Zager, Warren |
| :4 | | | SUB IN : Starling, Imani |
| :4 | | | SUB OUT: Calloway, Keyonte |
| :4 | | | FOUL by McDonald, Jack (P2T5) |
| :4 | | | SUB IN: Owens, Rodney |
| :4 | | | SUB OUT: Upkins, Caleb |
| :4 | | | TURNOVR by Wiseman, James |
| :3 | | | STEAL by McDonald, Jack |
| :5 | 32-25 | H 7 | GOOD! JUMPER by Johnson, Camron [PNT] |
| :4 | | | FOUL by Lyons, Kamron (P1T6) |
| :4 | | | SUB IN : Lyons, Kamron |
| :4 | | | SUB OUT: Johnson, Camron |
| :4 | | | FOUL by Garland, Darius (P1T7) |
| :4 | 32-26 | H 6 | GOOD! FT SHOT by Wiseman, James |
| :4 | | | MISSED FT SHOT by Wiseman, James |
| :4 | | | REBOUND (OFF) by Owens, Rodney |
| :4 | 32-28 | H 4 | GOOD! LAYUP by Owens, Rodney [PNT] |
| :3 | | | FOUL by Starling, Imani (P3T4) |
| :3 | | | SUB IN : King, Jaylon |
| :3 | | | SUB OUT: Wiseman, James |
| :1 | | | FOUL by Zager, Warren (P3T5) |
| :0 | | | FOUL by Garland, Darius (P2T8) |
| :0 | | | TURNOVR by Garland, Darius |
| :0 | | | SUB IN: Wiseman, James |
| :0 | | | SUB OUT: Owens, Rodney |
| :5 | | | TURNOVR by Starling, Imani |
| :4 | | | STEAL by McDonald, Jack |
| 1:4 | | | MISSED 3 PTR by Garland, Darius |
| :4 | | | REBOUND (DEF) by King, Jaylon |
| :3 | | | TURNOVR by King, Jaylon |
| :3 | | | SUB IN: Owens, Rodney |
| 1:3 | | | SUB OUT: Wiseman, James |
| :3 | | | SUB IN: Johnson, Camron |
| 1:3 | | | SUB IN: Oatsvall, Jeremiah |
| :3 | | | SUB OUT: McDonald, Jack |
| :3 | | | SUB OUT: Pittman, Jeremiah |
| :1 | | | MISSED JUMPER by Garland, Darius |
| :1 | | | REBOUND (OFF) by Garland, Darius |
| 1:1 | 34-28 | H 6 | GOOD! LAYUP by Schoenwald, Gavin [PNT] |
| | | | |

| | ın | OII | Zna | Fasi | |
|-------------------|-------|-----|--------|-------|-------|
| 3rd period-only | Paint | T/O | Chance | Break | Bench |
| Ensworth | 6 | 3 | 5 | 0 | 4 |
| Brentwood Academy | 6 | 4 | 2 | 0 | 0 |

Ensworth vs Brentwood Academy 03022017 11:30 AM at Lipscomb Univ. 4th PERIOD Play-by-Play (Page 1)

| Time | Score | Margi | HOME/VISITOR | Time | Score | Margi | HOME/VISITOR |
|--------------|----------------|------------|---|--------------|---------|-------|---|
| 08:0 | | . 5 | SUB IN : King, Jaylon | 04:2 | | . 3' | SUB IN : Zager, Warren |
| 08:0 | | | SUB IN: Lawrence, Keshawn | 04:2 | | | SUB OUT: Wiseman, James |
| 08:0 | | | SUB OUT: Calloway, Keyonte | 04:1 | | | MISSED LAYUP by Suedekum, Garrett |
| 08:0 | | | SUB OUT: Upkins, Caleb SUB IN: Lyons, Kamron | 04:1 | 4E 24 | 1111 | REBOUND (DEF) by Zager, Warren |
| 08:0 | | | SUB IN: Oatsvall, Jeremiah | 03:5 | 45-34 | нп | GOOD! JUMPER by Zager, Warren TIMEOUT 30sec |
| 08:0 | | | SUB OUT: Suedekum, Garrett | 03:4 | | | SUB IN : Wiseman, James |
| 08:0 | | | SUB OUT: Pierson, Tate | 03:4 | | | SUB OUT: Calloway, Keyonte |
| 07:0 | | | MISSED LAYUP by Oatsvall, Jeremiah | 02:4 | | | FOUL by Zager, Warren (P4T10) |
| 07:0 | | | BLOCK by Wiseman, James | 02:4 | 46-34 | H 12 | GOOD! FT SHOT by Johnson, Camron |
| 07:0 | 24 20 | 110 | REBOUND (OFF) by Johnson, Camron | 02:4 | | | MISSED FT SHOT by Johnson, Camron |
| 06:5 | 36-28 36-30 | H 8 H 6 | GOOD! LAYUP by Johnson, Camron [PNT] GOOD! JUMPER by Lawrence, Keshawn | 02:4 02:4 | | | REBOUND (OFF) by Schoenwald, Gavin SUB IN: Clemmons, Jaylan |
| 06:4 | 30-30 | 110 | TURNOVR by Garland, Darius | 02:4 | | | SUB IN : Upkins, Caleb |
| 06:3 | | | MISSED JUMPER by Starling, Imani | 02:4 | | | SUB OUT: Owens, Rodney |
| 06:3 | | | REBOUND (DEF) by Schoenwald, Gavin | 02:4 | | | SUB OUT: King, Jaylon |
| 06:2 | | | FOUL by Wiseman, James (P3T6) | 02:1 | | | MISSED JUMPER by Oatsvall, Jeremiah |
| 06:2 06:2 | | | SUB IN : Owens, Rodney SUB OUT: Wiseman, James | 02:1 02:1 | 10 21 | ⊔ 11 | REBOUND (OFF) by Oatsvall, Jeremiah GOOD! LAYUP by Oatsvall, Jeremiah [PNT] |
| 06:2 | 38-30 | H 8 | GOOD! LAYUP by Garland, Darius [PNT] | 02:1 | 40-34 | 11 14 | MISSED 3 PTR by Upkins, Caleb |
| 06:1 | 00 00 | 110 | ASSIST by Oatsvall, Jeremiah | 02:1 | | | REBOUND (OFF) by Starling, Imani |
| 05:5 | | | TIMEOUT 30sec | | 48-36 | H 12 | GOOD! JUMPER by Wiseman, James [PNT] |
| 05:5 | | | SUB IN: Wiseman, James | 02:0 | | | TIMEOUT TEAM |
| 05:5 | | | SUB OUT: King, Jaylon | 02:0 | | | SUB IN : King, Jaylon |
| 05:4 05:4 | | | MISSED JUMPER by Zager, Warren REBOUND (OFF) by Owens, Rodney | 02:0 02:0 | | | SUB IN : Lawrence, Keshawn SUB IN : Owens, Rodney |
| 05:4 | 38-32 | H 6 | GOOD! LAYUP by Owens, Rodney [PNT] | 02:0 | | | SUB IN : Calloway, Keyonte |
| 05:4 | 00 02 | | FOUL by Schoenwald, Gavin (P3T9) | 02:0 | | | SUB OUT: Clemmons, Jaylan |
| 05:4 | | | MISSED FT SHOT by Owens, Rodney | 02:0 | | | SUB OUT: Wiseman, James |
| 05:4 | | | REBOUND (DEF) by Oatsvall, Jeremiah | 02:0 | | | SUB OUT: Zager, Warren |
| 05:3 | 39-32 | H 7 | FOUL by Lawrence, Keshawn (P2T7) | 02:0 | | | SUB OUT: Upkins, Caleb |
| 05.3 | | н 7 Н 8 | GOOD! FT SHOT by Oatsvall, Jeremiah GOOD! FT SHOT by Oatsvall, Jeremiah | 01:5 01:5 | 49-36 | H 13 | FOUL by King, Jaylon (P3T11) GOOD! FT SHOT by Garland, Darius |
| 05:3 | 10 32 | 110 | TURNOVR by Lawrence, Keshawn | 01:5 | | | GOOD! FT SHOT by Garland, Darius |
| 05:2 | | | STEAL by Garland, Darius | 01:5 | | | SUB IN: Wiseman, James |
| 05:2 | | | FOUL by Owens, Rodney (P3T8) | 01:5 | | | SUB IN: Upkins, Caleb |
| | 41-32 | H 9 | GOOD! FT SHOT by Garland, Darius | 01:5 | | | SUB OUT: Lawrence, Keshawn |
| 05:2 | 42-32 | н 10 | GOOD! FT SHOT by Garland, Darius SUB IN : McDaniel, Lewis | 01:5 01:4 | | | SUB OUT: Owens, Rodney TURNOVR by Starling, Imani |
| 05:2 | | | SUB IN: Upkins, Caleb | 01:4 | | | STEAL by Garland, Darius |
| 05:2 | | | SUB OUT: Owens, Rodney | 01:3 | | | FOUL by King, Jaylon (P4T12) |
| 05:2 | | | SUB OUT: Lawrence, Keshawn | 01:3 | | | GOOD! FT SHOT by Suedekum, Garrett |
| 05:2 05:2 | | | SUB IN : Suedekum, Garrett SUB OUT: Lyons, Kamron | 01:3 01:3 | 52-36 | H 16 | GOOD! FT SHOT by Suedekum, Garrett |
| 05:2 | | | MISSED 3 PTR by Zager, Warren | 01:3 | | | SUB IN : Zager, Warren SUB IN : Lawrence, Keshawn |
| 05:1 | | | REBOUND (DEF) by Oatsvall, Jeremiah | 01:3 | | | SUB OUT: King, Jaylon |
| 05:1 | 44-32 | H 12 | GOOD! DUNK by Garland, Darius [PNT] | 01:3 | | | SUB OUT: Calloway, Keyonte |
| 05:1 | | | ASSIST by Oatsvall, Jeremiah | 01:2 | | | MISSED 3 PTR by Upkins, Caleb |
| 04:5 | | | MISSED JUMPER by Zager, Warren | 01:2 | E 4 2 / | 11.10 | REBOUND (DEF) by Johnson, Camron |
| 04:5 04:4 | | | REBOUND (DEF) by Garland, Darius MISSED JUMPER by Schoenwald, Gavin | 01:1 01:1 | 54-36 | H 18 | GOOD! LAYUP by Garland, Darius [FB/PNT] ASSIST by Johnson, Camron |
| 04:4 | | | BLOCK by Wiseman, James | 01:0 | 54-39 | H 15 | GOOD! 3 PTR by Upkins, Caleb |
| 04:4 | | | REBOUND (DEF) by Zager, Warren | 01:0 | | | ASSIST by Starling, Imani |
| 04:3 | | | TURNOVR by Zager, Warren | 01:0 | | | TIMEOUT TEAM |
| 04:3 | | | STEAL by Johnson, Camron | 01:0 | | | SUB IN : King, Jaylon |
| 04:3 04:3 | | | MISSED LAYUP by Johnson, Camron REBOUND (OFF) by Suedekum, Garrett | 01:0 01:0 | | | SUB IN : Calloway, Keyonte SUB IN : Owens, Rodney |
| 04.3 | | | FOUL by McDaniel, Lewis (P1T9) | 01:0 | | | SUB OUT: Zager, Warren |
| 04:3 | 45-32 | H 13 | GOOD! FT SHOT by Suedekum, Garrett | 01:0 | | | SUB OUT: Wiseman, James |
| 04:3 | | | MISSED FT SHOT by Suedekum, Garrett | 01:0 | | | SUB OUT: Upkins, Caleb |
| 04:3 | | | REBOUND (DEF) by Starling, Imani | 00:4 | | | FOUL by Lawrence, Keshawn (P3T13) |
| 04:3 04:3 | | | SUB IN : Owens, Rodney SUB IN : Calloway, Keyonte | 00:4 00:4 | | | MISSED FT SHOT by Suedekum, Garrett REBOUND (OFF) by (DEADBALL) |
| 04:3 | | | SUB IN: Calloway, Reyorde SUB IN: King, Jaylon | 00:4 | 55-39 | H 16 | GOOD! FT SHOT by Suedekum, Garrett |
| 04:3 | | | SUB OUT: Zager, Warren | 00:4 | -33, | | SUB IN : Wiseman, James |
| 04:3 | | | SUB OUT: McDaniel, Lewis | 00:4 | | | SUB OUT: King, Jaylon |
| 04:3 | | | SUB OUT: Upkins, Caleb | 00:4 | | | SUB IN : Mtetwa, Kristian |
| 04:2 04:2 | | | MISSED 3 PTR by Starling, Imani REBOUND (DEF) by (TEAM) | 00:4 00:4 | | | SUB IN : Conklin, Will SUB IN : Archie, Michael |
| 04.2 | | | REDOUND (DEI) DY (TEAIVI) | 00:4 | | | SUB IN : Reynolds, Cory |
| | | | | 00:4 | | | SUB OUT: Suedekum, Garrett |
| | | | | 00:4 | | | SUB OUT: Oatsvall, Jeremiah |
| | | | | 00:4 | | | SUB OUT: Schoenwald, Gavin |

Ensworth vs Brentwood Academy 03022017 11:30 AM at Lipscomb Univ. 4th PERIOD Play-by-Play (Page 2)

| Time | Score | Margi | HOME/VISITOR | Time Score Margi HOMI | E/VISITO | DR | | | |
|------|-------|-------|----------------------------------|-----------------------|----------|-----|--------|-------|-------|
| 00:2 | | | FOUL by Upkins, Caleb (P2T14) | | | | | | |
| 00:2 | | | MISSED FT SHOT by Reynolds, Cory | | In | Off | 2nd | Fast | |
| 00:2 | | | REBOUND (OFF) by (DEADBALL) | 4th period-only | Paint | T/O | Chance | Break | Bench |
| 00:2 | 56-42 | H 14 | GOOD! FT SHOT by Reynolds, Cory | Ensworth | 4 | 0 | 4 | 0 | 4 |
| 00:2 | | | SUB IN: Clemmons, Jaylan | Brentwood Academy | 10 | 5 | 5 | 2 | 5 |
| 00:2 | | | SUB IN: Wynn, Dominic | | | | | | |
| 00:2 | | | SUB OUT: Calloway, Keyonte | | | | | | |
| 00:2 | | | SUB OUT: Lawrence, Keshawn | | | | | | |
| 00:1 | | | TURNOVR by Clemmons, Jaylan | | | | | | |
| 0:00 | | | STEAL by Reynolds, Cory | | | | | | |

Official Basketball Box Score -- 1st Period-Only Ensworth vs Brentwood Academy 03022017 11:30 AM at Lipscomb Univ.

Ensworth 7 • 18-10

| | | Tot | tal | 3-Ptr | | Re | boun | ds . | | | | | | | |
|----|-------------------|------|-----|--------|--------|-----|------|------|----|----|---|----|-----|-----|-----|
| ## | Player | FG-F | GA | FG-FGA | FT-FTA | Off | Def | Tot | PF | TP | Α | TO | Blk | Stl | Min |
| 02 | Starling, Imani | 1- | 2 | 0-0 | 0-0 | 0 | 0 | 0 | 1 | 2 | 0 | 1 | 0 | 1 | 7 |
| 03 | Calloway, Keyonte | 0- | 0 | 0-0 | 0-0 | 0 | 2 | 2 | 0 | 0 | 1 | 0 | 0 | 0 | 5 |
| 05 | Upkins, Caleb | 0- | 0 | 0-0 | 0-0 | 0 | 0 | 0 | 0 | 0 | 0 | 0 | 0 | 0 | 0+ |
| 24 | Zager, Warren | 0- | 1 | 0-0 | 0-0 | 0 | 1 | 1 | 0 | 0 | 1 | 1 | 0 | 0 | 6 |
| 32 | Wiseman, James | 1- | 1 | 0-0 | 0-0 | 0 | 2 | 2 | 1 | 2 | 0 | 4 | 0 | 0 | 6 |
| 12 | Owens, Rodney | 0- | 0 | 0-0 | 0-0 | 0 | 0 | 0 | 2 | 0 | 0 | 0 | 0 | 0 | 3 |
| 14 | Lawrence, Keshawn | 1- | 1 | 0-0 | 1-2 | 0 | 1 | 1 | 0 | 3 | 0 | 1 | 0 | 0 | 6 |
| 15 | King, Jaylon | 0- | 0 | 0-0 | 0-0 | 0 | 1 | 1 | 0 | 0 | 0 | 1 | 0 | 0 | 4 |
| | Team | | | | | 0 | 0 | 0 | | | | | | | |
| | Totals | 3- | 5 | 0-0 | 1-2 | 0 | 7 | 7 | 4 | 7 | 2 | 8 | 0 | 1 | - |

FG %: 3-5 60.0% 3FG %: 0-0 0.0% FT %: 1-2 50.0% Deadball Rebounds 1

Brentwood Academy 6 • 29-2

| | - | Total | 3-Ptr | | Re | boun | ds | | _ | | | | | |
|----|---------------------|--------|--------|--------|-----|------|-----|----|----|---|----|-----|-----|-----|
| ## | Player | FG-FGA | FG-FGA | FT-FTA | Off | Def | Tot | PF | TP | Α | TO | Blk | Stl | Min |
| 10 | Garland, Darius * | 1-4 | 0-1 | 0-0 | 0 | 0 | 0 | 0 | 2 | 0 | 1 | 0 | 1 | 7 |
| 15 | Suedekum, Garrett * | 1-1 | 0-0 | 0-0 | 0 | 0 | 0 | 0 | 2 | 0 | 0 | 0 | 0 | 6 |
| 21 | Schoenwald, Gavin * | 0-0 | 0-0 | 0-0 | 0 | 1 | 1 | 0 | 0 | 0 | 0 | 0 | 1 | 5 |
| 22 | Johnson, Camron * | 0-2 | 0-1 | 0-0 | 1 | 0 | 1 | 1 | 0 | 0 | 2 | 0 | 1 | 6 |
| 33 | Pierson, Tate * | 1-1 | 0-0 | 0-0 | 0 | 0 | 0 | 1 | 2 | 0 | 0 | 0 | 0 | 5 |
| 12 | Archie, Michael | 0-0 | 0-0 | 0-0 | 0 | 0 | 0 | 0 | 0 | 0 | 1 | 0 | 0 | 2 |
| 20 | Oatsvall, Jeremiah | 0-1 | 0-1 | 0-0 | 0 | 0 | 0 | 0 | 0 | 1 | 0 | 0 | 2 | 5 |
| 24 | McDonald, Jack | 0-1 | 0-1 | 0-0 | 0 | 0 | 0 | 1 | 0 | 0 | 0 | 0 | 0 | 1 |
| | Team | | | | 0 | 0 | 0 | | | | | | | |
| - | Totals | 3-10 | 0-4 | 0-0 | 1 | 1 | 2 | 3 | 6 | 1 | 4 | 0 | 5 | - |

FG %: 3-10 30.0% 3FG %: 0-4 0.0% FT %: 0-0 0.0% Deadball Rebounds 0

Officials:

Technical fouls: Ensworth-None. Brentwood Academy-None.

Attendance:

| Score by periods | 1st | 2nd | 3rd | 4th | Total |
|-------------------|-----|-----|-----|-----|-------|
| Ensworth | 7 | 0 | 0 | 0 | 7 |
| Brentwood Academy | 6 | 0 | 0 | 0 | 6 |

| | In | Off | 2nd | Fast | |
|--------|-------|-----|--------|-------|-------|
| Points | Paint | T/O | Chance | Break | Bench |
| ENSWOR | 4 | 2 | 0 | 2 | 3 |
| BA | 4 | 4 | 2 | 0 | 0 |

Last FG - ENSWORTH 1st-01:40, BA 1st-02:00. Largest lead - ENSWORTH by 1 1st-00:55, BA by 4 1st-06:44. ENSWORTH led for 24:55. BA led for 02:51. Game was tied for -3:-46. Score tied - 2 times. Lead changed - 1 time. Official Basketball Box Score -- 2nd Period-Only Ensworth vs Brentwood Academy 03022017 11:30 AM at Lipscomb Univ.

Ensworth 10 • 18-10

| | | Total | 3-Ptr | 1 1 | | | | | | | | | | |
|----|---------------------|--------|--------|--------|-----|-----|-----|----|----|---|----|-----|-----|-----|
| ## | Player | FG-FGA | FG-FGA | FT-FTA | Off | Def | Tot | PF | TP | Α | TO | Blk | Stl | Min |
| 02 | Starling, Imani * | 1-5 | 0-1 | 0-0 | 0 | 1 | 1 | 0 | 2 | 0 | 0 | 0 | 0 | 8 |
| 03 | Calloway, Keyonte * | 0-0 | 0-0 | 0-0 | 0 | 0 | 0 | 1 | 0 | 0 | 2 | 0 | 0 | 3 |
| 05 | Upkins, Caleb * | 0-0 | 0-0 | 0-0 | 0 | 0 | 0 | 0 | 0 | 0 | 1 | 0 | 0 | 2 |
| 24 | Zager, Warren * | 1-1 | 0-0 | 2-2 | 0 | 0 | 0 | 2 | 4 | 0 | 0 | 0 | 1 | 7 |
| 32 | Wiseman, James * | 0-0 | 0-0 | 2-2 | 0 | 1 | 1 | 1 | 2 | 0 | 2 | 0 | 0 | 3 |
| 12 | Owens, Rodney | 0-0 | 0-0 | 0-0 | 0 | 1 | 1 | 0 | 0 | 0 | 1 | 0 | 0 | 3 |
| 14 | Lawrence, Keshawn | 0-1 | 0-0 | 0-0 | 0 | 0 | 0 | 1 | 0 | 0 | 0 | 0 | 0 | 6 |
| 15 | King, Jaylon | 0-1 | 0-0 | 2-2 | 1 | 1 | 2 | 2 | 2 | 0 | 0 | 0 | 0 | 4 |
| 21 | McDaniel, Lewis | 0-0 | 0-0 | 0-0 | 0 | 0 | 0 | 0 | 0 | 0 | 0 | 0 | 0 | 0+ |
| | Team | | | | 1 | 0 | 1 | | | | | | | |
| | Totals | 2-8 | 0-1 | 6-6 | 2 | 4 | 6 | 7 | 10 | 0 | 6 | 0 | 1 | - |

FG %: 2-8 25.0% 3FG %: 0-1 0.0% FT %: 6-6 100.0% Deadball Rebounds 0

Brentwood Academy 17 · 29-2

| | _ | | Total | 3-Ptr | | Rebounds | | | | | | | | | |
|----|--------------------|---|--------|--------|--------|----------|-----|-----|----|----|---|----|-----|-----|-----|
| ## | Player | | FG-FGA | FG-FGA | FT-FTA | Off | Def | Tot | PF | TP | Α | TO | Blk | Stl | Min |
| 10 | Garland, Darius | * | 2-4 | 0-2 | 2-3 | 0 | 1 | 1 | 0 | 6 | 0 | 0 | 0 | 1 | 8 |
| 15 | Suedekum, Garrett | * | 0-0 | 0-0 | 0-0 | 0 | 0 | 0 | 3 | 0 | 0 | 0 | 0 | 0 | 2 |
| 21 | Schoenwald, Gavin | * | 1-2 | 0-0 | 2-2 | 1 | 0 | 1 | 1 | 4 | 0 | 0 | 0 | 0 | 8 |
| 22 | Johnson, Camron | * | 1-3 | 0-0 | 4-4 | 0 | 1 | 1 | 1 | 6 | 0 | 1 | 0 | 2 | 6 |
| 33 | Pierson, Tate | * | 0-1 | 0-0 | 1-2 | 1 | 2 | 3 | 0 | 1 | 0 | 0 | 0 | 1 | 6 |
| 05 | Lyons, Kamron | | 0-1 | 0-1 | 0-0 | 0 | 0 | 0 | 0 | 0 | 0 | 0 | 0 | 0 | 1 |
| 20 | Oatsvall, Jeremiah | | 0-0 | 0-0 | 0-0 | 1 | 0 | 1 | 0 | 0 | 1 | 2 | 0 | 1 | 7 |
| | Team | | | | | 1 | 0 | 1 | | | | | | | |
| | Totals | | 4-11 | 0-3 | 9-11 | 4 | 4 | 8 | 5 | 17 | 1 | 3 | 0 | 5 | - |

FG %: 4-11 36.4% 3FG %: 0-3 0.0% FT %: 9-11 81.8% Deadball Rebounds

Officials:

Technical fouls: Ensworth-None. Brentwood Academy-None.

Attendance:

| Score by periods | 1st | 2nd | 3rd | 4th | Total |
|-------------------|-----|-----|-----|-----|-------|
| Ensworth | 0 | 10 | 0 | 0 | 10 |
| Brentwood Academy | 0 | 17 | 0 | 0 | 17 |

Off In 2nd Fast Paint T/O Chance Points Break Bench **ENSWOR** 0 2 4 4 0 BA 8 2 4 0

Last FG - ENSWORTH 2nd-05:06, BA 2nd-01:08. Largest lead - ENSWORTH by 5 2nd-05:06, BA by 8 2nd-01:08. ENSWORTH led for -3:-12. BA led for 19:12. Game was tied for 00:00. Score tied - 1 time. Lead changed - 3 times.

Official Basketball Box Score -- 3rd Period-Only Ensworth vs Brentwood Academy 03022017 11:30 AM at Lipscomb Univ.

Ensworth 11

| | | Total | . 3-Ptr | Rebounds | | | | | | | | | | |
|----|-------------------|--------|---------|----------|-----|-----|-----|----|----|---|----|-----|-----|-----|
| ## | Player | FG-FGA | FG-FGA | FT-FTA | Off | Def | Tot | PF | TP | Α | TO | Blk | Stl | Min |
| 02 | Starling, Imani * | 0-0 | 0-0 | 0-0 | 0 | 1 | 1 | 2 | 0 | 0 | 1 | 0 | 1 | 7 |
| 03 | Calloway, Keyonte | 0-0 | 0-0 | 1-2 | 0 | 0 | 0 | 1 | 1 | 0 | 1 | 0 | 0 | 4 |
| 05 | Upkins, Caleb * | 0-0 | 0-0 | 0-0 | 0 | 0 | 0 | 1 | 0 | 0 | 0 | 0 | 0 | 1 |
| 24 | Zager, Warren * | 2-4 | 0-0 | 1-3 | 2 | 2 | 4 | 1 | 5 | 0 | 0 | 0 | 0 | 7 |
| 32 | Wiseman, James * | 0-2 | 0-0 | 1-2 | 0 | 2 | 2 | 0 | 1 | 0 | 1 | 0 | 0 | 6 |
| 12 | Owens, Rodney | 2-3 | 0-0 | 0-0 | 1 | 1 | 2 | 0 | 4 | 0 | 0 | 0 | 0 | 6 |
| 14 | Lawrence, Keshawn | 0-0 | 0-0 | 0-0 | 0 | 0 | 0 | 0 | 0 | 0 | 0 | 0 | 0 | 3 |
| 15 | King, Jaylon | 0-0 | 0-0 | 0-0 | 0 | 1 | 1 | 0 | 0 | 0 | 1 | 0 | 0 | 1 |
| | Team | | | | 0 | 0 | 0 | | | | | | | |
| | Totals | 4-9 | 0-0 | 3-7 | 3 | 7 | 10 | 5 | 11 | 0 | 4 | 0 | 1 | - |

FG %: 4-9 44.4% 3FG %: 0-0 0.0% FT %: 3-7 42.9% Deadball Rebounds 2

Brentwood Academy 11

| | 5 | | Total | 3-Ptr | | Re | boun | ds | | _ | | | | | |
|----|--------------------|---|--------|--------|--------|-----|------|-----|----|----|---|----|-----|-----|-----|
| ## | Player | | FG-FGA | FG-FGA | FT-FTA | Off | Def | Tot | PF | TP | Α | TO | Blk | Stl | Min |
| 10 | Garland, Darius | * | 1-6 | 1-4 | 2-2 | 1 | 0 | 1 | 2 | 5 | 0 | 1 | 0 | 0 | 8 |
| 15 | Suedekum, Garrett | * | 0-0 | 0-0 | 0-0 | 0 | 0 | 0 | 1 | 0 | 0 | 0 | 0 | 0 | 1 |
| 21 | Schoenwald, Gavin | * | 1-1 | 0-0 | 0-0 | 0 | 2 | 2 | 1 | 2 | 0 | 0 | 0 | 0 | 8 |
| 22 | Johnson, Camron | * | 2-4 | 0-0 | 0-0 | 0 | 0 | 0 | 0 | 4 | 0 | 1 | 0 | 0 | 6 |
| 33 | Pierson, Tate | * | 0-0 | 0-0 | 0-0 | 0 | 2 | 2 | 2 | 0 | 0 | 0 | 0 | 0 | 4 |
| 05 | Lyons, Kamron | | 0-0 | 0-0 | 0-0 | 0 | 0 | 0 | 1 | 0 | 0 | 0 | 0 | 0 | 1 |
| 20 | Oatsvall, Jeremiah | | 0-2 | 0-2 | 0-0 | 1 | 0 | 1 | 0 | 0 | 1 | 0 | 0 | 0 | 3 |
| 24 | McDonald, Jack | | 0-0 | 0-0 | 0-0 | 0 | 0 | 0 | 1 | 0 | 0 | 0 | 0 | 3 | 3 |
| 35 | Pittman, Jeremiah | | 0-0 | 0-0 | 0-0 | 0 | 0 | 0 | 0 | 0 | 0 | 0 | 0 | 0 | 3 |
| | Team | | | | | 0 | 0 | 0 | | | | | | | |
| | Totals | | 4-13 | 1-6 | 2-2 | 2 | 4 | 6 | 8 | 11 | 1 | 2 | 0 | 3 | - |

FG %: 4-13 30.8% 3FG %: 1-6 16.7% FT %: 2-2 100.0% Deadball Rebounds 0

Officials:

Technical fouls: Ensworth-None. Brentwood Academy-None. Attendance:

| Score by periods | 1st | 2nd | 3rd | 4th | Total |
|-------------------|-----|-----|-----|-----|-------|
| Ensworth | 0 | 0 | 11 | 0 | 11 |
| Brentwood Academy | 0 | 0 | 11 | 0 | 11 |

Off 2nd Fast Bench Points Paint T/O Chance Break **ENSWOR** 6 3 5 0 4 BA 0 0 6 4

Last FG - ENSWORTH 3rd-01:43, BA 3rd-00:11. Largest lead - ENSWORTH by 5 2nd-05:06, BA by 9 3rd-07:16. ENSWORTH led for 00:00. BA led for 08:00. Game was tied for 00:00. Score tied - 0 times. Lead changed - 0 times. Official Basketball Box Score -- 4th Period-Only Ensworth vs Brentwood Academy 03022017 11:30 AM at Lipscomb Univ.

Ensworth 14 • 18-10

| | | Total | 3-Ptr | tr Rebounds | | | | | | | | | | |
|----|---------------------|--------|--------|-------------|-----|-----|-----|----|----|---|----|-----|-----|-----|
| ## | Player | FG-FGA | FG-FGA | FT-FTA | Off | Def | Tot | PF | TP | Α | TO | Blk | Stl | Min |
| 02 | Starling, Imani * | 0-2 | 0-1 | 0-0 | 1 | 1 | 2 | 0 | 0 | 1 | 1 | 0 | 0 | 8 |
| 03 | Calloway, Keyonte * | 0-0 | 0-0 | 0-0 | 0 | 0 | 0 | 0 | 0 | 0 | 0 | 0 | 0 | 1 |
| 05 | Upkins, Caleb * | 2-4 | 2-4 | 0-0 | 0 | 0 | 0 | 1 | 6 | 0 | 0 | 0 | 0 | 2 |
| 24 | Zager, Warren * | 1-4 | 0-1 | 0-0 | 0 | 2 | 2 | 1 | 2 | 0 | 1 | 0 | 0 | 6 |
| 32 | Wiseman, James * | 1-1 | 0-0 | 0-0 | 0 | 0 | 0 | 1 | 2 | 0 | 0 | 2 | 0 | 6 |
| 11 | Clemmons, Jaylan | 0-0 | 0-0 | 0-0 | 0 | 0 | 0 | 0 | 0 | 0 | 1 | 0 | 0 | 1 |
| 12 | Owens, Rodney | 1-1 | 0-0 | 0-1 | 1 | 0 | 1 | 1 | 2 | 0 | 0 | 0 | 0 | 3 |
| 14 | Lawrence, Keshawn | 1-1 | 0-0 | 0-0 | 0 | 0 | 0 | 2 | 2 | 0 | 1 | 0 | 0 | 3 |
| 15 | King, Jaylon | 0-0 | 0-0 | 0-0 | 0 | 0 | 0 | 2 | 0 | 0 | 0 | 0 | 0 | 4 |
| 20 | Wynn, Dominic | 0-0 | 0-0 | 0-0 | 0 | 0 | 0 | 0 | 0 | 0 | 0 | 0 | 0 | 0+ |
| 21 | McDaniel, Lewis | 0-0 | 0-0 | 0-0 | 0 | 0 | 0 | 1 | 0 | 0 | 0 | 0 | 0 | 0+ |
| | Team | | | | 0 | 0 | 0 | | | | | | | |
| | Totals | 6-13 | 2-6 | 0-1 | 2 | 3 | 5 | 9 | 14 | 1 | 4 | 2 | 0 | - |

FG %: 6-13 46.2% 3FG %: 2-6 33.3% FT %: 0-1 0.0% Deadball Rebounds 0

Brentwood Academy 22 • 29-2

| | | Total | 3-Ptr | Rebounds | | | | | _ | | | | | |
|----|---------------------|--------|--------|----------|-----|-----|-----|----|----|---|----|-----|-----|-----|
| ## | Player | FG-FGA | FG-FGA | FT-FTA | Off | Def | Tot | PF | TP | Α | TO | Blk | Stl | Min |
| 10 | Garland, Darius * | 3-3 | 0-0 | 4-4 | 0 | 1 | 1 | 0 | 10 | 0 | 1 | 0 | 2 | 7 |
| 15 | Suedekum, Garrett * | 0-1 | 0-0 | 4-6 | 1 | 0 | 1 | 0 | 4 | 0 | 0 | 0 | 0 | 4 |
| 21 | Schoenwald, Gavin * | 0-1 | 0-0 | 0-0 | 1 | 1 | 2 | 1 | 0 | 0 | 0 | 0 | 0 | 7 |
| 22 | Johnson, Camron * | 1-2 | 0-0 | 1-2 | 1 | 1 | 2 | 0 | 3 | 1 | 0 | 0 | 1 | 7 |
| 05 | Lyons, Kamron | 0-0 | 0-0 | 0-0 | 0 | 0 | 0 | 0 | 0 | 0 | 0 | 0 | 0 | 2 |
| 12 | Archie, Michael | 0-0 | 0-0 | 0-0 | 0 | 0 | 0 | 0 | 0 | 0 | 0 | 0 | 0 | 0+ |
| 20 | Oatsvall, Jeremiah | 1-3 | 0-0 | 2-2 | 1 | 2 | 3 | 0 | 4 | 2 | 0 | 0 | 0 | 7 |
| 25 | Conklin, Will | 0-0 | 0-0 | 0-0 | 0 | 0 | 0 | 0 | 0 | 0 | 0 | 0 | 0 | 0+ |
| 32 | Mtetwa, Kristian | 0-0 | 0-0 | 0-0 | 0 | 0 | 0 | 0 | 0 | 0 | 0 | 0 | 0 | 0+ |
| 42 | Reynolds, Cory | 0-0 | 0-0 | 1-2 | 0 | 0 | 0 | 0 | 1 | 0 | 0 | 0 | 1 | 0+ |
| | Team | | | | 0 | 1 | 1 | | | | | | | |
| | Totals | 5-10 | 0-0 | 12-16 | 4 | 6 | 10 | 1 | 22 | 3 | 1 | 0 | 4 | |

FG %: 5-10 50.0% 3FG %: 0-0 0.0% FT %: 12-16 75.0% Deadball Rebounds 2

Officials:

Technical fouls: Ensworth-None. Brentwood Academy-None. Attendance:

| Score by periods | 1st | 2nd | 3rd | 4th | Total |
|-------------------|-----|-----|-----|-----|-------|
| Ensworth | 0 | 0 | 0 | 14 | 14 |
| Brentwood Academy | 0 | 0 | 0 | 22 | 22 |

In Off 2nd Fast Paint T/O Chance Break Points Bench **ENSWOR** 4 0 4 0 4 BA 10 5 5 2 5

Official Basketball Box Score -- Game Totals -- Final Statistics McCallie vs Brentwood Academy 03042017 3:00 PM at Lipscomb Univ.

Total

2 Dtr

| McCall | صنا | 12 | • | 27 | 7_2 |
|------------|-----|----|---|-------|-----|
| ועונגליאוו | | 42 | • | _ / / | -() |

| | | | lotai | . 3-Ptr | | . кер | oun | as . | | | | | | | |
|-----|----------------------|-----------|--------|-----------|--------|-------|-----|------|------|------|-------|------|-------|-----|---------|
| ## | Player | | FG-FGA | FG-FGA | FT-FTA | Off I | Def | Tot | PF | TP | Α | TO | Blk | Stl | Min |
| 04 | Clay, Jr. | * | 4-18 | 0-6 | 3-3 | 1 | 3 | 4 | 4 | 11 | 3 | 3 | 0 | 1 | 28 |
| 12 | Edge, Henley | * | 1-6 | 1-5 | 1-2 | 0 | 0 | 0 | 5 | 4 | 1 | 1 | 0 | 0 | 14 |
| 13 | Shulman, Max | * | 0-5 | 0-3 | 0-0 | 1 | 5 | 6 | 1 | 0 | 0 | 0 | 0 | 0 | 25 |
| 14 | Clark, Seth | * | 1-2 | 0-0 | 0-0 | 1 | 0 | 1 | 2 | 2 | 1 | 0 | 1 | 1 | 12 |
| 15 | Hunt, Mac | * | 3-6 | 3-5 | 0-0 | 0 | 1 | 1 | 4 | 9 | 0 | 2 | 0 | 0 | 18 |
| 00 | Starling, Jorden | | 1-2 | 0-0 | 4-4 | 0 | 1 | 1 | 3 | 6 | 0 | 1 | 0 | 1 | 10 |
| 02 | Watson, Kendall | | 0-0 | 0-0 | 0-0 | 0 | 0 | 0 | 0 | 0 | 0 | 0 | 0 | 0 | 4 |
| 03 | Walker, Shannon | | 0-0 | 0-0 | 0-0 | 0 | 0 | 0 | 1 | 0 | 0 | 0 | 0 | 1 | 2 |
| 05 | Gibson, Jay | | 1-4 | 1-2 | 1-2 | 1 | 1 | 2 | 0 | 4 | 0 | 1 | 0 | 1 | 13 |
| 10 | Hewitt, Jonathan | | 0-1 | 0-1 | 0-1 | 0 | 0 | 0 | 0 | 0 | 0 | 1 | 0 | 0 | 5 |
| 21 | Lewis, Braden | | 0-0 | 0-0 | 2-2 | 0 | 1 | 1 | 0 | 2 | 0 | 1 | 0 | 0 | 3 |
| 22 | Butler, Trip | | 0-0 | 0-0 | 2-2 | 2 | 1 | 3 | 5 | 2 | 0 | 1 | 0 | 1 | 13 |
| 23 | Riddle, Robert | | 0-2 | 0-1 | 0-0 | 1 | 2 | 3 | 1 | 0 | 0 | 1 | 0 | 0 | 9 |
| 30 | Shulman, Tanner | | 0-0 | 0-0 | 0-0 | 0 | 0 | 0 | 0 | 0 | 0 | 0 | 0 | 0 | 2 |
| 32 | Watkins, Anthony | | 0-0 | 0-0 | 2-2 | 1 | 0 | 1 | 0 | 2 | 0 | 0 | 0 | 0 | 2 |
| | Team | | | | | 2 | 1 | 3 | | | | 1 | | | |
| | Totals | | 11-46 | 5-23 | 15-18 | 10 | 16 | 26 | 26 | 42 | 5 | 13 | 1 | 6 | 160 |
| 1st | t - FG %: 4-11 36.4% | 2nd: 3-14 | 21.4% | 3rd: 3-14 | 21.4% | 4th: | 1-7 | 14 | 1.3% | Game | : 11- | 46 | 23.9% | С | eadball |
| | 3FG %: 2-5 40.0% | 2-7 | 28.6% | 1-6 | 16.7% | | 0-5 | (| 0.0% | | 5-2 | 23 2 | 21.7% | R | ebounds |
| | FT %: 4-4 100.0% | 2-4 | 50.0% | 3-3 | 100.0% | | 6-7 | 85 | 5.7% | | 15- | 18 8 | 83.3% | | 1 |

Dohounde

Brentwood Academy 74 • 30-2

| | Total 3-Ptr Rebounds | | | | | | | | | | | | | | |
|-----|----------------------|----------|--------|-----------|--------|-------|------|--------|------|------|--------|------|-------|-----|---------|
| ## | Player | | FG-FGA | FG-FGA | FT-FTA | Off I | Def | Tot | PF | TP | Α | TO | Blk | Stl | Min |
| 10 | Garland, Darius | * | 8-13 | 4-8 | 10-11 | 0 | 7 | 7 | 1 | 30 | 4 | 3 | 0 | 0 | 25 |
| 15 | Suedekum, Garrett | * | 1-3 | 0-1 | 1-4 | 0 | 3 | 3 5 | 2 | 3 | 2 | 0 | 0 | 1 | 21 |
| 21 | Schoenwald, Gavin | * | 1-3 | 0-1 | 2-3 | 2 | 3 | 5 | 2 | 4 | 2 | 0 | 1 | 1 | 24 |
| 22 | Johnson, Camron | * | 6-8 | 0-0 | 1-2 | 2 | 3 | 5 | 3 | 13 | 1 | 5 | 1 | 0 | 27 |
| 33 | Pierson, Tate | * | 4-8 | 1-4 | 4-5 | 1 | 3 | 4 | 2 | 13 | 1 | 2 | 1 | 0 | 22 |
| 05 | Lyons, Kamron | | 0-2 | 0-2 | 0-0 | 0 | 0 | 0 | 1 | 0 | 0 | 0 | 0 | 0 | 5 |
| 12 | Archie, Michael | | 0-0 | 0-0 | 0-0 | 0 | 1 | 1 | Ο | 0 | 0 | 0 | 0 | 0 | 1 |
| 20 | Oatsvall, Jeremiah | | 3-5 | 2-3 | 2-2 | 1 | 3 | 4 | 1 | 10 | 2 | 1 | Ο | 1 | 19 |
| 24 | McDonald, Jack | | 0-1 | 0-1 | 0-0 | 0 | 0 | 0 | 1 | 0 | 0 | 2 | 0 | 0 | 3 |
| 25 | Conklin, Will | | 0-0 | 0-0 | 0-0 | 0 | 0 | 0 | 0 | 0 | 0 | 0 | 0 | 0 | 2 |
| 32 | Mtetwa, Kristian | | 0-0 | 0-0 | 1-2 | 0 | 1 | 1 | Ο | 1 | 0 | 0 | Ο | 0 | 3 |
| 35 | Pittman, Jeremiah | | 0-0 | 0-0 | 0-0 | 0 | 1 | 1 | 2 | 0 | 0 | 0 | 0 | 0 | 4 |
| 42 | Reynolds, Cory | | 0-0 | 0-0 | 0-0 | 0 | 1 | 1 | Ο | 0 | 0 | 0 | Ο | 0 | 2 |
| 45 | Carter | | 0-0 | 0-0 | 0-0 | 0 | 0 | 0 | 1 | 0 | 0 | 0 | 0 | 0 | 2 |
| | Team | | | | | 1 | 1_ | 2 | | | | | | | |
| | Totals | | 23-43 | 7-20 | 21-29 | 7 | 27 | 34 | 16 | 74 | 12 | 13 | 3 | 3 | 160 |
| 1st | - FG %: 11-17 64.7% | 2nd: 5-9 | 55.6% | 3rd: 4-12 | 33.3% | 4th: | 3-5 | 60 | 0.0% | Game | e: 23- | 43 5 | 53.5% | C | eadball |
| | 3FG %: 5-7 71.4% | 1-5 | 20.0% | 1-6 | 16.7% | | 0-2 | (| 0.0% | | 7-2 | 20 3 | 35.0% | R | ebounds |
| | FT %: 3-5 60.0% | 6-8 | 75.0% | 1-1 | 100.0% | | 11-1 | 5 73 | 3.3% | | 21- | 29 | 72.4% | | 5 |

Officials:

Technical fouls: McCallie-TEAM 2. Brentwood Academy-Oatsvall, Jeremiah.

AA Boys All-Tournament: Thomas Carr - MBA; Camron Johnson - Brentwood Academy;

Jorden Starling - McCallie; MVP Darius Garland - Brentwood Academy;

Jeremiah Oatsvall - Brentwood Academy; Jr. Clay - McCallie; Tate Peirson -

Brentwood Academy

| Score by periods | 1st | 2nd | 3rd | 4th | Total |
|-------------------|-----|-----|-----|-----|-------|
| McCallie | 14 | 10 | 10 | 8 | 42 |
| Brentwood Academy | 30 | 17 | 10 | 17 | 74 |

Off 2nd Fast In Points Paint T/O Chance Break Bench MCCALLI 10 11 9 Ω 16 7 22 10 11 BA 28

> Score tied - 0 times. Lead changed - 0 times.

Last FG - MCCALLIE 4th-04:32, BA 4th-04:46. Largest lead - MCCALLIE None, BA by 35 4th-02:43. MCCALLIE led for 00:00. BA led for 31:41. Game was tied for 00:19.

McCallie vs Brentwood Academy 03042017 3:00 PM at Lipscomb Univ. 1st PERIOD Play-by-Play (Page 1)

03:1

03:1 03:1

03:1

03:1

03:1

03:0

MISSED FT SHOT by Pierson, Tate REBOUND (DEF) by Starling, Jorden

MISSED JUMPER by Clay, Jr.

SUB IN: Riddle, Robert SUB OUT: Butler, Trip

SUB OUT: Johnson, Camron

SUB IN: Lyons, Kamron

| 1st | PERIC | DD P | lay-by-Play (Page 1) | | | | |
|--------------|-------|-------|---|--------------|--------|----------|---|
| Time | Score | Margi | HOME/VISITOR | Time | Score | Margi | HOME/VISITOR |
| 07:4 | | | MISSED JUMPER by Clay, Jr. | 03:0 | | | REBOUND (OFF) by Clay, Jr. |
| 07:4 | | | REBOUND (DEF) by Suedekum, Garrett | 03:0 | 21-9 | H 12 | GOOD! LAYUP by Clay, Jr. [PNT] |
| 07:4 | 3-0 | H 3 | GOOD! 3 PTR by Garland, Darius | 02:5 | 24-9 | H 15 | GOOD! 3 PTR by Oatsvall, Jeremiah |
| 07:4 | | | ASSIST by Suedekum, Garrett | 02:5 | | | ASSIST by Garland, Darius |
| 07:3 | | | TURNOVR by Edge, Henley | 02:4 | | | MISSED 3 PTR by Clay, Jr. |
| 07:3 | | | STEAL by Suedekum, Garrett | 02:4 | | | REBOUND (DEF) by Garland, Darius |
| 07:2 | | H 5 | GOOD! LAYUP by Johnson, Camron [FB/PNT] | 02:2 | 27-9 | H 18 | |
| 07:1 | | | MISSED LAYUP by Shulman, Max | 02:0 | | | TURNOVR by Riddle, Robert |
| 07:1 | | | REBOUND (DEF) by Garland, Darius | 02:0 | | | STEAL by Oatsvall, Jeremiah |
| 07:0 07:0 | | | MISSED 3 PTR by Pierson, Tate REBOUND (OFF) by Johnson, Camron | 02:0 | | | TURNOVR by Pierson, Tate |
| 07:0 | | | FOUL by Clark, Seth (P1T1) | 02:0 02:0 | | | SUB IN : Gibson, Jay SUB OUT: Shulman, Max |
| 06:4 | | | MISSED LAYUP by Schoenwald, Gavin | 02:0 | | | SUB IN : Pittman, Jeremiah |
| 06:4 | | | BLOCK by Clark, Seth | 02:0 | | | SUB IN : Suedekum, Garrett |
| 06:4 | | | REBOUND (OFF) by Pierson, Tate | 02:0 | | | SUB OUT: Pierson, Tate |
| 06:4 | | H 7 | GOOD! LAYUP by Pierson, Tate [PNT] | 02:0 | | | SUB OUT: Schoenwald, Gavin |
| 06:4 | | | FOUL by Shulman, Max (P1T2) | 01:4 | | | FOUL by Pittman, Jeremiah (P1T2) |
| 06:4 | | H 8 | GOOD! FT SHOT by Pierson, Tate | 01:4 | | | SUB IN : Butler, Trip |
| 06:1 | | | MISSED JUMPER by Edge, Henley | 01:4 | | | SUB OUT: Edge, Henley |
| 06:1 | | | REBOUND (DEF) by Johnson, Camron | 01:3 | | | FOUL by Lyons, Kamron (P1T3) |
| 06:0 | 10-0 | H 10 | GOOD! LAYUP by Johnson, Camron [PNT] | | 27-12 | H 15 | GOOD! 3 PTR by Gibson, Jay |
| 05:5 | | | TIMEOUT 30sec | 01:2 | | | ASSIST by Clay, Jr. |
| 05:4 | | H 7 | GOOD! 3 PTR by Hunt, Mac | 01:1 | | | MISSED LAYUP by Suedekum, Garrett |
| 05:4 | | | ASSIST by Edge, Henley | 01:1 | | | REBOUND (DEF) by Gibson, Jay |
| 05:3 | | | MISSED LAYUP by Pierson, Tate | 01:1 | 07.40 | 1144 | FOUL by Garland, Darius (P1T4) |
| 05:3 | | | REBOUND (OFF) by Johnson, Camron | | 27-13 | | GOOD! FT SHOT by Clay, Jr. |
| 05:3 | | | MISSED LAYUP by Johnson, Camron | | 27-14 | H 13 | GOOD! FT SHOT by Clay, Jr. |
| 05:3 05:2 | | | REBOUND (DEF) by Hunt, Mac | 01:1 01:1 | | | SUB IN : Watson, Kendall SUB OUT: Clay, Jr. |
| 05.2 | | | MISSED 3 PTR by Hunt, Mac BLOCK by Pierson, Tate | 01:1 | | | SUB IN : Johnson, Camron |
| 05:2 | | | REBOUND (DEF) by Garland, Darius | 01:1 | | | SUB OUT: Lyons, Kamron |
| 05:1 | | H 9 | GOOD! LAYUP by Garland, Darius [FB/PNT] | 00:5 | | | MISSED 3 PTR by Garland, Darius |
| 05:1 | | , | FOUL by Hunt, Mac (P1T3) | 00:5 | | | REBOUND (DEF) by Riddle, Robert |
| 05:1 | | H 10 | GOOD! FT SHOT by Garland, Darius | 00:4 | | | FOUL by Pittman, Jeremiah (P2T5) |
| 05:0 | | | TURNOVR by Hunt, Mac | 00:4 | | | SUB IN : Lewis, Braden |
| 05:0 | | | STEAL by Schoenwald, Gavin | 00:4 | | | SUB IN: Hewitt, Jonathan |
| 04:5 | 15-3 | H 12 | GOOD! LAYUP by Schoenwald, Gavin [PNT] | 00:4 | | | SUB OUT: Starling, Jorden |
| 04:5 | | | FOUL by Hunt, Mac (P2T4) | 00:4 | | | SUB OUT: Gibson, Jay |
| 04:5 | | | MISSED FT SHOT by Schoenwald, Gavin | 00:1 | | | TURNOVR by Lewis, Braden |
| 04:5 | | | REBOUND (DEF) by Shulman, Max | 00:1 | | | SUB IN : Gibson, Jay |
| 04:5 | | | SUB IN: Butler, Trip | 00:1 | | | SUB IN: Starling, Jorden |
| 04:5 | | | SUB IN: Starling, Jorden | 00:1 | | | SUB OUT: Lewis, Braden |
| 04:5 | | | SUB OUT: Clork, Soth | 00:1 | | | SUB OUT: Hewitt, Jonathan |
| 04:5 04:4 | | | SUB OUT: Clark, Seth FOUL by Suedekum, Garrett (P1T1) | 00:1 00:1 | | | SUB IN: Pierson, Tate SUB OUT: Pittman, Jeremiah |
| 04:4 | | H 11 | GOOD! FT SHOT by Starling, Jorden | 00:0 | 30-14 | H 16 | GOOD! 3 PTR by Garland, Darius |
| 04:4 | | H 10 | GOOD! FT SHOT by Starling, Jorden | 00:0 | 30-14 | 11 10 | ASSIST by Oatsvall, Jeremiah |
| 04:2 | | | GOOD! 3 PTR by Garland, Darius | 00.0 | | | 7.00.01 by Outsvall, scremain |
| 04:2 | | | ASSIST by Schoenwald, Gavin | | | | In Off 2nd Fast |
| 04:1 | | | FOUL by Starling, Jorden (P1T5) | | 1 | st perio | |
| 04:1 | | | TURNOVR by Starling, Jorden | | | | Callie 2 3 2 0 5 |
| 04:1 | | | TIMEOUT MEDIA | | Brentw | ood Aca | ademy 12 10 3 4 3 |
| 04:1 | | | SUB IN: Oatsvall, Jeremiah | | | | |
| 04:1 | | | SUB OUT: Suedekum, Garrett | | | | |
| 03:5 | | H 15 | GOOD! LAYUP by Pierson, Tate [PNT] | | | | |
| 03:5 | | | FOUL by Edge, Henley (P1T6) | | | | |
| 03:5 | | H 16 | GOOD! FT SHOT by Pierson, Tate | | | | |
| 03:5 | | 1144 | ASSIST by Schoenwald, Gavin | | | | |
| 03:4 | | H 14 | GOOD! JUMPER by Clay, Jr. | | | | |
| 03:2 | | | TURNOVR by Johnson, Camron | | | | |
| 03:2 | | | STEAL by Starling, Jorden MISSED 2 DTP by Edgo, Hopley | | | | |
| 03:1 03:1 | | | MISSED 3 PTR by Edge, Henley REBOUND (DEF) by Pierson, Tate | | | | |
| 03:1 | | | FOUL by Butler, Trip (P1T7) | | | | |
| 03.1 | | | MISSED FT SHOT by Pierson, Tate | | | | |

McCallie vs Brentwood Academy 03042017 3:00 PM at Lipscomb Univ. 2nd PERIOD Play-by-Play (Page 1)

| 2na | PEKI | OD P | riay-by-Piay (Page 1) | | | | | | | | |
|--------------|-------|-------|---|--------------|--------|----------|---------|------------|-------------|--------------------------|-------|
| Time | Score | Margi | HOME/VISITOR | Time | Score | Margi | | E/VISITC | | | |
| 0:80 | | | SUB OUT: Hunt, Mac | 02:4 | | | | ST by Pie | | | |
| 08:0 | | | SUB OUT: Clark, Seth | 02:1 | | | | | | Edge, Henl | |
| 08:0 | | | SUB IN: Oatsvall, Jeremiah | 02:1 | | | | | | y Gibson, J | |
| 08:0 | | | SUB OUT: Suedekum, Garrett | 02:1 | 44.00 | 1104 | | | | Garrett (P2 | |
| 07:5 | | | SUB IN : Hunt, Mac | 02:1 | 44-23 | H 21 | | | | y Gibson, | ., |
| 07:5 | 22 14 | 1110 | SUB IN : Gibson, Jay | 02:1 | | | | | | oy Gibson, | , |
| 07:5 07:5 | 32-14 | H 18 | GOOD! LAYUP by Pierson, Tate [PNT] ASSIST by Oatsvall, Jeremiah | 02:1 02:1 | | | | JB IN : W | | Datsvall, Je | reman |
| 07.3 | | | MISSED JUMPER by Gibson, Jay | 02.1 | | | | JB OUT: I | | | |
| 07:2 | | | BLOCK by Schoenwald, Gavin | 02:1 | | | | IN : Oats | ., | | |
| 07:2 | | | REBOUND (OFF) by (TEAM) | 02:1 | | | | OUT: Su | | | |
| 07:1 | | | MISSED LAYUP by Gibson, Jay | 02:0 | | | | | | n, Camron | |
| 07:1 | | | REBOUND (DEF) by (TEAM) | 02:0 | | | | IN : Garla | | | |
| 06:4 | | | MISSED 3 PTR by Oatsvall, Jeremiah | 02:0 | | | SUB | OUT: Lyd | ons, Kan | nron | |
| 06:4 | | | REBOUND (DEF) by Shulman, Max | 01:4 | | | | | | y Clay, Jr. | |
| 06:4 | 32-17 | H 15 | GOOD! 3 PTR by Edge, Henley | 01:4 | | | | | | Pierson, Ta | |
| 06:4 | | | ASSIST by Clay, Jr. | 01:3 | | | | | | mron (P1T | 7) |
| 06:1 | 34-17 | H 17 | GOOD! JUMPER by Garland, Darius | 01:3 | | | | | | n, Camron | |
| 06:0 | | | TURNOVR by Clay, Jr. | 01:0 | | | | MEOUT 3 | | | |
| 06:0 | | | SUB IN: Starling, Jorden | 01:0 | | | | JB IN : Ed | | | |
| 06:0 | | | SUB OUT: Gibson, Jay | 01:0 | | | | JB OUT: \ | | | |
| 05:4 | 25 17 | 1110 | FOUL by Edge, Henley (P2T8) GOOD! FT SHOT by Pierson, Tate | 00:4 | | | | SSED 3 F | | ומy, זו. y (TEAM) | |
| 05:4 05:4 | 35-17 | | GOOD! FT SHOT by Pierson, Tate | 00:4 | | | | | . , . | y (TEAIVI) Edge, Henl | OV |
| 05:4 | 30-17 | 11 17 | SUB IN : Butler, Trip | 00.3 | | | | | | Sarland, Da | |
| 05:4 | | | SUB OUT: Edge, Henley | 00:3 | 47-23 | H 24 | | | | son, Tate | iiius |
| 05:4 | | | SUB IN : Suedekum, Garrett | 00:2 | 17 20 | 1121 | | ST by Ga | | | |
| 05:4 | | | SUB OUT: Oatsvall, Jeremiah | 00:1 | | | | | | emiah (P17 | Г8) |
| 05:3 | 36-19 | H 17 | GOOD! JUMPER by Starling, Jorden [PNT] | 00:1 | | | | | | atsvall, Jer | |
| 05:1 | | | FOUL by Starling, Jorden (P2T9) | 00:1 | | | | | | by Edge, H | |
| 05:1 | 37-19 | H 18 | GOOD! FT SHOT by Garland, Darius | 00:1 | | | RE | BOUND | (OFF) by | y (DEADB | ALL) |
| 05:1 | 38-19 | H 19 | GOOD! FT SHOT by Garland, Darius | 00:1 | 47-24 | H 23 | | | | y Edge, He | enley |
| 05:1 | | | SUB IN : Clark, Seth | 00:1 | | | | IN: McD | | | |
| 05:1 | | | SUB OUT: Starling, Jorden | 00:1 | | | | OUT: Oa | | | |
| 05:1 | | | SUB IN: Lyons, Kamron | 0:00 | | | | SSED LA | | | |
| 05:1 | 20.22 | 1114 | SUB OUT: Garland, Darius | 00:0 | | | | | | ohnson, C | |
| 05:0 05:0 | 38-22 | пто | GOOD! 3 PTR by Hunt, Mac ASSIST by Clay, Jr. | 00:0 | | | | | | noenwald, (DEADBALI | |
| 03.0 | 40-22 | H 18 | GOOD! LAYUP by Johnson, Camron [PNT] | 00.0 | | | KLD | ט) שווטכ | /i i) by (| DEADDALI | L) |
| 04:3 | 40-22 | 11 10 | MISSED JUMPER by Shulman, Max | | | | | In | Off | 2nd | Fast |
| 04:3 | | | REBOUND (DEF) by Schoenwald, Gavin | | 21 | nd perio | d-only | | T/O | Chance | Break |
| 03:5 | | | SUB IN: Edge, Henley | | | | :Callie | 2 | 0 | 1 | 0 |
| 03:5 | | | SUB OUT: Butler, Trip | | Brentw | ood Aca | demy | 6 | 2 | 2 | 2 |
| 03:5 | | | TIMEOUT MEDIA | | | | | | | | |
| 03:5 | | | MISSED 3 PTR by Lyons, Kamron | | | | | | | | |
| 03:5 | | | REBOUND (OFF) by Schoenwald, Gavin | | | | | | | | |
| 03:4 | 44.00 | 11.10 | FOUL by Clark, Seth (P2T10) | | | | | | | | |
| | 41-22 | | GOOD! FT SHOT by Schoenwald, Gavin GOOD! FT SHOT by Schoenwald, Gavin | | | | | | | | |
| 03:4 | 42-22 | H 20 | TURNOVR by Hunt, Mac | | | | | | | | |
| 03.3 | | | MISSED 3 PTR by Lyons, Kamron | | | | | | | | |
| 03:2 | | | REBOUND (DEF) by Clay, Jr. | | | | | | | | |
| 03:1 | | | MISSED LAYUP by Hunt, Mac | | | | | | | | |
| 03:1 | | | REBOUND (DEF) by Suedekum, Garrett | | | | | | | | |
| 03:1 | | | FOUL by Hunt, Mac (P3T11) | | | | | | | | |
| 03:1 | | | MISSED FT SHOT by Suedekum, Garrett | | | | | | | | |
| 03:1 | | | REBOUND (OFF) by (DEADBALL) | | | | | | | | |
| 03:1 | | | MISSED FT SHOT by Suedekum, Garrett | | | | | | | | |
| 03:1 | | | REBOUND (DEF) by Shulman, Max | | | | | | | | |
| 03:1 | | | SUB IN: Gibson, Jay | | | | | | | | |
| 03:1 | | | SUB IN: Butler, Trip | | | | | | | | |
| 03:1 | | | SUB OUT: Hunt, Mac | | | | | | | | |
| 03:1 | | | SUB OUT: Clark, Seth | | | | | | | | |

MISSED 3 PTR by Clay, Jr.

02:4 44-22 H 22 GOOD! LAYUP by Suedekum, Garrett [FB/PNT]

REBOUND (OFF) by Shulman, Max

MISSED 3 PTR by Edge, Henley REBOUND (DEF) by Pierson, Tate

02:5 02:5

02:5

02:5

Bench

McCallie vs Brentwood Academy 03042017 3:00 PM at Lipscomb Univ. 3rd PERIOD Play-by-Play (Page 1)

| 0 | | · · | iay by i iay (i ago i) | | | | |
|--------------|-------|-------|--|--------------|--------|----------|-----------------------------|
| | Score | Margi | HOME/VISITOR | Time | Score | Margi | HOME/VISITOR |
| 07:5 | | | MISSED 3 PTR by Shulman, Max | 02:3 | | | FOUL by Starlir |
| 07:5 | | | REBOUND (DEF) by Garland, Darius | 02:0 | | | MISSED 3 PTR by |
| 07:4 | | | FOUL by Edge, Henley (P3T1) | 02:0 | | | REBOUND (OFF) |
| 07:2 | | | FOUL by Edge, Henley (P4T2) | 01:5 | 51-34 | H 17 | GOOD! JUMPER |
| 07:2 | | | SUB IN: Butler, Trip | 01:4 | | | MISSED 3 PTR |
| 07:2 | | | SUB OUT: Edge, Henley | 01:4 | F2 24 | 11.10 | REBOUND (DEF) |
| 07:2 07:2 | | | MISSED LAYUP by Johnson, Camron | 01:3 | 53-34 | H 19 | GOOD! LAYUP by |
| 07:2 | 47-26 | H 21 | REBOUND (DEF) by Butler, Trip GOOD! JUMPER by Clay, Jr. [PNT] | 01:3 01:3 | 54-34 | H 20 | FOUL by Clay, GOOD! FT SHOT |
| 07:1 | 47-20 | ПИІ | FOUL by Johnson, Camron (P2T1) | 01.3 | 34-34 | П 20 | SUB IN : Gibso |
| 07:1 | 47-27 | H 20 | GOOD! FT SHOT by Clay, Jr. | 01:3 | | | SUB IN : Hewitt |
| 07:1 | 77-27 | 1120 | MISSED 3 PTR by Pierson, Tate | 01:3 | | | SUB IN : Riddle |
| 07:0 | | | REBOUND (DEF) by Clay, Jr. | 01:3 | | | SUB OUT: Edg |
| 06:5 | | | FOUL by Pierson, Tate (P1T2) | 01:3 | | | SUB OUT: Hun |
| 06:4 | 47-30 | H 17 | GOOD! 3 PTR by Hunt, Mac | 01:3 | | | SUB OUT: Shu |
| 06:4 | | | ASSIST by Clark, Seth | 01:3 | | | SUB IN : Pierson, |
| 06:3 | | | TIMEOUT 30sec | 01:3 | | | SUB OUT: Schoel |
| 06:2 | | | TURNOVR by Garland, Darius | 01:2 | | | FOUL by Clay, |
| 06:2 | | | STEAL by Butler, Trip | 01:2 | | | TURNOVR by (|
| 06:2 | | | MISSED LAYUP by Clay, Jr. | 01:1 | 57-34 | H 23 | GOOD! 3 PTR by |
| 06:2 | | | REBOUND (OFF) by Clark, Seth | 01:1 | | | ASSIST by Garlar |
| 06:1 | 47-32 | H 15 | GOOD! DUNK by Clark, Seth [PNT] | 00:5 | | | FOUL by Pierson, |
| 06:1 | | | FOUL by Butler, Trip (P2T3) | 00:5 | | | TIMEOUT TEA |
| 06:0 | | | TURNOVR by Johnson, Camron | 00:5 | | | MISSED LAYU |
| 05:5 | | | STEAL by Clark, Seth | 00:5 | | | REBOUND (DEF) |
| 05:5 | | | SUB IN: Oatsvall, Jeremiah | 00:1 | | | MISSED 3 PTR by |
| 05:5 | | | SUB OUT: Suedekum, Garrett | 00:1 | | | REBOUND (OFF) |
| 05:3 05:3 | | | MISSED 3 PTR by Clay, Jr. | 00:0 | | | MISSED 3 PTR by |
| 05:0 | | | REBOUND (DEF) by Garland, Darius MISSED 3 PTR by Garland, Darius | 00:0 | | | REBOUND (OFF) |
| 05:0 | | | REBOUND (OFF) by Schoenwald, Gavin | | | | In (|
| 04:5 | | | TURNOVR by Pierson, Tate | | 3 | rd perio | |
| 04:5 | | | SUB IN : Riddle, Robert | | 3 | • | :Callie 4 |
| 04:5 | | | SUB OUT: Hunt, Mac | | Brentw | ood Aca | |
| 04:3 | | | MISSED JUMPER by Clay, Jr. | | | | |
| 04:3 | | | REBOUND (OFF) by Butler, Trip | | | | |
| 04:2 | | | MISSED 3 PTR by Shulman, Max | | | | |
| 04:2 | | | REBOUND (OFF) by Butler, Trip | | | | |
| 04:2 | | | FOUL by Schoenwald, Gavin (P1T3) | | | | |
| 04:2 | 47-33 | H 14 | GOOD! FT SHOT by Butler, Trip | | | | |
| 04:2 | 47-34 | H 13 | GOOD! FT SHOT by Butler, Trip | | | | |
| 04:1 | | | TURNOVR by Garland, Darius | | | | |
| 04:0 | | | MISSED JUMPER by Clay, Jr. | | | | |
| 04:0 | | | REBOUND (DEF) by Johnson, Camron | | | | |
| 04:0 | | | FOUL by Butler, Trip (P3T4) | | | | |
| 03:5 | | | FOUL by Butler, Trip (P4T5) | | | | |
| 03:5 | | | SUB IN: Hewitt, Jonathan | | | | |
| 03:5 03:4 | | | SUB OUT: Butler, Trip MISSED JUMPER by Garland, Darius | | | | |
| 03:4 | | | REBOUND (DEF) by Clay, Jr. | | | | |
| 03:4 | | | MISSED JUMPER by Clark, Seth | | | | |
| 03:3 | | | REBOUND (DEF) by Oatsvall, Jeremiah | | | | |
| 03:2 | | | MISSED JUMPER by Oatsvall, Jeremiah | | | | |
| 03:2 | | | REBOUND (DEF) by (TEAM) | | | | |
| 03:2 | | | TIMEOUT media | | | | |
| 03:2 | | | SUB IN: Edge, Henley | | | | |
| 03:2 | | | SUB IN: Starling, Jorden | | | | |
| 03:2 | | | SUB IN : Hunt, Mac | | | | |
| 03:2 | | | SUB OUT: Hewitt, Jonathan | | | | |
| 03:2 | | | SUB OUT: Riddle, Robert | | | | |
| 03:2 | | | SUB OUT: Clark, Seth | | | | |
| 03:2 | | | SUB IN: Suedekum, Garrett | | | | |
| 03:2 | | | SUB OUT: Pierson, Tate | | | | |
| 02:5 | | | MISSED 3 PTR by Clay, Jr. | | | | |
| 02:5 | | | REBOUND (DEF) by Garland, Darius | | | | |
| | 49-34 | H 15 | GOOD! LAYUP by Oatsvall, Jeremiah [FB/PNT] | | | | |
| 02:5 | | | ASSIST by Garland, Darius | | | | |
| 02:3 | | | MISSED JUMPER by Clay, Jr. | | | | |
| 02:3 | | | REBOUND (DEF) by Schoenwald, Gavin | | | | |
| | | | | | | | |

| 2:3 | | | FOUL by Starling, Jorden (P3T6) | |
|-----|-------|------|---|--|
| 2:0 | | | MISSED 3 PTR by Garland, Darius | |
| 2:0 | | | REBOUND (OFF) by Oatsvall, Jeremiah | |
| :5 | 51-34 | H 17 | GOOD! JUMPER by Garland, Darius [PNT] | |
| :4 | | | MISSED 3 PTR by Hunt, Mac | |
| :4 | | | REBOUND (DEF) by Oatsvall, Jeremiah | |
| :3 | 53-34 | H 19 | GOOD! LAYUP by Johnson, Camron [FB/PNT] | |
| :3 | | | FOUL by Clay, Jr. (P1T7) | |
| :3 | 54-34 | H 20 | GOOD! FT SHOT by Johnson, Camron | |
| :3 | | | SUB IN : Gibson, Jay | |
| :3 | | | SUB IN: Hewitt, Jonathan | |
| :3 | | | SUB IN : Riddle, Robert | |
| :3 | | | SUB OUT: Edge, Henley | |
| :3 | | | SUB OUT: Hunt, Mac | |
| :3 | | | SUB OUT: Shulman, Max | |
| :3 | | | SUB IN : Pierson, Tate | |
| :3 | | | SUB OUT: Schoenwald, Gavin | |
| :2 | | | FOUL by Clay, Jr. (P2T8) | |
| :2 | | | TURNOVR by Clay, Jr. | |
| :1 | 57-34 | H 23 | GOOD! 3 PTR by Oatsvall, Jeremiah | |
| :1 | | | ASSIST by Garland, Darius | |
|):5 | | | FOUL by Pierson, Tate (P2T4) | |
|):5 | | | TIMEOUT TEAM | |
|):5 | | | MISSED LAYUP by Starling, Jorden | |
|):5 | | | REBOUND (DEF) by Suedekum, Garrett | |
|):1 | | | MISSED 3 PTR by Suedekum, Garrett | |
|):1 | | | REBOUND (OFF) by (TEAM) | |
| 0:0 | | | MISSED 3 PTR by Garland, Darius | |
| 0:0 | | | REBOUND (OFF) by (DEADBALL) | |
| | | | | |

| | In | Off | 2nd | Fast | |
|-------------------|-------|-----|--------|-------|-------|
| 3rd period-only | Paint | T/O | Chance | Break | Bench |
| McCallie | 4 | 4 | 4 | 0 | 2 |
| Brentwood Academy | 6 | 3 | 2 | 4 | 5 |

McCallie vs Brentwood Academy 03042017 3:00 PM at Lipscomb Univ. 4th PERIOD Play-by-Play (Page 1)

| 4tn F | EKIC | א ענ | lay-by-Play (Page 1) | | | | |
|--------------|----------------|-------|--|--------------|--------|-----------|--|
| | Score | Margi | HOME/VISITOR | | Score | Margi | HOME/VISITOR |
| 08:0 | | | SUB IN : Starling, Jorden SUB IN : Gibson, Jay | 03:1 | | | REBOUND (OFF) by Riddle, Robert MISSED JUMPER by Riddle, Robert |
| 08:0 | | | SUB OUT: Clark, Seth | 03:0 | | | REBOUND (DEF) by Pittman, Jeremiah |
| 08:0 | | | SUB OUT: Shulman, Max | 02:4 | | | FOUL by Riddle, Robert (P1T14) |
| 08:0 | | | SUB IN: Oatsvall, Jeremiah | 02:4 | 72-38 | H 34 | GOOD! FT SHOT by Oatsvall, Jeremiah |
| 08:0 | | | SUB OUT: Pierson, Tate | | 73-38 | H 35 | GOOD! FT SHOT by Oatsvall, Jeremiah |
| 07:5 | | | TURNOVR by Johnson, Camron | 02:4 | | | SUB IN: Hewitt, Jonathan |
| 07:4 | | | STEAL by Gibson, Jay | 02:4 | | | SUB OUT: Clay, Jr. |
| 07:3 07:3 | 57-35 | H 22 | FOUL by Schoenwald, Gavin (P2T5) GOOD! FT SHOT by Starling, Jorden | 02:4 02:4 | | | SUB IN : Archie, Michael SUB IN : McDonald, Jack |
| 07:3 | 57-36 | | GOOD! FT SHOT by Starling, Jorden | 02:4 | | | SUB OUT: Oatsvall, Jeremiah |
| 07:1 | | | TURNOVR by Garland, Darius | 02:4 | | | SUB OUT: Suedekum, Garrett |
| 07:1 | | | STEAL by Clay, Jr. | 02:3 | | | MISSED 3 PTR by Shulman, Max |
| 07:0 | ==== | | TURNOVR by Gibson, Jay | 02:3 | | | REBOUND (DEF) by Archie, Michael |
| 06:3 | 59-36 | H 23 | GOOD! JUMPER by Johnson, Camron [PNT] | 02:1 | | | MISSED 3 PTR by Pierson, Tate |
| 06:3 06:3 | | | FOUL by Edge, Henley (P5T9) TURNOVR by (TEAM) | 02:1 01:5 | | | REBOUND (DEF) by Riddle, Robert MISSED 3 PTR by Riddle, Robert |
| 06:3 | | | FOUL TECHNCL by the bench | 01:5 | | | REBOUND (DEF) by Mtetwa, Kristian |
| 06:3 | | | MISSED FT SHOT by Johnson, Camron | 01:5 | | | TURNOVR by McDonald, Jack |
| 06:3 | | | REBOUND (OFF) by (DEADBALL) | 01:3 | | | TURNOVR by Hewitt, Jonathan |
| 06:3 | 60-36 | H 24 | GOOD! FT SHOT by Garland, Darius | 01:3 | | | TIMEOUT 30sec |
| 06:3 | 61-36 | H 25 | GOOD! FT SHOT by Garland, Darius | 01:3 | | | SUB IN: Walker, Shannon |
| 06:3 06:3 | | | SUB IN : Shulman, Max SUB IN : Butler, Trip | 01:3 01:3 | | | SUB IN : Lewis, Braden SUB IN : Shulman, Tanner |
| 06:3 | | | SUB OUT: Edge, Henley | 01:3 | | | SUB IN: Watkins, Anthony |
| 06:3 | | | SUB OUT: Starling, Jorden | 01:3 | | | SUB OUT: Shulman, Max |
| 06:0 | | | TURNOVR by Oatsvall, Jeremiah | 01:3 | | | SUB OUT: Watson, Kendall |
| 06:0 | | | FOUL TECHNCL by the bench | 01:3 | | | SUB OUT: Riddle, Robert |
| 06:0 | | | GOOD! FT SHOT by Garland, Darius GOOD! FT SHOT by Garland, Darius | 01:3 01:3 | | | SUB OUT: Clark, Seth |
| 06:0 05:4 | 03-30 | ПΖΙ | FOUL by Hunt, Mac (P4T10) | 01:3 | | | SUB IN: Reynolds, Cory SUB IN: Carter |
| 05:4 | 64-36 | H 28 | GOOD! FT SHOT by Garland, Darius | 01:3 | | | SUB IN : Conklin, Will |
| 05:4 | | | MISSED FT SHOT by Garland, Darius | 01:3 | | | SUB OUT: Pittman, Jeremiah |
| 05:4 | | | REBOUND (DEF) by Shulman, Max | 01:3 | | | SUB OUT: Archie, Michael |
| 05:2 | | | FOUL by Butler, Trip (P5T11) | 01:3 | | | SUB OUT: Pierson, Tate |
| 05:2 05:2 | | | TURNOVR by Butler, Trip SUB IN : Lewis, Braden | 01:3 01:2 | | | TURNOVR by McDonald, Jack STEAL by Walker, Shannon |
| 05:2 | | | SUB OUT: Butler, Trip | 01:2 | | | MISSED 3 PTR by Hewitt, Jonathan |
| 05:1 | 66-36 | H 30 | GOOD! LAYUP by Johnson, Camron [PNT] | 01:2 | | | REBOUND (OFF) by Watkins, Anthony |
| 05:1 | | | ASSIST by Suedekum, Garrett | | 73-39 | | GOOD! FT SHOT by Watkins, Anthony |
| 05:0 | | | FOUL by Johnson, Camron (P3T6) | | 73-40 | H 33 | GOOD! FT SHOT by Watkins, Anthony |
| 05:0 | | | MISSED 3 PTR by Gibson, Jay | 01:0 | | | FOUL by Walker, Shannon (P1T15) |
| 05:0 04:5 | | | BLOCK by Johnson, Camron REBOUND (DEF) by Schoenwald, Gavin | 00:3 | | | MISSED FT SHOT by Mtetwa, Kristian REBOUND (OFF) by (DEADBALL) |
| 04:4 | 68-36 | H 32 | GOOD! JUMPER by Garland, Darius | 00:3 | 74-40 | H 34 | GOOD! FT SHOT by Mtetwa, Kristian |
| 04:4 | | | ASSIST by Johnson, Camron | 00:2 | | | FOUL by McDonald, Jack (P1T7) |
| | 68-38 | H 30 | GOOD! JUMPER by Clay, Jr. [PNT] | 00:2 | | | MISSED FT SHOT by Hewitt, Jonathan |
| 04:2 | | 1104 | FOUL by Clay, Jr. (P3T12) | 00:2 | | | REBOUND (DEF) by Reynolds, Cory |
| | 69-38 70-38 | H 31 | GOOD! FT SHOT by Garland, Darius GOOD! FT SHOT by Garland, Darius | 00:2 00:2 | | | MISSED 3 PTR by McDonald, Jack REBOUND (DEF) by Lewis, Braden |
| 04.2 | 70-30 | 1132 | SUB IN : Riddle, Robert | 00.2 | | | FOUL by Carter (P1T8) |
| 04:2 | | | SUB OUT: Lewis, Braden | | 74-41 | H 33 | GOOD! FT SHOT by Lewis, Braden |
| 04:2 | | | TURNOVR by Clay, Jr. | | 74-42 | | GOOD! FT SHOT by Lewis, Braden |
| 03:5 | | | TIMEOUT media | | | | |
| 03:5 | | | SUB IN: Clark, Seth | | , | ماده مطا | In Off 2nd Fast |
| 03:5 | | | SUB OUT: Gibson, Jay FOUL by Clay, Jr. (P4T13) | | 4 | Ith perio | d-only Paint T/O Chance Break Bench Callie 2 4 2 0 6 |
| | 71-38 | H 33 | GOOD! FT SHOT by Suedekum, Garrett | | Brentw | ood Aca | |
| 03:2 | | | MISSED FT SHOT by Suedekum, Garrett | | | | and the second s |
| 03:2 | | | REBOUND (DEF) by Shulman, Max | | | | |
| 03:2 | | | SUB IN: Watson, Kendall | | | | |
| 03:2 | | | SUB OUT: Hunt, Mac | | | | |
| 03:2 | | | SUB IN: Pittman, Jeremiah SUB IN: Pierson, Tate | | | | |
| 03.2 | | | SUB IN : Mtetwa, Kristian | | | | |
| 03:2 | | | SUB OUT: Johnson, Camron | | | | |
| 03:2 | | | SUB OUT: Schoenwald, Gavin | | | | |
| 03:2 | | | SUB OUT: Garland, Darius | | | | |
| 03:1 | | | MISSED 3 PTR by Clay, Jr. | | | | |

Official Basketball Box Score -- 1st Period-Only McCallie vs Brentwood Academy 03042017 3:00 PM at Lipscomb Univ.

McCallie 14 • 27-8

| IVIC | Callie 14 · 21-0 | | | | | | | | | | | | | |
|------|------------------|--------|--------|--------|-----|------|------|----|----|---|----|-----|-----|-----|
| | | Total | 3-Ptr | _ | Rel | ooun | ds . | | | | | | | |
| ## | Player | FG-FGA | FG-FGA | FT-FTA | Off | Def | Tot | PF | TP | Α | TO | Blk | Stl | Min |
| 04 | Clay, Jr. | 2-5 | 0-1 | 2-2 | 1 | 0 | 1 | 0 | 6 | 1 | 0 | 0 | 0 | 6 |
| 12 | Edge, Henley | 0-2 | 0-1 | 0-0 | 0 | 0 | 0 | 1 | 0 | 1 | 1 | 0 | 0 | 5 |
| 13 | Shulman, Max | 0-1 | 0-0 | 0-0 | 0 | 1 | 1 | 1 | 0 | 0 | 0 | 0 | 0 | 6 |
| 14 | Clark, Seth | 0-0 | 0-0 | 0-0 | 0 | 0 | 0 | 1 | 0 | 0 | 0 | 1 | 0 | 3 |
| 15 | Hunt, Mac | 1-2 | 1-2 | 0-0 | 0 | 1 | 1 | 2 | 3 | 0 | 1 | 0 | 0 | 3 |
| 00 | Starling, Jorden | 0-0 | 0-0 | 2-2 | 0 | 1 | 1 | 1 | 2 | 0 | 1 | 0 | 1 | 4 |
| 02 | Watson, Kendall | 0-0 | 0-0 | 0-0 | 0 | 0 | 0 | 0 | 0 | 0 | 0 | 0 | 0 | 1 |
| 05 | Gibson, Jay | 1-1 | 1-1 | 0-0 | 0 | 1 | 1 | 0 | 3 | 0 | 0 | 0 | 0 | 1 |
| 10 | Hewitt, Jonathan | 0-0 | 0-0 | 0-0 | 0 | 0 | 0 | 0 | 0 | 0 | 0 | 0 | 0 | 0+ |
| 21 | Lewis, Braden | 0-0 | 0-0 | 0-0 | 0 | 0 | 0 | 0 | 0 | 0 | 1 | 0 | 0 | 0+ |
| 22 | Butler, Trip | 0-0 | 0-0 | 0-0 | 0 | 0 | 0 | 1 | 0 | 0 | 0 | 0 | 0 | 3 |
| 23 | Riddle, Robert | 0-0 | 0-0 | 0-0 | 0 | 1 | 1 | 0 | 0 | 0 | 1 | 0 | 0 | 3 |
| | Team | | | | 0 | 0 | 0 | | | | | | | |
| | Totals | 4-11 | 2-5 | 4-4 | 1 | 5 | 6 | 7 | 14 | 2 | 5 | 1 | 1 | - |

FG %: 4-11 36.4% 3FG %: 2-5 40.0% FT %: 4-4 100.0% Deadball Rebounds 0

Brentwood Academy 30 · 30-2

| | , | Total | 3-Ptr | | Rel | ooun | ds | | | | | | | |
|----|---------------------|--------|--------|--------|-----|------|-----|----|----|---|----|-----|-----|-----|
| ## | Player | FG-FGA | FG-FGA | FT-FTA | Off | Def | Tot | PF | TP | Α | TO | Blk | Stl | Min |
| 10 | Garland, Darius * | 5-6 | 4-5 | 1-1 | 0 | 3 | 3 | 1 | 15 | 1 | 0 | 0 | 0 | 8 |
| 15 | Suedekum, Garrett * | 0-1 | 0-0 | 0-0 | 0 | 1 | 1 | 1 | 0 | 1 | 0 | 0 | 1 | 5 |
| 21 | Schoenwald, Gavin * | 1-2 | 0-0 | 0-1 | 0 | 0 | 0 | 0 | 2 | 2 | 0 | 0 | 1 | 6 |
| 22 | Johnson, Camron * | 2-3 | 0-0 | 0-0 | 2 | 1 | 3 | 0 | 4 | 0 | 1 | 0 | 0 | 5 |
| 33 | Pierson, Tate * | 2-4 | 0-1 | 2-3 | 1 | 1 | 2 | 0 | 6 | 0 | 1 | 1 | 0 | 6 |
| 05 | Lyons, Kamron | 0-0 | 0-0 | 0-0 | 0 | 0 | 0 | 1 | 0 | 0 | 0 | 0 | 0 | 2 |
| 20 | Oatsvall, Jeremiah | 1-1 | 1-1 | 0-0 | 0 | 0 | 0 | 0 | 3 | 1 | 0 | 0 | 1 | 4 |
| 35 | Pittman, Jeremiah | 0-0 | 0-0 | 0-0 | 0 | 0 | 0 | 2 | 0 | 0 | 0 | 0 | 0 | 1 |
| | Team | | | | 0 | 0 | 0 | | | | | | | |
| | Totals | 11-17 | 5-7 | 3-5 | 3 | 6 | 9 | 5 | 30 | 5 | 2 | 1 | 3 | - |

FG %: 11-17 64.7% 3FG %: 5-7 71.4% FT %: 3-5 60.0% Deadball Rebounds 0

Officials:

Technical fouls: McCallie-None. Brentwood Academy-None.

Attendance:

AA Boys All-Tournament: Thomas Carr - MBA; Camron Johnson - Brentwood Academy;

Jorden Starling - McCallie; MVP Darius Garland - Brentwood Academy; Jeremiah Oatsvall - Brentwood Academy; Jr. Clay - McCallie; Tate Peirson - Brentwood Academy

Brentwood Academy

| Score by periods | 1st | 2nd | 3rd | 4th | Total |
|-------------------|-----|-----|-----|-----|-------|
| McCallie | 14 | 0 | 0 | 0 | 14 |
| Brentwood Academy | 30 | 0 | 0 | 0 | 30 |

Last FG - MCCALLIE 1st-01:27, BA 1st-00:08. Largest lead - MCCALLIE None, BA by 18 1st-02:22. MCCALLIE led for 00:00. BA led for 31:41. Game was tied for -7:-41.

Off Fast In 2nd T/O Points Paint Chance Break Bench **MCCALLI** 2 3 2 0 5 12 10 3 4 3 BA

Score tied - 0 times. Lead changed - 0 times. Official Basketball Box Score -- 2nd Period-Only McCallie vs Brentwood Academy 03042017 3:00 PM at Lipscomb Univ.

McCallie 10 • 27-8

| | | Total | . 3-Ptr | | Re | boun | ds . | | _ | | | | | |
|----|------------------|--------|---------|--------|-----|------|------|----|----|---|----|-----|-----|-----|
| ## | Player | FG-FGA | FG-FGA | FT-FTA | Off | Def | Tot | PF | TP | Α | TO | Blk | Stl | Min |
| 04 | Clay, Jr. * | 0-4 | 0-2 | 0-0 | 0 | 1 | 1 | 0 | 0 | 2 | 1 | 0 | 0 | 8 |
| 12 | Edge, Henley * | 1-4 | 1-4 | 1-2 | 0 | 0 | 0 | 1 | 4 | 0 | 0 | 0 | 0 | 5 |
| 13 | Shulman, Max * | 0-1 | 0-0 | 0-0 | 1 | 2 | 3 | 0 | 0 | 0 | 0 | 0 | 0 | 8 |
| 14 | Clark, Seth * | 0-0 | 0-0 | 0-0 | 0 | 0 | 0 | 1 | 0 | 0 | 0 | 0 | 0 | 1 |
| 15 | Hunt, Mac * | 1-2 | 1-1 | 0-0 | 0 | 0 | 0 | 1 | 3 | 0 | 1 | 0 | 0 | 4 |
| 00 | Starling, Jorden | 1-1 | 0-0 | 0-0 | 0 | 0 | 0 | 1 | 2 | 0 | 0 | 0 | 0 | 0+ |
| 02 | Watson, Kendall | 0-0 | 0-0 | 0-0 | 0 | 0 | 0 | 0 | 0 | 0 | 0 | 0 | 0 | 1 |
| 05 | Gibson, Jay | 0-2 | 0-0 | 1-2 | 1 | 0 | 1 | 0 | 1 | 0 | 0 | 0 | 0 | 5 |
| 22 | Butler, Trip | 0-0 | 0-0 | 0-0 | 0 | 0 | 0 | 0 | 0 | 0 | 0 | 0 | 0 | 5 |
| | Team | | | | 2 | 0 | 2 | | | | | | | |
| | Totals | 3-14 | 2-7 | 2-4 | 4 | 3 | 7 | 4 | 10 | 2 | 2 | 0 | 0 | |

FG %: 3-14 21.4% 3FG %: 2-7 28.6% FT %: 2-4 50.0% Deadball Rebounds

Brentwood Academy 17 • 30-2

| | 3 | Total | 3-Ptr | | Re | boun | ds . | | | | | | | |
|----|--------------------|--------|--------|--------|-----|------|------|----|----|---|----|-----|-----|-----|
| ## | Player | FG-FGA | FG-FGA | FT-FTA | Off | Def | Tot | PF | TP | Α | TO | Blk | Stl | Min |
| 10 | Garland, Darius | 1-1 | 0-0 | 2-2 | 0 | 1 | 1 | 0 | 4 | 1 | 0 | 0 | 0 | 4 |
| 15 | Suedekum, Garrett | 1-1 | 0-0 | 0-2 | 0 | 1 | 1 | 1 | 2 | 0 | 0 | 0 | 0 | 3 |
| 21 | Schoenwald, Gavin | 0-1 | 0-1 | 2-2 | 1 | 1 | 2 | 0 | 2 | 0 | 0 | 1 | 0 | 8 |
| 22 | Johnson, Camron | 1-1 | 0-0 | 0-0 | 0 | 1 | 1 | 1 | 2 | 0 | 2 | 0 | 0 | 8 |
| 33 | Pierson, Tate | 2-2 | 1-1 | 2-2 | 0 | 2 | 2 | 0 | 7 | 1 | 0 | 0 | 0 | 8 |
| 05 | Lyons, Kamron | 0-2 | 0-2 | 0-0 | 0 | 0 | 0 | 0 | 0 | 0 | 0 | 0 | 0 | 3 |
| 20 | Oatsvall, Jeremiah | 0-1 | 0-1 | 0-0 | 0 | 1 | 1 | 1 | 0 | 1 | 0 | 0 | 0 | 4 |
| 24 | McDonald, Jack | 0-0 | 0-0 | 0-0 | 0 | 0 | 0 | 0 | 0 | 0 | 0 | 0 | 0 | 0+ |
| | Team | | | | 0 | 1 | 1 | | | | | | | |
| | Totals | 5-9 | 1-5 | 6-8 | 1 | 8 | 9 | 3 | 17 | 3 | 2 | 1 | 0 | - |

FG %: 5-9 55.6% 3FG %: 1-5 20.0% FT %: 6-8 75.0% Deadball Rebounds 2

Officials

Technical fouls: McCallie-None. Brentwood Academy-Oatsvall, Jeremiah.

Attendance:

AA Boys All-Tournament:Thomas Carr - MBA; Camron Johnson - Brentwood Academy;

Jorden Starling - McCallie; MVP Darius Garland - Brentwood Academy; Jeremiah Oatsvall - Brentwood Academy; Jr. Clay - McCallie; Tate Peirson - Brentwood Academy

| Score by periods | 1st | 2nd | 3rd | 4th | Total |
|-------------------|-----|-----|-----|-----|-------|
| McCallie | 0 | 10 | 0 | 0 | 10 |
| Brentwood Academy | 0 | 17 | 0 | 0 | 17 |

Last FG - MCCALLIE 2nd-05:05, BA 2nd-00:23. Largest lead - MCCALLIE None, BA by 24 2nd-00:23. MCCALLIE led for 00:00. BA led for 16:00. Game was tied for 00:00.

Off In 2nd Fast Points Paint T/O Chance Break Bench **MCCALLI** 2 0 1 0 3 BA 2 2 2 0 Score tied - 0 times.

Lead changed - 0 times.

Official Basketball Box Score -- 3rd Period-Only McCallie vs Brentwood Academy 03042017 3:00 PM at Lipscomb Univ.

McCallie 10

| | | Total | 3-Ptr | | Re | boun | ds . | | _ | | | | | |
|----|------------------|--------|--------|--------|-----|------|------|----|----|---|----|-----|-----|-----|
| ## | Player | FG-FGA | FG-FGA | FT-FTA | Off | Def | Tot | PF | TP | Α | TO | Blk | Stl | Min |
| 04 | Clay, Jr. * | 1-7 | 0-2 | 1-1 | 0 | 2 | 2 | 2 | 3 | 0 | 1 | 0 | 0 | 8 |
| 12 | Edge, Henley * | 0-0 | 0-0 | 0-0 | 0 | 0 | 0 | 2 | 0 | 0 | 0 | 0 | 0 | 2 |
| 13 | Shulman, Max * | 0-2 | 0-2 | 0-0 | 0 | 0 | 0 | 0 | 0 | 0 | 0 | 0 | 0 | 6 |
| 14 | Clark, Seth * | 1-2 | 0-0 | 0-0 | 1 | 0 | 1 | 0 | 2 | 1 | 0 | 0 | 1 | 4 |
| 15 | Hunt, Mac * | 1-2 | 1-2 | 0-0 | 0 | 0 | 0 | 0 | 3 | 0 | 0 | 0 | 0 | 4 |
| 00 | Starling, Jorden | 0-1 | 0-0 | 0-0 | 0 | 0 | 0 | 1 | 0 | 0 | 0 | 0 | 0 | 3 |
| 05 | Gibson, Jay | 0-0 | 0-0 | 0-0 | 0 | 0 | 0 | 0 | 0 | 0 | 0 | 0 | 0 | 1 |
| 10 | Hewitt, Jonathan | 0-0 | 0-0 | 0-0 | 0 | 0 | 0 | 0 | 0 | 0 | 0 | 0 | 0 | 2 |
| 22 | Butler, Trip | 0-0 | 0-0 | 2-2 | 2 | 1 | 3 | 3 | 2 | 0 | 0 | 0 | 1 | 3 |
| 23 | Riddle, Robert | 0-0 | 0-0 | 0-0 | 0 | 0 | 0 | 0 | 0 | 0 | 0 | 0 | 0 | 3 |
| | Team | | | | 0 | 1 | 1 | | | | | | | |
| | Totals | 3-14 | 1-6 | 3-3 | 3 | 4 | 7 | 8 | 10 | 1 | 1 | 0 | 2 | - |

FG %: 3-14 21.4% 3FG %: 1-6 16.7% FT %: 3-3 100.0% Deadball Rebounds 0

Brentwood Academy 10

| | 3 | | Total | 3-Ptr | | Re | boun | ds . | | | | | | | |
|----|--------------------|---|--------|--------|--------|-----|------|------|----|----|---|----|-----|-----|-----|
| ## | Player | | FG-FGA | FG-FGA | FT-FTA | Off | Def | Tot | PF | TP | Α | TO | Blk | Stl | Min |
| 10 | Garland, Darius | * | 1-5 | 0-3 | 0-0 | 0 | 3 | 3 | 0 | 2 | 2 | 2 | 0 | 0 | 8 |
| 15 | Suedekum, Garrett | * | 0-1 | 0-1 | 0-0 | 0 | 1 | 1 | 0 | 0 | 0 | 0 | 0 | 0 | 5 |
| 21 | Schoenwald, Gavin | * | 0-0 | 0-0 | 0-0 | 1 | 1 | 2 | 1 | 0 | 0 | 0 | 0 | 0 | 6 |
| 22 | Johnson, Camron | * | 1-2 | 0-0 | 1-1 | 0 | 1 | 1 | 1 | 3 | 0 | 1 | 0 | 0 | 8 |
| 33 | Pierson, Tate | * | 0-1 | 0-1 | 0-0 | 0 | 0 | 0 | 2 | 0 | 0 | 1 | 0 | 0 | 6 |
| 20 | Oatsvall, Jeremiah | | 2-3 | 1-1 | 0-0 | 1 | 2 | 3 | 0 | 5 | 0 | 0 | 0 | 0 | 5 |
| | Team | | | | | 1 | 0 | 1 | | | | | | | |
| | Totals | | 4-12 | 1-6 | 1-1 | 3 | 8 | 11 | 4 | 10 | 2 | 4 | 0 | 0 | _ |

FG %: 4-12 33.3% 3FG %: 1-6 16.7% FT %: 1-1 100.0% Deadball Rebounds 1

Officials:

Technical fouls: McCallie-None. Brentwood Academy-None.

Attendance:

AA Boys All-Tournament:Thomas Carr - MBA; Camron Johnson - Brentwood Academy;

Jorden Starling - McCallie; MVP Darius Garland - Brentwood Academy; Jeremiah Oatsvall - Brentwood Academy; Jr. Clay - McCallie; Tate Peirson -

Brentwood Academy

| Score by periods | 1st | 2nd | 3rd | 4th | Total |
|-------------------|-----|-----|-----|-----|-------|
| McCallie | 0 | 0 | 10 | 0 | 10 |
| Brentwood Academy | 0 | 0 | 10 | 0 | 10 |

Last FG - MCCALLIE 3rd-06:16, BA 3rd-01:12. Largest lead - MCCALLIE None, BA by 24 2nd-00:23. MCCALLIE led for 00:00. BA led for 08:00. Game was tied for 00:00.

Off In 2nd Fast Points Paint T/O Chance Break Bench **MCCALLI** 4 4 0 2 2 BA 3 4 5

Score tied - 0 times. Lead changed - 0 times. Official Basketball Box Score -- 4th Period-Only McCallie vs Brentwood Academy 03042017 3:00 PM at Lipscomb Univ.

McCallie 8 • 27-8

| | | Total | 3-Ptr | | Re | boun | ds . | | | | | | • | |
|----|------------------|--------|--------|--------|-----|------|------|----|----|---|----|-----|-----|-----|
| ## | Player | FG-FGA | FG-FGA | FT-FTA | Off | Def | Tot | PF | TP | Α | TO | Blk | Stl | Min |
| 04 | Clay, Jr. * | 1-2 | 0-1 | 0-0 | 0 | 0 | 0 | 2 | 2 | 0 | 1 | 0 | 1 | 5 |
| 12 | Edge, Henley * | 0-0 | 0-0 | 0-0 | 0 | 0 | 0 | 1 | 0 | 0 | 0 | 0 | 0 | 1 |
| 13 | Shulman, Max * | 0-1 | 0-1 | 0-0 | 0 | 2 | 2 | 0 | 0 | 0 | 0 | 0 | 0 | 5 |
| 14 | Clark, Seth * | 0-0 | 0-0 | 0-0 | 0 | 0 | 0 | 0 | 0 | 0 | 0 | 0 | 0 | 2 |
| 15 | Hunt, Mac * | 0-0 | 0-0 | 0-0 | 0 | 0 | 0 | 1 | 0 | 0 | 0 | 0 | 0 | 4 |
| 00 | Starling, Jorden | 0-0 | 0-0 | 2-2 | 0 | 0 | 0 | 0 | 2 | 0 | 0 | 0 | 0 | 1 |
| 02 | Watson, Kendall | 0-0 | 0-0 | 0-0 | 0 | 0 | 0 | 0 | 0 | 0 | 0 | 0 | 0 | 1 |
| 03 | Walker, Shannon | 0-0 | 0-0 | 0-0 | 0 | 0 | 0 | 1 | 0 | 0 | 0 | 0 | 1 | 1 |
| 05 | Gibson, Jay | 0-1 | 0-1 | 0-0 | 0 | 0 | 0 | 0 | 0 | 0 | 1 | 0 | 1 | 4 |
| 10 | Hewitt, Jonathan | 0-1 | 0-1 | 0-1 | 0 | 0 | 0 | 0 | 0 | 0 | 1 | 0 | 0 | 2 |
| 21 | Lewis, Braden | 0-0 | 0-0 | 2-2 | 0 | 1 | 1 | 0 | 2 | 0 | 0 | 0 | 0 | 2 |
| 22 | Butler, Trip | 0-0 | 0-0 | 0-0 | 0 | 0 | 0 | 1 | 0 | 0 | 1 | 0 | 0 | 1 |
| 23 | Riddle, Robert | 0-2 | 0-1 | 0-0 | 1 | 1 | 2 | 1 | 0 | 0 | 0 | 0 | 0 | 2 |
| 30 | Shulman, Tanner | 0-0 | 0-0 | 0-0 | 0 | 0 | 0 | 0 | 0 | 0 | 0 | 0 | 0 | 1 |
| 32 | Watkins, Anthony | 0-0 | 0-0 | 2-2 | 1 | 0 | 1 | 0 | 2 | 0 | 0 | 0 | 0 | 1 |
| | Team | | | | 0 | 0 | 0 | | | | 1 | | | |
| | Totals | 1-7 | 0-5 | 6-7 | 2 | 4 | 6 | 7 | 8 | 0 | 5 | 0 | 3 | |

 FG %:
 1-7
 14.3%
 Deadball

 3FG %:
 0-5
 0.0%
 Rebounds

 FT %:
 6-7
 85.7%
 0

Brentwood Academy 17 • 30-2

| | , | Total | 3-Ptr | | Re | boun | ds . | | | | | | | |
|----|---------------------|--------|--------|--------|-----|------|------|----|----|---|----|-----|-----|-----|
| ## | Player | FG-FGA | FG-FGA | FT-FTA | Off | Def | Tot | PF | TP | Α | TO | Blk | Stl | Min |
| 10 | Garland, Darius * | 1-1 | 0-0 | 7-8 | 0 | 0 | 0 | 0 | 9 | 0 | 1 | 0 | 0 | 4 |
| 15 | Suedekum, Garrett * | 0-0 | 0-0 | 1-2 | 0 | 0 | 0 | 0 | 1 | 1 | 0 | 0 | 0 | 5 |
| 21 | Schoenwald, Gavin * | 0-0 | 0-0 | 0-0 | 0 | 1 | 1 | 1 | 0 | 0 | 0 | 0 | 0 | 4 |
| 22 | Johnson, Camron * | 2-2 | 0-0 | 0-1 | 0 | 0 | 0 | 1 | 4 | 1 | 1 | 1 | 0 | 5 |
| 33 | Pierson, Tate * | 0-1 | 0-1 | 0-0 | 0 | 0 | 0 | 0 | 0 | 0 | 0 | 0 | 0 | 1 |
| 12 | Archie, Michael | 0-0 | 0-0 | 0-0 | 0 | 1 | 1 | 0 | 0 | 0 | 0 | 0 | 0 | 1 |
| 20 | Oatsvall, Jeremiah | 0-0 | 0-0 | 2-2 | 0 | 0 | 0 | 0 | 2 | 0 | 1 | 0 | 0 | 5 |
| 24 | McDonald, Jack | 0-1 | 0-1 | 0-0 | 0 | 0 | 0 | 1 | 0 | 0 | 2 | 0 | 0 | 2 |
| 25 | Conklin, Will | 0-0 | 0-0 | 0-0 | 0 | 0 | 0 | 0 | 0 | 0 | 0 | 0 | 0 | 1 |
| 32 | Mtetwa, Kristian | 0-0 | 0-0 | 1-2 | 0 | 1 | 1 | 0 | 1 | 0 | 0 | 0 | 0 | 3 |
| 35 | Pittman, Jeremiah | 0-0 | 0-0 | 0-0 | 0 | 1 | 1 | 0 | 0 | 0 | 0 | 0 | 0 | 1 |
| 42 | Reynolds, Cory | 0-0 | 0-0 | 0-0 | 0 | 1 | 1 | 0 | 0 | 0 | 0 | 0 | 0 | 1 |
| 45 | Carter | 0-0 | 0-0 | 0-0 | 0 | 0 | 0 | 1 | 0 | 0 | 0 | 0 | 0 | 1 |
| | Team | | | | 0 | 0 | 0 | | | | | | | |
| | Totals | 3-5 | 0-2 | 11-15 | 0 | 5 | 5 | 4 | 17 | 2 | 5 | 1 | 0 | - |

 FG %:
 3-5
 60.0%
 Deadball

 3FG %:
 0-2
 0.0%
 Rebounds

 FT %:
 11-15
 73.3%
 2

Officials:

Technical fouls: McCallie-TEAM 2. Brentwood Academy-None.

Attendance

AA Boys All-Tournament:Thomas Carr - MBA; Camron Johnson - Brentwood Academy;

Jorden Starling - McCallie; MVP Darius Garland - Brentwood Academy; Jeremiah Oatsvall - Brentwood Academy; Jr. Clay - McCallie; Tate Peirson - Brentwood Academy

| Score by periods | 1st | 2nd | 3rd | 4th | Total |
|-------------------|-----|-----|-----|------|-------|
| McCallie | 0 | 0 | 0 | 8 | 8 |
| Brentwood Academy | 0 | 0 | 0 | l 17 | 17 |


| | In | Off | 2nd | Fast | |
|---------|-------|-----------|-------------|-------|-------|
| Points | Paint | T/O | Chance | Break | Bench |
| MCCALLI | 2 | 4 | 2 | 0 | 6 |
| BA | 4 | 7 | 0 | 0 | 3 |
| | Sco | re tied - | 0 times. | | |
| | Lea | d chang | ed - 0 time | S. | |
| | | | | | |

Last FG - MCCALLIE 4th-04:32, BA 4th-04:46. Largest lead - MCCALLIE None, BA by 35 4th-02:43. MCCALLIE led for 00:00. BA led for 00:00. Game was tied for 00:00.

2016 Division II Class AA State Boys' Basketball Tournament



March 3 - March 5, 2016 · Lipscomb University - Allen Arena



Official Basketball Box Score -- Game Totals -- Final Statistics McCallie vs Brentwood Academy 03/04/16 11:30am at Nashville, Tenn. (Allen Arena)

McCallie 51

| | Total 3-Ptr Rebounds | | | | | | | | | | | | | |
|----|----------------------|--------|--------|--------|-----|-----|-----|----|----|----|----|-----|-----|-----|
| ## | Player | FG-FGA | FG-FGA | FT-FTA | Off | Def | Tot | PF | TP | Α | TO | Blk | Stl | Min |
| 14 | Clark, Seth f | 0-0 | 0-0 | 0-0 | 1 | 1 | 2 | 5 | 0 | 0 | 1 | 0 | 0 | 9 |
| 32 | Shulman, Maxwell f | 4-11 | 3-6 | 0-0 | 3 | 5 | 8 | 3 | 11 | 1 | 2 | 0 | 1 | 24 |
| 04 | Clay,Ardarryl g | 2-8 | 0-2 | 1-3 | 1 | 1 | 2 | 2 | 5 | 2 | 4 | 0 | 0 | 21 |
| 05 | Thomas, Adrian g | 1-4 | 0-1 | 8-10 | 0 | 3 | 3 | 5 | 10 | 5 | 0 | 0 | 3 | 22 |
| 12 | Edge, Henley g | 4-6 | 3-4 | 0-0 | 1 | 1 | 2 | 0 | 11 | 2 | 1 | 0 | 1 | 18 |
| 00 | Craig,Javaughn | 1-6 | 0-4 | 0-0 | 0 | 1 | 1 | 4 | 2 | 0 | 1 | 0 | 0 | 12 |
| 02 | Watson, Kendall | 0-0 | 0-0 | 0-0 | 0 | 0 | 0 | 2 | 0 | 0 | 2 | 0 | 0 | 5 |
| 10 | Hewitt, Jonathan | 1-1 | 0-0 | 0-0 | 0 | 0 | 0 | 2 | 2 | 1 | 4 | 0 | 0 | 6 |
| 15 | Hunt,Mac | 0-1 | 0-1 | 0-0 | 0 | 0 | 0 | 0 | 0 | 0 | 0 | 0 | 0 | 6 |
| 20 | Bett,Cameron | 2-3 | 1-1 | 0-0 | 0 | 1 | 1 | 0 | 5 | 0 | 0 | 0 | 0 | 7 |
| 23 | Riddle,Robert | 0-0 | 0-0 | 0-0 | 0 | 0 | 0 | 0 | 0 | 1 | 0 | 0 | 0 | 4 |
| 24 | Ferguson, Antoine | 1-3 | 0-0 | 1-1 | 0 | 0 | 0 | 0 | 3 | 0 | 0 | 0 | 0 | 2 |
| 25 | Mccolley,Shawn | 1-3 | 0-2 | 0-0 | 1 | 4 | 5 | 1 | 2 | 0 | 2 | 0 | 0 | 11 |
| 35 | Starling, Jorden | 0-0 | 0-0 | 0-0 | 0 | 1 | 1 | 2 | 0 | 0 | 0 | 0 | 0 | 7 |
| 44 | Hightower, Giovanni | 0-0 | 0-0 | 0-0 | 0 | 1 | 1 | 1 | 0 | 0 | 2 | 0 | 0 | 6 |
| | Team | | | | 2 | 0 | 2 | | | | | | | |
| | Totals | 17-46 | 7-21 | 10-14 | 9 | 19 | 28 | 27 | 51 | 12 | 19 | 0 | 5 | 160 |

FG % 1st Half: 8-15 53.3% 2nd half: 9-31 29.0% Game: 17-46 37.0% 3FG % 1st Half: 4-8 50.0% 2nd half: 3-13 23.1% Game: 7-21 33.3% FT % 1st Half: 4-7 57.1% 2nd half: 85.7% Game: 10-14 71.4% 6-7

Deadball Rebounds 1

Brentwood Academy 70

| | - | Total | 3-Ptr | | Rek | ooun | ds | | | | | | | |
|----|----------------------|--------|--------|--------|-----|------|-----|----|----|----|----|-----|-----|-----|
| ## | Player | FG-FGA | FG-FGA | FT-FTA | Off | Def | Tot | PF | TP | Α | TO | Blk | Stl | Min |
| 32 | McNair, Tyler f | 0-0 | 0-0 | 2-2 | 0 | 2 | 2 | 1 | 2 | 0 | 0 | 0 | 0 | 16 |
| 05 | Suedekum, Parker g | 3-7 | 2-4 | 7-9 | 0 | 3 | 3 | 2 | 15 | 2 | 0 | 0 | 2 | 22 |
| 10 | Garland, Darius g | 3-8 | 2-5 | 4-8 | 0 | 2 | 2 | 1 | 12 | 2 | 5 | 0 | 0 | 26 |
| 15 | Suedekum, Garrett g | 0-1 | 0-0 | 0-0 | 1 | 3 | 4 | 4 | 0 | 2 | 4 | 0 | 0 | 13 |
| 20 | Oatsvall, Jeremiah g | 6-8 | 4-4 | 4-5 | 0 | 1 | 1 | 2 | 20 | 2 | 3 | 0 | 2 | 18 |
| 12 | Taylor,Blake | 0-0 | 0-0 | 0-0 | 0 | 0 | 0 | 0 | 0 | 0 | 0 | 0 | 0 | 2 |
| 21 | Schoenwald, Gavin | 1-3 | 0-0 | 0-0 | 0 | 2 | 2 | 2 | 2 | 0 | 1 | 0 | 0 | 14 |
| 22 | Johnson,Cam | 2-2 | 0-0 | 5-7 | 0 | 5 | 5 | 2 | 9 | 4 | 2 | 0 | 0 | 19 |
| 24 | Taylor,Trent | 2-2 | 0-0 | 2-3 | 0 | 1 | 1 | 2 | 6 | 2 | 0 | 0 | 1 | 12 |
| 33 | Pierson, Tate | 0-1 | 0-1 | 0-0 | 0 | 2 | 2 | 1 | 0 | 0 | 0 | 0 | 0 | 14 |
| 35 | McDonald, Jack | 1-1 | 0-0 | 0-0 | 0 | 0 | 0 | 0 | 2 | 0 | 0 | 0 | 0 | 2 |
| 45 | Mathews, Bryce | 1-1 | 0-0 | 0-0 | 0 | 0 | 0 | 1 | 2 | 0 | 1 | 0 | 0 | 2 |
| | Team | | | | 1 | 2 | 3 | | | | | | | |
| · | Totals | 19-34 | 8-14 | 24-34 | 2 | 23 | 25 | 18 | 70 | 14 | 16 | 0 | 5 | 160 |

FG % 1st Half: 8-16 50.0% 2nd half: 11-18 61.1% Game: 19-34 55.9% Deadball 3FG % 1st Half: 5-10 50.0% 2nd half: 3-4 75.0% Game: 8-14 57.1% Rebounds FT % 1st Half: 11-15 73.3% 2nd half: 13-19 68.4% Game: 24-34 70.6%

Officials:

Technical fouls: McCallie-TEAM. Brentwood Academy-None.

Attendance:

| Score by periods | 1st | 2nd | 3rd | 4th | Total |
|-------------------|-----|-----|-----|-----|-------|
| McCallie | 10 | 14 | 12 | 15 | 51 |
| Brentwood Academy | 18 | 14 | 16 | 22 | 70 |

| | In | Off | 2nd | Fast | |
|---------|-------|-----|--------|-------|-------|
| Points | Paint | T/O | Chance | Break | Bench |
| MCCALLI | 18 | 16 | 4 | 4 | 14 |
| BA | 18 | 27 | 1 | 6 | 21 |

McCallie vs Brentwood Academy 03/04/16 11:30am at Nashville, Tenn. (Allen Arena) 1st PERIOD Play-by-Play (Page 1)

| | | | ay by I lay (I age I) | |
|--------------|-------|-------|--|--------------|
| | Score | Margi | HOME/VISITOR | Time |
| 07:4 | | | TURNOVR by Garland, Darius | 01:4 |
| 07:3 | | | MISSED 3 PTR by Shulman, Maxwell | 01:3 |
| 07:3 | | | REBOUND (OFF) by Edge, Henley | 01:1 |
| 07:2 | 0-2 | V 2 | GOOD! JUMPER by Edge, Henley [PNT] | 01:1 |
| 07:1 | | | FOUL by Clark, Seth (P1T1) | 01:1 |
| 07:0 | | | MISSED 3 PTR by Suedekum, Parker | 01:1 |
| 07:0 | 0.4 | | REBOUND (DEF) by Thomas, Adrian | 01:0 |
| 07:0 | 0-4 | V 4 | GOOD! LAYUP by Clay, Ardarryl [FB/PNT] | 01:0 |
| 06:5 | 1.4 | 1/2 | FOUL by Shulman, Maxwell (P1T2) | 01:0 |
| 06:5 | 1-4 | V 3 | GOOD! FT SHOT by Oatsvall, Jeremiah | 01:0 |
| 06:5 | 2-4 | V 2 | GOOD! FT SHOT by Oatsvall, Jeremiah | 01:0 |
| 06:1 | E 4 | 111 | TURNOVR by Clay, Ardarryl | 01:0 |
| 05:5 | 5-4 | H 1 | GOOD! 3 PTR by Suedekum, Parker | 01:0 |
| 05:5 | | | ASSIST by Suedekum, Garrett | 01:0 01:0 |
| 05:3 05:3 | | | FOUL by McNair, Tyler (P1T1) | 01:0 |
| | | | SUB IN : Johnson,Cam | |
| 05:3 05:3 | | | SUB IN : Schoenwald, Gavin SUB OUT: Suedekum, Parker | 01:0 01:0 |
| 05.3 | | | SUB OUT: McNair, Tyler | 01:0 |
| 05:2 | 5-7 | V 2 | GOOD! 3 PTR by Edge, Henley | 01:0 |
| 05:2 | 5-7 | V Z | ASSIST by Thomas, Adrian | 01:0 |
| 05:2 | | | TURNOVR by Garland, Darius | 01:0 |
| 05:0 | | | FOUL by Suedekum, Garrett (P1T2) | 00:5 |
| 05:0 | 5-8 | V 3 | GOOD! FT SHOT by Clay, Ardarryl | 00.5 |
| 05:0 | 3-0 | V 3 | MISSED FT SHOT by Clay, Ardarryl | 00:3 |
| 05:0 | | | REBOUND (DEF) by Schoenwald, Gavin | 00:3 |
| 05:0 | | | SUB IN : Pierson, Tate | 00:3 |
| 05:0 | | | SUB OUT: Suedekum, Garrett | 00:1 |
| 04:5 | | | MISSED 3 PTR by Garland, Darius | 00:1 |
| 04:5 | | | REBOUND (DEF) by Thomas, Adrian | 00:0 |
| 04:2 | | | MISSED 3 PTR by Edge, Henley | 00:0 |
| 04:2 | | | REBOUND (OFF) by Clark, Seth | 00.0 |
| 04:2 | | | FOUL by Oatsvall, Jeremiah (P1T3) | |
| 04:2 | | | SUB IN : Hunt, Mac | |
| 04:2 | | | SUB IN : Mccolley,Shawn | |
| 04:2 | | | SUB IN : Starling, Jorden | |
| 04:2 | | | SUB IN : Craig, Javaughn | |
| 04:2 | | | SUB OUT: Thomas, Adrian | |
| 04:2 | | | SUB OUT: Clark, Seth | |
| 04:2 | | | SUB OUT: Shulman, Maxwell | |
| 04:2 | | | SUB OUT: Edge, Henley | |
| 04:2 | | | SUB IN : Suedekum, Parker | |
| 04:2 | | | SUB OUT: Oatsvall, Jeremiah | |
| 04:0 | | | FOUL by Suedekum, Parker (P1T4) | |
| 04:0 | | | SUB IN: Watson, Kendall | |
| 04:0 | | | SUB OUT: Clay,Ardarryl | |
| 03:4 | | | FOUL by Watson, Kendall (P1T3) | |
| 03:4 | | | TURNOVR by Watson, Kendall | |
| 03:3 | 7-8 | V 1 | GOOD! JUMPER by Garland, Darius | |
| 03:1 | | | FOUL by Watson, Kendall (P2T4) | |
| 03:1 | | | TURNOVR by Watson, Kendall | |
| 03:1 | | | SUB IN : Hewitt, Jonathan | |
| 03:1 | | | SUB OUT: Watson, Kendall | |
| 03:1 | | | SUB IN: Taylor, Trent | |
| 03:1 | | | SUB OUT: Garland, Darius | |
| 02:4 | 9-8 | H 1 | GOOD! LAYUP by Taylor, Trent [PNT] | |
| 02:4 | | | FOUL by Craig, Javaughn (P1T5) | |
| 02:4 | | | MISSED FT SHOT by Taylor, Trent | |
| 02:4 | | | REBOUND (DEF) by Starling, Jorden | |
| 02:4 | | | SUB IN : McNair, Tyler | |
| 02:4 02:4 | | | SUB IN: Oatsvall, Jeremiah SUB IN: Suedekum, Garrett | |
| 02:4 | | | SUB OUT: Pierson,Tate | |
| 02:4 | | | SUB OUT: Pierson, rate SUB OUT: Johnson, Cam | |
| 02:4 | | | SUB OUT: Schoenwald, Gavin | |
| 02:4 | | | MISSED 3 PTR by Craig, Javaughn | |
| 02:2 | | | REBOUND (DEF) by Suedekum,Garrett | |
| 02:2 | 12-8 | H 4 | GOOD! 3 PTR by Oatsvall, Jeremiah | |
| 02:1 | 12 0 | | ASSIST by Suedekum, Garrett | |
| J2.1 | | | | |

| REBOUND (DEF) by Pierson, Late | | | | | | | | | | | | |
|--------------------------------|-------|-----|--------|-------|-------|--|--|--|--|--|--|--|
| | In | Off | 2nd | Fast | | | | | | | | |
| 1st period-only | Paint | T/O | Chance | Break | Bench | | | | | | | |
| McCallie | 6 | 3 | 2 | 2 | 2 | | | | | | | |
| Brentwood Academy | 2 | 10 | 0 | 0 | 2 | | | | | | | |

MISSED JUMPER by Shulman, Maxwell

GOOD! 3 PTR by Garland, Darius ASSIST by Suedekum, Parker FOUL by Suedekum, Garrett (P2T6)

SUB IN : Pierson, Tate SUB OUT: Suedekum, Garrett

GOOD! JUMPER by Hewitt, Jonathan [PNT]

TURNOVR by Mccolley,Shawn STEAL by Oatsvall,Jeremiah MISSED 3 PTR by Suedekum,Parker REBOUND (DEF) by Mccolley,Shawn FOUL by Oatsvall,Jeremiah (P2T5) SUB IN: Edge,Henley

SUB IN : Thomas, Adrian SUB IN : Clay, Ardarryl

SUB IN: Hightower, Giovanni SUB IN: Shulman, Maxwell SUB OUT: Hunt, Mac SUB OUT: Mccolley, Shawn SUB OUT: Starling, Jorden

SUB OUT: Hewitt, Jonathan SUB OUT: Craig, Javaughn SUB IN: Johnson, Cam SUB IN: Garland, Darius SUB OUT: Taylor, Trent SUB OUT: Oatsvall, Jeremiah TURNOVR by Shulman, Maxwell STEAL by Suedekum, Parker FOUL by Thomas, Adrian (P1T6)

Score Margi HOME/VISITOR

15-10 H 5 GOOD! 3 PTR by Oatsvall, Jeremiah

H 2

12-10

18-10

H 8

McCallie vs Brentwood Academy 03/04/16 11:30am at Nashville, Tenn. (Allen Arena) 2nd PERIOD Play-by-Play (Page 1)

04:0

04:0

03:5

03:2 03:2 SUB IN: Oatsvall, Jeremiah

FOUL by Starling, Jorden (P1T10)

REBOUND (OFF) by (DEADBALL)

MISSED FT SHOT by Suedekum, Parker

SUB OUT: Johnson, Cam

03:3 26-15 H 11 GOOD! LAYUP by Bett,Cameron [PNT]
03:2 FOUL by Starling,Jorden (P2T11)

03:5 25-13 H 12 GOOD! FT SHOT by Oatsvall, Jeremiah 03:5 26-13 H 13 GOOD! FT SHOT by Oatsvall, Jeremiah

| 2nd | PERI | OD P | lay-by-Play (Page 1) | | | | | | | |
|--------------|-------------|-------|--|--------------|-----------------------------|----------|---|--|--|--|
| Time | Score | Margi | HOME/VISITOR | Time | Score | Margi | HOME/VISITOR | | | |
| 08:0 | | | SUB IN: Hightower, Giovanni | 03:2 | 27-15 | H 12 | GOOD! FT SHOT by Suedekum, Parker | | | |
| 08:0 | | | SUB OUT: Clark, Seth | 03:2 | | | SUB IN : Thomas, Adrian | | | |
| 08:0 | | | SUB IN : Pierson, Tate | 03:2 | | | SUB OUT: Starling, Jorden | | | |
| 08:0 | | | SUB IN: Johnson, Cam | 03:2 | 03:2 SUB IN : Pierson, Tate | | | | | |
| 08:0 | | | SUB OUT: Suedekum, Garrett | 03:2 | | | SUB IN : Johnson, Cam | | | |
| 08:0 | | | SUB OUT: Oatsvall, Jeremiah | 03:2 | | | SUB IN : Garland, Darius | | | |
| 07:5 | | | TURNOVR by Clay, Ardarryl | 03:2 | | | SUB OUT: Suedekum, Garrett | | | |
| 07:3 | | | MISSED JUMPER by Suedekum, Parker | 03:2 | | | SUB OUT: Oatsvall, Jeremiah | | | |
| 07:3 | | | REBOUND (DEF) by Clay, Ardarryl | 03:2 | | | SUB OUT: Suedekum, Parker | | | |
| 07:2 | | | FOUL by Suedekum, Parker (P2T7) | 03:1 | | | FOUL by Pierson, Tate (P1T9) | | | |
| 07:2 | | | MISSED FT SHOT by Clay, Ardarryl | 03:1 | 27-16 | H 11 | GOOD! FT SHOT by Thomas, Adrian | | | |
| 07:2 | | | REBOUND (DEF) by Suedekum, Parker | 03:1 | 27-17 | H 10 | GOOD! FT SHOT by Thomas, Adrian | | | |
| 07:1 | 21-10 | H 11 | GOOD! 3 PTR by Garland, Darius | 03:1 | | | SUB IN: Watson, Kendall | | | |
| 07:1 | | | ASSIST by Johnson, Cam | 03:1 | | | SUB OUT: Hewitt, Jonathan | | | |
| 07:1 | | | TIMEOUT 30sec | 03:0 | | | FOUL by Craig, Javaughn (P2T12) | | | |
| 07:1 | | | SUB IN: Taylor, Trent | 03:0 | 28-17 | H 11 | GOOD! FT SHOT by Taylor, Trent | | | |
| 07:1 | | | SUB OUT: Suedekum, Parker | 03:0 | 29-17 | H 12 | GOOD! FT SHOT by Taylor, Trent | | | |
| 06:5 | | | TURNOVR by Clay, Ardarryl | 03:0 | | | SUB IN : Edge,Henley | | | |
| 06:5 | | | STEAL by Taylor, Trent | 03:0 | | | SUB OUT: Craig,Javaughn | | | |
| 06:5 | | | SUB IN : Clark, Seth | 02:5 | | | TURNOVR by Shulman,Maxwell | | | |
| 06:5 | | | SUB OUT: Hightower, Giovanni | 02:3 | | | MISSED LAYUP by Schoenwald, Gavin | | | |
| 06:3 | | | FOUL by Thomas, Adrian (P2T7) | 02:3 | | | REBOUND (DEF) by Edge, Henley | | | |
| 06:3 | 22-10 | H 12 | GOOD! FT SHOT by Johnson, Cam | 02:2 | | | FOUL by Taylor, Trent (P1T10) | | | |
| 06:3 | | | MISSED FT SHOT by Johnson, Cam | 02:2 | 29-18 | H 11 | GOOD! FT SHOT by Thomas, Adrian | | | |
| 06:3 | | | REBOUND (DEF) by Shulman, Maxwell | 02:2 | | | MISSED FT SHOT by Thomas, Adrian | | | |
| 06:3 | | | SUB IN : Craig, Javaughn | 02:2 | | | REBOUND (DEF) by Pierson, Tate | | | |
| 06:3 | | | SUB OUT: Thomas, Adrian | 02:2 | | | SUB IN : Riddle,Robert | | | |
| 06:2 | | | FOUL by Clark, Seth (P2T8) | 02:2 | | | SUB OUT: Bett, Cameron | | | |
| 06:2 | | | TURNOVR by Clark, Seth | 01:4 | | | MISSED JUMPER by Garland, Darius | | | |
| 06:0 | | | FOUL by Clark, Seth (P3T9) | 01:4 | | | REBOUND (DEF) by Shulman, Maxwell | | | |
| 06:0 | | H 13 | GOOD! FT SHOT by McNair, Tyler | 01:3 | | | TURNOVR by Edge, Henley | | | |
| | 24-10 | H 14 | GOOD! FT SHOT by McNair, Tyler | 01:3 | | | FOUL TECHNCL by the bench | | | |
| 06:0 | | | SUB IN: Bett, Cameron | 01:3 | 30-18 | H 12 | · · · · · · · · · · · · · · · · · · · | | | |
| 06:0 | | | SUB IN: Starling, Jorden | 01:3 | | | MISSED FT SHOT by Garland, Darius | | | |
| 06:0 | | | SUB OUT: Edge, Henley | 01:3 | | | REBOUND (OFF) by (DEADBALL) | | | |
| 06:0 | | | SUB OUT: Clark, Seth | 01:3 | | | SUB IN: Clay, Ardarryl | | | |
| 05:4 | | | MISSED JUMPER by Clay, Ardarryl | 01:3 | | | SUB OUT: Watson, Kendall | | | |
| 05:4 | | | REBOUND (OFF) by Shulman, Maxwell | 01:2 | | | TURNOVR by Johnson, Cam | | | |
| 05:3 05:3 | | | MISSED TIP-IN by Shulman, Maxwell | 01:2 | 20 21 | Н9 | STEAL by Thomas, Adrian | | | |
| 05.3 | | | REBOUND (DEF) by (TEAM) | 01:2 01:2 | 30-21 | ПЭ | GOOD! 3 PTR by Edge, Henley | | | |
| 05.1 | | | MISSED 3 PTR by Garland, Darius REBOUND (DEF) by Shulman, Maxwell | 00:5 | | | ASSIST by Thomas, Adrian | | | |
| 05:0 | 24-13 | H 11 | GOOD! 3 PTR by Bett, Cameron | 00.3 | 30-24 | Н 6 | TURNOVR by Garland, Darius GOOD! 3 PTR by Shulman, Maxwell | | | |
| 05:0 | 24-13 | 11 11 | ASSIST by Shulman, Maxwell | 00:4 | 30-24 | 110 | ASSIST by Thomas, Adrian | | | |
| 03.0 | | | MISSED 3 PTR by Pierson, Tate | | 32-24 | H 8 | GOOD! JUMPER by Taylor, Trent | | | |
| 04:5 | | | REBOUND (DEF) by Bett, Cameron | 00:0 | 32-24 | 110 | ASSIST by Garland, Darius | | | |
| 04:4 | | | MISSED 3 PTR by Craig, Javaughn | 00.0 | | | A33131 by Garland, Danius | | | |
| 04:4 | | | REBOUND (DEF) by Johnson, Cam | | | | In Off 2nd Fast | | | |
| 04:2 | | | FOUL by Garland, Darius (P1T8) | | 2r | nd perio | | | | |
| 04:2 | | | TURNOVR by Garland, Darius | | 21 | | CCallie 2 6 0 0 5 | | | |
| 04:2 | | | SUB IN : Hewitt, Jonathan | | Brentw | ood Aca | | | | |
| 04:2 | | | SUB OUT: Clay, Ardarryl | | Brontw | 0007100 | adding 0 0 0 0 0 | | | |
| 04:2 | | | SUB IN : Schoenwald, Gavin | | | | | | | |
| 04:2 | | | SUB IN : Suedekum, Garrett | | | | | | | |
| 04:2 | | | SUB IN : Suedekum, Parker | | | | | | | |
| 04:2 | | | SUB OUT: Pierson, Tate | | | | | | | |
| 04:2 | | | SUB OUT: Garland, Darius | | | | | | | |
| 04:2 | | | SUB OUT: McNair, Tyler | | | | | | | |
| 04:1 | | | TURNOVR by Hewitt, Jonathan | | | | | | | |
| 04:0 | | | TIMEOUT 30sec | | | | | | | |
| 04:0 | | | SLIB IN : Oatsvall Jeremiah | | | | | | | |

McCallie vs Brentwood Academy 03/04/16 11:30am at Nashville, Tenn. (Allen Arena) 3rd PERIOD Play-by-Play (Page 1)

03:2

03:0

SUB OUT: Oatsvall, Jeremiah

TURNOVR by Hewitt, Jonathan

| | core | Margi | HOME/VISITOR | | | | HOME/VISITOR |
|---------------|------|-------|---|--------------|--------|----------|---|
| 07:5 | | | MISSED JUMPER by Oatsvall, Jeremiah | | 41-30 | H 11 | GOOD! LAYUP by Johnson, Cam [FB/PNT] |
|)7:5 | | | REBOUND (DEF) by Clark, Seth | 03:0 | 40.00 | 1110 | FOUL by Shulman, Maxwell (P2T5) |
|)7:4)7:4 | | | MISSED 3 PTR by Shulman,Maxwell REBOUND (DEF) by Garland,Darius | 03:0 | 42-30 | П 12 | GOOD! FT SHOT by Johnson,Cam SUB IN : Clark,Seth |
| 07:2 | | | FOUL by Suedekum, Garrett (P3T1) | 03:0 | | | SUB IN : Clay,Ardarryl |
| 07:2 | | | TURNOVR by Suedekum, Garrett | 03:0 | | | SUB OUT: Hewitt, Jonathan |
| 7:2 | | | SUB IN : Mccolley, Shawn | 03:0 | | | SUB OUT: Starling, Jorden |
| 7:2 | | | SUB OUT: Shulman, Maxwell | 02:4 | 42-33 | H 9 | GOOD! 3 PTR by Shulman, Maxwell |
| 7:1 32 | 2-26 | H 6 | GOOD! LAYUP by Thomas, Adrian [PNT] | 02:4 | | | ASSIST by Clay, Ardarryl |
| 7:1 | | | ASSIST by Edge, Henley | 02:4 | | | TURNOVR by Garland, Darius |
| | 4-26 | H 8 | GOOD! LAYUP by Oatsvall, Jeremiah [PNT] | 02:2 | | | MISSED 3 PTR by Clay, Ardarryl |
| 6:3 | | | FOUL by Clark, Seth (P4T1) | 02:2 | | | REBOUND (DEF) by Garland, Darius |
|)6:3)6:3 | | | MISSED FT SHOT by Oatsvall, Jeremiah REBOUND (DEF) by Thomas, Adrian | 02:1 02:0 | | | TURNOVR by Suedekum,Garrett MISSED 3 PTR by Clay,Ardarryl |
| 6:2 | | | MISSED JUMPER by Clay, Ardarryl | 02:0 | | | REBOUND (OFF) by Shulman, Maxwell |
| 6:2 | | | REBOUND (OFF) by Clay, Ardarryl | 01:5 | | | MISSED JUMPER by Shulman, Maxwell |
| 6:2 | | | MISSED JUMPER by Clay, Ardarryl | 01:5 | | | REBOUND (DEF) by Suedekum, Garrett |
| 6:2 | | | REBOUND (DEF) by Suedekum, Garrett | 01:2 | | | TURNOVR by Schoenwald, Gavin |
| 6:1 | | | TURNOVR by Suedekum, Garrett | 01:2 | 42-36 | H 6 | GOOD! 3 PTR by Shulman, Maxwell |
| 6:1 | | | SUB IN: Hightower, Giovanni | 01:2 | | | ASSIST by Clay, Ardarryl |
| 6:1 | | | SUB OUT: Clark,Seth | 01:1 | | | TIMEOUT TEAM |
| 6:0 | | | MISSED 3 PTR by Mccolley, Shawn | 01:1 | | | SUB IN : Oatsvall, Jeremiah |
| 6:0 | 7.0/ | 1111 | REBOUND (DEF) by Suedekum, Parker | 01:1 | | | SUB IN: Taylor, Trent |
| 5:5 37 5:5 | 7-26 | H 11 | GOOD! 3 PTR by Oatsvall, Jeremiah ASSIST by Suedekum, Parker | 01:1 01:1 | | | SUB OUT: Suedekum,Parker SUB OUT: Garland,Darius |
| | 7-28 | H 9 | GOOD! LAYUP by Mccolley, Shawn [PNT] | 01:1 | | | TURNOVR by Suedekum, Garrett |
| 5:3 | 7-20 | 11 / | ASSIST by Edge, Henley | 01:0 | | | MISSED 3 PTR by Thomas, Adrian |
| 5:2 | | | FOUL by Thomas, Adrian (P3T2) | 01:0 | | | REBOUND (DEF) by Johnson, Cam |
| 5:2 | | | SUB IN : Schoenwald, Gavin | 01:0 | | | FOUL by Clark, Seth (P5T6) |
| 5:2 | | | SUB OUT: McNair, Tyler | 01:0 | | | SUB IN : Edge, Henley |
| 5:2 | | | TURNOVR by Oatsvall, Jeremiah | 01:0 | | | SUB OUT: Clark,Seth |
| 5:1 | | | STEAL by Edge, Henley | 01:0 | 44-36 | H 8 | GOOD! LAYUP by Johnson, Cam [FB/PNT] |
| | 7-30 | H 7 | GOOD! LAYUP by Clay, Ardarryl [FB/PNT] | 01:0 | | | ASSIST by Oatsvall, Jeremiah |
| 5:1 5:1 | | | ASSIST by Thomas, Adrian FOUL by Hightower, Giovanni (P1T3) | 00:5 00:4 | | | FOUL by Taylor, Trent (P2T2) MISSED 3 PTR by Shulman, Maxwell |
| 4:5 | | | MISSED JUMPER by Garland, Darius | 00:4 | | | REBOUND (DEF) by Johnson, Cam |
| l:5 | | | REBOUND (DEF) by Mccolley, Shawn | 00:3 | | | FOUL by Craig, Javaughn (P3T7) |
| 1:3 | | | TURNOVR by Hightower, Giovanni | 00:3 | 45-36 | H 9 | GOOD! FT SHOT by Johnson, Cam |
| 1:3 | | | STEAL by Oatsvall, Jeremiah | 00:3 | | | GOOD! FT SHOT by Johnson, Cam |
| 1:2 | | | MISSED LAYUP by Oatsvall, Jeremiah | 00:3 | | | SUB IN : Bett, Cameron |
| 1:2 | | | REBOUND (OFF) by Suedekum, Garrett | 00:3 | | | SUB OUT: Craig,Javaughn |
| 1:2 | | | MISSED LAYUP by Suedekum, Garrett | 00:2 | | | TURNOVR by Clay, Ardarryl |
| :2 | | | REBOUND (DEF) by Hightower, Giovanni | 00:2 | | | SUB IN : Garland, Darius |
| :1 | | | MISSED JUMPER by Edge, Henley | 00:2 | | | SUB IN: Suedekum, Parker |
| :1 :1 | | | REBOUND (DEF) by (TEAM) SUB IN: Starling, Jorden | 00:2 00:2 | | | SUB OUT: Johnson,Cam SUB OUT: Taylor,Trent |
| i. i l:1 | | | SUB OUT: Hightower, Giovanni | | 48-36 | H 12 | GOOD! LAYUP by Suedekum, Parker [PNT] |
| :1 | | | SUB IN : Johnson, Cam | 00:1 | 10 00 | | ASSIST by Oatsvall, Jeremiah |
| :1 | | | SUB OUT: Suedekum, Garrett | | | | |
| :0 | | | TURNOVR by Oatsvall, Jeremiah | | | | In Off 2nd Fast |
| 1:0 | | | STEAL by Thomas, Adrian | | 3 | rd perio | d-only Paint T/O Chance Break Bench |
| :5 | | | TIMEOUT TEAM | | | | Callie 6 7 0 2 2 |
| :5 | | | SUB IN: Hewitt, Jonathan | | Brentw | ood Aca | ndemy 8 7 0 4 7 |
| 3:5 | | | SUB IN : Craig, Javaughn | | | | |
| 3:5 | | | SUB IN : Shulman, Maxwell | | | | |
| 3:5 3:5 | | | SUB OUT: Mccolley,Shawn SUB OUT: Clay,Ardarryl | | | | |
| 3:5 | | | SUB OUT: Clay,Ardarryi SUB OUT: Edge,Henley | | | | |
| 3:4 | | | TURNOVR by Craig, Javaughn | | | | |
| 3:3 | | | MISSED 3 PTR by Garland, Darius | | | | |
| 3:3 | | | REBOUND (DEF) by Craig, Javaughn | | | | |
| 3:2 | | | TURNOVR by Hewitt, Jonathan | | | | |
| 3:2 | | | STEAL by Suedekum, Parker | | | | |
| 3:2 | | | FOUL by Hewitt, Jonathan (P1T4) | | | | |
| 3:2 38 | 8-30 | H 8 | GOOD! FT SHOT by Suedekum, Parker | | | | |
| | | | I - DELLE LE SHELL BY SHOROKUM Darker | | | | |
| 3:2 39 | 9-30 | H 9 | GOOD! FT SHOT by Suedekum, Parker | | | | |
| | 9-30 | Н 9 | SUB IN: Suedekum, Garrett SUB OUT: OatsvallJeremiah | | | | |

McCallie vs Brentwood Academy 03/04/16 11:30am at Nashville, Tenn. (Allen Arena) 4th PERIOD Play-by-Play (Page 1)

| Time | Score | Margi | HOME/VISITOR | Time | Score | Margi | HOME/VISITOR |
|--------------|-------|-------|---|--------------|-------|-------|---|
| 08:0 | | · · | SUB IN : Bett, Cameron | 03:5 | | H 20 | GOOD! FT SHOT by Johnson, Cam |
| 08:0 | | | SUB OUT: Clark,Seth | 03:5 | | | MISSED FT SHOT by Johnson, Cam |
| 07:4 | | | FOUL by Suedekum, Garrett (P4T3) | 03:5 | | | REBOUND (DEF) by Shulman, Maxwell |
| 07:4 | | | MISSED FT SHOT by Thomas, Adrian | 03:5 | | | SUB IN : Hewitt, Jonathan |
| 07:4 | | | REBOUND (OFF) by (DEADBALL) | 03:5 | | | SUB OUT: Clay,Ardarryl |
| 07:4 | 48-37 | H 11 | GOOD! FT SHOT by Thomas, Adrian | 03:4 | 61-44 | H 17 | GOOD! 3 PTR by Edge, Henley |
| 07:4 | | | SUB IN : Hunt,Mac | 03:4 | | | ASSIST by Hewitt, Jonathan |
| 07:4 | | | SUB IN: Craig, Javaughn | 03:3 | | | FOUL by Hewitt, Jonathan (P2T14) |
| 07:4 | | | SUB OUT: Bett, Cameron | 03:3 | | | MISSED FT SHOT by Garland, Darius |
| 07:4 | | | SUB OUT: Edge, Henley | 03:3 | (2.44 | 1110 | REBOUND (OFF) by (DEADBALL) |
| 07:4 | | | SUB IN : Johnson,Cam | 03:3 | 62-44 | H 18 | GOOD! FT SHOT by Garland, Darius |
| 07:4 | | | SUB OUT: Suedekum,Garrett | 03:3 | | | SUB IN: Schoenwald, Gavin SUB IN: Pierson, Tate |
| 07:4 07:4 | | | TURNOVR by Oatsvall, Jeremiah STEAL by Thomas, Adrian | 03:3 03:3 | | | SUB OUT: McNair, Tyler |
| 07:4 | | | MISSED LAYUP by Thomas, Adrian | 03.3 | | | SUB OUT: Johnson,Cam |
| 07:4 | | | REBOUND (DEF) by McNair, Tyler | 03:3 | | | TURNOVR by Hewitt, Jonathan |
| 07:3 | 51-37 | H 14 | GOOD! 3 PTR by Suedekum, Parker | 03:0 | | | MISSED LAYUP by Schoenwald, Gavin |
| 07:3 | 31 37 | | ASSIST by Johnson, Cam | 03:0 | | | REBOUND (DEF) by Shulman, Maxwell |
| 07:1 | | | FOUL by Johnson, Cam (P1T4) | 02:5 | | | MISSED LAYUP by Thomas, Adrian |
| 07:1 | 51-38 | H 13 | GOOD! FT SHOT by Thomas, Adrian | 02:5 | | | REBOUND (OFF) by Shulman, Maxwell |
| | | | GOOD! FT SHOT by Thomas, Adrian | 02:5 | | | FOUL by Schoenwald, Gavin (P1T6) |
| 07:0 | | | TURNOVR by Johnson, Cam | | 62-46 | H 16 | GOOD! JUMPER by Shulman, Maxwell |
| 07:0 | | | STEAL by Shulman, Maxwell | 02:5 | | | ASSIST by Thomas, Adrian |
| 07:0 | | | MISSED 3 PTR by Craig, Javaughn | 02:4 | 64-46 | H 18 | GOOD! LAYUP by Schoenwald, Gavin [PNT] |
| 07:0 | | | REBOUND (DEF) by Johnson, Cam | 02:4 | | | ASSIST by Garland, Darius |
| 06:3 | | | FOUL by Craig, Javaughn (P4T8) | 02:2 | | | FOUL by Schoenwald, Gavin (P2T7) |
| 06:3 | | | MISSED FT SHOT by Suedekum, Parker | 02:2 | | H 17 | GOOD! FT SHOT by Thomas, Adrian |
| 06:3 | | | REBOUND (DEF) by Mccolley, Shawn | | 64-48 | H 16 | GOOD! FT SHOT by Thomas, Adrian |
| 06:3 | | | SUB IN : Mccolley,Shawn | 02:1 | | | FOUL by Thomas, Adrian (P5T15) |
| 06:3 | | | SUB OUT: Thomas, Adrian | 02:1 | | | GOOD! FT SHOT by Suedekum,Parker |
| 06:3 | 51-41 | H 10 | GOOD! LAYUP by Craig, Javaughn [PNT] | 02:1 | 66-48 | H 18 | GOOD! FT SHOT by Suedekum, Parker |
| 06:1 | 54-41 | H 13 | GOOD! 3 PTR by Oatsvall, Jeremiah | 02:1 | | | SUB IN: Riddle, Robert |
| 06:1 | | | ASSIST by Johnson, Cam | 02:1 | | | SUB OUT: Thomas, Adrian |
| 06:1 | | | FOUL by Johnson, Cam (P2T5) | 02:1 | | | SUB IN : Taylor, Blake |
| 06:0 | | | MISSED 3 PTR by Craig, Javaughn | 02:1 02:1 | | | SUB IN : Taylor, Trent |
| 06:0 | | | REBOUND (OFF) by Mccolley,Shawn FOUL by Mccolley,Shawn (P1T9) | 02:1 | | | SUB OUT: Oatsvall,Jeremiah SUB OUT: Garland,Darius |
| 06:0 | | | TURNOVR by Mccolley, Shawn | 02:1 | | | MISSED 3 PTR by Mccolley, Shawn |
| 05:5 | | | FOUL by Shulman, Maxwell (P3T10) | 02:0 | | | REBOUND (DEF) by Schoenwald, Gavin |
| | 55-41 | H 14 | GOOD! FT SHOT by Suedekum, Parker | 01:4 | | | TIMEOUT 30sec |
| 05:5 | | | GOOD! FT SHOT by Suedekum, Parker | 01:4 | | | SUB IN : Watson, Kendall |
| 05:3 | | | MISSED JUMPER by Clay, Ardarryl | 01:4 | | | SUB IN : Ferguson, Antoine |
| 05:3 | | | REBOUND (DEF) by McNair, Tyler | 01:4 | | | SUB IN : Hightower, Giovanni |
| 05:3 | | | FOUL by Clay, Ardarryl (P1T11) | 01:4 | | | SUB IN : Bett, Cameron |
| 05:3 | | | TIMEOUT TEAM | 01:4 | | | SUB OUT: Edge, Henley |
| 05:3 | | | MISSED FT SHOT by Garland, Darius | 01:4 | | | SUB OUT: Shulman, Maxwell |
| 05:3 | | | REBOUND (OFF) by (DEADBALL) | 01:4 | | | SUB OUT: Mccolley,Shawn |
| | 57-41 | H 16 | GOOD! FT SHOT by Garland, Darius | 01:4 | | | SUB OUT: Hewitt, Jonathan |
| 05:2 | | | MISSED LAYUP by Craig, Javaughn | 01:4 | | | SUB IN : McDonald, Jack |
| 05:2 | | | REBOUND (DEF) by Oatsvall, Jeremiah | 01:4 | | | SUB IN : Mathews, Bryce |
| 05:1 | 59-41 | H 18 | GOOD! LAYUP by Oatsvall, Jeremiah [PNT] | 01:4 | | | SUB OUT: Schoenwald, Gavin |
| 05:1 | | | ASSIST by Johnson,Cam | 01:4 | | | SUB OUT: Suedekum,Parker |
| 04:5 | | | MISSED 3 PTR by Hunt,Mac | 01:2 | | | TURNOVR by Mathews, Bryce |
| 04:5 | | | REBOUND (DEF) by Suedekum, Parker | 01:1 | | | MISSED JUMPER by Ferguson, Antoine |
| 04:5 | | | MISSED LAYUP by Suedekum,Parker REBOUND (OFF) by (TEAM) | 01:1 | | | REBOUND (OFF) by (TEAM) |
| 04:5 04:5 | | | SUB IN: Edge, Henley | 01:1 01:1 | | | MISSED JUMPER by Bett, Cameron REBOUND (OFF) by (TEAM) |
| 04:5 | | | SUB IN: Edge, Henley SUB IN: Thomas, Adrian | 01:1 | | | TURNOVR by Hightower, Giovanni |
| 04.5 | | | SUB OUT: Mccolley,Shawn | 00:5 | 68-48 | H 20 | GOOD! LAYUP by McDonald, Jack [FB/PNT] |
| 04.5 | | | SUB OUT: Niccolley, Shawn | 00.5 | 00-40 | 1120 | ASSIST by Taylor, Trent |
| 04:3 | | | FOUL by Clay, Ardarryl (P2T12) | 00.3 | 68-50 | H 18 | GOOD! JUMPER by Ferguson, Antoine [PNT] |
| 04:4 | 60-41 | H 19 | GOOD! FT SHOT by Garland, Darius | 00:4 | 00-00 | 11 10 | ASSIST by Riddle, Robert |
| 04:4 | 00 11 | 11.17 | MISSED FT SHOT by Garland, Darius | 00:4 | | | FOUL by Mathews, Bryce (P1T8) |
| 04:4 | | | REBOUND (DEF) by Mccolley, Shawn | 00:4 | 68-51 | H 17 | GOOD! FT SHOT by Ferguson, Antoine |
| 04:4 | | | SUB IN : Mccolley, Shawn | 00:1 | 70-51 | H 19 | GOOD! JUMPER by Mathews, Bryce [PNT] |
| 04:4 | | | SUB OUT: Craig, Javaughn | 00:1 | | | ASSIST by Taylor, Trent |
| 04:2 | | | MISSED LAYUP by Shulman, Maxwell | 00:0 | | | MISSED JUMPER by Ferguson, Antoine |
| 04:2 | | | REBOUND (DEF) by Johnson, Cam | 00:0 | | | REBOUND (DEF) by Taylor, Trent |
| 03:5 | | | FOUL by Thomas, Adrian (P4T13) | | | | - |
| | | | | | | | |

McCallie vs Brentwood Academy 03/04/16 11:30am at Nashville, Tenn. (Allen Arena) 4th PERIOD Play-by-Play (Page 2)

| | In | Off | 2nd | Fast | |
|-------------------|-------|-----|--------|-------|-------|
| 4th period-only | Paint | T/O | Chance | Break | Bench |
| McCallie | 4 | 0 | 2 | 0 | 5 |
| Brentwood Academy | 8 | 4 | 1 | 2 | 7 |

Official Basketball Box Score -- Game Totals -- Final Statistics Ensworth vs Brentwood Academy 03/05/16 7:30 PM at Allen Arena (Nashville, TN)

Ensworth 49

| | | | Total | 3-Ptr | Rebounds | | | | | | | | | | |
|----|--------------------|---|--------|--------|----------|-----|-----|-----|----|----|---|----|-----|-----|-----|
| ## | Player | | FG-FGA | FG-FGA | FT-FTA | Off | Def | Tot | PF | TP | Α | TO | Blk | Stl | Min |
| 02 | Starling,Imani | * | 6-8 | 0-0 | 0-3 | 2 | 1 | 3 | 3 | 12 | Ο | 2 | 0 | 2 | 26 |
| 03 | Bone, Jordan | * | 6-19 | 2-10 | 1-3 | 3 | 2 | 5 | 3 | 15 | 0 | 3 | 0 | 0 | 31 |
| 04 | Cambridge, Desmond | * | 0-7 | 0-2 | 0-0 | 2 | 2 | 4 | 4 | 0 | 2 | 4 | 1 | 1 | 22 |
| 22 | Zagar, Warren | * | 2-6 | 0-3 | 0-1 | 0 | 2 | 2 | 4 | 4 | 0 | 0 | 0 | 2 | 17 |
| 32 | Wiseman, James | * | 2-3 | 0-0 | 2-2 | 0 | 2 | 2 | 0 | 6 | 0 | 1 | 0 | 0 | 10 |
| 05 | Upkins,Caleb | | 0-0 | 0-0 | 0-0 | 0 | 0 | 0 | 0 | 0 | 0 | 1 | 0 | 0 | 0 |
| 10 | Calloway,Keyonte | | 0-1 | 0-1 | 0-0 | 0 | 0 | 0 | 0 | 0 | 0 | 0 | 0 | 0 | 4 |
| 12 | Zager, Jack | | 0-0 | 0-0 | 0-0 | 0 | 1 | 1 | 1 | 0 | 0 | 0 | 0 | 0 | 2 |
| 15 | King, Jaylon | | 0-2 | 0-0 | 2-2 | 2 | 0 | 2 | 0 | 2 | 0 | 0 | 0 | 0 | 7 |
| 23 | Owens, Rodney | | 0-2 | 0-0 | 0-0 | 1 | 0 | 1 | 2 | 0 | 0 | 1 | 0 | 1 | 14 |
| 24 | Barnett, Brett | | 1-3 | 0-2 | 0-0 | 0 | 1 | 1 | 0 | 2 | 3 | 1 | 0 | 0 | 14 |
| 34 | Antonetti, Tanner | | 3-3 | 0-0 | 2-4 | 4 | 0 | 4 | 1 | 8 | 0 | 0 | 2 | 0 | 13 |
| | Team | | | | | 1 | 2 | 3 | | | | | | | |
| | Totals | | 20-54 | 2-18 | 7-15 | 15 | 13 | 28 | 18 | 49 | 5 | 13 | 3 | 6 | 160 |

FG % 1st Half: 8-25 32.0% 2nd half: 12-29 41.4% Game: 20-54 37.0% Deadball 3FG % 1st Half: 0-7 0.0% 2nd half: 2-11 18.2% Game: 2-18 Rebounds FT % 1st Half: 4-8 50.0% 2nd half: 3-7 42.9% Game: 7-15 46.7%

Brentwood Academy 82

| | J | Total | 3-Ptr | Ptr Rebounds | | | | | | | | | | |
|----|--------------------|--------|--------|--------------|-----|-----|-----|----|----|---|----|-----|-----|-----|
| ## | Player | FG-FGA | FG-FGA | FT-FTA | Off | Def | Tot | PF | TP | Α | TO | Blk | Stl | Min |
| 05 | Suedekum,Parker | 3-5 | 0-2 | 1-2 | 0 | 2 | 2 | 2 | 7 | 1 | 2 | 0 | 2 | 27 |
| 10 | Garland, Darius | 7-13 | 2-6 | 2-2 | 0 | 4 | 4 | 1 | 18 | 1 | 4 | 1 | 0 | 29 |
| 15 | Suedekum, Garrett | 2-2 | 0-0 | 0-0 | 0 | 3 | 3 | 2 | 4 | 0 | 3 | 0 | 1 | 18 |
| 20 | Oatsvall, Jeremiah | 8-14 | 2-5 | 2-2 | 0 | 3 | 3 | 3 | 20 | 4 | 1 | 0 | 0 | 25 |
| 32 | McNair, Tyler | 0-1 | 0-0 | 0-0 | 1 | 0 | 1 | 1 | 0 | 0 | 0 | 0 | 1 | 13 |
| 12 | Taylor,Blake | 0-0 | 0-0 | 2-2 | 0 | 0 | 0 | 0 | 2 | 0 | 0 | 0 | 0 | 1 |
| 21 | Schoenwald, Gavin | 2-2 | 0-0 | 3-6 | 3 | 6 | 9 | 1 | 7 | 0 | 0 | 0 | 0 | 20 |
| 22 | Johnson,Cam | 7-8 | 0-0 | 2-2 | 2 | 1 | 3 | 3 | 16 | 1 | 1 | 0 | 2 | 17 |
| 24 | Taylor, Trent | 1-1 | 0-0 | 1-2 | 1 | 0 | 1 | 0 | 3 | 0 | 0 | 0 | 0 | 3 |
| 33 | Pierson,Tate | 0-1 | 0-1 | 2-2 | 2 | 1 | 3 | 1 | 2 | 1 | 0 | 0 | 0 | 5 |
| 35 | McDonald, Jack | 1-2 | 1-2 | 0-0 | 0 | 0 | 0 | 0 | 3 | 0 | 0 | 0 | 0 | 1 |
| 45 | Mathews, Bryce | 0-0 | 0-0 | 0-0 | 0 | 0 | 0 | 0 | 0 | 0 | 0 | 0 | 0 | 1 |
| | Team | | | | 1 | 3 | 4 | | | | | | | |
| - | Totals | 31-49 | 5-16 | 15-20 | 10 | 23 | 33 | 14 | 82 | 8 | 11 | 1 | 6 | 160 |

2nd half: 18-26 69.2% FG % 1st Half: 13-23 56.5% Game: 31-49 63.3% Deadball Rebounds 3FG % 1st Half: 4-10 40.0% 2nd half: 1-6 16.7% Game: 5-16 31.3% FT % 1st Half: 2-4 50.0% 2nd half: 13-16 81.3% Game: 15-20 75.0%

Officials:

Technical fouls: Ensworth-None. Brentwood Academy-None.

Attendance:

All-Tournament Team: William Douglas - CB; Cam Johnson - BA;

Imani Starling - Ensworth; Darius Garland - BA; Jordan Bone - Ensworth;

Jeremiah Oatsvall - Ensworth (MVP); Parker Suedekum - BA

| Score by periods | 1st | 2nd | 3rd | 4th | Total |
|-------------------|-----|-----|-----|-----|-------|
| Ensworth | 11 | 9 | 13 | 16 | 49 |
| Brentwood Academy | 20 | 12 | 18 | 32 | 82 |

| | In | Off | 2nd | Fast | |
|---------------|-------|-----|--------|-------|-------|
| Points | Paint | T/O | Chance | Break | Bench |
| ENSWOR | 18 | 12 | 13 | 2 | 12 |
| BA | 46 | 19 | 13 | 23 | 33 |

Ensworth vs Brentwood Academy 03/05/16 7:30 PM at Allen Arena (Nashville, TN)

02:2

02:2

02:2

02:2

02:2

SUB IN : Barnett, Brett

SUB IN : Pierson, Tate

02:2 16-9 H 7 GOOD! 3 PTR by Oatsvall Jeremiah

SUB OUT: Cambridge, Desmond

SUB OUT: Antonetti, Tanner

SUB OUT: Suedekum, Garrett

| ime | Score | Margi | HOME/VISITOR | Time | | Margi | | E/VISITO | | | |
|----------------------|--------------|------------|---|--------------|--------|----------|-------|------------|-------------|--------------------------|---------|
| 7:4 | | | FOUL by Oatsvall, Jeremiah (P1T1) | 01:5 | 16-11 | H 5 | GC | ODI JUI | MPER b | y Wisemar | ı,James |
| 3 | 0-2 | V 2 | GOOD! LAYUP by Wiseman, James [PNT] | 01:5 | | | | SIST by | | | |
| 3 | | | ASSIST by Cambridge, Desmond | 01:4 | | | | | | erson,Tate | |
| 1 1 | | | MISSED JUMPER by Garland, Darius | 01:4 | | | | | | Schoenwald | |
| | | | REBOUND (DEF) by Zagar, Warren | 01:3 | | | | | | tsvall,Jerei | |
| | | | MISSED 3 PTR by Cambridge, Desmond | 01:3 01:1 | | | | | | Schoenwald | |
| | 3-2 | H 1 | REBOUND (DEF) by Suedekum,Parker GOOD! 3 PTR by Oatsvall,Jeremiah [FB] | | 17-11 | Н6 | | | | rren (P1T2 Schoenwald | |
| | 3-2 | 111 | ASSIST by Suedekum, Parker | 01:1 | 17-11 | 110 | | | , | Schoenwa | |
| | | | MISSED 3 PTR by Bone, Jordan | 01:1 | | | | | | Pierson, Tat | |
| 3 | | | REBOUND (OFF) by Starling, Imani | 01:1 | | | | | | e,Desmond | |
| 3 | | | MISSED 3 PTR by Cambridge, Desmond | 01:1 | | | SU | B IN : Ar | ntonetti, i | Гanner | |
| 3 | | | REBOUND (DEF) by Suedekum, Garrett | 01:1 | | | SU | B IN : Ki | ng,Jaylo | n | |
| 2 | | | TURNOVR by Suedekum, Garrett | 01:1 | | | SU | B OUT: | Zagar,W | /arren | |
| 2 | | | STEAL by Zagar, Warren | 01:1 | | | | B OUT: | | | |
| | 3-4 | V 1 | GOOD! JUMPER by Zagar, Warren [FB/PNT] | 01:1 | | | | | | n,James | |
| | 5-4 | H 1 | GOOD! LAYUP by Suedekum, Garrett [PNT] | 01:1 | | | | IN : Taylo | | | |
| | | | ASSIST by Oatsvall, Jeremiah | 01:1 | | | | IN : Sued | | | |
| | | | FOUL by Cambridge, Desmond (P1T1) | 01:1 | | | | OUT: Oa | | | |
| | | | TURNOVR by Cambridge, Desmond | 01:1 | | | | OUT: Ga | | | 'om |
| | | | SUB IN : Schoenwald, Gavin SUB OUT: McNair, Tyler | 0:00 | | | | | | Johnson,C lae,Desmoi | |
| | 7-4 | H 3 | GOOD! JUMPER by Garland, Darius [PNT] | 00:0 | | | | OUND (C | | J . | iiu |
| | 7-4 | 113 | MISSED 3 PTR by Zagar, Warren | 00:0 | | | | IN : McN | | | |
| | | | REBOUND (DEF) by Schoenwald, Gavin | 00:0 | | | | IN : Mert | | | |
| | | | MISSED JUMPER by Garland, Darius | 00:0 | | | | IN: Oats | | | |
| | | | REBOUND (DEF) by Wiseman, James | 00:0 | | | | OUT: Ta | | | |
| | | | FOUL by Garland, Darius (P1T2) | 00:0 | | | | OUT: Su | | | |
| | | | SUB IN : Owens,Rodney | 00:0 | | | | OUT: Sc | | | |
| | | | SUB IN : King, Jaylon | 00:0 | 20-11 | H 9 | G00 | D! 3 PTF | by Gar | land,Darius | 5 |
| ! | | | SUB IN : Antonetti, Tanner | | | | | | | | |
| | | | SUB OUT: Zagar, Warren | | | | | In | Off | 2nd | Fast |
| | | | SUB OUT: Bone, Jordan | | 1 | st perio | , | Paint | T/O | Chance | Break |
| | | | SUB OUT: Wiseman, James | | D | | worth | 6 | 2 | 3 | 2 |
| | | | SUB IN : Johnson, Cam | | Brentw | ood Aca | aemy | 8 | 2 | 4 | 3 |
| | | | SUB OUT: Oatsvall, Jeremiah MISSED JUMPER by Starling, Imani | | | | | | | | |
| | | | REBOUND (OFF) by Antonetti, Tanner | | | | | | | | |
| | | | FOUL by Johnson, Cam (P1T3) | | | | | | | | |
| | | | MISSED FT SHOT by Antonetti, Tanner | | | | | | | | |
| | | | REBOUND (OFF) by (DEADBALL) | | | | | | | | |
| | 7-5 | H 2 | GOOD! FT SHOT by Antonetti, Tanner | | | | | | | | |
| | | | TIMEOUT MEDIA | | | | | | | | |
| | | | SUB IN: Oatsvall, Jeremiah | | | | | | | | |
| | | | SUB OUT: Suedekum,Parker | | | | | | | | |
| | | | TURNOVR by Garland, Darius | | | | | | | | |
| | | | SUB IN : Bone, Jordan | | | | | | | | |
| | | | SUB OUT: Owens, Rodney | | | | | | | | |
| 5 | | | MISSED JUMPER by Starling,Imani REBOUND (DEF) by (TEAM) | | | | | | | | |
| 3 | 9-5 | H 4 | GOOD! LAYUP by Johnson, Cam [PNT] | | | | | | | | |
| 1 | 7-3 | 114 | MISSED JUMPER by Bone, Jordan | | | | | | | | |
| 1 | | | REBOUND (OFF) by Starling, Imani | | | | | | | | |
| | 9-7 | H 2 | GOOD! JUMPER by Starling, Imani [PNT] | | | | | | | | |
|) | | | MISSED 3 PTR by Garland, Darius | | | | | | | | |
|) | | | REBOUND (DEF) by Bone, Jordan | | | | | | | | |
| 5 | | | MISSED JUMPER by Cambridge, Desmond | | | | | | | | |
| 5 | | | REBOUND (DEF) by (TEAM) | | | | | | | | |
| 4 | | | SUB IN: Zagar, Warren | | | | | | | | |
| 1 | | | SUB OUT: King, Jaylon | | | | | | | | |
| | 11-7 | H 4 | GOOD! LAYUP by Garland, Darius [PNT] | | | | | | | | |
| | | | FOUL by Suedekum, Garrett (P1T4) | | | | | | | | |
| 2 | | | | | | | | | | | |
| 2 | 11-9 | H 2 | GOOD! JUMPER by Starling, Imani | | | | | | | | |
| :3 :2 :2 :2 | 11-9 13-9 | H 2 H 4 | GOOD! JUMPER by Schoenwald, Gavin | | | | | | | | |
| 2 2 2 2 | | | GOOD! JUMPER by Schoenwald, Gavin MISSED JUMPER by Bone, Jordan | | | | | | | | |
| 2 | | | GOOD! JUMPER by Schoenwald, Gavin | | | | | | | | |

Bench

Ensworth vs Brentwood Academy 03/05/16 7:30 PM at Allen Arena (Nashville, TN) 2nd PERIOD Play-by-Play (Page 1)

| ZIIG | . – | . | lay-by-r lay (r age 1) | | | | | |
|--------------|-------|----------|---|--------------|---------|----------|--------|------------------------------|
| | Score | Margi | HOME/VISITOR | | Score | Margi | | /VISITOR |
| 08:0 | | | SUB IN : Barnett, Brett | 02:5 | | | | EAL by Zaga |
| 08:0 | | | SUB IN: Antonetti, Tanner | 02:3 02:3 | | | FO | JL by Bone, RNOVR by E |
| 08:0 | | | SUB OUT: Zagar,Warren SUB OUT: Wiseman,James | 02.3 | | | | OVR by Ga |
| 08:0 | | | SUB IN : Pierson, Tate | 02:2 | | | | EAL by Starl |
| 08:0 | | | SUB OUT: Suedekum, Garrett | 02:2 | | | | 3 IN: Wiser |
| 07:4 | | | FOUL by Bone, Jordan (P1T3) | 02:2 | | | | 3 OUT: Star |
| 07:4 | | | MISSED 3 PTR by Suedekum, Parker | 02:0 | | | | by Oatsvall |
| 07:4 | | | REBOUND (DEF) by Starling, Imani | 02:0 | 32-19 | H 13 | GO | OĎ! FT SHO |
| 07:2 | | | TURNOVR by Cambridge, Desmond | 02:0 | 32-20 | H 12 | | OD! FT SHO |
| 07:2 | | | STEAL by Suedekum, Parker | 02:0 | | | | 3 IN : Starlir |
| 07:1 | 22-11 | H 11 | GOOD! LAYUP by Suedekum, Parker [FB/PNT] | 02:0 | | | | 3 OUT: Bon |
| 07:1 | | | FOUL by Cambridge, Desmond (P2T4) | 02:0 | | | | N : Suedeku |
| 07:1 07:1 | | | MISSED FT SHOT by Suedekum,Parker REBOUND (DEF) by Cambridge,Desmond | 02:0 02:0 | | | | DUT: Oatsva 3 IN : Callov |
| 07:1 | | | SUB IN : Calloway, Keyonte | 02:0 | | | | 3 IN . Callov 3 OUT: Barr |
| 07:1 | | | SUB OUT: Starling,Imani | 01:5 | | | | SED 3 PTR |
| 07:0 | | | MISSED 3 PTR by Bone, Jordan | 01:5 | | | | BOUND (OF |
| 07:0 | | | REBOUND (DEF) by Oatsvall, Jeremiah | 01:3 | | | | RNOVR by I |
| 06:5 | | | MISSED 3 PTR by Oatsvall, Jeremiah | 01:3 | | | | L by Johnso |
| 06:5 | | | REBOUND (DEF) by Barnett, Brett | 01:3 | | | FOUL | by Johnson |
| 06:3 | | | MISSED JUMPER by Cambridge, Desmond | 01:3 | | | | SED FT SH |
| 06:3 | | | REBOUND (DEF) by (TEAM) | 01:3 | | | | BOUND (OF |
| 06:3 | | | SUB IN: Owens, Rodney | 01:2 | | | | SED JUMP |
| 06:3 | 04.11 | 1110 | SUB OUT: Cambridge, Desmond | 01:2 | | | | UND (DEF) |
| 06:3 | 24-11 | H 13 | GOOD! JUMPER by Suedekum, Parker [FB/PNT] | 01:1 | | | | N : Schoenv |
| 06:1 06:1 | | | MISSED JUMPER by Bone, Jordan REBOUND (OFF) by Antonetti, Tanner | 01:1 01:0 | | | | DUT: Johnso ED 3 PTR b |
| 06:1 | | | FOUL by Pierson, Tate (P1T5) | 01:0 | | | | BOUND (DE |
| 06:1 | | | MISSED FT SHOT by Antonetti, Tanner | 00:5 | | | | B IN : Bone, |
| 06:1 | | | REBOUND (OFF) by (DEADBALL) | 00:5 | | | | B IN : Camb |
| 06:1 | 24-12 | H 12 | GOOD! FT SHOT by Antonetti, Tanner | 00:5 | | | | 3 OUT: Owe |
| 06:1 | | | SUB IN: Starling, Imani | 00:5 | | | SUI | 3 OUT: Star |
| 06:1 | | | SUB OUT: Calloway, Keyonte | 00:0 | | | FOUL | by Suedeku |
| 06:1 | | | SUB IN : Suedekum, Garrett | 00:0 | | | | SED FT SH |
| 06:1 | | | SUB OUT: Pierson, Tate | 00:0 | | | | UND (DEF) |
| 05:5 | | | MISSED JUMPER by McNair, Tyler | 0:00 | | | | BIN: Owen |
| 05:5 05:5 | | | BLOCK by Antonetti, Tanner REBOUND (DEF) by (TEAM) | 00:0 | | | 301 | 3 OUT: Can |
| 05:5 | | | SUB IN : Schoenwald, Gavin | | | | | In (|
| 05:5 | | | SUB OUT: McNair, Tyler | | 2r | nd perio | d-only | Paint 7 |
| 05:4 | 24-14 | H 10 | GOOD! JUMPER by Barnett, Brett | | | | sworth | 0 |
| 05:1 | | | MISSED JUMPER by Bone, Jordan | | Brentwe | ood Aca | idemy | 6 |
| 05:1 | | | REBOUND (DEF) by Garland, Darius | | | | | |
| 05:1 | 27-14 | H 13 | GOOD! 3 PTR by Garland, Darius | | | | | |
| 05:1 | 20.14 | 1145 | ASSIST by Oatsvall, Jeremiah | | | | | |
| 05:1 | 29-14 | H 15 | GOOD! LAYUP by Oatsvall, Jeremiah [PNT] | | | | | |
| 05:1 05:1 | 30-14 | H 16 | ASSIST by Barnett,Brett GOOD! FT SHOT by Oatsvall,Jeremiah | | | | | |
| 04:4 | 30-14 | H 14 | GOOD! JUMPER by Bone, Jordan | | | | | |
| 04:1 | 30 10 | 11 17 | TURNOVR by Suedekum, Garrett | | | | | |
| 04:1 | | | SUB IN: Cambridge, Desmond | | | | | |
| 04:1 | | | SUB IN : King, Jaylon | | | | | |
| 04:1 | | | SUB OUT: Barnett, Brett | | | | | |
| 04:1 | | | SUB OUT: Antonetti, Tanner | | | | | |
| 04:1 | 30-18 | H 12 | GOOD! JUMPER by Bone, Jordan | | | | | |
| 04:1 | 00.40 | 1144 | ASSIST by Cambridge, Desmond | | | | | |
| 03:4 | 32-18 | H 14 | GOOD! JUMPER by Taylor, Trent | | | | | |
| 03:4 03:2 | | | ASSIST by Johnson, Cam MISSED 3 PTR by Bone, Jordan | | | | | |
| 03:2 | | | REBOUND (OFF) by King, Jaylon | | | | | |
| 03:2 | | | MISSED JUMPER by King, Jaylon | | | | | |
| 03:2 | | | REBOUND (DEF) by Suedekum, Garrett | | | | | |
| 03:1 | | | FOUL by Starling, Imani (P1T5) | | | | | |
| 03:1 | | | TIMEOUT media | | | | | |
| 03:1 | | | SUB IN : Barnett, Brett | | | | | |
| 03:1 | | | SUB IN : Zagar, Warren | | | | | |
| 03:1 | | | SUB OUT: Cambridge, Desmond | | | | | |
| 03:1 | | | SUB OUT: King, Jaylon | | | | | |
| 03:1 | | | SUB IN : McNair,Tyler SUB IN : Johnson,Cam | | | | | |
| 03:1 | | | SUB OUT: Suedekum,Parker | | | | | |
| 03.1 | | | SUB OUT: Schoenwald, Gavin | | | | | |
| | | | | | | | | |

| ne | Score | iviai gi | | =/VISITC | | | | | |
|-----|-----------------------------|---|--------|-----------|-------------|------------|--------|-------|--|
| 2:5 | | | | , | agar,Wa | | | | |
| 2:3 | | FOUL by Bone, Jordan (P2T6) | | | | | | | |
| 2:3 | | | TUI | RNOVR | by Bone, | Jordan | | | |
| 2:2 | | | | | Garland, | | | | |
| 2:2 | | | STE | EAL by S | Starling,Ir | nani | | | |
| 2:2 | | | SUI | B IN : W | iseman,J | ames | | | |
| 2:2 | | | SUI | B OUT: S | Starling,lı | mani | | | |
| 0:2 | | | | | | miah (P2Té | | | |
| 2:0 | 32-19 | H 13 | GO | OD! FT | SHOT by | / Wiseman | ,James | | |
| 2:0 | 32-20 | 20 H 12 GOOD! FT SHOT by Wiseman, James | | | | | | | |
| 0:2 | | | SUI | B IN : St | arling,Ima | ani | | | |
| 2:0 | | | SUI | B OUT: I | Bone,Jor | dan | | | |
| 2:0 | | SUB IN : Suedekum, Parker | | | | | | | |
| 0:2 | | SUB OUT: Oatsvall, Jeremiah | | | | | | | |
| 2:0 | | SUB IN : Calloway, Keyonte | | | | | | | |
| 0:2 | | SUB OUT: Barnett, Brett | | | | | | | |
| :5 | | MISSED 3 PTR by Calloway, Keyonte | | | | | | | |
| :5 | | REBOUND (OFF) by (TEAM) | | | | | | | |
| :3 | | | TUI | RNOVR | by Upkin | s,Caleb | | | |
| :3 | | | STEA | L by Joh | nson,Ca | m | | | |
| :3 | | FOUL by Johnson, Cam (P2T7) | | | | | | | |
| :3 | | MISSED FT SHOT by Zagar, Warren | | | | | | | |
| :3 | | | | | | Owens, Ro | | | |
| :2 | | | MIS | SED JU | MPER by | y Owens,R | odney | | |
| :2 | | REBOUND (DEF) by Suedekum, Garrett | | | | | | | |
| :1 | | SUB IN : Schoenwald, Gavin | | | | | | | |
| :1 | | SUB OUT: Johnson, Cam | | | | | | | |
| :0 | | MISSED 3 PTR by Garland, Darius | | | | | | | |
| :0 | | REBOUND (DEF) by Wiseman, James | | | | | | | |
|):5 | | SUB IN : Bone, Jordan | | | | | | | |
|):5 | | SUB IN: Cambridge, Desmond | | | | | | | |
|):5 | | SUB OUT: Owens,Rodney | | | | | | | |
|):5 | | SUB OUT: Starling, Imani | | | | | | | |
| 0:0 | | FOUL by Suedekum, Garrett (P2T8) | | | | | | | |
| 0:0 | | MISSED FT SHOT by Bone, Jordan | | | | | | | |
| 0:0 | | REBOUND (DEF) by Schoenwald, Gavin | | | | | | | |
| 0:0 | | SUB IN : Owens, Rodney | | | | | | | |
| 0:0 | SUB OUT: Cambridge, Desmond | | | | | | | | |
| | | | | In | Off | 2nd | Fast | | |
| | 2r | nd period | d-only | Paint | T/O | Chance | Break | Bench | |
| | | _ | - 11 | _ | | 4 | _ | _ | |

4

1 0

0

Ensworth vs Brentwood Academy 03/05/16 7:30 PM at Allen Arena (Nashville, TN) 3rd PERIOD Play-by-Play (Page 1)

| 0 | | · · | iay by i iay (i ago i) | | | | |
|------|--------|-------|---|------|--------|----------|-------------------|
| Time | Score | Margi | HOME/VISITOR | Time | Score | Margi | HOME/VISITOR |
| 07:4 | | | MISSED 3 PTR by Zagar, Warren | 02:4 | | | SUB IN : Zagar |
| 07:4 | | | REBOUND (OFF) by Cambridge, Desmond | 02:4 | | | SUB OUT: King |
| 07:3 | | | MISSED JUMPER by Wiseman, James | 02:3 | 44-29 | H 15 | GOOD! LAYUP |
| 07:3 | | | REBOUND (DEF) by Suedekum, Parker | 02:3 | | | FOUL by Suedeki |
| 07:2 | 34-20 | H 14 | GOOD! LAYUP by Oatsvall, Jeremiah [FB/PNT] | 02:3 | | | MISSED FT SH |
| 07:0 | 34-22 | H 12 | GOOD! LAYUP by Bone, Jordan [PNT] | 02:3 | | | REBOUND (DEF) |
| 06:5 | | | TURNOVR by Garland, Darius | 02:1 | | | SUB IN : King, |
| 06:5 | | | STEAL by Starling,Imani | 02:1 | | | SUB OUT: Owe |
| 06:5 | | | SUB IN : Owens, Rodney | 02:0 | 46-29 | H 17 | GOOD! JUMPER |
| 06:5 | | | SUB OUT: Zagar, Warren | 01:2 | | | FOUL by Johnson |
| 06:3 | | | TURNOVR by Wiseman, James | 01:2 | 46-30 | H 16 | GOOD! FT SHO |
| 06:3 | | | STEAL by Suedekum, Garrett | 01:2 | 46-31 | H 15 | GOOD! FT SHO |
| 06:3 | | | MISSED 3 PTR by Garland, Darius | 01:2 | | | SUB IN : Owen |
| 06:3 | | | REBOUND (OFF) by McNair, Tyler | 01:2 | | | SUB OUT: King |
| 06:2 | | | MISSED 3 PTR by Suedekum, Parker | 01:1 | | | FOUL by Starlin |
| 06:2 | | | REBOUND (DEF) by (TEAM) | 01:0 | | | FOUL by Camb |
| 06:2 | | | SUB IN : Barnett, Brett | 01:0 | | | FOUL by Camb |
| 06:2 | | | SUB IN : Antonetti, Tanner | 01:0 | 47-31 | H 16 | GOOD! FT SHOT |
| 06:2 | | | SUB OUT: Owens, Rodney | 01:0 | 48-31 | H 17 | GOOD! FT SHOT |
| 06:2 | | | SUB OUT: Wiseman, James | 01:0 | | | SUB IN : Barne |
| 06:1 | | | TURNOVR by Starling, Imani | 01:0 | | | SUB OUT: Can |
| 06:1 | | | TURNOVR by Oatsvall, Jeremiah | 01:0 | | | SUB IN : McNair, |
| 06:1 | | | STEAL by Cambridge, Desmond | 01:0 | | | SUB IN : Taylor,T |
| 06:0 | 34-24 | H 10 | GOOD! JUMPER by Antonetti, Tanner [PNT] | 01:0 | | | SUB OUT: Garlan |
| 06:0 | | | ASSIST by Barnett, Brett | 01:0 | | | SUB OUT: Johnson |
| 05:3 | | | TURNOVR by Suedekum, Garrett | 00:4 | | | TURNOVR by |
| 05:2 | | | FOUL by McNair, Tyler (P1T1) | 00:4 | | | STEAL by McNair |
| 05:2 | | | SUB IN : Johnson, Cam | 00:4 | 50-31 | H 19 | GOOD! LAYUP b |
| 05:2 | | | SUB IN: Schoenwald, Gavin | 00:1 | 50-33 | H 17 | GOOD! JUMPE |
| 05:2 | | | SUB OUT: Suedekum, Garrett | 00:0 | | | FOUL by Suedeki |
| 05:2 | | | SUB OUT: McNair, Tyler | 00:0 | | | TURNOVR by Su |
| 05:2 | | | TURNOVR by Bone, Jordan | 00.0 | | | |
| 05:2 | | | STEAL by Johnson, Cam | | | | In (|
| 05:1 | | | MISSED LAYUP by Oatsvall, Jeremiah | | 3 | rd perio | |
| 05:1 | | | REBOUND (OFF) by Schoenwald, Gavin | | ŭ | | sworth 6 |
| 05:1 | 36-24 | H 12 | GOOD! LAYUP by Schoenwald, Gavin [PNT] | | Brentw | ood Aca | |
| 05:0 | 00 2 . | | MISSED 3 PTR by Barnett, Brett | | 2.0 | 0047100 | |
| 05:0 | | | REBOUND (DEF) by Garland, Darius | | | | |
| 05:0 | 38-24 | H 14 | GOOD! LAYUP by Oatsvall, Jeremiah [FB/PNT] | | | | |
| 04:4 | 00 2 . | | MISSED 3 PTR by Barnett, Brett | | | | |
| 04:4 | | | REBOUND (DEF) by Schoenwald, Gavin | | | | |
| 04:4 | | | MISSED 3 PTR by Oatsvall, Jeremiah | | | | |
| 04:4 | | | REBOUND (DEF) by Bone, Jordan | | | | |
| 04:2 | 38-27 | H 11 | GOOD! 3 PTR by Bone, Jordan | | | | |
| 04:1 | 40-27 | | GOOD! JUMPER by Garland, Darius [PNT] | | | | |
| 04:1 | 10 27 | | MISSED JUMPER by Cambridge, Desmond | | | | |
| 04:1 | | | REBOUND (DEF) by Oatsvall, Jeremiah | | | | |
| 04:0 | | | MISSED LAYUP by Oatsvall, Jeremiah | | | | |
| 04:0 | | | REBOUND (OFF) by Johnson, Cam | | | | |
| | 42-27 | H 15 | GOOD! LAYUP by Johnson, Cam [PNT] | | | | |
| 03:5 | 12 27 | 11 10 | TURNOVR by Cambridge, Desmond | | | | |
| 03:5 | | | TIMEOUT MEDIA | | | | |
| 03:5 | | | SUB IN: Owens, Rodney | | | | |
| 03:5 | | | SUB IN: King, Jaylon | | | | |
| 03:5 | | | SUB OUT: Barnett, Brett | | | | |
| 03:5 | | | SUB OUT: Antonetti, Tanner | | | | |
| 03:5 | 44-27 | H 17 | GOOD! LAYUP by Johnson, Cam [PNT] | | | | |
| 03:5 | 77 27 | , | ASSIST by Oatsvall, Jeremiah | | | | |
| 03:2 | | | FOUL by Oatsvall, Jeremiah (P3T2) | | | | |
| 03:2 | | | MISSED FT SHOT by Starling, Imani | | | | |
| 03:2 | | | REBOUND (OFF) by (DEADBALL) | | | | |
| 03:2 | | | MISSED FT SHOT by Starling, Imani | | | | |
| 03:2 | | | REBOUND (OFF) by King, Jaylon | | | | |
| 03:2 | | | SUB IN : Suedekum, Garrett | | | | |
| 03:2 | | | SUB OUT: Oatsvall, Jeremiah | | | | |
| JU.2 | | | | | | | |
| 03.1 | | | MISSED JUMPER by King Jaylon | | | | |
| 03:1 | | | MISSED JUMPER by King, Jaylon BLOCK by Garland Darius | | | | |
| 03:1 | | | BLOCK by Garland, Darius | | | | |
| | | | | | | | |

| • | | | 332g/34/1011 | |
|---|-------|------|---|--|
| 1 | | | SUB OUT: Owens, Rodney | |
| 0 | 46-29 | H 17 | GOOD! JUMPER by Garland, Darius | |
| 2 | | | FOUL by Johnson, Cam (P3T4) | |
| 2 | 46-30 | H 16 | GOOD! FT SHOT by King, Jaylon | |
| 2 | 46-31 | H 15 | GOOD! FT SHOT by King, Jaylon | |
| 2 | | | SUB IN : Owens, Rodney | |
| 2 | | | SUB OUT: King, Jaylon | |
| 1 | | | FOUL by Starling, Imani (P2T1) | |
| 0 | | | FOUL by Cambridge, Desmond (P3T2) | |
| 0 | | | FOUL by Cambridge, Desmond (P4T3) | |
| 0 | 47-31 | H 16 | GOOD! FT SHOT by Garland, Darius | |
| 0 | 48-31 | H 17 | GOOD! FT SHOT by Garland, Darius | |
| 0 | | | SUB IN : Barnett, Brett | |
| 0 | | | SUB OUT: Cambridge, Desmond | |
| 0 | | | SUB IN : McNair, Tyler | |
| 0 | | | SUB IN: Taylor, Trent | |
| 0 | | | SUB OUT: Garland, Darius | |
| 0 | | | SUB OUT: Johnson,Cam | |
| 4 | | | TURNOVR by Starling,Imani | |
| 4 | | | STEAL by McNair, Tyler | |
| 4 | 50-31 | H 19 | GOOD! LAYUP by Suedekum, Garrett [FB/PNT] | |
| 1 | 50-33 | H 17 | GOOD! JUMPER by Starling, Imani | |
| 0 | | | FOUL by Suedekum, Parker (P2T5) | |
| 0 | | | TURNOVR by Suedekum, Parker | |
| | | | | |

Off

T/O

4

6

Fast

Break

0

6

Bench

4

6

2nd

Chance

0

4

SUB IN: Zagar, Warren SUB OUT: King, Jaylon

SUB IN : King, Jaylon

FOUL by Suedekum, Parker (P1T3)

GOOD! LAYUP by Starling, Imani [PNT]

MISSED FT SHOT by Starling, Imani

REBOUND (DEF) by Schoenwald, Gavin

Ensworth vs Brentwood Academy 03/05/16 7:30 PM at Allen Arena (Nashville, TN) 4th PERIOD Play-by-Play (Page 1)

02:3 02:3 02:3

02:3 02:3

SUB OUT: Bone, Jordan SUB OUT: Starling, Imani SUB OUT: Zagar, Warren

| Time | Score | Marai | HOME/VISITOR | Time | Score | Marai | HOME/VISITOR |
|--------------|-------|-------|--|--------------|-------|-------|--|
| 08:0 | | | SUB IN : Owens,Rodney | 02:2 | | | SUB IN : Starling,Imani |
| 0:80 | | | SUB OUT: Zagar, Warren | 02:2 | | | SUB IN : Bone, Jordan |
| 0:80 | | | SUB IN : Johnson, Cam | 02:2 | | | SUB OUT: King, Jaylon |
| 0:80 | | | SUB OUT: Suedekum, Garrett | 02:2 | | | SUB OUT: Zager,Jack |
| 07:4 | | | SUB IN: Zagar, Warren | | 71-46 | H 25 | GOOD! JUMPER by Garland, Darius [FB/PNT] |
| 07:4 | | | SUB OUT: Owens, Rodney | 02:1 | | | MISSED JUMPER by Bone, Jordan |
| 07:4 | | | MISSED 3 PTR by Garland, Darius | 02:1 | | | REBOUND (DEF) by Schoenwald, Gavin |
| 07:4 | F0 00 | 1140 | REBOUND (OFF) by Johnson, Cam | 02:1 | 70.47 | 1101 | FOUL by Owens, Rodney (P2T8) |
| 07:3 | 52-33 | H 19 | GOOD! LAYUP by Johnson, Cam [PNT] | 02:1 | 72-46 | H 26 | GOOD! FT SHOT by Schoenwald, Gavin |
| 07:2 | | | TURNOVR by Bone, Jordan | 02:1 | | | MISSED FT SHOT by Schoenwald, Gavin |
| 07:2 | 54-33 | ⊔ 21 | STEAL by Suedekum, Parker [EP/DNT] | 02:1 02:1 | | | REBOUND (DEF) by Zager,Jack SUB IN : Zager,Jack |
| 07:2 | 54-33 | ΠΖΙ | GOOD! LAYUP by Suedekum, Parker [FB/PNT] FOUL by Zagar, Warren (P2T4) | 02:1 | | | SUB OUT: Owens,Rodney |
| | 55-33 | H 22 | GOOD! FT SHOT by Suedekum, Parker | 02:1 | | | MISSED 3 PTR by Bone, Jordan |
| 07:2 | 55 55 | 1122 | SUB IN : Antonetti, Tanner | 02:0 | | | REBOUND (OFF) by Bone, Jordan |
| 07:2 | | | SUB OUT: Wiseman, James | 02:0 | | | FOUL by Schoenwald, Gavin (P1T6) |
| 07:0 | | | MISSED JUMPER by Zagar, Warren | 02:0 | 72-47 | H 25 | GOOD! FT SHOT by Bone, Jordan |
| 07:0 | | | REBOUND (OFF) by Antonetti, Tanner | 02:0 | ,, | | MISSED FT SHOT by Bone, Jordan |
| 06:5 | 55-35 | H 20 | GOOD! LAYUP by Antonetti, Tanner [PNT] | 02:0 | | | REBOUND (DEF) by Oatsvall, Jeremiah |
| 06:4 | | | GOOD! JUMPER by Oatsvall, Jeremiah [PNT] | 02:0 | | | SUB IN : Zagar, Warren |
| 06:4 | | | FOUL by Antonetti, Tanner (P1T5) | 02:0 | | | SUB IN : Calloway, Keyonte |
| 06:4 | 58-35 | H 23 | GOOD! FT SHOT by Oatsvall, Jeremiah | 02:0 | | | SUB OUT: Cambridge, Desmond |
| 06:4 | | | SUB IN : Schoenwald, Gavin | 02:0 | | | SUB OUT: Starling,Imani |
| 06:4 | | | SUB OUT: McNair, Tyler | 01:0 | | | FOUL by Zager, Jack (P1T9) |
| 06:3 | | | TURNOVR by Cambridge, Desmond | 01:0 | | | GOOD! FT SHOT by Johnson, Cam |
| | 60-35 | H 25 | GOOD! LAYUP by Johnson, Cam [FB/PNT] | 01:0 | 74-47 | H 27 | GOOD! FT SHOT by Johnson, Cam |
| 06:2 | | | ASSIST by Oatsvall, Jeremiah | 01:0 | | | SUB IN : Owens,Rodney |
| | 60-37 | H 23 | GOOD! JUMPER by Starling, Imani | 01:0 | | | SUB IN: Cambridge, Desmond |
| 06:0 | | | TIMEOUT 30sec | 01:0 | | | SUB OUT: Zagar, Warren |
| 06:0 | | | SUB IN : Owens,Rodney | 01:0 | | | SUB OUT: Calloway, Keyonte |
| 06:0 05:3 | | | SUB OUT: Cambridge, Desmond | 01:0 01:0 | | | SUB IN : Taylor, Trent |
| 05:3 | | | MISSED LAYUP by Oatsvall, Jeremiah BLOCK by Antonetti, Tanner | 01:0 | | | SUB IN: Taylor,Blake SUB IN: McDonald,Jack |
| 05:3 | | | REBOUND (DEF) by Zagar, Warren | 01:0 | | | SUB IN : Pierson, Tate |
| 05:2 | | | SUB IN : King, Jaylon | 01:0 | | | SUB IN : Mathews, Bryce |
| 05:2 | | | SUB OUT: Zagar, Warren | 01:0 | | | SUB OUT: Oatsvall, Jeremiah |
| 05:1 | 60-40 | H 20 | GOOD! 3 PTR by Bone, Jordan | 01:0 | | | SUB OUT: Suedekum, Parker |
| 04:4 | | | GOOD! LAYUP by Johnson, Cam [PNT] | 01:0 | | | SUB OUT: Johnson,Cam |
| 04:4 | | | ASSIST by Garland, Darius | 01:0 | | | SUB OUT: Garland, Darius |
| 04:4 | | | SUB IN: Cambridge, Desmond | 01:0 | | | SUB OUT: Schoenwald, Gavin |
| 04:4 | | | SUB OUT: King, Jaylon | 01:0 | | | TURNOVR by Owens, Rodney |
| | 62-42 | H 20 | GOOD! JUMPER by Starling, Imani [PNT] | 01:0 | | | SUB IN : Zagar, Warren |
| 04:2 | | | TURNOVR by Suedekum, Parker | 01:0 | | | SUB OUT: Owens, Rodney |
| 04:2 | | | STEAL by Owens, Rodney | 00:5 | | | FOUL by Zagar, Warren (P3T10) |
| 04:1 | | | MISSED LAYUP by Cambridge, Desmond | | | | GOOD! FT SHOT by Pierson, Tate |
| 04:1 | (0.44 | 11.10 | REBOUND (OFF) by Antonetti, Tanner | 00:5 | 76-47 | H 29 | GOOD! FT SHOT by Pierson, Tate |
| 04:1 | | H 18 | GOOD! LAYUP by Antonetti, Tanner [PNT] | 00:4 | | | MISSED 3 PTR by Zagar, Warren |
| 04:1 | 64-44 | H 20 | GOOD! LAYUP by Oatsvall, Jeremiah [FB/PNT] | 00:4 00:3 | | | REBOUND (DEF) by Pierson, Tate |
| 03:5 | | | MISSED 3 PTR by Bone, Jordan REBOUND (OFF) by Bone, Jordan | 00.3 | 77-47 | H 30 | FOUL by Zagar, Warren (P4T11) GOOD! FT SHOT by Taylor, Trent |
| 03.3 | 64-46 | H 18 | GOOD! JUMPER by Bone, Jordan | 00.3 | 11-41 | 1130 | MISSED FT SHOT by Taylor, Trent |
| 03:3 | 04-40 | 11 10 | FOUL by Starling, Imani (P3T6) | 00:3 | | | REBOUND (OFF) by Taylor, Trent |
| 03:3 | | | TIMEOUT media | 00:3 | | | MISSED 3 PTR by McDonald, Jack |
| 03:3 | | | SUB IN : Zagar, Warren | 00:3 | | | REBOUND (OFF) by Pierson, Tate |
| 03:3 | | | SUB OUT: Antonetti, Tanner | 00:2 | 80-47 | H 33 | GOOD! 3 PTR by McDonald, Jack |
| 03:1 | 66-46 | H 20 | GOOD! JUMPER by Johnson, Cam [PNT] | 00:2 | | | ASSIST by Pierson, Tate |
| 03:1 | | | MISSED 3 PTR by Bone, Jordan | 00:1 | | | MISSED 3 PTR by Bone, Jordan |
| 03:1 | | | REBOUND (OFF) by Cambridge, Desmond | 00:1 | | | REBOUND (OFF) by Bone, Jordan |
| 03:0 | | | MISSED JUMPER by Cambridge, Desmond | 00:1 | 80-49 | H 31 | GOOD! JUMPER by Zagar, Warren |
| 03:0 | | | REBOUND (DEF) by Garland, Darius | 00:0 | | | FOUL by Bone, Jordan (P3T12) |
| 02:5 | 68-46 | H 22 | GOOD! LAYUP by Oatsvall, Jeremiah [FB/PNT] | 0:00 | | H 32 | GOOD! FT SHOT by Taylor, Blake |
| 02:4 | | | MISSED JUMPER by Owens, Rodney | 00:0 | 82-49 | H 33 | GOOD! FT SHOT by Taylor, Blake |
| 02:4 | | | REBOUND (DEF) by Johnson, Cam | 00:0 | | | MISSED 3 PTR by Bone, Jordan |
| 02:3 | | | FOUL by Owens, Rodney (P1T7) | | | | |
| 02:3 | 69-46 | H 23 | GOOD! FT SHOT by Schoenwald, Gavin | | | | |
| 02:3 | | | MISSED FT SHOT by Schoenwald, Gavin | | | | |
| 02:3 | | | REBOUND (DEF) by Cambridge, Desmond | | | | |
| 02:3 | | | SUB IN : King, Jaylon | | | | |
| 02:3 | | | SUB IN : Barnett, Brett | | | | |
| 02:3 02:3 | | | SUB IN : Zager,Jack SUB OUT: Bone,Jordan | | | | |
| (1/) | | | JUD UUT. DUUGJUUAH | | | | |

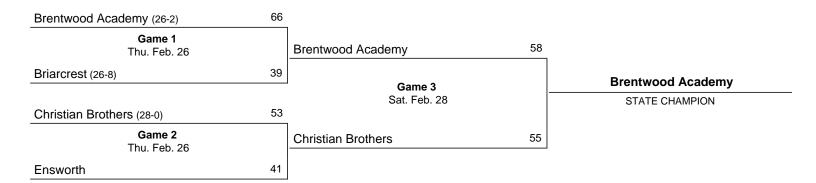
Ensworth vs Brentwood Academy 03/05/16 7:30 PM at Allen Arena (Nashville, TN) 4th PERIOD Play-by-Play (Page 2)

| | 55 . lay by . lay (. ago =/ | | | | | | | |
|------------|-----------------------------|-----------------------|----------|-----|--------|-------|-------|--|
| Time Score | Margi HOME/VISITOR | Time Score Margi HOME | E/VISITO | R | | | | |
| 00:0 | REBOUND (OFF) by (DEADBALL) | | | | | | | |
| | | | In | Off | 2nd | Fast | | |
| | | 4th period-only | Paint | T/O | Chance | Break | Bench | |
| | | Ensworth | 6 | 2 | 9 | 0 | 4 | |
| | | Brentwood Academy | 18 | 9 | 5 | 10 | 20 | |

2015 Division II Class AA State Boys' Basketball Tournament



February 26 - February 28, 2015 · Allen Arena - Lispcomb University - Nashville, TN



```
VISITORS: Briarcrest Christian School 26-9
                  TOT-FG 3-PT
                                         REBOUNDS
                     FG-FGA FG-FGA FT-FTA OF DE TOT PF TP A TO BLK S MIN
## Player Name
22 Hrubes, William..... f 6-8 3-5 0-0 0 1 1 5 15 0 3 0 1
1 1
   TEAM....
                     13-37 6-18 7-13 8 9 17 19 39 8 18 2 6 160
   Totals.....
TOTAL FG% 1st Half: 9-15 60.0% 2nd Half: 4-22 18.2% Game: 35.1% DEADB 3-Pt. FG% 1st Half: 4-8 50.0% 2nd Half: 2-10 20.0% Game: 33.3% REBS
F Throw % 1st Half: 4-7 57.1% 2nd Half: 3-6 50.0% Game: 53.8% 2
______
HOME TEAM: Brentwood Academy 27-2
TOT-FG 3-PT REBOUNDS
                                          2 1 3
   TEAM.....
   Totals..... 24-39 3-9 15-19 8 20 28 17 66 17 16 0 9 160
TOTAL FG% 1st Half: 13-24 54.2% 2nd Half: 11-15 73.3% Game: 61.5% DEADB 3-Pt. FG% 1st Half: 1-5 20.0% 2nd Half: 2-4 50.0% Game: 33.3% REBS F Throw % 1st Half: 8-10 80.0% 2nd Half: 7-9 77.8% Game: 78.9% 2
______
Officials: Randy McNeel, Randall French, Danny Chandler
Technical fouls: Briarcrest Christian School-None. Brentwood Academy-None.
Attendance:
Score by Periods 1st 2nd 3rd 4th Total Briarcrest Christian School... 10 16 6 7 - 39 Brentwood Academy...... 21 14 11 20 - 66
Points in the paint-BCSB 8, BAB 28. Points off turnovers-BCSB 8, BAB 26.
2nd chance points-BCSB 6,BAB 12. Fast break points-BCSB 2,BAB 6.
Bench points-BCSB 6,BAB 24. Score tied-0 times. Lead changed-3 times.
Last FG-BCSB 4th-03:56, BAB 4th-00:58.
```

Largest lead-BCSB by 3 1st-07:38, BAB by 27 4th-00:33.

| 1st PERIOD Play-by-Play (Page 1) HOME TEAM: Brentwood Academy | TIME | SCORE | MAR | VISITORS: Briarcrest Christian |
|--|----------------|-------|------|---------------------------------|
| | 07:38 | 0-3 | v 3 | GOOD! 3 PTR by Hrubes, William |
| | 07:38 | | | ASSIST by French, Mark |
| | 07:19 | | | FOUL by Pinkney, Keshun (P1T1) |
| MISSED 3 PTR by Garland, Darius | 07:14 | | | |
| REBOUND (OFF) by Schoenwald, Gavin | 07:14 | | | |
| MISSED JUMPER by Schoenwald, Gavin | 07:11 | | | |
| REBOUND (OFF) by McNair, Tyler | 07:11 | | | |
| GOOD! JUMPER by McNair, Tyler | 07:07 | 2-3 | V 1 | |
| | 06:44 | | | TURNOVR by Hrubes, William |
| GOOD! LAYUP by Garland, Darius [PNT] | 06:32 | 4-3 | н 1 | |
| ASSIST by Johnson, Cam | 06:32 | | | |
| GOOD! FT SHOT by Garland, Darius | 06:32 | 5-3 | H 2 | FOUL by Pinkney, Keshun (P2T2) |
| | 06:32 | | | SUB IN : Woodard, Maceo |
| | 06:32 | | | SUB OUT: Pinkney, Keshun |
| | 06:26 | 5-6 | V 1 | GOOD! 3 PTR by Thomas, Micah |
| GOOD! JUMPER by Johnson, Cam | 06:11 | 7-6 | Н 1 | |
| STEAL by McNair, Tyler | 05:54 | | | TURNOVR by Thomas, Micah |
| FOUL by Suedekum, Garrett (P1T1) | 05:37 | | | |
| TURNOVR by Suedekum, Garrett | 05:37 | | | |
| | 05:28 | | | TURNOVR by Pike, Adam |
| STEAL by Suedekum, Garrett | 05:27 | | | |
| MISSED 3 PTR by Suedekum, Garrett | 05:26 | | | REBOUND (DEF) by Woodard, Maceo |
| | 05:21 | | | TURNOVR by French, Mark |
| STEAL by Garland, Darius | 05:20 | | | |
| GOOD! JUMPER by Johnson, Cam [PNT] | 05:16 | 9-6 | н З | |
| ASSIST by Garland, Darius | 05:16 | | | |
| GOOD! FT SHOT by Johnson, Cam | 05:16 | 10-6 | H 4 | FOUL by Woodard, Maceo (P1T3) |
| SUB IN : Pierson, Tate | 05:16 | | | |
| SUB IN : Wilks, Ed | 05:16 | | | |
| SUB IN : Oatsvall, Jeremiah | 05:16 | | | |
| SUB IN : Mathews, Bryce | 05:16 | | | |
| SUB OUT: Suedekum, Garrett | 05:16 | | | |
| SUB OUT: Johnson, Cam | 05:16 | | | |
| SUB OUT: McNair, Tyler | 05:16 | | | |
| SUB OUT: Schoenwald, Gavin | 05:16 | 100 | | COOR TIMPER has been william |
| | 05:02 05:02 | 10-8 | H Z | GOOD! JUMPER by Hrubes, William |
| COOR I AVIID has Diamon Hoto [ED/DNH] | | 10 0 | TT / | ASSIST by French, Mark |
| GOOD! LAYUP by Pierson, Tate [FB/PNT] | 04:43 | 12-8 | H 4 | |
| ASSIST by Garland, Darius | 04:43 04:26 | | | FOLL by Example Mark (D1E4) |
| TURNOVR by Garland, Darius | 04:26 | | | FOUL by French, Mark (P1T4) |
| FOUL by Oatsvall, Jeremiah (P1T2) | 04:10 | | | |
| REBOUND (DEF) by Oatsvall, Jeremiah | 04:10 | | | MISSED 3 PTR by Hrubes, William |
| TURNOVR by Garland, Darius | 03:49 | | | FILESED 5 TIK by mades, william |
| SUB IN : Johnson, Cam | 03:49 | | | SUB IN : Wilhite, Marc |
| SUB OUT: Garland, Darius | 03:49 | | | SUB OUT: Hrubes, William |
| 505 001. Garrana, Barras | 03:15 | | | TURNOVR by Wilhite, Marc |
| GOOD! JUMPER by Mathews, Bryce [PNT] | 03:23 | 14-8 | н 6 | rotwovit by writinger, name |
| ASSIST by Oatsvall, Jeremiah | 03:11 | 110 | 11 0 | |
| | 02:51 | | | MISSED 3 PTR by Thomas, Micah |
| | 02:51 | | | REBOUND (OFF) by Wilhite, Marc |
| | 02:49 | 14-10 | Н 4 | GOOD! JUMPER by Wilhite, Marc |
| | 02:47 | | | SUB IN : Hrubes, William |
| | 02:47 | | | SUB OUT: Thomas, Micah |
| MISSED LAYUP by Johnson, Cam | 02:29 | | | , |
| REBOUND (OFF) by (TEAM) | 02:29 | | | |
| GOOD! LAYUP by Oatsvall, Jeremiah [PNT] | 02:26 | 16-10 | Н 6 | |
| ASSIST by Johnson, Cam | 02:26 | | | |
| | 02:11 | | | TURNOVR by Woodard, Maceo |
| SUB IN : McNair, Tyler | 02:11 | | | SUB IN : Thomas, Micah |
| | | | | |

| SUB IN: Schoenwald, Gavin SUB IN: Garland, Darius SUB OUT: Pierson, Tate SUB OUT: Wilks, Ed SUB OUT: Mathews, Bryce TURNOVR by Garland, Darius | 02:11 02:11 02:11 02:11 02:11 01:58 | SUB OUT: Hrubes, William |
|--|--|--|
| MISSED LAYUP by Johnson, Cam | 01:57 01:54 01:46 01:44 01:39 | STEAL by Pike, Adam TURNOVR by Thomas, Micah BLOCK by Thomas, Micah REBOUND (DEF) by Thomas, Micah TURNOVR by French, Mark |
| STEAL by Johnson, Cam GOOD! LAYUP by Johnson, Cam [FB/PNT] | 01:37 01:35 18-10 H 8 01:09 | TURNOVR by French, Mark TURNOVR by Thomas, Micah |
| STEAL by Schoenwald, Gavin SUB IN: Pierson, Tate SUB OUT: Johnson, Cam | 01:08 01:06 01:06 01:06 | FOUL by Pike, Adam (P1T5) |
| MISSED JUMPER by Schoenwald, Gavin FOUL by Wilks, Ed (P1T3) | 01:03 00:51 00:51 00:51 00:43 | REBOUND (DEF) by Thomas, Micah SUB IN: Pinkney, Keshun SUB OUT: French, Mark MISSED JUMPER by Woodard, Maceo |
| REBOUND (DEF) by (TEAM) GOOD! 3 PTR by Garland, Darius ASSIST by Wilks, Ed | 00:43 00:32 00:02 21-10 H 11 00:02 | REBOUND (OFF) by Woodard, Maceo MISSED 3 PTR by Thomas, Micah |

Brentwood Academy 21, Briarcrest Christian School 10

| 1st period-only | InPaint | Pts-T/O | 2nd-Chc | FastBrk | BnchPts | Ties | Leads |
|----------------------|---------|---------|---------|---------|---------|------|-------|
| Briarcrest Christian | 0 | 0 | 2 | 0 | 2 | 0 | 1 |
| Brentwood Academy | 12 | 10 | 4 | 4 | 6 | 0 | 2 |

| 2nd PERIOD Play-by-Play (Page 1) | | 22277 | | |
|---|----------|-------|---------|----------------------------------|
| HOME TEAM: Brentwood Academy | TIME | SCORE | MAR | VISITORS: Briarcrest Christian |
| SUB IN : Oatsvall, Jeremiah | 08:00 | | | SUB IN : Woodard, Maceo |
| SUB OUT: Suedekum, Garrett | 08:00 | | | SUB OUT: Pike, Adam |
| , | 07:38 | | | TURNOVR by Pinkney, Keshun |
| STEAL by Oatsvall, Jeremiah | 07:37 | | | 1 1, |
| MISSED FT SHOT by Oatsvall, Jeremiah | 07:37 | | | FOUL by Hrubes, William (P1T6) |
| REBOUND (OFF) by (DEADBALL) | 07:37 | | | |
| GOOD! FT SHOT by Oatsvall, Jeremiah | 07:37 | 22-10 | н 12 | |
| • | 07:37 | | | TURNOVR by Hrubes, William |
| | 07:37 | | | SUB IN : Wilhite, Marc |
| | 07:37 | | | SUB IN : Pike, Adam |
| | 07:37 | | | SUB OUT: Thomas, Micah |
| | 07:37 | | | SUB OUT: Pinkney, Keshun |
| MISSED JUMPER by Garland, Darius | 07:34 | | | REBOUND (DEF) by Wilhite, Marc |
| • | 07:16 | | | TURNOVR by Wilhite, Marc |
| STEAL by Garland, Darius | 07:14 | | | <u>-</u> |
| GOOD! FT SHOT by Garland, Darius | 07:12 | 23-10 | н 13 | FOUL by Wilhite, Marc (P1T7) |
| GOOD! FT SHOT by Garland, Darius | 07:12 | 24-10 | н 14 | - |
| - · · · · · · · · · · · · · · · · · · · | 07:12 | | | SUB IN : Thomas, Micah |
| | 07:12 | | | SUB OUT: Wilhite, Marc |
| | 07:03 | | | MISSED DUNK by Thomas, Micah |
| | 07:03 | | | REBOUND (OFF) by French, Mark |
| | 06:56 | 24-12 | н 12 | GOOD! JUMPER by Hrubes, William |
| FOUL by Oatsvall, Jeremiah (P2T4) | 06:46 | | | , |
| TURNOVR by Oatsvall, Jeremiah | 06:46 | | | |
| SUB IN : Wilks, Ed | 06:46 | | | |
| SUB IN : Pierson, Tate | 06:46 | | | |
| SUB IN : Mathews, Bryce | 06:46 | | | |
| SUB IN : Suedekum, Garrett | 06:46 | | | |
| SUB OUT: Garland, Darius | 06:46 | | | |
| SUB OUT: McNair, Tyler | 06:46 | | | |
| SUB OUT: Schoenwald, Gavin | 06:46 | | | |
| SUB OUT: Oatsvall, Jeremiah | 06:46 | | | |
| FOUL by Johnson, Cam (P1T5) | 06:35 | | | |
| - | 06:25 | | | TURNOVR by Hrubes, William |
| | 06:25 | | | TIMEOUT 30sec |
| GOOD! LAYUP by Johnson, Cam [PNT] | 05:51 | 26-12 | н 14 | |
| ASSIST by Suedekum, Garrett | 05:51 | | | |
| FOUL by Pierson, Tate (P1T6) | 05:38 | | | |
| | 05:38 | | | SUB IN : Pinkney, Keshun |
| | 05:38 | | | SUB OUT: Pike, Adam |
| FOUL by Suedekum, Garrett (P2T7) | 05:17 | 26-13 | Н 13 | GOOD! FT SHOT by French, Mark |
| | 05:17 | 26-14 | Н 12 | GOOD! FT SHOT by French, Mark |
| SUB IN : Schoenwald, Gavin | 05:17 | | | |
| SUB IN : Garland, Darius | 05:17 | | | |
| SUB IN : McNair, Tyler | 05:17 | | | |
| SUB OUT: Johnson, Cam | 05:17 | | | |
| SUB OUT: Pierson, Tate | 05:17 | | | |
| SUB OUT: Mathews, Bryce | 05:17 | | | |
| MISSED JUMPER by Schoenwald, Gavin | 05:02 | | | |
| REBOUND (OFF) by McNair, Tyler | 05:02 | | | |
| GOOD! LAYUP by McNair, Tyler [PNT] | 04:59 | 28-14 | Н 14 | |
| | 04:48 | 28-17 | Н 11 | GOOD! 3 PTR by Woodard, Maceo |
| | 04:48 | | | ASSIST by Pinkney, Keshun |
| GOOD! FT SHOT by Suedekum, Garrett | 04:27 | 29-17 | Н 12 | FOUL by Woodard, Maceo (P2T8) |
| GOOD! FT SHOT by Suedekum, Garrett | 04:27 | 30-17 | Н 13 | |
| | 04:27 | | | SUB IN : Wilhite, Marc |
| | 04:27 | | | SUB OUT: Thomas, Micah |
| FOUL by Suedekum, Garrett (P3T8) | 04:00 | 30-18 | Н 12 | GOOD! FT SHOT by Wilhite, Marc |
| REBOUND (DEF) by Garland, Darius | 04:00 | | | MISSED FT SHOT by Wilhite, Marc |
| SUB IN : James, Jordan | 04:00 | | | |
| SUB IN : Johnson, Cam | 04:00 | | | |
| SUB OUT: McNair, Tyler | 04:00 | | | |
| SUB OUT: Suedekum, Garrett | 04:00 | | | |
| GOOD! LAYUP by James, Jordan [PNT] | 03:57 | 32-18 | н 14 | |
| ASSIST by Garland, Darius | 03:57 | | | |
| FOUL by James, Jordan (P1T9) | 03:52 | | | |
| REBOUND (DEF) by Schoenwald, Gavin | 03:48 | | | MISSED FT SHOT by Woodard, Maceo |
| TURNOVR by James, Jordan | 03:35 | | | |
| | | | | |

| | 03:35 SUB IN : Pike, Adam |
|---|--|
| | 03:35 SUB IN : Thomas, Micah |
| | 03:35 SUB OUT: Pinkney, Keshun |
| | 03:35 SUB OUT: Woodard, Maceo |
| FOUL by Johnson, Cam (P2T10) | 03:22 MISSED FT SHOT by French, Mark |
| - · · · · · · · · · · · · · · · · · · · | 03:22 REBOUND (OFF) by (DEADBALL) |
| | 03:22 32-19 H 13 GOOD! FT SHOT by French, Mark |
| MISSED 3 PTR by Garland, Darius | 03:06 |
| REBOUND (OFF) by Schoenwald, Gavin | 03:06 |
| GOOD! FT SHOT by Schoenwald, Gavin | 03:06 33-19 H 14 FOUL by Thomas, Micah (P1T9) |
| MISSED FT SHOT by Schoenwald, Gavin | 03:06 REBOUND (DEF) by Hrubes, William |
| • | 02:46 33-21 H 12 GOOD! JUMPER by Thomas, Micah [PNT] |
| MISSED 3 PTR by Wilks, Ed | 02:37 REBOUND (DEF) by French, Mark |
| • | 02:26 TURNOVR by French, Mark |
| GOOD! LAYUP by James, Jordan [PNT] | 01:32 35-21 H 14 |
| ASSIST by Schoenwald, Gavin | 01:32 |
| , | 01:15 35-24 H 11 GOOD! 3 PTR by Hrubes, William |
| | 01:15 ASSIST by Wilhite, Marc |
| MISSED JUMPER by Schoenwald, Gavin | 00:52 REBOUND (DEF) by Thomas, Micah |
| - | 00:41 MISSED 3 PTR by Hrubes, William |
| | 00:41 REBOUND (OFF) by Wilhite, Marc |
| | 00:28 35-26 H 9 GOOD! LAYUP by Hrubes, William [PNT] |
| | 00:28 ASSIST by Pike, Adam |
| | 4 |

Brentwood Academy 35, Briarcrest Christian School 26

| 2nd period-only | InPaint | Pts-T/O | 2nd-Chc | FastBrk | BnchPts | Ties | Leads |
|----------------------|---------|---------|---------|---------|---------|------|-------|
| Briarcrest Christian | 4 | 1 | 4 | 0 | 4 | 0 | 0 |
| Brentwood Academy | 8 | 7 | 3 | 0 | 5 | 0 | 0 |

| 3rd PERIOD Play-by-Play (Page 1) | | | | |
|--|----------------|-------|------|---------------------------------|
| HOME TEAM: Brentwood Academy | TIME | SCORE | MAR | VISITORS: Briarcrest Christian |
| GOOD! JUMPER by Oatsvall, Jeremiah | 07:50 | 37-26 | н 11 | |
| ASSIST by Garland, Darius | 07:50 | | | |
| SUB IN : Oatsvall, Jeremiah | 07:38 | | | |
| SUB OUT: Suedekum, Garrett | 07:38 | | | |
| | 07:25 | | | MISSED JUMPER by Thomas, Micah |
| DEDOUBLE (DEE) 1 G 1 1 G 1 | 07:25 | | | REBOUND (OFF) by Woodard, Maceo |
| REBOUND (DEF) by Schoenwald, Gavin | 07:22 | | | MISSED JUMPER by Woodard, Maceo |
| TURNOVR by Garland, Darius | 07:11 | | | CHILD I less the should Manne |
| DEDOUBLE (DEE) by Cabarrani d Cari | 07:10 | | | STEAL by Woodard, Maceo |
| REBOUND (DEF) by Schoenwald, Gavin | 06:47 | | | MISSED JUMPER by Thomas, Micah |
| MISSED JUMPER by Garland, Darius | 06:00 | | | |
| REBOUND (OFF) by Schoenwald, Gavin | 06:00 05:59 | | | FOUL by Hamboo William (DOMI) |
| TURNOVR by Garland, Darius | 05:59 | | | FOUL by Hrubes, William (P2T1) |
| TORNOVE by Garrand, Darrus | 05:49 | | | STEAL by Hrubes, William |
| | 05:42 | 37-29 | н 8 | GOOD! 3 PTR by Hrubes, William |
| | 05:42 | 31 23 | 11 0 | ASSIST by Pike, Adam |
| | 05:30 | | | FOUL by Hrubes, William (P3T2) |
| SUB IN : Wilks, Ed | 05:30 | | | SUB IN : Wilhite, Marc |
| SUB OUT: Garland, Darius | 05:30 | | | SUB OUT: Hrubes, William |
| TURNOVR by Oatsvall, Jeremiah | 05:26 | | | STEAL by Pike, Adam |
| Toknovik by Odesvall, octemian | 05:26 | | | TIMEOUT 30sec |
| FOUL by Johnson, Cam (P3T1) | 05:07 | | | 11FH001 303CC |
| REBOUND (DEF) by McNair, Tyler | 05:07 | | | MISSED 3 PTR by Woodard, Maceo |
| TURNOVR by Oatsvall, Jeremiah | 04:45 | | | STEAL by Pike, Adam |
| SUB IN : Suedekum, Garrett | 04:45 | | | SIBIL BY TIKE MACK |
| SUB IN : Garland, Darius | 04:45 | | | |
| SUB IN : Pierson, Tate | 04:45 | | | |
| SUB IN : James, Jordan | 04:45 | | | |
| SUB OUT: Johnson, Cam | 04:45 | | | |
| SUB OUT: McNair, Tyler | 04:45 | | | |
| SUB OUT: Schoenwald, Gavin | 04:45 | | | |
| SUB OUT: Wilks, Ed | 04:45 | | | |
| FOUL by Pierson, Tate (P2T2) | 03:58 | | | MISSED FT SHOT by Thomas, Micah |
| | 03:58 | | | REBOUND (OFF) by (DEADBALL) |
| | 03:58 | 37-30 | н 7 | - |
| | 03:58 | 37-31 | н 6 | GOOD! FT SHOT by Thomas, Micah |
| | 03:58 | | | SUB IN : Hrubes, William |
| | 03:58 | | | SUB OUT: Pinkney, Keshun |
| GOOD! 3 PTR by Garland, Darius | 03:53 | 40-31 | Н 9 | |
| ASSIST by Oatsvall, Jeremiah | 03:53 | | | |
| FOUL by Pierson, Tate (P3T3) | 03:20 | 40-32 | Н 8 | GOOD! FT SHOT by Thomas, Micah |
| REBOUND (DEF) by Oatsvall, Jeremiah | 03:20 | | | MISSED FT SHOT by Thomas, Micah |
| | 03:20 | | | SUB IN : Woodard, Maceo |
| | 03:20 | | | SUB OUT: Wilhite, Marc |
| GOOD! LAYUP by Suedekum, Garrett [PNT] | 03:14 | 42-32 | Н 10 | |
| ASSIST by James, Jordan | 03:14 | | | |
| REBOUND (DEF) by Suedekum, Garrett | 03:00 | | | MISSED 3 PTR by Thomas, Micah |
| MISSED JUMPER by Oatsvall, Jeremiah | 02:53 | | | BLOCK by Thomas, Micah |
| | 02:51 | | | REBOUND (DEF) by French, Mark |
| | 02:51 | | | SUB IN : Wilhite, Marc |
| | 02:51 | | | SUB IN : Pinkney, Keshun |
| | 02:51 | | | SUB OUT: Thomas, Micah |
| | 02:51 | | | SUB OUT: Pike, Adam |
| | 02:19 | | | FOUL by Hrubes, William (P4T3) |
| | 02:19 | | | SUB IN : Thomas, Micah |
| | 02:19 | | | SUB OUT: Hrubes, William |
| GOOD! JUMPER by Garland, Darius | 02:08 | 44-32 | Н 12 | |
| ASSIST by Pierson, Tate | 02:08 | | | |
| REBOUND (DEF) by Pierson, Tate | 01:55 | | | MISSED JUMPER by Woodard, Maceo |
| FOUL by Suedekum, Garrett (P4T4) | 01:45 | | | |
| TURNOVR by Suedekum, Garrett | 01:45 | | | |
| SUB IN : Schoenwald, Gavin | 01:45 | | | |
| SUB IN : Johnson, Cam | 01:45 | | | |
| | | | | |

| SUB IN: Wilks, Ed SUB OUT: Oatsvall, Jeremiah SUB OUT: Garland, Darius SUB OUT: Pierson, Tate REBOUND (DEF) by Johnson, Cam | 01:45 01:45 01:45 01:45 01:24 | MISSED JUMPER by Woodard, Maceo |
|--|---|---|
| TURNOVR by Schoenwald, Gavin | 01:14 01:14 01:14 | SUB IN : Pike, Adam SUB OUT: Woodard, Maceo |
| REBOUND (DEF) by Schoenwald, Gavin GOOD! LAYUP by James, Jordan [PNT] ASSIST by Schoenwald, Gavin | 01:08 00:25 46-32 H 14 00:25 | MISSED JUMPER by French, Mark |
| REBOUND (DEF) by James, Jordan | 00:06 00:06 | MISSED LAYUP by Pike, Adam FOUL by Thomas, Micah (P2T4) |
| SUB IN: Garland, Darius SUB IN: Oatsvall, Jeremiah SUB OUT: Schoenwald, Gavin SUB OUT: Johnson, Cam TURNOVR by Garland, Darius | 00:06 00:06 00:06 00:06 00:02 | |
| | | |

00:02

SUB IN : Hrubes, William

00:02 SUB OUT: Wilhite, Marc

Brentwood Academy 46, Briarcrest Christian School 32

| 3rd period-only | InPaint | Pts-T/O | 2nd-Chc | FastBrk | BnchPts | Ties | Leads |
|----------------------|---------|---------|---------|---------|---------|------|-------|
| Briarcrest Christian | 0 | 5 | 0 | 0 | 0 | 0 | 0 |
| Brentwood Academy | 4 | 0 | 0 | 0 | 4 | 0 | 0 |

| 4th PERIOD Play-by-Play (Page 1) | m TME | CCODE | MAD | VICIMODC. Deignament Christian |
|--|----------------|---------|--------|---|
| HOME TEAM: Brentwood Academy | TIME | | | VISITORS: Briarcrest Christian |
| SUB IN : Oatsvall, Jeremiah | 08:00 | | | SUB OUT: Hrubes, William |
| SUB IN : James, Jordan | 08:00 | | | , |
| SUB OUT: Suedekum, Garrett | 08:00 | | | |
| SUB OUT: McNair, Tyler | 08:00 | | | |
| | 07:59 | | | SUB IN : Hrubes, William |
| REBOUND (DEF) by James, Jordan | 07:55 | | | MISSED JUMPER by Pinkney, Keshun |
| | 07:46 | | | FOUL by Pinkney, Keshun (P3T5) |
| SUB IN : McNair, Tyler | 07:46 | | | |
| SUB OUT: James, Jordan TURNOVR by Johnson, Cam | 07:46 07:19 | | | |
| REBOUND (DEF) by Johnson, Cam | | | | MISSED 3 PTR by Thomas, Micah |
| GOOD! FT SHOT by Schoenwald, Gavin | | | | FOUL by Thomas, Micah (P3T6) |
| GOOD! FT SHOT by Schoenwald, Gavin | | 48-32 | | |
| • | | | | GOOD! DUNK by Thomas, Micah [PNT] |
| | | | | |
| GOOD! LAYUP by Johnson, Cam [FB/PNT] | | 50-34 | Н 16 | |
| ASSIST by Garland, Darius | 06:21 | | | |
| | | | н 13 | GOOD! 3 PTR by French, Mark |
| | 06:00 | | | ASSIST by Thomas, Micah |
| MISSED FT SHOT by Johnson, Cam | 05:32 | | | FOUL by Hrubes, William (P5T7) |
| REBOUND (OFF) by (DEADBALL) | 05:32 | | ** 1.4 | |
| GOOD! FT SHOT by Johnson, Cam | | 51-37 | | |
| | 05:32 | | | |
| REBOUND (DEF) by Oatsvall, Jeremiah | | | | SUB OUT: Hrubes, William MISSED 3 PTR by French, Mark |
| GOOD! JUMPER by Garland, Darius | | 53-37 | | |
| ASSIST by Johnson, Cam | 04:49 | | 11 10 | |
| REBOUND (DEF) by Garland, Darius | 04:39 | | | MISSED 3 PTR by Thomas, Micah |
| TURNOVR by Schoenwald, Gavin | 04:08 | | | , , , , , , , , , , , , , , , , , , , |
| , | 03:57 | | | STEAL by Woodard, Maceo |
| | 03:56 | 53-39 | н 14 | GOOD! LAYUP by Pinkney, Keshun [FB/PNT] |
| TIMEOUT TEAM | 03:50 | | | |
| | 03:50 | | | SUB IN : Wilhite, Marc |
| | 03:50 | | | SUB IN : Sampson, Isaiah |
| | 03:50 | | | SUB OUT: Thomas, Micah |
| | 03:50 | | | SUB OUT: Pike, Adam |
| GOOD! FT SHOT by Garland, Darius | | | | FOUL by Wilhite, Marc (P2T8) |
| GOOD! FT SHOT by Garland, Darius | | 55-39 | H 16 | |
| | 03:37 03:37 | | | SUB IN: Thomas, Micah SUB OUT: Wilhite, Marc |
| | 03:37 | | | MISSED DUNK by Thomas, Micah |
| | 03:28 | | | REBOUND (OFF) by Pinkney, Keshun |
| | 03:24 | | | MISSED 3 PTR by Pinkney, Keshun |
| | 03:24 | | | REBOUND (OFF) by (TEAM) |
| STEAL by McNair, Tyler | 03:19 | | | TURNOVR by Woodard, Maceo |
| MISSED 3 PTR by Garland, Darius | 03:06 | | | , |
| REBOUND (OFF) by Johnson, Cam | 03:06 | | | |
| GOOD! JUMPER by Johnson, Cam | 03:03 | 57-39 | Н 18 | |
| FOUL by Oatsvall, Jeremiah (P3T5) | 03:00 | | | |
| REBOUND (DEF) by Oatsvall, Jeremiah | 02:39 | | | MISSED JUMPER by Thomas, Micah |
| TURNOVR by Johnson, Cam | 02:27 | | | |
| REBOUND (DEF) by Johnson, Cam | 02:10 | = 0 0 0 | 00 | MISSED 3 PTR by Woodard, Maceo |
| GOOD! LAYUP by Oatsvall, Jeremiah [PNT] | | 59-39 | H 20 | |
| FOUL by Johnson, Cam (P4T6) | 01:39 | | | CUD IN . Com Inha |
| | 01:39 01:39 | | | SUB IN : Cox, Jake |
| | 01:39 | | | SUB IN : Leach, Dayton SUB IN : Winchester, Sean |
| | 01:39 | | | SUB IN : Harrington, Trey |
| | 01:39 | | | SUB OUT: Thomas, Micah |
| | 01:39 | | | SUB OUT: Pinkney, Keshun |
| | 01:39 | | | SUB OUT: French, Mark |
| | 01:39 | | | SUB OUT: Woodard, Maceo |
| | 01:28 | | | TURNOVR by Sampson, Isaiah |
| SUB IN : McDonald, Jack | 01:28 | | | |
| SUB IN : Pierson, Tate | 01:28 | | | |
| SUB IN : Taylor, Blake | 01:28 | | | |
| SUB IN : Fuller, Landon | 01:28 | | | |
| SUB IN : Wilks, Ed | 01:28 | | | |
| SUB OUT: Oatsvall, Jeremiah | 01:28 | | | |
| SUB OUT: Johnson, Cam | 01:28 | | | |

| 01:28 | | | |
|-------|--|--|--|
| 01:28 | | | |
| 01:28 | | | |
| 01:09 | 61-39 | Н 22 | |
| 01:09 | | | FOUL by Winchester, Sean (P1T9) |
| 01:09 | | | |
| 00:58 | 64-39 | Н 25 | |
| 00:58 | | | |
| 00:41 | | | TURNOVR by Leach, Dayton |
| 00:33 | 65-39 | Н 26 | FOUL by Sampson, Isaiah (P1T10) |
| 00:33 | 66-39 | Н 27 | |
| 00:22 | | | TURNOVR by Harrington, Trey |
| 00:21 | | | |
| 00:15 | | | REBOUND (DEF) by Harrington, Trey |
| 00:06 | | | MISSED FT SHOT by Sampson, Isaiah |
| 00:06 | | | REBOUND (OFF) by Sampson, Isaiah |
| 00:02 | | | MISSED 3 PTR by Sampson, Isaiah |
| | 01:28 01:09 01:09 01:09 00:58 00:58 00:41 00:33 00:22 00:21 00:15 00:06 | 01:28 01:28 01:09 01:09 01:09 00:58 00:58 00:41 00:33 00:33 00:22 00:21 00:15 00:06 | 01:28 01:28 01:09 61-39 H 22 01:09 01:09 00:58 64-39 H 25 00:58 00:41 00:33 65-39 H 26 00:33 66-39 H 27 00:22 00:21 00:15 00:06 |

Brentwood Academy 66, Briarcrest Christian School 39

| 4th period-only | InPaint | Pts-T/O | 2nd-Chc | FastBrk | BnchPts | Ties | Leads |
|----------------------|---------|---------|---------|---------|---------|------|-------|
| Briarcrest Christian | 4 | 2 | 0 | 2 | 0 | 0 | 0 |
| Brentwood Academy | 4 | 9 | 5 | 2 | 9 | 0 | 0 |

._____ VISITORS: Christian Brothers High School TOT-FG 3-PT REBOUNDS FG-FGA FG-FGA FT-FTA OF DE TOT PF ## Player Name TP A TO BLK S MIN 01 Douglas, Frederick... * 2-3 0-0 0-2 1 3 4 2 6 0 3 TEAM.... 1 1 Totals...... 19-41 6-16 11-16 9 19 28 16 55 10 19 1 6 160 TOTAL FG% 1st Half: 10-22 45.5% 2nd Half: 9-19 47.4% Game: 46.3% DEADB 3-Pt. FG% 1st Half: 4-8 50.0% 2nd Half: 2-8 25.0% Game: 37.5% REBS 3-Pt. FG% 1st Half: 4-8 50.0% 2nd Half: 2-8 25.0% Game: 37.5% F Throw % 1st Half: 3-5 60.0% 2nd Half: 8-11 72.7% Game: 68.8% HOME TEAM: Brentwood Academy TOT-FG 3-PT REBOUNDS 1 2 3 TEAM.... 21-45 4-12 12-18 9 17 26 18 58 7 12 0 7 160 Totals..... TOTAL FG% 1st Half: 8-21 38.1% 2nd Half: 13-24 54.2% Game: 46.7% DEADB 3-Pt. FG% 1st Half: 0-3 0.0% 2nd Half: 4-9 44.4% Game: 33.3% REBS F Throw % 1st Half: 0-0 0.0% 2nd Half: 12-18 66.7% Game: 66.7% Technical fouls: Christian Brothers High School-None. Brentwood Academy-None. Attendance: 1st 2nd 3rd 4th Total Score by Periods Christian Brothers High School 5 22 15 13 - 55 Brentwood Academy...... 8 8 16 26 - 58 All Tournament Team: Jordan Bone (Ensworth), William Douglas (Christian Bros) Darius Garland (Brentwood Acad), Justin Linder (Christian Bros), Shunterio Alexander (Christian Bros), Jeremiah Oatsvall (Brentwood Acad)-MVP, Cam Johnson (Brentwood Acad).

Points in the paint-CBHSB 18,BAB 28. Points off turnovers-CBHSB 14,BAB 24. 2nd chance points-CBHSB 12,BAB 13. Fast break points-CBHSB 4,BAB 10. Bench points-CBHSB 10,BAB 19. Score tied-4 times. Lead changed-2 times. Last FG-CBHSB 4th-00:06, BAB 4th-01:23. Largest lead-CBHSB by 17 3rd-05:28, BAB by 5 4th-00:57.

| 1st PERIOD Play-by-Play (Page 1) | | | | |
|---|-------|-------|------|---------------------------------------|
| HOME TEAM: Brentwood Academy | TIME | SCORE | MAR | VISITORS: Christian Brothers H |
| | 07:52 | | | FOUL by Wilson, Undra (P1T1) |
| TURNOVR by Oatsvall, Jeremiah | 07:50 | | | |
| REBOUND (DEF) by Oatsvall, Jeremiah | 07:27 | | | MISSED 3 PTR by Wilson,Undra |
| MISSED JUMPER by Schoenwald, Gavin | 07:21 | | | REBOUND (DEF) by Wilson,Undra |
| FOUL by Schoenwald, Gavin (P1T1) | 07:10 | | | MISSED FT SHOT by Douglas, Frederick |
| | 07:10 | | | REBOUND (OFF) by (DEADBALL) |
| REBOUND (DEF) by Schoenwald, Gavin | 07:10 | | | MISSED FT SHOT by Douglas, Frederick |
| GOOD! LAYUP by McNair, Tyler [PNT] | 07:04 | 2-0 | н 2 | |
| ASSIST by Garland, Darius | 07:04 | | | |
| , | 06:33 | 2-2 | т 1 | GOOD! JUMPER by Douglas, William |
| MISSED JUMPER by Suedekum, Parker | 06:23 | | | REBOUND (DEF) by Douglas, William |
| FOUL by Suedekum, Parker (P1T2) | 06:10 | | | nazoona (zzi, zj zougius, niiiium |
| room of succession, ranner (ring) | 06:07 | | | TURNOVR by Douglas, Frederick |
| STEAL by McNair, Tyler | 06:06 | | | Totalova by boughas, Treaction |
| MISSED 3 PTR by Oatsvall, Jeremiah | 06:01 | | | REBOUND (DEF) by Douglas, William |
| REBOUND (DEF) by McNair, Tyler | 05:48 | | | MISSED JUMPER by Mathews, Thomas |
| | | | | BLOCK by Alexander, Shunterio |
| MISSED LAYUP by Oatsvall, Jeremiah | 05:42 | | | BLOCK by Alexander, Shunterio |
| REBOUND (OFF) by (TEAM) | 05:41 | | | OUD THE The lease Total to |
| | 05:41 | | | SUB IN : Lindner, Justin |
| | 05:41 | | | SUB OUT: Mathews, Thomas |
| GOOD! JUMPER by Schoenwald, Gavin [PNT] | 05:37 | 4-2 | H 2 | |
| | 05:21 | | | TURNOVR by Douglas, Frederick |
| STEAL by McNair, Tyler | 05:20 | | | |
| TURNOVR by Suedekum, Parker | 05:15 | | | |
| SUB IN : Johnson, Cam | 05:15 | | | |
| SUB IN : Wilks, Ed | 05:15 | | | |
| SUB IN : Mathews, Bryce | 05:15 | | | |
| SUB OUT: Oatsvall, Jeremiah | 05:15 | | | |
| SUB OUT: Schoenwald, Gavin | 05:15 | | | |
| SUB OUT: Suedekum, Parker | 05:15 | | | |
| · · · · · · · · · · · · · · · · · · · | 04:45 | | | TURNOVR by Wilson, Undra |
| STEAL by Wilks, Ed | 04:44 | | | , , , , , , , , , , , , , , , , , , , |
| GOOD! LAYUP by Wilks, Ed [FB/PNT] | 04:41 | 6-2 | н 4 | |
| | 04:22 | | | GOOD! 3 PTR by Douglas, William |
| | 04:22 | | | ASSIST by Douglas, Frederick |
| MISSED 3 PTR by Garland, Darius | 03:54 | | | REBOUND (DEF) by Lindner, Justin |
| REBOUND (DEF) by Johnson, Cam | 03:41 | | | MISSED JUMPER by Douglas, William |
| GOOD! LAYUP by Johnson, Cam [FB/PNT] | 03:36 | | н 3 | HIDDED CONTENT BY Douglas, William |
| COOD. Entrol by Common, Cam [15, 181] | 03:18 | 0 0 | 11 5 | TIMEOUT TEAM |
| SUB IN : Schoenwald, Gavin | 03:18 | | | SUB IN : Spence, Ben |
| SUB IN : Suedekum, Parker | 03:18 | | | SUB OUT: Alexander, Shunterio |
| SUB OUT: Johnson, Cam | | | | SUB OUI. Alexander, Shunterio |
| • | 03:18 | | | |
| SUB OUT: Garland, Darius | 03:18 | | | |
| SUB OUT: McNair, Tyler | 03:18 | | | VT0070 TWVD70 1 TV 1 |
| | 03:03 | | | MISSED JUMPER by Wilson, Undra |
| | 03:03 | | | REBOUND (OFF) by Lindner, Justin |
| REBOUND (DEF) by (TEAM) | 02:54 | | | MISSED 3 PTR by Lindner, Justin |
| MISSED JUMPER by Johnson, Cam | 02:35 | | | REBOUND (DEF) by Lindner, Justin |
| REBOUND (DEF) by Johnson, Cam | 02:26 | | | MISSED JUMPER by Douglas, Frederick |
| TURNOVR by Suedekum, Parker | 02:18 | | | |
| | 02:17 | | | STEAL by Wilson,Undra |
| | 02:14 | | | TURNOVR by Wilson, Undra |
| SUB IN : Garland, Darius | 02:14 | | | SUB IN : Alexander, Shunterio |
| SUB IN : Oatsvall, Jeremiah | 02:14 | | | SUB OUT: Spence, Ben |
| SUB IN : James, Jordan | 02:14 | | | |
| SUB OUT: Suedekum, Parker | 02:14 | | | |
| SUB OUT: Wilks, Ed | 02:14 | | | |
| SUB OUT: Mathews, Bryce | 02:14 | | | |
| MISSED 3 PTR by Schoenwald, Gavin | 01:49 | | | REBOUND (DEF) by Lindner, Justin |
| FOUL by James, Jordan (P1T3) | 01:30 | | | |
| (| 01:10 | | | TURNOVR by Lindner, Justin |
| TURNOVR by Garland, Darius | 00:56 | | | STEAL by Douglas, Frederick |
| | 00:53 | | | TURNOVR by Douglas, Frederick |
| MISSED JUMPER by Oatsvall, Jeremiah | 00:33 | | | REBOUND (DEF) by Alexander, Shunterio |
| MISSED COMMEN DY CACSVAIL, CETEMITAIL | 00.41 | | | Manufact, by Atexander, Sinuncet10 |

| | 00:10 00:10 | MISSED JUMPER by Wilson,Undra REBOUND (OFF) by Alexander,Shunterio |
|------------------------------------|----------------|--|
| REBOUND (DEF) by Schoenwald, Gavin | 00:07 00:01 | MISSED JUMPER by Alexander, Shunterio FOUL by Wilson, Undra (P2T2) |

00:01

SUB IN : Mathews, Thomas

00:01 SUB OUT: Wilson, Undra

Brentwood Academy 8, Christian Brothers High School 5

| 1st period-only | InPaint | Pts-T/O | 2nd-Chc | FastBrk | BnchPts | Ties | Leads |
|----------------------|---------|---------|---------|---------|---------|------|-------|
| Christian Brothers F | 1 О | 0 | 0 | 0 | 0 | 1 | 0 |
| Brentwood Academy | 8 | 2 | 2 | 4 | 4 | 0 | 0 |

| 2nd PERIOD Play-by-Play (Page 1) HOME TEAM: Brentwood Academy | TIME | | | VISITORS: Christian Brothers H |
|--|--|-------|------|---|
| | 08:00 | | | SUB IN : Lindner, Justin |
| | 08:00 | | | SUB OUT: Wilson, Undra |
| | 07:43 | 8-8 | T 2 | GOOD! 3 PTR by Mathews, Thomas |
| | 07:43 | | | ASSIST by Lindner, Justin |
| MISSED JUMPER by Oatsvall, Jeremiah | 07:26 | | | REBOUND (DEF) by Douglas, William |
| | 07:05 | | | TURNOVR by Douglas, Frederick |
| GOOD! LAYUP by Suedekum, Parker [FB/PNT] | | 10-8 | | |
| HIDNOYD by Carland Daving | | 10-10 | Τ 3 | GOOD! LAYUP by Alexander, Shunterio [PNT] |
| TURNOVR by Garland, Darius | 06:27 06:26 | | | STEAL by Douglas, Frederick |
| | | 10-12 | V 2 | GOOD! JUMPER by Alexander, Shunterio [PNT |
| | 06:21 | 10 12 | , 2 | ASSIST by Mathews, Thomas |
| FOUL by Schoenwald, Gavin (P2T4) | | 10-13 | V 3 | GOOD! FT SHOT by Alexander, Shunterio |
| SUB IN : Johnson, Cam | 06:21 | | | |
| SUB IN : Mathews, Bryce | 06:21 | | | |
| SUB IN : Wilks, Ed | 06:21 | | | |
| SUB OUT: Schoenwald, Gavin | 06:21 | | | |
| SUB OUT: Suedekum, Parker | 06:21 | | | |
| SUB OUT: Garland, Darius TURNOVR by Mathews, Bryce | 06:21 06:09 | | | |
| TORNOVE By Machiews, Bryce | | 10-15 | 77 5 | GOOD! LAYUP by Alexander, Shunterio [PNT] |
| | 05:47 | 10 15 | v J | ASSIST by Lindner, Justin |
| TIMEOUT 30sec | 05:44 | | | neers z ₁ zmaner, eacem |
| SUB IN : James, Jordan | 05:44 | | | |
| SUB IN : Garland, Darius | 05:44 | | | |
| SUB IN : Suedekum, Parker | 05:44 | | | |
| SUB OUT: Mathews, Bryce | 05:44 | | | |
| SUB OUT: McNair, Tyler | 05:44 | | | |
| SUB OUT: Wilks, Ed | 05:44 | | | |
| GOOD! JUMPER by James, Jordan [PNT] | | 12-15 | V 3 | WIGGED TIMED I AI I GI I I |
| REBOUND (DEF) by Johnson, Cam MISSED LAYUP by Johnson, Cam | 05:08 05:02 | | | MISSED JUMPER by Alexander, Shunterio REBOUND (DEF) by Douglas, William |
| FOUL by Johnson, Cam (P1T5) | 03:02 | | | REBOUND (DEF) by Douglas, William |
| 1001 by comison, cam (1110) | 04:53 | | | SUB IN : Hill, Ben |
| | 04:53 | | | SUB OUT: Alexander, Shunterio |
| | | 12-17 | V 5 | GOOD! LAYUP by Douglas, Frederick [PNT] |
| TURNOVR by Johnson, Cam | 04:22 | | | |
| | 04:21 | | | STEAL by Douglas, William |
| | | 12-20 | V 8 | GOOD! 3 PTR by Mathews, Thomas |
| MISSED JUMPER by James, Jordan | 03:38 | 10 00 | 11 | REBOUND (DEF) by Hill, Ben |
| | 03:17 | 12-23 | V II | GOOD! 3 PTR by Lindner, Justin ASSIST by Douglas, Frederick |
| MISSED JUMPER by Garland, Darius | 02:51 | | | ASSIST by Douglas, Frederick |
| REBOUND (OFF) by Garland, Darius | 02:51 | | | |
| GOOD! JUMPER by Garland, Darius [PNT] | | 14-23 | V 9 | |
| FOUL by Oatsvall, Jeremiah (P1T6) | 02:30 | | | |
| - | 02:30 | | | TIMEOUT TEAM |
| SUB IN : Schoenwald, Gavin | 02:30 | | | SUB IN : Alexander, Shunterio |
| SUB IN : Wilks, Ed | 02:30 | | | SUB OUT: Hill, Ben |
| SUB IN : McNair, Tyler | 02:30 | | | |
| SUB OUT: James, Jordan | 02:30 | | | |
| SUB OUT: Garland, Darius | 02:30 02:01 | | | MICCED 2 DED by Davids William |
| | 02:01 | | | MISSED 3 PTR by Douglas, William REBOUND (OFF) by Lindner, Justin |
| | 02.01 | | | MISSED JUMPER by Alexander, Shunterio |
| | 01:56 | | | REBOUND (OFF) by (TEAM) |
| SUB IN : Mathews, Bryce | 01:54 | | | 1.2.2.0.1.2 (0.2.2.7.0.2.7.0.2.7.7.7.7.7.7.7.7.7.7.7. |
| SUB OUT: Oatsvall, Jeremiah | 01:54 | | | |
| FOUL by McNair, Tyler (P1T7) | 01:53 | 14-24 | V 10 | GOOD! FT SHOT by Douglas, William |
| | 01:53 | 14-25 | V 11 | GOOD! FT SHOT by Douglas, William |
| SUB IN : Oatsvall, Jeremiah | 01:53 | | | |
| SUB OUT: Wilks, Ed | 01:53 | | | FOUR has printed at 7 (D170) |
| | 01:27 | | | FOUL by Reisedge, J.J. (P1T3) |
| MICCED TIMBED by Ostovall Tamamish | | | | |
| MISSED JUMPER by Oatsvall, Jeremiah | 01:25 | | | |
| REBOUND (OFF) by Oatsvall, Jeremiah | 01:25 | 16-25 | V 0 | |
| REBOUND (OFF) by Oatsvall, Jeremiah GOOD! JUMPER by Oatsvall, Jeremiah | 01:25 01:20 | 16-25 | V 9 | MISSED 3 PTR by Reisedge.J J |
| REBOUND (OFF) by Oatsvall, Jeremiah GOOD! JUMPER by Oatsvall, Jeremiah REBOUND (DEF) by Suedekum, Parker | 01:25 | 16-25 | V 9 | MISSED 3 PTR by Reisedge, J.J. |
| REBOUND (OFF) by Oatsvall, Jeremiah GOOD! JUMPER by Oatsvall, Jeremiah | 01:25 01:20 01:01 | 16-25 | V 9 | MISSED 3 PTR by Reisedge, J.J. |
| REBOUND (OFF) by Oatsvall, Jeremiah GOOD! JUMPER by Oatsvall, Jeremiah REBOUND (DEF) by Suedekum, Parker FOUL by Oatsvall, Jeremiah (P2T8) | 01:25 01:20 01:01 00:53 | 16-25 | V 9 | MISSED 3 PTR by Reisedge, J.J. |
| REBOUND (OFF) by Oatsvall, Jeremiah GOOD! JUMPER by Oatsvall, Jeremiah REBOUND (DEF) by Suedekum, Parker FOUL by Oatsvall, Jeremiah (P2T8) TURNOVR by Oatsvall, Jeremiah | 01:25 01:20 01:01 00:53 00:53 00:53 | | | MISSED 3 PTR by Reisedge, J.J. GOOD! JUMPER by Douglas, William |

Christian Brothers High School 27, Brentwood Academy 16

| 2nd period-only | | InPaint | Pts-T/O | 2nd-Chc | FastBrk | BnchPts | Ties | Leads |
|--------------------|---|---------|---------|---------|---------|---------|------|-------|
| Christian Brothers | Н | 8 | 10 | 2 | 0 | 3 | 2 | 1 |
| Brentwood Academy | | 6 | 2 | 4 | 2 | 2 | 0 | 0 |

| 3rd PERIOD Play-by-Play (Page 1) | птмп | GCODE. | MVD | WICITODS: Christian Drothors " |
|---|----------------|--------|--------|--|
| HOME TEAM: Brentwood Academy | TIME | SCORE | | VISITORS: Christian Brothers H |
| SUB IN : James, Jordan | 08:00 | | | SUB IN : Lindner, Justin |
| SUB OUT: McNair, Tyler | 08:00 | | | SUB OUT: Mathews, Thomas |
| TURNOVR by Schoenwald, Gavin | 07:46 | | | |
| REBOUND (DEF) by James, Jordan | 07:14 | | | MISSED JUMPER by Wilson, Undra |
| GOOD! 3 PTR by Oatsvall, Jeremiah | 07:06 | 19-27 | V 8 | |
| ASSIST by Garland, Darius | 07:06 | | | |
| | 06:43 | 19-29 | V 10 | GOOD! LAYUP by Lindner, Justin [PNT] |
| FOUL by Schoenwald, Gavin (P3T1) | 06:43 | | | MISSED FT SHOT by Lindner, Justin |
| | 06:43 | | | REBOUND (OFF) by Douglas, Frederick |
| SUB IN : Johnson, Cam | 06:43 | | | |
| SUB OUT: Schoenwald, Gavin | 06:43 | 10.00 | 10 | |
| | | 19-32 | V 13 | GOOD! 3 PTR by Wilson, Undra |
| MIDNOVD has Contact Devices | 06:28 | | | ASSIST by Lindner, Justin |
| TURNOVR by Garland, Darius | 06:12 | | | |
| SUB IN : Mathews, Bryce | 06:12 | | | |
| SUB OUT: James, Jordan | 06:12 | 10 24 | T7 1 E | GOOD! LAYUP by Douglas, Frederick [FB/PNT] |
| | 06:09 | 19-34 | V 13 | ASSIST by Douglas, William |
| MISSED 3 PTR by Oatsvall, Jeremiah | | | | REBOUND (DEF) by Wilson, Undra |
| MISSED 3 FIR by Odesvall, Jeremian | | | | GOOD! JUMPER by Lindner, Justin |
| MISSED 3 PTR by Suedekum, Parker | 05:14 | 19-30 | V 1/ | REBOUND (DEF) by Douglas, Frederick |
| FOUL by Oatsvall, Jeremiah (P3T2) | 04:56 | | | REBOOND (DEF) by Douglas, Fledelick |
| SUB IN: Wilks, Ed | 04:56 | | | SUB IN : Hill, Ben |
| SUB IN : James, Jordan | 04:56 | | | SUB OUT: Alexander, Shunterio |
| SUB IN : McNair, Tyler | 04:56 | | | 505 001. Menanaci, Shancerio |
| SUB IN : Pierson, Tate | 04:56 | | | |
| SUB OUT: Oatsvall, Jeremiah | 04:56 | | | |
| SUB OUT: Suedekum, Parker | 04:56 | | | |
| SUB OUT: Garland, Darius | 04:56 | | | |
| SUB OUT: Mathews, Bryce | 04:56 | | | |
| | 04:51 | | | TURNOVR by Hill, Ben |
| MISSED 3 PTR by Pierson, Tate | 04:45 | | | <u>-</u> |
| REBOUND (OFF) by James, Jordan | 04:45 | | | |
| GOOD! JUMPER by James, Jordan [PNT] | 04:42 | 21-36 | V 15 | |
| GOOD! FT SHOT by James, Jordan | 04:42 | 22-36 | V 14 | FOUL by Hill, Ben (P1T1) |
| REBOUND (DEF) by McNair, Tyler | 04:18 | | | MISSED 3 PTR by Wilson, Undra |
| TURNOVR by Johnson, Cam | 04:10 | | | STEAL by Douglas, Frederick |
| | 04:07 | | | TURNOVR by Wilson, Undra |
| SUB IN : Suedekum, Parker | 04:07 | | | |
| SUB OUT: Wilks, Ed | 04:07 | | | |
| | 03:55 | | | FOUL by Hill, Ben (P2T2) |
| TIMEOUT TEAM | 03:55 | | | |
| SUB IN : Garland, Darius | 03:55 | | | SUB IN : Alexander, Shunterio |
| SUB OUT: Suedekum, Parker | 03:55 | | | SUB OUT: Hill, Ben |
| MISSED JUMPER by James, Jordan | 03:43 | | | |
| REBOUND (OFF) by James, Jordan | 03:43 | | | |
| MISSED 3 PTR by Garland, Darius | 03:37 | | | REBOUND (DEF) by Wilson, Undra |
| REBOUND (DEF) by Pierson, Tate | 03:14 | | | MISSED JUMPER by Lindner, Justin |
| TURNOVR by James, Jordan | 02:57 | | | STEAL by Lindner, Justin |
| SUB IN : Oatsvall, Jeremiah | 02:57 | | | |
| SUB OUT: Pierson, Tate | 02:57 | 00 00 | ** 10 | COOR TIMEPIN D. 1 W'11' |
| | 02:43 | 22-38 | V 16 | GOOD! JUMPER by Douglas, William |
| COORL TH GHOTH I G I I I R | 02:43 | 00 00 | ** 15 | ASSIST by Lindner, Justin |
| GOOD! FT SHOT by Garland, Darius | 02:29 | | | FOUL by Douglas, Frederick (P1T3) |
| GOOD! FT SHOT by Garland, Darius | 02:29 | 24-38 | V 14 | |
| | 02:29 | | | FOUL by Wilson, Undra (P3T4) |
| CUD IN . Cood along Dankers | 02:29 02:29 | | | TURNOVR by Wilson, Undra |
| SUB IN : Suedekum, Parker SUB OUT: McNair, Tyler | 02:29 | | | |
| GOOD! JUMPER by James, Jordan | | 26-38 | 77 10 | |
| GOOD: JOMPER by James, Jordan | 01:56 | 20-30 | V 12 | TURNOVR by Wilson, Undra |
| | 01:56 | | | SUB IN : Mathews, Thomas |
| | 01:56 | | | SUB OUT: Wilson, Undra |
| | 01:49 | | | FOUL by Mathews, Thomas (P1T5) |
| COOD! FE SHOT by Tamos Tordan | 01:49 | 27_39 | 77 11 | FOUL by Machews, Homas (FITS) FOUL by Alexander, Shunterio (P1T6) |
| GOOD! FT SHOT by James, Jordan GOOD! FT SHOT by James, Jordan | 01:47 | 28-38 | | - |
| SOOD. II SHOT BY CAMES, COLUAN | 01:47 | 20 30 | v 10 | TURNOVR by Lindner, Justin |
| STEAL by Oatsvall, Jeremiah | 01:43 | | | TOTALOVIK Dy HIMMIEL, OUSCIN |
| MISSED 3 PTR by Suedekum, Parker | 01:42 | | | REBOUND (DEF) by Douglas, Frederick |
| IIIOODD 3 IIN Dy Suedenum, rainei | | 28-40 | ₹7 1つ | GOOD! JUMPER by Alexander, Shunterio [PNT] |
| FOUL by James, Jordan (P2T3) | 01:12 | 20 40 | v 12 | MISSED FT SHOT by Alexander, Shunterio |
| REBOUND (DEF) by James, Jordan | 01:12 | | | into DD II onor Dy interanact, onuncerto |
| LESSONS (BEL, By Cames, Column | 01.12 | | | |

| MISSED JUMPER by James, Jordan | 01:00 REBOUND (DEF) by Alexander, Shunterio 00:43 TURNOVR by Douglas, William |
|--|---|
| STEAL by Oatsvall, Jeremiah | 00:42 |
| GOOD! LAYUP by Oatsvall, Jeremiah [FB/PNT] | 00:39 30-40 V 10 |
| | 00:33 TURNOVR by Douglas, Frederick |
| STEAL by Oatsvall, Jeremiah | 00:31 |
| GOOD! JUMPER by Oatsvall, Jeremiah [PNT] | 00:30 32-40 V 8 |
| | 00:01 MISSED 3 PTR by Lindner, Justin |
| | 00:01 REBOUND (OFF) by Alexander, Shunterio |
| FOUL by Johnson, Cam (P2T4) | 00:00 32-41 V 9 GOOD! FT SHOT by Alexander, Shunterio |
| | 00:00 32-42 V 10 GOOD! FT SHOT by Alexander, Shunterio |
| | |

Christian Brothers High School 42, Brentwood Academy 32

| 3rd period-only | | InPaint | Pts-T/O | 2nd-Chc | FastBrk | BnchPts | Ties | Leads |
|----------------------|---|---------|---------|---------|---------|---------|------|-------|
| Christian Brothers 1 | Н | 6 | 4 | 5 | 2 | 4 | 0 | 0 |
| Brentwood Academy | | 6 | 11 | 3 | 2 | 7 | 0 | 0 |

| 41 2222 21 1 21 (2 1) | | | | |
|--|----------------|-------|------|---|
| 4th PERIOD Play-by-Play (Page 1) HOME TEAM: Brentwood Academy | TIME | SCORE | MAR | VISITORS: Christian Brothers H |
| | | | | |
| MISSED JUMPER by Garland, Darius REBOUND (OFF) by Schoenwald, Gavin | 08:00 08:00 | | | |
| SUB IN : Johnson, Cam | 08:00 | | | SUB IN : Lindner, Justin |
| SUB OUT: Schoenwald, Gavin | 08:00 | | | SUB OUT: Mathews, Thomas |
| SUB IN : Schoenwald, Gavin | 00:00 | | | |
| | 07:53 | | | FOUL by Douglas, William (P1T7) |
| GOOD! FT SHOT by Schoenwald, Gavin | | 33-42 | V 9 | |
| MISSED FT SHOT by Schoenwald, Gavin | 07:48 | | | |
| REBOUND (OFF) by Oatsvall, Jeremiah | 07:48 | 24 40 | | TOTT 1 D 1 T 1 (D0T0) |
| GOOD! FT SHOT by Oatsvall, Jeremiah MISSED FT SHOT by Oatsvall, Jeremiah | 07:48 | | V 8 | FOUL by Douglas, Frederick (P2T8) REBOUND (DEF) by Douglas, William |
| MISSED FI SHOT DY CAUSVAIL, Defemian | 07:48 | | | TURNOVR by Lindner, Justin |
| GOOD! 3 PTR by Oatsvall, Jeremiah | | 37-42 | V 5 | Tolwovk by Ellianer, oaseli |
| ASSIST by Schoenwald, Gavin | 07:00 | | | |
| | 06:48 | | | TIMEOUT TEAM |
| FOUL by Suedekum, Parker (P2T5) | 06:48 | | | |
| SUB OUT: McNair, Tyler | 06:48 | | | |
| | | | V 7 | GOOD! LAYUP by Douglas, William [FB/PNT] |
| MISSED JUMPER by Schoenwald, Gavin | 06:24 | | | REBOUND (DEF) by Douglas, William |
| MISSED LAYUP by Garland, Darius | 05:39 05:35 | | | TURNOVR by Wilson, Undra |
| REBOUND (OFF) by Johnson, Cam | 05:35 | | | |
| MISSED JUMPER by Johnson, Cam | 05:32 | | | |
| REBOUND (OFF) by Schoenwald, Gavin | 05:32 | | | |
| GOOD! LAYUP by Schoenwald, Gavin [PNT] | 05:28 | 39-44 | V 5 | |
| | 05:22 | | | TURNOVR by Lindner, Justin |
| GOOD! JUMPER by Johnson, Cam | | 41-44 | V 3 | |
| ASSIST by Oatsvall, Jeremiah | 05:11 | | | |
| FOUL by Garland, Darius (P1T6) REBOUND (DEF) by Schoenwald, Gavin | 05:08 | | | MICCED LAVID by Dougles William |
| GOOD! LAYUP by Garland, Darius [FB/PNT] | 04:40 | 43-44 | 37 1 | MISSED LAYUP by Douglas, William |
| GOOD: DATOT Dy Galland, Dallus [FD/IN1] | | | | GOOD! LAYUP by Alexander, Shunterio [PNT] |
| MISSED FT SHOT by Garland, Darius | 04:02 | | | FOUL by Douglas, William (P2T9) |
| - | 04:02 | | | REBOUND (DEF) by Douglas, Frederick |
| FOUL by Suedekum, Parker (P3T7) | | | | GOOD! FT SHOT by Wilson, Undra |
| | | 43-48 | V 5 | GOOD! FT SHOT by Wilson, Undra |
| TIMEOUT media | 03:51 | | | |
| | 03:51 | | | SUB IN : Spence, Ben |
| GOOD! 3 PTR by Garland, Darius | 03:51 | 46-48 | 77 2 | SUB OUT: Alexander, Shunterio |
| GOOD. 3 TIN By Garrana, Barras | 03:24 | 10 10 | v 2 | TURNOVR by Wilson, Undra |
| GOOD! LAYUP by Johnson, Cam [PNT] | | 48-48 | т 4 | |
| ASSIST by Oatsvall, Jeremiah | 02:56 | | | |
| FOUL by Garland, Darius (P2T8) | 02:52 | 48-49 | V 1 | GOOD! FT SHOT by Wilson, Undra |
| | | 48-50 | V 2 | GOOD! FT SHOT by Wilson, Undra |
| | 02:52 | | | SUB IN : Alexander, Shunterio |
| GOODL 2 DED 1 G 1 1 D ' | 02:52 | F1 F0 | ** 1 | SUB OUT: Spence, Ben |
| GOOD! 3 PTR by Garland, Darius ASSIST by Suedekum, Parker | 02:39 | 51-50 | H I | |
| FOUL by Johnson, Cam (P3T9) | 02:39 | | | MISSED FT SHOT by Douglas, William |
| REBOUND (DEF) by Suedekum, Parker | 02:19 | | | THOOLD IT ONOT BY Bouglas, William |
| MISSED FT SHOT by Suedekum, Parker | 02:17 | | | FOUL by Douglas, William (P3T10) |
| REBOUND (OFF) by (DEADBALL) | 02:17 | | | |
| GOOD! FT SHOT by Suedekum, Parker | 02:17 | 52-50 | н 2 | |
| SUB IN : James, Jordan | 02:17 | | | |
| SUB OUT: Schoenwald, Gavin | 02:17 | | | |
| REBOUND (DEF) by (TEAM) | 02:00 | | | MISSED 3 PTR by Wilson, Undra |
| SUB IN : Schoenwald, Gavin SUB OUT: James, Jordan | 02:00 02:00 | | | |
| GOOD! LAYUP by Johnson, Cam [PNT] | | 54-50 | нΔ | |
| ASSIST by Garland, Darius | 01:23 | 54 50 | | |
| REBOUND (DEF) by Johnson, Cam | 01:10 | | | MISSED JUMPER by Wilson, Undra |
| - | 00:57 | | | FOUL by Lindner, Justin (P1T11) |
| | 00:57 | | | TIMEOUT TEAM |
| GOOD! FT SHOT by Suedekum, Parker | 00:57 | 55-50 | Н 5 | |
| MISSED FT SHOT by Suedekum, Parker | 00:57 | | | REBOUND (DEF) by Wilson, Undra |
| | 00:28 | | | MISSED 3 PTR by Lindner, Justin |
| FOUL by Johnson, Cam (P4T10) | 00:28 00:27 | | | REBOUND (OFF) by Wilson, Undra |
| TOOL DY COMMSOM, CAM (FALLO) | 00:27 | | | TIMEOUT 30sec |
| | | 55-51 | H 4 | GOOD! FT SHOT by Wilson, Undra |
| | | | | - |

| | 00.27 | 55-52 | нз | GOOD! FT SHOT by Wilson, Undra |
|--------------------------------------|-------|-------|------|------------------------------------|
| GOOD! FT SHOT by Suedekum, Parker | 00:21 | | H 4 | FOUL by Wilson, Undra (P4T12) |
| GOOD! FT SHOT by Suedekum, Parker | 00:21 | 57-52 | | room by written, onara (11112) |
| TIMEOUT 30sec | 00:21 | 37 32 | 11 5 | |
| SUB IN : McNair, Tyler | 00:21 | | | SUB IN : Mathews, Thomas |
| SUB OUT: Suedekum, Parker | 00:21 | | | SUB IN : Reisedge, J.J. |
| bob oor. bacackam/rarker | 00:21 | | | SUB OUT: Douglas, Frederick |
| | 00:21 | | | SUB OUT: Alexander, Shunterio |
| | 00:15 | | | MISSED 3 PTR by Lindner, Justin |
| | 00:15 | | | REBOUND (OFF) by Wilson, Undra |
| | 00:11 | | | MISSED 3 PTR by Wilson, Undra |
| | 00:11 | | | REBOUND (OFF) by Lindner, Justin |
| | | 57-55 | н 2 | GOOD! 3 PTR by Reisedge, J.J. |
| | 00:06 | 37 33 | 11 2 | ASSIST by Lindner, Justin |
| | 00:03 | | | TIMEOUT TEAM |
| TIMEOUT TEAM | 00:03 | | | TIMBOOT TEM |
| SUB IN : Suedekum, Parker | 00:03 | | | SUB IN : Douglas, Frederick |
| SUB OUT: McNair, Tyler | 00:03 | | | SUB OUT: Reisedge, J.J. |
| MISSED FT SHOT by Oatsvall, Jeremiah | 00:03 | | | FOUL by Douglas, Frederick (P3T13) |
| REBOUND (OFF) by (DEADBALL) | 00:01 | | | room by boughas, rrederick (13113) |
| GOOD! FT SHOT by Oatsvall, Jeremiah | 00:01 | 58-55 | пз | |
| GOOD: IT Shot by Oatsvall, Detember | 00:01 | 30-33 | пэ | TIMEOUT 30sec |
| TIMEOUT 30sec | 00:01 | | | TIMEOUT SUSEC |
| STEAL by Schoenwald, Gavin | 00:01 | | | TURNOVR by Douglas, Frederick |
| SIEAL DY SCHOEHWAIG, GAVIII | 00:01 | | | TORNOVA DY DOUGLAS, Fledelick |

00:01

SUB IN : Reisedge, J.J.

00:01 SUB OUT: Mathews, Thomas

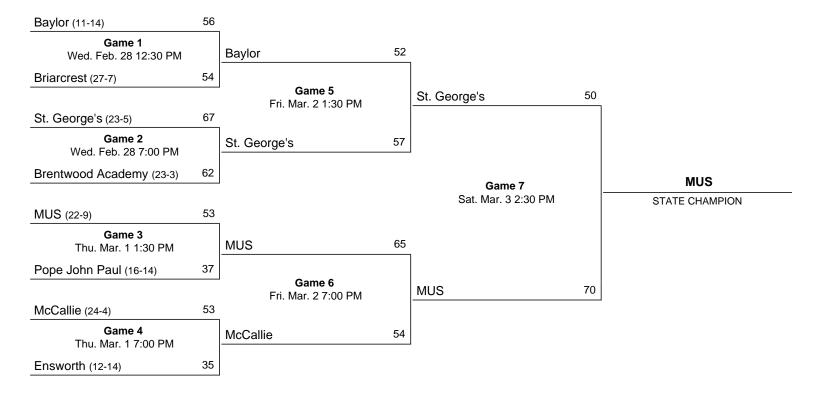
Brentwood Academy 58, Christian Brothers High School 55

| 4th period-only | InPaint | Pts-T/O | 2nd-Chc | FastBrk | BnchPts | Ties | Leads | |
|----------------------|---------|---------|---------|---------|---------|------|-------|--|
| Christian Brothers H | 4 | 0 | 5 | 2 | 3 | 0 | 0 | |
| Brentwood Academy | 8 | 9 | 4 | 2 | 6 | 1 | 1 | |

2007 Division II State Boys' Basketball Tournament



February 28 - March 3, 2007 · Allen Arena - Lispcomb University - Nashville, TN



OFFICIAL BASKETBALL BOX SCORE -- G A M E T O T A L S St George's Independent School vs Brentwood Academy 02/28/07 07:00pm at Nashville, Tenn. (Allen Arena, Lipscomb)

| VISITORS: St George' | s Inde | ependent TOT-FG | School 3-PT | 24-5 | REF | BOUNDS | | | |
|--|------------------------------|--|---|---|---|--|--|---|--|
| No. N A M E 03 Hirschman, Blake 05 Leake, Steven 10 Deaton, Blake 12 Bobango, Allen 15 Williams, Elliot 20 Slatery, Wil 22 George, Wes 23 Folk II, Eric 24 Jessen, Grant 30 Popeck, Benjamin 32 Haas, Michael 33 Bowers, Laurence TEAM | | FG FGA 0 0 2 6 0 0 0 0 13 22 0 0 0 1 4 7 1 4 1 3 0 0 | | FT FTA 0 0 3 4 0 0 0 0 12 20 1 2 0 0 0 1 0 0 1 2 0 0 0 0 1 2 0 0 0 0 | OF 0 0 0 2 0 0 1 1 1 0 2 | | PF TP 0 0 0 7 0 0 0 0 3 40 2 1 1 0 1 8 1 2 5 3 0 0 5 6 | A TO 0 0 4 1 0 0 0 0 2 0 0 1 0 0 2 1 0 0 1 2 9 6 | BLK S MIN 0 0 0+ 0 0 29 0 0 0+ 0 0 0+ 0 2 32- 0 0 8 0 0 7 1 2 25 0 1 22 0 0 18 0 0 1 2 3 18 3 8 160 |
| TOTAL FG% 1st Half: | | .379 | | Malf: 13 | | | Game: | .480 | DEADBALL |
| 3-Pt. FG% 1st Half: F Throw % 1st Half: | | .250 .600 | | Half: 1 Half: 14 | | | Game: Game: | | REBOUNDS 3 |
| HOME TEAM: Brentwood No. N A M E 04 Elkins, Bradley 05 Stallings, Jacob 10 Reese, Julian 12 Kottas, Bill 24 Besch, Chris 30 Garrett, John 32 Brown, Brandon 42 Wright, Brian 44 McHaney, Thad 50 Murphy, Rob TEAM | g g g f f | TOT-FG FG FGA 0 0 6 13 0 0 2 2 0 2 2 7 4 7 5 10 0 0 2 3 | 3-PT FG FGA 0 0 6 13 0 0 0 0 0 1 0 1 0 2 2 4 0 0 0 0 | 0 0 0 0 0 0 1 2 2 2 0 0 5 7 3 4 0 0 1 2 12 17 | OF 0 0 1 1 2 3 2 0 1 0 10 -23 -9 | 0 0 1 1 0 0 2 3 1 2 5 7 4 7 5 7 4 4 4 5 1 1 27 37 .478 | 0 0 4 18 0 0 3 5 0 2 3 4 5 13 5 15 2 0 1 5 23 62 Game: Game: | 0 0 0 3 0 0 2 4 1 1 3 5 1 4 3 0 1 0 0 2 11 19 .477 .381 | BLK S MIN 0 0 2 0 0 28 0 0 0+ 0 0 24 0 0 13 0 0 28 1 1 22 0 0 26 1 0 7 0 1 10 2 2 160 DEADBALL REBOUNDS |
| OFFICIALS: TECHNICAL FOULS: St George's Independ Brentwood Academy ATTENDANCE: SCORE BY PERIODS: St George's Independ Brentwood Academy TSSAA Division II Bo | lent Sc lent Sc ys Sta | chool- - chool ate Tour | none none 1st 21 16 | 2nd 3 5 16 Quarte | rd 23 12 rfir | 4th O' 18 18 nals - | T1 OT2 Game #2 | TOTAI 67 62 | ? ? |
| St George's Independ | l vs Br | rentwood | a Acade | emy | | 0. | 2/28/07 | 07:00p | om |

---FIRST QUARTER PLAY BY PLAY --- PAGE 001 HOME TEAM: Brentwood Academy TIME SCORE MAR VISITORS: St George's Indepen made LAYUP by Brown, Brando 07:46 2-0 H 2 ASSIST by Wright, Brian 07:46 07:31 2-2 T 1 made JUMPER by Bowers, Laure missed 3-PNTR by Stallings, Ja 07:23

| REBOUND(OFF) by Garrett, John made 3-PNTR by Wright, Brian ASSIST by Garrett, John | 07:23 07:18 07:18 | 5-2 | Н 3 | 3 | |
|--|----------------------------------|----------------|-------------------|---|---|
| - | 06:56 06:28 | 5-5 | T 2 | | <pre>made 3-PNTR by Williams, Ell FOUL on Bowers, Laure(P1T1)</pre> |
| made F THROW by Wright, Brian made F THROW by Wright, Brian | 06:28 06:28 06:22 | 6-5 7-5 | H 2 H 2 T 3 | 2 | made Inville by Williams Ell |
| made 3-PNTR by Wright, Brian ASSIST by Brown, Brando | 06:22 06:01 06:01 | 7-7 10-7 | H 3 | | made LAYUP by Williams, Ell |
| REBOUND(DEF) by Kottas, Bill | 05:46 05:46 | | | | missed JUMPER by Williams, Ell |
| TURNOVER by Kottas, Bill | 05:39 05:39 05:39 | 10-9 | Н 3 | 1 | made JUMPER by Bowers, Laure ASSIST by Leake, Steven |
| made JUMPER by Murphy, Rob ASSIST by Garrett, John FOUL on Wright, Brian(P1T1) | 05:10 05:10 04:53 | 12-9 | Н 3 | 3 | |
| made 3-PNTR by Stallings, Ja ASSIST by Kottas, Bill | 04:53 04:53 04:43 04:43 | 12-10 15-10 | H 2 | | missd F THROW by Williams, Ell made F THROW by Williams, Ell |
| - | 04:28 04:28 04:25 | 15-12 | Н 3 | 3 | missed JUMPER by Bowers, Laure REBOUND(OFF) by Williams, Ell made JUMPER by Williams, Ell |
| TURNOVER by Murphy, Rob | 04:14 04:13 04:07 | 15-14 | Н 1 | 1 | STEAL by Bowers, Laure made JUMPER by Jessen, Grant |
| TURNOVER by Besch, Chris | 03:48 03:47 | 10 11 | | _ | STEAL by Bowers, Laure |
| FOUL on Brown, Brando (P1T2) | 03:37 03:18 | 15-16 | V I | 1 | made JUMPER by Bowers, Laure |
| missed 3-PNTR by Stallings, Ja | 03:05 02:42 | | | | REBOUND(DEF) by Williams, Ell missed 3-PNTR by Williams, Ell |
| REBOUND(DEF) by Brown, Brando FOUL on Stallings, Ja(P1T3) | 02:42 02:40 02:30 | | | | FOUL on Popeck, Benja(P1T2) |
| TURNOVER by Stallings, Ja | 02:30 02:21 02:21 | 15-18 | V 3 | 3 | made LAYUP by Popeck, Benja ASSIST by Leake, Steven |
| missed 3-PNTR by Besch, Chris REBOUND(DEF) by Brown, Brando | 02:09 02:09 02:04 02:04 | | | | REBOUND(DEF) by Popeck, Benja missed JUMPER by George, Wes |
| missed 3-PNTR by Wright, Brian | 01:56 01:56 01:49 | 15-20 | V (| | REBOUND(DEF) by Bowers, Laure made DUNK by Williams, Ell |
| TURNOVER by Garrett, John FOUL on Garrett, John(P1T4) | 01:49 01:43 01:29 | | | | ASSIST by Bowers, Laure |
| missed JUMPER by Brown, Brando | 01:29 01:29 01:13 | 15-21 | ν (| 6 | missd F THROW by Williams, Ell made F THROW by Williams, Ell |
| | 01:13 00:56 00:43 | | | | REBOUND(DEF) by Bowers, Laure TURNOVER by Bowers, Laure FOUL on Folk II, Eric(P1T3) |
| missd F THROW by Wright, Brian made F THROW by Wright, Brian | | 16-21 | Λ ; | 5 | 20sec TIMEOUT TURNOVER by Popeck, Benja |
| missed JUMPER by Garrett, John | | | | | REBOUND(DEF) by Slatery, Wil |
| SCORE: Brentwood Academy St George's Independ vs Brentw | | demy | | | |
| | TIME | SCORE | MAI | R | B Y P L A Y PAGE 001 VISITORS: St George's Indepen |
| | 07 : 52 | | | | missed 3-PNTR by Leake, Steven |

| | 07:52 07:49 | | | REBOUND(OFF) by Bowers, Laure missed LAYUP by Bowers, Laure |
|---|-------------------------|-------------------------|-------------------|--|
| REBOUND(DEF) by Garrett, John made JUMPER by Garrett, John ASSIST by Wright, Brian | 07:49 07:30 07:30 | 18-21 | V 3 | |
| made JUMPER by Wright, Brian | 07:26 07:19 | 20-21 | V 1 | TURNOVER by Leake, Steven |
| REBOUND(DEF) by Brown, Brando | 07:08 07:08 06:58 | | | missed JUMPER by Williams, Ell |
| | 06:46 06:06 | | | FOUL on Bowers, Laure(P2T4) missed JUMPER by Leake, Steven |
| BLOCKED by Brown, Brando | 06:06 06:06 06:06 | | | missed JUMPER by Popeck, Benja REBOUND(OFF) by Folk II, Eric |
| | 06:03 05:42 | 20-23 | | made JUMPER by Folk II, Eric FOUL on Popeck, Benja(P2T5) |
| made F THROW by Brown, Brando made F THROW by Brown, Brando | 05:39 05:39 05:29 | 21-23 22-23 22-25 | V 2 V 1 V 3 | made LAYUP by Williams, Ell |
| FOUL on Brown, Brando(P2T5) | 05:28 05:28 | 22-26 | v 3 | made F THROW by Williams, Ell |
| missed 3-PNTR by Garrett, John | | 22 20 | v 1 | REBOUND (DEF) by Leake, Steven |
| REBOUND(DEF) by Garrett, John | 05:04 05:04 | | | missed LAYUP by Jessen, Grant |
| TURNOVER by Stallings, Ja | 05:01 04:23 | | | FOUL on Jessen, Grant(P1T6) |
| REBOUND(DEF) by Murphy, Rob | 04:23 04:13 04:13 | | | STEAL by Williams, Ell missed JUMPER by Jessen, Grant |
| TURNOVER by Garrett, John | 04:03 04:01 | | | STEAL by Folk II, Eric |
| REBOUND(DEF) by Wright, Brian missed 3-PNTR by Wright, Brian | 03:49 03:49 03:32 | | | missed JUMPER by Leake, Steven |
| , , , , , , , , , , , , , , , , , , , | 03:32 03:22 03:22 | | | REBOUND (DEF) by Williams, Ell missed 3-PNTR by Williams, Ell REBOUND (OFF) by Jacob Cront |
| REBOUND(DEF) by Murphy, Rob | 03:22 03:20 03:20 | | | REBOUND(OFF) by Jessen, Grant missed LAYUP by Jessen, Grant |
| FOUL on Murphy, Rob (P1T6) TURNOVER by Murphy, Rob | 03:11 03:11 | | | FOUR D. 1 D. 1 (DOMZ) |
| missed JUMPER by Wright, Brian | | | | FOUL on Popeck, Benja(P3T7) |
| REBOUND (OFF) by Wright, Brian | 02:48 | 24.26 | 7.7 | BLOCKED by Folk II, Eric |
| made JUMPER by Wright, Brian made 3-PNTR by Stallings, Ja | 02:45 02:10 01:48 | 24-26 27-26 | v 2 H 1 | missed JUMPER by Folk II, Eric |
| ASSIST by Garrett, John | 01:48 01:35 | 27 20 | 11 1 | missed JUMPER by Williams, Ell |
| REBOUND(DEF) by Besch, Chris made 3-PNTR by Stallings, Ja | 01:35 01:23 | 30-26 | н 4 | · · · · · · · · · · · · · · · · · · · |
| ASSIST by Besch, Chris | 01:23 01:07 | | | missed JUMPER by Folk II, Eric |
| REBOUND(DEF) by Stallings, Ja missed 3-PNTR by Stallings, Ja REBOUND(OFF) by Besch, Chris | 01:07 01:00 01:00 | | | |
| made F THROW by Besch, Chris | | 31-26 | | FOUL on Slatery, Wil (P1T8) |
| made F THROW by Besch, Chris missed JUMPER by Wright, Brian | | 32-26 | Н 6 | DEDOUND (DEE) has called at Endo |
| REBOUND(DEF) by McHaney, Thad | 00:25 00:04 00:04 | | | REBOUND(DEF) by Folk II, Eric missed JUMPER by Williams, Ell |
| SCORE: Brentwood Academy St George's Independ vs Brentw | ood Maa | 32 | St Ge | orge's Independent School 26 02/28/07 07:00pm |
| | | | АΥ | B Y P L A Y PAGE 001 |

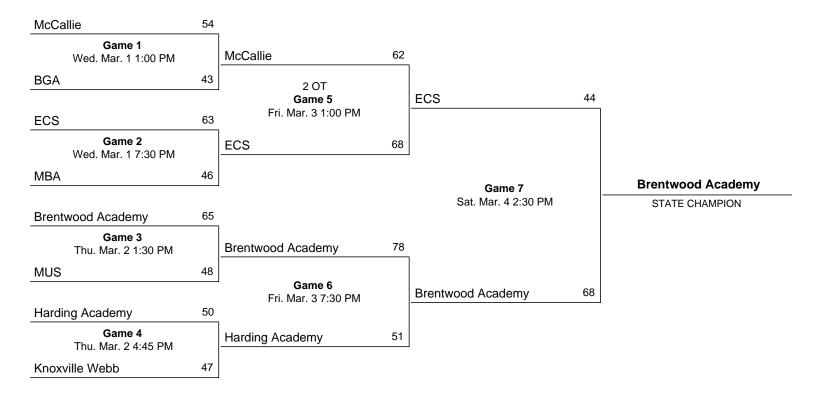
| HOME TEAM: Brentwood Academy | TIME | SCORE | MAR | VISITORS: St George's Indepen |
|---|----------------------------------|----------------|-----|---|
| made LAYUP by Brown, Brando ASSIST by Kottas, Bill | 07:51 07:51 | 34-26 | Н 8 | |
| - · · · · · · · · · · · · · · · · · · · | 07:17 07:17 07:07 | 34-28 | Н 6 | made LAYUP by Williams, Ell ASSIST by Leake, Steven |
| TURNOVER by Kottas, Bill | 07:05 | | | FOUL on Bowers, Laure (P2T1) |
| | 07:04 07:02 07:02 | | | STEAL by Jessen, Grant made DUNK by Williams, Ell ASSIST by Jessen, Grant |
| made 3-PNTR by Stallings, Ja | | 37-30 37-32 | | made LAYUP by Williams, Ell ASSIST by Leake, Steven |
| TURNOVER by Brown, Brando | 06:19 | 37_3/ | пз | made LAYUP by Leake, Steven |
| missed LAYUP by Garrett, John | 05:59 05:59 | 37-34 | пэ | BLOCKED by Bowers, Laure |
| TURNOVER by Kottas, Bill | 05:58 05:50 05:44 | 37-36 | н 1 | REBOUND(DEF) by Williams, Ell made LAYUP by Williams, Ell |
| - | 05:42 05:31 | 37-39 | V 2 | STEAL by Bowers, Laure made 3-PNTR by Williams, Ell |
| missed JUMPER by Besch, Chris REBOUND(OFF) by Murphy, Rob | 05:15 05:15 05:10 | | | FOUL on Bowers, Laure(P3T2) |
| made F THROW by Murphy, Rob missd F THROW by Murphy, Rob REBOUND(OFF) by Brown, Brando TURNOVER by Brown, Brando | 05:10 05:10 05:10 05:08 | 38-39 | V 1 | |
| TURNOVER by Brown, Brando | 04:42 04:31 | 38-41 | V 3 | made JUMPER by Bowers, Laure |
| REBOUND(DEF) by Wright, Brian TURNOVER by Garrett, John | 04:22 04:22 04:11 | | | missed 3-PNTR by Williams, Ell |
| FOUL on Wright, Brian(P2T1) | 04:10 04:08 04:08 | 38-43 | | STEAL by Williams, Ell made DUNK by Williams, Ell |
| REBOUND(DEF) by Wright, Brian | 04:08 04:08 | | | missd F THROW by Williams, Ell |
| TIMEOUT # 1 made JUMPER by Wright, Brian ASSIST by McHaney, Thad | 04:03 03:50 03:50 | 40-43 | V 3 | |
| FOUL on McHaney, Thad(P1T2) | 03:31 03:30 03:30 03:10 | 40-45 | V 5 | made LAYUP by Williams, Ell ASSIST by Jessen, Grant FOUL on Williams, Ell(P2T3) |
| missed JUMPER by Wright, Brian REBOUND(OFF) by Brown, Brando | 02:56 02:56 02:54 | | | FOUL on George, Wes (P1T4) |
| missed 3-PNTR by Stallings, Ja REBOUND(OFF) by Wright, Brian | 02:44 02:44 | | | • |
| TURNOVER by Garrett, John | 02:41 02:32 02:13 | | | FOUL on Popeck, Benja(P4T5) missed JUMPER by Bowers, Laure |
| FOUL on Brown, Brando (P3T3) | 02:13 02:08 02:08 | 10-16 | V 6 | REBOUND(OFF) by Popeck, Benja made F THROW by Popeck, Benja |
| REBOUND(DEF) by Murphy, Rob | 02:08 02:08 | | | missd F THROW by Popeck, Benja |
| made LAYUP by Murphy, Rob | 01:55 01:43 01:43 | 42-46 42-48 | | made JUMPER by Leake, Steven ASSIST by Williams, Ell |
| missed JUMPER by Garrett, John | 01:28 | | | BLOCKED by Bowers, Laure |
| REBOUND(OFF) by Garrett, John made JUMPER by Garrett, John FOUL on Wright, Brian(P3T4) | 01:26 01:24 00:05 | 44-48 | V 4 | |
| J , \ \ \ | 00:05 | 44-49 | V 5 | made F THROW by Williams, Ell |

| REBOUND(DEF) by Wright, Brian TURNOVER by Stallings, Ja | 00:05 00:05 00:01 00:00 | | | missd F THROW by Williams, Ell TURNOVER by Jessen, Grant |
|---|----------------------------------|-------------------------|------------|---|
| STEAL by Murphy, Rob | 00:00 | | | |
| St George's Independ vs Brentwo F O U R T H Q U A HOME TEAM: Brentwood Academy | R T E TIME | ndemy R P L SCORE | A Y MAR | B Y P L A Y PAGE 001 VISITORS: St George's Indepen |
| | 07:36 | | | FOUL on Bowers, Laure(P4T6) |
| FOUL on Brown, Brando(P4T5) TURNOVER by Brown, Brando | 07:36 07:26 07:26 | | | TURNOVER by Bowers, Laure |
| REBOUND(DEF) by Garrett, John FOUL on Garrett, John(P2T6) TURNOVER by Garrett, John | 07:14 07:14 07:03 07:03 | | | missed JUMPER by Folk II, Eric |
| FOUL on Garrett, John(P3T7) | 06:47 06:47 06:44 | | | missed LAYUP by Williams, Ell REBOUND(OFF) by Williams, Ell |
| REBOUND(DEF) by Garrett, John | 06:44 06:44 06:32 | | | missd F THROW by Williams, Ell |
| missed JUMPER by Murphy, Rob FOUL on Wright, Brian(P4T8) | 06:32 06:30 | | | REBOUND(DEF) by Williams, Ell |
| | 06:30 06:30 | 44-50 44-51 | V 6 V 7 | made F THROW by Williams, Ell made F THROW by Williams, Ell |
| TURNOVER by Kottas, Bill | 06:22 06:20 06:19 | 44-53 | V 9 | STEAL by Folk II, Eric made LAYUP by Folk II, Eric |
| TIMEOUT # 1 made LAYUP by Brown, Brando | 06:08 05:48 05:48 | 46-53 | | - |
| ASSIST by Wright, Brian | 05:00 | | | missed LAYUP by Leake, Steven |
| REBOUND(DEF) by Kottas, Bill made JUMPER by Kottas, Bill | 05:00 04:54 04:45 | 48-53 | V 5 | TIMEOUT # 1 |
| FOUL on Kottas, Bill (P1T9) | 04:12 04:12 | | | made LAYUP by Williams, Ell |
| made 3-PNTR by Stallings, Ja | 04:12 04:00 03:49 | 48-56 51-56 | | made F THROW by Williams, Ell missed LAYUP by Williams, Ell |
| | 03:49 03:45 | | | REBOUND (OFF) by Bowers, Laure missed JUMPER by Bowers, Laure |
| REBOUND(DEF) by Wright, Brian missed JUMPER by Garrett, John | 03:45 03:34 03:34 | | | REBOUND(DEF) by Williams, Ell |
| FOUL on Wright, Brian(P5T10) | 03:32 03:32 03:32 | | | made F THROW by Williams, Ell made F THROW by Williams, Ell |
| missd F THROW by Brown, Brando | 03:23 | 31 30 | v , | FOUL on Bowers, Laure (P5T7) |
| <u>-</u> | 03:23 03:07 | | | REBOUND(DEF) by Folk II, Eric missed JUMPER by Popeck, Benja |
| BLOCKED by McHaney, Thad REBOUND(DEF) by McHaney, Thad made JUMPER by Brown, Brando | 03:07 03:02 02:41 | 53-58 | V 5 | |
| - | 02:29 02:29 | | | made LAYUP by Folk II, Eric ASSIST by Williams, Ell |
| FOUL on Kottas, Bill (P2T11) REBOUND(DEF) by McHaney, Thad | 02:29 02:29 02:29 | | | missd F THROW by Folk II, Eric |
| missed 3-PNTR by Brown, Brando | 02:16 02:16 | | | REBOUND(DEF) by Williams, Ell |
| FOUL on Stallings, Ja(P2T12) | 02:06 02:06 | | | TIMEOUT # 2 |
| | 02:06 02:06 | 53-61 | V 8 | made F THROW by Williams, Ell missd F THROW by Williams, Ell |

| REBOUND(DEF) by Brown, Brando | 02:06 01:58 | | | | FOUL on Popeck, Benja(P5T8) |
|---|----------------|----------------|--------|----|--|
| made F THROW by Kottas, Bill missd F THROW by Kottas, Bill | 01:58 01:58 | 54-61 | V | 7 | room on ropeon, benja (roro, |
| - | 01:58 01:49 | | | | REBOUND(DEF) by Folk II, Eric 20sec TIMEOUT |
| FOUL on McHaney, Thad(P2T13) | 01:25 01:25 | 54-62 | V | 8 | made F THROW by Williams, Ell |
| TIMEOUT # 2 | 01:25 01:25 | | | | missd F THROW by Williams, Ell |
| REBOUND(DEF) by Murphy, Rob | 01:25 01:16 | | | | FOUL on Slatery, Wil (P2T9) |
| made F THROW by Brown, Brando made F THROW by Brown, Brando | 01:16 01:16 | 55-62 56-62 | V V | | 1001 011 014001, 1111 (1111) |
| STEAL by Brown, Brando | 01:06 01:06 | 30 02 | V | O | TURNOVER by Slatery, Wil |
| missed 3-PNTR by Stallings, Ja | 01:00 | | | | |
| REBOUND(OFF) by Kottas, Bill missed 3-PNTR by Stallings, Ja | | | | | |
| REBOUND(OFF) by Brown, Brando | 00:53 00:53 | | | | FOUL on Williams, Ell(P3T10) |
| made F THROW by Brown, Brando missd F THROW by Brown, Brando | | 57-62 | V | 5 | |
| FOUL on Stallings, Ja(P3T14) | 00:53 00:50 | | | | REBOUND(DEF) by Williams, Ell |
| | 00:50 00:50 | 57-63 | V | 6 | made F THROW by Williams, Ell missd F THROW by Williams, Ell |
| REBOUND (DEF) by McHaney, Thad missed 3-PNTR by Brown, Brando | 00:50 00:41 | | | | |
| FOUL on Kottas, Bill (P3T15) | 00:41 00:22 | | | | REBOUND(DEF) by Slatery, Wil |
| | 00:22 00:22 | 57-64 | V | 7 | made F THROW by Leake, Steven missd F THROW by Leake, Steven |
| REBOUND (DEF) by Garrett, John missed 3-PNTR by Stallings, Ja | 00:22 | | | | , |
| FOUL on Brown, Brando (P5T16) | 00:12 00:09 | | | | REBOUND(DEF) by Slatery, Wil |
| room on Brown, Brando (1911) | 00:09 | 57-65 | V | Ω | missd F THROW by Slatery, Wil made F THROW by Slatery, Wil |
| made LAYUP by Kottas, Bill 20sec TIMEOUT | 00:06 00:05 | 59-65 | V | | made r minow by Stately, wil |
| FOUL on Stallings, Ja(P4T17) | 00:04 | E0 ((| 7.7 | 7 | made E EUDON by Leeke Chares |
| made 2 DAMED has Challings To | 00:04 | 59-67 | V | 8 | made F THROW by Leake, Steven made F THROW by Leake, Steven |
| made 3-PNTR by Stallings, Ja | 00:00 | 62-67 | | | |
| SCORE: Brentwood Academy | | 62 | St | Ge | orge's Independent School 67 |



March 1 - March 4, 2006 · Allen Arena - Lispcomb University - Nashville, TN



OFFICIAL BASKETBALL BOX SCORE -- G A M E T O T A L S Brentwood Academy vs Memphis University School 03/02/06 1:30 p.m. at Allen Arena, Lipscomb University

| VISITORS: Brentwood | Acade | | 3_DM | | | OUNDS | | | |
|---|--|---|---|--|--|--|--|--|---|
| No. N A M E 04 Bone, Joshua | * | TOT-FG FG FGA 4 11 | FG FGA | FT FTA 1 2 | | OUNDS DE TOT 0 0 | PF TP 2 11 | A TO 2 1 | BLK S MIN 0 1 20 |
| 05 Beasley, Michael 11 Alred, Stephen | | 1 2 0 0 | 0 1 0 0 | 0 0 | 2 | | 0 4 0 0 | 2 1 0 1 | 0 0 3 |
| 12 Kottas, Bill 14 Kelly, Michael 20 Wallace, Trent | * | 1 2 0 3 0 1 | 0 1 0 1 0 0 | 1 2 0 0 0 0 | 0 0 1 | 3 3 0 0 0 1 | 0 3 0 0 1 0 | 6 0 0 0 0 0 | 0 5 21 0 0 1 0 0 3 |
| 22 Stallings, Jacob 24 Besch, Chris | | 2 3 0 | 1 2 0 0 | 0 0 0 0 | 1 | 1 2 0 0 | 1 5 0 0 | 1 1 0 0 | 0 0 8 0 0 4 |
| 30 Garrett, John 32 Brown, Brandon | * * | 2 2 | 0 1 0 0 0 0 | 2 4 2 2 2 5 | 1 2 0 | 0 1 2 4 4 4 | 1 6 3 6 0 24 | 1 1 0 1 1 0 | 0 1 21 0 0 16 4 0 19 |
| 34 Wright, Brandan 42 Wright, Brian 44 McHaney, Thad | | 1 3 0 0 | 0 0 | 2 2 2 2 7 | 1 3 | 4 5 1 4 | 1 4 0 2 | 1 0 0 2 | 2 1 20 0 0 5 |
| 50 Murphy, Rob 54 Taylor, Chad | | 0 1 0 0 | 0 0 0 0 | 0 0 0 0 | 0 | 1 1 1 1 | 1 0 3 0 | 0 1 0 0 | 0 0 3 0 0 2 |
| TEAM | | 24 47 | 3 12 | 14 26 | 1 12 | 2 3 21 33 | 13 65 | 14 9 | 6 8 160 |
| TOTAL FG% 1st Half: 3-Pt. FG% 1st Half: F Throw % 1st Half: | 1- 7 | .143 | 2nd H | alf: 15 alf: 2 | - 5 | .400 | Game: Game: | .250 | DEADBALL REBOUNDS 6 |
| r infow a ist mail: | 0-12 | .500 | 2110 H | alf: 8 | -14 | .571 | Game: | .538 | |
| HOME TEAM: Memphis | Univer | TOT-FG | 3-PT | | | OUNDS | | | |
| No. N A M E 05 May, Philip 10 Amagliani, Louis | | FG FGA 2 5 0 0 | | FT FTA 2 2 0 0 | | 0 0 | PF TP 1 6 2 0 | 2 1 | BLK S MIN 0 0 22 1 0 15 |
| 11 Cole, Elliott 15 Gray, Kevin | * | 7 16 1 2 | 5 11 0 0 | 1 1 0 0 | 0 | 0 0 0 0 | 3 20 1 2 | 3 1 0 4 | 0 2 28 0 0 5 |
| 22 Martin, Jay 25 Hall, Ferrakohn 30 Mirza, Naveed | * | J , | 1 5 | 0 0 | 1 | 3 4 2 2 | 2 7 2 2 | 1 3 | 0 0 26 |
| | | 1 3 | 0 0 | 0 0 | 0 | | | 1 1 | 0 0 20 |
| 40 Zanca, Peter 44 Williams, McCaul | ey | 0 0 4 6 0 4 | 0 0 0 0 0 0 | 0 0 0 0 1 2 0 0 | 0 0 3 3 | 0 0 5 8 1 4 | 0 0 5 9 1 0 | 0 0 0 1 2 0 | 0 0 0+ 0 0 14 0 0 13 |
| 44 Williams, McCaul 50 Stokes, John TEAM | ey * | 0 0 4 6 0 4 1 6 | 0 0 0 0 0 0 0 0 | 0 0 1 2 0 0 0 1 | 0 3 3 1 3 | 0 0 5 8 1 4 3 4 0 3 | 0 0 5 9 1 0 4 2 | 0 0 0 1 2 0 1 3 1 | 0 0 0+ 0 0 14 0 0 13 0 2 17 |
| 44 Williams, McCaul 50 Stokes, John TEAM | ey * ••••• | 0 0 4 6 0 4 1 6 | 0 0 0 0 0 0 0 0 0 0 | 0 0 1 2 0 0 0 1 4 6 | 0 3 3 1 3 11 | 0 0 5 8 1 4 3 4 0 3 16 27 | 0 0 5 9 1 0 4 2 21 48 | 0 0 0 1 2 0 1 3 1 11 16 | 0 0 0+ 0 0 14 0 0 13 0 2 17 1 4 160 |
| 44 Williams, McCaul 50 Stokes, John TEAM | ey * 8-24 4-9 | 0 0 4 6 0 4 1 6 19 49 | 0 0 0 0 0 0 0 0 6 17 2nd H 2nd H | 0 0 1 2 0 0 0 1 4 6 alf: 11 alf: 2 | 0 3 3 1 3 11 -25 - 8 | 0 0 5 8 1 4 3 4 0 3 16 27 .440 .250 | 0 0 5 9 1 0 4 2 21 48 Game: Game: | 0 0 0 1 2 0 1 3 1 11 16 .388 .353 | 0 0 0+ 0 0 14 0 0 13 0 2 17 1 4 160 DEADBALL |
| 44 Williams, McCaul 50 Stokes, John TEAM | 8-24 4-9 0-0 | 0 0 4 6 0 4 1 6 19 49 .333 .444 .000 | 0 0 0 0 0 0 0 0 6 17 2nd H 2nd H 2nd H | 0 0 1 2 0 0 0 1 4 6 alf: 11 alf: 2 alf: 4 | 0 3 3 1 3 11 -25 - 8 - 6 | 0 0 5 8 1 4 3 4 0 3 16 27 .440 .250 .667 | 0 0 5 9 1 0 4 2 21 48 Game: Game: Game: | 0 0 0 1 2 0 1 3 1 11 16 .388 .353 .667 | 0 0 0+ 0 0 14 0 0 13 0 2 17 1 4 160 DEADBALL REBOUNDS 0, 1 |
| 44 Williams, McCaul 50 Stokes, John TEAM | ey ************************************ | 0 0 4 6 0 4 1 6 19 49 .333 .444 .000 | 0 0 0 0 0 0 0 0 6 17 2nd H 2nd H | 0 0 1 2 0 0 0 1 4 6 alf: 11 alf: 2 alf: 4 | 0 3 3 1 3 11 -25 - 8 - 6 | 0 0 5 8 1 4 3 4 0 3 16 27 .440 .250 .667 | 0 0 5 9 1 0 4 2 21 48 Game: Game: Game: | 0 0 0 1 2 0 1 3 1 11 16 .388 .353 .667 | 0 0 0+ 0 0 14 0 0 13 0 2 17 1 4 160 DEADBALL REBOUNDS 0, 1 |
| 44 Williams, McCaul 50 Stokes, John TEAM | ey ************************************ | 0 0 4 6 0 4 1 6 19 49 .333 .444 .000 | 0 0 0 0 0 0 0 0 0 0 6 17 2nd H 2nd H 2nd H | 0 0 1 2 0 0 0 1 4 6 alf: 11 alf: 2 alf: 4 | 0 3 3 1 3 11 -25 - 8 - 6 | 0 0 5 8 1 4 3 4 0 3 16 27 .440 .250 .667 | 0 0 5 9 1 0 4 2 21 48 Game: Game: Game: | 0 0 0 1 2 0 1 3 1 11 16 .388 .353 .667 | 0 0 0+ 0 0 14 0 0 13 0 2 17 1 4 160 DEADBALL REBOUNDS 0, 1 |
| 44 Williams, McCaul 50 Stokes, John TEAM | 8-24 4-9 0-0 School | 0 0 4 6 0 4 1 6 19 49 .333 .444 .000 | 0 0 0 0 0 0 0 0 0 0 6 17 2nd H 2nd H 2nd H 2nd H | 0 0 1 2 0 0 0 1 4 6 alf: 11 alf: 2 alf: 4 | 0 3 3 11 -25 - 8 - 6 | 0 0 5 8 1 4 3 4 0 3 16 27 .440 .250 .667 | 0 0 5 9 1 0 4 2 21 48 Game: Game: Game: T1 OT2 | 0 0 0 1 2 0 1 3 1 11 16 .388 .353 .667 | 0 0 0+ 0 0 14 0 0 13 0 2 17 1 4 160 DEADBALL REBOUNDS 0, 1 |

Brentwood Academy vs Memphis University S 03/02/06 1:30 p.m. --- FIRST QUARTER PLAY BY PLAY--- PAGE 001

| HOME TEAM: Memphis University | TIME | SCORE | MAR | VISITORS: Brentwood Academy |
|---|----------------------------------|------------|------------|--|
| made 3-PNTR by Martin, Jay ASSIST by May, Philip FOUL on Hall, Ferrako(P1T1) | 07:48 07:48 07:31 | 3-0 | Н 3 | |
| | 07:31 07:31 07:31 | 3-2 | н 1 | made DUNK by Wright, Brand ASSIST by Kottas, Bill missd F THROW by Wright, Brand |
| TEAM TURNOVER FOUL on Hall, Ferrako(P2T2) | 07:27 07:20 06:56 | | | missed JUMPER by Bone, Joshua |
| REBOUND(DEF) by Martin, Jay missed JUMPER by Stokes, John | 06:56 06:44 06:17 | 3-4 | 77 1 | made HIMDED by Majabt Drond |
| TURNOVER by Martin, Jay | 06:17 06:02 06:00 | 3-4 | V I | made JUMPER by Wright, Brand STEAL by Kottas, Bill |
| FOUL on Cole, Elliott(P1T3) | 05:58 05:58 | 3-5 | V 2 | made F THROW by Bone, Joshua |
| TIMEOUT # 1 | 05:58 05:58 | | | missd F THROW by Bone, Joshua |
| FOUL on Stokes, John (P1T4) | 05:58 05:39 05:33 | | | REBOUND(OFF) by Brown, Brando missed JUMPER by Wright, Brand |
| REBOUND(DEF) by Zanca, Peter made 3-PNTR by Cole, Elliott | 05:33 05:10 | 6-5 | н 1 | missed Jompek by Wilght, Brand |
| ASSIST by May, Philip | 05:10 05:10 | 6-7 | | made LAYUP by Wright, Brand |
| FOUL on Stokes, John (P2T5) | 05:03 05:03 | O 1 | v 1 | ASSIST by Kottas, Bill |
| REBOUND(DEF) by Zanca, Peter | 05:03 05:03 | | | missd F THROW by Wright, Brand |
| missed 3-PNTR by Martin, Jay | 04:54 04:54 04:38 04:38 | | | REBOUND (DEF) by Brown, Brando missed 3-PNTR by Bone, Joshua REBOUND (OFF) by Beasley, Mich |
| missed JUMPER by May, Philip REBOUND(OFF) by Williams, McC missed JUMPER by Williams, McC | 04:18 04:18 | | | TURNOVER by Garrett, John BLOCKED by Wright, Brian |
| REBOUND(OFF) by Williams, McC made JUMPER by May, Philip | 04:09 04:05 03:34 | 8-7 8-9 | H 1 V 1 | made JUMPER by Beasley, Mich |
| missed LAYUP by May, Philip REBOUND(OFF) by Williams, McC missed JUMPER by Williams, McC | 03:24 03:24 03:20 | 0 9 | V I | |
| | 03:20 02:58 02:58 | 8-12 | V 4 | REBOUND(DEF) by Brown, Brando made 3-PNTR by Bone, Joshua ASSIST by Beasley, Mich |
| made JUMPER by Zanca, Peter ASSIST by Cole, Elliott | 02:41 02:41 | 10-12 | V 2 | |
| made 3-PNTR by Cole, Elliott ASSIST by Williams, McC TIMEOUT # 2 | 02:41 02:41 02:41 02:35 | 13-12 | н 1 | FOUL on Brown, Brando(P1T1) |
| REBOUND(DEF) by Amagliani, Lo | 02:23 02:23 | | | missed JUMPER by Wright, Brand |
| made JUMPER by Gray, Kevin | 02:21 01:40 | 15-12 | н 3 | FOUL on Wright, Brian(P1T2) |
| FOUL on Williams, McC(P1T6) | 01:21 01:21 01:17 | | | missed JUMPER by Wright, Brian REBOUND(OFF) by Garrett, John |
| real on writtener, need (rrie) | 01:17 01:17 01:10 | 15-13 | н 2 | missd F THROW by Garrett, John made F THROW by Garrett, John FOUL on Bone, Joshua (P1T3) |
| made JUMPER by Martin, Jay | 00:57 00:29 | 17-13 | H 4 | missed 3-PNTR by Bone, Joshua |
| REBOUND(DEF) by Williams, McC TURNOVER by Gray, Kevin | 00:29 00:11 00:10 | | | STEAL by Kottas, Bill |

| FOUL on Gray, Kevin (P1T7) missed JUMPER by Gray, Kevin | 00:08 00:08 00:08 00:00 | 17-14 | Н 3 | missd F THROW by Kottas, Bill made F THROW by Kottas, Bill REBOUND(DEF) by Wright, Brand |
|---|----------------------------------|-------|-------|--|
| SCORE: Memphis University Scho | ol | 17 | Brent | wood Academy 14 |
| Brentwood Academy vs Memphis USECONDQUA HOME TEAM: Memphis University | RTE | R PI | A Y | BY PLAY PAGE 001 |
| HIDNOVED by Monting Ton | 07:42 07:42 07:17 | 17-16 | Н 1 | made LAYUP by Wright, Brand ASSIST by Garrett, John |
| TURNOVER by Martin, Jay | 07:17 | | | missed JUMPER by Wright, Brand |
| REBOUND (DEF) by Stokes, John | 07:17 07:15 | | | FOUL on Bone, Joshua (P2T4) |
| TURNOVER by Stokes, John | 06:55 06:51 | | | TURNOVER by Bone, Joshua |
| missed JUMPER by Cole, Elliott | 06:40 | | | BLOCKED by Wright, Brand |
| TURNOVER by Martin, Jay | 06:28 06:08 | 00.16 | 4 | FOUL on Brown, Brando (P2T5) |
| made 3-PNTR by Cole, Elliott ASSIST by Stokes, John | 05:32 05:32 | 20-16 | | |
| FOUL on May, Philip (P1T8) | 05:13 05:13 | 20-18 | H 2 | made JUMPER by Wright, Brand |
| REBOUND(DEF) by Hall, Ferrako | | | | missd F THROW by Wright, Brand |
| missed JUMPER by Hall, Ferrako | 05:02 | | | REBOUND(DEF) by Wright, Brand |
| REBOUND(DEF) by Martin, Jay | 04:50 04:50 | | | missed 3-PNTR by Garrett, John |
| missed 3-PNTR by Cole, Elliott | 04:39 04:37 | | | FOUL on Stallings, Ja(P1T6) |
| | 04:37 04:17 04:17 | 20-20 | | REBOUND(DEF) by Wright, Brian made LAYUP by Brown, Brando ASSIST by Stallings, Ja |
| missed LAYUP by Stokes, John | 03:52 03:52 03:28 | | | REBOUND(DEF) by Wright, Brian missed 3-PNTR by Stallings, Ja |
| REBOUND(DEF) by Hall, Ferrako missed 3-PNTR by Cole, Elliott | 03:14 02:44 | | | REBOUND(DEF) by Stallings, Ja TURNOVER by Stallings, Ja |
| STEAL by Stokes, John missed JUMPER by Stokes, John | 02:42 02:40 02:40 | | | REBOUND(DEF) by Beasley, Mich |
| FOUL on Cole, Elliott(P2T9) TIMEOUT # 1 | 02:40 02:32 02:32 | | | REBOUND(DEF) by beastey, MICH |
| missed JUMPER by Williams, McC | 02:32 02:32 | | | made F THROW by Beasley, Mich made F THROW by Beasley, Mich |
| REBOUND(DEF) by Zanca, Peter | 01:50 01:26 01:26 | | | REBOUND(DEF) by Kottas, Bill missed 3-PNTR by Bone, Joshua |
| missed 3-PNTR by Martin, Jay | 01:03 01:03 00:57 00:57 | 20-24 | V 4 | REBOUND(DEF) by Wright, Brian made LAYUP by Wright, Brand ASSIST by Kottas, Bill |
| FOUL on Zanca, Peter (P1T10) | 00:57 00:57 | 20-25 | V 5 | made F THROW by Wright, Brand |
| missed 3-PNTR by Cole, Elliott | | _0 _0 | . 0 | REBOUND (DEF) by Wright, Brand |
| | 00:02 | | | missed 3-PNTR by Kottas, Bill REBOUND(OFF) by Wright, Brian |
| SCORE: Memphis University Scho | ol | 20 | Brent | wood Academy 25 |

| Brentwood Academy vs Memphis U | niversi R T E R | ty S | ΑΥ | 03/02/06 1:30 p.m. B Y P L A Y PAGE 001 |
|--|-------------------------|-------|------------|--|
| HOME TEAM: Memphis University | | | | |
| missed JUMPER by Hall, Ferrako | 07:50 07:50 | | | BLOCKED by Wright, Brand |
| REBOUND(OFF) by Stokes, John missed JUMPER by Stokes, John | 07:46 07:43 | | | |
| TURNOVER by May, Philip | 07:43 07:40 07:39 | | | BLOCKED by Wright, Brian STEAL by Kottas, Bill |
| TURNOVER by Cole, Elliott | 07:39 07:37 07:28 | 20-27 | V 7 | made LAYUP by Kottas, Bill |
| FOUL on Cole, Elliott(P3T1) | 07:27 07:27 | | | STEAL by Kottas, Bill |
| TURNOVER by Stokes, John | 07:15 07:06 | 20-29 | V 9 | made JUMPER by Wright, Brand |
| TURNOVER by Stokes, John | 07:05 07:03 06:56 | 20-31 | V11 | STEAL by Wright, Brian made LAYUP by Bone, Joshua |
| - | 06:32 06:32 | 20-34 | V14 | made 3-PNTR by Bone, Joshua ASSIST by Kottas, Bill |
| 20sec TIMEOUT | 06:28 06:08 | | | FOUL on Garrett, John(P1T1) |
| TURNOVER by Gray, Kevin | 05:53 05:48 05:48 | 20-36 | V16 | made LAYUP by Bone, Joshua ASSIST by Kottas, Bill |
| TURNOVER by Gray, Kevin FOUL on Stokes, John (P3T2) | 05:39 05:22 | | | ASSIST Dy NOCCAS, BIII |
| | 05:22 05:22 | | V17 V18 | made F THROW by Wright, Brian made F THROW by Wright, Brian |
| missed JUMPER by Cole, Elliott | 04:51 04:51 04:49 | | | BLOCKED by Wright, Brand REBOUND(DEF) by Wright, Brand |
| | 04:44 04:44 | 20-40 | V20 | |
| missed LAYUP by Cole, Elliott | 04:22 | | | BLOCKED by Wright, Brand |
| REBOUND(OFF) by Zanca, Peter made LAYUP by Zanca, Peter | 04:19 04:16 03:57 | | | made JUMPER by Wright, Brand |
| TURNOVER by Zanca, Peter | 03:45 03:43 | | | STEAL by Bone, Joshua |
| EOUI on Montin Tou (D102) | 03:41 03:41 03:41 | 22-44 | V22 | made LAYUP by Garrett, John ASSIST by Bone, Joshua |
| FOUL on Martin, Jay (P1T3) made JUMPER by Hall, Ferrako | 03:41 03:41 03:21 | | V23 V21 | made F THROW by Garrett, John |
| REBOUND(DEF) by Zanca, Peter | 03:07 03:07 | | | missed 3-PNTR by Bone, Joshua |
| missed 3-PNTR by Martin, Jay | 02:59 02:59 02:52 | | | REBOUND(DEF) by Beasley, Mich missed LAYUP by Bone, Joshua |
| | 02:52 02:52 02:28 | | | REBOUND(OFF) by Beasley, Mich missed 3-PNTR by Beasley, Mich |
| REBOUND(DEF) by Amagliani, Lo TURNOVER by Hall, Ferrako | 02:28 02:19 | | | |
| missed LAYUP by Zanca, Peter | 02:16 02:13 02:03 | 24-47 | V23 | STEAL by Kottas, Bill made LAYUP by Brown, Brando |
| - - | 02:03 01:56 | | | REBOUND(DEF) by Wright, Brian TURNOVER by Beasley, Mich |
| 1 1/ 1 | 01:44 01:44 01:36 | | | REBOUND(DEF) by Kottas, Bill missed LAYUP by Garrett, John |
| BLOCKED by Amagliani, Lo | 01:36 01:33 | | | REBOUND(OFF) by Stallings, Ja |

| made JUMPER by Zanca, Peter | 01:30 01:10 | | V25 V23 | made JUMPER by Stallings, Ja |
|--|----------------------------------|-------|------------|---|
| ASSIST by Amagliani, Lo | 01:10 00:48 00:48 | 26-51 | V25 | made JUMPER by Wright, Brand ASSIST by Kottas, Bill |
| made JUMPER by May, Philip | 00:23 00:03 | 28-51 | V23 | TURNOVER by Brown, Brando |
| SCORE: Memphis University Scho | ol | 28 | Brent | wood Academy 51 |
| Brentwood Academy vs Memphis UFOURTHQUA HOME TEAM: Memphis University | R T E | R P I | а А Ү | BY PLAY PAGE 001 |
| | | | | |
| TURNOVER by Amagliani, Lo | 07:42 07:14 07:13 | | V25 | made JUMPER by Wright, Brand STEAL by Garrett, John |
| | 07:09 07:09 | 28-55 | V27 | made JUMPER by Garrett, John ASSIST by Wright, Brian |
| FOUL on Amagliani, Lo(P1T4) REBOUND(DEF) by Martin, Jay | 07:04 07:04 07:04 | | | missd F THROW by Garrett, John |
| made 3-PNTR by Cole, Elliott ASSIST by Williams, McC | 06:46 06:46 | 31-55 | V24 | |
| | 06:40 06:33 06:33 | 31-57 | V26 | 20sec TIMEOUT made DUNK by Wright, Brand ASSIST by Bone, Joshua |
| FOUL on Zanca, Peter (P2T5) | 06:33 06:33 | 31-58 | V27 | made F THROW by Wright, Brand |
| FOUL on Martin, Jay (P2T6) | 06:23 06:04 06:04 | | | missed LAYUP by Bone, Joshua REBOUND(OFF) by Brown, Brando |
| FOUL on Zanca, Peter (P3T7) | 06:00 06:00 | | | made F THROW by Brown, Brando |
| missed 3-PNTR by Cole, Elliott | 06:00 05:58 05:58 | 31-60 | V29 | made F THROW by Brown, Brando REBOUND(DEF) by Kottas, Bill |
| REBOUND(DEF) by Zanca, Peter | 05:36 05:44 05:44 | | | missed JUMPER by Wright, Brian |
| made LAYUP by Stokes, John ASSIST by Cole, Elliott | 05:34 05:34 | 33-60 | V27 | |
| MIDNOVED by Cray Ports | 05:28 05:18 05:12 | | | missed JUMPER by Garrett, John FOUL on Brown, Brando(P3T2) |
| TURNOVER by Gray, Kevin | 04:57 04:57 | 33-63 | V30 | made 3-PNTR by Stallings, Ja ASSIST by Beasley, Mich |
| missed 3-PNTR by Cole, Elliott REBOUND(OFF) by Zanca, Peter missed 3-PNTR by Cole, Elliott | 04:35 | | | |
| missed JUMPER by Zanca, Peter | 04:22 04:15 | | | TIMEOUT # 1 |
| FOUL on Stokes, John (P4T8) | 04:15 03:47 | | | REBOUND (DEF) by Taylor, Chad |
| REBOUND(DEF) by Stokes, John | 03:47 03:47 03:47 | | | missd F THROW by McHaney, Thad missd F THROW by McHaney, Thad |
| made F THROW by May, Philip | 03:41 03:41 | 34-63 | V29 | FOUL on Taylor, Chad (P1T3) |
| made F THROW by May, Philip | 03:41 03:30 | 35-63 | V28 | TURNOVER by Alred, Stephe |
| STEAL by Cole, Elliott made LAYUP by Cole, Elliott | 03:29 03:27 03:17 | 37-63 | V26 | FOUL on Murphy, Rob (P1T4) |
| missed JUMPER by Stokes, John REBOUND(OFF) by Zanca, Peter | 03:17 03:01 03:01 | | | TURNOVER by Murphy, Rob |
| made F THROW by Zanca, Peter missd F THROW by Zanca, Peter REBOUND(OFF) by Martin, Jay | 02:57 02:57 02:57 02:57 | 38-63 | V25 | FOUL on Taylor, Chad (P2T5) |

| missed 3-PNTR by Martin, Jay made LAYUP by Cole, Elliott ASSIST by Martin, Jay | 02:50 02:44 02:44 | 40-63 | V23 | |
|---|-------------------------|----------------|------------|---|
| | 02:39 | 41 60 | T.7.0.0 | FOUL on Wallace, Tren(P1T6) |
| made F THROW by Cole, Elliott | 02:39 02:39 02:36 | 41-63 | V22 | missed JUMPER by Kelly, Michae missed 3-PNTR by Kelly, Michae |
| REBOUND(DEF) by Stokes, John | 02:36 02:29 | | | FOUL on Taylor, Chad (P3T7) |
| missd F THROW by Stokes, John | 02:29 | | | root on laylor, chad (rsi/) |
| - - | 02:17 01:59 | | | REBOUND(DEF) by Murphy, Rob TURNOVER by McHaney, Thad |
| STEAL by Cole, Elliott made LAYUP by Zanca, Peter | 01:58 01:56 | 43-63 | V20 | |
| ASSIST by Cole, Elliott | 01:56 | | | |
| | 01:43 01:43 | | | missed JUMPER by Kelly, Michae REBOUND(OFF) by McHaney, Thad |
| | 01:43 | | | TURNOVER by McHaney, Thad |
| STEAL by Stokes, John | 01:38 | | 10 | |
| made LAYUP by Martin, Jay FOUL on Zanca, Peter (P4T9) | 01:18 01:03 | 45-63 | V18 | |
| roof on Landa, root (1113) | 01:03 | | | missd F THROW by McHaney, Thad |
| DOUT TO FEET OF THE ABOUT THE PROPERTY OF THE | 01:03 | | | REBOUND(OFF) by Wallace, Tren |
| FOUL on Zanca, Peter (P5T10) | 01:01 00:53 | | | missd F THROW by McHaney, Thad |
| | 00:53 | 45-64 | V19 | made F THROW by McHaney, Thad |
| missed JUMPER by Williams, McC | 00:42 00:42 | | | DEDOLIND (DEE) by Mallaner Bhad |
| | 00:42 | | | REBOUND(DEF) by McHaney, Thad missed JUMPER by Murphy, Rob |
| | 00:33 | | | REBOUND(OFF) by McHaney, Thad |
| | 00:29 00:29 | | | missed JUMPER by Wallace, Tren REBOUND(OFF) by McHaney, Thad |
| FOUL on Amagliani, Lo(P2T11) | 00:25 | | | REBOOND (OFF) by Fichalley, Inac |
| | 00:26 | 45.65 | | missd F THROW by McHaney, Thad |
| made 3-PNTR by Cole, Elliott | 00:26 00:16 | 45-65 48-65 | V20 V17 | made F THROW by McHaney, Thad |
| ASSIST by Hall, Ferrako | 00:16 | 10 00 | V <u> </u> | |
| SCORE: Memphis University Scho | ol | 48 | Brent | wood Academy 65 |

OFFICIAL BASKETBALL BOX SCORE -- G A M E T O T A L S Harding Academy vs Brentwood Academy 03/03/06 8:05 PM at Allen Arena, Lipscomb University

| 03/03/06 8:05 PM at Al | llen Arena, | Lipscomb University |
|---|--|---|
| No. N A M E 02 Street, Jacob 03 Alexander, Tacuma 04 Price, Mariun 11 Browning, Tyler 14 Clemens, Trey 20 Adeleye, Seun 21 Brown, Marlon 23 Williams, Jeremy 25 Parrish, Nathan 40 Hickman, Tyler 42 McMillon, Aaron TEAM | TOT-FG FG FGA 1 4 * 4 14 * 10 25 * 1 3 0 0 0 0 * 3 6 0 1 1 4 * 1 4 0 3 | FG FGA FT FTA OF DE TOT PF TP A TO BLK S MIN 0 3 0 0 0 0 0 0 0 2 0 0 0 0 7 2 4 0 2 1 4 5 3 10 0 1 1 0 27 3 10 3 4 3 2 5 1 26 2 3 0 2 30 1 3 0 0 2 4 6 0 3 0 3 0 0 17 0 0 0 0 1 0 1 0 1 0 0 0 1 0 0 5 0 0 0 0 1 0 1 0 1 0 0 0 0 0 3 0 2 0 0 2 3 5 4 6 2 3 1 1 22 0 1 0 0 1 0 1 0 1 0 0 0 0 0 0 3 0 2 0 0 1 0 1 0 1 0 0 0 0 0 0 2 0 3 0 0 0 1 0 1 0 1 0 0 0 1 0 0 0 0 0 0 |
| TOTAL FG% 1st Half: 8 | | |
| 3-Pt. FG% 1st Half: 1 F Throw % 1st Half: 0 | | 2nd Half: 5-19 .263 Game: .200 REBOUNDS 2nd Half: 3-4 .750 Game: .500 1 |
| HOME TEAM: Brentwood A No. N A M E 04 Bone, Joshua 05 Beasley, Michael 11 Alred, Stephen 12 Kottas, Bill 14 Kelly, Michael 20 Wallace, Trent 22 Stallings, Jacob 24 Besch, Chris 30 Garrett, John 32 Brown, Brandon 34 Wright, Brandan 42 Wright, Brian 44 McHaney, Thad 50 Murphy, Rob 54 Taylor, Chad TEAM TOTALS | TOT-FG FG FGA * 7 14 1 3 1 1 * 0 1 0 0 0 0 2 2 0 1 * 4 6 1 3 * 11 15 * 4 9 1 1 0 0 0 1 | FG FGA FT FTA OF DE TOT PF TP A TO BLK S MIN O 5 2 2 1 3 4 3 16 1 2 0 1 23 0 0 0 0 0 0 2 1 3 0 2 1 1 0 1 13 0 0 0 0 0 0 0 0 0 0 0 2 0 0 0 0 0 2 0 0 0 0 2 0 1 21 0 0 1 13 0 0 0 0 0 0 0 0 0 0 0 0 0 0 0 |
| | 3-7.429 | 2nd Half: 14-28 .500 Game: .561 DEADBALL 2nd Half: 0-5 .000 Game: .250 REBOUNDS 2nd Half: 4-7 .571 Game: .647 4 |
| OFFICIALS: TECHNICAL FOULS: Harding Academy Brentwood Academy ATTENDANCE: SCORE BY PERIODS: Harding Academy Brentwood Academy | | none 1st 2nd 3rd 4th OT1 OT2 TOTAL 11 6 24 10 51 29 17 17 15 78 |

TSSAA Division II State Boys Basketball Championships Semi-Finals #2

| Harding Academy vs Brentwood A | cademy | | | 03/03/06 8:05 PM |
|--|----------------|------------|------------|--|
| FIRST QUA HOME TEAM: Brentwood Academy | | | | B Y P L A Y PAGE 001 VISITORS: Harding Academy |
| missed 3-PNTR by Kottas, Bill | 07:48 | | | |
| REBOUND(OFF) by Wright, Brian | 07:48 | 0 0 | | |
| made JUMPER by Wright, Brian | 07:43 07:30 | 2-0 | Н 2 | TURNOVER by Price, Mariun |
| STEAL by Bone, Joshua TURNOVER by Bone, Joshua | 07:28 07:25 | | | |
| - · · · · · · · · · · · · · · · · · · · | 07:20 | 2-2 | т 1 | made JUMPER by Alexander, Ta |
| missed JUMPER by Wright, Brand REBOUND(OFF) by Garrett, John | 07:12 | | | |
| missd F THROW by Garrett, John | 07:08 07:08 | | | FOUL on Brown, Marlon(P1T1) |
| made F THROW by Garrett, John | 07:08 06:48 | 3-2 | Н 1 | missed JUMPER by Price, Mariun |
| | 06:48 | | | REBOUND(OFF) by Brown, Marlon |
| STEAL by Wright, Brian | 06:40 06:38 | | | TURNOVER by Brown, Marlon |
| TURNOVER by Wright, Brian | 06:37 06:36 | | | STEAL by Brown, Marlon |
| | 06:35 | 3-4 | V 1 | made JUMPER by Brown, Marlon |
| made 3-PNTR by Garrett, John | 06:35 06:15 | 6-4 | н 2 | ASSIST by Hickman, Tyle |
| ASSIST by Kottas, Bill | 06:15 05:59 | | | missed JUMPER by Alexander, Ta |
| | 05:59 | | | REBOUND(OFF) by Brown, Marlon |
| made JUMPER by Wright, Brand | 05:56 05:34 | 6-6 8-6 | T 2 H 2 | made JUMPER by Brown, Marlon |
| made DUNK by Wright, Brian | 05:12 05:10 | 10-6 | н 4 | TURNOVER by Price, Mariun |
| - | 05:10 | | | FOUL on Brown, Marlon(P2T2) |
| made F THROW by Wright, Brian | 05:10 04:44 | 11-6 | Н 5 | TURNOVER by Browning, Tyl |
| made JUMPER by Wright, Brian | 04:42 04:34 | 13-6 | н 7 | TURNOVER by Price, Mariun |
| STEAL by Brown, Brando | 04:34 | | | TORNOVER by FIICE, Malium |
| TURNOVER by Bone, Joshua | 04:23 04:16 | | | missed JUMPER by Alexander, Ta |
| REBOUND(DEF) by Brown, Brando made JUMPER by Wright, Brian | 04:16 03:57 | 15-6 | н 9 | - |
| ASSIST by Brown, Brando | 03:57 | 15 0 | 11 5 | |
| FOUL on Wright, Brand(P1T1) | 03:40 03:40 | | | missd F THROW by Alexander, Ta |
| REBOUND(DEF) by Brown, Brando | 03:40 03:40 | | | missd F THROW by Alexander, Ta |
| made 3-PNTR by Stallings, Ja | 03:22 | 18-6 | Н12 | |
| ASSIST by Wright, Brian FOUL on Bone, Joshua (P1T2) | 03:22 03:09 | | | |
| | 02:46 02:46 | | | missed 3-PNTR by Price, Mariun REBOUND(OFF) by Hickman, Tyle |
| | 02:36 | 18-8 | H10 | made LAYUP by Price, Mariun |
| missed JUMPER by Beasley, Mich | 02:28 02:28 | | | BLOCKED by McMillon, Aar |
| REBOUND(OFF) by Wright, Brand made JUMPER by Wright, Brand | 02:24 02:22 | 20-8 | Н12 | |
| | 02:16 | 200 | 1112 | missed 3-PNTR by McMillon, Aar |
| REBOUND(DEF) by Beasley, Mich made 3-PNTR by Stallings, Ja | 02:16 02:05 | 23-8 | Н15 | |
| ASSIST by Kottas, Bill | 02:05 01:51 | 23-11 | H12 | made 3-PNTR by Alexander, Ta |
| | 01:41 | 20 11 | 1112 | FOUL on McMillon, Aar(P1T3) |
| missd F THROW by Brown, Brando made F THROW by Brown, Brando | 01:30 | 24-11 | H13 | |
| made JUMPER by Wright, Brand | 01:01 00:49 | 26-11 | Н15 | missed 3-PNTR by Price, Mariun |
| ASSIST by Kottas, Bill | 00:49 | _ | 1110 | FOUL AS MANUAL TO (DOTA) |
| made F THROW by Wright, Brand | 00:49 00:49 | 27-11 | Н16 | FOUL on McMillon, Aar(P2T4) |
| | | | | |

00:48 TURNOVER by Clemens, Trey made JUMPER by Garrett, John 00:01 29-11 H18 ASSIST by Wright, Brand 00:00 29 Harding Academy SCORE: Brentwood Academy 11 03/03/06 8:05 PM Harding Academy vs Brentwood Academy ---SECOND QUARTER PLAY BY PLAY--- PAGE 001 HOME TEAM: Brentwood Academy TIME SCORE MAR VISITORS: Harding Academy 07:53 missed 3-PNTR by Street, Jacob REBOUND (DEF) by Wright, Brand 07:53 07:45 TURNOVER by Wright, Brand 07:28 29-13 H16 made JUMPER by Hickman, Tyle 07:28 ASSIST by Brown, Marlon missed 3-PNTR by Wright, Brian 07:20 07:20 REBOUND (DEF) by Alexander, Ta 07:08 missed JUMPER by Alexander, Ta REBOUND (DEF) by Bone, Joshua 07:08 missed LAYUP by Garrett, John 07:03 07:03 REBOUND (DEF) by Hickman, Tyle 06:58 missed 3-PNTR by Alexander, Ta REBOUND(DEF) by Kottas, Bill 06:58 missed 3-PNTR by Bone, Joshua 06:49 REBOUND(OFF) by Garrett, John 06:49 made JUMPER by Garrett, John 06:46 31-13 H18 31-15 H16 made JUMPER by Street, Jacob 06:32 06:32 ASSIST by Brown, Marlon FOUL on Garrett, John (P1T3) 06:27 TURNOVER by Garrett, John 06:27 06:03 missed 3-PNTR by Hickman, Tyle REBOUND(DEF) by Wright, Brand 06:03 05:50 FOUL on Alexander, Ta(P1T5) made F THROW by Wright, Brand 05:50 32-15 H17 missd F THROW by Wright, Brand 05:50 REBOUND(OFF) by Bone, Joshua 05:50 34-15 H19 made JUMPER by Bone, Joshua 05:47 05:28 missed 3-PNTR by McMillon, Aar REBOUND(DEF) by Kottas, Bill 05:28 made LAYUP by Bone, Joshua 05:21 36-15 H21 ASSIST by Wright, Brand 05:21 05:21 --- 20sec TIMEOUT ---05:13 TURNOVER by Alexander, Ta STEAL by Beasley, Mich U5:13
TURNOVER by Beasley, Mich 05:13
Toshua (P2T4) 05:02 04:30 missed JUMPER by Alexander, Ta REBOUND(DEF) by Wright, Brian 04:30 missed 3-PNTR by Brown, Brando 04:15 REBOUND (DEF) by McMillon, Aar 04:15 04:05 missed JUMPER by McMillon, Aar REBOUND (DEF) by Stallings, Ja 04:05 03:40 TURNOVER by Wright, Brand 03:28 36-17 H19 made JUMPER by Brown, Marlon missed JUMPER by Brown, Brando 03:12 03:12 REBOUND(DEF) by Brown, Marlon 03:04 missed 3-PNTR by Price, Mariun REBOUND(DEF) by Brown, Brando 03:04 02:55 FOUL on Price, Mariun (P1T6) made F THROW by Garrett, John 02:55 37-17 H20 made F THROW by Garrett, John 02:55 38-17 H21 02:35 TURNOVER by McMillon, Aar STEAL by Kottas, Bill 02:32 made JUMPER by Wright, Brand 02:29 40-17 H23 ASSIST by Beasley, Mich 02:29 02:23 TURNOVER by Browning, Tyl made JUMPER by Wright, Brand 02:12 42-17 H25 ASSIST by Kottas, Bill 02:12 02:02 missed 3-PNTR by Parrish, Nath REBOUND (DEF) by Wright, Brian 02:02

| made JUMPER by Wright, Brand | 01:45 01:32 | 44-17 | Н27 | missed JUMPER by Alexander, Ta |
|---|----------------------------------|----------------|------------|---|
| BLOCKED by Wright, Brand | 01:32 01:31 | | | missed 3-PNTR by Alexander, Ta |
| REBOUND (DEF) by Wright, Brand missed JUMPER by Garrett, John | 01:31 | | | missed 5 init by inchangel, id |
| STEAL by Wright, Brian missed JUMPER by Wright, Brian REBOUND(OFF) by Wright, Brian | 01:12 01:11 01:07 01:06 | | | BLOCKED by Alexander, Ta REBOUND(DEF) by Browning, Tyl TURNOVER by Browning, Tyl |
| missed JUMPER by Wright, Brian STEAL by Garrett, John | | | | REBOUND(DEF) by Browning, Tyl TURNOVER by Brown, Marlon |
| made JUMPER by Garrett, John | 00:51 | 46-17 | Н29 | |
| SCORE: Brentwood Academy | | 46 | Hardi | ng Academy 17 |
| Harding Academy vs Brentwood Ad | | ΡL | АΥ | 03/03/06 8:05 PM B Y P L A Y PAGE 001 |
| HOME TEAM: Brentwood Academy | | | | VISITORS: Harding Academy |
| missed JUMPER by Wright, Brand | 07:22 06:50 | | | REBOUND(DEF) by Alexander, Ta missed JUMPER by Price, Mariun |
| BLOCKED by Wright, Brand REBOUND(DEF) by Bone, Joshua | 06:50 06:49 | | | |
| made JUMPER by Bone, Joshua | 06:46 06:32 06:32 | 48-17 | Н31 | missed 3-PNTR by Street, Jacob |
| | 06:27 06:27 | 48-20 | Н28 | REBOUND(OFF) by Hickman, Tyle made 3-PNTR by Price, Mariun ASSIST by Hickman, Tyle |
| missed JUMPER by Wright, Brian REBOUND(OFF) by Wright, Brand made JUMPER by Wright, Brand | 06:14 06:10 | 50-20 | | |
| missed JUMPER by Wright, Brand REBOUND(OFF) by Wright, Brand | 05:46 | 50-22 | H28 | made JUMPER by Price, Mariun |
| made JUMPER by Wright, Brand | 05:44 05:29 | 52-22 | Н30 | missed JUMPER by Hickman, Tyle |
| BLOCKED by Wright, Brand | 05:29 05:28 05:19 | | | REBOUND(OFF) by Price, Mariun missed 3-PNTR by Street, Jacob |
| REBOUND(DEF) by Garrett, John missed 3-PNTR by Bone, Joshua | 05:19 04:59 | | | |
| | 04:59 04:47 04:47 | | | REBOUND(DEF) by Browning, Tyl missed 3-PNTR by Hickman, Tyle REBOUND(OFF) by Browning, Tyl |
| REBOUND(DEF) by Wright, Brand | 04:40 04:40 | | | missed 3-PNTR by Brown, Marlon |
| missed JUMPER by Wright, Brand | | | | REBOUND(DEF) by Price, Mariun missed 3-PNTR by Price, Mariun |
| REBOUND(DEF) by Wright, Brian missed 3-PNTR by Bone, Joshua | 04:12 04:05 | | | |
| | 04:05 03:52 03:52 03:47 | | | REBOUND(DEF) by Brown, Marlon missed 3-PNTR by Browning, Tyl REBOUND(OFF) by Alexander, Ta missed JUMPER by Alexander, Ta |
| REBOUND(DEF) by Kottas, Bill TURNOVER by Kottas, Bill | 03:47 03:42 03:26 | 52-25 | Н27 | made 3-PNTR by Price, Mariun |
| made F THROW by Bone, Joshua | 03:09 03:09 | 53-25 | Н28 | FOUL on Alexander, Ta(P2T1) |
| made F THROW by Bone, Joshua | 03:09 03:01 03:01 | 54-25 54-28 | H29 H26 | made 3-PNTR by Browning, Tyl ASSIST by Price, Mariun |

| made LAYUP by Wright, Brand | 02:35 | 56-28 | Н28 | |
|--|---|-------------------------|-------------|---|
| missed JUMPER by Bone, Joshua | 02:30 02:28 | | | TURNOVER by Brown, Marlon |
| | 02:28 02:17 02:17 02:15 | 56-30 | Н26 | REBOUND(DEF) by Price, Mariun missed JUMPER by Price, Mariun REBOUND(OFF) by Price, Mariun made JUMPER by Price, Mariun |
| FOUL on Bone, Joshua (P3T1) | 02:15 02:15 | | | missd F THROW by Price, Mariun |
| REBOUND(DEF) by Wright, Brand | 02:15 01:48 | | | FOUL on McMillon, Aar(P3T2) |
| made JUMPER by Wright, Brand ASSIST by Kottas, Bill | 01:46 01:46 | 58-30 | Н28 | |
| made F THROW by Wright, Brand | 01:46 01:46 | | | FOUL on McMillon, Aar(P4T3) |
| TIMEOUT # 1 | 01:40 01:36 | 59-32 | Н27 | made LAYUP by Price, Mariun |
| missed 3-PNTR by Bone, Joshua | 01:26 01:26 | | | REBOUND(DEF) by Browning, Tyl |
| made JUMPER by Bone, Joshua ASSIST by Brown, Brando | 01:10 00:59 00:59 | 59-34 61-34 | H25 H27 | made JUMPER by Price, Mariun |
| TURNOVER by Kottas, Bill | 00:43 00:34 | 61-36 | H25 | made JUMPER by Alexander, Ta |
| 2014.0.21. 27 110.0000, 2222 | 00:33 00:29 00:29 | 61-39 | Н22 | STEAL by McMillon, Aar made 3-PNTR by Alexander, Ta ASSIST by McMillon, Aar |
| made JUMPER by Bone, Joshua | 00:09 | 63-39 63-41 | | made LAYUP by Parrish, Nath |
| | 00:00 | 03-41 | п∠∠ | ASSIST by Price, Mariun |
| SCORE: Brentwood Academy | | 63 | Hardi | ng Academy 41 |
| Harding Academy vs Brentwood A | | | | 03/03/06 8:05 PM |
| HOME TEAM: Brentwood Academy | | | | BY PLAY PAGE 001 |
| norm immi. Dienewood neademy | | | | |
| | 07:50 | | | |
| REBOUND(DEF) by Wright, Brand made JUMPER by Wright, Brand | 07:50 | | | |
| REBOUND (DEF) by Wright, Brand made JUMPER by Wright, Brand REBOUND (DEF) by Kottas, Bill | 07:50 07:50 07:32 | | | missed JUMPER by Price, Mariun |
| REBOUND(DEF) by Wright, Brand made JUMPER by Wright, Brand | 07:50 07:50 07:32 07:22 07:22 07:08 07:07 | 65-41 | н24 | missed JUMPER by Price, Mariun missed JUMPER by Brown, Marlon STEAL by Price, Mariun |
| REBOUND (DEF) by Wright, Brand made JUMPER by Wright, Brand REBOUND (DEF) by Kottas, Bill TURNOVER by Kottas, Bill missed JUMPER by Bone, Joshua | 07:50 07:50 07:32 07:22 07:22 07:08 07:07 07:03 06:49 | 65-41 | н24 | missed JUMPER by Price, Mariun missed JUMPER by Brown, Marlon |
| REBOUND (DEF) by Wright, Brand made JUMPER by Wright, Brand REBOUND (DEF) by Kottas, Bill TURNOVER by Kottas, Bill missed JUMPER by Bone, Joshua REBOUND (OFF) by Garrett, John | 07:50 07:50 07:32 07:22 07:22 07:08 07:07 07:03 06:49 06:49 | 65-41 | н24 | missed JUMPER by Price, Mariun missed JUMPER by Brown, Marlon STEAL by Price, Mariun |
| REBOUND (DEF) by Wright, Brand made JUMPER by Wright, Brand REBOUND (DEF) by Kottas, Bill TURNOVER by Kottas, Bill missed JUMPER by Bone, Joshua | 07:50 07:50 07:32 07:22 07:22 07:08 07:07 07:03 06:49 06:46 06:46 | 65-41 | H24 | missed JUMPER by Price, Mariun missed JUMPER by Brown, Marlon STEAL by Price, Mariun made LAYUP by Price, Mariun FOUL on Alexander, Ta(P3T4) |
| REBOUND (DEF) by Wright, Brand made JUMPER by Wright, Brand REBOUND (DEF) by Kottas, Bill TURNOVER by Kottas, Bill missed JUMPER by Bone, Joshua REBOUND (OFF) by Garrett, John missd F THROW by Garrett, John | 07:50 07:50 07:50 07:32 07:22 07:22 07:08 07:07 07:03 06:49 06:46 06:46 06:46 | 65-41 | H24 | missed JUMPER by Price, Mariun missed JUMPER by Brown, Marlon STEAL by Price, Mariun made LAYUP by Price, Mariun FOUL on Alexander, Ta(P3T4) missed 3-PNTR by Browning, Tyl |
| REBOUND (DEF) by Wright, Brand made JUMPER by Wright, Brand REBOUND (DEF) by Kottas, Bill TURNOVER by Kottas, Bill missed JUMPER by Bone, Joshua REBOUND (OFF) by Garrett, John missd F THROW by Garrett, John made F THROW by Garrett, John REBOUND (DEF) by Wright, Brand | 07:50 07:50 07:32 07:22 07:22 07:08 07:07 07:03 06:49 06:46 06:46 06:46 06:46 | 65-41 65-43 | H24 H22 | missed JUMPER by Price, Mariun missed JUMPER by Brown, Marlon STEAL by Price, Mariun made LAYUP by Price, Mariun FOUL on Alexander, Ta(P3T4) |
| REBOUND (DEF) by Wright, Brand made JUMPER by Wright, Brand REBOUND (DEF) by Kottas, Bill TURNOVER by Kottas, Bill missed JUMPER by Bone, Joshua REBOUND (OFF) by Garrett, John missd F THROW by Garrett, John made F THROW by Garrett, John | 07:50 07:50 07:32 07:22 07:22 07:22 07:08 07:07 07:03 06:49 06:46 06:46 06:46 06:39 06:39 05:54 05:46 | 65-41 | H24 H22 | missed JUMPER by Price, Mariun missed JUMPER by Brown, Marlon STEAL by Price, Mariun made LAYUP by Price, Mariun FOUL on Alexander, Ta(P3T4) missed 3-PNTR by Browning, Tyl FOUL on Brown, Marlon(P3T5) FOUL on Parrish, Nath(P1T6) |
| REBOUND (DEF) by Wright, Brand made JUMPER by Wright, Brand REBOUND (DEF) by Kottas, Bill TURNOVER by Kottas, Bill missed JUMPER by Bone, Joshua REBOUND (OFF) by Garrett, John missd F THROW by Garrett, John made F THROW by Garrett, John REBOUND (DEF) by Wright, Brand made LAYUP by Bone, Joshua | 07:50 07:50 07:32 07:22 07:22 07:08 07:07 07:03 06:49 06:46 06:46 06:39 06:39 05:54 05:46 05:46 05:37 | 65-41 65-43 | H24 H22 | missed JUMPER by Price, Mariun missed JUMPER by Brown, Marlon STEAL by Price, Mariun made LAYUP by Price, Mariun FOUL on Alexander, Ta(P3T4) missed 3-PNTR by Browning, Tyl FOUL on Brown, Marlon(P3T5) FOUL on Parrish, Nath(P1T6) missed 3-PNTR by Price, Mariun REBOUND(OFF) by Browning, Tyl |
| REBOUND (DEF) by Wright, Brand made JUMPER by Wright, Brand REBOUND (DEF) by Kottas, Bill TURNOVER by Kottas, Bill missed JUMPER by Bone, Joshua REBOUND (OFF) by Garrett, John missd F THROW by Garrett, John made F THROW by Garrett, John REBOUND (DEF) by Wright, Brand made LAYUP by Bone, Joshua | 07:50 07:50 07:32 07:22 07:22 07:08 07:07 07:03 06:49 06:49 06:46 06:46 06:39 06:39 05:54 05:46 05:46 05:37 05:31 | 65-41 65-43 | H24 H22 | missed JUMPER by Price, Mariun missed JUMPER by Brown, Marlon STEAL by Price, Mariun made LAYUP by Price, Mariun FOUL on Alexander, Ta(P3T4) missed 3-PNTR by Browning, Tyl FOUL on Brown, Marlon(P3T5) FOUL on Parrish, Nath(P1T6) |
| REBOUND (DEF) by Wright, Brand made JUMPER by Wright, Brand REBOUND (DEF) by Kottas, Bill TURNOVER by Kottas, Bill missed JUMPER by Bone, Joshua REBOUND (OFF) by Garrett, John missd F THROW by Garrett, John made F THROW by Garrett, John REBOUND (DEF) by Wright, Brand made LAYUP by Bone, Joshua ASSIST by Wright, Brand | 07:50 07:50 07:32 07:22 07:22 07:08 07:07 07:03 06:49 06:46 06:46 06:39 06:39 05:54 05:46 05:46 05:46 05:37 | 65-41 65-43 | H24 H22 | missed JUMPER by Price, Mariun missed JUMPER by Brown, Marlon STEAL by Price, Mariun made LAYUP by Price, Mariun FOUL on Alexander, Ta(P3T4) missed 3-PNTR by Browning, Tyl FOUL on Brown, Marlon(P3T5) FOUL on Parrish, Nath(P1T6) missed 3-PNTR by Price, Mariun REBOUND(OFF) by Browning, Tyl |
| REBOUND (DEF) by Wright, Brand made JUMPER by Wright, Brand REBOUND (DEF) by Kottas, Bill TURNOVER by Kottas, Bill missed JUMPER by Bone, Joshua REBOUND (OFF) by Garrett, John missd F THROW by Garrett, John made F THROW by Garrett, John REBOUND (DEF) by Wright, Brand made LAYUP by Bone, Joshua ASSIST by Wright, Brand REBOUND (DEF) by Brown, Brando | 07:50 07:50 07:32 07:22 07:22 07:08 07:07 07:03 06:49 06:49 06:46 06:39 06:46 06:39 05:54 05:46 05:46 05:37 05:31 05:31 | 65-41 65-43 66-43 | H24 H22 H23 | missed JUMPER by Price, Mariun missed JUMPER by Brown, Marlon STEAL by Price, Mariun made LAYUP by Price, Mariun FOUL on Alexander, Ta(P3T4) missed 3-PNTR by Browning, Tyl FOUL on Brown, Marlon(P3T5) FOUL on Parrish, Nath(P1T6) missed 3-PNTR by Price, Mariun REBOUND(OFF) by Browning, Tyl missed JUMPER by Price, Mariun |
| REBOUND (DEF) by Wright, Brand made JUMPER by Wright, Brand REBOUND (DEF) by Kottas, Bill TURNOVER by Kottas, Bill missed JUMPER by Bone, Joshua REBOUND (OFF) by Garrett, John missd F THROW by Garrett, John made F THROW by Garrett, John REBOUND (DEF) by Wright, Brand made LAYUP by Bone, Joshua ASSIST by Wright, Brand REBOUND (DEF) by Brown, Brando made LAYUP by Beasley, Mich REBOUND (DEF) by Wright, Brand | 07:50 07:50 07:32 07:22 07:22 07:08 07:07 07:03 06:49 06:46 06:46 06:46 06:39 05:54 05:46 05:46 05:46 05:37 05:31 05:31 05:31 05:37 04:57 04:57 | 65-41 65-43 66-43 | H24 H22 H23 | missed JUMPER by Price, Mariun missed JUMPER by Brown, Marlon STEAL by Price, Mariun made LAYUP by Price, Mariun FOUL on Alexander, Ta(P3T4) missed 3-PNTR by Browning, Tyl FOUL on Brown, Marlon(P3T5) FOUL on Parrish, Nath(P1T6) missed 3-PNTR by Price, Mariun REBOUND(OFF) by Browning, Tyl missed JUMPER by Price, Mariun missed JUMPER by Alexander, Ta |
| REBOUND (DEF) by Wright, Brand made JUMPER by Wright, Brand REBOUND (DEF) by Kottas, Bill TURNOVER by Kottas, Bill missed JUMPER by Bone, Joshua REBOUND (OFF) by Garrett, John missd F THROW by Garrett, John made F THROW by Garrett, John REBOUND (DEF) by Wright, Brand made LAYUP by Bone, Joshua ASSIST by Wright, Brand REBOUND (DEF) by Brown, Brando made LAYUP by Beasley, Mich | 07:50 07:50 07:50 07:32 07:22 07:22 07:08 07:07 07:03 06:49 06:46 06:46 06:46 06:39 06:39 05:54 05:31 05:49 05:46 05:37 05:31 05:31 05:31 05:31 05:31 05:31 05:42 04:42 04:42 | 65-41 65-43 66-43 | H24 H22 H23 | missed JUMPER by Price, Mariun missed JUMPER by Brown, Marlon STEAL by Price, Mariun made LAYUP by Price, Mariun FOUL on Alexander, Ta(P3T4) missed 3-PNTR by Browning, Tyl FOUL on Parrish, Nath(P1T6) missed 3-PNTR by Price, Mariun REBOUND(OFF) by Browning, Tyl missed JUMPER by Price, Mariun Missed JUMPER by Price, Mariun missed JUMPER by Alexander, Ta missed 3-PNTR by Brown, Marlon FOUL on Brown, Marlon(P4T7) |
| REBOUND (DEF) by Wright, Brand made JUMPER by Wright, Brand REBOUND (DEF) by Kottas, Bill TURNOVER by Kottas, Bill missed JUMPER by Bone, Joshua REBOUND (OFF) by Garrett, John missd F THROW by Garrett, John made F THROW by Garrett, John REBOUND (DEF) by Wright, Brand made LAYUP by Bone, Joshua ASSIST by Wright, Brand REBOUND (DEF) by Brown, Brando made LAYUP by Beasley, Mich REBOUND (DEF) by Wright, Brand missd F THROW by Wright, Brand missd F THROW by Wright, Brand | 07:50 07:50 07:50 07:32 07:22 07:22 07:03 06:49 06:46 06:46 06:46 06:39 06:39 05:54 05:46 05:46 05:37 05:31 05:31 05:31 05:31 05:22 04:57 04:42 | 65-41 65-43 66-43 | H24 H22 H23 | missed JUMPER by Price, Mariun missed JUMPER by Brown, Marlon STEAL by Price, Mariun made LAYUP by Price, Mariun FOUL on Alexander, Ta(P3T4) missed 3-PNTR by Browning, Tyl FOUL on Parrish, Nath(P1T6) missed 3-PNTR by Price, Mariun REBOUND(OFF) by Browning, Tyl missed JUMPER by Price, Mariun REBOUND(OFF) by Browning, Tyl missed JUMPER by Price, Mariun Missed JUMPER by Alexander, Ta missed JUMPER by Brown, Marlon |

| REBOUND(DEF) by Brown, Brando made JUMPER by Bone, Joshua ASSIST by Brown, Brando | 04:31 04:16 04:16 | 72-43 | Н29 | |
|--|---|----------------|------------|---|
| <u>-</u> | 04:02 | 72-45 | Н27 | made LAYUP by Price, Mariun |
| missed JUMPER by Wright, Brian | 03:46 03:46 | | | BLOCKED by Brown, Marlon |
| REBOUND(OFF) by Beasley, Mich missed JUMPER by Beasley, Mich REBOUND(OFF) by Beasley, Mich missed 3-PNTR by Bone, Joshua | 03:44 | | | BEOCKED by Brown, Marion |
| REBOUND (DEF) by Bone, Joshua | 03:32 03:29 03:29 | | | REBOUND(DEF) by Alexander, Ta missed JUMPER by Price, Mariun |
| made LAYUP by Brown, Brando ASSIST by Bone, Joshua TIMEOUT # 1 | 03:14 03:14 03:13 | 74-45 | Н29 | |
| REBOUND (DEF) by McHaney, Thad missed 3-PNTR by Besch, Chris | 03:06 03:06 02:55 | | | missed 3-PNTR by Parrish, Nath |
| <u>-</u> , | 02:55 02:47 02:47 | | | REBOUND (DEF) by Brown, Marlon missed 3-PNTR by Parrish, Nath REBOUND (OFF) by Price, Mariun |
| FOUL on McHaney, Thad(P1T2) | 02:44 | | | - |
| | 02:44 02:44 | 74-46 74-47 | _ | made F THROW by Price, Mariun made F THROW by Price, Mariun |
| TURNOVER by Murphy, Rob | 02:19 | /1 1/ | 112 / | made I IIIIow by IIIce, Hallun |
| 1 1. | 02:18 | | | STEAL by Price, Mariun |
| made JUMPER by Alred, Stephe | 02:15 01:01 | 76-47 | Н29 | missed 3-PNTR by Price, Mariun |
| made Jompha by Alled, Stephe | 00:45 00:45 00:38 00:38 00:29 00:29 00:19 | 70-47 | ΠΖΫ | missed JUMPER by Price, Mariun REBOUND(OFF) by Williams, Jer missed 3-PNTR by Price, Mariun REBOUND(OFF) by Clemens, Trey missed JUMPER by Price, Mariun REBOUND(OFF) by Adeleye, Seun missed 3-PNTR by Williams, Jer |
| REBOUND(DEF) by Murphy, Rob missed JUMPER by Taylor, Chad REBOUND(OFF) by McHaney, Thad | 00:19 00:15 00:15 | | | , |
| made JUMPER by McHaney, Thad | 00:12 00:08 00:08 | 78-47 78-50 | H31 H28 | made 3-PNTR by Price, Mariun ASSIST by Williams, Jer |
| FOUL on McHaney, Thad(P2T3) | 00:07 00:07 | 78-51 | Н27 | made F THROW by Price, Mariun |
| SCORE: Brentwood Academy | | 78 | Hardi | ng Academy 51 |

OFFICIAL BASKETBALL BOX SCORE -- G A M E T O T A L S Brentwood Academy vs Evangelical Christian School 03/04/06 2:55 PM at Allen Arena, Lipscomb University

| 09/01/00 2:33 111 40 | ALICH ALCHA, | Lipscomb oniversity | |
|---|---|--|---|
| VISITORS: Brentwood | Academy 33-2 TOT-FG | 3-PT REBOUNDS | |
| No. N A M E 04 Bone, Joshua 05 Beasley, Michael 11 Alred, Stephen 12 Kottas, Bill 22 Stallings, Jacob 24 Besch, Chris 30 Garrett, John 32 Brown, Brandon 34 Wright, Brandan 42 Wright, Brian 44 McHaney, Thad 50 Murphy, Rob 54 Taylor, Chad TEAM | FG FGA * 2 11 1 2 1 1 * 0 0 0 0 0 0 0 0 * 2 3 2 2 * 9 15 * 3 4 0 0 0 0 0 0 0 0 | FG FGA FT FTA OF DE TOT PF TP 1 5 5 6 1 4 5 3 10 0 1 0 0 0 1 1 1 2 0 0 0 0 0 0 0 0 0 0 2 0 0 7 8 0 3 3 0 7 0 0 2 2 0 0 0 0 0 2 0 0 0 0 0 0 0 0 0 | A TO BLK S MIN 1 1 0 0 27 0 1 0 0 10 0 0 0 0 0 0+ 2 1 0 0 26 0 0 0 0 0 2 0 0 0 0 1 1 2 1 2 27 1 1 1 1 1 5 0 1 11 3 30 0 2 0 0 18 0 0 0 0 0 2 0 0 0 0 0 1 0 0 0 0 1 |
| TOTALS | 20 38 | 2 8 26 37 10 25 35 14 68 | 5 9 13 6 160 |
| TOTAL FG% 1st Half: 3-Pt. FG% 1st Half: F Throw % 1st Half: | 1-5.200 | 2nd Half: 9-14 .643 Game: 2nd Half: 1-3 .333 Game: 2nd Half: 21-29 .724 Game: | .526 DEADBALL .250 REBOUNDS .703 4 |
| HOME TEAM: Evangelic | | | |
| No. N A M E 03 Hunt, LaDarius 04 Cummins, Kyle 10 Garner, Justin 11 Jamison, Tre 14 Kaspar, Kevin 20 Gordon, Joseph 22 Johnson, Andy 23 Cunningham, Caldy 25 Garner, Will 32 Johnson, Tim 44 Bravos, Nick 50 Jones, Barrett 55 Nesbit, Ben TEAM | TOT-FG FG FGA 0 0 * 0 1 1 1 0 0 0 0 0 0 0 0 * 6 17 Y * 3 11 1 1 * 6 22 0 0 * 0 3 0 0 | S-PT | A TO BLK S MIN 1 1 0 0 1 0 1 0 1 28 3 0 0 0 17 0 0 0 0 0 7 0 0 0 0 0 12 0 0 0 0 0 2 1 2 0 0 30 0 3 0 1 24 0 0 0 0 0 0+ 0 4 0 1 22 0 0 0 0 0 0+ 1 1 0 0 17 0 0 0 0 0 0+ 6 12 0 3 160 |
| 3-Pt. FG% 1st Half: F Throw % 1st Half: | 0- 2 .000 5- 8 .625 | 2nd Half: 2-5 .400 Game: 2nd Half: 3-6 .500 Game: | .304 DEADBALL .286 REBOUNDS .571 2, 1 |
| OFFICIALS: TECHNICAL FOULS: | - : an School - | 1st 2nd 3rd 4th OT1 OT2 10 18 13 27 | TOTAL 68 44 |

2006 Division II Boys All-Tournament Team

Jordan Hobbs - McCallie

Marium Price - Harding Academy

J.T. Blair - Knoxville Webb

Ron Anderson - McCallie

Caldy Cunningham - ECS

Joshua Bone - Brentwood Academy

Andy Johnson - ECS

Tim Johnson - ECS

John Garrett - Brentwood Academy

***Brandon Wright - Brentwood Academy

***Denotes MVP

This is Brandan Wright's fourth consecutive state tournament MVP award.

TSSAA Division II Boys Basketball Championship Game

| Brentwood Academy vs EvangelicaFIRST QUAI | ΑΥ | 03/04/06 2:55 PM B Y P L A Y PAGE 001 | | |
|--|---|--|------------|--|
| HOME TEAM: Evangelical Christi | | | | |
| TURNOVER by Johnson, Tim | 06:59 06:56 | | | STEAL by Garrett, John |
| FOUL on Jones, Barret(P1T1) | 06:37 06:36 06:36 | | | FOUL on Wright, Brand(P1T1) TURNOVER by Wright, Brand |
| missed JUMPER by Johnson, Andy | 06:31 06:31 | | | BLOCKED by Wright, Brand |
| missed JUMPER by Jones, Barret | 05:58 05:56 05:50 | | | BLOCKED by Wright, Brand REBOUND(DEF) by Kottas, Bill missed 3-PNTR by Wright, Brian |
| REBOUND(DEF) by Cunningham, C missed JUMPER by Johnson, Tim REBOUND(OFF) by Johnson, Tim made JUMPER by Johnson, Tim | 05:50 05:34 05:34 05:30 05:19 | 2-0 2-2 | H 2 T 1 | made JUMPER by Wright, Brand |
| missed JUMPER by Cunningham, C REBOUND(OFF) by Johnson, Andy missed JUMPER by Johnson, Andy REBOUND(OFF) by Johnson, Andy missed JUMPER by Johnson, Andy REBOUND(OFF) by Johnson, Tim | 05:06 05:06 04:58 04:58 | | | made confine at which the second |
| made F THROW by Johnson, Tim made F THROW by Johnson, Tim | 04:52 04:52 04:52 | 3-2 4-2 | H 1 H 2 | FOUL on Wright, Brian(P1T2) |
| REBOUND(DEF) by Jones, Barret missed JUMPER by Johnson, Tim | 04:41 04:41 04:22 | 1 2 | 11 2 | missed 3-PNTR by Bone, Joshua |
| REBOUND(DEF) by Johnson, Tim missed JUMPER by Johnson, Tim | 04:22 04:08 04:08 03:59 | | | REBOUND(DEF) by Brown, Brando missed LAYUP by Bone, Joshua |
| | 03:59 03:51 03:51 03:50 | | | REBOUND(DEF) by Wright, Brand missed JUMPER by Bone, Joshua REBOUND(OFF) by Brown, Brando |
| FOUL on Cunningham, C(P1T2) | 03:50 03:50 03:50 | 4-3 4-4 | H 1 T 2 | made F THROW by Brown, Brando made F THROW by Brown, Brando |

| TURNOVER by Cunningham, C | 03:45 03:44 | | STEAL by Wright, Brand |
|--|--|---------|---|
| FOUL on Johnson, Tim (P1T3) FOUL on Johnson, Andy(P1T4) | 03:32 03:13 03:12 4- | -6 V 2 | made DUNK by Wright, Brand |
| missed JUMPER by Johnson, Tim | 03:00 | 0 | <u> </u> |
| FOUL on Johnson, Tim (P2T5) | 03:00 02:46 | | REBOUND(DEF) by Garrett, John |
| TURNOVER by Jones, Barret | 02:38 4- 02:38 02:14 | -8 V 4 | made JUMPER by Wright, Brand ASSIST by Kottas, Bill |
| <u>-</u> | 02:13 | | STEAL by Wright, Brand |
| FOUL on Kaspar, Kevin(P1T6) | 02:04 01:58 | | missed JUMPER by Wright, Brand |
| | 01:58 01:47 01:47 | -8 V 2 | |
| FOUL on Garner, Justi(P1T7) missed JUMPER by Johnson, Andy | 01:31 01:31 | | missd F THROW by Wright, Brand |
| | 01:15 01:14 01:07 01:07 | | BLOCKED by Wright, Brand REBOUND(DEF) by Wright, Brand missed JUMPER by Bone, Joshua REBOUND(OFF) by Garrett, John |
| FOUL on Johnson, Andy (P2T8) REBOUND (DEF) by Johnson, Andy | 01:04 01:04 01:04 | | missd F THROW by Garrett, John |
| missed LAYUP by Johnson, Andy | | | REBOUND(DEF) by Wright, Brian |
| | | | made JUMPER by Wright, Brand |
| SCORE: Evangelical Christian S | chool 6 | 6 Brent | wood Academy 10 |
| Brentwood Academy vs EvangelicS E C O N D Q U A HOME TEAM: Evangelical Christi | RTER | P L A Y | BY PLAY PAGE 001 |
| | 08:00 | | missed JUMPER by Wright, Brand |
| | 08:00 07:27 | | FOUL on Wright, Brian (P2T3) |
| missed JUMPER by Johnson, Tim | 07:05 07:05 06:45 | | REBOUND (DEF) by Bone, Joshua missed JUMPER by Wright, Brand |
| missed JUMPER by Johnson, Tim REBOUND(OFF) by Johnson, Tim missed JUMPER by Johnson, Tim | 06:45 06:42 6- 06:14 06:14 06:08 | -12 V 6 | REBOUND(OFF) by Bone, Joshua made JUMPER by Bone, Joshua |
| - - | | -14 V 8 | REBOUND(DEF) by Wright, Brian made JUMPER by Wright, Brand |
| missed LAYUP by Cummins, Kyle 20sec TIMEOUT | 05:31 05:31 05:30 | | BLOCKED by Wright, Brand |
| missed JUMPER by Johnson, Tim | 05:09 05:09 | | BLOCKED by Brown, Brando |
| REBOUND(OFF) by Johnson, Tim made JUMPER by Johnson, Tim | 05:07 05:06 8- 05:06 | -14 V 6 | EQUIT on Done Tochus (D1M4) |
| made F THROW by Johnson, Tim | 05:06 9- | -14 V 5 | FOUL on Bone, Joshua (P1T4) |
| | | -16 V 7 | missed JUMPER by Wright, Brand REBOUND(OFF) by Wright, Brian made JUMPER by Wright, Brian |
| missed 3-PNTR by Cunningham, C | 04:31 04:31 | | BLOCKED by Wright, Brand |
| REBOUND (OFF) by Johnson, Andy missed JUMPER by Jones, Barret | 04:29 | | S I S I S I S I S I S I S I S I S I S I |
| REBOUND(OFF) by Jones, Barret | 04:26 | | |
| | 04:26 | | BLOCKED by Wright, Brand |

| missed 3-PNTR by Cunningham, C | 04:16 04:15 | | | FOUL on Wright, Brian(P3T5) TURNOVER by Wright, Brian |
|--|--|-------------------------|-------------------|---|
| <u>.</u> | 04:11 03:54 03:54 | 9-19 | V10 | REBOUND(DEF) by Garrett, John made 3-PNTR by Garrett, John ASSIST by Brown, Brando |
| missed LAYUP by Cunningham, C REBOUND(OFF) by Johnson, Andy made JUMPER by Johnson, Andy | | 11-19 | V 8 | missed JUMPER by Wright, Brand |
| REBOUND(DEF) by Jones, Barret | 03:27 03:25 | | | FOUL on Brown, Brando (P1T6) |
| missed LAYUP by Johnson, Tim | 03:08 03:08 03:04 03:04 | 11-21 | V10 | REBOUND(DEF) by Bone, Joshua made LAYUP by Beasley, Mich ASSIST by Bone, Joshua |
| missed JUMPER by Cunningham, C | 02:51 02:51 02:41 | | | REBOUND(DEF) by Brown, Brando missed LAYUP by Bone, Joshua |
| TIMEOUT # 1 | 02:41 02:37 02:32 | 11-23 | V12 | REBOUND(OFF) by Brown, Brando made JUMPER by Brown, Brando |
| made JUMPER by Garner, Justi TURNOVER by Johnson, Tim | 02:06 01:51 01:46 | 13-23 | V10 | TURNOVER by Brown, Brando |
| , | 01:23 01:23 01:18 00:55 | 13-25 | V12 | missed 3-PNTR by Bone, Joshua REBOUND(OFF) by Wright, Brand made JUMPER by Wright, Brand FOUL on Bone, Joshua (P2T7) |
| made F THROW by Johnson, Tim made F THROW by Johnson, Tim FOUL on Jamison, Tre (P1T9) | 00:55 00:55 00:54 | 14-25 15-25 | V11 V10 | |
| made JUMPER by Johnson, Andy ASSIST by Garner, Justi FOUL on Kaspar, Kevin(P2T10) | 00:54 00:54 00:41 00:41 00:29 | 15-26 15-27 17-27 | V11 V12 V10 | made F THROW by Kottas, Bill made F THROW by Kottas, Bill |
| | 00:29 00:29 00:27 | 17-28 | V11 | made F THROW by Kottas, Bill missd F THROW by Kottas, Bill FOUL on Wright, Brand(P2T8) |
| missd F THROW by Johnson, Tim missd F THROW by Johnson, Tim | 00:27 00:27 00:09 00:08 00:07 00:06 | | | REBOUND(DEF) by Kottas, Bill FOUL on Garrett, John(P1T9) TURNOVER by Garrett, John FOUL on Brown, Brando(P2T10) |
| missd F THROW by Johnson, Tim | 00:06 00:05 00:01 | | | REBOUND(DEF) by Beasley, Mich missed 3-PNTR by Beasley, Mich |
| SCORE: Evangelical Christian S | chool | 17 | Brent | wood Academy 28 |
| Brentwood Academy vs Evangelic T H I R D Q U A HOME TEAM: Evangelical Christi | R T E R TIME | P L | MAR | 03/04/06 2:55 PM B Y P L A Y PAGE 001 VISITORS: Brentwood Academy |
| made F THROW by Johnson, Tim missd F THROW by Johnson, Tim REBOUND(OFF) by Johnson, Tim missed JUMPER by Johnson, Tim | 07:56 07:56 07:56 07:56 07:50 | | | FOUL on Wright, Brian(P4T1) |
| REBOUND (DEF) by Cummins, Kyle | 07:50 07:34 07:34 | | | REBOUND(DEF) by Bone, Joshua missed JUMPER by Bone, Joshua |
| missed LAYUP by Johnson, Andy | 07:27 07:27 | | | REBOUND(DEF) by Wright, Brand |
| FOUL on Johnson, Andy (P3T1) | 07:01 07:01 07:01 | 18-29 | V11 | made F THROW by Garrett, John missd F THROW by Garrett, John |
| REBOUND(DEF) by Garner, Justi | 07:01 | | | |

| missed 3-PNTR by Cunningham, C | 06:55 | 10 01 | 10 | REBOUND(DEF) by Wright, Brand |
|--|----------------------------------|----------------|------------|---|
| missed JUMPER by Johnson, Andy REBOUND(OFF) by Cunningham, C missed 3-PNTR by Johnson, Tim | 06:15 05:57 | 18-31 | V13 | made JUMPER by Wright, Brand |
| FOUL on Johnson, Tim (P3T2) FOUL on Garner, Justi (P2T3) | 05:57 05:50 05:38 | | | REBOUND(DEF) by Wright, Brand |
| REBOUND (DEF) by Johnson, Andy missed JUMPER by Johnson, Andy REBOUND (OFF) by Johnson, Andy missed LAYUP by Johnson, Andy | 05:07 | | | missed 3-PNTR by Bone, Joshua |
| made LAYUP by Cunningham, C ASSIST by Johnson, Andy FOUL on Cunningham, C(P2T4) | 05:02 04:40 04:40 04:22 | 20-31 | V11 | BLOCKED by Wright, Brand |
| made LAYUP by Johnson, Andy | 04:22 04:22 04:14 | 20-32 22-32 | V12 V10 | missd F THROW by Wright, Brand made F THROW by Wright, Brand |
| ASSIST by Garner, Justi FOUL on Garner, Justi(P3T5) | 04:14 04:06 04:05 | | | FOUL on Beasley, Mich(P1T2) |
| made JUMPER by Cunningham, C | 03:52 03:44 03:39 | 24-32 | V 8 | TURNOVER by Beasley, Mich TIMEOUT # 1 |
| REBOUND (DEF) by Kaspar, Kevin missed JUMPER by Cunningham, C | 03:18 03:18 | | | missed JUMPER by Garrett, John |
| FOUL on Cunningham, C(P3T6) | 03:03 02:42 | | | REBOUND(DEF) by Wright, Brand |
| | 02:42 02:42 02:42 | 24-33 | | made F THROW by Wright, Brand missd F THROW by Wright, Brand REBOUND(OFF) by Garrett, John |
| | 02:23 02:23 | 24-36 | | made 3-PNTR by Bone, Joshua ASSIST by Garrett, John |
| made LAYUP by Johnson, Tim FOUL on Cunningham, C(P4T7) | 01:59 01:54 01:54 | 26-36 26-37 | V10 V11 | made F THROW by Garrett, John |
| REBOUND(DEF) by Johnson, Andy missed JUMPER by Johnson, Tim | 01:54 01:54 | | | missd F THROW by Garrett, John |
| MISSEC JOMPER By Johnson, IIM | 01:44 01:42 01:12 01:12 | 26-39 | V13 | BLOCKED by Wright, Brand REBOUND(DEF) by Wright, Brand made JUMPER by Garrett, John ASSIST by Kottas, Bill |
| TURNOVER by Johnson, Andy | 00:54 00:52 00:42 00:42 | | | STEAL by Brown, Brando missed 3-PNTR by Bone, Joshua REBOUND(OFF) by Brown, Brando |
| made LAYUP by Cunningham, C | 00:38 00:13 00:05 | | | made JUMPER by Brown, Brando TURNOVER by Garrett, John |
| STEAL by Cummins, Kyle TURNOVER by Cummins, Kyle | 00:03 00:02 | | | - |
| STEAL by Johnson, Tim | 00:01 00:00 | | | TURNOVER by Kottas, Bill |
| SCORE: Evangelical Christian S | chool | 28 | Brent | wood Academy 41 |
| Brentwood Academy vs Evangelic | al Chri | stia | | 03/04/06 2:55 PM |
| FOURTH QUA | RTE | R PL | ΑΥ | |

HOME TEAM: Evangelical Christi TIME SCORE MAR VISITORS: Brentwood Academy

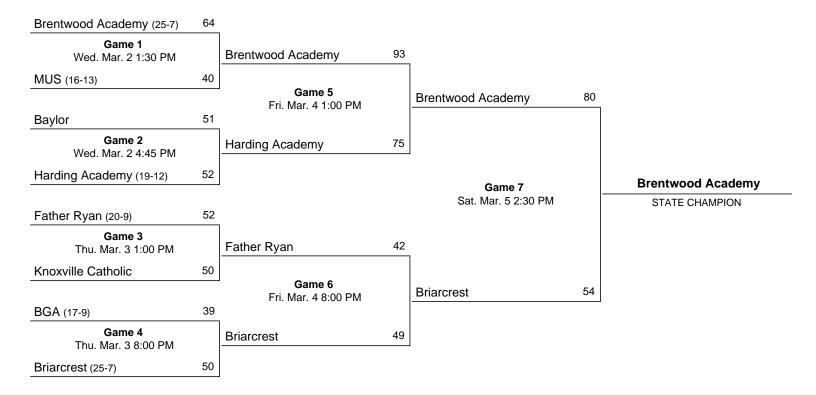
07:44 28-43 V15 made JUMPER by Wright, Brand
missed JUMPER by Johnson, Tim 07:40
07:40 REBOUND(DEF) by Wright, Brand

| | 07:28 | | | TURNOVER by Bone, Joshua |
|--|-------------------------|----------------|------------|---|
| missed JUMPER by Johnson, Andy | 07:06 07:06 07:04 | | | BLOCKED by Wright, Brand REBOUND(DEF) by Wright, Brand |
| STEAL by Cunningham, C | 06:45 06:43 | | | TURNOVER by Wright, Brian |
| TURNOVER by Cunningham, C | 06:42 06:41 | | | STEAL by Garrett, John |
| FOUL on Garner, Justi(P4T8) | 06:38 06:26 | 28-44 | | made F THROW by Bone, Joshua |
| missd F THROW by Cunningham, C | | 28-45 | V17 | made F THROW by Bone, Joshua |
| made F THROW by Cunningham, C | 06:26 06:26 | 29-45 | V16 | TECHNCAL FOUL on Bone, Joshua |
| missed JUMPER by Cunningham, C | 06:26 06:09 | | | FOUL on Bone, Joshua (P3T3) |
| | 06:09 06:07 | | | BLOCKED by Garrett, John REBOUND(DEF) by Kottas, Bill |
| FOUL on Johnson, Tim (P4T9) | 05:51 05:51 | 29-46 | V17 | made F THROW by Wright, Brand |
| | 05:51 05:51 | 29-47 | V18 | 20sec TIMEOUT made F THROW by Wright, Brand |
| TURNOVER by Cunningham, C | 05:34 05:14 | | | missed JUMPER by Wright, Brand |
| | 05:14 05:10 | 29-49 | V20 | REBOUND(OFF) by Wright, Brian made JUMPER by Wright, Brian |
| missed JUMPER by Johnson, Andy | 05:03 | | | BLOCKED by Wright, Brand |
| | 05:01 04:49 | 29-51 | V22 | REBOUND(DEF) by Wright, Brand made LAYUP by Wright, Brand |
| TIMEOUT # 1 missed JUMPER by Johnson, Tim | 04:45 04:45 | | | |
| REBOUND(OFF) by Johnson, Tim | 04:45 04:45 | | | BLOCKED by Wright, Brand |
| missed DUNK by Johnson, Tim REBOUND(OFF) by Johnson, Andy | 04:45 04:45 | | | |
| made JUMPER by Johnson, Andy FOUL on Cunningham, C(P5T10) | 04:45 04:40 | 31-51 | | |
| | 04:26 04:13 | 31-52 | V21 | made F THROW by Brown, Brando missd F THROW by Brown, Brando |
| REBOUND(DEF) by Johnson, Tim | 04:10 04:10 | | | missd F THROW by Brown, Brando |
| TURNOVER by Johnson, Tim | 04:06 03:49 | 31-54 | | made JUMPER by Wright, Brian |
| made 3-PNTR by Johnson, Tim | 03:35 | 34-54 | V20 | 20sec TIMEOUT |
| FOUL on Jones, Barret(P2T11) | 03:19 | 34-55 | V21 | made F THROW by Wright, Brian |
| REBOUND(DEF) by Jones, Barret made JUMPER by Johnson, Tim | 03:19 03:19 03:10 | 36-55 | 771 O | missd F THROW by Wright, Brian |
| FOUL on Johnson, Andy (P4T12) | 02:49 | 36-56 | | made F THROW by Kottas, Bill |
| | 02:49 | 36-57 | | made F THROW by Rottas, Bill TIMEOUT # 1 |
| made F THROW by Johnson, Andy | 02:35 | 37-57 | V20 | FOUL on Garrett, John (P2T4) |
| missd F THROW by Johnson, Andy REBOUND(OFF) by Johnson, Tim | | | | |
| made LAYUP by Johnson, Tim FOUL on Kaspar, Kevin(P3T13) | 02:32 02:10 | 39-57 | V18 | |
| TURNOVER by Johnson, Tim | 02:10 02:10 02:03 | 39-58 | V19 | missd F THROW by Bone, Joshua made F THROW by Bone, Joshua |
| FOUL on Cummins, Kyle(P1T14) | 02:02 01:55 | | | STEAL by Wright, Brand |
| | 01:55 01:55 | 39-59 39-60 | V20 V21 | made F THROW by Kottas, Bill made F THROW by Kottas, Bill |
| missed 3-PNTR by Johnson, Tim | 01:44 01:44 | | | REBOUND(DEF) by Wright, Brand |

| FOUL on Jones, Barret(P3T15) | 01:37 01:37 01:37 | 39-61 39-62 | | made F THROW by Wright, Brand made F THROW by Wright, Brand |
|---|-------------------------|----------------|-------|---|
| made JUMPER by Johnson, Andy ASSIST by Jones, Barret | 01:18 01:18 | 41-62 | V21 | |
| FOUL on Jones, Barret (P4T16) | 00:58 | | | |
| | 00:58 | 41-63 | | made F THROW by Bone, Joshua |
| | 00:58 | 41-64 | V23 | made F THROW by Bone, Joshua |
| TURNOVER by Johnson, Andy | 00:44 | | | |
| FOUL on Johnson, Andy(P5T17) | 00:33 | | | |
| | 00:27 | 41-65 | V24 | made F THROW by Stallings, Ja |
| | 00:27 | 41-66 | V25 | made F THROW by Stallings, Ja |
| TURNOVER by Hunt, LaDariu | 00:11 | | | |
| | 00:08 | 41-68 | V27 | made JUMPER by Alred, Stephe |
| made 3-PNTR by Garner, Will | 00:01 | 44-68 | V24 | |
| ASSIST by Hunt, LaDariu | 00:01 | | | |
| SCORE: Evangelical Christian | School | 44 | Brent | wood Academy 68 |



March 2 - March 5, 2005 · Allen Arena - Lispcomb University - Nashville, TN



Date: 3/2/2005 Arena: Allen Arena, Lipscomb Time: 1:30 pm City, State: Nashville, TN

VISITOR: Memphis University School (16-14)

| | | TOT | r-FG | 3- | -PT | | | RI | EBOUI | NDS | | | | | | | |
|-----------------------|---|-----|------|-----|------|-----|-----|-----|-------|------|------|----|---|----|----|------|------|
| NO PLAYER | Р | FG | FGA | FG | FGA | FT | FTA | OFF | DEF | TOT | PF | ΤP | А | TO | ВK | S | MIN |
| 04 May, Philip | * | 2 | 4 | 2 | 2 | 0 | 0 | 0 | 2 | 2 | 0 | 6 | 2 | 6 | 0 | 0 | 26+ |
| 12 Cole, Elliott | * | 2 | 8 | 0 | 4 | 0 | 0 | 0 | 0 | 0 | 1 | 4 | 0 | 0 | 0 | 0 | 23- |
| 23 Martin, Jay | * | 5 | 6 | 4 | 5 | 0 | 0 | 0 | 2 | 2 | 3 | 14 | 2 | 5 | 0 | 0 | 24- |
| 24 Welch, Jimbo | * | 1 | 3 | 0 | 1 | 0 | 0 | 0 | 2 | 2 | 0 | 2 | 1 | 3 | 0 | 0 | 17+ |
| 43 Zanca, Peter | * | 2 | 5 | 0 | 0 | 2 | 2 | 0 | 3 | 3 | 3 | 6 | 1 | 1 | 2 | 0 | 21+ |
| 13 Flinn, Phillip | | 0 | 1 | 0 | 0 | 2 | 2 | 0 | 0 | 0 | 3 | 2 | 0 | 1 | 0 | 1 | 18- |
| 21 Welch, Logan | | 0 | 0 | 0 | 0 | 0 | 0 | 0 | 2 | 2 | 3 | 0 | 0 | 2 | 0 | 0 | 6+ |
| 31 Taylor, John | | 0 | 0 | 0 | 0 | 0 | 0 | 0 | 0 | 0 | 0 | 0 | 0 | 0 | 0 | 0 | 2- |
| 32 Adams, Hunter | | 0 | 0 | 0 | 0 | 0 | 0 | 0 | 0 | 0 | 0 | 0 | 0 | 0 | 0 | 0 | 1- |
| 41 Askew, Charles | | 0 | 2 | 0 | 0 | 0 | 0 | 0 | 2 | 2 | 1 | 0 | 1 | 0 | 0 | 0 | 6- |
| 45 Williams, McCauley | | 1 | 1 | 0 | 0 | 0 | 0 | 0 | 0 | 0 | 0 | 2 | 0 | 0 | 0 | 0 | 2- |
| 54 Stokes, John | | 2 | 7 | 0 | 0 | 0 | 2 | 4 | 2 | 6 | 4 | 4 | 0 | 0 | 0 | 1 | 15- |
| TEAM REBOUNDS | | | | | | | | 0 | 2 | 2 | | | | 0 | | | |
| Team Totals | | 15 | 37 | 6 | 12 | 4 | 6 | 4 | 17 | 21 | 18 | 40 | 7 | 18 | 2 | 2 | 160 |
| Total FG% - 1st: 8/17 | (| .4 | 71 2 | 2nd | : 7, | /20 | 0.3 | 350 | Game | e: (| 0.40 | 05 | | | De | eadk | oall |

Rebounds

(2,0)

3-PT FG% - 1st: 4/8 0.500 2nd: 2/4 0.500 Game: 0.500

Total FT% - 1st: 4/4 1.000 2nd: 0/2 0.000 Game: 0.667

HOME: Brentwood Academy (27-3)

| | | TOT | r-FG | 3- | -PT | REBOUNDS | | | | | | | | | | | |
|---------------------|---|-----|------|----|-----|----------|-----|-----|-----|-----|----|----|----|----|----|----|-----|
| NO PLAYER | Р | FG | FGA | FG | FGA | FT | FTA | OFF | DEF | TOT | PF | TP | А | ТО | ВK | S | MIN |
| 04 Bone, Joshua | * | 4 | 10 | 2 | 5 | 6 | 8 | 0 | 0 | 0 | 2 | 16 | 2 | 2 | 0 | 4 | 21+ |
| 10 Revelette, Mason | * | 0 | 3 | 0 | 2 | 2 | 2 | 0 | 0 | 0 | 1 | 2 | 1 | 1 | 0 | 2 | 19- |
| 30 Garrett, John | * | 3 | 5 | 0 | 0 | 2 | 2 | 1 | 1 | 2 | 0 | 8 | 1 | 2 | 0 | 2 | 17+ |
| 34 Wright, Brandan | * | 8 | 10 | 0 | 0 | 4 | 6 | 3 | 4 | 7 | 0 | 20 | 0 | 1 | 3 | 2 | 20- |
| 40 Turner, Barry | * | 2 | 6 | 0 | 0 | 4 | 4 | 2 | 3 | 5 | 2 | 8 | 2 | 2 | 0 | 1 | 20- |
| 03 Griffin, Tyler | | 1 | 1 | 0 | 0 | 0 | 1 | 0 | 1 | 1 | 1 | 2 | 0 | 0 | 0 | 0 | 9- |
| 05 Beasley, Michael | | 1 | 2 | 0 | 1 | 0 | 0 | 3 | 0 | 3 | 2 | 2 | 2 | 0 | 0 | 0 | 13+ |
| 11 Rhodes, Adrian | | 0 | 0 | 0 | 0 | 0 | 0 | 0 | 1 | 1 | 0 | 0 | 0 | 0 | 0 | 0 | 1- |
| 12 Kottas, Bill | | 0 | 3 | 0 | 2 | 3 | 3 | 0 | 3 | 3 | 0 | 3 | 2 | 0 | 0 | 0 | 13- |
| 22 Stallings, Jacob | | 0 | 1 | 0 | 1 | 0 | 0 | 0 | 0 | 0 | 0 | 0 | 0 | 0 | 0 | 0 | 2- |
| 24 Besch, Chris | | 0 | 0 | 0 | 0 | 0 | 0 | 0 | 0 | 0 | 0 | 0 | 0 | 0 | 0 | 0 | 1- |
| 32 Brown, Brandon | | 0 | 2 | 0 | 1 | 0 | 0 | 2 | 3 | 5 | 3 | 0 | 0 | 0 | 0 | 0 | 10+ |
| 42 Wright, Brian | | 1 | 4 | 0 | 0 | 0 | 0 | 0 | 2 | 2 | 1 | 2 | 0 | 1 | 2 | 0 | 12- |
| 54 Taylor, Chad | | 0 | 0 | 0 | 0 | 1 | 2 | 0 | 0 | 0 | 0 | 1 | 0 | 0 | 0 | 0 | 2- |
| TEAM REBOUNDS | | | | | | | | 3 | 0 | 3 | | | | 0 | | | |
| Team Totals | | 20 | 47 | 2 | 12 | 22 | 28 | 14 | 18 | 32 | 12 | 64 | 10 | 9 | 5 | 11 | 160 |

Total FG% - 1st: 11/26 0.423 2nd: 9/21 0.429 Game: 0.426 Deadball 3-PT FG% - 1st: 0/6 0.000 2nd: 2/6 0.333 Game: 0.167 Rebounds Total FT% - 1st: 14/15 0.933 2nd: 8/13 0.615 Game: 0.786 (3,0)

Technical Fouls: MUS (0)

: BA (0)

OFFICIALS : ATTENDANCE : 0

ENHANCED SCORING FstBrk OffTov Paint 2ndCh Bench Memphis University School 0 6 14 2 8

| Brentwood Academy | 4 | 22 | 44 | 11 | 10 | |
|--|----------------|-----------------|----------------|-----------------|-------------------|--|
| SCORE BY PERIODS Memphis University School Brentwood Academy | 1st 9 20 | 2nd 15 16 | 3rd 6 18 | 4th 10 10 | TOTAL 40 64 | |

Date: 3/4/2005 Arena: Allen Arena, Lipscomb Time: 1:00 pm City, State: Nashville, TN

VISITOR: Harding Academy (20-13)

| | | TOT | -FG | 3- | -PT | REBOUNDS | | | | | | | | | | | |
|---------------------|---|-----|-----|----|-----|----------|-----|-----|-----|-----|----|----|----|----|----|---|-----|
| NO PLAYER | Р | FG | FGA | FG | FGA | FT | FTA | OFF | DEF | TOT | PF | ΤP | А | TO | ВK | S | MIN |
| 03 Mack, Cortez | * | 1 | 4 | 1 | 4 | 0 | 0 | 0 | 1 | 1 | 2 | 3 | 3 | 0 | 0 | 0 | 19+ |
| 04 Price, Mariun | * | 11 | 28 | 3 | 11 | 7 | 7 | 1 | 2 | 3 | 2 | 32 | 2 | 2 | 0 | 2 | 31+ |
| 11 McNutt, Michael | * | 4 | 4 | 1 | 1 | 3 | 3 | 2 | 3 | 5 | 4 | 12 | 6 | 1 | 0 | 2 | 23- |
| 34 Street, Jared | * | 2 | 6 | 2 | 6 | 0 | 0 | 1 | 2 | 3 | 5 | 6 | 1 | 3 | 0 | 0 | 30+ |
| 40 Martin, Brennon | * | 4 | 12 | 3 | 9 | 0 | 0 | 3 | 5 | 8 | 4 | 11 | 0 | 2 | 1 | 1 | 28+ |
| 00 Sweeney, Peyton | | 0 | 0 | 0 | 0 | 0 | 0 | 0 | 0 | 0 | 1 | 0 | 0 | 1 | 0 | 0 | 1- |
| 02 Street, Jacob | | 0 | 0 | 0 | 0 | 0 | 0 | 0 | 0 | 0 | 0 | 0 | 0 | 0 | 0 | 0 | 1- |
| 05 Parrish, Nathan | | 0 | 3 | 0 | 3 | 0 | 0 | 0 | 0 | 0 | 1 | 0 | 0 | 0 | 0 | 0 | 6- |
| 14 Clemens, Trey | | 0 | 1 | 0 | 1 | 0 | 0 | 0 | 0 | 0 | 0 | 0 | 0 | 1 | 0 | 0 | 1- |
| 42 McMillion, Aaron | | 3 | 8 | 3 | 8 | 2 | 2 | 0 | 3 | 3 | 4 | 11 | 0 | 0 | 0 | 0 | 20- |
| TEAM REBOUNDS | | | | | | | | 0 | 2 | 2 | | | | 0 | | | |
| Team Totals | | 25 | 66 | 13 | 43 | 12 | 12 | 7 | 18 | 25 | 23 | 75 | 12 | 10 | 1 | 5 | 160 |

Total FG% - 1st: 11/30 0.367 2nd: 14/36 0.389 Game: 0.379 Deadball 3-PT FG% - 1st: 6/19 0.316 2nd: 7/24 0.292 Game: 0.302 Rebounds Total FT% - 1st: 6/6 1.000 2nd: 6/6 1.000 Game: 1.000 (1,0)

HOME: Brentwood Academy (28-3)

TOT-FG 3-PT REBOUNDS

| NO PLAYER | Р | FG | FGA | FG | FGA | FT | FTA | OFF | DEF | TOT | PF | TP | A | TO | BK | S | MIN |
|---------------------|---|----|-----|----|-----|----|-----|-----|-----|-----|----|----|----|----|----|---|-----|
| 04 Bone, Joshua | * | 2 | 7 | 0 | 3 | 5 | 6 | 0 | 7 | 7 | 1 | 9 | 1 | 3 | 0 | 0 | 26- |
| 10 Revelette, Mason | * | 3 | 4 | 3 | 4 | 2 | 2 | 0 | 4 | 4 | 0 | 11 | 4 | 1 | 0 | 0 | 15- |
| 30 Garrett, John | * | 5 | 7 | 1 | 1 | 2 | 2 | 2 | 4 | 6 | 2 | 13 | 2 | 0 | 0 | 2 | 23- |
| 34 Wright, Brandan | * | 15 | 23 | 0 | 0 | 6 | 11 | 4 | 6 | 10 | 2 | 36 | 2 | 3 | 5 | 0 | 27+ |
| 40 Turner, Barry | * | 0 | 3 | 0 | 0 | 1 | 2 | 1 | 3 | 4 | 3 | 1 | 1 | 0 | 0 | 1 | 25- |
| 03 Griffin, Tyler | | 1 | 1 | 1 | 1 | 0 | 0 | 0 | 0 | 0 | 0 | 3 | 0 | 0 | 0 | 0 | 3- |
| 05 Beasley, Michael | | 1 | 3 | 1 | 1 | 0 | 0 | 0 | 3 | 3 | 1 | 3 | 1 | 2 | 0 | 1 | 12+ |
| 11 Rhodes, Adrian | | 0 | 0 | 0 | 0 | 1 | 2 | 0 | 1 | 1 | 0 | 1 | 0 | 0 | 0 | 0 | 1- |
| 12 Kottas, Bill | | 0 | 0 | 0 | 0 | 5 | 6 | 0 | 1 | 1 | 3 | 5 | 2 | 2 | 0 | 1 | 16- |
| 22 Stallings, Jacob | | 0 | 1 | 0 | 1 | 0 | 0 | 0 | 0 | 0 | 0 | 0 | 1 | 0 | 0 | 0 | 1- |
| 24 Besch, Chris | | 0 | 0 | 0 | 0 | 0 | 0 | 0 | 0 | 0 | 0 | 0 | 0 | 0 | 0 | 0 | 1- |
| 32 Brown, Brandon | | 2 | 2 | 1 | 1 | 2 | 2 | 1 | 1 | 2 | 1 | 7 | 0 | 0 | 0 | 0 | 8- |
| 42 Wright, Brian | | 1 | 1 | 0 | 0 | 0 | 0 | 0 | 0 | 0 | 1 | 2 | 0 | 1 | 0 | 0 | 3- |
| 54 Taylor, Chad | | 1 | 1 | 0 | 0 | 0 | 0 | 1 | 0 | 1 | 1 | 2 | 0 | 1 | 0 | 0 | 1- |
| TEAM REBOUNDS | | | | | | | | 1 | 3 | 4 | | | | 0 | | | |
| Team Totals | | 31 | 53 | 7 | 12 | 24 | 33 | 10 | 33 | 43 | 15 | 93 | 14 | 13 | 5 | 5 | 160 |

Total FG% - 1st: 16/25 0.640 2nd: 15/28 0.536 Game: 0.585 Deadball 3-PT FG% - 1st: 5/7 0.714 2nd: 2/5 0.400 Game: 0.583 Rebounds Total FT% - 1st: 8/11 0.727 2nd: 16/22 0.727 Game: 0.727 (3,0)

Technical Fouls: HA (1) 4th 01:42 34 Jared Street

: BA (0)

OFFICIALS : ATTENDANCE : 0

| ENHANCED | SCORING | | FstBrk | OffTov | Paint | 2ndCh | Bench |
|----------|-----------|---------|--------|--------|-------|-------|-------|
| | Harding | Academy | 9 | 16 | 27 | 2 | 11 |
| | Brentwood | Academy | 5 | 9 | 53 | 1.0 | 2.3 |

| SCORE | BY | PERIODS | | 1st | 2nd | 3rd | 4th | TOTAL | |
|-------|----|-----------|---------|-----|-----|-----|-----|-------|--|
| | | Harding | Academy | 19 | 15 | 27 | 14 | 75 | |
| | | Brentwood | Academy | 24 | 21 | 25 | 23 | 93 | |

Date: 3/5/2005 Arena: Allen Arena, Lipscomb Time: 2:45 pm City, State: Nashville, TN

VISITOR: Briarcrest Christian (27-8)

| | | TOT | r-FG | 3- | -PT | | | RI | EBOUN | IDS | | | | | | | |
|-----------------------|-----|------|------|------|-----|------|-------|-----|-------|------|-----|----|---|----|----|-----|------|
| NO PLAYER | Р | FG | FGA | FG | FGA | FT | FTA | OFF | DEF | TOT | PF | TP | Α | ТО | BK | S | MIN |
| 10 Spach, Patrick | * | 3 | 5 | 2 | 3 | 0 | 0 | 1 | 1 | 2 | 1 | 8 | 1 | 2 | 0 | 0 | 26 |
| 14 Wolters, William | * | 0 | 0 | 0 | 0 | 0 | 0 | 0 | 1 | 1 | 2 | 0 | 0 | 0 | 0 | 0 | 10- |
| 24 Berry, Brandon | * | 1 | 7 | 0 | 1 | 1 | 2 | 1 | 4 | 5 | 3 | 3 | 2 | 6 | 0 | 0 | 27+ |
| 50 Oher, Michael | * | 8 | 17 | 0 | 2 | 2 | 4 | 7 | 4 | 11 | 4 | 18 | 0 | 5 | 0 | 1 | 27- |
| 55 Hardy, Greg | * | 2 | 9 | 0 | 0 | 6 | 9 | 5 | 7 | 12 | 5 | 10 | 0 | 2 | 0 | 0 | 15- |
| 02 Lampkin, Trey | | 0 | 6 | 0 | 3 | 2 | 2 | 2 | 0 | 2 | 4 | 2 | 0 | 1 | 0 | 0 | 19- |
| 04 Barnes, Zach | | 0 | 0 | 0 | 0 | 0 | 0 | 0 | 0 | 0 | 2 | 0 | 0 | 0 | 0 | 0 | 2+ |
| 15 McGee, Brady | | 0 | 0 | 0 | 0 | 0 | 0 | 0 | 0 | 0 | 0 | 0 | 0 | 0 | 0 | 0 | 1+ |
| 21 Zampini, David | | 1 | 2 | 0 | 0 | 0 | 0 | 1 | 1 | 2 | 0 | 2 | 0 | 0 | 0 | 0 | 3- |
| 22 Tapley, Ross | | 2 | 5 | 2 | 5 | 0 | 0 | 2 | 0 | 2 | 1 | 6 | 1 | 0 | 0 | 0 | 19+ |
| 32 Carson, Clay | | 0 | 3 | 0 | 3 | 0 | 0 | 0 | 0 | 0 | 0 | 0 | 0 | 0 | 0 | 0 | 2+ |
| 34 Hobbs, Trey | | 2 | 3 | 0 | 0 | 1 | 1 | 1 | 1 | 2 | 1 | 5 | 0 | 0 | 0 | 0 | 6- |
| 40 Powers, Daniel | | 0 | 0 | 0 | 0 | 0 | 0 | 0 | 0 | 0 | 0 | 0 | 0 | 0 | 0 | 0 | 1+ |
| 42 Merrill, John | | 0 | 0 | 0 | 0 | 0 | 0 | 0 | 0 | 0 | 0 | 0 | 0 | 0 | 0 | 0 | 1+ |
| TEAM REBOUNDS | | | | | | | | 0 | 0 | 0 | | | | 0 | | | |
| Team Totals | | 19 | 57 | 4 | 17 | 12 | 18 | 20 | 19 | 39 | 23 | 54 | 4 | 16 | 0 | 1 | 160 |
| Total FG% - 1st: 9/22 | ! (| 0.40 |)9 2 | 2nd: | 10 |)/35 | 5 0.2 | 286 | Game | e: (| 3.3 | 33 | | | De | adl | oall |
| 3-PT FG% - 1st: 3/6 | (| 0.50 | 00 2 | 2nd: | 1, | /11 | 0.0 | 091 | Game | e: (| 0.2 | 35 | | | Re | bot | ınds |
| Total FT% - 1st: 5/10 |) (| 0.50 | 00 2 | 2nd: | | 7/8 | 0.8 | 875 | Game | e: (| 0.6 | 67 | | | | (5 | , 0) |

HOME: Brentwood Academy (29-3)

| TOT-FG | 3-PT | REBOUNDS |
|--------|-------|----------|
| 101 10 | 9 1 1 | TUDOUNDO |

| NO DIAVED | Р | EC | EC 7 | EC | EC 7 | יחים | Em 7 | OFF | DEF | шОш | DE | шЪ | 7\ | ШΟ | DV | C | MINI |
|---------------------|---|----|------|----|------|------|------|-----|-----|-----|----|----|----|----|----|---|------|
| NO PLAYER | | FG | FGA | FG | FGA | FT | FTA | OFF | DEF | TOT | PF | TP | A | TO | BK | S | MIN |
| 04 Bone, Joshua | * | 3 | 13 | 1 | 8 | 2 | 2 | 2 | 0 | 2 | 3 | 9 | 2 | 0 | 0 | 3 | 22- |
| 10 Revelette, Mason | * | 1 | 5 | 1 | 4 | 1 | 2 | 0 | 1 | 1 | 2 | 4 | 1 | 0 | 0 | 1 | 18+ |
| 30 Garrett, John | * | 2 | 5 | 0 | 0 | 0 | 0 | 1 | 2 | 3 | 0 | 4 | 1 | 0 | 0 | 1 | 18+ |
| 34 Wright, Brandan | * | 10 | 17 | 0 | 1 | 10 | 11 | 2 | 6 | 8 | 3 | 30 | 2 | 1 | 5 | 2 | 27- |
| 40 Turner, Barry | * | 4 | 6 | 1 | 2 | 4 | 6 | 2 | 3 | 5 | 4 | 13 | 1 | 2 | 0 | 0 | 19- |
| 03 Griffin, Tyler | | 1 | 1 | 1 | 1 | 0 | 0 | 0 | 0 | 0 | 0 | 3 | 0 | 0 | 0 | 0 | 6+ |
| 05 Beasley, Michael | | 1 | 1 | 0 | 0 | 2 | 4 | 2 | 2 | 4 | 1 | 4 | 2 | 1 | 1 | 1 | 14+ |
| 11 Rhodes, Adrian | | 0 | 1 | 0 | 1 | 2 | 2 | 0 | 0 | 0 | 0 | 2 | 0 | 0 | 0 | 0 | 2- |
| 12 Kottas, Bill | | 0 | 1 | 0 | 0 | 0 | 0 | 0 | 1 | 1 | 0 | 0 | 2 | 0 | 0 | 0 | 12+ |
| 22 Stallings, Jacob | | 0 | 0 | 0 | 0 | 1 | 2 | 0 | 2 | 2 | 0 | 1 | 0 | 0 | 0 | 0 | 2- |
| 24 Besch, Chris | | 1 | 1 | 0 | 0 | 0 | 0 | 0 | 0 | 0 | 0 | 2 | 0 | 0 | 0 | 0 | 2- |
| 32 Brown, Brandon | | 3 | 3 | 1 | 1 | 1 | 2 | 2 | 0 | 2 | 2 | 8 | 1 | 0 | 0 | 0 | 10+ |
| 42 Wright, Brian | | 0 | 1 | 0 | 0 | 0 | 0 | 1 | 1 | 2 | 2 | 0 | 1 | 0 | 0 | 0 | 7 – |
| 54 Taylor, Chad | | 0 | 0 | 0 | 0 | 0 | 0 | 0 | 0 | 0 | 1 | 0 | 0 | 0 | 0 | 0 | 2- |
| TEAM REBOUNDS | | | | | | | | 1 | 1 | 2 | | | | 0 | | | |
| Team Totals | | 26 | 55 | 5 | 18 | 23 | 31 | 13 | 19 | 32 | 18 | 80 | 13 | 4 | 6 | 8 | 160 |
| | | | | | | | | | | | | | | | | | |

Total FG% - 1st: 12/26 0.462 2nd: 14/29 0.483 Game: 0.473 Deadball 3-PT FG% - 1st: 2/8 0.250 2nd: 3/10 0.300 Game: 0.278 Rebounds Total FT% - 1st: 12/14 0.857 2nd: 11/17 0.647 Game: 0.742 (5,0)

Technical Fouls: BCS (1) 3rd 04:12 55 Greg Hardy

: BA (0)

OFFICIALS : ATTENDANCE : 0

| ENHANCED SCORING | FstBrk | OffTov | Paint | 2ndCh | Bench | |
|----------------------|--------|--------|-------|-------|-------|-----|
| Briarcrest Christian | 2 | 2 | 39 | 21 | 15 | |
| Brentwood Academy | 4 | 21 | 51 | 18 | 20 | |
| SCORE BY PERIODS | 1st | 2nd | 3rd | 4th | TOTAL | PTS |
| Briarcrest Christian | 12 | 14 | 12 | 16 | 54 | 0.0 |
| Brentwood Academy | 18 | 20 | 21 | 21 | 80 | 7.0 |

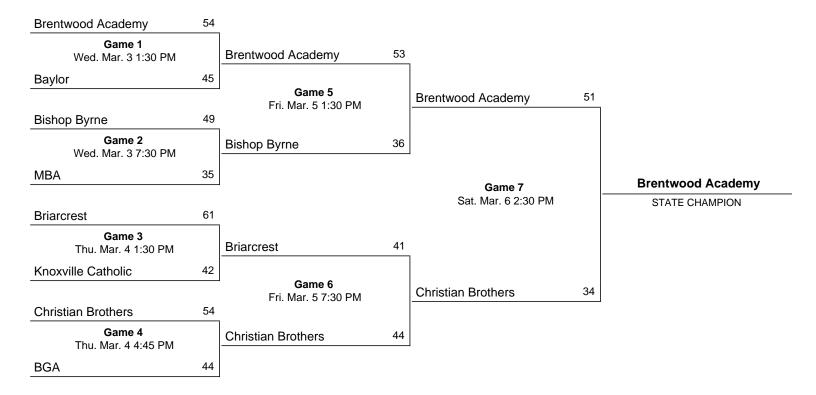
2005 Division II Boys All-Tournament Team

Mariun Price - Harding Academy
Michael McNutt - Harding Academy
Jonathan Adams - Baylor
Dylan Heim - Father Ryan
Michael Graham - Father Ryan
Joshua Bone - Brentwood Academy
Barry Turner - Brentwood Academy
Michael Oher - Briarcrest
Greg Hardy - Briarcrest
***Brandon Wright - Brentwood Academy

^{***}Denotes MVP



March 3 - March 6, 2004 · Allen Arena - Lispcomb University - Nashville, TN



2004 DIVISION II STATE BOYS BASKETBALL TOURNAMENT

Sponsored by: Baptist Sports Medicine

Lipscomb University - Allen Arena - Nashville, TN March 3, 2004

Brentwood Academy Eagles vs. Baylor Red Raiders

BOX SCORE

Brentwood Academy vs. Baylor March 3, 2004 - 1:30 PM CST

| VISI | TORS: | Baylo |
|------|-------|-------|

| | ТОТ | -FG | 3-1 | PT | | | REB | OUNI | os | | | | | | |
|----------------|-----|-----|-----|------|-----|-----|-----|------|-----|----|----|---|----|-----|---|
| Player Name | FG | FGA | FG | FGA | FT | FTA | OF | DE | TOT | PF | TP | Α | TO | BLK | S |
| 5 Joseph, D | 2 | 8 | | 1 3 | 0 | 0 | 0 | 2 | 2 | 0 | 7 | 0 | 0 | 0 | 2 |
| 20 Robinson, R | 1 | 2 | | 0 (| 0 | 0 | 0 | 0 | 0 | 0 | 2 | 0 | 0 | 0 | C |
| 22 Plavich, A | 0 | 0 | | 4 8 | 0 | 0 | 0 | 1 | 1 | 0 | 12 | 1 | 1 | 0 | 1 |
| 30 Flint, D | 0 | 0 | | 0 1 | 0 | 0 | 0 | 1 | 1 | 1 | 0 | 0 | 1 | 1 | 1 |
| 32 Jones, M | 1 | 8 | | 0 2 | 2 0 | 0 | 2 | 1 | 3 | 3 | 2 | 2 | 1 | 1 | 1 |
| 34 Adams, J | 6 | 14 | | 0 1 | 1 | 3 | 3 | 8 | 11 | 4 | 13 | 0 | 2 | 3 | 0 |
| 44 Tindell, T | 4 | 5 | | 0 1 | 1 | 2 | 2 | 3 | 5 | 3 | 9 | 0 | 4 | 0 | 1 |
| TEAM | | • | | | | | | | 0 | | | - | - | | |
| Totals | 14 | 37 | | 5 16 | 2 | 5 | 7 | 16 | 23 | 11 | 45 | 3 | 9 | 5 | 6 |

 TOTAL FG% 1st Half:
 44.4%
 2nd Half:
 30.0% Game:
 37.8%

 3-Pt. FG% 1st Half:
 40.0%
 2nd Half:
 27.3% Game:
 31.3%

 F Throw % 1st Half:
 33.3%
 2nd Half:
 50.0% Game:
 40.0%

| HOME: Brentwood Academy | | | | | | | | | | | | | | | |
|-------------------------|-----|-----|-----|-----|----|-----|-----|------|-----|----|----|---|----|-----|---|
| | TOT | -FG | 3-P | Т | | | REB | JUUC | os | | | | | | |
| Player Name | FG | FGA | FG | FGA | FT | FTA | OF | DE T | ТОТ | PF | TP | Α | TO | BLK | S |
| 5 Beasley, M | 2 | 3 | 0 | 2 | 0 | 2 | 0 | 0 | 0 | 0 | 4 | 1 | 0 | 0 | 0 |
| 10 Revellette, M | 0 | 0 | 2 | 3 | 1 | 0 | 0 | 1 | 1 | 1 | 7 | 5 | 1 | 0 | 0 |
| 11 Townsend, T | 0 | 0 | 0 | 0 | 0 | 0 | 0 | 2 | 2 | 1 | 0 | 0 | 1 | 0 | 0 |
| 12 Kottas, B | 0 | 2 | 1 | 2 | 0 | 0 | 0 | 1 | 1 | 0 | 3 | 0 | 1 | 0 | 0 |
| 20 Brown, B | 0 | 1 | 1 | 2 | 0 | 0 | 1 | 1 | 2 | 0 | 3 | 0 | 0 | 1 | 0 |
| 30 Garrett, J | 1 | 3 | 0 | 1 | 3 | 4 | 1 | 1 | 2 | 0 | 5 | 0 | 2 | 0 | 0 |
| 34 Wright, Brandon | 11 | 16 | 0 | 0 | 5 | 8 | 1 | 7 | 8 | 1 | 27 | 0 | 2 | 3 | 0 |
| 40 Turner, B | 2 | 5 | 0 | 1 | 0 | 1 | 3 | 4 | 7 | 1 | 4 | 0 | 4 | 0 | 0 |
| 42 Wright, Brian | 0 | 4 | 0 | 0 | 0 | 0 | 1 | 0 | 1 | 0 | 0 | 0 | 1 | 0 | 0 |
| 44 Ralls, B | 0 | 1 | 0 | 0 | 1 | 2 | 0 | 4 | 4 | 0 | 1 | 0 | 1 | 0 | 0 |
| TEAM | | | | | | | | | 0 | | | | | | |
| Totals | 16 | 35 | 4 | 11 | 10 | 17 | 7 | 21 | 28 | 4 | 54 | 6 | 13 | 4 | 0 |

| TOTAL FG% 1st Half: | 46.7% | 2nd Half: | 45.0% Game: | 45.7% |
|---------------------|--------|-----------|-------------|-------|
| 3-Pt. FG% 1st Half: | 28.6% | 2nd Half: | 50.0% Game: | 36.4% |
| F Throw % 1st Half: | 100.0% | 2nd Half: | 50.0% Game: | 58.8% |

| Technical Fouls: | | | | | |
|-------------------|-----|-----|-----|-----|-------|
| Score by Periods | 1st | 2nd | 3rd | 4th | Total |
| Baylor | 16 | 7 | 10 | 12 | 45 |
| Brentwood Academy | 16 | 6 | 18 | 14 | 54 |

2004 DIVISION II STATE BOYS BASKETBALL TOURNAMENT

Sponsored by: Baptist Sports Medicine

Lipscomb University - Allen Arena - Nashville, TN March 5, 2004

Brentwood Academy vs. Bishop Byrne

BOX SCORE

Brentwood Academy vs. Bishop Byrne March 5, 2004 - 1:30 PM CST

| VICI | Duantura | ۸ | |
|------|------------------|------|------|
| V151 | Brentwood | Acao | iemv |

| | TOT | -FG | 3-P | T | | | REBO | UND | S | | | | | | |
|-----------------|-----|-----|-----|-----|------|-----|------|------|-----|----|----|----|----|-----|---|
| ## Player Name | FG | FGA | FG | FGA | FT F | -TA | OF | DE 1 | ГОТ | PF | TP | Α | TO | BLK | S |
| 5 Beasley, M | 1 | 2 | 1 | 1 | 4 | 4 | 2 | 1 | 3 | 2 | 9 | 1 | 3 | 0 | 0 |
| 10 Revelette, M | 0 | 0 | 0 | 3 | 0 | 0 | 0 | 1 | 1 | 1 | 0 | 5 | 0 | 0 | 1 |
| 11 Townsend, T | 0 | 0 | 0 | 3 | 0 | 0 | 1 | 0 | 1 | 0 | 0 | 0 | 0 | 0 | 0 |
| 12 Kottas, B | 0 | 0 | 0 | 0 | 1 | 2 | 0 | 1 | 1 | 0 | 1 | 1 | 3 | 0 | 0 |
| 20 Brown, B | 0 | 0 | 0 | 0 | 0 | 0 | 0 | 1 | 1 | 1 | 0 | 0 | 2 | 0 | 0 |
| 30 Garrett, J | 2 | 4 | 0 | 1 | 0 | 0 | 1 | 2 | 3 | 1 | 4 | 2 | 1 | 0 | 0 |
| 34 Wright, B | 7 | 12 | 0 | 0 | 7 | 8 | 2 | 7 | 9 | 0 | 21 | 1 | 1 | 0 | 0 |
| 40 Turner, B | 7 | 11 | 0 | 0 | 2 | 3 | 6 | 2 | 8 | 1 | 16 | 0 | 2 | 4 | 0 |
| 42 Wright, B | 1 | 2 | 0 | 0 | 0 | 2 | 1 | 2 | 3 | 0 | 2 | 1 | 0 | 0 | 0 |
| 44 Ralls, B | 0 | 0 | 0 | 0 | 0 | 0 | 0 | 0 | 0 | 0 | 0 | 0 | 1 | 0 | 0 |
| 50 Loftin, B | 0 | 0 | 0 | 0 | 0 | 0 | 0 | 0 | 0 | 0 | 0 | 0 | 0 | 0 | 0 |
| TEAM | | | | | | | | | 0 | | | | | | |
| Totals | 18 | 31 | 1 | 8 | 14 | 19 | 13 | 17 | 30 | 6 | 53 | 11 | 13 | 4 | 1 |

| TOTAL FG% 1st Half: | 8 | 11 | 72.7% 2 Hlf. | 9 | 20 | 45.0% Game: | 58.1% |
|---------------------|---|----|--------------|---|----|-------------|-------|
| 3-Pt. FG% 1st Half: | 1 | 7 | 14.3% 2 Hlf. | 0 | 1 | 0.0% Game: | 12.5% |
| F Throw % 1st Half: | 8 | 9 | 88.9% 2 Hlf. | 5 | 10 | 50.0% Game: | 73.7% |

| HO Bishop Byrne | | | | | | | | | | | | | | | |
|-----------------|-----|-----|-----|-----|----|-----|------|------|-----|----|----|---|----|-----|---|
| | TOT | -FG | 3-P | Т | | | REBO | DUND | S | | | | | | |
| ## Player Name | FG | FGA | FG | FGA | FT | FTA | OF | DE | TOT | PF | TP | Α | TO | BLK | S |
| 10 Thaxton, J | 1 | 2 | 0 | 0 | 0 | 0 | 1 | 2 | 3 | 1 | 2 | 0 | 1 | 0 | 0 |
| 11 Hampton, C | 2 | 8 | 2 | 9 | 1 | 2 | 1 | 0 | 1 | 2 | 11 | 3 | 5 | 0 | 1 |
| 12 Duckett, S | 0 | 0 | 0 | 0 | 0 | 0 | 0 | 0 | 0 | 0 | 0 | 0 | 0 | 1 | 0 |
| 15 Yates, M | 4 | 7 | 0 | 1 | 0 | 0 | 0 | 1 | 1 | 3 | 8 | 0 | 0 | 0 | 0 |
| 20 Clayton, J | 0 | 0 | 0 | 0 | 0 | 0 | 0 | 0 | 0 | 0 | 0 | 0 | 0 | 0 | 0 |
| 21 Knox, A | 1 | 4 | 0 | 2 | 0 | 0 | 3 | 2 | 5 | 2 | 2 | 0 | 3 | 0 | 1 |
| 22 Gardner, B | 3 | 9 | 0 | 1 | 0 | 0 | 4 | 1 | 5 | 2 | 6 | 0 | 0 | 0 | 3 |
| 24 Yates, M | 0 | 0 | 0 | 0 | 0 | 0 | 0 | 0 | 0 | 0 | 0 | 0 | 0 | 0 | 0 |
| 32 Stallings, G | 1 | 7 | 1 | 1 | 2 | 2 | 2 | 1 | 3 | 4 | 7 | 0 | 0 | 0 | 1 |
| 43 Thigpen, A | 0 | 0 | 0 | 0 | 0 | 0 | 0 | 0 | 0 | 1 | 0 | 0 | 0 | 0 | 1 |
| 44 Clayton, R | 0 | 0 | 0 | 0 | 0 | 0 | 0 | 1 | 1 | 0 | 0 | 0 | 0 | 0 | 0 |
| TEAM | | - | | | | | | | 0 | | | | | | |
| Totals | 12 | 37 | 3 | 14 | 3 | 4 | 11 | 8 | 19 | 15 | 36 | 3 | 9 | 1 | 7 |

| TOTAL FG% 1st Half: | 7 | 19 | 36.8% 2 Hlf: | 5 | 18 | 27.8% Game: | 32.4% |
|---------------------|---|----|--------------|---|----|-------------|-------|
| 3-Pt. FG% 1st Half: | 2 | 8 | 25.0% 2 Hlf: | 1 | 6 | 16.7% Game: | 21.4% |
| F Throw % 1st Half: | 1 | 2 | 50.0% 2 Hlf: | 3 | 4 | 75.0% Game: | 75.0% |

Technical Fouls: Score by Periods 1st 2nd 3rd 4th Total Brentwood Academy 18 15 53 9 11 Bishop Byrne 13 36 8 9 6

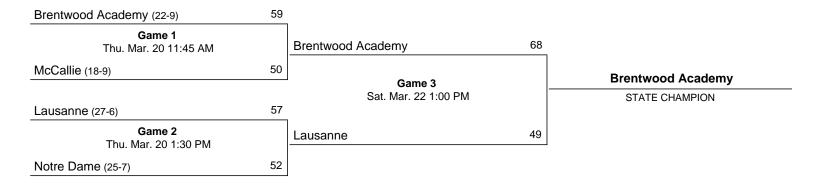
OFFICIAL BASKETBALL BOX SCORE -- G A M E T O T A L S Christian Brothers High School vs Brentwood Academy 3/6/04 2:30 PM at Lipscomb University ______ VISITORS: Christian Brothers High School 24-11 6 2 8 13 51 0 10 8 12 11 18 29 15 34 0 6 0 7 160 TOTALS TOTAL FG% 1st Half: 7-25 .280 2nd Half: 6-26 .231 Game: .255 DEADBALL 3-Pt. FG% 1st Half: 0- 3 .000 2nd Half: 0- 7 .000 Game: .000 REBOUNDS F Throw % 1st Half: 0-1 .000 2nd Half: 8-11 .727 Game: .667 1 ._____ HOME TEAM: Brentwood Academy 27-7 54 Chad Taylor 0 0 0 0 0 0 0 0 0 0 0 0 0 0 0 TEAM 1 1 2 2 20 43 4 11 7 10 7 30 37 14 51 6 14 2 0 160 TOTAL FG% 1st Half: 7-23 .304 2nd Half: 13-20 .650 Game: .465 DEADBALL 3-Pt. FG% 1st Half: 2-7 .286 2nd Half: 2-4 .500 Game: .364 REBOUNDS F Throw % 1st Half: 3-4 .750 2nd Half: 4-6 .667 Game: .700 1 OFFICIALS: Dan Boykin, Brian Carpenter, Keith Wish TECHNICAL FOULS: Christian Brothers High School- none Brentwood Academy - none ATTENDANCE: ATTENDANCE: SCORE BY PERIODS: 1st 2nd 3rd 4th OT1 OT2 TOTAL Christian Brothers High School 4 10 12 8 34
Brentwood Academy 9 10 19 13 51

Brentwood Academy

^{#34} Jonathan Adams (Baylor), #11 Charles Hampton (Bishop), #22 Brandon Gardner (Bishop), #11 Kent Austeu (Briar), #50 Michael Oher (Briar), #32 Chris Mosby (CBHS), #40 Barry Turner (BA), #22 Kenneth Gumbel (CBHS), #5 Michael Beasley (BA), #34 Brandon Wright (BA) *MVP



March 20 - March 22, 2003 - Murphy Center - MTSU - Murfreesboro, TN



VISITORS: McCallie Blue Tornado 18-9 TOT-FG 3-PT REBOUNDS
Player Name FG-FGA FG-FGA FT-FTA OF DE TOT PF TP A TO BLK S MIN TOTAL FG% 1st Half: 6-33 18.2% 2nd Half: 11-30 36.7% Game: 27.0% DEADB 3-Pt. FG% 1st Half: 1-16 6.3% 2nd Half: 5-17 29.4% Game: 18.2% REBS F Throw % 1st Half: 3-4 75.0% 2nd Half: 7-10 70.0% Game: 71.4% 2 -----TOTAL FG% 1st Half: 13-26 50.0% 2nd Half: 10-24 41.7% Game: 46.0% DEADB 3-Pt. FG% 1st Half: 0-3 0.0% 2nd Half: 1-4 25.0% Game: 14.3% REBS F Throw % 1st Half: 2-2 100 % 2nd Half: 10-18 55.6% Game: 60.0% 4 Officials: Technical fouls: McCallie Blue Tornado-None. Brentwood Acadmey Eagles-None. Attendance: Score by Periods 1st 2nd 3rd 4th Total McCallie Blue Tornado...... 2 14 16 18 - 50 Brentwood Acadmey Eagles..... 18 10 12 19 - 59

Points in the paint-MS 12,BA 28. Points off turnovers-MS 14,BA 10. 2nd chance points-MS 1,BA 10. Fast break points-MS 2,BA 0. Bench points-MS 5,BA 20. Score tied-0 times. Lead changes-0 times.

Play-By-Play McCallie Blue Tornado vs Brentwood Acadmey Eagles 03/20/03 11:45 a.m. at Murfreesboro, Tenn. - Murphy Center

| 1st PERIOD Play-by-Play (Page 1) HOME TEAM: Brentwood Acadmey Ea | TIME | SCORE | MAR | VISITORS: McCallie Blue Tornad |
|---|----------------|-------|------|--|
| | | | | |
| TURNOVR by Beasley, Michael | 07:50 | | | |
| | 07:50 | | | STEAL by Hilt, Lee |
| | 07:45 | | | MISSED 3 PTR by Suddath, Josh REBOUND (OFF) by Connors, Michael |
| | 07:45 07:39 | | | MISSED JUMPER by Connors, Michael |
| BLOCK by Wright, Brandon | 07:39 | | | MISSED COMPER by Commons, Michael |
| REBOUND (DEF) by Wright, Brandon | 07:36 | | | |
| MISSED JUMPER by Wright, Brandon | 07:17 | | | |
| REBOUND (OFF) by Slay, Chris | 07:17 | | | |
| GOOD! LAYUP by Slay, Chris | 07:14 | 2-0 | н 2 | |
| | 07:03 | | | MISSED 3 PTR by Keith, Graeme |
| | 07:03 | | | REBOUND (OFF) by Suddath, Josh |
| | 06:58 | | | MISSED 3 PTR by DeVane, Taylor |
| REBOUND (DEF) by Wright, Brandon | 06:58 | | | |
| GOOD! LAYUP by Slay, Chris | 06:38 | | H 4 | |
| | 06:21 | | | MISSED JUMPER by Suddath, Josh |
| | 06:21 | | | REBOUND (OFF) by Keith, Graeme |
| FOUL by Slay, Chris | 06:18 | | | THE PROPERTY OF THE PROPERTY O |
| MIDNOVD has Helbergh Doorid | 06:14 | | | TURNOVR by Connors, Michael |
| TURNOVR by Holbert, David | 06:02 06:00 | | | CMENI he Cuddath Toch |
| | 05:53 | | | STEAL by Suddath, Josh MISSED 3 PTR by Connors, Michael |
| REBOUND (DEF) by Little, Bruce | 05:53 | | | MISSED 3 FIR by Connors, Michael |
| MISSED JUMPER by Little, Bruce | 05:46 | | | |
| REBOUND (OFF) by Holbert, David | 05:46 | | | |
| MISSED JUMPER by Holbert, David | 05:43 | | | |
| 1 | 05:43 | | | REBOUND (DEF) by DeVane, Taylor |
| FOUL by Little, Bruce | 05:43 | | | |
| - · · · · · · · · · · · · · · · · · · · | 05:13 | | | MISSED JUMPER by Connors, Michael |
| REBOUND (DEF) by Dunlap, King | 05:13 | | | |
| TURNOVR by Revelette, Mason | 05:04 | | | |
| | 05:03 | | | STEAL by Remillard, Corey |
| | 04:54 | | | TIMEOUT 30sec |
| | 04:47 | | | TURNOVR by Connors, Michael |
| MISSED 3 PTR by Bone, Joshua | 04:29 | | | |
| REBOUND (OFF) by Turner, Barry | 04:29 | | | EOUI ha Dellera Marilan |
| GOOD! JUMPER by Wright, Brandon | 04:27 04:13 | 6 0 | н 6 | FOUL by DeVane, Taylor |
| GOOD: JOMFER DY WITGHT, BIANGON | 04:13 | 0-0 | по | TURNOVR by DeVane, Taylor |
| STEAL by Turner, Barry | 04:07 | | | Toknovik by bevalle, Taylor |
| GOOD! LAYUP by Turner, Barry | 04:03 | 8-0 | н 8 | |
| Soop. Enter by farmer, barry | 03:46 | 0 0 | 11 0 | MISSED 3 PTR by White, Kyle |
| REBOUND (DEF) by Wright, Brandon | 03:46 | | | , , , , , , , , , , , , , , , , , , , |
| | 03:38 | | | FOUL by Newman, Noah |
| MISSED JUMPER by Wright, Brandon | 03:26 | | | |
| REBOUND (OFF) by Slay, Chris | 03:26 | | | |
| MISSED JUMPER by Slay, Chris | 03:24 | | | |
| REBOUND (OFF) by Turner, Barry | 03:24 | | | |
| | 03:21 | | | FOUL by White, Kyle |
| GOOD! FT SHOT by Turner, Barry | 03:21 | | Н 9 | |
| GOOD! FT SHOT by Turner, Barry | 03:21 | 10-0 | Н 10 | |
| CHEAT has Chiffin Hallon | 03:21 | | | TURNOVR by Connors, Michael |
| STEAL by Griffin, Tyler GOOD! LAYUP by Griffin, Tyler | 03:21 03:21 | 12-0 | н 12 | |
| GOOD: DATOR BY GITTIII, TYTEE | 03:21 | 12-0 | п 12 | MISSED LAYUP by Keith, Graeme |
| | 03:21 | | | REBOUND (OFF) by Keith, Graeme |
| | 03:21 | | | MISSED LAYUP by Keith, Graeme |
| REBOUND (DEF) by Slay, Chris | 03:21 | | | indian, ordenic |
| MISSED 3 PTR by Griffin, Tyler | 03:21 | | | |
| REBOUND (OFF) by (TEAM) | 03:21 | | | |
| GOOD! JUMPER by Dunlap, King | | 14-0 | н 14 | |
| | | | | |

| ASSIST by Bone, Joshua | 03:15 02:50 02:50 | | | MISSED 3 PTR by Okpokowuruk, Ayanga REBOUND (OFF) by Defoor, Joel |
|-----------------------------------|-------------------------|------|------|--|
| FOUL by Bone, Joshua | 02:44 | | | , , , , |
| | 02:26 | | | MISSED 3 PTR by DeVane, Taylor |
| REBOUND (DEF) by Revelette, Mason | 02:26 | | | |
| TURNOVR by Little, Bruce | 02:00 | | | |
| | 01:41 | 14-2 | Н 12 | GOOD! JUMPER by Suddath, Josh |
| GOOD! JUMPER by Dunlap, King | 01:23 | 16-2 | Н 14 | |
| ASSIST by Revelette, Mason | 01:23 | | | |
| | 01:12 | | | MISSED 3 PTR by Suddath, Josh |
| REBOUND (DEF) by Mustin, Daren | 01:12 | | | |
| GOOD! JUMPER by Griffin, Tyler | 01:04 | 18-2 | н 16 | |
| ASSIST by Revelette, Mason | 01:04 | | | |
| | 00:58 | | | FOUL by Newman, Noah |
| | 00:58 | | | TURNOVR by Newman, Noah |
| TURNOVR by Griffin, Tyler | 00:44 | | | |
| | 00:27 | | | TURNOVR by Suddath, Josh |
| TURNOVR by Revelette, Mason | 00:05 | | | _ |
| | 00:00 | | | MISSED LAYUP by Remillard, Corey |
| REBOUND (DEF) by Slay, Chris | 00:00 | | | <u> </u> |

Brentwood Acadmey Eagles 18, McCallie Blue Tornado 2

| 1st period-only | InPaint | Pts-T/O | 2nd-Chc | FastBrk | BnchPts | Ties | Leads |
|----------------------|---------|---------|---------|---------|---------|------|-------|
| McCallie Blue Tornad | 0 | 2 | 0 | 0 | 0 | 0 | 0 |
| Brentwood Acadmey Ea | 10 | 6 | 8 | 0 | 4 | 0 | 0 |

| 2nd PERIOD Play-by-Play (Page 1) HOME TEAM: Brentwood Acadmey Ea | штмп | CCODE | MAD | VISITORS: McCallie Blue Tornad |
|--|-------|--------------|-------|---|
| nome ream: Brentwood Acadmey Ea | | SCORE | MAR | VISITORS: MCCallie blue formad |
| TURNOVR by Slay, Chris | 07:48 | | | |
| | 07:46 | | | STEAL by Suddath, Josh |
| | 07:38 | | | TURNOVR by Remillard, Corey |
| STEAL by Wright, Brandon | 07:37 | | | |
| TURNOVR by Slay, Chris | 07:25 | | | |
| | 07:16 | | | MISSED 3 PTR by Suddath, Josh |
| REBOUND (DEF) by Turner, Barry | 07:16 | | | |
| TURNOVR by Slay, Chris | 07:04 | | | |
| | 07:03 | | | STEAL by Connors, Michael |
| FOUL by Revelette, Mason | 06:52 | | | |
| | 06:52 | | | MISSED FT SHOT by Connors, Michael |
| | 06:52 | | | REBOUND (OFF) by (DEADBALL) |
| | | 18-3 | Н 15 | GOOD! FT SHOT by Connors, Michael |
| MISSED JUMPER by Wright, Brandon | 06:29 | | | |
| REBOUND (OFF) by Griffin, Tyler | 06:29 | | 45 | |
| GOOD! TIP-IN by Griffin, Tyler | | 20-3 | H 17 | |
| DEDOUND (DED) by Weekship December | 06:16 | | | MISSED 3 PTR by Suddath, Josh |
| REBOUND (DEF) by Wright, Brandon GOOD! JUMPER by Griffin, Tyler | 06:16 | 22.2 | н 19 | |
| GOOD: JOMPER by GIIIIII, Tyler | | 22-3 22-5 | | GOOD! LAYUP by Suddath, Josh |
| GOOD! LAYUP by Mustin, Daren | | 24-5 | | - · · · · · · · · · · · · · · · · · · · |
| GOOD. HATOI BY MUSCIN, Daten | | 24-8 | | GOOD! 3 PTR by Monroe, Zach |
| | 05:40 | | 11 10 | ASSIST by Remillard, Corey |
| GOOD! JUMPER by Revelette, Mason | | 26-8 | н 18 | |
| sees, comen at neverous, masen | | | | GOOD! LAYUP by Connors, Michael |
| | 05:11 | | | ASSIST by Remillard, Corey |
| TURNOVR by Mustin, Daren | 04:58 | | | |
| • | 04:56 | | | STEAL by Suddath, Josh |
| | 04:47 | 26-12 | Н 14 | GOOD! LAYUP by Suddath, Josh |
| TIMEOUT 30sec | 04:45 | | | |
| TURNOVR by Slay, Chris | 04:39 | | | |
| | 04:30 | | | MISSED 3 PTR by Keith, Graeme |
| REBOUND (DEF) by Bone, Joshua | 04:30 | | | |
| FOUL by Bone, Joshua | 04:15 | | | |
| TURNOVR by Bone, Joshua | 04:15 | | | |
| | 03:56 | | | MISSED 3 PTR by White, Kyle |
| REBOUND (DEF) by Slay, Chris | 03:56 | | | |
| | 03:46 | | | FOUL by DeVane, Taylor |
| | | | | |

| MISSED JUMPER by Little, Bruce | 03:37 | | | |
|--|----------------|-------|-------|---------------------------------------|
| | 03:37 | | | REBOUND (DEF) by Connors, Michael |
| DEDOUND (DEE) by Iithle Douge | 03:15 03:15 | | | MISSED 3 PTR by Suddath, Josh |
| REBOUND (DEF) by Little, Bruce MISSED JUMPER by Holbert, David | 03:15 | | | |
| MISSED JUMPER by Holbert, David | 03:06 | | | DEDOUND (DEE) by Conners Michael |
| FOUL by Holbert, David | 03:06 | | | REBOUND (DEF) by Connors, Michael |
| FOUL by Dunlap, King | 03:03 | | | |
| root by builtap, king | 02:55 | 26 12 | rr 10 | GOOD! FT SHOT by Suddath, Josh |
| | 02:55 | | | GOOD! FI SHOT by Suddath, Josh |
| | 02:33 | 20-14 | п 12 | FOUL by Newman, Noah |
| TURNOVR by Wright, Brandon | 02:44 | | | root by Newman, Noan |
| TORNOVE by Wilght, Brandon | 02:37 | | | MISSED JUMPER by Okpokowuruk, Ayanga |
| BLOCK by Dunlap, King | 02:14 | | | MISSED JUMPER by Orporowulur, Ayanga |
| Block by Duniap, King | 02:14 | | | REBOUND (OFF) by (TEAM) |
| | 02:14 | | | MISSED 3 PTR by Suddath, Josh |
| | 02:09 | | | REBOUND (OFF) by (TEAM) |
| | 01:53 | | | MISSED JUMPER by Okpokowuruk, Ayanga |
| REBOUND (DEF) by Wright, Brandon | 01:53 | | | mibolb completely onponowaran, myanga |
| TURNOVR by Wright, Brandon | 01:50 | | | |
| Totalovik by milgio, brandon | 01:49 | | | STEAL by Monroe, Zach |
| | 01:45 | | | MISSED JUMPER by Okpokowuruk, Ayanga |
| BLOCK by Wright, Brandon | 01:45 | | | |
| | 01:43 | | | REBOUND (OFF) by Suddath, Josh |
| | 01:37 | | | MISSED JUMPER by Remillard, Corey |
| | 01:37 | | | REBOUND (OFF) by Connors, Michael |
| | 01:33 | | | MISSED JUMPER by Connors, Michael |
| REBOUND (DEF) by Wright, Brandon | 01:33 | | | |
| GOOD! JUMPER by Mustin, Daren | 01:18 | 28-14 | Н 14 | |
| ASSIST by Little, Bruce | 01:18 | | | |
| | 00:55 | | | MISSED 3 PTR by Connors, Michael |
| REBOUND (DEF) by Dunlap, King | 00:55 | | | |
| MISSED 3 PTR by Bone, Joshua | 00:43 | | | |
| | 00:43 | | | REBOUND (DEF) by Suddath, Josh |
| | | 28-16 | Н 12 | GOOD! JUMPER by Okpokowuruk, Ayanga |
| | 00:25 | | | ASSIST by Keith, Graeme |
| MISSED JUMPER by Wright, Brandon | 00:14 | | | |
| | 00:14 | | | REBOUND (DEF) by Connors, Michael |
| DEDOUND (DEE) 1 | 00:06 | | | MISSED LAYUP by Remillard, Corey |
| REBOUND (DEF) by Turner, Barry | 00:06 | | | |
| MISSED JUMPER by Turner, Barry REBOUND (OFF) by Wright, Brandon | 00:00 | | | |
| KEDOUND (OFF) BY WILIGHT, Brandon | 00:00 | | | |

Brentwood Acadmey Eagles 28, McCallie Blue Tornado 16

| 2nd period-only | InPaint | Pts-T/O | 2nd-Chc | FastBrk | BnchPts | Ties | Leads |
|----------------------|---------|---------|---------|---------|---------|------|-------|
| McCallie Blue Tornad | 6 | 3 | 0 | 2 | 5 | 0 | 0 |
| Brentwood Acadmev Ea | 4 | 0 | 2 | 0 | 6 | 0 | 0 |

| 3rd PERIOD Play-by-Play (Page 1) HOME TEAM: Brentwood Acadmey Ea | TIME | SCORE | MAR | VISITORS: McCallie Blue Tornad |
|--|-------|-------|------|-----------------------------------|
| | 07:53 | | | FOUL by DeVane, Taylor |
| MISSED JUMPER by Slay, Chris | 07:39 | | | |
| | 07:39 | | | REBOUND (DEF) by Connors, Michael |
| | 07:27 | 28-19 | Н 9 | GOOD! 3 PTR by Suddath, Josh |
| | 07:27 | | | ASSIST by Remillard, Corey |
| GOOD! JUMPER by Wright, Brandon | 07:06 | 30-19 | н 11 | |
| | 06:57 | 30-22 | Н 8 | GOOD! 3 PTR by Suddath, Josh |
| TURNOVR by Slay, Chris | 06:45 | | | |
| | 06:44 | | | STEAL by DeVane, Taylor |
| FOUL by Slay, Chris | 06:37 | | | - · · · · · · · |
| | 06:22 | | | MISSED JUMPER by Keith, Graeme |
| BLOCK by Wright, Brandon | 06:22 | | | - |
| REBOUND (DEF) by Little, Bruce | 06:21 | | | |
| , , , | 06:10 | | | FOUL by Connors, Michael |
| GOOD! JUMPER by Turner, Barry | 06:06 | | | <u>-</u> |
| FOUL by Mustin, Daren | 05:41 | | | |
| ,, | 05:30 | | | MISSED JUMPER by Connors, Michael |
| | 30.00 | | | |

| REBOUND (DEF) by Little, Bruce | 05:30 | | | |
|---|-------|-------|------|---|
| | 05:29 | | | FOUL by White, Kyle |
| MISSED JUMPER by Mustin, Daren | 05:16 | | | |
| | 05:16 | | | REBOUND (DEF) by Connors, Michael |
| | 05:07 | | | MISSED 3 PTR by White, Kyle |
| REBOUND (DEF) by Dunlap, King | 05:07 | | | |
| GOOD! LAYUP by Little, Bruce | 04:56 | 34-22 | н 12 | |
| <u>-</u> | 04:34 | 34-24 | н 10 | GOOD! LAYUP by Suddath, Josh |
| FOUL by Mustin, Daren | 04:34 | | | <u>-</u> |
| - | 04:34 | | | MISSED FT SHOT by Suddath, Josh |
| REBOUND (DEF) by Dunlap, King | 04:34 | | | - · · · · · · · · · · · · · · · · · · · |
| GOOD! JUMPER by Little, Bruce | 04:25 | 36-24 | н 12 | |
| ASSIST by Revelette, Mason | 04:25 | | | |
| • | 04:14 | | | MISSED 3 PTR by DeVane, Taylor |
| REBOUND (DEF) by (TEAM) | 04:14 | | | |
| TURNOVR by Bone, Joshua | 04:09 | | | |
| • • | 04:08 | | | STEAL by Monroe, Zach |
| | 03:51 | 36-27 | н 9 | GOOD! 3 PTR by Suddath, Josh |
| | 03:51 | | | ASSIST by Defoor, Joel |
| MISSED JUMPER by Wright, Brandon | 03:21 | | | , |
| 1 | 03:21 | | | REBOUND (DEF) by Connors, Michael |
| FOUL by Slay, Chris | 03:17 | | | , , , |
| 1 1, | 03:10 | 36-29 | н 7 | GOOD! JUMPER by DeVane, Taylor |
| MISSED JUMPER by Slay, Chris | 02:45 | | | |
| 1 1, | 02:45 | | | REBOUND (DEF) by DeVane, Taylor |
| FOUL by Wright, Brandon | 02:44 | | | |
| | 02:26 | 36-31 | Н 5 | GOOD! JUMPER by Suddath, Josh |
| | 02:22 | | | TIMEOUT TEAM |
| GOOD! LAYUP by Turner, Barry | 02:11 | 38-31 | н 7 | |
| ASSIST by Wright, Brandon | 02:11 | | | |
| | 02:01 | | | TURNOVR by Monroe, Zach |
| MISSED 3 PTR by Revelette, Mason | 01:18 | | | - |
| _ | 01:18 | | | REBOUND (DEF) by Connors, Michael |
| | 00:57 | | | MISSED 3 PTR by Suddath, Josh |
| | 00:57 | | | REBOUND (OFF) by Remillard, Corey |
| FOUL by Holbert, David | 00:45 | | | |
| • | 00:45 | | | MISSED FT SHOT by DeVane, Taylor |
| | 00:45 | | | REBOUND (OFF) by (DEADBALL) |
| | 00:45 | 38-32 | н 6 | GOOD! FT SHOT by DeVane, Taylor |
| GOOD! LAYUP by Turner, Barry | 00:37 | | н 8 | |
| ASSIST by Mustin, Daren | 00:37 | | | |
| - | 00:21 | | | MISSED 3 PTR by Keith, Graeme |
| | 00:21 | | | REBOUND (OFF) by Newman, Noah |
| | 00:17 | | | MISSED LAYUP by Newman, Noah |
| REBOUND (DEF) by Turner, Barry | 00:17 | | | - · |
| - · · · · · · · · · · · · · · · · · · · | 00:16 | | | FOUL by Connors, Michael |
| | | | | |

Brentwood Acadmey Eagles 40, McCallie Blue Tornado 32

| 3rd period-only | InPaint | Pts-T/O | 2nd-Chc | FastBrk | BnchPts | Ties | Leads |
|----------------------|---------|---------|---------|---------|---------|------|-------|
| McCallie Blue Tornad | 2 | 3 | 1 | 0 | 0 | 0 | 0 |
| Brentwood Acadmev Ea | 10 | 0 | 0 | 0 | 4 | 0 | 0 |

| 4th PERIOD Play-by-Play (Page 1) HOME TEAM: Brentwood Acadmey Ea | TIME | SCORE | MAR | VISITORS: McCallie Blue Tornad |
|---|-------|-------|------|---------------------------------|
| GOOD! JUMPER by Wright, Brandon | 07:57 | 42-32 | н 10 | |
| | 07:43 | | | MISSED LAYUP by Suddath, Josh |
| BLOCK by Wright, Brandon | 07:43 | | | |
| | 07:41 | | | REBOUND (OFF) by DeVane, Taylor |
| | 07:40 | | | MISSED 3 PTR by DeVane, Taylor |
| REBOUND (DEF) by Mustin, Daren | 07:40 | | | |
| MISSED JUMPER by Wright, Brandon | 07:29 | | | |
| REBOUND (OFF) by Mustin, Daren | 07:29 | | | |
| MISSED LAYUP by Mustin, Daren | 07:17 | | | |
| | 07:17 | | | REBOUND (DEF) by Monroe, Zach |
| | 07:17 | | | TURNOVR by Monroe, Zach |
| MISSED 3 PTR by Bone, Joshua | 07:12 | | | |
| REBOUND (OFF) by Griffin, Tyler | 07:12 | | | |
| | | | | |

| WEGGER TIMES IN CALLES | 07.00 | | | |
|---|----------------|--------|-------|--|
| MISSED JUMPER by Griffin, Tyler REBOUND (OFF) by Turner, Barry | 07:08 07:00 | | | |
| MISSED JUMPER by Turner, Barry | 07:00 | | | |
| REBOUND (OFF) by Wright, Brandon | 07:00 | | | |
| MISSED JUMPER by Wright, Brandon | 07:00 | | | |
| REBOUND (OFF) by (TEAM) | 07:00 | | | |
| FOUL by Wright, Brandon | 06:51 | | | |
| TURNOVR by Wright, Brandon | 06:51 06:47 | | | MICCED 2 DED his Cuddeth Tech |
| | 06:47 | | | MISSED 3 PTR by Suddath, Josh REBOUND (OFF) by Monroe, Zach |
| | 06:44 | | | MISSED LAYUP by Monroe, Zach |
| REBOUND (DEF) by Griffin, Tyler | 06:44 | | | misself liner of member, lash |
| MISSED JUMPER by Wright, Brandon | 06:19 | | | |
| | 06:19 | | | REBOUND (DEF) by DeVane, Taylor |
| | 06:03 | | | FOUL by Suddath, Josh |
| | 06:03 | 4.4.00 | 10 | TURNOVR by Suddath, Josh |
| GOOD! JUMPER by Dunlap, King | 05:50 05:50 | 44-32 | H 12 | |
| ASSIST by Slay, Chris | 05:30 | | | TURNOVR by DeVane, Taylor |
| | 05:36 | | | TIMEOUT TEAM |
| | 05:31 | | | FOUL by Remillard, Corey |
| | 05:23 | | | FOUL by Monroe, Zach |
| MISSED FT SHOT by Dunlap, King | 05:23 | | | |
| REBOUND (OFF) by (DEADBALL) | 05:23 | | | |
| MISSED FT SHOT by Dunlap, King | 05:23 | | | |
| | 05:23 05:13 | 11 25 | π 0 | REBOUND (DEF) by Remillard, Corey |
| | 05:13 | 44-33 | пэ | GOOD! 3 PTR by Connors, Michael ASSIST by Remillard, Corey |
| TURNOVR by Dunlap, King | 05:05 | | | nester by nemittata, core, |
| 1 1, 3 | 05:05 | | | STEAL by Monroe, Zach |
| FOUL by Dunlap, King | 05:05 | | | _ |
| | 05:05 | | | MISSED FT SHOT by Monroe, Zach |
| REBOUND (DEF) by Turner, Barry | 05:05 | | | |
| GOOD! FT SHOT by Slay, Chris | 04:53 04:53 | 45-35 | TT 10 | FOUL by Suddath, Josh |
| MISSED FT SHOT by Slay, Chris | 04:53 | 45-55 | п 10 | |
| middle ii dhoi by diay, chiis | 04:53 | | | REBOUND (DEF) by Keith, Graeme |
| | 04:51 | 45-38 | н 7 | GOOD! 3 PTR by Suddath, Josh |
| | 04:51 | | | ASSIST by DeVane, Taylor |
| | 04:33 | | | FOUL by Newman, Noah |
| GOOD! FT SHOT by Slay, Chris | 04:27 | 46-38 | Н 8 | |
| MISSED FT SHOT by Slay, Chris REBOUND (OFF) by Turner, Barry | 04:27 04:27 | | | |
| MISSED LAYUP by Turner, Barry | 04:27 | | | |
| MISSED BATOL By Turner, Barry | 04:26 | | | REBOUND (DEF) by Connors, Michael |
| FOUL by Little, Bruce | 04:21 | | | , , , |
| | 04:21 | | | GOOD! FT SHOT by Connors, Michael |
| | 04:21 | | | GOOD! FT SHOT by Connors, Michael |
| GOOD! 3 PTR by Turner, Barry | 04:11 | 49-40 | Н 9 | |
| ASSIST by Mustin, Daren | 04:11 03:53 | | | MICCED TUMBED by Dollars Haviler |
| | 03:53 | | | MISSED JUMPER by DeVane, Taylor REBOUND (OFF) by Remillard, Corey |
| | 03:48 | | | MISSED JUMPER by Remillard, Corey |
| REBOUND (DEF) by Mustin, Daren | 03:48 | | | , , , |
| GOOD! JUMPER by Wright, Brandon | 03:37 | 51-40 | н 11 | |
| ASSIST by Mustin, Daren | 03:37 | | | |
| | 03:25 | | | MISSED 3 PTR by DeVane, Taylor |
| REBOUND (DEF) by Wright, Brandon TURNOVR by Bone, Joshua | 03:25 03:13 | | | |
| TORNOVE BY Boile, Joshua | 03:13 | | | STEAL by Keith, Graeme |
| | 03:09 | | | MISSED 3 PTR by Keith, Graeme |
| | 03:09 | | | REBOUND (OFF) by (TEAM) |
| | 03:04 | | | MISSED 3 PTR by Suddath, Josh |
| REBOUND (DEF) by Griffin, Tyler | 03:04 | | | |
| MISSED 3 PTR by Griffin, Tyler | 02:52 | | | DEDOUND (DEE) 1 D-17- |
| FOUL by Slay, Chris | 02:52 02:36 | | | REBOUND (DEF) by DeVane, Taylor |
| TOOL DY STAY, CHIIS | 02:36 | 51-41 | н 1∩ | GOOD! FT SHOT by Suddath, Josh |
| | 02:36 | | | GOOD! FT SHOT by Suddath, Josh |
| TIMEOUT TEAM | 02:34 | | | - |
| FOUL by Bone, Joshua | 02:34 | | | |
| | | | | |

| TURNOVR by Bone, Joshua | 02:34 | | | |
|------------------------------------|----------------|-------|-------|-----------------------------------|
| | 02:34 | 51-43 | н 8 | GOOD! FT SHOT by Remillard, Corey |
| | 02:34 | | | GOOD! FT SHOT by Remillard, Corey |
| TURNOVR by Wright, Brandon | 02:06 | | | |
| <u> </u> | 02:05 | | | STEAL by DeVane, Taylor |
| | 02:03 | 51-46 | Н 5 | GOOD! LAYUP by Suddath, Josh |
| | 02:03 | | | ASSIST by DeVane, Taylor |
| | 01:43 | | | FOUL by DeVane, Taylor |
| GOOD! FT SHOT by Turner, Barry | 01:43 | 52-46 | Н 6 | |
| GOOD! FT SHOT by Turner, Barry | 01:43 | 53-46 | н 7 | |
| | 01:33 | | | MISSED 3 PTR by Suddath, Josh |
| REBOUND (DEF) by (TEAM) | 01:33 | | | |
| | 01:12 | | | FOUL by Suddath, Josh |
| GOOD! FT SHOT by Revelette, Mason | 01:12 | 54-46 | Н 8 | |
| GOOD! FT SHOT by Revelette, Mason | 01:12 | 55-46 | н 9 | |
| | 01:12 | | | TURNOVR by Connors, Michael |
| STEAL by Turner, Barry | 01:12 | | | |
| | 01:12 | | | FOUL by DeVane, Taylor |
| GOOD! FT SHOT by Turner, Barry | 01:12 | 56-46 | Н 10 | |
| GOOD! FT SHOT by Turner, Barry | 01:12 | 57-46 | Н 11 | |
| | 01:07 | | | MISSED 3 PTR by Suddath, Josh |
| REBOUND (DEF) by Revelette, Mason | 01:07 | | | |
| | 01:04 | | | FOUL by Remillard, Corey |
| MISSED FT SHOT by Revelette, Mason | 01:04 | | | |
| REBOUND (OFF) by (DEADBALL) | 01:04 | | | |
| GOOD! FT SHOT by Revelette, Mason | | 58-46 | Н 12 | |
| | 01:02 | | | TURNOVR by Suddath, Josh |
| STEAL by Wright, Brandon | 01:01 | | | |
| TURNOVR by Revelette, Mason | 00:37 | | | |
| | 00:25 | 58-48 | н 10 | GOOD! JUMPER by Suddath, Josh |
| | 00:24 | | | TIMEOUT 30sec |
| TIMEOUT TEAM | 00:24 | | | 1 C 1 |
| MIGGED THE OWNER IN TO THE M | 00:24 | | | FOUL by Defoor, Joel |
| MISSED FT SHOT by Revelette, Mason | 00:24 | | | |
| REBOUND (OFF) by (DEADBALL) | 00:24 | FO 40 | 11 11 | |
| GOOD! FT SHOT by Revelette, Mason | 00:24 | 59-48 | Н 11 | |
| | 00:23 00:17 | | | MISSED 3 PTR by Suddath, Josh |
| | | | | REBOUND (OFF) by Monroe, Zach |
| CHEAT by Donalow Michael | 00:10 00:10 | | | TURNOVR by Monroe, Zach |
| STEAL by Beasley, Michael | 00:10 | | | FOUL by Keith, Graeme |
| MISSED FT SHOT by Beasley, Michael | 00:10 | | | room by Kerth, Graeme |
| REBOUND (OFF) by (DEADBALL) | 00:10 | | | |
| MISSED FT SHOT by Beasley, Michael | 00:10 | | | |
| micond it shot by beastey, michael | 00:10 | | | REBOUND (DEF) by Connors, Michael |
| | 00:10 | 59-50 | н 9 | |
| | 00:09 | 33 30 | 11) | ASSIST by Remillard, Corey |
| | 00.00 | | | 1.0.2.2.1 by nomittata, corey |

Brentwood Acadmey Eagles 59, McCallie Blue Tornado 50

| 4th period-only | InPaint | Pts-T/O | 2nd-Chc | FastBrk | BnchPts | Ties | Leads |
|----------------------|---------|---------|---------|---------|---------|------|-------|
| McCallie Blue Tornad | 4 | 6 | 0 | 0 | 0 | 0 | 0 |
| Brentwood Acadmey Ea | 4 | 4 | 0 | 0 | 6 | 0 | 0 |

| POINTS OFF TURNOVERS | 1 | 2 | 3 | 4 | _ | Tot | |
|--------------------------|----|---|----|---|---|-----|--|
| McCallie Blue Tornado | 2 | 3 | 3 | 6 | _ | 14 | |
| Brentwood Acadmey Eagles | 6 | 0 | 0 | 4 | - | 10 | |
| | | | | | | | |
| POINTS IN PAINT | 1 | 2 | | 4 | - | Tot | |
| McCallie Blue Tornado | 0 | 6 | 2 | 4 | - | 12 | |
| Brentwood Acadmey Eagles | 10 | 4 | 10 | 4 | - | 28 | |
| 2ND CHANCE POINTS | 1 | 2 | 3 | 4 | _ | Tot | |
| McCallie Blue Tornado | 0 | 0 | 1 | 0 | _ | 1 | |
| Brentwood Acadmey Eagles | 8 | 2 | 0 | 0 | _ | 10 | |
| | | | | | | | |
| FAST BREAK POINTS | 1 | 2 | 3 | 4 | _ | Tot | |
| McCallie Blue Tornado | 0 | 2 | 0 | 0 | _ | 2 | |
| Brentwood Acadmey Eagles | 0 | 0 | 0 | 0 | _ | 0 | |
| BENCH POINTS | 1 | 2 | 3 | 1 | | Tot | |
| | 0 | 5 | 0 | 0 | | 5 | |
| McCallie Blue Tornado | | | ŭ | · | | _ | |
| Brentwood Acadmey Eagles | 4 | 6 | 4 | Ю | - | 20 | |
| SCORE TIED BY | 1 | 2 | 3 | 4 | _ | Tot | |
| McCallie Blue Tornado | 0 | 0 | 0 | 0 | _ | 0 | |
| Brentwood Acadmey Eagles | 0 | 0 | 0 | 0 | - | 0 | |
| LEAD GAINED BY | 1 | 2 | 3 | 4 | _ | Tot | |
| McCallie Blue Tornado | 0 | 0 | 0 | | _ | 0 | |
| Brentwood Acadmev Eagles | 0 | 0 | 0 | 0 | _ | 0 | |
| | | | | | | | |

VISITORS: Lausanne Lynx 28-6 TOT-FG 3-PT REBOUNDS FG-FGA FG-FGA FT-FTA OF DE TOT PF ## Player Name TP A TO BLK S MIN 30 Dickens, Barry.... * 0-3 0-1 2-2 0 2 2 1 2 2 2 0 0 23
31 Taylor, Carlos.... * 8-12 1-2 6-9 2 7 9 4 23 2 5 1 1 31
33 Gosol, Marc.... * 6-16 0-3 6-7 4 9 13 5 18 0 2 5 0 29
44 West, Jonnie... * 0-3 0-0 0-0 0 0 2 2 1 0 0 2 0 0 22
11 Peck, Cody..... 0-0 0-0 0-0 0 0 0 0 0 0 0 0 0 0 1
12 Wall, Kyle.... 0-0 0-0 0-0 0 0 0 0 0 0 0 0 0 0 1
20 Harvey, James... 0-1 0-1 0-0 0 1 1 0 0 1 0 1
22 Pohlman, Andrew... 0-0 0-0 0-0 0 0 0 0 0 0 0 0 0 0 1
23 Trevillian, Shun. 1-6 0-1 2-3 2 2 4 4 4 0 4 0 0 19
24 Kopical, Timothy... 0-0 0-0 0-0 0 0 0 0 0 0 0 0 0 0 0

TEAM.... 16-45 1-11 16-23 9 27 36 22 49 4 20 6 2 160 Totals..... TOTAL FG% 1st Half: 7-20 35.0% 2nd Half: 9-25 36.0% Game: 35.6% DEADB 3-Pt. FG% 1st Half: 0-5 0.0% 2nd Half: 1-6 16.7% Game: 9.1% REBS F Throw % 1st Half: 6-8 75.0% 2nd Half: 10-15 66.7% Game: 69.6% HOME TEAM: Brentwood Academy Eagles 24-9 TOT-FG 3-PT REBOUNDS 1 1 TEAM....... 24-57 3-13 17-27 13 27 40 22 68 15 9 6 12 160 Totals..... TOTAL FG% 1st Half: 13-30 43.3% 2nd Half: 11-27 40.7% Game: 42.1% DEADB 3-Pt. FG% 1st Half: 2-7 28.6% 2nd Half: 1-6 16.7% Game: 23.1% REBS F Throw % 1st Half: 6-10 60.0% 2nd Half: 11-17 64.7% Game: 63.0% 3 Technical fouls: Lausanne Lynx-None. Brentwood Academy Eagles-None. Attendance: All-Tour Team: Adarius Bowman (ND), Josh Suddath (McC), Marc Gosol (Laus), Barry Turner(BA), *Brandon Wright(BA), Carlos Taylor(Laus), King Dunlap(BA) *MVP NOTE: George Pitts becomes 4th coach to win a boys championship at 2 schools: 1990,1993,1994-Science Hill, 2003-Brentwood Academy

Points in the paint-LCS 24,BA 28. Points off turnovers-LCS 5,BA 19. 2nd chance points-LCS 10,BA 10. Fast break points-LCS 2,BA 0. Bench points-LCS 6,BA 12. Score tied-4 times. Lead changes-3 times.

Play-By-Play Lausanne Lynx vs Brentwood Academy Eagles 03/22/03 1 p.m. at Murfreesboro, Tenn. - Murphy Center

| 1st PERIOD Play-by-Play (Page 1) HOME TEAM: Brentwood Academy Ea | TIME | SCORE | MAR | VISITORS: Lausanne Lynx |
|---|----------------|-------|-----|---|
| MISSED JUMPER by Turner, Barry | 07 : 52 | | | |
| MISSED COMPER by furner, barry | 07:52 | | | BLOCK by Taylor, Carlos |
| | 07:52 | | | REBOUND (DEF) by Glenn, Kevin |
| | 07:31 | | V 2 | GOOD! JUMPER by Gosol, Marc |
| GOOD! JUMPER by Wright, Brandon | 07:17 | | | coop. Comment by Cooper, mare |
| ocob. Comences wright, Brandon | 06:58 | | | MISSED JUMPER by Dickens, Barry |
| BLOCK by Wright, Brandon | 06:58 | | | ,, |
| REBOUND (DEF) by Turner, Barry | 06:56 | | | |
| MISSED JUMPER by Wright, Brandon | 06:42 | | | |
| REBOUND (OFF) by Slay, Chris | 06:42 | | | |
| GOOD! JUMPER by Slay, Chris | 06:38 | 4-2 | н 2 | |
| 1 1. | 06:26 | | | TURNOVR by Taylor, Carlos |
| STEAL by Wright, Brandon | 06:24 | | | • • |
| MISSED JUMPER by Bone, Joshua | 06:19 | | | |
| - · · · · | 06:19 | | | REBOUND (DEF) by West, Jonnie |
| | 06:00 | 4-4 | т 2 | GOOD! JUMPER by Gosol, Marc |
| TURNOVR by Bone, Joshua | 05:48 | | | , |
| • . | 05:48 | | | STEAL by Dickens, Barry |
| | 05:42 | 4-6 | V 2 | GOOD! LAYUP by Taylor, Carlos |
| | 05:42 | | | ASSIST by Glenn, Kevin |
| GOOD! LAYUP by Slay, Chris | 05:31 | 6-6 | т 3 | • |
| - - . | 05:12 | | | MISSED 3 PTR by Taylor, Carlos |
| REBOUND (DEF) by Wright, Brandon | 05:12 | | | 4 4 , |
| MISSED JUMPER by Wright, Brandon | 05:03 | | | |
| <u> </u> | 05:03 | | | REBOUND (DEF) by Gosol, Marc |
| | 04:42 | | | TURNOVR by West, Jonnie |
| STEAL by Wright, Brandon | 04:42 | | | • |
| GOOD! LAYUP by Turner, Barry | 04:31 | 8-6 | н 2 | |
| ASSIST by Wright, Brandon | 04:31 | | | |
| 3 - 1 - 1 - 1 - 1 - 1 - 1 - 1 - 1 - 1 - | 04:22 | | | TURNOVR by Taylor, Carlos |
| STEAL by Bone, Joshua | 04:20 | | | , |
| MISSED JUMPER by Bone, Joshua | 04:19 | | | |
| REBOUND (OFF) by Slay, Chris | 04:19 | | | |
| | 04:18 | | | FOUL by Taylor, Carlos |
| GOOD! FT SHOT by Slay, Chris | 04:18 | 9-6 | н 3 | • • |
| GOOD! FT SHOT by Slay, Chris | 04:18 | 10-6 | H 4 | |
| | 04:06 | | | MISSED 3 PTR by Gosol, Marc |
| | 04:06 | | | REBOUND (OFF) by Taylor, Carlos |
| | 04:03 | 10-8 | н 2 | GOOD! JUMPER by Taylor, Carlos |
| MISSED LAYUP by Wright, Brandon | 03:48 | | | |
| | 03:48 | | | BLOCK by Gosol, Marc |
| | 03:46 | | | REBOUND (DEF) by Dickens, Barry |
| FOUL by Mustin, Daren | 03:33 | | | |
| | 03:33 | 10-9 | н 1 | GOOD! FT SHOT by Taylor, Carlos |
| | 03:33 | 10-10 | т 4 | GOOD! FT SHOT by Taylor, Carlos |
| | 03:15 | | | FOUL by West, Jonnie |
| GOOD! FT SHOT by Little, Bruce | 03:15 | 11-10 | н 1 | |
| MISSED FT SHOT by Little, Bruce | 03:15 | | | |
| | 03:15 | | | REBOUND (DEF) by Gosol, Marc |
| | 03:01 | | | TURNOVR by West, Jonnie |
| STEAL by Little, Bruce | 02:59 | | | |
| GOOD! JUMPER by Wright, Brandon | 02:45 | 13-10 | н З | |
| ASSIST by Revelette, Mason | 02:45 | | | |
| | 02:24 | | | MISSED JUMPER by Gosol, Marc |
| BLOCK by Wright, Brandon | 02:24 | | | |
| | 02:22 | | | REBOUND (OFF) by Trevillian, Shun |
| FOUL by Little, Bruce | 02:22 | | | |
| FOUL by Dunlap, King | 02:13 | | | |
| | | | | GOOD! FT SHOT by Gosol, Marc |
| | | 13-12 | н 1 | GOOD! FT SHOT by Gosol, Marc |
| MISSED 3 PTR by Griffin, Tyler | 02:05 | | | |
| | | | | |

| REBOUND (OFF) by Turner, Barry MISSED JUMPER by Turner, Barry | 02:05 02:01 |
|--|---|
| MISSED COMPER By furfier, bally | 02:01 REBOUND (DEF) by Gosol, Marc |
| FOUL by Turner, Barry | 01:56 |
| | 01:51 TURNOVR by Dickens, Barry |
| STEAL by Griffin, Tyler | 01:49 |
| MISSED 3 PTR by Bone, Joshua | 01:38 |
| | 01:38 REBOUND (DEF) by Taylor, Carlos |
| | 01:28 MISSED 3 PTR by Gosol, Marc |
| REBOUND (DEF) by Turner, Barry | 01:28 |
| GOOD! DUNK by Wright, Brandon | 00:42 15-12 H 3 |
| ASSIST by Bone, Joshua | 00:42 |
| FOUL by Slay, Chris | 00:31 |
| | 00:31 TIMEOUT 30sec |
| FOUL by Wright, Brandon | 00:30 |
| | 00:23 15-14 H 1 GOOD! LAYUP by Taylor, Carlos |
| | 00:23 ASSIST by Glenn, Kevin |
| GOOD! 3 PTR by Bone, Joshua | 00:03 18-14 H 4 |
| ASSIST by Slay, Chris | 00:03 |

Brentwood Academy Eagles 18, Lausanne Lynx 14

| 1st period-only | InPaint | Pts-T/O | 2nd-Chc | FastBrk | BnchPts | Ties | Leads |
|----------------------|---------|---------|---------|---------|---------|------|-------|
| Lausanne Lynx | 6 | 2 | 4 | 0 | 0 | 2 | 1 |
| Brentwood Academy Ea | 1.0 | 6 | Δ | Ω | 1 | 2 | 2 |

| 2nd PERIOD Play-by-Play (Page 1) HOME TEAM: Brentwood Academy Ea | TIME | SCORE | MAR | VISITORS: Lausanne Lynx |
|---|-------------------------|-------|-----|--|
| REBOUND (DEF) by Wright, Brandon MISSED JUMPER by Wright, Brandon | 07:51 07:51 07:39 | | | MISSED 3 PTR by Glenn, Kevin |
| MISSED 3 PTR by Little, Bruce | 07:39 07:25 07:15 | 18-16 | н 2 | REBOUND (DEF) by Gosol, Marc GOOD! JUMPER by Gosol, Marc |
| | 07:15 07:13 07:12 | | | REBOUND (DEF) by Gosol, Marc TURNOVR by Gosol, Marc FOUL by Trevillian, Shun |
| MISSED FT SHOT by Dunlap, King REBOUND (OFF) by (DEADBALL) | 07:12 07:12 | | | Tool by Hevillian, Shan |
| GOOD! FT SHOT by Dunlap, King STEAL by Little, Bruce | 07:12 07:03 07:01 | 19-16 | н 3 | TURNOVR by Trevillian, Shun |
| MISSED FT SHOT by Little, Bruce REBOUND (OFF) by (DEADBALL) | 07:00 07:00 07:00 | | | FOUL by Trevillian, Shun |
| MISSED FT SHOT by Little, Bruce | 07:00 07:00 | | | REBOUND (DEF) by Charbonnet, Adrian |
| REBOUND (DEF) by Dunlap, King TURNOVR by Little, Bruce | 06:43 06:43 06:36 | | | MISSED JUMPER by Gosol, Marc |
| REBOUND (DEF) by Dunlap, King GOOD! JUMPER by Turner, Barry | 06:20 06:20 06:12 | 21-16 | Н 5 | MISSED JUMPER by Taylor, Carlos |
| ASSIST by Mustin, Daren | 06:12 06:05 | | | TURNOVR by Trevillian, Shun |
| STEAL by Mustin, Daren MISSED JUMPER by Bone, Joshua REBOUND (OFF) by Mustin, Daren | 06:05 06:00 06:00 | | | |
| MISSED JUMPER by Dunlap, King | 05:44 05:44 05:43 | | | BLOCK by Gosol, Marc REBOUND (DEF) by Glenn, Kevin |
| REBOUND (DEF) by Dunlap, King | 05:34 05:34 05:24 | | | MISSED JUMPER by Trevillian, Shun FOUL by Trevillian, Shun |
| GOOD! JUMPER by Wright, Brandon FOUL by Griffin, Tyler TIMEOUT 30sec | 05:08 05:00 | 23-16 | н 7 | <u>,</u> , |
| TIMEOUT 3USEC | 05:00 05:00 | | | MISSED FT SHOT by Dickens, Barry |

| DEDOUND (DEE) bee Coniffic meeles | 05.00 | | | |
|---------------------------------------|-------|-------|--------------|---|
| REBOUND (DEF) by Griffin, Tyler | 05:00 | | | |
| MISSED 3 PTR by Bone, Joshua | 04:36 | | | |
| REBOUND (OFF) by Holbert, David | 04:35 | | | |
| | 04:35 | | | FOUL by Gosol, Marc |
| TURNOVR by Holbert, David | 04:33 | | | |
| | 04:16 | | | MISSED LAYUP by Gosol, Marc |
| REBOUND (DEF) by Wright, Brandon | 04:16 | | | |
| | 04:01 | | | TURNOVR by Pohlman, Andrew |
| STEAL by Mustin, Daren | 03:54 | | | |
| | 03:51 | | | FOUL by Gosol, Marc |
| | 03:51 | | | TURNOVR by Gosol, Marc |
| GOOD! FT SHOT by Turner, Barry | 03:51 | 24-16 | н 8 | - · · · · · · · · · · · · · · · · · · · |
| GOOD! FT SHOT by Turner, Barry | 03:51 | 25-16 | н 9 | |
| FOUL by Revelette, Mason | 03:40 | | | |
| | 03:40 | 25-17 | н 8 | GOOD! FT SHOT by Glenn, Kevin |
| | | | | GOOD! FT SHOT by Glenn, Kevin |
| MISSED JUMPER by Griffin, Tyler | 03:14 | 20 10 | 11 / | GOOD. II bhoi by Gienn, Kevin |
| middle ddinlik by diffilm, fylci | 03:14 | | | BLOCK by Gosol, Marc |
| | 03:14 | | | - |
| | | 25 20 | TT E | REBOUND (DEF) by Taylor, Carlos |
| | | 25-20 | нэ | GOOD! LAYUP by Gosol, Marc |
| COOR TIMETER I II ' I I R | 03:02 | 07.00 | 7 | ASSIST by Taylor, Carlos |
| GOOD! JUMPER by Wright, Brandon | | 27-20 | H / | |
| FOUL by Mustin, Daren | 02:47 | | | |
| | 02:47 | | | MISSED FT SHOT by Dickens, Barry |
| REBOUND (DEF) by Wright, Brandon | 02:47 | | | |
| GOOD! LAYUP by Dunlap, King | | 29-20 | Н 9 | |
| ASSIST by Revelette, Mason | 02:47 | | | |
| | 02:27 | | | TURNOVR by Glenn, Kevin |
| TURNOVR by Revelette, Mason | 02:15 | | | |
| | 02:12 | | | FOUL by Dickens, Barry |
| | 02:12 | | | TURNOVR by Dickens, Barry |
| GOOD! 3 PTR by Bone, Joshua | 02:01 | 32-20 | Н 12 | |
| ASSIST by Wright, Brandon | 02:01 | | | |
| | 01:47 | | | MISSED LAYUP by Glenn, Kevin |
| REBOUND (DEF) by Slay, Chris | 01:47 | | | - · · · · · · · · · · · · · · · · · · · |
| MISSED JUMPER by Wright, Brandon | 01:39 | | | |
| , , , , , , , , , , , , , , , , , , , | 01:39 | | | REBOUND (DEF) by Taylor, Carlos |
| | 01:29 | | | MISSED 3 PTR by West, Jonnie |
| BLOCK by Griffin, Tyler | 01:29 | | | 1110025 0 111 |
| REBOUND (DEF) by Dunlap, King | 01:27 | | | |
| GOOD! JUMPER by Dunlap, King | | 34-20 | ш 1 <i>Л</i> | |
| | 01:14 | J4 20 | 11 14 | |
| ASSIST by Mustin, Daren | 00:57 | | | MICCED INVID by Marilan Camba |
| DIOCK has class Chair | | | | MISSED LAYUP by Taylor, Carlos |
| BLOCK by Slay, Chris | 00:57 | | | |
| REBOUND (DEF) by Griffin, Tyler | 00:56 | | | |
| MISSED 3 PTR by Bone, Joshua | 00:01 | | | |
| REBOUND (OFF) by Bone, Joshua | 00:01 | | | |

Brentwood Academy Eagles 34, Lausanne Lynx 20

| 2nd period-only | InPaint | Pts-T/O | 2nd-Chc | FastBrk | BnchPts | Ties | Leads |
|----------------------|---------|---------|---------|---------|---------|------|-------|
| Lausanne Lynx | 4 | 0 | 0 | 0 | 0 | 0 | 0 |
| Brentwood Academy Ea | 4 | 6 | 0 | 0 | 5 | 0 | 0 |

| 3rd PERIOD Play-by-Play (Page 1) HOME TEAM: Brentwood Academy Ea | TIME | SCORE | MAR | VISITORS: Lausanne Lynx |
|---|----------------|-------|------|----------------------------------|
| STEAL by Wright, Brandon | 07:53 07:52 | | | TURNOVR by Dickens, Barry |
| GOOD! JUMPER by Turner, Barry | | 36-20 | Н 16 | |
| ASSIST by Griffin, Tyler | 07:37 | | | |
| FOUL by Griffin, Tyler | 07:28 | | | |
| FOUL by Wright, Brandon | 07:18 | | | |
| | 07:07 | 36-21 | Н 15 | GOOD! FT SHOT by Taylor, Carlos |
| | 07:07 | | | MISSED FT SHOT by Taylor, Carlos |
| REBOUND (DEF) by Turner, Barry | 07:07 | | | |
| FOUL by Griffin, Tyler | 07:06 | | | |
| TURNOVR by Griffin, Tyler | 07:06 | | | |
| - · · · · · | 06:59 | 36-23 | н 13 | GOOD! LAYUP by Taylor, Carlos |

| FOUL by Slay, Chris | 06:59 | | |
|---|----------------|-------|--|
| room by Stay, Chils | | 36-24 | H 12 GOOD! FT SHOT by Taylor, Carlos |
| MISSED LAYUP by Turner, Barry | 06:45 | | |
| REBOUND (OFF) by Turner, Barry | 06:45 | | |
| GOOD! LAYUP by Turner, Barry | 06:43 | 38-24 | Н 14 |
| | 06:33 | 38-26 | H 12 GOOD! JUMPER by Taylor, Carlos |
| MISSED 3 PTR by Bone, Joshua | 06:14 | | |
| REBOUND (OFF) by Mustin, Daren | 06:14 | | |
| GOOD! JUMPER by Wright, Brandon | | 40-26 | H 14 |
| ASSIST by Mustin, Daren | 06:00 06:00 | | TIMEOUT 30sec |
| | 05:50 | 40-28 | H 12 GOOD! LAYUP by Taylor, Carlos |
| TURNOVR by Little, Bruce | 05:39 | 40 20 | ii 12 doob. Dator by taytor, carros |
| Island III 21 21 21 21 21 21 21 21 21 21 21 21 21 | 05:23 | | MISSED JUMPER by Glenn, Kevin |
| REBOUND (DEF) by Holbert, David | 05:23 | | 4 |
| TURNOVR by Holbert, David | 05:13 | | |
| | 05:13 | | STEAL by Taylor, Carlos |
| FOUL by Holbert, David | 05:13 | | |
| | 04:56 | | MISSED JUMPER by Taylor, Carlos |
| REBOUND (DEF) by Little, Bruce | 04:56 | | |
| MICCED TIMPED by Malakt Duraday | 04:52 | | FOUL by Dickens, Barry |
| MISSED JUMPER by Wright, Brandon | 04:50 04:50 | | REBOUND (DEF) by Gosol, Marc |
| | 04:30 | | MISSED JUMPER by Trevillian, Shun |
| | 04:33 | | REBOUND (OFF) by Trevillian, Shun |
| FOUL by Revelette, Mason | 04:29 | | NESCONS (OII) Sy lievillian, onan |
| , | 04:17 | | TURNOVR by Taylor, Carlos |
| MISSED 3 PTR by Revelette, Mason | 04:02 | | - |
| | 04:02 | | REBOUND (DEF) by Gosol, Marc |
| FOUL by Revelette, Mason | 03:55 | | |
| | 03:55 | | H 11 GOOD! FT SHOT by Trevillian, Shun |
| | 03:55 | 40-30 | H 10 GOOD! FT SHOT by Trevillian, Shun |
| WT0077 0 777 1 7 7 1 | 03:55 | | TIMEOUT TEAM |
| MISSED 3 PTR by Bone, Joshua | 03:38 03:38 | | DEDOUND (DEE) by Esserillian Chun |
| | 03:38 | | REBOUND (DEF) by Trevillian, Shun MISSED JUMPER by Trevillian, Shun |
| | 03:20 | | REBOUND (OFF) by Gosol, Marc |
| | 03:20 | | MISSED LAYUP by Gosol, Marc |
| | 03:19 | | REBOUND (OFF) by Gosol, Marc |
| FOUL by Turner, Barry | 03:19 | | • |
| | 03:19 | | MISSED FT SHOT by Gosol, Marc |
| REBOUND (DEF) by Wright, Brandon | 03:19 | | |
| | 03:10 | | FOUL by Gosol, Marc |
| GOOD! FT SHOT by Wright, Brandon | | 41-30 | |
| GOOD! FT SHOT by Wright, Brandon | 03:10 | 42-30 | |
| DIOCK he Wright Drandon | 02:51 02:51 | | MISSED JUMPER by Dickens, Barry |
| BLOCK by Wright, Brandon REBOUND (DEF) by Bone, Joshua | 02:31 | | |
| GOOD! LAYUP by Wright, Brandon | 02:43 | 44-30 | н 14 |
| ASSIST by Revelette, Mason | 02:42 | 11 00 | |
| <u>.</u> | 02:32 | | FOUL by Taylor, Carlos |
| | 02:32 | | TURNOVR by Taylor, Carlos |
| TURNOVR by Revelette, Mason | 02:18 | | |
| | 02:07 | | MISSED JUMPER by Trevillian, Shun |
| REBOUND (DEF) by (TEAM) | 02:07 | | |
| MISSED JUMPER by Wright, Brandon | 01:53 | | DT 0.000 1 0 1 14 |
| | 01:53 01:51 | | BLOCK by Gosol, Marc REBOUND (DEF) by Gosol, Marc |
| FOUL by Bone, Joshua | 01:31 | | REBOUND (DEF) by GOSOI, Maic |
| zodz z _j zono, oconaa | 01:47 | | MISSED FT SHOT by Trevillian, Shun |
| REBOUND (DEF) by Dunlap, King | 01:47 | | |
| GOOD! JUMPER by Dunlap, King | 01:17 | 46-30 | н 16 |
| | 01:10 | | TURNOVR by Taylor, Carlos |
| STEAL by Mustin, Daren | 01:09 | | |
| MISSED LAYUP by Mustin, Daren | 01:08 | | |
| REBOUND (OFF) by (TEAM) | 01:08 | | |
| MISSED 3 PTR by Revelette, Mason | 01:01 | | DEDOVIND (DET) 1 C 3 |
| FOIL has Dunlan Wine | 01:01 | | REBOUND (DEF) by Gosol, Marc |
| FOUL by Dunlap, King | 01:00 | 46-31 | H 15 GOOD! FT SHOT by Gosol, Marc |
| | 01.00 | | |
| | 01:00 | 46-32 | H 14 GOOD! FT SHOT by Gosol, Marc |

| GOOD! 3 PTR by Griffin, Tyler ASSIST by Dunlap, King | 00:50 00:50 00:33 | 49-32 | H 17 MISSED 3 PTR by West, Jonnie |
|--|-------------------------|-------|-----------------------------------|
| REBOUND (DEF) by Holbert, David | 00:33 | | |
| MISSED JUMPER by Slay, Chris | 00:01 | | |
| REBOUND (OFF) by Griffin, Tyler | 00:01 | | |
| MISSED JUMPER by Griffin, Tyler | 00:00 | | |
| | 00:00 | | REBOUND (DEF) by (TEAM) |

Brentwood Academy Eagles 49, Lausanne Lynx 32

| 3rd period-only | InPaint | Pts-T/O | 2nd-Chc | FastBrk | BnchPts | Ties | Leads |
|----------------------|---------|---------|---------|---------|---------|------|-------|
| Lausanne Lynx | 4 | 3 | 0 | 0 | 2 | 0 | 0 |
| Brentwood Academy Ea | 4 | 2 | 4 | 0 | 2 | 0 | 0 |

| 4th PERIOD Play-by-Play (Page 1) HOME TEAM: Brentwood Academy Ea | TIME | SCORE | MAR | VISITORS: Lausanne Lynx |
|---|-------------------------|----------------|------|---|
| MISSED JUMPER by Wright, Brandon | 07:51 07:38 07:38 | | н 15 | GOOD! JUMPER by Trevillian, Shun BLOCK by Gosol, Marc |
| REBOUND (OFF) by Slay, Chris MISSED JUMPER by Slay, Chris | 07:36 07:34 | | | |
| | 07:34 07:26 07:26 | 49-36 | н 13 | REBOUND (DEF) by Taylor, Carlos GOOD! LAYUP by Charbonnet, Adrian ASSIST by Taylor, Carlos |
| TURNOVR by Wright, Brandon | 07:03 06:45 06:40 | | | FOUL by Gosol, Marc TURNOVR by Trevillian, Shun |
| STEAL by Wright, Brandon | 06:39 06:38 | | | FOUL by Taylor, Carlos |
| MISSED 3 PTR by Griffin, Tyler | 06:35 06:35 06:22 | | | REBOUND (DEF) by West, Jonnie |
| FOUL by Turner, Barry | 06:22 06:22 06:22 | | | MISSED FT SHOT by Taylor, Carlos REBOUND (OFF) by (DEADBALL) MISSED FT SHOT by Taylor, Carlos |
| REBOUND (DEF) by Wright, Brandon MISSED JUMPER by Revelette, Mason | 06:22 05:56 05:38 | | | FOUL by Charbonnet, Adrian |
| | 05:38 05:24 | | | REBOUND (DEF) by Trevillian, Shun MISSED 3 PTR by Gosol, Marc |
| REBOUND (DEF) by Turner, Barry | 05:24 05:14 | | | FOUL by Taylor, Carlos |
| GOOD! FT SHOT by Bone, Joshua MISSED FT SHOT by Bone, Joshua REBOUND (OFF) by Wright, Brandon MISSED JUMPER by Wright, Brandon | 05:14 05:14 05:06 | 50-36 | H 14 | |
| | 05:06 04:56 04:47 | | н 12 | REBOUND (DEF) by Taylor, Carlos REBOUND (OFF) by Taylor, Carlos GOOD! LAYUP by Taylor, Carlos |
| GOOD! LAYUP by Slay, Chris | 04:41 04:18 04:18 | | Н 14 | MISSED JUMPER by Dickens, Barry REBOUND (OFF) by Gosol, Marc |
| FOUL by Dunlap, King | 04:15 | 52-39 | | GOOD! FT SHOT by Gosol, Marc GOOD! FT SHOT by Gosol, Marc |
| TIMEOUT 30sec GOOD! JUMPER by Wright, Brandon | 03:57 | 54-40 | | |
| GOOD! LAYUP by Turner, Barry ASSIST by Mustin, Daren | 03:20 03:06 03:06 | 54-42 56-42 | Н 14 | GOOD! JUMPER by Gosol, Marc |
| MISSED JUMPER by Griffin, Tyler | 02:46 02:16 02:16 | | Н 12 | REBOUND (DEF) by Dickens, Barry |
| BLOCK by Wright, Brandon | 02:04 02:04 | | | MISSED JUMPER by Gosol, Marc |

| | 02:03 02:01 | | | REBOUND (OFF) by (TEAM) MISSED JUMPER by Gosol, Marc |
|---|-------------------------|----------------|-------|---|
| REBOUND (DEF) by Mustin, Daren | 02:01 | | | |
| MISSED FT SHOT by Bone, Joshua | 01:39 01:39 | | | FOUL by Gosol, Marc |
| FOUL by Mustin, Daren TIMEOUT TEAM | 01:39 01:35 01:35 | | | REBOUND (DEF) by Taylor, Carlos |
| TIMOOT IMM | 01:35 | | | GOOD! FT SHOT by Taylor, Carlos |
| | 01:35 01:34 | | | GOOD! FT SHOT by Taylor, Carlos FOUL by Glenn, Kevin |
| GOOD! FT SHOT by Revelette, Mason MISSED FT SHOT by Revelette, Mason | 01:34 01:34 | 57-46 | Н 11 | |
| | 01:34 01:26 | | | REBOUND (DEF) by Taylor, Carlos MISSED 3 PTR by West, Jonnie |
| REBOUND (DEF) by Wright, Brandon | 01:26 01:23 | | | FOUL by Dickens, Barry |
| MISSED FT SHOT by Wright, Brandon REBOUND (OFF) by (DEADBALL) | 01:23 01:23 | | | Tool by Blokens, Bally |
| MISSED FT SHOT by Wright, Brandon | 01:23 | | | |
| REBOUND (OFF) by Turner, Barry GOOD! LAYUP by Turner, Barry | | 59-46 | н 13 | |
| ASSIST by Revelette, Mason | 01:21 01:11 | | | TURNOVR by Glenn, Kevin |
| TIMEOUT TEAM | 01:11 01:07 | | | FOUL by Trevillian, Shun |
| GOOD! FT SHOT by Bone, Joshua GOOD! FT SHOT by Bone, Joshua | 01:07 01:07 | 60-46 61-46 | | _ |
| - | 01:00 00:59 | 01 10 | 11 10 | TURNOVR by Trevillian, Shun |
| STEAL by Revelette, Mason | 00:57 | | 46 | FOUL by Dickens, Barry |
| GOOD! FT SHOT by Bone, Joshua GOOD! FT SHOT by Bone, Joshua | 00:57 | 62-46 63-46 | | |
| REBOUND (DEF) by Bone, Joshua | 00:49 00:49 | | | MISSED 3 PTR by Trevillian, Shun |
| | 00:46 00:46 | | | FOUL by Dickens, Barry TIMEOUT TEAM |
| GOOD! FT SHOT by Bone, Joshua GOOD! FT SHOT by Bone, Joshua | | 64-46 65-46 | | |
| coop. If ther 2, bone, coolida | | | | GOOD! 3 PTR by Taylor, Carlos TIMEOUT TEAM |
| | 00:26 | | | FOUL by Wall, Kyle |
| GOOD! FT SHOT by Thompson, Matt | 00:26 00:26 | 66-49 | н 17 | TURNOVR by Wall, Kyle |
| MISSED FT SHOT by Thompson, Matt | 00:26 00:26 | | | REBOUND (DEF) by Harvey, James |
| REBOUND (DEF) by Beasley, Michael | 00:18 00:18 | | | MISSED 3 PTR by Harvey, James |
| GOOD! LAYUP by Ralls, Brian ASSIST by Beasley, Michael | 00:08 | 68-49 | Н 19 | |

Brentwood Academy Eagles 68, Lausanne Lynx 49

| 4th period-only | InPaint | Pts-T/O | 2nd-Chc | FastBrk | BnchPts | Ties | Leads |
|----------------------|---------|---------|---------|---------|---------|------|-------|
| Lausanne Lynx | 10 | 0 | 6 | 2 | 4 | 0 | 0 |
| Brentwood Academy Ea | 10 | 5 | 2 | 0 | 4 | 0 | 0 |

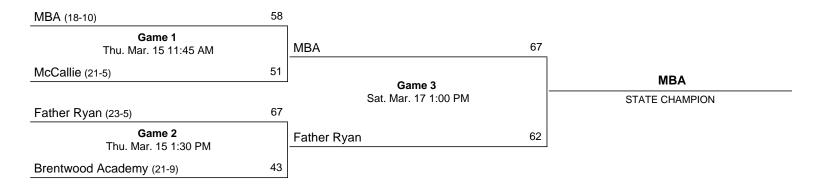
Lausanne Lynx vs Brentwood Academy Eagles (03/22/03 - Period 4 00:00)

| POINTS OFF TURNOVERS Lausanne Lynx Brentwood Academy Eagles | 1 2 6 | 2 0 6 | 3 3 2 | = | _ |
|---|--------------|-------------|-------------|-------------------|-----------------|
| POINTS IN PAINT Lausanne Lynx Brentwood Academy Eagles | 1 6 10 | 2 4 4 | | 10 - | |
| 2ND CHANCE POINTS Lausanne Lynx Brentwood Academy Eagles | 1 4 4 | _ | 3 0 4 | 6 - | Tot 10 10 |
| FAST BREAK POINTS Lausanne Lynx Brentwood Academy Eagles | 1 0 0 | 2 0 0 | 3 0 0 | 4 - 2 - 0 - | |
| BENCH POINTS Lausanne Lynx Brentwood Academy Eagles | 1 0 1 | 2 0 5 | 3 2 2 | 4 - | Tot 6 12 |
| SCORE TIED BY Lausanne Lynx Brentwood Academy Eagles | 1 2 2 | 2 0 0 | 3 0 0 | 4 - 0 - 0 - | _ |
| LEAD GAINED BY Lausanne Lynx Brentwood Academy Eagles | 1 1 2 | 2 0 0 | 3 0 0 | 4 - 0 - 0 - | _ |

2001 Division II State Boys' Basketball Tournament



March 15 - March 17, 2001 - Murphy Center - MTSU - Murfreesboro, TN



Official Basketball Box Score -- GAME TOTALS -- FINAL STATISTICS Brentwood Academy Eagles vs Father Ryan Fighting Irish 03/15/01 1:30 PM at Murphy Athletic Center

| 03/15/01 1:30 PM at Murphy | , Athlet | cic Cent | ter | | | | | |
|--|---|--|--|---|---|---|---------------------------------|--|
| VISITORS: Brentwood Academ | ny Eagle TOT-FG | es 21-10 3-PT |) | REI | BOUNDS | | | |
| <pre>## Player Name 10 Reall, Scottie * 24 Thompson, Quinton * 30 Rutledge, Grant * 50 Harrison, David * 54 Bourgeois, Taylor *</pre> | FG-FGA | - | FT-FTA 0-0 2-3 1-2 2-4 0-0 | OF 0 1 0 1 | DE TO' 0 0 3 4 0 0 4 5 2 3 | 2 0 2 22 0 1 5 10 4 0 | 0 4 1 4 0 1 0 3 0 1 | 0 1 29 0 0 12 1 1 23 0 0 12 |
| 03 Willis, Kyle 04 Bryant, Marshall 33 Mustin, Darren 34 Griffin, Jake 40 Dunlap, King 44 Compton, Pete 45 Taylor, Cliff | 1-1 1-7 0-1 0-0 0-0 0-0 | 1-1 1-7 0-0 0-0 0-0 0-0 | 0-0 2-2 0-0 0-0 0-0 0-0 2-4 | 0 0 2 0 0 0 | 2 2 1 3 0 0 1 1 0 0 1 1 | 0 3 1 5 2 0 0 0 0 0 1 0 0 2 | 1 0 0 0 0 0 0 0 0 0 | |
| TEAM Totals | 16-34 | 2-12 | 9-15 | 2 7 | 4 6 18 25 | 17 43 | 4 17 | 2 3 160 |
| | 54.5% 25.0% 66.7% | 2nd Ha 2nd Ha 2nd Ha | - | -8 | 43.5% 12.5% 55.6% | Game: | 47.1% 16.7% 60.0% | REBS |
| HOME TEAM: Father Ryan Fig | | | 4-5 | | | | | |
| ## Player Name 25 Griffin, Rodney * 30 Hite, Michael * 32 May, Billy * 35 Marasa, Nick * 52 deGraauw, Justin * 10 Roberson, Jason 12 Higdon, Pat 20 Chauvin, Chris 22 Williams, Joe 24 Ritter, Andrew 34 Bills, Everett 40 Carney, Brent 42 Rodgers, John 44 Bridges, SeSean | TOT-FG FG-FGA 1-2 7-11 4-12 1-3 0-0 0-2 1-2 0-1 0-1 1-2 2-3 2-7 0-0 | 3-PT FG-FGA 0-0 3-5 0-4 1-3 0-0 0-1 0-1 0-1 0-0 0-0 1-3 0-0 | FT-FTA 0-0 0-0 3-3 10-12 0-0 0-0 2-2 3-4 0-0 0-0 0-0 0-0 0-0 2-2 | OF 1 1 2 0 1 0 1 1 0 2 1 | 1 2 1 2 4 5 1 3 2 2 0 1 0 0 0 1 1 1 1 3 2 3 0 0 1 3 | 2 2 2 0 17 1 11 1 13 3 0 2 0 1 4 0 5 2 2 2 2 | | 0 2 28 0 1 23 0 2 24 0 0 11 0 1 3 0 0 9 0 0 2 0 0 3 0 0 4 0 0 4 0 1 17 |
| TEAM Totals | 21-49 | 5-18 | 20-23 | 13 | 2 2 16 29 | 14 67 | 4 8 | 0 10 160 |
| TOTAL FG% 1st Half: 11-28 3-Pt. FG% 1st Half: 2-10 F Throw % 1st Half: 2-2 | 20.0% | 2nd Ha | alf: 3 | -8 | 37.5% | Game: Game: Game: | 27.8% | REBS |
| Officials: Technical fouls: Brentwood Fighting Irish-None. Attendance: Score by Periods Brentwood Academy Eagles Father Ryan Fighting Irish | d Academ | ny Eagle .st 2no 10 | es-Harr d 3rd | iso: 4t] 1 | n, Dav h To | id. Fath | | |

| 1st PERIOD Play-by-Play (Page 1) HOME TEAM: Father Ryan Fighting Iri | | | MAR | VISITORS: Brentwood Academy Eagles |
|--|----------------|-------|------------|--|
| | 07:59 | | | MISSED 3 PTR by Harrison, David |
| REBOUND (DEF) by May, Billy | | | | |
| MISSED 3 PTR by May, Billy | | | | |
| REBOUND (OFF) by Marasa, Nick | | | | HOLLI by December 1 Head an |
| COOD EE CHOE by Maraga Nick | 07:39 07:39 | 1 0 | н 1 | FOUL by Bourgeois, Taylor |
| GOOD! FT SHOT by Marasa, Nick GOOD! FT SHOT by Marasa, Nick | 07:39 | 2-0 | н 1 Н 2 | |
| GOOD: FI SHOT DY MATASA, NICK | 07:39 | 2-0 | п∠ | TURNOVR by Reall, Scottie |
| GOOD! JUMPER by Hite, Michael | 07:07 | 4-0 | н 4 | TORNOVN BY REALTY BEOUGH |
| doop. Coment by mice, mender | 06:52 | 1 0 | 11 1 | TURNOVR by Thompson, Quinton |
| STEAL by Griffin, Rodney | 06:49 | | | zonaco de la constitución, guardos de la constitución de la constituci |
| MISSED JUMPER by May, Billy | | | | |
| REBOUND (OFF) by May, Billy | | | | |
| MISSED JUMPER by May, Billy | 06:02 | | | |
| REBOUND (OFF) by Griffin, Rodney | 06:02 | | | |
| MISSED 3 PTR by Hite, Michael | 05:57 | | | |
| | 05:57 | | | REBOUND (DEF) by Thompson, Quinton |
| FOUL by May, Billy | 05:52 | | | |
| | 05:43 | | | TURNOVR by Thompson, Quinton |
| MISSED 3 PTR by Marasa, Nick | 05:36 | | | |
| | 05:36 | 4 0 | 0 | REBOUND (DEF) by Thompson, Quinton |
| MICCER 2 DED 1 M D'11 | 05:18 | 4-2 | H 2 | GOOD! DUNK by Harrison, David |
| MISSED 3 PTR by May, Billy | 04:53 04:53 | | | DEDOUND (DEE) by (DEAM) |
| | 04:53 | | | REBOUND (DEF) by (TEAM) TIMEOUT 30sec |
| | 04:49 | | | TURNOVR by Taylor, Cliff |
| STEAL by Carney, Brent | 04:44 | | | TORNOVE By Taylor, Clill |
| MISSED JUMPER by Carney, Brent | 04:34 | | | |
| REBOUND (OFF) by Bridges, SeSean | 04:34 | | | |
| GOOD! JUMPER by Bridges, SeSean | 04:31 | 6-2 | н 4 | |
| <u> </u> | 04:22 | | | TURNOVR by Reall, Scottie |
| STEAL by Bridges, SeSean | 04:20 | | | - |
| GOOD! JUMPER by Bridges, SeSean | 03:55 | 8-2 | н 6 | |
| ASSIST by Griffin, Rodney | 03:55 | | | |
| | 03:44 | | | TURNOVR by Reall, Scottie |
| STEAL by Hite, Michael | 03:41 | | | |
| MISSED JUMPER by Hite, Michael | 03:39 | | | |
| REBOUND (OFF) by Bridges, SeSean | 03:39 | | | |
| MISSED JUMPER by Bridges, SeSean | 03:36 | | | |
| | 03:36 | 0 E | 11 2 | REBOUND (DEF) by Taylor, Cliff |
| | 03:18 03:18 | 0-3 | пэ | GOOD! 3 PTR by Bryant, Marshall ASSIST by Thompson, Quinton |
| MISSED JUMPER by Hite, Michael | 02:51 | | | ASSISI DY INOMPSON, QUINCON |
| REBOUND (OFF) by Hite, Michael | 02:51 | | | |
| GOOD! JUMPER by Hite, Michael | 02:34 | 10-5 | н 5 | |
| ASSIST by Bridges, SeSean | 02:34 | | 2 | |
| 4 - 5, 2 | 02:23 | 10-7 | н 3 | GOOD! JUMPER by Thompson, Quinton |
| MISSED 3 PTR by Carney, Brent | 02:02 | | | • • • • |
| REBOUND (OFF) by Carney, Brent | 02:02 | | | |
| MISSED JUMPER by Carney, Brent | 01:59 | | | |
| | 01:59 | | | BLOCK by Harrison, David |
| | 01:56 | | | REBOUND (DEF) by Thompson, Quinton |
| FOUL by Griffin, Rodney | 01:51 | | | |
| GOOD! JUMPER by Carney, Brent | | 12-7 | Н 5 | |
| FOUL by Rodgers, John | 01:51 | 100 | | COOR LETT CHOT 1 TO 1 TO 1 TO 1 |
| | 01:23 | 12-8 | Н 4 | GOOD! FT SHOT by Taylor, Cliff |
| 1st PERIOD Play-by-Play (Page 2) | | | | |
| | | | | VISITORS: Brentwood Academy Eagles |
| | 01:23 | | - - | MISSED FT SHOT by Taylor, Cliff |
| REBOUND (DEF) by (TEAM) | 01:23 | | | 1 |
| TURNOVR by Hite, Michael | 01:21 | | | |
| | | 12-10 | Н 2 | GOOD! JUMPER by Thompson, Quinton |
| | | | | |

Father Ryan Fighting Irish 14, Brentwood Academy Eagles 10

| 2nd PERIOD Play-by-Play (Page 1) HOME TEAM: Father Ryan Fighting Iri | shTIME | SCORE | MAR | VISITORS: Brentwood Academy Eagles |
|---|----------------|--------|-------|---|
| MISSED 3 PTR by May, Billy | | | | REBOUND (DEF) by Harrison, David |
| GOOD! JUMPER by May, Billy | | | | GOOD! JUMPER by Thompson, Quinton TURNOVR by Rutledge, Grant |
| STEAL by May, Billy | 06:41 | | | TORNOVE By Rucleage, Grane |
| MISSED JUMPER by May, Billy | | | | REBOUND (DEF) by Bourgeois, Taylor |
| | 06:29 06:28 | 16-13 | н 3 | GOOD! FT SHOT by Harrison, David MISSED FT SHOT by Harrison, David |
| REBOUND (DEF) by deGraauw, Justin | 06:28 06:21 | | | FOUL by Mustin, Darren |
| GOOD! 3 PTR by Hite, Michael | 06:10 | 19-13 | н 6 | |
| FOUL by Griffin, Rodney | 06:00 | 10 15 | TT 4 | COOR TIMPER has the transfer out to be |
| GOOD! JUMPER by May, Billy | | 21-15 | | GOOD! JUMPER by Thompson, Quinton |
| GOOD: COMPER by May, Billy | 05:00 05:00 | | 11 0 | FOUL by Harrison, David TURNOVR by Harrison, David |
| MISSED 3 PTR by Marasa, Nick | 04:25 | | | Totalovik by marrison, bavia |
| 4 | 04:25 | | | REBOUND (DEF) by Harrison, David |
| | 04:12 | | | MISSED 3 PTR by Bryant, Marshall |
| REBOUND (DEF) by May, Billy | 04:12 | | | |
| MISSED 3 PTR by May, Billy | 03:49 | | | |
| FOUL by Dridges CoCoon | 03:49 03:31 | | | REBOUND (DEF) by (TEAM) |
| FOUL by Bridges, SeSean | 03:31 | | | MISSED JUMPER by Thompson, Quinton |
| REBOUND (DEF) by Carney, Brent | | | | MISSED COMPERCED INCOMPSON, Quincon |
| GOOD! 3 PTR by Hite, Michael | | 24-15 | н 9 | |
| <u> </u> | 02:29 | | | TIMEOUT 30sec |
| | 02:28 | | | TURNOVR by Taylor, Cliff |
| STEAL by Hite, Michael | 02:28 | | | |
| FOUL by deGraauw, Justin | 02:28 | | | |
| | | | | GOOD! FT SHOT by Bryant, Marshall |
| GOOD! JUMPER by May, Billy | | 24-17 | | GOOD! FT SHOT by Bryant, Marshall |
| GOOD: JUMPER BY May, BILLY | 01:40 | 20-17 | пэ | MISSED 3 PTR by Bryant, Marshall |
| REBOUND (DEF) by deGraauw, Justin | 01:26 | | | nicolly of the square, nationally |
| TURNOVR by deGraauw, Justin | 01:08 | | | |
| | 01:08 | | | STEAL by Harrison, David |
| | 00:55 | | | MISSED JUMPER by Harrison, David |
| | 00:55 | | | REBOUND (OFF) by Harrison, David |
| CHEAT has Manage Migh | 00:49 | | | TURNOVR by Harrison, David |
| STEAL by Marasa, Nick | 00:48 00:00 | | | |
| MISSED JUMPER by Carney, Brent | 00:00 | | | REBOUND (DEF) by Bryant, Marshall |
| | 00.00 | | | industry of different flattering |
| Father Ryan Figh 4th PERIOD Play-by-Play (Page | _ | sh 26, | Brent | wood Academy Eagles 17 |
| HOME TEAM: Father Ryan Fighting Iri | | | | VISITORS: Brentwood Academy Eagles |
| TURNOVR by Marasa, Nick | | 43-27 | | |
| TOTMOVIX Dy Mataba, NICK | 07:33 | 30-41 | 11 10 | FOUL by Bourgeois, Taylor |
| | 07:44 | | | TURNOVR by Bourgeois, Taylor |
| GOOD! FT SHOT by Marasa, Nick | | 44-27 | н 17 | |
| GOOD! FT SHOT by Marasa, Nick | 07:44 | 45-27 | Н 18 | |
| FOUL by Marasa, Nick | 07:36 | | | |
| | 07:29 | | | MISSED JUMPER by Thompson, Quinton |
| | 07:29 | | | REBOUND (OFF) by (TEAM) |
| | 07:21 | | | TURNOVR by Compton, Pete |

07:21

06:45

TURNOVR by Compton, Pete

FOUL by Mustin, Darren

| GOOD! FT SHOT by May, Billy GOOD! FT SHOT by May, Billy | | 46-27 47-27 | | |
|--|-------------------------|----------------|------|---|
| 2000 12 0000 01 0001, 22221 | 06:21 | | | MISSED JUMPER by Thompson, Quinton |
| REBOUND (DEF) by Carney, Brent GOOD! JUMPER by Griffin, Rodney FOUL by Higdon, Pat | 06:21 05:53 05:43 | 49-27 | н 22 | |
| MISSED 3 PTR by Chauvin, Chris | 05:22 | 49-29 | Н 20 | GOOD! JUMPER by Thompson, Quinton |
| REBOUND (OFF) by Chauvin, Chris MISSED FT SHOT by Chauvin, Chris | 05:22 05:15 05:15 | | | FOUL by Bryant, Marshall |
| REBOUND (OFF) by (DEADBALL) GOOD! FT SHOT by Chauvin, Chris | 05:15 05:15 | 50-29 | н 21 | |
| FOUL by Rodgers, John | 05:00 | 50-31 | Н 19 | GOOD! JUMPER by Thompson, Quinton |
| REBOUND (DEF) by Griffin, Rodney | 05:00 05:00 | | | MISSED FT SHOT by Thompson, Quinton |
| GOOD! FT SHOT by Higdon, Pat | 05:00 | 51-31 | н 20 | FOUL by Compton, Pete |
| GOOD! FT SHOT by Higdon, Pat | | 52-31 | | |
| | 04:28 | | | GOOD! JUMPER by Thompson, Quinton FOUL by Thompson, Quinton |
| GOOD! FT SHOT by Rodgers, John GOOD! FT SHOT by Rodgers, John | 04:28 | 53-33 54-33 | | |
| | 04:11 | | | TURNOVR by Thompson, Quinton FOUL by Reall, Scottie |
| GOOD! FT SHOT by Chauvin, Chris | | 55-33 | н 22 | |
| GOOD! FT SHOT by Chauvin, Chris | | 56-33 | | |
| TURNOVR by Roberson, Jason | 03:59 | | | |
| GOOD! JUMPER by Higdon, Pat | 03:59 | 58-33 | Н 25 | MISSED 3 PTR by Bryant, Marshall |
| REBOUND (DEF) by (TEAM) GOOD! JUMPER by May, Billy | 03:59 03:59 03:56 | 60-33 | н 27 | FOUL by Bourgeois, Taylor |
| GOOD! FT SHOT by May, Billy | | 61-33 | н 28 | |
| | 02:55 02:55 02:51 | | | MISSED 3 PTR by Thompson, Quinton REBOUND (OFF) by Mustin, Darren MISSED JUMPER by Mustin, Darren |
| REBOUND (DEF) by Bridges, SeSean TURNOVR by Bridges, SeSean | 02:51 | | | MISSED COMPER By Muscin, Dailen |
| FOUL by Roberson, Jason | 02:24 02:24 | | | MISSED 3 PTR by Bryant, Marshall |
| | 02:24 | | | REBOUND (OFF) by (TEAM) |
| TIMEOUT 30sec | 02:20 | 61-35 | H 26 | GOOD! JUMPER by Thompson, Quinton |
| TURNOVR by Bills, Everett | 02:01 | | | |
| 4th PERIOD Play-by-Play (Page 2) HOME TEAM: Father Ryan Fighting Iris | | | | VISITORS: Brentwood Academy Eagles |
| FOUL by Ritter, Andrew | 01:51 | | | |
| | 01:51 | | H 25 | GOOD! FT SHOT by Rutledge, Grant MISSED FT SHOT by Rutledge, Grant |
| | 01:51 | | | REBOUND (OFF) by Bourgeois, Taylor |
| | 01:51 | | | MISSED JUMPER by Bourgeois, Taylor |
| REBOUND (DEF) by Bills, Everett | 01:51 | | | |
| GOOD! JUMPER by Ritter, Andrew | | 63-36 | Н 27 | |
| FOUL by Roberson, Jason | 01:36 01:36 | 63-37 | Н 26 | GOOD! FT SHOT by Thompson, Quinton |
| GOOD! JUMPER by Bills, Everett | | 63-38 65-38 | | GOOD! FT SHOT by Thompson, Quinton |
| - | 01:12 | | | MISSED 3 PTR by Thompson, Quinton |
| REBOUND (DEF) by Ritter, Andrew | 01:12 | | | |
| MISSED 3 PTR by Higdon, Pat REBOUND (OFF) by Williams, Joe | 01:00 01:00 | | | |
| MISSED JUMPER by Williams, Joe | 00:56 | | | |
| REBOUND (OFF) by Bills, Everett | 00:56 | | | |
| GOOD! JUMPER by Bills, Everett | 00:52 | 67-38 | Н 29 | |

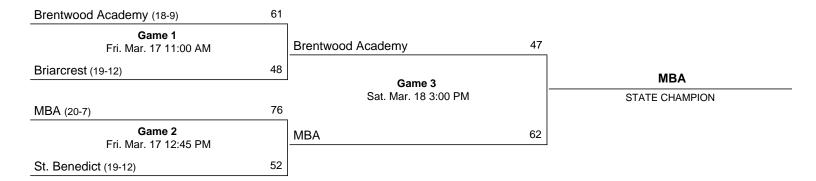
| | 00:46 MISSED JUMPER by Thompson, Quinton 00:46 REBOUND (OFF) by Thompson, Quinton 00:43 67-40 H 27 GOOD! JUMPER by Thompson, Quinton 00:42 TIMEOUT 30sec |
|----------------------------------|--|
| MISSED JUMPER by Ritter, Andrew | 00:42 |
| mode official by Riccel, indiew | 00:42 REBOUND (DEF) by Dunlap, King |
| | 00:26 TURNOVR by Willis, Kyle |
| STEAL by Roberson, Jason | 00:20 |
| MISSED JUMPER by Roberson, Jason | 00:18 |
| REBOUND (OFF) by Bills, Everett | 00:18 |
| MISSED JUMPER by Bills, Everett | 00:16 |
| | 00:16 BLOCK by Dunlap, King |
| REBOUND (OFF) by Roberson, Jason | 00:14 |
| MISSED 3 PTR by Roberson, Jason | 00:09 |
| | 00:09 REBOUND (DEF) by Bryant, Marshall |
| | 00:00 67-43 H 24 GOOD! 3 PTR by Willis, Kyle |
| | 00:00 ASSIST by Bryant, Marshall |

Father Ryan Fighting Irish 67, Brentwood Academy Eagles 43

2000 Division II State Boys' Basketball Tournament



March 17 - March 18, 2000 - Murphy Center - MTSU - Murfreesboro, TN



Official Basketball Box Score -- GAME TOTALS -- FINAL STATISTICS Brentwood Academy Eagles vs Briarcrest Christian Saints 03/17/00 11:00 AM at Murphy Center, Murfreesboro, TN

| 03/1//00 11:00 AM at Murp | ny Cente | er, Mu | rreesb | | T 14 | | | | | | | | |
|---------------------------|-----------|---------|----------|--------------|------|------|----------|-----|---------|------|-----|-----|-----|
| VISITORS: Brentwood Acade | my Eagle | es 19- | 9 | | | | | | | | | | |
| | TOT-FG | | | RE | BOUI | NDS | | | | | | | |
| ## Player Name | | | A FT-FT | | | | PF | TP | А | то | BLK | S | MTN |
| 03 Thrower, Will * | | 0-0 | 3-4 | 1 | 2 | 3 | 0 | 3 | 8 | 1 | 0 | 2 | 32 |
| 12 Crigger, Blake * | 3-9 | 0-5 | 2-3 | 1 | 5 | 6 | 1 | 8 | 3 | | 1 | 3 | 30 |
| 24 Thompson, Quinton * | 7-14 | 3-6 | 1-5 | 2 | 0 | 2 | 1 | 18 | 2 | | 0 | 1 | 32 |
| 50 Harrison, David * | 9-10 | 0-0 | 2-5 | 2 | | 9 | 5 | 20 | 0 | 3 | 4 | 1 | 18 |
| 52 Brown, Jerry * | 1-4 | 0-0 | 6-9 | 4 | 3 | 7 | 3 | 8 | 2 | 5 | ō | 0 | 25 |
| 10 Reall, Scottie | 0-0 | 0-0 | 0-0 | 0 | 0 | 0 | 0 | 0 | 0 | 1 | Ö | 0 | 0+ |
| 22 Patton, Mike | 0-1 | 0-0 | 0-0 | 0 | 0 | 0 | 0 | 0 | 0 | 0 | 0 | 0 | 0+ |
| 30 Taylor, Cliff | 1-1 | 0-0 | 2-2 | 0 | 3 | 3 | 2 | 4 | 0 | 1 | 0 | 0 | 8 |
| 33 McCulloch, Tyler | 0-0 | 0-0 | 0-0 | 0 | 0 | 0 | 0 | 0 | 0 | 0 | 0 | 0 | 2 |
| 40 Hunter, Thomas | 0-1 | 0-0 | 0-0 | 2 | 3 | 5 | 4 | o | 1 | o | 0 | 3 | 13 |
| 54 Compton, Pete | 0-0 | 0-0 | 0-0 | 0 | 0 | 0 | ō | 0 | 0 | o | 0 | 0 | 0+ |
| TEAM | 0 0 | 0 0 | 0 0 | Ŭ | 2 | 2 | • | • | • | 1 | O | Ü | 01 |
| Totals | 21-41 | 3-11 | 16-28 | 12 | 25 | | 16 | 61 | 16 | | 5 | 10 | 160 |
| TOTALS | 21-41 | 5-11 | 10 20 | 12 | 23 | 57 | 10 | 01 | 10 | 19 | 5 | 10 | 100 |
| TOTAL FG% 1st Half: 9-21 | 42.9% | 2nd I | Half: 1 | 2-20 | 60 | .0% | Ga | me: | 51 | .28 | DE | ADI | 3 |
| 3-Pt. FG% 1st Half: 2-8 | 25.0% | 2nd I | Half: | 1-3 | 33 | . 3% | Ga | me: | 27 | . 3% | R | EBS | 5 |
| F Throw % 1st Half: 9-13 | 69.2% | 2nd I | Half: | 7-15 | 46 | . 7% | Ga | me: | 57 | .18 | | 5 | |
| | | | | | | | | | | | | | |
| ## Player Name | | | A FT-FT | A OF | | | | TP | A | | BLK | s | MIN |
| 12 Williams, Alan * | 4-9 | 2-5 | 0-0 | 0 | 0 | 0 | 2 | 10 | 2 | 2 | 0 | 1 | 28 |
| 20 Murdock, James * | 2-7 | 2-7 | 0-0 | 2 | 2 | 4 | 3 | 6 | 1 | 1 | 0 | 1 | 22 |
| 32 Malone, Matt * | 1-9 | 0-5 | 0-0 | 5 | 1 | 6 | 2 | 2 | 1 | 2 | 1 | 1 | 21 |
| 34 Young, Terrance * | 0-2 | 0-1 | 0-0 | 1 | 0 | 1 | 5 | 0 | 0 | 1 | 1 | 1 | 19 |
| 42 Jeffries, Jordan * | 7-21 | 0-0 | 4-5 | 6 | 7 | 13 | 4 | 18 | 0 | 3 | 1 | 5 | 32 |
| 11 Simms, Aaron | 0-0 | 0-0 | 0-0 | 0 | 3 | 3 | 4 | 0 | 1 | 2 | 0 | 1 | 12 |
| 22 Green, Ryan | 1-6 | 0-1 | 3-5 | 2 | 1 | 3 | 3 | 5 | 0 | 4 | 0 | 1 | 15 |
| 24 Berry, Josh | 3-7 | 0-1 | 1-1 | 2 | 0 | 2 | 0 | 7 | 0 | 1 | 0 | 0 | 8 |
| 30 Mayhew, Ryan | 0-0 | 0-0 | 0-0 | 0 | 0 | 0 | 0 | 0 | 0 | 0 | 0 | 0 | 0+ |
| 40 Butler, Brandon | 0-0 | 0-0 | 0-0 | 0 | 0 | 0 | 0 | 0 | 0 | 0 | 0 | 0 | 0+ |
| 44 Mullady, Drew | 0-0 | 0-0 | 0-0 | 0 | 0 | 0 | 0 | 0 | 0 | 0 | 0 | 0 | 0+ |
| 52 Gresham, Scott | 0-1 | 0-0 | 0-0 | | 0 | | 1 | 0 | 0 | 0 | 0 | 0 | 3 |
| TEAM | | | | | 1 | | | | _ | | _ | | |
| Totals | 18-62 | 4-20 | 8-11 | . 21 | 15 | 36 | 24 | 48 | 5 | 16 | 3 | 11 | 160 |
| FOTAL FG% 1st Half: 9-30 | 30.0% | 2nd E | Half: | 9-32 | 28. | .1% | Ga | me: | 29 | . 0% | DE | ADE | 3 |
| 3-Pt. FG% 1st Half: 2-8 | | | Half: | | | | | | | | | EBS | |
| F Throw % 1st Half: 4-5 | | | Half: | | | | | | | | | 1 | |
| | | | | | | | | | | | | | |
|)fficials: | | | | | | | | | | | | | |
| echnical fouls: Brentwoo | d Academ | ny Faci | les-None | a P. | ries | care | =+ C | hri | -+i- | an. | | | |
| Saints-None. | u Acadell | ny magi | res Moll | С. В. | LIAI | .cre | | | 5 L L C | 711 | | | |
| ttendance: | | | | | | | | | | | | | |
| core by Periods | 1 | let 2 | nd 3rd | / 1+1 | , | Tota | - 1 | | | | | | |
| rentwood Academy Eagles. | | | 14 16 | | | | 31 51 | | | | | | |
| riarcrest Christian Sain | | | 15 14 | |) - | | 18 | | | | | | |
| Transfest Chilistian Sain | C3 | , | | (| | | -0 | | | | | | |

VISITORS: Brentwood Academy Eagles

| | TOT-FG | 3-PT | | REI | BOU | NDS | | | | | | | |
|---|--|---|---|--|---|---|---|--|--|--|---|---|---|
| ## Player Name | FG-FGA | FG-FGA | FT-FTA | OF | DE | TOT | PF | TP | A | TO | BLK | S | MIN |
| 03 Thrower, Will * | 0-0 | 0-0 | 0-0 | 0 | 1 | 1 | 0 | 0 | 5 | 1 | 0 | 1 | 16 |
| 12 Crigger, Blake * | 1-6 | 0 - 4 | 0-0 | 1 | 1 | 2 | 0 | 2 | 1 | 3 | 1 | 2 | 14 |
| 24 Thompson, Quinton * | 2-5 | 2-4 | 1-2 | 1 | 0 | 1 | 0 | 7 | 1 | 0 | 0 | 0 | 16 |
| 50 Harrison, David * | 5-6 | 0-0 | 1-3 | 2 | 6 | 8 | 2 | 11 | 0 | 1 | 1 | 0 | 10 |
| 52 Brown, Jerry * | 0-3 | 0-0 | 5-6 | 4 | 1 | 5 | 2 | 5 | 1 | 1 | 0 | 0 | 13 |
| 30 Taylor, Cliff | 1-1 | 0-0 | 2-2 | 0 | 3 | 3 | 1 | 4 | 0 | 1 | 0 | 0 | 7 |
| 33 McCulloch, Tyler | 0-0 | 0-0 | 0-0 | 0 | 0 | 0 | 0 | 0 | 0 | 0 | 0 | 0 | 2 |
| 40 Hunter, Thomas | 0-0 | 0-0 | 0-0 | 0 | 0 | 0 | 3 | 0 | 0 | 0 | 0 | 0 | 2 |
| TEAM | | | | | 1 | 1 | | | | 1 | | | |
| Totals | 9-21 | 2-8 | 9-13 | 8 | 13 | 21 | 8 | 29 | 8 | 8 | 2 | 3 | 80 |
| | | | | | | | | | | | | | |
| TOTAL FG% 1st Half: 9-21 | 42.9% | 2nd H | alf: 0 | -0 | Ο. | . 0% | Gar | me: | 42. | 98 | DE | ADB | |
| 3-Pt. FG% 1st Half: 2-8 | 25.0% | 2nd H | alf: 0 | -0 | Ο. | . 0% | Gar | me: | 25. | .08 | RI | EBS | |
| F Throw % 1st Half: 9-13 | 69.2% | 2nd H | alf: 0 | -0 | Ο. | . 0% | Gar | me: | 69. | 28 | 1 | 1 | |
| | | | | | | | | | | | | | |
| | | | | | | | | | | | | | |
| HOME TEAM: Briarcrest Chr. | | 7 | | | | | | | | | | | |
| HOME TEAM. BITAICIEST CIT. | | | | | | | | | | | | | |
| | TOT-FG | 3-PT | | | BOUI | | | | | | | | |
| ## Player Name | TOT-FG FG-FGA | 3-PT FG-FGA | FT-FTA | OF | DE | TOT | | TP | | | BLK | 100000 | |
| <pre>## Player Name 12 Williams, Alan *</pre> | TOT-FG FG-FGA 2-5 | 3-PT FG-FGA 1-3 | 0-0 | OF 0 | DE 0 | TOT 0 | 0 | 5 | 2 | TO 0 | BLK 0 | s : | 13 |
| <pre>## Player Name 12 Williams, Alan * 20 Murdock, James *</pre> | TOT-FG FG-FGA 2-5 1-3 | 3-PT FG-FGA 1-3 1-3 | 0-0 0-0 | OF 0 0 | DE 0 1 | TOT 0 1 | 0 | 5 3 | 2 1 | 0 | 0 | 0 | 13 11 |
| <pre>## Player Name 12 Williams, Alan * 20 Murdock, James * 32 Malone, Matt *</pre> | TOT-FG FG-FGA 2-5 1-3 0-1 | 3-PT FG-FGA 1-3 1-3 0-1 | 0-0 0-0 0-0 | OF 0 0 2 | DE 0 1 0 | TOT 0 1 2 | 0 0 1 | 5 | 2 | 0 | 0 | 0 | 13 11 8 |
| <pre>## Player Name 12 Williams, Alan * 20 Murdock, James * 32 Malone, Matt * 34 Young, Terrance *</pre> | TOT-FG FG-FGA 2-5 1-3 0-1 0-2 | 3-PT FG-FGA 1-3 1-3 0-1 0-1 | 0-0 0-0 0-0 0-0 | OF 0 0 2 0 | DE 0 1 0 | TOT 0 1 2 0 | 0 0 1 3 | 5 3 0 0 | 2 1 0 0 | 0 0 1 1 | 0 0 1 1 | 0 1 0 1 | 13 11 8 12 |
| <pre>## Player Name 12 Williams, Alan * 20 Murdock, James * 32 Malone, Matt * 34 Young, Terrance * 42 Jeffries, Jordan *</pre> | TOT-FG FG-FGA 2-5 1-3 0-1 0-2 5-15 | 3-PT FG-FGA 1-3 1-3 0-1 0-1 | 0-0 0-0 0-0 0-0 2-3 | OF 0 0 2 0 3 | DE 0 1 0 0 5 | TOT 0 1 2 0 8 | 0 0 1 3 | 5 3 0 0 | 2 1 0 0 | 0 0 1 1 0 | 0 0 1 1 | 0 1 0 1 2 | 13 11 8 12 16 |
| <pre>## Player Name 12 Williams, Alan * 20 Murdock, James * 32 Malone, Matt * 34 Young, Terrance * 42 Jeffries, Jordan * 11 Simms, Aaron</pre> | TOT-FG FG-FGA 2-5 1-3 0-1 0-2 5-15 0-0 | 3-PT FG-FGA 1-3 1-3 0-1 0-1 0-0 | 0-0 0-0 0-0 0-0 2-3 0-0 | OF 0 0 2 0 3 | DE 0 1 0 0 5 | TOT 0 1 2 0 8 0 | 0 0 1 3 1 3 | 5 3 0 0 12 0 | 2 1 0 0 0 | 0 0 1 1 0 | 0 0 1 1 1 | 0 1 0 1 2 | 13 11 8 12 16 6 |
| <pre>## Player Name 12 Williams, Alan * 20 Murdock, James * 32 Malone, Matt * 34 Young, Terrance * 42 Jeffries, Jordan * 11 Simms, Aaron 22 Green, Ryan</pre> | TOT-FG FG-FGA 2-5 1-3 0-1 0-2 5-15 0-0 | 3-PT FG-FGA 1-3 1-3 0-1 0-1 0-0 0-0 | 0-0 0-0 0-0 0-0 2-3 0-0 2-2 | OF 0 0 2 0 3 0 | DE 0 1 0 0 5 0 | TOT 0 1 2 0 8 0 | 0 0 1 3 1 3 | 5 3 0 0 12 0 2 | 2 1 0 0 0 0 | 0 0 1 1 0 0 3 | 0 0 1 1 1 0 | 0 1 0 1 2 0 | 13 11 8 12 16 6 |
| <pre>## Player Name 12 Williams, Alan * 20 Murdock, James * 32 Malone, Matt * 34 Young, Terrance * 42 Jeffries, Jordan * 11 Simms, Aaron 22 Green, Ryan 24 Berry, Josh</pre> | TOT-FG FG-FGA 2-5 1-3 0-1 0-2 5-15 0-0 0-1 1-2 | 3-PT FG-FGA 1-3 1-3 0-1 0-1 0-0 0-0 | 0-0 0-0 0-0 0-0 2-3 0-0 2-2 0-0 | OF 0 0 2 0 3 0 1 | DE 0 1 0 0 5 0 0 0 0 | TOT 0 1 2 0 8 0 1 | 0 0 1 3 1 3 2 | 5 3 0 0 12 0 2 | 2 1 0 0 0 0 0 | 0 0 1 1 0 0 3 | 0 0 1 1 1 0 0 | 0 1 0 1 2 0 0 | 13 11 8 12 16 6 7 |
| <pre>## Player Name 12 Williams, Alan * 20 Murdock, James * 32 Malone, Matt * 34 Young, Terrance * 42 Jeffries, Jordan * 11 Simms, Aaron 22 Green, Ryan</pre> | TOT-FG FG-FGA 2-5 1-3 0-1 0-2 5-15 0-0 | 3-PT FG-FGA 1-3 1-3 0-1 0-1 0-0 0-0 | 0-0 0-0 0-0 0-0 2-3 0-0 2-2 | OF 0 0 2 0 3 0 1 1 | DE 0 1 0 0 5 0 0 0 | TOT 0 1 2 0 8 0 1 1 | 0 0 1 3 1 3 | 5 3 0 0 12 0 2 | 2 1 0 0 0 0 | 0 0 1 1 0 0 3 | 0 0 1 1 1 0 | 0 1 0 1 2 0 | 13 11 8 12 16 6 |
| ## Player Name 12 Williams, Alan* 20 Murdock, James* 32 Malone, Matt* 34 Young, Terrance* 42 Jeffries, Jordan* 11 Simms, Aaron 22 Green, Ryan 24 Berry, Josh 52 Gresham, Scott TEAM | TOT-FG FG-FGA 2-5 1-3 0-1 0-2 5-15 0-0 0-1 1-2 | 3-PT FG-FGA 1-3 0-1 0-1 0-0 0-0 0-0 0-0 | 0-0 0-0 0-0 0-0 2-3 0-0 2-2 0-0 | OF 0 0 2 0 3 0 1 1 1 | DE 0 1 0 0 5 0 0 0 | TOT 0 1 2 0 8 0 1 1 1 | 0 0 1 3 1 3 2 0 | 5 3 0 0 12 0 2 2 | 2 1 0 0 0 0 0 0 | 0 0 1 1 0 0 3 0 | 0 0 1 1 1 0 0 | 0 1 0 1 2 0 0 | 13 11 8 12 16 6 7 |
| ## Player Name 12 Williams, Alan * 20 Murdock, James * 32 Malone, Matt * 34 Young, Terrance * 42 Jeffries, Jordan * 11 Simms, Aaron 22 Green, Ryan 24 Berry, Josh 52 Gresham, Scott | TOT-FG FG-FGA 2-5 1-3 0-1 0-2 5-15 0-0 0-1 1-2 | 3-PT FG-FGA 1-3 1-3 0-1 0-1 0-0 0-0 | 0-0 0-0 0-0 0-0 2-3 0-0 2-2 0-0 | OF 0 0 2 0 3 0 1 1 | DE 0 1 0 0 5 0 0 0 | TOT 0 1 2 0 8 0 1 1 | 0 0 1 3 1 3 2 | 5 3 0 0 12 0 2 | 2 1 0 0 0 0 0 | 0 0 1 1 0 0 3 | 0 0 1 1 1 0 0 | 0 1 0 1 2 0 0 | 13 11 8 12 16 6 7 |
| ## Player Name 12 Williams, Alan* 20 Murdock, James* 32 Malone, Matt* 34 Young, Terrance* 42 Jeffries, Jordan* 11 Simms, Aaron 22 Green, Ryan 24 Berry, Josh 52 Gresham, Scott TEAM Totals | TOT-FG FG-FGA 2-5 1-3 0-1 0-2 5-15 0-0 0-1 1-2 0-1 | 3-PT FG-FGA 1-3 0-1 0-1 0-0 0-0 0-0 0-0 | 0-0 0-0 0-0 2-3 0-0 2-2 0-0 0-0 | OF 0 0 2 0 3 0 1 1 1 9 | DE 0 1 0 0 5 0 0 0 0 1 7 | TOT 0 1 2 0 8 0 1 1 1 2 | 0 0 1 3 1 3 2 0 1 | 5 3 0 0 12 0 2 2 0 | 2 1 0 0 0 0 0 0 0 3 | 0 0 1 1 0 0 3 0 0 | 0 0 1 1 1 0 0 0 | 0 1 0 1 2 0 0 0 0 | 13 11 8 12 16 6 7 4 3 |
| ## Player Name 12 Williams, Alan* 20 Murdock, James* 32 Malone, Matt* 34 Young, Terrance* 42 Jeffries, Jordan* 11 Simms, Aaron 22 Green, Ryan 24 Berry, Josh 52 Gresham, Scott TEAM Totals TOTAL FG% 1st Half: 9-30 | TOT-FG FG-FGA 2-5 1-3 0-1 0-2 5-15 0-0 0-1 1-2 0-1 9-30 | 3-PT FG-FGA 1-3 1-3 0-1 0-1 0-0 0-0 0-0 0-0 0-0 | 0-0 0-0 0-0 2-3 0-0 2-2 0-0 0-0 4-5 | OF 0 0 2 0 3 0 1 1 1 9 | DE 0 1 0 0 5 0 0 0 1 7 | TOT 0 1 2 0 8 0 1 1 1 2 16 | 0 0 1 3 1 3 2 0 1 | 5 3 0 0 12 0 2 2 0 | 2 1 0 0 0 0 0 0 3 | 0 0 1 1 0 0 3 0 0 5 | 0 0 1 1 1 0 0 0 0 | 0 1 0 1 2 0 0 0 0 4 | 13 11 8 12 16 6 7 4 3 |
| ## Player Name 12 Williams, Alan* 20 Murdock, James* 32 Malone, Matt* 34 Young, Terrance* 42 Jeffries, Jordan* 11 Simms, Aaron 22 Green, Ryan 24 Berry, Josh 52 Gresham, Scott TEAM Totals | TOT-FG FG-FGA 2-5 1-3 0-1 0-2 5-15 0-0 0-1 1-2 0-1 | 3-PT FG-FGA 1-3 0-1 0-1 0-0 0-0 0-0 0-0 | 0-0 0-0 0-0 0-0 2-3 0-0 2-2 0-0 0-0 4-5 alf: 0- | OF 0 0 2 0 3 0 1 1 1 9 | DE 0 1 0 0 5 0 0 0 1 7 | TOT 0 1 2 0 8 0 1 1 1 2 | 0 0 1 3 1 3 2 0 1 | 5 3 0 0 12 0 2 2 0 | 2 1 0 0 0 0 0 0 3 30. | 0 0 1 1 0 0 3 0 0 5 | 0 0 1 1 1 0 0 0 0 | 0 1 0 1 2 0 0 0 0 4 ADB | 13 11 8 12 16 6 7 4 3 |

Officials:

Technical fouls: Brentwood Academy Eagles-None. Briarcrest Christian

Saints-None.

Attendance:

Score by Periods 1st 2nd Total Brentwood Academy Eagles..... 15 14 - 29 Briarcrest Christian Saints... 9 15 - 24

Official Basketball Box Score -- GAME TOTALS -- FINAL STATISTICS Montgomery Bell Acad. Big Red vs Brentwood Academy Eagles

03/18/00 3:00 PM at Murphy Center Murfreesboro, TN

| VISITORS: Montgomery Bell | 7 and 1 | Pia Pod | 20-6 | | | | | | | | | |
|--|---|--|--|--|--|---|---|--|--|---|---|---|
| VISITORS. Montgomery Bell | TOT-FG | 3-PT | 29-0 | ישם | вои | AD S | | | | | | |
| ## Player Name | | FG-FGA | FT-FTA | | | | PF | TP | 70 | TO | BIK | S MIN |
| 22 Stewart, Carlton * | 0-0 | 0-0 | 0-0 | 0 | 2 | 2 | 3 | 0 | 2 | 1 | 0 | |
| 33 Simmons, Barton * | 5-19 | 1-5 | 4-5 | 3 | 4 | 7 | 4 | 15 | 4 | | | |
| 42 Ingram, Steve * | 3-19 | 1-3 | 5-6 | 6 | 3 | 9 | 2 | 12 | - | 0 3 | 0 | 1 26 |
| | 5-14 | 1-3 | 3-6 | 3 | 3 | 6 | | | 1 | | 0 | 1 22 |
| | 1-10 | 0-1 | 1-4 | 4 | 5 | 9 | 4 | 14 | 1 | 0 | 0 | 2 16 |
| 50 Osemwegie, Moses * | | 200 | | 1 | | | 3 | 3 | 1 | 2 | 1 | 1 28 |
| 04 Morris, Dominque | 2-4 | 0-0 | 2-4 | 107-00 | | 2 | 3 | 6 | 0 | 3 | 1 | 3 12 |
| 05 Rodriguez, Jonas | 1-2 | 0-1 | 0-0 | 1 | _ | 2 | 1 | 2 | 0 | 1 | 0 | 0 5 |
| 10 Abrahams, Evan | 0-2 | 0-2 | 4-4 | 0 | 1 | 1 | 1 | 4 | 1 | 0 | 0 | 0 10 |
| 20 Bills, Matthew | 0-0 | 0-0 | 0-0 | 0 | 0 | 0 | 1 | 0 | 0 | 1 | 0 | 0 6 |
| 30 Henderson, Carter | 2-2 | 2-2 | 0-0 | 0 | 1 | 1 | 0 | 6 | 0 | 1 | 0 | 0 11 |
| 35 Turner, Akeem | 0-0 | 0-0 | 0-0 | 0 | 0 | 0 | 1 | 0 | 0 | 0 | 0 | 0 2 |
| TEAM | | | | 4 | 1 | 5 | | | | | _ | _ |
| Totals | 19-64 | 5-15 | 19-29 | 22 | 22 | 44 | 23 | 62 | 10 | 12 | 2 | 9 160 |
| TOTAL FG% 1st Half: 12-40 | 30.0% | 2nd H | alf: 7 | -24 | 29 | .28 | Ga | me: | 29 | . 7% | DE | ADB |
| 3-Pt. FG% 1st Half: 3-8 | 37.5% | 2nd H | alf: 2 | -7 | 28 | . 6୫ | Ga | me: | 33. | . 3% | RI | EBS |
| F Throw % 1st Half: 2-2 | 100 % | 2nd Ha | alf: 17 | -27 | 63 | . 0% | Ga | me: | 65. | . 5% | į | 5 |
| HOME TEAM: Brentwood Acade | emy Eag | les 19-: | 10 | | | | | | | | | |
| | TOT-FG | 3-PT | | RE | вои | NDS | | | | | | |
| ## Player Name | FG-FGA | 3-PT FG-FGA | FT-FTA | | | | PF | TP | A | TO | BLK | s MIN |
| 03 Thrower, Will * | FG-FGA | | FT-FTA 2-2 | | | | PF 5 | TP | A 5 | TO 8 | BLK 0 | s MIN 2 31 |
| _ | FG-FGA | FG-FGA | | OF 0 | DE | TOT | | | | | | |
| 03 Thrower, Will * | FG-FGA 1-5 | FG-FGA 0-1 | 2-2 | OF 0 | DE 1 4 | TOT 1 | 5 | 4 | 5 | 8 | 0 | 2 31 |
| 03 Thrower, Will * 12 Crigger, Blake * | FG-FGA 1-5 2-7 | FG-FGA 0-1 1-4 | 2-2 1-3 | OF 0 0 | DE 1 4 4 | TOT 1 4 | 5 5 | 4 6 | 5 1 | 8 1 | 0 | 2 31 2 26 |
| 03 Thrower, Will * 12 Crigger, Blake * 24 Thompson, Quinton * | FG-FGA 1-5 2-7 3-11 | FG-FGA 0-1 1-4 0-2 | 2-2 1-3 3-4 | OF 0 0 | DE 1 4 4 | TOT 1 4 5 | 5 5 2 | 4 6 9 | 5 1 2 | 8 1 2 | 0 0 0 | 2 31 2 26 0 23 |
| 03 Thrower, Will * 12 Crigger, Blake * 24 Thompson, Quinton * 50 Harrison, David * | FG-FGA 1-5 2-7 3-11 6-7 | FG-FGA 0-1 1-4 0-2 0-0 | 2-2 1-3 3-4 9-19 | OF 0 0 1 5 | DE 1 4 4 9 | TOT 1 4 5 14 | 5 5 2 5 | 4 6 9 21 | 5 1 2 0 | 8 1 2 3 | 0 0 0 2 | 2 31 2 26 0 23 0 30 |
| 03 Thrower, Will * 12 Crigger, Blake * 24 Thompson, Quinton * 50 Harrison, David * 52 Brown, Jerry * 10 Reall, Scottie 22 Patton, Mike | FG-FGA 1-5 2-7 3-11 6-7 0-2 | FG-FGA 0-1 1-4 0-2 0-0 0-0 | 2-2 1-3 3-4 9-19 2-2 | OF 0 0 1 5 | DE 1 4 4 9 | TOT 1 4 5 14 2 | 5 5 2 5 1 | 4 6 9 21 2 | 5 1 2 0 | 8 1 2 3 1 | 0 0 0 2 0 | 2 31 2 26 0 23 0 30 1 17 |
| 03 Thrower, Will * 12 Crigger, Blake * 24 Thompson, Quinton * 50 Harrison, David * 52 Brown, Jerry * 10 Reall, Scottie 22 Patton, Mike 30 Taylor, Cliff | FG-FGA 1-5 2-7 3-11 6-7 0-2 1-2 0-1 1-1 | FG-FGA 0-1 1-4 0-2 0-0 0-0 1-2 | 2-2 1-3 3-4 9-19 2-2 0-0 | OF 0 0 1 5 0 | DE 1 4 9 2 1 0 | TOT 1 4 5 14 2 1 | 5 5 2 5 1 0 | 4 6 9 21 2 3 | 5 1 2 0 0 | 8 1 2 3 1 | 0 0 0 2 0 | 2 31 2 26 0 23 0 30 1 17 0 6 |
| 03 Thrower, Will * 12 Crigger, Blake * 24 Thompson, Quinton * 50 Harrison, David * 52 Brown, Jerry * 10 Reall, Scottie * 22 Patton, Mike * 30 Taylor, Cliff * 33 McCulloch, Tyler | FG-FGA 1-5 2-7 3-11 6-7 0-2 1-2 0-1 1-1 0-2 | FG-FGA 0-1 1-4 0-2 0-0 0-0 1-2 0-1 | 2-2 1-3 3-4 9-19 2-2 0-0 0-0 | OF 0 0 1 5 0 0 1 | DE 1 4 9 2 1 0 0 | TOT 1 4 5 14 2 1 0 | 5 5 2 5 1 0 0 | 4 6 9 21 2 3 0 2 | 5 1 2 0 0 0 | 8 1 2 3 1 1 0 | 0 0 0 2 0 1 | 2 31 2 26 0 23 0 30 1 17 0 6 0 0+ |
| 03 Thrower, Will * 12 Crigger, Blake * 24 Thompson, Quinton * 50 Harrison, David * 52 Brown, Jerry * 10 Reall, Scottie * 22 Patton, Mike 30 Taylor, Cliff 33 McCulloch, Tyler 40 Hunter, Thomas | FG-FGA 1-5 2-7 3-11 6-7 0-2 1-2 0-1 1-1 0-2 0-3 | FG-FGA 0-1 1-4 0-2 0-0 0-0 1-2 0-1 0-0 | 2-2 1-3 3-4 9-19 2-2 0-0 0-0 | OF 0 0 1 5 0 0 1 1 | DE 1 4 9 2 1 0 0 4 | TOT 1 4 5 14 2 1 0 1 1 5 | 5 5 2 5 1 0 0 0 1 3 | 4 6 9 21 2 3 0 2 0 | 5 1 2 0 0 0 0 | 8 1 2 3 1 1 0 | 0 0 0 2 0 1 0 | 2 31 2 26 0 23 0 30 1 17 0 6 0 0+ 0 0+ |
| 03 Thrower, Will * 12 Crigger, Blake * 24 Thompson, Quinton * 50 Harrison, David * 52 Brown, Jerry * 10 Reall, Scottie * 22 Patton, Mike * 30 Taylor, Cliff * 33 McCulloch, Tyler | FG-FGA 1-5 2-7 3-11 6-7 0-2 1-2 0-1 1-1 0-2 | FG-FGA 0-1 1-4 0-2 0-0 0-0 1-2 0-1 0-0 0-0 | 2-2 1-3 3-4 9-19 2-2 0-0 0-0 0-0 | OF 0 0 1 5 0 0 1 | DE 1 4 9 2 1 0 0 | TOT 1 4 5 14 2 1 0 | 5 5 2 5 1 0 0 | 4 6 9 21 2 3 0 2 | 5 1 2 0 0 0 0 0 | 8 1 2 3 1 1 0 0 | 0 0 0 2 0 1 0 | 2 31 2 26 0 23 0 30 1 17 0 6 0 0+ 0 0+ 0 9 |
| 03 Thrower, Will * 12 Crigger, Blake * 24 Thompson, Quinton * 50 Harrison, David * 52 Brown, Jerry * 10 Reall, Scottie * 22 Patton, Mike * 30 Taylor, Cliff * 33 McCulloch, Tyler * 40 Hunter, Thomas * 54 Compton, Pete * | FG-FGA 1-5 2-7 3-11 6-7 0-2 1-2 0-1 1-1 0-2 0-3 0-0 | FG-FGA 0-1 1-4 0-2 0-0 0-0 1-2 0-1 0-0 0-0 0-0 | 2-2 1-3 3-4 9-19 2-2 0-0 0-0 0-0 0-0 | OF 0 0 1 5 0 0 0 1 1 1 0 2 | DE 1 4 9 2 1 0 0 4 0 3 | TOT 1 4 5 14 2 1 0 1 1 5 0 5 | 5 5 2 5 1 0 0 0 1 3 | 4 6 9 21 2 3 0 2 0 0 | 5 1 2 0 0 0 0 0 0 0 | 8 1 2 3 1 0 0 0 0 | 0 0 0 2 0 1 0 0 0 | 2 31 2 26 0 23 0 30 1 17 0 6 0 0+ 0 0+ 0 9 1 16 0 0+ |
| 03 Thrower, Will * 12 Crigger, Blake * 24 Thompson, Quinton * 50 Harrison, David * 52 Brown, Jerry * 10 Reall, Scottie * 22 Patton, Mike * 30 Taylor, Cliff * 33 McCulloch, Tyler * 40 Hunter, Thomas * 54 Compton, Pete | FG-FGA 1-5 2-7 3-11 6-7 0-2 1-2 0-1 1-1 0-2 0-3 0-0 | FG-FGA 0-1 1-4 0-2 0-0 0-0 1-2 0-1 0-0 0-0 0-0 | 2-2 1-3 3-4 9-19 2-2 0-0 0-0 0-0 0-0 | OF 0 0 1 5 0 0 0 1 1 1 0 2 | DE 1 4 9 2 1 0 0 4 0 3 | TOT 1 4 5 14 2 1 0 1 1 5 0 5 | 5 5 2 5 1 0 0 0 1 3 | 4 6 9 21 2 3 0 2 0 0 | 5 1 2 0 0 0 0 0 0 0 | 8 1 2 3 1 0 0 0 0 | 0 0 0 2 0 1 0 0 0 | 2 31 2 26 0 23 0 30 1 17 0 6 0 0+ 0 0+ 0 9 1 16 0 0+ |
| 03 Thrower, Will * 12 Crigger, Blake * 24 Thompson, Quinton * 50 Harrison, David * 52 Brown, Jerry * 10 Reall, Scottie * 22 Patton, Mike * 30 Taylor, Cliff * 33 McCulloch, Tyler * 40 Hunter, Thomas * 54 Compton, Pete * | FG-FGA 1-5 2-7 3-11 6-7 0-2 1-2 0-1 1-1 0-2 0-3 0-0 | FG-FGA 0-1 1-4 0-2 0-0 0-0 1-2 0-1 0-0 0-0 0-0 0-0 | 2-2 1-3 3-4 9-19 2-2 0-0 0-0 0-0 0-0 | OF 0 0 1 5 0 0 1 1 1 0 2 | DE 1 4 9 2 1 0 0 4 0 3 28 | TOT 1 4 5 14 2 1 0 1 5 0 5 39 | 5 5 2 5 1 0 0 0 1 3 0 | 4 6 9 21 2 3 0 2 0 0 0 | 5 1 2 0 0 0 0 0 0 1 0 | 8 1 2 3 1 0 0 0 0 | 0 0 0 2 0 1 0 0 0 0 | 2 31 2 26 0 23 0 30 1 17 0 6 0 0+ 0 0+ 0 9 1 16 0 0+ 6 158 |
| 03 Thrower, Will* 12 Crigger, Blake* 24 Thompson, Quinton* 50 Harrison, David* 52 Brown, Jerry* 10 Reall, Scottie 22 Patton, Mike 30 Taylor, Cliff 33 McCulloch, Tyler 40 Hunter, Thomas 54 Compton, Pete TEAM Totals | FG-FGA 1-5 2-7 3-11 6-7 0-2 1-2 0-1 1-1 0-2 0-3 0-0 14-41 31.6% | FG-FGA 0-1 1-4 0-2 0-0 0-0 1-2 0-1 0-0 0-0 0-0 2-10 | 2-2 1-3 3-4 9-19 2-2 0-0 0-0 0-0 0-0 0-0 17-30 | OF 0 0 1 5 0 0 1 1 1 0 2 11 | DE 1 4 9 2 1 0 0 4 0 3 28 | TOT 1 4 5 14 2 1 0 1 5 0 5 39 | 5 5 2 5 1 0 0 0 1 3 0 | 4 6 9 21 2 3 0 2 0 0 0 | 5 1 2 0 0 0 0 0 0 1 0 | 8 1 2 3 1 1 0 0 0 0 | 0 0 0 2 0 1 0 0 0 0 0 | 2 31 2 26 0 23 0 30 1 17 0 6 0 0+ 0 0+ 0 9 1 16 0 0+ 6 158 |
| 03 Thrower, Will* 12 Crigger, Blake* 24 Thompson, Quinton* 50 Harrison, David* 52 Brown, Jerry* 10 Reall, Scottie 22 Patton, Mike 30 Taylor, Cliff 33 McCulloch, Tyler 40 Hunter, Thomas 54 Compton, Pete TEAM Totals TOTAL FG% 1st Half: 6-19 | FG-FGA 1-5 2-7 3-11 6-7 0-2 1-2 0-1 1-1 0-2 0-3 0-0 14-41 31.6% 25.0% | FG-FGA 0-1 1-4 0-2 0-0 0-0 1-2 0-1 0-0 0-0 0-0 2-10 | 2-2 1-3 3-4 9-19 2-2 0-0 0-0 0-0 0-0 0-0 17-30 | OF 0 0 1 5 0 0 1 1 1 0 2 11 -22 | DE 1 4 4 9 2 1 0 0 0 4 0 3 28 | TOT 1 4 5 14 2 1 0 1 5 0 5 39 | 5 5 2 5 1 0 0 0 1 3 0 | 4 6 9 21 2 3 0 2 0 0 0 47 | 5 1 2 0 0 0 0 0 0 1 0 9 | 8 1 2 3 1 1 0 0 0 0 0 | 0 0 0 2 0 1 0 0 0 0 0 | 2 31 2 26 0 23 0 30 1 17 0 6 0 0+ 0 0+ 0 9 1 16 0 0+ 6 158 |

Officials:

Technical fouls: Montgomery Bell Acad. Big Red-None. Brentwood Academy Eagles-, Harrison, David, TEAM.

Attendance:

Score by Periods 1st 2nd 3rd 4th Total Montgomery Bell Acad. Big Red. 15 14 9 24 - 62 Brentwood Academy Eagles..... 7 14 9 17 - 47

MVP-Barton Simmons; Jordan Jeffries, Adam Heitzman, Alan Williams, Steve Ingram, Drew Binghurst, Quint Thompson, Blake Crigger, Dan Banko, and David Harrison

Official Basketball Box Score -- 1st Half Montgomery Bell Acad. Big Red vs Brentwood Academy Eagles 03/18/00 3:00 PM at Murphy Center Murfreesboro, TN

| VISITORS: Montgomery Bell | Acad. I | Big Re | d | | | | | | | | | | |
|---------------------------------------|---------|--------|---------|------|-----|------|----|-----|-----|-----|-----|-----|-----|
| | TOT-FG | 3-PT | | RE | BOU | NDS | | | | | | | |
| ## Player Name | FG-FGA | FG-FG | A FT-FT | A OF | DE | TOT | PF | TP | A | TO | BLK | s | MIN |
| 22 Stewart, Carlton * | 0-0 | 0-0 | 0-0 | 0 | 1 | 1 | 1 | 0 | 2 | 1 | 0 | 0 | 10 |
| 33 Simmons, Barton * | 3-11 | 1-2 | 0-0 | 2 | 2 | 4 | 1 | 7 | 2 | 0 | 0 | 1 | 13 |
| 42 Ingram, Steve * | 2-5 | 1-2 | 2-2 | 5 | 2 | 7 | 1 | 7 | 0 | 2 | 0 | 0 | 10 |
| 44 Banko, Dan * | 5-12 | 1-1 | 0-0 | 2 | 1 | 3 | 2 | 11 | 0 | 0 | 0 | 2 | 10 |
| 50 Osemwegie, Moses * | 1-7 | 0-0 | 0-0 | 4 | 3 | 7 | 1 | 2 | 0 | 1 | 1 | 0 | 14 |
| 04 Morris, Dominque | 1-2 | 0-0 | 0-0 | 0 | 0 | 0 | 2 | 2 | 0 | 0 | 1 | 0 | 3 |
| 05 Rodriguez, Jonas | 0-1 | 0-1 | 0-0 | 1 | 1 | 2 | 1 | 0 | 0 | 0 | 0 | 0 | 3 |
| 10 Abrahams, Evan | 0-2 | 0-2 | 0-0 | 0 | 0 | 0 | 0 | 0 | 1 | 0 | 0 | 0 | 4 |
| 20 Bills, Matthew | 0 - 0 | 0-0 | 0 - 0 | 0 | 0 | 0 | 1 | 0 | 0 | 1 | 0 | 0 | 6 |
| 30 Henderson, Carter | 0-0 | 0-0 | 0-0 | 0 | 1 | 1 | 0 | 0 | 0 | 0 | 0 | 0 | 5 |
| 35 Turner, Akeem | 0-0 | 0-0 | 0-0 | 0 | 0 | 0 | 1 | 0 | 0 | 0 | 0 | 0 | 2 |
| TEAM | | | | 2 | | 2 | | | | | | | |
| Totals | 12-40 | 3-8 | 2-2 | 16 | 11 | 27 | 11 | 29 | 5 | 5 | 2 | 3 | 80 |
| TOTAL FG% 1st Half: 12-40 | 30.0% | 2nd | Half: | 0-0 | 0 | .0% | Ga | me: | 30. | 0% | DEZ | ADI | 3 |
| 3-Pt. FG% 1st Half: 3-8 | 37.5% | 2nd | Half: | 0-0 | 0 | .0% | Ga | me: | 37 | .5% | RI | EB: | 3 |
| F Throw % 1st Half: 2-2 | 100 % | 2nd | Half: | 0-0 | 0 | .0% | Ga | me: | 100 | 8 | (| О | |
| | | | | | | | | | | | | | |
| HOME TEAM: Brentwood Acade | emy Eag | les | | | | | | | | | | | |
| | TOT-FG | 3-PT | | RE | BOU | | | | | | | | |
| ## Player Name | | | A FT-FT | A OF | | | PF | TP | A | TO | BLK | S | MIN |
| 03 Thrower, Will * | 0-2 | 0-0 | 2-2 | 0 | | 0 | 2 | 2 | 2 | 4 | 0 | 1 | 16 |
| 12 Crigger, Blake * | 1-5 | 0-2 | 0-0 | 0 | | 3 | 1 | 2 | 1 | 1 | 0 | 0 | 12 |
| 24 Thompson, Quinton * | 2-3 | 0-0 | 3-4 | 0 | - | 1 | 0 | 7 | 1 | 1 | 0 | 0 | 8 |
| 50 Harrison, David * | 2-3 | 0-0 | 1-5 | 2 | | 3 | 0 | 5 | 0 | 2 | 1 | 0 | 15 |
| 52 Brown, Jerry * | 0-1 | 0-0 | 2-2 | 0 | _ | 1 | 1 | 2 | 0 | 0 | 0 | 1 | 7 |
| 10 Reall, Scottie | 1-2 | 1-2 | 0-0 | 0 | _ | 1 | 0 | 3 | 0 | 0 | 1 | 0 | 3 |
| 33 McCulloch, Tyler | 0-2 | 0-0 | 0-0 | 0 | _ | 0 | 0 | 0 | 0 | 0 | 0 | 0 | 9 |
| 40 Hunter, Thomas | 0-1 | 0-0 | 0-0 | 0 | _ | 3 | 1 | 0 | 0 | 0 | 0 | 1 | 10 |
| TEAM | | | | 2 | | 4 | | | | | | | |
| Totals | 6-19 | 1-4 | 8-13 | 4 | 12 | 16 | 5 | 21 | 4 | 8 | 2 | 3 | 80 |
| TOTAL FG% 1st Half: 6-19 | 31.6% | 2nd | Half: | 0-0 | 0 | . 0% | Ga | me: | 31. | 6% | DE | ADE | 3 |
| 3-Pt. FG% 1st Half: 1-4 | 25.0% | 2nd | Half: | 0-0 | 0 | .0% | Ga | me: | 25. | 08 | RI | EBS | 5 |
| F Throw % 1st Half: 8-13 | 61.5% | 2nd | Half: | 0-0 | 0 | .0% | Ga | me: | 61. | 5% | 3 | 3 | |
| Officials: Technical fouls: Montgomen | | 7000 | | | | | | | | | | | |

Technical fouls: Montgomery Bell Acad. Big Red-None. Brentwood Academy Eagles-None.

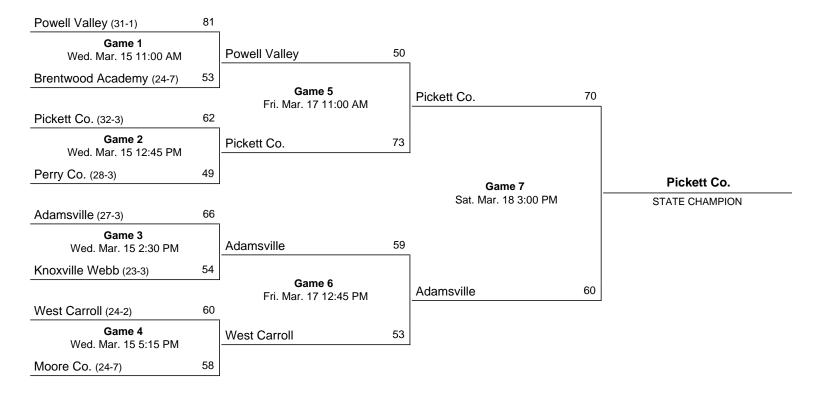
Attendance:

| Score by Periods | 1st | 2nd | T | otal |
|--------------------------------|-----|-----|---|------|
| Montgomery Bell Acad. Big Red. | 15 | 14 | - | 29 |
| Brentwood Academy Eagles | 7 | 14 | _ | 21 |

1995 Class A State Boys' Basketball Tournament



March 15 - March 18, 1995 - Murphy Center - MTSU - Murfreesboro, TN



Site: MURFREESBORO, TENN. Date: March 15, 1995

| | ATWOOD HEIDERT (21 0) | —Т | ot | al- | -3-I | ets, | , | | Rel | oour | nds- | , | | | | | | | |
|--|--|----|---|--|---|--|--|--|-----------------------|--|---|---|---|-----|---|---|---|---|---|
| BA | (VISITORS) | F | G | AT | FG | AT | FT | AT | OF | DF | То | PF | TP | | A | то | BK | ST | MN |
| 4 3 24 11 12 20 22 30 40 | ROSS, JACKSON HOPPE, MATT SHEPERD, BENNY REALL, TONY MCDOW, THOMAS EATON, JAKE HUSKEY, RYAN FORDHAM, RUSTY UPCHURCH, CHAD BENEFIELD, RYAN HOLMES, WADE | | 3 4 0 4 2 0 2 0 1 0 1 | 5 12 2 13 5 2 7 0 6 1 6 0 | 000300000000000000000000000000000000000 | 0 0 6 0 2 1 0 4 0 0 | 0 1 0 2 1 0 6 0 3 2 0 0 | 0 3 1 2 1 0 7 1 4 2 0 0 | 2 0 4 2 0 | 6 4 2 4 3 0 3 0 4 0 1 0 | 10 9 2 4 3 0 5 0 8 2 1 0 | 5 1 4 3 1 2 0 4 2 4 1 | 6 9 0 13 5 0 10 6 2 2 0 | | 2 0 0 1 4 0 1 0 0 0 0 | 4 5 3 4 0 1 1 4 2 1 0 | 0 1 0 0 0 0 0 0 0 0 0 0 0 0 0 0 0 0 0 0 | 1 0 3 0 0 0 0 0 0 0 0 | 21 17 10 24 20 2 26 2 21 5 11 1 DNP |
| | Team Totals | | | | | | • | | 2 | 0 | 2 | | | | | 0 | | | |
| | TOTALS | 1 | 7 | 59 | 4 | 13 | 15 | 21 | 19 | 27 | 46 | 32 | 53 | | 9 | 29 | 1 | 7 | 160 |
| | | | | | | | | | | | | 31 | 11 1 | 2-1 | | | |) (| 1. 2 |

Deadball Rebounds: 2, 0: 2

Tot FG %: 1st Half: 10-27 .370 2nd Half: 7-32 .219 Game: .288 3-Pt FG %: 1st Half: 3- 7 .429 2nd Half: 1- 6 .167 Game: .308 FT % : 1st Half: 7-10 .700 2nd Half: 8-11 .727 Game: .714

POWELL VALLEY HIGH SCHOOL (32-1)

| | | _To | tal- | -3-I | ?ts- | | | -Kei | oour | nds- | | | | | | | |
|--|--|-----|------|--|---|---------------------------------------|---|--------------------------------------|---|---|----|-------------------|---|--------------|-------------------------|--------------------------------------|--|
| PVI | HS (HOME) | FG | AT | FG | AT | FT | AT | OF | DF | То | PF | TP | A | TO | BK | ST | MN |
| 44 32 21 40 23 34 10 12 14 22 | GOODIN, MICHAEL RUSSELL, JASON BEAN, JEREMIAH CRUTCHER, TOMMY JESSIE, SEAN RAMSEY, KELLY BEELER, CHAUNCEY BEAN, TREVOR | | | 1 0 0 0 0 0 0 0 0 0 | 5 1 0 0 4 0 0 0 0 0 0 | 4 3 10 3 0 2 0 0 | 12 8 3 13 0 2 0 0 0 | 9 2 5 2 0 1 0 0 | 2 7 6 7 3 0 2 0 0 0 0 | 2 16 8 12 5 0 3 0 0 0 0 | 5 | 22 7 2 2 | 0 2 1 7 6 0 0 0 0 0 0 | 231431100000 | 2 3 2 0 0 0 0 0 0 0 0 0 | 2 4 4 0 1 0 0 0 | 28 27 25 30 32- 5 12 0+ 0+ 0+ |
| | Team Totals | | | | | | | 0 | 0 | 0 | | | | 0 | | | |
| | TOTALS | 27 | 63 | 1 | 10 | 26 | 41 | 19 | 27 | 46 | 19 | 81 | 16 | 15 | 7 | 20 | 160 |

Deadball Rebounds: 5, 0: 5

Tot FG %: 1st Half: 9-32 .281 2nd Half: 18-31 .581 Game: .429 3-Pt FG %: 1st Half: 1-6 .167 2nd Half: 0-4 .000 Game: .100 2nd Half: 0- 4 .000 2nd Half: 18-24 .750 3-Pt FG %: 1st Half: 1- 6 .167 Game: .634 FT % : 1st Half: 8-17 .471

1st_2nd_OT_OT_Tot_ 30 23 | 53 OFFICIALS: JERRY CARPENTER, EDDIE KESSLER, JEFF WILKERSON BA 54 **PVHS** 27

Technical Fouls: none

Attendance: TBA Comments: TSSAA A QUARTERFINALS POWELL VALLEY TIES STEALS (GAME) RECORD, 203 4 FINAL Brentwood Academy 13 17 15 8 53

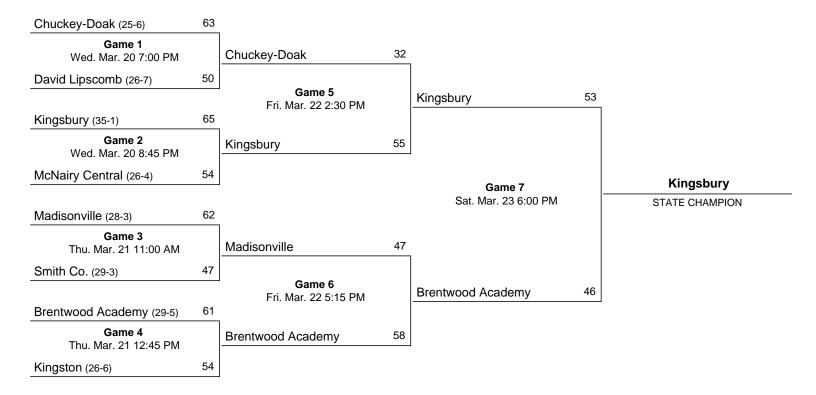
Powell Valley 15 12 19 35 81

| BRENTWOOD ACADEMY Date: March 15, 1995 |
|--|
| BA (VISITORS) |
| 1 |
| Team Totals |
| TOTALS 10 27 3 7 7 10 7 16 23 13 30 7 9 1 3 80 |
| Deadball Rebounds: 1, 0: 1 Tot FG %: 1st Half: 10-27 .370 |
| Rebounds |
| PVHS (HOME) |
| FT % : 1st Half: 8-17 .471 2nd Half: 0-0 .000 Game: .471 |
| * - Denotes high in that category |
| PVHS: largest lead: 2 No. of leads: 5 BA : largest lead: 8 No. of leads: 3 |
| Lead Changes: 0 No. of Ties: 7 Brentwood Academy 13 17 Rowell Valley 15 12 |

1991 Class AA State Boys' Basketball Tournament



March 20 - March 23, 1991 - Murphy Center - MTSU - Murfreesboro, TN



| 0 | TCIAL NCAA, BASKETBAL | I BO | X SC | ORE | | Date | 3/ | /21 | /91 | _ Sit | e | Mu | rph | 4 (| en | ter | |
|-----------------------------|--|---------|--------|--------|-----------|----------------------|-----|-----------------------------|------------------------------|----------|---------------------------|------------------|-------|----------------|----------|----------|--------------|
| VISIT | TORS (Last name, first) (Indicate s | tarters | with | an ast | terisk |) | (| / | | | | | | / | | | |
| No. | Brentwood (30-5) | Total | FG FGA | 3-p01 | nt FGA | | FTA | | Def. | Tot. | PF | TP | А | ТО | BLK | S | MIN |
| | | 0 | 3 | 0 | Z | 8 | 10 | 0 | 5 | 5 | 3 | 8 | 0 | 4 | 0 | 0 | |
| 3 | Joyner | 1 | 4 | 1 | 2 | 3 | 4 | / | 7 | 8 | 4 | 6 | / | 3 | 0 | 0 | |
| - | Perry | 2 | -/- | 1 | 2 | 10 | 12 | 0 | 3 | 3 | 0 | 14 | 2 | 3 | 0 | 2 | |
| 22 | Speedy | 9 | 6 | 0 | 0 | 5 | 12 | 4 | | 9 | 3 | 23 | 0 | 4 | / | 0 | |
| 42 | Allen | 0 | // | 0 | 0 | 7 | 7 | O | 2 | Z | 2 | 1 | U | 2 | O | 0 | |
| 50 | Pierce | O | 1 | | | 0 | 0 | - | 0 | 0 | 0 | 6 | 0 | O | O | 0 | |
| /2 | Young | - | 0 | 0 | 0 | 0 | 0 | 0 | 0 | 0 | 2 | 0 | 0 | / | 0 | D | |
| 20 | Crook | 0 | 0 | 0 | 3 | | 2 | 1 | 0 | 7 | 1 | 5 | 0 | 1 | O | 0 | |
| 32 | Jones | | 3 | | | 2 | | 2 | | 3 | 0 | 4 | / | 1 | 0 | 0 | |
| 34 | Holmes | 2 | 4 | 0 | 0 | 0 | 0 | 2 | | - | | - | | | U | 0 | |
| 5 | Powell | | | | | | | | - | \dashv | | | | | | | |
| 11 | Murray | - | | | | | | | - | \dashv | | | | | | | |
| 24 | Husband | | | | | | | | | | | | | | | | |
| 30 | Garrett | | | | | | | | | \dashv | | | | | | | |
| 52 54 | Henderson Hill | | | | | | | | . / | | | | | | L | <u> </u> | |
| | TEAM REBOUNDS (included in To | tals) | , | | | | | 0 | 4 | | | | | /^ | Ι, | 7 | |
| | TOTALS | 15 | 32 | 2 | 9 | 29 | | | | | 15 | 6/ | LZ | 17 | 1 | 1 | |
| TOTA | AL FG%: 1st half .500 (9-18) | | 2nd ha | alf 6- | -140 | 1.42 | 9) | Gam | e <u>/</u> | 5-3 | 26. | 469 | De | adball | | 3 | |
| 3-Pt | FG%: 1st half . 2001 2-17 | | 2nd ha | alf O | -1 (| - 000 | | Gam | e - | 2-0 | 1266 | (22) | _ reb | ound | S | | |
| FT%: | 1st half 900(6-18) | | | | | 76.8 | 54) | Gam | e <u></u> | -/ / | 266 | , , 0) | | | | | |
| HON | ME (Last name, first) (Indicate star | ters w | ith an | asteri | sk) | 1 | | Re | bound | is T | | | | T-0 | Tour | T | MIN |
| No. | Kingston (26-7) | FG | FGA | FG | FGA | FT | FTA | 1 | Def. | - | PF | TP | A | TO | BLK | S | IVIIIA |
| 12 | Williams | 0 | 6 | 0 | | 5 | 0 | 3 | / | 4 | 4 | 5 | 5 | 2 | 0 | 1 | |
| 22 | Mans | 8 | 22 | / | 8 | / | 3 | 6 | 3 | 9 | 4 | 18 | 2 | | 0 | 1 | |
| 30 | KEETON | 2 | 3 | 0 | 0 | 2 | 2 | 3 | 0 | 3 | 5 | 6 | U | 0 | 0 | 0 | - |
| 1 | Moore | 7 | 16 | 0 | ٥ | 0 | Z | 6 | 4 | 10 | 1/ | 14 | 2 | 3 | 0 | 1 | - |
| | Raymer | 4 | 11 | 1 | 4 | 0 | 0 | 1 | 2 | 3 | 4 | 9 | U | 0 | U | 0 | |
| 10 | Plenons | | | | | | | | | | | | | | | | |
| | Hughes | | | | | | | | | | | | | | | | |
| | Pope | | | | | | | | | | | | | | | | |
| | 1. | 1 | 2 | 0 | 0 | 0 | 0 | 0 | 1 | 1 | 2 | 2 | 6 | 0 | 1 | U | |
| | Wester | + | - | | | 1 | | 1 | | | | | | | | | |
| | Mowrer | + | 1 | | | | | 1 | | | | | | | | | |
| | | 0 | 4 | 0 | 0 | Ö | 0 | 1 | 2 | 3 | 1 | 0 | 0 | 0 | 1 | 0 | |
| 50 | Cisson | 10 | +- | 0 | - | +- | | + | - | - | Ė | | | | 1 | | |
| - | | | - | - | - | + | 1 | + | | + | - | 1 | | + | | | |
| | | 1 | | 1 | 1 | | | + | - | + | - | | ı L | | | | |
| | | | | | | | | Ì | | 1 | 1 | | | | | - 10 | |
| | TEAM REBOUNDS (included in To | | | | 1-> | 10 | 112 | 7/ | 13 | 77 | 71 | 1-4 | 9 | 9 | 7 | 12 | _ |
| | TOTALS | 22 | 4 64 | 12 | 13 | | 13 | 20 | 13 | 33 | 21 | 54 | 9 | 9 | 12 | 2 | - |
| ТОТ | TOTALS AL FG%: 1st half -308(4-26) | 122 | 2nd h | alf 34 | 68 C | 14-3 | | Gan | 13 ne _ | .34 | 21 | 54 2-6 -13 | | eadba | 11 | 2 | |
| 3-Pt | TOTALS AL FG%: 1st half - 308 (1-24) FG%: 1st half - 250 (1-4) | 122 | 2nd h | alf 34 | 68 C | 14-3 | | Gan Gar | ne _ | .34 | 21 4/2 4/2 - (8- | -15 | | <u> </u> | 11 | 7 | |
| 3-Pt FT% | TOTALS AL FG%: 1st half | 122 | 2nd h | alf 34 | 68 C | 14-3 1-4) 1-9) | P) | Gan Gar Gar BY PEF | ne _ ne _ ne _ ne _ | .34 | 4/2 4/2 / { }- | -/3) 2n |) re | eadba | 11 | | FINAL |
| 3-Pt FT% Tech | TOTALS AL FG%: 1st half - 308 (1-24) FG%: 1st half - 250 (1-4) | 122 | 2nd h | alf 34 | 68 C | 14-3 1-4) 1-9) | P) | Gan Gar Gar BY PEF | ne _ ne _ ne _ ne _ | .34 | 4/2 4/2 / { }- | 13) |) re | eadba bound | II ds |)T | FINAL |
| 3-Pt FT% Tech Atte | TOTALS AL FG%: 1st half | 122 | 2nd h | alf 34 | 68 C | 14-3 1-4) 1-9) | (9) | Gan Gar Gar BY PEF | ne _ ne _ ne _ ne _ | .34 | 4/2 4/2 1st H | -/3) 2n |) re | eadba bound | II ds |)T | FINAL |

| | | n d | toh | LF | <u>-</u> | D - 1 - | 3/ | /21 | /9/ | , C!+ | 2 | Mu. | rph | 4 (| en | ter | - |
|---|---|-----------------|----------------|-----------|-------------|-----------|---------|----------|---------------|-------|--------------|-----|------|-----------------|---------|-----|---|
| OFF | TICIAL NCAA, BASKETBALI TORS (Last name, first) (Indicate s | L BO tarters | X SC s with | an as | = terisk | Date) | 7 | | | . 310 | - | | , | / | | | |
| No. | Brentwood | Total FG | FG FGA | 3-pc | rnt FGA | | FTA | | ounus Def. | Tot. | PF | TP | А | то | BLK | S | MIN |
| 3 | Joyner | 0 | 3 | 0 | 2 | 1 | 2 | 0 | 2 | 2 | 2 | 1 | 0 | _1_ | 0 | 0 | |
| 14 | Perry | 1 | 1 | / | | 0 | 0 | 0 | 5 | 5 | 3 | 3 | 0 | | 0 | 0 | |
| 22 | Speedy | 2 | 4 | 0 | 2 | 0 | .2 | 0 | 1 | 1 | 0 | 4 | 0 | 3 | 0 | 1 | |
| 42 | Allen | 4 | 5 | 0 | 0 | 3 | 9 | 3 | 3 | 6 | 1 | 11 | 0 | 3 | | 0 | |
| 50 | | 0 | 0 | 0 | 0 | 0 | 0 | 0 | 1 | 1 | 0 | 0 | 0 | 0 | 0 | 0 | |
| /2 | Young | 0 | 0 | 0 | 0 | 0 | 0 | 0 | 0 | 0 | 0 | 0 | 0 | 0 | | 0 | |
| 20 | Crook | 0 | 0 | 0 | 0 | 0 | 0 | 0 | 0 | 0 | 2 | 0 | 0 | | 0 | 0 | |
| | | 1 | 3 | 1 | 3 | 2 | Z | 1 | 0 | / | / | 5 | 0 | | 0 | 0 | |
| 32 34 | Holmes | 1 | 2 | 0 | 0 | 0 | 0 | 1 | 0 | / | 0 | 2 | 1 | 0 | 0 | 0 | |
| 5 | Powell | | | | | | | | | _ | | | - | | | | |
| 11 | Murray | | | | | | | | _ | | | | | | | | |
| 24 | Husband | | | | | | | | | - | | | | | | | |
| 30 | Garrett | | | | | | | | | _ | | | | | | | |
| 30 | Henderson | | | | | | | | _ | - | | | | | | | |
| | TEAM REBOUNDS (included in To | | | | | | | | _ | _ | | | | | | | |
| ~====================================== | TOTALS | 9 | 18 | 2 | 8 | 6 | 15 | 5 | /2 | 17 | 9 | 26 | | 10 | | | |
| 3-Pt. -T%: | AL FG%: 1st half $\frac{.500(9-18)}{.250(2-8)}$ 1st half $\frac{.900(6-15)}{.900(6-15)}$ ME (Last name, first) (Indicate star | | 2nd h 2nd h | alf | isk) | | | Gam | e | | | | | adball ounds | | | |
| No. | | FG | FGA | 3-p FG | oint FGA | FT | FTA | Off. | bound Def. | | PF | TP | А | то | BLK | S | MIN |
| | Williams | 0 | 1 | 0 | 0 | 4 | 4 | 0 | 0 | 0 | / | 4 | 3 | 2 | 0 | 0 | |
| | Mans | 1 | 9 | 0 | 3 | 0 | 0 | 1 | 3 | 4 | 1 | Z | 2 | 1 | Ö | 0 | |
| | KEETON | 2 | 3 | 0 | 0 | ð | 0 | 3 | 0 | 3 | Z | 4 | ٥ | O | ٥ | 0 | |
| | Moore | 3 | 7 | 0 | 0 | ٥ | 0 | 2 | Z | 4 | 1 | 6 | 1 | 3 | Ő | 1 | |
| | Raymer | 2 | 4 | 1 | 1 | 0 | . 0 | 0 | / | 1 | 1_ | 8 | 0 | ٥ | 0 | Ö | |
| | Plenons | | | | | | | | | | | | | | | | |
| | Hughes | | | | | | , | | | | | | | | | | |
| 24 | | | | | | | | | | | | | | | | | |
| 40 | Wester | 0 | 0 | 0 | 0 | 0 | 6 | 0 | ۵ | 0 | 0 | 0 | 0 | 0 | 0 | ٥ | 1 |
| | Mowres | | | | | | | | | | | | | - | | | 1 |
| 44 | | | | | | | | | | | | | | | | - | 1 |
| 50 | Cisson | 0 | 2 | 0 | 0 | 0 | 0 | 11 | 1_ | 2 | 1 | 0 | 0 | Ó | 1 | 0 | |
| | | | | | | | | - | | | ٠. | | | - | | - | |
| | | <u> </u> | | | | | <u></u> | <u> </u> | | | | | | | <u></u> | | |
| | TEAM REBOUNDS (included in To | otals) | Υ . | · | T | 1 . | 111 | - | 0 | 7.4. | - | T . | | 1, | Τ. | T. | |
| | TOTALS | 18 | 126 | 1/ | 14 | 4 | 4 | 17 | 17 | 1/9 | | 121 | 6 | 16 | | | |
| TOT | AL FG%: 1st half .308 (8-26 | _ | | | | | | | | | | | | eadbal bound | | ٥ | |
| 3-Pt | . FG%: 1st half | | | | | | | | | | | | re | DOULIO | · | | 4/12.13 |
| | o: 1st half | | ۱ ۱ ا ۱ ا | 1411 | | S | CORE E | | | | 1st H. | | з H. | OT | 0 | | FINAL |
| Atte | ndance: | | | | | | RNH | | | ! | _ | 2 | - | | - | - | 26 |
| Offic | cials: | | | | | K | NSS | f.1 | J | / | 1/10 |) | | | | | 21 |

SCORE Date 3/22/91 Site Murfreesbyrs, TN

OFFICIAL NCAA, BASKETBALL BOX SCORE VISITORS (Last name, first) (Indicate starters with an asterisk) BLK MIN FTA Off Def Tot TO S Brent wood Academy FG FGA FG 2 2 3 Carlos Joyner 3 3 3 14 Brad Perry 2 2 3 22 Jeff Speedy 3 21 42 Al Allen 0 50 Adam Pierce 0 12 Ryan Young 2 0 0 Scott Crook 20 00 0 0 4 Tonu Jones 03 3 0 Scott Holmer 0 00 0 \bigcirc \bigcirc 0 0 0 Luila 0 \bigcirc \bigcirc 0 01 0 0 \bigcirc Knis Garre 0 0 0 0 0 \Diamond 0 Jay Henderson TEAM REBOUNDS (included in Totals) 12/20/14/23/31 10 58 22 45 TOTALS 2nd half (11-17). (644) Game (22-45) (489) 2nd half (73) (33) Game (2-6) (33)TOTAL FG%: 1st half (11-28) 393 Deadball 333 rebounds _ 3-Pt. FG%: 1st half _ 2nd half (8-15) 533 Game (12-20) 600 4-5) 800 FT%: 1st half _ HOME (Last name, first) (Indicate starters with an asterisk) Rebounds MIN FTA Off. Def. Tot. BLK S TP TO FT Madisonville FG FGA FG FGA 53 2 3 2 2 Andy Pennington 0 2 3 0 0 22 Chris Tiston 2 2 2 2 10 14 40 Chad Mª Clendon 2 3 9 0 1 Calvin Carter 2 3 1 φ 0 James Bledsoe 0 0 Brook Hemphill \bigcirc Shape Moore 0 12 20 Chris Cook Tim Davis Chris Bowers 0 0 0 0 \bigcirc 42 Brian Barge 0 50 Blane Arward 50 Mike Gibson TEAM REBOUNDS (included in Totals) 58 TOTALS Game (19-58) 2nd half(L -30)367 TOTAL FG%: 1st half (8-28) Deadball 3-Pt. FG%: 1st half (1-7) 1143 125 Game (rebounds 2nd half (0-0), 0002nd half FT%: 1st half _ SCORE BY PERIODS FINAL 1st H. Technical fouls: __ 13 14 16 15 58 Brentund Academy Attendance: ___ Officials: ____ 10/20 Madisonville

| OFFICIAL NCAA, BASKETBAL | L BC | X SC | ORE | = | Date | 3/ | 121 | 91 | . Sit | е <u>М</u> | urf. | ceesb | X8,7 | TN_ | | |
|---|------------------|-------------------------------|----------------------|-----------------------|-----------------------------------|-----------------------|----------------------------|--------------------------------------|----------------|-------------------|-------------|-------|-------------|---------------|----------|------------------|
| VISITORS (Last name, first) (Indicate s | tarter | s with | an as | terisk) | 1 | | | | | | | | | | | |
| No. Brentwood Academy | Tota FG | FG/ | 3-po FG | FGA | FT | | Off I | Def. | Tot | PF | TP | A | TO | BLK | S | MIN |
| 3 Carlos Joyner | | 2 | 0 | $Q\downarrow$ | 2 | 2 | 01 | 1 | 4 | 1 | 4 | | 1 | 0 | | |
| 14 Brad Perry | \bigcirc | 3 | 0 | 2 | 0 | 0 | 1 | | 2 | 0 | 0 | 0 | 0 | 0 | 0 | |
| 22 Jeff Speedy | | 3 | 1 | 1 | 0 | 01 | 03 | 3 1 | 3 | 1 | 3 | 2 | 2 | 0 | 1 | |
| | 5 | 13 | 0 | 0 | 1 | 2 | 2 | 2 | 41 | | 111 | 0 | 0 | 3 | 0 | |
| | 1 | 3 | 6 | 0 | 0 | 0 | 2 | 2 | 41 | 0 | 2 | 0 | 0 | 0 | 0 | |
| 50 Adam Pierce | 1 | 2 | 0 | 0 | 1 | | 2 | 7 | 3 | 0 | 3 | 0 | 0 | 0 | 0 | |
| 12 Ryan Young | | 0 | | | 0 | 6 | | | \overline{A} | 0 | 0 | | | 0 | 0 | |
| 20 Scott Crook | 1 | \bigcirc | 9 | \mathcal{L} | | \leq | \preceq | | S | 0 | 2 | | 7 | 0 | 0 | |
| 32 Tony Jones | 1 | | 0 | 0 | $\frac{9}{8}$ | $\frac{9}{1}$ | $\frac{1}{2}$ | $\frac{1}{2}$ | 3 | $\frac{\circ}{1}$ | 2 | | β | 7 | X | |
| 34 Scott Holmes | 1 | 1 | | 0 | $\frac{\mathcal{O}}{\mathcal{O}}$ | $\frac{9}{9}$ | | | - | | 8 | - | | | | |
| 5 Keith Powell | 0 | 0 | 0 | 0 | 0 | \bigcirc | | - | 0 | 0 | \subseteq | | 0 | $\frac{9}{6}$ | 0 | |
| 54 Jason Hill | 0 | 0 | 0 | 0 | 0 | 0 | 9 | 0 | 9 | 0 | 0 | 0 | 0 | 9 | 9 | |
| 52 Jay Henderson | | | | | | | | | _ | | | | | | - | |
| 11 Paid Murray | | | | | | | | | _ | | | | | | | |
| 24 Lyle Husbard | | | | | | | | | | | | | | | | |
| TEAM REBOUNDS (included in To | tals) | | | | | | | | 0 | | | | | | | |
| TOTALS | Til | 28 | | 3 | 4 | 5 | 7 | 13 | 10 | 41 | 27 | 5 | 4 | 3 | 3 | |
| TOTAL FG%: 1st half 11-28) 393 | 1 1 | | alf | | | | Same | 3 | | | | _ De | adball | | \wedge | |
| TOTAL FG%: 1st half $(1-3)$ 333 3-Pt. FG%: 1st half $(1-3)$ 333 | | | alf | | | | | | | | | _ | ounds | | \cup | |
| FT%: 1st half (4-5) 600 | | | alf | | | | | | | | | | | | | |
| HOME (Last name, first) (Indicate star | ters w | ith an | asteri | sk) | | | | | | | | | | | | |
| | Tota | I FG | 3-pc | int | FT | FTA | Re Off. | bound | | PF. | TP | А | ТО | BLK | S | MIN |
| No. Madisonville | FG | FGA | FG | FGA | 0 | $\overline{\bigcirc}$ | 1 | - | 2 | 2 | 2 | 2 | 0 | 0 | 0 | |
| 3 Andy Pennington | 1 | 10 | 1 | 7 | 0 | 5 | 7 | 0 | | 5 | 0 | 3 | 3 | 0 | O | |
| 22 Chris Tipton | 10 | 1 | 10 | $\frac{\circ}{\circ}$ | | 8 | 11 | 5 | 히 | 0 | () | | 0 | | 0 | |
| 40 Chad Mª Clendon | 2 | 6 | 0 | $\frac{\circ}{\sim}$ | 0 | $\frac{2}{2}$ | 7 | 쉭 | 2 | 0 | 7 | 10 | 10 | 1 | 0 | |
| 44 Calvin Carter | 2 | 4 | | 2 | | | 9 | | - 1 | - |) | 10 | 1 | 2 | 9 | |
| 54 James Bledsoe | 3 | 6 | 0 | | 0 | 0 | 1 | 2 | 3 | l | 6 | 0 | 0 | 2 | 0 | |
| 10 Brook Hemphill | | 2 | | | | | | | | | | | | | | |
| la Shage Moore | | | | | | | | | | | | | | | | |
| 20 Chris Cook | | | | | | | | | | | | | | | | |
| 24 Tim Davis | | | | | | | | | | | | | | | | |
| 1 | | | | | | | | | | | | | | | | |
| 30 Chris Bowers | 10 | 3 | 0 | 0 | 0 | 0 | 0 | 隐 | 禹 | 2 | 0 | 0 | 1 | 0 | 0 | |
| 32 Steve Jump | | | | | | | ~ | ** | - | - | 1 | | - | | - | |
| | 10 | | 1 | | | | | | | | | | | | | 1 1 |
| 34 Travis Leming | | | | | | | | | | | | | | | | |
| 421 Brian Barger | | | | | | | | | | | | | | | | |
| | | | | | | | | | 1 | | | | | | | |
| 42 Brian Barger | | | | | | | | | 10 | 5 | | 5 | | .2 | | |
| 42 Brian Barger 50 Blane Firmand 50 Mike Gibson TEAM REBOUNDS (included in To | otals) | 28 | | | 0 | 0 | 6 | 11 | 1 | 5 | | 5 | 15 | 3 | 0 | |
| 4) Brian Barger 50 Blane Hrwshi 50 Mike Gibson TEAM REBOUNDS (included in To TOTALS TOTAL FG%: 1st half (8-28).28 | otals) | 28 2nd h | nalf _ | | | | Gam | | | 5 | | | 5 eadbal | l | 0 | |
| 4) Brian Barger 50 Blane Hrward 50 Mike Gibson TEAM REBOUNDS (included in To TOTALS TOTAL FG%: 1st half (8-28).28 3-Pt. FG%: 1st half (1-7).10 | otals) | 28 2nd t 2nd t | malfnalf | | | | Gar Gar | ne _ | | | | | 5 eadbal | l | 0 | |
| 42 Brian Barger 50 Blane Firmend 50 Mike Gibson TEAM REBOUNDS (included in To TOTALS TOTAL FG%: 1st half 3-Pt. FG%: 1st half TOTAL STATE TO | otals) | 28 2nd t 2nd t | nalf _ | | | | Gam Gam Gam | ne _ ne _ | | | | | | l | 0 |) INAL |
| 4) Brian Barger 50 Blane Hrward 50 Mike Gibson TEAM REBOUNDS (included in To TOTALS TOTAL FG%: 1st half (8-28).28 3-Pt. FG%: 1st half (1-7).10 | otals) (6 13 00 | 28 2nd h 2nd h 2nd h | malfnalf | | SC | ORE B | Gam Gam Gam Y PER | ne _ ne _ IODS | | 1st H. | 200 | re | bound | l s | |) SINAL 27 |
| 42 Brian Barger 50 Blane Hrward 50 Mike Gibson TEAM REBOUNDS (included in To TOTALS TOTAL FG%: 1st half 3-Pt. FG%: 1st half Technical fouls: | otals) (6 13 00 | 28 2nd t 2nd t 2nd t | nalf nalf nalf | | sc Bre | | Gam Gam Gam Y PER | ne _ no _ no _ no _ no _ | | 1st H. | 201 | re | bound | l s | | 27 |

FINAL Date 23 MARCH Site MURPREESBORD OFFICIAL NCAA, BASKETBALL BOX SCORE VISITORS (Last name, first) (Indicate starters with an asterisk) Total FG TP TO BLK S MIN FTA (38-1 Off. Def. Tot. FG FGA NO. KINGSBURY FG 11 CEDRIC BROWN 13 KIRK POINTER 15 SHAWN WRIGHT 31 LEMORRIS GARRETT 0. 33 CLARENCE SAUNDERS 10 MONCREASE HARRIS 21 KENNEDY DUPREE 22 DAVID BROOKS Ð 24 RAMON FLEMING 25 BRIAN WHITE 30 DOYLE BRADBURN 32 CARLOS JONES TEAM REBOUNDS (included in Totals) 8 15 TOTALS Game (19-39).962 (8-18).444 Deadball TOTAL FG%: 1st half (10-21) 2nd half. Game (3-5) ,600 2nd half (2-2) 1,000 rebounds (1-3) 3-Pt. FG%: 1st half __ Game (14-19) ,736 2nd half (13-16) 1813 (1-3). 333 FT%: 1st half __ HOME (Last name, first) (Indicate starters with an asterisk) Rebounds Total FG 3-point BLK MIN TP TO S FT FTA BRENTWOOD ACADEMY (31-6 Off. Def. Tot. FGA FG FGA FG CAPLOS JOYNER 14 BRAD PERKY 22 JEFF SPEEDY 42 AL ALLEN 50 ADAM PIERCE \$ 125 KETH POWELL PAUL MURRAY RYAN YOUNG D SCOTT CROOK 24 KYLE HUSBAND KRIS GARRETT O TONY JONES Ø O SCOTT HOLMES Đ JASON HILL TEAM REBOUNDS (included in Totals) 4 16 TOTALS (19-38) 9-19) Deadball ,526 Game . 10-19 2nd half. TOTAL FG%: 1st half _ (2-13).154 rebounds 1-10) .100 (1-3)Game -2nd half 3-Pt. FG%: 1st half _ Game (6-10) 2nd half (5-9) .556 1,000 FT%: 1st half _ FINAL 2nd H. SCORE BY PERIODS Technical fouls: _ KINGSBURY Attendance:

BRENTWOOD ACADEMY

NCAA 6649-8/89

-(STANDBY OFFICIAL) -> FRANK WRIGHT

Officials: RICK SHOWLDERS -> TOWN STINNETT -> ERNEST DONES

HALF

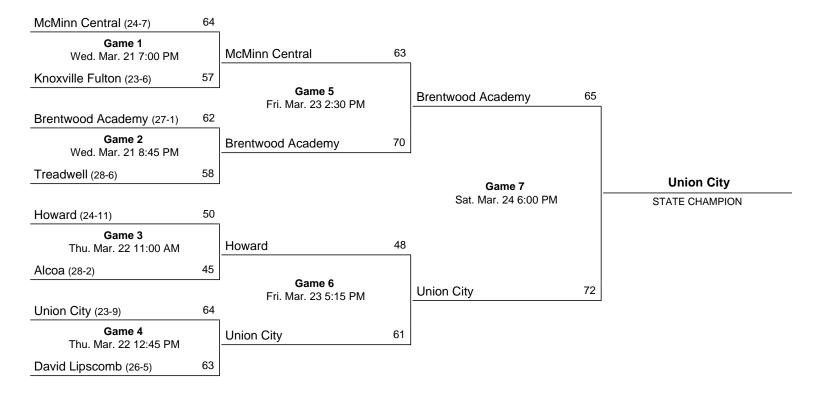
OFFICIAL NCAA, BASKETBALL BOX SCORE Date 23 MARCH Site MURPLESSIVE VISITORS (Last name, first) (Indicate starters with an asterisk)

| No | VISI | I ORS (Last name, IIIst) (Indicate s | | | | | 1 | | 1 6 | ebounc | 10 | | , | | 7 | T | T | T |
|--|---------------|---|-------|------------------|------------|-------|--------------|--------------|--------------|--------------|------|--------------|------|----|--------|--------------|--------------|-------------|
| IL CEDIL REMINE 2 5 0 0 0 0 0 0 0 0 0 | No. | KINGSBURY | | | | | FT | FTA | A | | Tot. | PF | | | TO | | | MIN |
| 13 KIRK POINTER | | | 2 | 5 | 0 | 0 | 1 | 2 | 1 | | 2 | | 5 | 0 | 11 | 0 | + | 1 |
| 1 Seminor Affection 3 6 0 2 0 0 1 3 4 1 6 1 2 0 0 0 0 0 0 0 0 0 | 13 | KIRK POINTER | 0 | 3 | 0 | 0 | 0 | 0 | 0 | 0 | 0 | 0 | 0 | 1 | 11 | 0 | 0 | - |
| 33 CAREMICE SPANNDERS | 15 | SHAWN WRIGHT | 5 | 7 | 1 | 1 | 0 | 1 | 3 | 1 | 4 | 0 | 11 | 0 | 11 | 0 | 1 | - |
| 15 | | | 3 | 6 | 0 | 2 | 0 | 0 | 1. | 3 | 4 | L | 1 | 1 | 2 | 0 | 1 | |
| 10 MONC(EASE FINERIS | | | 0 | 0 | 0 | 0 | 0 | 0 | 0 | l | (| 2 | 0 | 0 | 0 | 0 | 0 | - |
| 22 DAND BROXS 24 RAMON FLEMING 0 0 0 0 0 0 0 0 0 | 1 | | | | | | | | | | | | | | ļ | - | | - |
| 24 RAMAY FLEMING 0 0 0 0 0 0 0 0 0 0 0 0 0 0 0 0 0 0 0 | 21 | KENNEDY DUPREE | | | | | ļ | | | | | | | | - | <u> </u> | ļ | 1 |
| TEAM REBOUNDS (included in Totals) | 22 | DAUD BROOKS | | | | | | | | | | | | | - | | - | |
| 30 DOYLE BLADBURN 32 CARLES JONES TOTALS TOT | 24 | RAMON FLEMING | 0 | 0 | 0 | 0 | 0 | 0 | D | 0 | 0 | 0 | 0 | 0 | 0 | 0 | 0 | |
| TEAM REBOUNDS (included in Totals) | 25 | BRIAN WHITE | | | | | | | | | | | | | | | | |
| TEAM REBOUNDS (included in Totals) TOTALS (0 21 1 3 1 3 5 6 12 4 22 2 5 0 0 0 0 0 0 0 0 0 0 0 0 0 0 0 0 | 30 | DOYLE BRADBURN | | | | | | | | | - | | | | - | - | - | - |
| TOTALS D 2 3 5 6 12 4 22 2 5 0 0 TOTAL FG%: 1st half (10-21) 476 2nd half | 32 | CARLOS JONES | | | | | | | | | | | | | - | - | | - |
| TOTALS D 2 3 5 6 12 4 22 2 5 0 0 TOTAL FG%: 1st half (10-21) 476 2nd half | | | | | | | ļ | | | | | | | | - | ļ | - | - |
| TOTALS D 2 3 5 6 12 4 22 2 5 0 0 TOTAL FG%: 1st half (10-21) 476 2nd half | | | | | | | <u> </u> | | | | | | | | | | | |
| TOTAL FG%: 1st half (10-21) 476 2nd half 2nd half 3-Pt. FG%: 1st half (1-3) .393 2nd half 3-Pt. FG%: 1st half (1-3) .393 2nd half 3-Pt. FT%: 1st h | | TEAM REBOUNDS (included in Tot | tals) | | | | , | | | | 1 | | | | | | T | |
| 3-Pt. FG%: 1st half | | TOTALS | 10 | 21 | | 3 | | 3 | 5 | 6 | 12 | 4 | [22] | 2 | 5 | 10 | 0 | |
| NO. BRENTWOOD ALADEMY FG FGA FG FGA FT FTA Redounds PF TP A TO BLK S MIN | 3-Pt. FT%: | FG%: 1st half $(1-3)^{\prime}$.333 1st half $(1-3)^{\prime}$.333 | | 2nd ha 2nd ha | alf | | | - | Gam | ne _ | | | | | | | 0_ | |
| NO. BRENTWOOD AY A DEMY FG FGA FG FGA FT FTA OH Def. Tot. FT TT | | | | | | | | T | R | ebound | ds | | 1-5 | | 1=0 | Tour | | TAGINI |
| 1 | No. | BRENTWOOD ALADEMY | FG | | <u> </u> | FGA | FT | | 1 | - | Tot. | PF | | - | 10 | | + | MIIN |
| 22 | 3 | CAPLOS JOYNER | 0 | 1 | 0 | 0 | 1 | 0 | 0 | l t | (| 1 | 1 | - | 1 | 1 | - | +-+ |
| 42 At Alien 7 (1 0 0 0 0 0 1 1 2 14 0 3 1 1 1 50 Apan Pierce 1 3 0 1 0 0 0 2 2 1 2 0 0 0 0 0 0 1 1 1 2 14 0 3 1 1 1 1 1 1 1 1 1 1 1 1 1 1 1 1 1 1 | 14 | BRAD PERKY | 1 | 1 | | 1 | 1 | - | 1 | 1 | - | | 1 | - | 0 | - | - | + |
| 50 ADAM PIERCE 1 3 0 1 0 0 0 2 2 1 2 0 0 0 0 0 0 0 0 0 0 0 | 22 | JEF SPEEDY | 1 | 1 | 1 | | | | 1 | 2 | 2 | | 1 | | +- | 10 | 0 | +-+ |
| MES KEITH POWELL | 42 | AL ALIEN | 17 | | 0 | 0 | - | 0 | i | 1 | | 2 | | - | - | 1 | | - |
| 11 PAUL MURRAY | 50 | ADAM PIERCE | 1 | 3 | 0 | 1 | 0 | 0 | 0 | 2 | 2 | | 2 | 0 | 0 | 0 | 10 | - |
| 12 RYAN YOUNG | 125 | KETTH POWELL | | | | | | - | - | ļ. | _ | | | - | - | - | - | |
| 20 SCOTT CROOK | 11 | PAUL MURRAY | | | | | | | - | | | | | - | - | | | |
| 25 SCOTI (RUOK 24 KYLE HUSSAND 30 KALS GARRETT 32 TONY JONES 0 1 0 0 0 0 1 0 1 0 0 0 0 0 0 0 0 0 0 | 12. | RYAN YOUNG | 0 | 0 | 0 | | 0 | - | 0 | 0 | 1 | | D | | | + | 1 | - |
| 30 KALS GARRETT 32 TONY JONES 0 1 0 0 0 1 0 1 0 0 0 0 0 0 0 0 0 0 0 | 20 | SCOTT CROOK | 0 | 0 | 0 | 0 | 0 | 0 | 0. | 0 | 0 | 8 | 0 | 0 | 0 | 10 | 0 | |
| 32 TONY JONES 0 1 0 0 0 1 0 1 0 0 0 0 0 0 0 0 0 0 0 | 24 | KYLE HUSBAND | ļ | - | ļ | | | | - | | | | - | - | | - | - | - |
| 24 SCOTT HOLMES 1 1 0 0 1 1 0 0 0 2 3 0 0 0 0 0 0 0 0 0 0 0 0 0 0 0 | 30 | KRIS GARRETT | | | | ļ | - | | | - | - | | - | - | - | - | - | |
| 72/ JBH HENDERSON 0 0 0 0 0 0 0 0 0 0 0 0 0 0 0 0 0 0 0 | 32 | TONY JONES | 0 | 1 | 0 | 0 | 0 | 0 | l t | 0 | 1 | | 1 | - | | | + | |
| TEAM REBOUNDS (included in Totals) | 34 | SCOTT HOLMES | 1 | 1 | | 1 | l | 1 | | 1 | 1 | | | | | | | - |
| | 52/54 | | | 0 | | | | | Ĭ | | | | | | | | | |
| 10 10 1 2 1 1 1 2 7 9 6 122 1 7 5 1 1 1 1 | | TEAM REBOUNDS (included in To | tals) | | | , | · | | | | 11 | | | | | | T . | |
| TOTALS (U 19 1) | | TOTALS | 10 | 119 | | 3 | 11 | | 12 | 7 | 9 | 6 | 22 | / | 5 | | | |
| TOTAL FG%: 1st half (1-1) .526 2nd half Game Deadball rebounds 2-Pt. FG%: 1st half (1-2) .333 2nd half Game rebounds FT%: 1st half (1-1) 1.000 2nd half Game HALP Technical fouls: SCORE BY PERIODS 1st H. 2nd H. OT OT ENAL | 3-Pt. FT%: | FG%: 1st half (1-3) .333 1st half (1-1) 1.000 | | 2nd h 2nd h | alf alf | | | | Gan | ne _ ne _ | | | | re | ebound | ds | | |
| TCCITITICAL TOURS, | Atten | dance: | | | | | | | | | | 13 0 | | | - | | | 22 |
| Attendance: KINGSBIARY 13 9 1 12 | Offici | ials: <u>RICK SHOWDERS -> TOM STINN</u> IND BY OFFICIAL) -> FRANK INRIGHT | ETT - | > ERN | EST J |) MES | | | | CAD | | | 3 | | | | | 22 |
| Attendance: KINGSBIRY 13 4 LLL | Offici | ials: RICK SHOULDERS -> TOM STINN | ET - | > ERN | EST J | MES | | | | rAN | | | 3 | | | | | 22 |
| Officials: RICK SHOWDERS -> TOM STINNETT -> ERNEST JOMES 120 | 011 | THE DY OFFICIAL) -> PRIVER MALETY | | | | | LVIV | 1 1000 | 1 | 210 | 7111 | | | | | | | |

1990 Class AA State Boys' Basketball Tournament



March 21 - March 24, 1990 - Murphy Center - MTSU - Murfreesboro, TN



OFFICIAL NCAA BASKETBALL BOX SCORE 03-21-90 MURFREESBORO FINAL BOX

| NO | ITORS: TREADWE PLAYER | IL 28-7 FG FGA | 3P 3PA | FT FTA | OR DR | TOT | PF PTS | A TO | BLK S | MIN |
|--|--|---|---------------------------------|---------------------------------|----------------------------------|-------------------------|-------------------------------------|---------------------------------|---------------------------------|----------------------------|
| 14 23 25 40 44 | CRUTCHER GOLDEN HARDAWAY BURCHETT BURRELL | 2 4 2 6 12 22 6 13 3 3 | 0 0 0 0 2 6 0 0 0 0 | 0 0 1 2 3 8 0 0 0 2 | 1 2 1 0 4 7 0 2 2 1 | 3 1 11 2 3 | 5 4 1 5 3 29 1 12 5 6 | 0 0 7 7 1 5 0 1 4 1 | 0 0 0 4 3 3 0 0 0 0 | 28 32 30 32 21 |
| 31 | K BROWN | 1 4 | 0 0 | 0 0 | 0 1 | 1 | 1 2 | 1 1 | 0 0 | 16 |
| 03 24 32 11 20 05 10 21 | M THOMAS SIMS HAYES OWENS F JONES STOKES TRACEY RICHMOND | DNP- DNP- DNP- DNP- DNP- 0 0 DNP- DNP- | 0 0 | 0 0 | 0 0 | 0 | 0 0 | 0 0 | 0 0 | 1 |
| | TEAM REBOUNDS | | | | 0 1 | -4 | | | | |
| | TOTALS | 26 52 | 2 6 | 4 12 | 8 14 | 22 | 16 58 | 13 15 | 3 7 | 160 |
| | TOTAL FG %: 3 PT FG %: FT %: | | e 0.0 | 2nd Ha 2nd Ha 2nd Ha | alf 50. | . 0 | Game 50 Game 33 Game 33 | .3 RE | EADBALL EBOUNDS | 5 |
| Tec | hnical Fouls: | 0 | | | | | | | | |
| HOM NO | E: BRENIWO PLAYER | OD ACAD 2 FG FGA | 28-1 3P 3PA | FT FTA | OR DR | TOT | PF PTS | А ТО | BLK S | MIN |
| 20 24 30 42 52 | C ALEXANDER KNOX JOYNER A ALLEN FINUCANE | 3 4 7 15 1 3 9 15 3 4 | 3 4 1 3 0 0 0 0 2 2 | 3 4 4 6 0 0 1 2 2 4 | 0 1 1 2 0 1 6 6 2 10 | 1 3 1 12 12 | 1 12 3 19 2 2 2 19 3 10 | 5 6 3 5 1 4 0 3 3 2 | 0 1 0 1 0 0 3 0 0 1 | 31 32 11 31 30 |
| 12 40 10 22 | YOUNG HOLMES CROOK SPEEDY | 0 0 0 0 0 0 0 2 | 0 0 0 0 0 0 | 0 0 0 0 0 0 0 1 | 0 0 0 0 0 0 2 1 | 0 0 0 3 | 0 0 0 0 0 0 0 0 | 1 1 0 0 0 0 3 2 | 0 0 0 0 0 0 0 1 | 9 1 1 14 |
| 14 32 34 03 05 11 | ROBERTS HOSKINS S WILLIAMS T JONES K GARRETT C MILLER | DNP— DNP— DNP— DNP— DNP— DNP— DNP— | | | | | | | | |
| | TEAM REBOUNDS | | | | 0 0 | -2 | | | | |
| | TOTALS | 23 43 | 6 9 | 10 17 | 11 21 | 32 | 11 62 | 16 23 | 3 4 | 160 |
| | TOTAL FG %: 3 PT FG %: FT %: | | 66.7 | 2nd Ha 2nd Ha 2nd Ha | alf 0. | . 0 | Game 53 Game 66 Game 58 | .7 RE | EADBALL EBOUNDS | |
| Tec | hnical Fouls: | 0 | | | | | | | | |
| TOM | ICIALS: EADES ES SHOEMAKER | | TRE | RE BY PE ADWELL INTWOOD A | 3 | | 2 OT OT 8 9 | OT | F. | INAL 58 62 |
| | | | | | | | | | | |

SCORE BY QUARTERS
TREADWELL 19 11 15 13
BRENTWOOD ACADEMY 14 19 14 15
PAID ATTENDANCE: 2,247 TOTAL ATTENDANCE: 5,947

PAID TOURNAMENT ATT.: 4,608: TOTAL ATT.: 11,908

OFFICIAL NCAA BASKETBALL BOX SCORE 03-21-90 MURFREESBORO FIRST HALF VISITORS: TREADWELL NO PLAYER FG FGA 3P 3PA FT FTA OR DR TOT PF PTS A TO BLK S MIN 14 CRUTCHER 0 0 0 3 0 0 23 GOLDEN 0 0 3 0 2 0 0 3 1 0 1 4 4 25 HARDAWAY 4 8 0 2 2 1 5 6 0 9 1 1 2. 40 BURCHETT 4 7 0 0 0 0 0 0 0 0 8 0 1 1 3 44 BURRELL 2 2 0 0 1 1 0 4 1 0 0 31 K BROWN 1 4 0 0 0 1 2 0 0 0 0 1 0 00 03 M THOMAS DNP-24 SIMS 32 HAYES DNP-DNP-11 OWENS DNP-DNP-20 F JONES 05 STOKES DNP-10 TRACEY 21 RICHMOND DNP-DNP-TEAM REBOUNDS 0 0 -2

TOTALS 14 27 0 2 2 5 3 7 10 6 30 7 7 1 4 80 TOTAL FG %: 1st Half 51.9 2nd Half Game 51.9 DEADBALL 3 PT FG %: 1st Half 0.0 2nd Half FT %: 1st Half 40.0 2nd Half Game 0.0 REBOUNDS 2 Game 40.0

0 0

0.3

1 1

0 0

0 0

16

16

16

11

Technical Fouls: 0

HOME: BRENTWOOD ACAD NO PLAYER FG FGA 3P 3PA FT FTA OR DR TOT PF PTS A TO BLK S MIN 20 C ALEXANDER 3 4 0 0 0 0 1 9 0 1 24 KNOX 5 11 3 2 3 1 2 3 13 1 1 1 4 0.1 16 30 JOYNER 0 0 0 0 0 0 0 0 0 2 0 0 2 0 0 7 7 42 A ALLEN 2. 0 0 0 Ω 4 3 0 4 0 1 2 0 16 52 FINUCANE 2 7 2 2 2 1 2 1 6 0 2 0 0 0 15 12 YOUNG 0 0 0 0 0 0 0 0 0 1 1 0 0 Ω 0 9 DNP-40 HOLMES CROOK. DNP-10 22 SPEEDY 1 1 0 1 0 0 0 1 0 1 0 0 5 0 0 0 DNP-14 ROBERTS DNP-32 HOSKINS 34 S WILLIAMS 03 T JONES DNP-DNP-05 K GARRETT DNP-11 C MILLER DNP-TEAM REBOUNDS 0 0 -1 7 12 2 2 80 12 25 6 9 3 5 7 11 18 4 33 TOTALS TOTAL FG %: 1st Half 48.0 3 PT FG %: 1st Half 66.7 FT %: 1st Half 60.0 2nd Half Game 48.0 DEADBALL Game 66.7 Game 60.0 2nd Half 2nd Half REBOUNDS 1

Technical Fouls: 0

SCORE BY PERIODS 1 2 OT OT TREADWELL 30 OFFICIALS: FINAL TOM EADES 30 JAMES SHOEMAKER BRENTWOOD ACAD 33 33

SCORE BY QUARTERS

19 11 TREADWELL BRENTWOOD ACADEMY 14 19

PAID TOURNAMENT ATT.: 2,361; TOTAL ATT.: 5,961

| VIS | SITORS: BRENTWO PLAYER | | CAD : FGA | | ЗРА | FT | FTA | OR | DR | TOT | PF | PTS | A | ТО | BLK | S | MIN |
|--|--|--|---|--|--|---|---|--------------------------------------|--|---|---|---|---|---|---|--|--|
| 20 24 30 42 52 | C ALEXANDER KNOX JOYNER A ALLEN FINUCANE | 4 7 7 2 2 | 7 15 11 6 3 | 1 3 0 0 | 1 4 0 0 | 7 4 3 3 2 | 8 4 3 7 4 | 2 1 1 1 2 | 1 5 6 4 6 | 3 6 7 5 8 | 4 2 3 2 1 | 16 21 17 7 7 | 8 2 0 0 | 6 2 4 2 2 | 1 1 0 | 1 2 0 0 3 | 32 30 24 18 26 |
| 12 40 | YOUNG HOLMES | 1 | 1 | 0 | 0 | 0 | 1 | 0 1 | 3 | 3 1 | 3 | 2 | 3 0 | 2 | _ | 1 | 14 3 |
| 10 22 14 32 34 03 05 11 | CROOK SPEEDY ROBERTS HOSKINS S WILLIAMS T JONES K GARRETT C MILLER | DN 0 0 0 0 0 DN DN | 2 0 0 0 0 | 0 0 0 0 | 0 0 0 0 | 0 0 0 0 | 1 0 0 0 | 2 0 0 0 | 1 0 0 0 | 3 0 0 0 0 | 0 0 0 0 | 0 0 0 0 | 1 0 0 0 | 0 0 0 | 0 0 0 | _ | 9 1 1 1 |
| - | TEAM REBOUNDS | | | | | | | 0 | 0 | -3 | | | | | | | |
| | TOTALS | 23 | 46 | 5 | 6 | 19 | 28 | 10 | 26 | 36 | 15 | 70 | 14 | 18 | 3 | 7 | 160 |
| | TOTAL FG %: 3 PT FG %: FT %: | 1st | Hali | f 10 | 8.3 0.0 0.0 | 2n | d Ha d Ha d Ha | lf | 52. 66. 66. | 7 | Gan Gan Gan | ie 83 |).0 3.3 7.9 | | EADBA EBOUN | | 3 |
| Tec | hnical Fouls: | 0 | | | | | | | | | | | | | | | |
| HOM | E: McMINN | CENT | PAT 1 | 25 <u>–</u> 8 | | | | | | | | | | | | | |
| NO | PLAYER | FG | | 3P : | 3PA | FT | FTA | OR | DR | TOT | PF | PTS | A | TO | BLK | S | MIN |
| NO 04 10 20 21 45 | | | | | 3PA 7 3 4 2 0 | 0 0 0 4 3 | 1 1 1 4 5 | OR 2 3 1 1 4 | DR 4 4 2 3 3 | TOT 6 7 3 4 7 | PF 3 5 4 1 5 | 15 9 16 8 11 | 3 3 0 4 0 | TO 4 2 1 3 2 | | 1 1 1 0 | MIN 27 23 29 32 17 |
| 04 10 20 21 | PLAYER NEWMAN M DAVIS CLEMMER MINCEY CROCKETT CANTRELL BROWDER MASINGALE DUNKLE McCULLOUGH STRASSER RULE | FG 7 4 7 2 | 15 6 17 8 7 P- 4 0 0 1 | 1 1 2 0 0 | 7 3 4 2 | 0 0 0 4 3 | 1 1 4 5 | 2 3 1 1 4 1 0 0 | 4442333 | 6 7 3 4 7 1 0 0 | 35415 | 15 9 16 8 11 | 3 3 0 4 0 | 4 2 1 3 2 0 0 0 0 | 0 0 0 1 | 1 1 1 0 1 | 27 23 29 32 17 19 3 1 7 |
| 04 10 20 21 45 22 23 24 25 33 15 12 | PLAYER NEWMAN M DAVIS CLEMMER MINCEY CROCKETT CANTRELL BROWDER MASINGALE DUNKLE MCCULLOUGH STRASSER | FG 7 4 7 2 4 DN 1 0 0 1 0 DN 1 | 15 6 17 8 7 P- 4 0 0 1 0 | 3P : 1 1 2 0 0 0 0 0 0 0 0 0 0 0 0 0 0 0 0 0 | 7 3 4 2 0 0 0 0 0 0 0 | 0 0 0 4 3 | 1 1 4 5 | 2 3 1 1 4 1 0 0 | 4 4 2 3 3 0 0 0 0 | 6 7 3 4 7 | 3 5 4 1 5 2 0 0 2 | 15 9 16 8 11 | 3 3 0 4 0 | 4 2 1 3 2 2 0 0 0 | 0 0 0 0 1 | 1 1 1 0 1 | 27 23 29 32 17 19 3 1 |
| 04 10 20 21 45 22 23 24 25 33 15 12 | PLAYER NEWMAN M DAVIS CLEMMER MINCEY CROCKETT CANTRELL BROWDER MASINGALE DUNKLE MCCULLOUGH STRASSER RULE R WILLIAMS | FG 7 4 7 2 4 DN 1 0 0 1 0 DN 2 | 15 6 17 8 7 P- 4 0 0 1 0 | 1 1 2 0 0 | 7 3 4 2 0 0 0 0 0 0 0 | 0 0 0 4 3 | 1 1 4 5 | 231144 | 4 4 2 3 3 3 0 0 0 0 0 3 | 6 7 3 4 7 1 0 0 0 | 35415 | 15 9 16 8 11 | 3 3 0 4 0 | 4 2 1 3 2 0 0 0 0 | 0 0 0 1 | 1 1 1 0 1 1 0 0 0 0 | 27 23 29 32 17 19 3 1 7 |
| 04 10 20 21 45 22 23 24 25 33 15 12 | PLAYER NEWMAN M DAVIS CLEMMER MINCEY CROCKETT CANTRELL BROWDER MASINGALE DUNKLE MCCULLOUGH STRASSER RULE R WILLIAMS TEAM REBOUNDS | FG 7 44 7 2 4 4 DN 1 0 0 DN 0 0 26 1st 1st | 15 6 17 8 7 P- 4 0 0 1 0 P- 0 58 Half | 3P : 1 1 2 0 0 0 0 0 0 0 0 0 0 0 0 0 0 0 0 0 | 7 3 4 2 0 0 0 0 0 0 0 0 | 0 0 0 4 3 0 0 0 0 0 0 | 1 1 4 5 | 231144 100000 00000 | 4 4 2 3 3 3 0 0 0 0 0 3 | 6 7 3 4 7 1 0 0 0 0 3 31 8 0 | 354 15 20020 | 15 9 16 8 11 2 0 0 2 0 0 0 | 3 3 0 4 0 0 0 0 0 | 4 2 1 3 2 2 0 0 0 0 0 | 0 0 0 0 0 0 0 0 | 1 1 1 0 0 0 0 0 | 27 23 29 32 17 19 3 1 7 1 |
| 04 10 20 21 45 22 23 24 25 33 15 12 41 | PLAYER NEWMAN M DAVIS CLEMMER MINCEY CROCKETT CANTRELL BROWDER MASINGALE DUNKLE McCULLOUGH STRASSER RULE R WILLIAMS TEAM REBOUNDS TOTALS TOTAL FG %: 3 PT FG %: | FG 7 4 7 2 4 DN 1 0 DN 0 1 1 St 1st 1st | 15 6 17 8 7 P- 4 0 0 1 0 P- 0 58 Half | 3P : 1 1 2 0 0 0 0 0 0 0 0 0 0 0 0 0 0 0 0 0 | 7 3 4 2 0 0 0 0 0 0 | 0 0 0 4 3 0 0 0 0 0 0 | 1 1 1 4 5 1 0 0 0 0 0 | 231144 100000 00000 | 4 4 2 3 3 3 0 0 0 0 0 0 0 0 0 3 19 44.20. | 6 7 3 4 7 1 0 0 0 0 3 31 8 0 | 3 5 4 1 5 2 0 0 2 0 0 Cam Gam | 15 9 16 8 11 2 0 0 2 0 0 0 | 3 3 0 4 0 0 0 0 0 0 0 | 4 2 1 3 2 2 0 0 0 0 0 | 0 0 0 0 1 0 0 0 0 | 1 1 1 0 0 0 0 0 | 27 23 29 32 17 19 3 1 7 1 |

SCORE BY QUARTERS:
BRENIWOOD ACADEMY 14 24 12 20
McMINN CENTRAL 24 9 13 17
PAID ATTENDANCE: 2.247; TOTAL ATT.: 4.847
TOURNEY PAID ATT.: 13.711; TOTAL ATT.: 31.211

OFFICIAL NCAA BASKETBALL BOX SCORE 03-23-90 MURFREESBORO FIRST HALF

| | ITORS: BRENTWOO | D AC | | 3P : | ול כדכ | FT | אידים | OD | - - | TOT | PF : | DTG | 7\ | TO . | BLK S | MIN |
|--|---|---|---------------------------------|-----------------------|-----------------------|-----------|--|-----------------------|-----------------------|-----------------------|-----------------------|-------------------------|--------------------------|-----------------------|---------------------------------|----------------------------|
| NO 20 24 30 42 52 | PLAYER C ALEXANDER KNOX JOYNER A ALLEN FINUCANE | 0 4 7 0 2 | 1 9 10 2 3 | 0 2 0 0 1 | 0 2 0 0 0 | 2 2 1 2 0 | 2 2 2 1 4 | 1 0 1 0 1 | 0 2 1 1 5 | 1 2 2 1 6 | 1 2 3 2 | 2 12 15 2 5 | 5 1 0 0 | 3 1 1 2 | 0 0 1 2 1 0 0 0 1 2 | 16 15 12 6 14 |
| 12 40 | YOUNG HOLMES | 1 | 1 | 0 | 0 | 0 | 0 | 0 1 | 3 | 3 1 | 2 | 2 | 2 | 2 | 0 1 0 0 | 8 |
| 10 22 14 32 34 03 05 11 | CROOK SPEEDY ROBERTS HOSKINS S WILLIAMS T JONES K GARRETT C MILLER | DNF O DNF DNF DNF DNF DNF | 2 0- 0- 0- 0- 0- 0- 0- 0- | 0 | 0 | 0 | 1 | 2 | 1 | 3 | 0 | 0 | 1 | 0 | 0 0 | 6 |
| | TEAM REBOUNDS | | | | | | | 0 | 0 | -1 | | | en entretanne vor du Per | | | |
| | TOTALS | 14 | 29 | 3 | 3 | 7 | 10 | 6 | 13 | 19 | 11 | 38 | 9 | 10 | 3 5 | 80 |
| | TOTAL FG %: 3 PT FG %: FT %: | 1st | Hal | f 10 | 8.3 0.0 0.0 | 2r | nd Ha nd Ha nd Ha | lf | | | Gan Gan Gan | ne 100. | 0 | | ADBALI BOUNDS | |
| Tec | hnical Fouls: | 0 | | | | | | | | | | | | | | |
| HOM NO | E: McMINN PLAYER | CENTI FG | | 3P | ЗРА | FT | FTA | OR | DR | TOT | PF | PTS | А | то | BLK S | MIN |
| 04 10 20 21 45 | NEWMAN M DAVIS CLEMMER MINCEY CROCKETT | 3 3 1 2 | 5 5 9 3 4 | 0 1 1 0 | 1 3 2 0 | 0 0 0 2 3 | 0 1 1 2 5 | 0 2 1 1 3 | 3 2 1 1 1 | 3 4 2 2 4 | 2 2 2 0 2 | 6 7 7 4 7 | 0 1 0 2 0 | 1 2 1 3 2 | 0 0 0 1 0 0 0 0 1 1 | 15 15 14 16 11 |
| 22 23 24 25 33 15 12 41 | CANTRELL BROWDER MASINGALE DUNKLE McCULLOUGH STRASSER RULE R WILLIAMS | DN DN DN | 3 P- P- P- P- P- | 0 | 0 | 0 | 1 | 1 | 0 | 1 | 0 | 2 | 0 | 0 | 0,0 | 9 |
| | TEAM REBOUNDS | ; | | | | | 11-12-12-13-13-13-13-13-13-13-13-13-13-13-13-13- | 0 | 3 | 3 | | | | | | |
| | TOTALS | 13 | 29 | 2 | 6 | 5 | 10 | 8 | 11 | 19 | 8 | 33 | 3 | 10 | 1 2 | 80 |
| | TOTAL FG %: 3 PT FG %: FT %: | 1st | Ha] | f 3 | 14.8 33.3 50.0 | 21 | nd Ha nd Ha nd Ha | alf | | | Gai Gai Gai | me 33 | .3 | | EADBALI EBOUND: | |
| Tec | chnical Fouls: | 0 | | | | | | | | | | | | | | |
| DOU | FICIALS: UGLAS MCBRAYE RRY HUTCHINSO | | | | BR | ENTW | BY P CEN | ACAI |) | 1 38 33 | 2 | OT OT | TO | | | FINAL 38 33 |
| | | | | | SC | ODF ' | BY O | דקומו | TPC | ١. | | | | | | |

SCORE BY QUARTERS:
BRENTWOOD ACADEMY 14 24
McMINN CENTRAL 24 9
TOURNEY PAID ATT.: 11.464; TOTAL ATT.: 26,364

OFFICIAL NCAA BASKETBALL BOX SCORE 03-24-90 MURFREESBORO FINAL BOX

| F 11/4 | AL BUX | | | | | | | | | | | | | | | |
|--|--|----------------------|---|------------------|-----------------------|------------------|---------------------------|-----------------------|------------|------------------------|-----------------------|--------------------------|-------------|--------|---------------------------------------|-------------------------------|
| | ITORS: UNION C PLAYER | | | | 3PA | FT | FTA | OR | DR | TOT | PF | PTS | А | TO | BLK S | MIN |
| 10 30 42 43 50 | TREADWELL T BROWN ROBERSON FOWLER CALDWELL | 4 | 5 16 4 6 18 | 0 1 0 0 | 0 5 0 0 | 2 6 1 0 | 2 7 2 0 1 | 0 1 3 3 5 | | 3 4 7 6 11 | 1 4 3 5 | 6 25 9 10 18 | 1 | 1 | 0 3 0 0 0 1 0 3 5 0 | 28 31 27 30 29 |
| 24 32 34 40 14 44 15 | HAMBLEN PRATHER PARTIN B WILLIAMS RICHKOWSKI GRADDY HEATH PAYNE | DNI | P- P- P- 1 | 0 | 0 | 0 | 0 2 | 0 | 0 | 0 | 0 | 2 | 0 | 0 | 0 0 | 3 12 |
| 20 | P ALEXANDER TEAM REBOUNDS | DNI | P_ | | | | | 0 | 2 | 2 | | | | | | |
| | TOTALS | 30 | 52 | 1 | 5 | 11 | 14 | | | 33 | 17 | 72 | 11 | 19 | 5 7 | 160 |
| | TOTAL FG %: 3 PT FG %: FT %: | 1st 1st | Hal Hal | f 5 f | 6.7 0.0 | 2n 2n | id Ha id Ha | 1f 1f | 59. 50. | 1 | Gan Gan | ne 57 ne 20 | 7.7 | DE | EADBALL EBOUNDS | |
| Tec | hnical Fouls: | 0 | | | | | | | | | | | | | | |
| HOM NO | E: BRENTWOO PLAYER | | | | | FT | FTA | OR | DR | TOT | PF | PTS | Α | то | BLK S | MIN |
| 24 | C ALEXANDER KNOX JOYNER A ALLEN FINUCANE | 2 9 | 10 | 0 2 0 0 | 3 6 1 0 3 | 2 5 0 7 2 | 28092 | | 2 5 | | 2 0 1 2 5 | | 2 1 0 | 2 3 | 00 | 32 32 28 30 28 |
| | YOUNG HOLMES | 0 | | 0 | 0 | 0 | 0 | | 0 | 0 | 1 | 0 | 1 | | 0 0 | . 6 |
| 22 14 32 34 03 05 | CROOK SPEEDY ROBERTS HOSKINS S WILLIAMS T JONES K GARRETT C MILLER | NQ NQ NQ NQ | 1 P- P- P- P- | 0 | 1 | 0 | 0 | 0 | 0 | 0 | 3 | 0 | 0 | 1 | 00 | 2 |
| gas ris salespoor gapens | TEAM REBOUNDS | | | | | - | er pe tropinsk krafte ska | 1 | 0 | -1 | | | | | and appear from our a proof office as | an -alaba alabah sar an Balan |
| | TOTALS | 23 | 51 | 3 | 14 | 16 | 21 | 10 | 13 | 23 | 15 | 65 | 14 | 15 | -2-5 | 160 |
| | TOTAL FG %: 3 PT FG %: FT %: | 1st | Hal | f 2 | 20.0 | 2r | nd Ha | alf | 25. | .0 | Gan | | 1.4 | | | |
| Technical Fouls: 0 | | | | | | | | | | | | | | | | |
| LAV | ICIALS: 'ON WORKS IES SHOEMAKER | UNI | SCORE BY PERIODS 1 2 OT OT OT FINAL UNION CITY 35 37 72 8RENTWOOD ACAD 27 38 65 | | | | | | | | | | | | | |
| SCORE BY QUARTERS: | | | | | | | | | | | | | | | | |

SCORE BY QUARTERS:
UNION CITY 15 20 16 21
BRENTWOOD ACADEMY 13 14 19 19
TOTAL PAID ATT.: 18,844; TOTAL ATT.: 38,944

OFFICIAL NCAA BASKETBALL BOX SCORE 03-24-90 MURFREESBORO FIRST HALF

| VIS | TITORS: UNION C | ITY | | | | | | | | | | | | | | |
|--|--|---|----------------------------|------------------|-----------------------|-------------------|-----------------------|-----------------------|-----------------------|-----------------------|-----------------------|-------------------------|-----------------------|-----------------------|---------------------------------|----------------|
| NO | PLAYER | FG : | FGA | 3P : | 3PA | FT F | TA | OR | DR | TOT | PF | PTS | Α | ТО | BLK S | MIN |
| 10 30 42 43 50 | TREADWEIL T BROWN ROBERSON FOWLER CALDWELL | 0 5 1 4 7 | 2 8 1 4 14 | 0 0 0 | 0 3 0 0 | 0 0 1 0 | 0 0 2 0 1 | 0 0 2 3 4 | 3 2 1 2 4 | 3 2 3 5 8 | 0 1 0 1 0 | 0 10 3 8 14 | 5 0 1 1 0 | 2 2 0 0 3 | 0 1 0 0 0 1 0 1 3 0 | 15 11 16 |
| 24 32 34 40 14 44 15 | HAMBLEN PRATHER PARTIN B WILLIAMS RICHKOWSKI GRADDY HEATH | DNI DNI DNI DNI O | P- P- P- P- 0 | 0 | 0 | 0 | 0 | 0 | 0 | 0 | 0 | 0 | 0 | 0 | 0 0 |) 1 |
| 52 20 | PAYNE P ALEXANDER | O DN | 1 | 0 | 0 | 0 | 0 | 0 | 0 | 0 | 2 | 0 | 0 | 0 | 0 0 | 8 |
| | TEAM REBOUNDS | | | | | | | 0 | 1 | 1 | | | | | | |
| *************************************** | TOTALS | 17 | 30 | 0 | 3 | 1 | 3 | 9 | 13 | 22 | 4 | 35 | 7 | 7 | 3 3 | 80 |
| | TOTAL FG %: 3 PT FG %: FT %: | 1st | | | 6.7 0.0 3.3 | 2nd 2nd 2nd | | lf | | | Gan Gan Gan | ne 0.0 | | | EADBAL EBOUNE | |
| Tec | hnical Fouls: | 0 | | | | | | | | | | | | | | |
| HOM NO | E: BRENTWO PLAYER | OD A | | 3P : | 3PA | FT F | TA | OR | DR | TOT | PF | PTS | A | то | BLK S | MIN |
| 20 24 30 42 52 | C ALEXANDER KNOX JOYNER A ALLEN FINUCANE | 1 3 1 4 3 | 3 7 2 10 9 | 0 1 0 0 | 2 4 1 0 3 | 0 1 0 0 | 0 2 0 0 0 | 0 0 0 1 4 | 0 2 1 2 | 0 2 1 3 5 | 1 0 0 1 1 | 2 8 2 8 7 | 4 1 0 0 | 3 1 1 0 0 | 0 1 0 0 0 0 1 0 | 16 13 15 |
| 12 40 | YOUNG HOLMES | 0 | 0 | 0 | 0 | 0 | 0 | 0 | 0 | 0 | 1 | 0 | 1 | 0 | 0 0 | |
| 10 22 14 32 34 03 05 11 | CROOK SPEEDY ROBERTS HOSKINS S WILLIAMS T JONES K GARRETT C MILLER | DNI DNI DNI DNI DNI DNI DNI | P- P- P- P- P- | | | | | | | | | | | | | |
| | TEAM REBOUNDS | | | | | | | 1 | 0 | 0 | | | | | | |
| | TOTALS | 12 | 31 | 2 | 10 | 1 | 2 | 6 | 6 | 12 | 5 | 27 | 7 | 5 | 1 1 | . 80 |
| | TOTAL FG %: 3 PT FG %: FT %: | 1st | Half | 2 | 8.7 0.0 0.0 | 2nd | Ha Ha Ha | .lf | | | Gar Gar Gar | ne 20.0 | | | EADBAI EBOUNI | |
| Technical Fouls: 0 | | | | | | | | | | | | | | | | |
| OFFICIALS: SCORE BY PERIODS 1 2 OT OT FINAL LAVON WORKS UNION CITY 35 35 JAMES SHOEMAKER BRENTWOOD ACAD 27 27 | | | | | | | | | | | | | | | | |

SCORE BY QUARTERS:
UNION CITY 15 20
BRENTWOOD ACADEMY 13 14
TOTAL PAID ATT.: 18.844: TOTAL ATT.: 38.944

1979 Class AA State Boys' Basketball Tournament



March 20 - March 24, 1979 - Murphy Center - MTSU - Murfreesboro, TN

