

Montgomery Bell Academy Football Nashville, TN



POSTSEASON HISTORY REPORT

GENERATED MAY 13, 2025

Summary

Championship Record: 53-31

Appearances (37): 2024, 2023, 2022, 2021, 2020, 2019, 2018, 2017, 2016, 2015, 2014, 2013, 2012, 2011, 2010, 2009, 2008, 2005, 2004, 2003, 2002, 2001, 2000, 1999, 1998, 1997, 1996, 1995, 1994, 1992, 1991, 1990, 1987, 1986, 1985, 1979, 1971

Finals Appearances/Runners-up (17): 1955, 1967, 1968, 1997, 1998, 1999, 2000, 2002, 2003, 2009, 2014, 2015, 2016, 2017, 2019, 2021, 2022

Championships (9): 2014, 2003, 2002, 2000, 1999, 1998, 1968, 1967, 1955

Finals Appearances

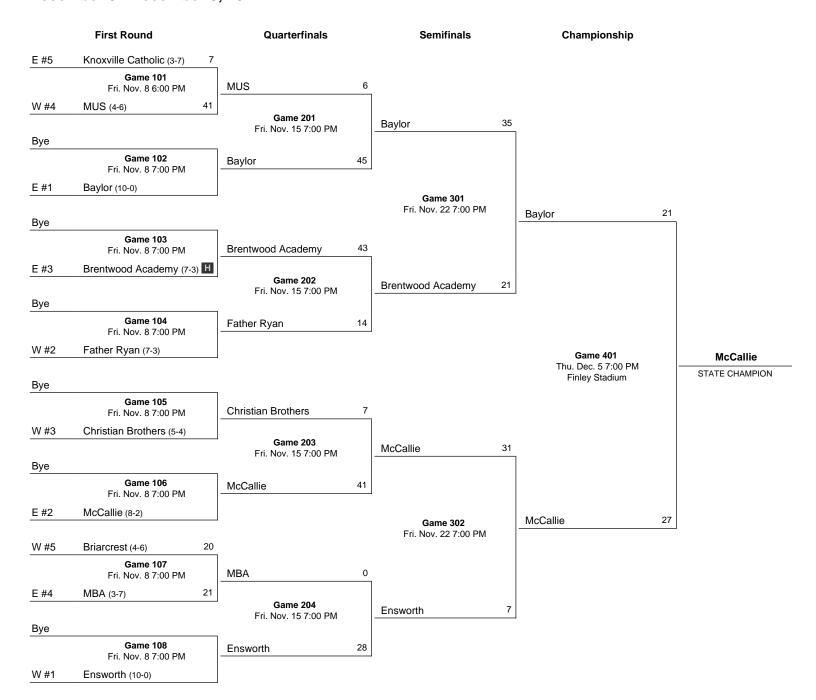
Year	Class	Award	Detail
1955		Team Champions (Litkenhous or Litratings)	
1967		Team Champions (Litkenhous or Litratings)	
1968		Team Champions (Litkenhous or Litratings)	
1997	DII Large	Team Runner-Up	
1998	Division II AA	Team Champions	
1999	Division II AA	Team Champions	
2000	Division II AA	Team Champions	(12-0)
2002	Division II AAA	Team Champions	(9-4)
2003	Division II AAA	Team Champions	(11-1)
2009	Division II AA	Team Runner-Up	(9-5)
2014	Division II AA	Team Champions	(11-2)
2015	Division II AA	Team Runner-Up	(11-2)
2016	Division II AA	Team Runner-Up	(10-3)
2017	Division II AAA	Team Runner-Up	(10-3)
2019	Division II AAA	Team Runner-Up	(8-5)
2021	Division II- AAA	Team Runner-Up	(9-4)
2022	Division II- AAA	Team Runner-Up	(12-1)

Awards

Year	Award	Name	Class
1999	American General Mr. Football Back of the Year	Ingle Martin	Division II AA
1999	American General Mr. Football Lineman of the Year	Tate Rich	Division II AA
2000	American General Mr. Football Back of the Year	Ingle Martin	Division II AA
2000	American General Mr. Football Lineman of the Year	Moses Osemwegie	Division II AA
2003	American General Mr. Football Back of the Year	Michael Fisher	Division II AAA
2004	American General Mr. Football Kicker of the Year	Bryant Hahnfeldt	
2007	Tennessee Titans Mr. Football Lineman of the Year	Preston Bailey	Division II AA
2007	Tennessee Titans Mr. Football Back of the Year	Ben Bartholomew	Division II AA
2014	Tennessee Titans Mr. Football Back of the Year	Cole Euverard	Division II AA
2015	Tennessee Titans Mr. Football Back of the Year	Ty Chandler	Division II AA
2016	Tennessee Titans Mr. Football Back of the Year	Ty Chandler	Division II AA
2022	Tennessee Titans Mr. Football	Marcel Reed	Division II AAA

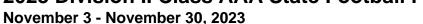


December 5 - December 5, 2024

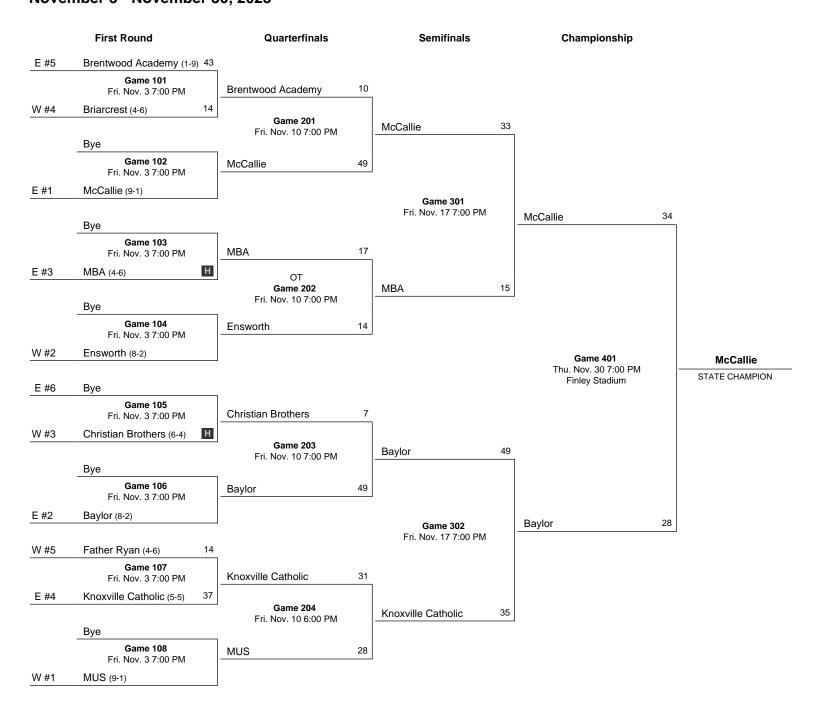


Notes

All times are local time. The bottom of the bracket will host the First Round and Quarterfinal Round. The higher seeded team will host the Semifinal Round. If two schools are the seam seed in even-numbered years, the bottom team in each bracket will be the host team.





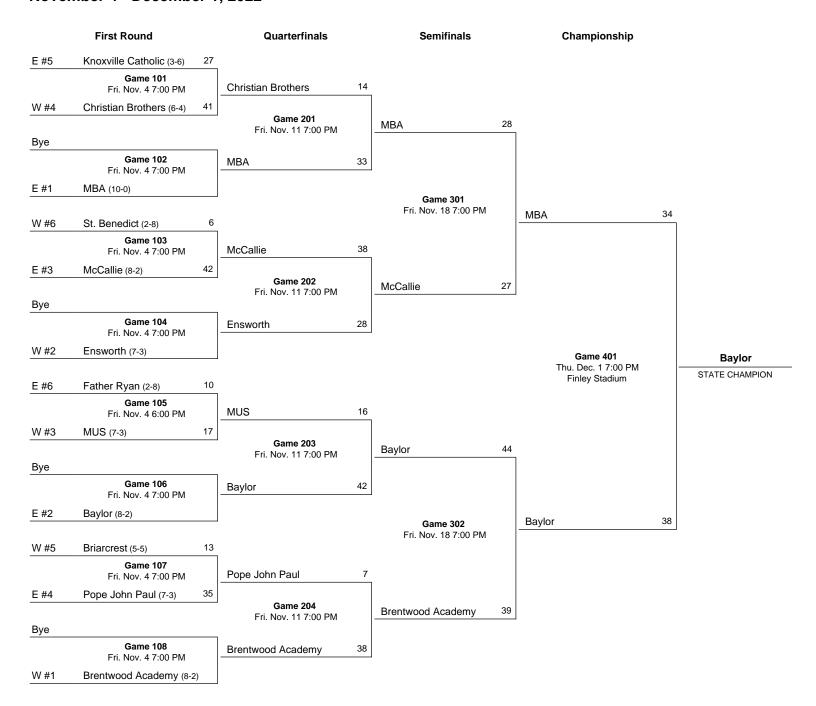


Notes

All times are local time. The bottom of the bracket will host the First Round and Quarterfinal Round. The higher seeded team will host the Semifinal Round. If two schools are the seam seed, in odd-numbered years the top team in each bracket shall be the host team.



November 4 - December 1, 2022



Notes

All times are local time. The bottom of the bracket will host the First Round and Quarterfinal Round. The higher seeded team will host the Semifinal Round. If two schools are the same seed, in even-numbered years the bottom team in each bracket shall be the host team.



Scoring Summary (Final) TSSAA Blue Cross Bowl



Baylor School vs Montgomery Bell Acad (Dec. 1, 2022 at Chattanooga, Tenn.)

Baylor School (11-2) vs. Montgomery Bell Acad (13-1)

Date: Dec. 1, 2022 • Site: Chattanooga, Tenn. • Stadium: Finley Stadium

Attendance:

Score by Quarters	1	2	3	4	Total
Baylor School	7	17	7	7	38
Montgomery Bell Acad	14	14	0	6	34

Qtr Time	Scoring Play	V-H
1st 10:25	MBA - Durrett, Hutton 23 yd pass from Reed, Marcel (Hackett, Liam kick), 5-55 0:32	0 - 7
07:18	BAYLOR - Vincent, Louis 38 yd pass from Muschamp, Whit (Keown, Cooper kick), 7-80 3:07	7 - 7
06:58	MBA - Richards, C. 51 yd pass from Reed, Marcel (Hackett, Liam kick), 1-51 0:11	7 - 14
2nd 11:53	MBA - Moore, J. 8 yd pass from Reed, Marcel (Hackett, Liam kick), 9-76 3:49	7 - 21
11:04	BAYLOR - Jefferson, A. 48 yd run (Keown, Cooper kick), 2-55 0:42	14 - 21
06:49	BAYLOR - Hampton, Caleb 32 yd run (Keown, Cooper kick), 8-85 3:03	21 - 21
04:49	MBA - Moore, J. 38 yd pass from Reed, Marcel (Hackett, Liam kick), 3-46 1:51	21 - 28
00:09	BAYLOR - Keown, Cooper 29 yd field goal, 13-77 4:34	24 - 28
3rd 00:58	BAYLOR - Jefferson, A. 46 yd pass from Muschamp, Whit (Keown, Cooper kick), 5-78 2:10	31 - 28
4th 06:45	BAYLOR - Hampton, Caleb 45 yd run (Keown, Cooper kick), 9-80 4:20	38 - 28
03:19	MBA - Ragsdale, Blake 13 yd pass from Reed, Marcel (Hackett, Liam kick blockd), 8-70 3:20	38 - 34

Kickoff time: 7:08 pm • End of Game: 9:41 pm • Total elapsed time: 2:33 Officials: Referee: Chris Clark; Umpire: Jon McBrayer; Linesman: Andrew King; Line judge: J. Michael Sing; Back judge: Robert Moore; Field judge: Micah Smith;

Side judge: Brad Price; Center judge: R. Bouchard ECO; Temperature: 44 • Wind: E 1 mph • Weather: Partly Cloudy

Most Outstanding Player: Caleb Hampton, Baylor





Team Statistics (Final)
TSSAA Blue Cross Bowl
Baylor School vs Montgomery Bell Acad (Dec. 1, 2022 at Chattanooga, Tenn.)

	BAYLOR	MBA
FIRST DOWNS	24	17
Rushing	13	6
Passing	10	11
Penalty	1	0
NET YARDS RUSHING	265	132
Rushing Attempts	36	21
Average Per Rush	7.4	6.3
Rushing Touchdowns	3	0
Yards Gained Rushing	285	145
Yards Lost Rushing	20	13
NET YARDS PASSING	252	263
Completions-Attempts-Int	19-29-0	16-24-0
Average Per Attempt	8.7	11.0
Average Per Completion	13.3	16.4
Passing Touchdowns	2	5
TOTAL OFFENSE YARDS	517	395
Total offense plays	65	45
Average Gain Per Play	8.0	8.8
Fumbles: Number-Lost	0-0	1-1
Penalties: Number-Yards	3-35	4-40
PUNTS-YARDS	3-108	3-107
Average Yards Per Punt	36.0	35.7
Net Yards Per Punt	35.7	35.7
Inside 20	0	1
50+ Yards	0	0
Touchbacks	0	0
Fair catch	1	3
KICKOFFS-YARDS	7-349	5-276
Average Yards Per Kickoff	49.9	55.2
Net Yards Per Kickoff	25.4	41.2
Touchbacks	1	1
Fair Catch Yards	0	0
Punt returns: Number-Yards-TD	0-0-0	1-1-0
Average Per Return	0.0	1.0
Kickoff returns: Number-Yds-TD	4-50-0	6-151-0
Average Per Return	12.5	25.2
Interceptions: Number-Yds-TD	0-0-0	0-0-0
Fumble Returns: Number-Yds-TD	0-0-0	0-0-0
Miscellaneous Yards	0	10.40
Possession Time	28:12	19:48
1st Quarter	7:26	4:34
2nd Quarter	8:32	3:28
3rd Quarter 4th Quarter	4:35	7:25
Third-Down Conversions	7:39 9 of 13	4:21
		5 of 8
Fourth-Down Conversions	0 of 0	0 of 0
Red-Zone Scores-Chances	1-1	2-2
Touchdowns	0-1	2-2
Field goals	1-1	0-2
Sacks By: Number-Yards	1-10	0-0
PAT Kicks	5-5 1 1	4-5
Field Goals Points off turnovers	1-1	0-0
Points off turnovers	7	0



Individual Statistics (Final) TSSAA Blue Cross Bowl



Baylor School vs Montgomery Bell Acad (Dec. 1, 2022 at Chattanooga, Tenn.)

Baylor School

Rushing No. Gain Loss Net TD Lg Avg Hampton, Caleb 24 181 11 170 2 45 52 Muschamp, Whit 8 0 52 0 15 6.5 Jefferson, A. 2 52 0 52 1 48 26.0 0 -4.5 TEAM 0 9 -9 0 Totals 36 285 20 265 3 48

Passing	C-A-I	Yds	TD	Long	Sack
Muschamp, Whit	19-29-0	252	2	46	0
Totals	19-29-0	252	2	46	0
Docolvina	No Vord	c TC	.	ona	

Receiving	No.	Yards	TD	Long
Jefferson, A.	9	89	1	46
Restilli, D.	5	71	0	21
Leblanc, Max	3	53	0	24
Vincent, Louis	1	38	1	38
Hampton, Caleb	1	1	0	<u>1</u>
Totals	19	252	2	46

Punting	No.	Yds	Avg	Long	In20	TB
Keown, Cooper	3	108	36.0	37	0	0
Totals	3	108	36.0	37	0	0

	Punt		Kickoff			Intercept			
Returns	No	Yds	Lg	No	Yds	Lg	No	Yds	Lg
Haynie, Evan	0	0	0	2	31	25	0	0	0
Joyner, Grady	0	0	0	1	10	10	0	0	0
Whaley, Nyziah	0	Ο	0	1	9	9	0	0	0
Totals	0	0	0	4	50	25	0	0	0

Field goals	Qtr	Time	Dist	Result
Keown, Cooper	2nd	00:09	29 yards	Good

Kickoffs	No.	Yards	Avg	TB	OB
Keown, Cooper	7	349	49.9	1	0

All-purpose	Run	Rcv	KR	PR	IR	Total
Hampton, Caleb	170	1	0	0	0	171
Jefferson, A.	52	89	Ο	0	Ο	141
Restilli, D.	0	71	Ο	0	Ο	71
Leblanc, Max	0	53	0	Ο	0	53

Montgomery Bell Acad

Rushing	No.	Gain I	Loss	Net	TD	Lg	Avg
Reed, Marcel	8	78	11	67	0	29	8.4
Moore, J.	9	61	Ο	61	0	31	6.8
Durrett, Hutton	1	5	Ο	5	0	5	5.0
Davis, Brooklen	1	1	Ο	1	0	1	1.0
TEAM	1	0	1	-1	0	0	-1.0
Burd, Ty	1	0	1	-1	0	0	-1.0
Totals	21	145	13	132	0	31	6.3

Passing	C-A-I	Yds	TD	Long	Sack
Reed, Marcel	16-24-0	263	5	51	1
Totals	16-24-0	263	5	51	1

Receiving	No.	Yards	TD	Long
Richards, C.	6	102	1	51
Moore, J.	3	63	2	38
Durrett, Hutton	3	54	1	23
Burd, Ty	3	31	Ο	18
Ragsdale, Blake	1	13	1	13
Totals	16	263	5	51

Punting	No.	Yds	Avg	Long	In20	ТВ
Derryberry, W.	3	107	35.7	40	1	0
Totals	3	107	35.7	40	1	0

	Punt			. K	icko	ff	Intercept		
Returns	No	Yds	Lg	No	Yds	Lg	No	Yds	Lg
Richards, C.	1	1	1	0	0	0	0	0	0
Burd, Ty	0	0	0	3	92	45	0	0	0
Erickson, C.	Ο	0	0	2	33	23	0	0	0
Trainer, B.	0	0	0	1	26	26	0	0	0
Totals	1	1	1	6	151	15		Ω	$\overline{}$

Field goals	Otr	Time	Dict	Result	
FIGIU UUAIS	OΠ		וסוסו	KESUIL	

Kickoffs	No.	Yards	Avg	TB	OB
Hackett Liam	5	276	55.2	1	0

All-purpose	Run	Rcv	KR	PR	IR	Total
Moore, J.	61	63	0	0	0	124
Burd, Ty	-1	31	92	0	Ο	122
Richards, C.	0	102	0	1	Ο	103
Reed, Marcel	67	0	0	0	0	67

FUMBLES: Baylor School-None. Montgomery Bell Acad-Reed, Marcel 1-1.



Defensive Statistics (Final) TSSAA Blue Cross Bowl Baylor School vs Montgomery Bell Acad (Dec. 1, 2022 at Chattanooga, Tenn.)



# Baylor School	Solo	Ast	Total	Sacks-Yds	TFL-Yds	FF	FR-Yds	Int-Yds	BrUp	Blks	QBH
12 Emmendorfer, J.	3	6	6.0	-	1.0-1	-	-	-	-	-	-
59 White, Domani	4	1	4.5	1.0-10	1.0-10	-	-	-	-	-	-
20 Joyner, Grady	3	2	4.0	-	-	-	-	-	1	-	-
5 Whaley, Nyziah	3	1	3.5	-	-	-	-	-	-	-	-
11 Boggs, Tony	1	3	2.5	-	-	1	-	-	-	-	-
56 White, Quincy	2	0	2.0	-	-	-	-	-	-	-	-
8 Hampton, Joshua	1	2	2.0	-	-	-	-	-	-	-	-
13 Haynie, Evan	1	1	1.5	-	-	-	1-0	-	-	1	-
36 Crawford, Dylan	1	1	1.5	-	-	-	-	-	-	-	-
4 Gravel, Noah	1	1	1.5	-	-	-	-	-	-	-	-
95 Keown, Cooper	1	0	1.0	-	-	-	-	-	-	-	-
32 Phillips, J.	1	0	1.0	-	-	-	-	-	-	-	-
6 Fields, Antonio	1	0	1.0	-	-	-	-	-	-	-	-
33 Rendessy, B.	1	0	1.0	-	-	-	-	-	-	-	-
50 Collins, Marceo	1	0	1.0	-	1.0-1	-	-	-	-	_	
Totals	25	18	34.0	1.0-10	3.0-12	1	1-0	0-0	1	1	0
# Montgomery Bell A	Solo			Sacks-Yds	TFL-Yds	<u>FF</u>	FR-Yds	Int-Yds	BrUp	Blks	QBH
36 Trainer, B.	Solo 6	3	7.5	Sacks-Yds -	TFL-Yds 2.0-5	FF -	FR-Yds -	Int-Yds -	BrUp -	Blks -	QBH 2
36 Trainer, B.11 Soper, Grayson	6 6	3	7.5 7.5	Sacks-Yds - -		<u>FF</u> - -	FR-Yds - -	Int-Yds - -	BrUp - -	Blks - -	
36 Trainer, B. 11 Soper, Grayson 18 Jeansonne, H.	6 6 5	3 3 3	7.5 7.5 6.5	<u>Sacks-Yds</u> - - -		<u>FF</u> - - -	FR-Yds - - -	Int-Yds - - -	BrUp - - 1	Blks - - -	
36 Trainer, B. 11 Soper, Grayson 18 Jeansonne, H. 2 Daniel, Payne	6 6 5 3	3 3 3 3	7.5 7.5 6.5 4.5	Sacks-Yds - - - -		FF - - -	FR-Yds - - - -	Int-Yds - - - -	-	Blks - - - -	
36 Trainer, B. 11 Soper, Grayson 18 Jeansonne, H. 2 Daniel, Payne 33 Young, Alan	6 6 5 3 3	3 3 3 3 0	7.5 7.5 6.5 4.5 3.0	Sacks-Yds - - - - - -		- - - - -	FR-Yds - - - - -	Int-Yds - - - - -	- - 1	Blks - - - -	
36 Trainer, B. 11 Soper, Grayson 18 Jeansonne, H. 2 Daniel, Payne 33 Young, Alan 44 Holzapfel, M.	6 6 5 3 3	3 3 3 3	7.5 7.5 6.5 4.5 3.0 3.0	Sacks-Yds - - - - - -		FF - - - - -	FR-Yds	Int-Yds	- - 1	Blks	
36 Trainer, B. 11 Soper, Grayson 18 Jeansonne, H. 2 Daniel, Payne 33 Young, Alan 44 Holzapfel, M. 9 Maddux, Caidan	6 6 5 3 3 2 2	3 3 3 0 2	7.5 7.5 6.5 4.5 3.0 3.0 2.5	Sacks-Yds		FF	FR-Yds	Int-Yds	- 1 1	Blks	
36 Trainer, B. 11 Soper, Grayson 18 Jeansonne, H. 2 Daniel, Payne 33 Young, Alan 44 Holzapfel, M. 9 Maddux, Caidan 51 Fisher, Gabe	6 6 5 3 2 2 2	3 3 3 0 2	7.5 7.5 6.5 4.5 3.0 3.0 2.5 2.5	Sacks-Yds	2.0-5 - - - - - - -	FF	FR-Yds	Int-Yds	- 1 1	Blks	
36 Trainer, B. 11 Soper, Grayson 18 Jeansonne, H. 2 Daniel, Payne 33 Young, Alan 44 Holzapfel, M. 9 Maddux, Caidan 51 Fisher, Gabe 10 George, Eriq	6 6 5 3 3 2 2 2 2	3 3 3 0 2 1 1	7.5 7.5 6.5 4.5 3.0 2.5 2.5 2.5	Sacks-Yds		FF	FR-Yds	Int-Yds	- 1 1	Blks	2 - - - -
36 Trainer, B. 11 Soper, Grayson 18 Jeansonne, H. 2 Daniel, Payne 33 Young, Alan 44 Holzapfel, M. 9 Maddux, Caidan 51 Fisher, Gabe	6 6 5 3 3 2 2 2 2 2	3 3 3 0 2 1	7.5 7.5 6.5 4.5 3.0 3.0 2.5 2.5 2.5	Sacks-Yds	2.0-5 - - - - - - -	FF	FR-Yds	Int-Yds	- 1 1	Blks	2 - - - -
36 Trainer, B. 11 Soper, Grayson 18 Jeansonne, H. 2 Daniel, Payne 33 Young, Alan 44 Holzapfel, M. 9 Maddux, Caidan 51 Fisher, Gabe 10 George, Eriq	6 6 5 3 3 2 2 2 2	3 3 3 0 2 1 1	7.5 7.5 6.5 4.5 3.0 2.5 2.5 2.5	Sacks-Yds	2.0-5 - - - - - - -	FF	FR-Yds	Int-Yds	- 1 1	Blks	2 - - - -
36 Trainer, B. 11 Soper, Grayson 18 Jeansonne, H. 2 Daniel, Payne 33 Young, Alan 44 Holzapfel, M. 9 Maddux, Caidan 51 Fisher, Gabe 10 George, Eriq 39 Holder, Nate 5 Hooper, Cole 4 Moore, Jake	6 6 5 3 3 2 2 2 2 2	3 3 3 0 2 1 1 1	7.5 7.5 6.5 4.5 3.0 2.5 2.5 2.5 2.5 2.5	Sacks-Yds	2.0-5 - - - - - - -	FF	FR-Yds	Int-Yds	- 1 1	Blks	2 - - - -
36 Trainer, B. 11 Soper, Grayson 18 Jeansonne, H. 2 Daniel, Payne 33 Young, Alan 44 Holzapfel, M. 9 Maddux, Caidan 51 Fisher, Gabe 10 George, Eriq 39 Holder, Nate 5 Hooper, Cole	6 6 5 3 2 2 2 2 2 2	3 3 3 0 2 1 1 1 1	7.5 7.5 6.5 4.5 3.0 2.5 2.5 2.5 2.5 2.5 1.5	Sacks-Yds	2.0-5 - - - - - - -	FF	FR-Yds	Int-Yds	- 1 1	Blks	2 - - - -
36 Trainer, B. 11 Soper, Grayson 18 Jeansonne, H. 2 Daniel, Payne 33 Young, Alan 44 Holzapfel, M. 9 Maddux, Caidan 51 Fisher, Gabe 10 George, Eriq 39 Holder, Nate 5 Hooper, Cole 4 Moore, Jake	6 6 5 3 2 2 2 2 2 2	3 3 3 0 2 1 1 1 0 1	7.5 7.5 6.5 4.5 3.0 2.5 2.5 2.5 2.5 2.5	Sacks-Yds	2.0-5 - - - - - - -		FR-Yds	Int-Yds	- 1 1	Blks	2 - - - -
36 Trainer, B. 11 Soper, Grayson 18 Jeansonne, H. 2 Daniel, Payne 33 Young, Alan 44 Holzapfel, M. 9 Maddux, Caidan 51 Fisher, Gabe 10 George, Eriq 39 Holder, Nate 5 Hooper, Cole 4 Moore, Jake 43 Derryberry, W.	6 6 5 3 3 2 2 2 2 2 2 2 1 1	3 3 3 0 2 1 1 1 0 1	7.5 7.5 6.5 4.5 3.0 2.5 2.5 2.5 2.5 2.5 1.5	Sacks-Yds	2.0-5 - - - - - - -		FR-Yds	Int-Yds	- 1 1	Blks	2 - - - -
36 Trainer, B. 11 Soper, Grayson 18 Jeansonne, H. 2 Daniel, Payne 33 Young, Alan 44 Holzapfel, M. 9 Maddux, Caidan 51 Fisher, Gabe 10 George, Eriq 39 Holder, Nate 5 Hooper, Cole 4 Moore, Jake 43 Derryberry, W. 13 Bartholomew, Ty	6 6 5 3 3 2 2 2 2 2 2 1 1 1	3 3 3 3 0 2 1 1 1 0 1 0	7.5 7.5 6.5 4.5 3.0 2.5 2.5 2.5 2.5 2.5 1.5	Sacks-Yds	2.0-5 - - - - - - -		FR-Yds	Int-Yds	- 1 1	Blks	2 - - - -



Drive Chart (By Team) (Final) TSSAA Blue Cross Bowl



Baylor School vs Montgomery Bell Acad (Dec. 1, 2022 at Chattanooga, Tenn.)

			Drive S	tarted		Drive	Consum	ned	
Team	Qtr	Spot	Time	Obtained	Spot	Time	How lost	PI - Yds	TOP
BAYLOR	1st	B19	12:00	Kickoff	B21	10:57	Punt	3 - 2	1:03
BAYLOR		B20	10:25	Kickoff	MOO	07:18	*TOUCHDOWN	7 - 80	3:07
BAYLOR		B14	06:50	Kickoff	B40	03:42	Punt	7 - 26	3:08
BAYLOR	2nd	B45	11:46	Kickoff	MOO	11:04	*TOUCHDOWN	2 - 55	0:42
BAYLOR		B15	09:52	Punt	MOO	06:49	*TOUCHDOWN	8 - 85	3:03
BAYLOR		B11	04:43	Kickoff	M12	00:09	*FIELD GOAL	13 - 77	4:34 .
BAYLOR	3rd	B24	09:24	Punt	B39	06:59	Punt	5 - 15	2:25
BAYLOR		B22	03:08	Fumble	MOO	00:58	*TOUCHDOWN	5 - 78	2:10
BAYLOR	4th	B20	11:05	Punt	MOO	06:45	*TOUCHDOWN	9 - 80	4:20
BAYLOR		B49	03:17	Kickoff	M37	00:00	End of half	7 - 14	3:17

	1st	2nd	3rd	4th	1st	2nd		
Baylor School	Qtr	Qtr	Qtr	Qtr	Half	Half	Total	
Time of possession	07:26	08:32	04:35	07:39	15:58	12:14	28:12	
3rd down conversions	1-3	3-4	1-2	4-4	4-7	5-6	9-13	
Average field position	B17	B23	B23	B34	B20	B28	B23	
4th down conversions	0-0	0-0	0-0	0-0	0-0	0-0	0-0	

	Drive Started					Driv	Consum	ned	
Team	Qtr	Spot	Time	Obtained	Spot	Time	How lost	PI - Yds	TOP
MBA	1st	M45	10:57	Punt	B00	10:25	*TOUCHDOWN	5 - 55	0:32
MBA		M49	07:09	Kickoff	B00	06:58	*TOUCHDOWN	1 - 51	0:11
MBA		M24	03:42	Punt	B00	11:53	*TOUCHDOWN	9 - 76	3:49 .
MBA	2nd	M40	10:55	Kickoff	M45	09:52	Punt	3 - 5	1:03
MBA		B46	06:40	Kickoff	B00	04:49	*TOUCHDOWN	3 - 46	1:51
MBA		M24	00:02	Kickoff	M23	00:00	End of half	1 - (1)	0:02
MBA	3rd	M20	12:00	Kickoff	M44	09:24	Punt	5 - 24	2:36
MBA		M24	06:59	Punt	B22	03:08	Fumble	7 - 54	3:51
MBA		M40	00:51	Kickoff	M45	11:05	Punt	3 - 5	1:46
MBA	4th	M30	06:39	Kickoff	B00	03:19	*TOUCHDOWN	8 - 70	3:20.

	1st	2nd	3rd	4th	1st	2nd	
Montgomery Bell Ac	Qtr	Qtr	Qtr	Qtr	Half	Half	Total
Time of possession	04:34	03:28	07:25	04:21	08:02	11:46	19:48
3rd down conversions	2-2	2-3	0-1	1-2	4-5	1-3	5-8
Average field position	M39	M39	M28	M30	M39	M28	M35
4th down conversions	0-0	0-0	0-0	0-0	0-0	0-0	0-0



Drive Chart (By Quarter) (Final) TSSAA Blue Cross Bowl Baylor School vs Montgomery Bell Acad (Dec. 1, 2022 at Chattanooga, Tenn.)



		Drive Started				Driv	Consumed		
Team	Qtr	Spot	Time	Obtained	Spot	Time	How lost	PI - Yds	TOP
BAYLOR	1st	B19	12:00	Kickoff	B21	10:57	Punt	3 - 2	1:03
MBA		M45	10:57	Punt	B00	10:25	*TOUCHDOWN	5 - 55	0:32
BAYLOR		B20	10:25	Kickoff	MOO	07:18	*TOUCHDOWN	7 - 80	3:07
MBA		M49	07:09	Kickoff	B00	06:58	*TOUCHDOWN	1 - 51	0:11
BAYLOR		B14	06:50	Kickoff	B40	03:42	Punt	7 - 26	3:08
MBA		M24	03:42	Punt	B00	11:53	*TOUCHDOWN	9 - 76	3:49.
BAYLOR	2nd	B45	11:46	Kickoff	MOO	11:04	*TOUCHDOWN	2 - 55	0:42
MBA		M40	10:55	Kickoff	M45	09:52	Punt	3 - 5	1:03
BAYLOR		B15	09:52	Punt	MOO	06:49	*TOUCHDOWN	8 - 85	3:03
MBA		B46	06:40	Kickoff	B00	04:49	*TOUCHDOWN	3 - 46	1:51
BAYLOR		B11	04:43	Kickoff	M12	00:09	*FIELD GOAL	13 - 77	4:34 .
MBA		M24	00:02	Kickoff	M23	00:00	End of half	1 - (1)	0:02
MBA	3rd	M20	12:00	Kickoff	M44	09:24	Punt	5 - 24	2:36
BAYLOR		B24	09:24	Punt	B39	06:59	Punt	5 - 15	2:25
MBA		M24	06:59	Punt	B22	03:08	Fumble	7 - 54	3:51
BAYLOR		B22	03:08	Fumble	MOO	00:58	*TOUCHDOWN	5 - 78	2:10
MBA		M40	00:51	Kickoff	M45	11:05	Punt	3 - 5	1:46
BAYLOR	4th	B20	11:05	Punt	MOO	06:45	*TOUCHDOWN	9 - 80	4:20
MBA		M30	06:39	Kickoff	B00	03:19	*TOUCHDOWN	8 - 70	3:20 .
BAYLOR		B49	03:17	Kickoff	M37	00:00	End of half	7 - 14	3:17



Play-by-Play Summary (1st quarter) Baylor School vs Montgomery Bell Acad (Dec. 1, 2022 at Chattanooga, Tenn.)



Р5

Captains: MBA, Daniel, George, Reed, Fisher Captains: Baylor, Gravel, Haynie, Hampton, Sanders Baylor wins toss & receives; MBA defends east goal MBA ball on MBA40. 1-10 Baylor 40 Hackett, Liam kickoff 51 yards to the BAYLOR9, Joyner, Grady return 10 yards to the BAYLOR19 (Holder, Nate; Clifton, Corbin). 1-10 Baylor 19 Muschamp, Whit pass incomplete to Restilli, D. (Jeansonne, H.). 2-10 Baylor 19 Muschamp, Whit pass complete to Jefferson, A. for 2 yards to the BAYLOR21 (Hooper, Cole). 3-8 Baylor 21 Muschamp, Whit pass incomplete to Jefferson, A., QB hurry by Fisher, Gabe. Baylor 21 Keown, Cooper punt 35 yards to the MBA44, Richards, C. return 1 yards to the MBA45 4-8 (Phillips, J.). 3 plays, 2 yards, 1:03 MONTGOMERY BELL ACAD drive start at 10:57. 1-10 MBA 45 Reed, Marcel pass complete to Richards, C. for 8 yards to the BAYLOR47 (Whaley, Nyziah). PENALTY MBA false start 5 yards to the MBA48. 2-2 Baylor 47 2-7 MBA 48 Reed, Marcel rush for 29 yards to the BAYLOR23, 1ST DOWN MBA, out-of-bounds (White, R1 1-10 Baylor 23 Reed, Marcel pass incomplete to Ragsdale, Blake. 2-10 Baylor 23 Reed, Marcel pass incomplete to Richards, C... 3-10 Baylor 23 Reed, Marcel pass complete to Durrett, Hutton for 23 yards to the BAYLORO, 1ST DOWN MBA, P2 TOUCHDOWN, clock 10:25. Hackett, Liam kick attempt good 1-G Baylor 03 Montgomery Bell Acad 7, Baylor School 0 5 plays, 55 yards, 0:32 Hackett, Liam kickoff 60 yards to the BAYLORO, touchback. BAYLOR SCHOOL drive start at 10:25. Hampton, Caleb rush for 8 yards to the BAYLOR28 (Jeansonne, H.). 1-10 Baylor 20 Muschamp, Whit rush for 1 yard to the BAYLOR29 (Fisher, Gabe). 2-2 Baylor 28 Baylor 29 Hampton, Caleb rush for 6 yards to the BAYLOR35, 1ST DOWN BAYLOR (Young, Alan). R1 1-10 Baylor 35 Muschamp, Whit rush for 10 yards to the BAYLOR45, 1ST DOWN BAYLOR (Daniel, Payne; Moore, R2 Jake). 1-10 Baylor 45 Muschamp, Whit rush for 7 yards to the MBA48 (Holzapfel, M.; Trainer, B.). MBA 48 2-3 Hampton, Caleb rush for 20 yards to the MBA28, 1ST DOWN BAYLOR, out-of-bounds (Jeansonne, R3 H.), PENALTY BAYLOR holding 10 yards to the MBA38. 1-20 MBA 38 1-10 MBA 38 Muschamp, Whit pass complete to Vincent, Louis for 38 yards to the MBAO, 1ST DOWN BAYLOR, Ρ4 TOUCHDOWN, clock 07:18. Keown, Cooper kick attempt good. MBA 03 1-G Montgomery Bell Acad 7, Baylor School 7 7 plays, 80 yards, 3:16 Keown, Cooper kickoff 56 yards to the MBA4, Burd, Ty return 45 yards to the MBA49 (Keown, Cooper). MONTGOMERY BELL ACAD drive start at 07:09. Reed, Marcel pass complete to Richards, C. for 51 yards to the BAYLORO, 1ST DOWN MBA, 1-10 MBA 49 P3 TOUCHDOWN, clock 06:58. Baylor 03 Hackett, Liam kick attempt good 1-G Montgomery Bell Acad 14, Baylor School 7 1 play, 51 yards, 0:19 Hackett, Liam kickoff 55 yards to the BAYLOR5, Whaley, Nyziah return 9 yards to the BAYLOR14 (Holder, Nate). BAYLOR SCHOOL drive start at 06:50. 1-10 Baylor 14 Hampton, Caleb rush for 4 yards to the BAYLOR18 (Jeansonne, H.; Trainer, B.). Baylor 18 Hampton, Caleb rush for 8 yards to the BAYLOR26, 1ST DOWN BAYLOR (Daniel, Payne). R5 1-10 Baylor 26 Muschamp, Whit pass complete to Jefferson, A. for 1 yard to the BAYLOR27 (Holzapfel, M.; Fisher, Gabe) Р6 Baylor 27 Muschamp, Whit pass complete to Restilli, D. for 15 yards to the BAYLOR42, 1ST DOWN BAYLOR (Jeansonne, H.). 1-10 Baylor 42 Muschamp, Whit pass complete to Jefferson, A. for loss of 2 yards to the BAYLOR40 (Trainer, B.). Muschamp, Whit pass incomplete to Jefferson, A., QB hurry by Trainer, B.. 2-12 Baylor 40 3-12 Baylor 40 Muschamp, Whit pass incomplete to Leblanc, Max. 4-12 Baylor 40 Keown, Cooper punt 36 yards to the MBA24, fair catch by Richards, C.. 7 plays, 26 yards, 3:08 MONTGOMERY BELL ACAD drive start at 03:42. 1-10 MBA 24 Moore, J. rush for 31 yards to the BAYLOR45, 1ST DOWN MBA (Emmendorfer, J.; Hampton, R4

Joshua).

Reed, Marcel pass incomplete to Moore, J..

Moore, J. rush for 2 yards to the BAYLOR43 (Boggs, Tony; White, Domani).

Reed, Marcel pass complete to Moore, J. for 17 yards to the BAYLOR26, 1ST DOWN MBA

1-10 Baylor 45

2-10 Baylor 45 Baylor 43

3-8



Play-by-Play Summary (1st quarter) Baylor School vs Montgomery Bell Acad (Dec. 1, 2022 at Chattanooga, Tenn.)



Р6

(Haynie, Evan; Hampton, Joshua).

1-10 Baylor 26 Davis, Brooklen rush for 1 yard to the BAYLOR25 (Emmendorfer, J.).

2-9 Baylor 25 Reed, Marcel pass complete to Burd, Ty for 18 yards to the BAYLOR7, 1ST DOWN MBA,

out-of-bounds (White, Quincy).

1-G Baylor 07 Moore, J. rush for no gain to the BAYLOR7 (Gravel, Noah).

2-G Baylor 07 Reed, Marcel rush for loss of 1 yard to the BAYLOR8 (Collins, Marceo)

END OF 1st QUARTER: Montgomery Bell Acad 14, Baylor School 7

		Time		1st D	owns	3	Conve	rsions			
Quarter Summary	Score	Poss	R	Р	Χ	Т	3rd	4th	Rushing	Passing	Penalties
Baylor School	7	07:27	4	2	0	6	1-3	0-0	8-64	5-9-0-54	1-10
Montgomery Bell Ac	14	04:33	2	4	0	6	1-1	0-0	6-62	5-8-0-117	1-5



Quickie Statistics (1st quarter) Baylor School vs Montgomery Bell Acad (Dec. 1, 2022 at Chattanooga, Tenn.)



	BAYLOR	MBA
Score	7	14
FIRST DOWNS	6	6
RUSHES-YARDS (NET)	8-64	6-62
PASSING YDS (NET)	54	117
Passes Att-Comp-Int	9-5-0	8-5-0
TOTAL OFFENSE PLAYS-YARDS	17-118	14-179
Fumble Returns-Yards	0-0	0-0
Punt Returns-Yards	0-0	1-1
Kickoff Returns-Yards	2-19	1-45
Interception Returns-Yards	0-0	0-0
Punts (Number-Avg)	2-35.5	0-0.0
Fumbles-Lost	0-0	0-0
Penalties-Yards	1-10	1-5
Possession Time	07:27	04:33
Third-Down Conversions	1 of 3	2 of 2
Fourth-Down Conversions	0 of 0	0 of 0

Baylor School		Montgomery Bell Acad	
Rushing	No. Gain Loss Net TD Lg Avg	Rushing No. Gain Loss Ne	t TD Lg Avg
Hampton, Caleb	5 46 0 46 0 20 9.2	Moore, J. 3 33 0 33	3 0 31 11.0
Muschamp, Whit	3 18 0 18 0 10 6.0	Reed, Marcel 2 29 1 28	
		Davis, Brooklen 1 1 0	1 0 1 1.0
Passing	C-A-I Yds TD Long Sack	Passing C-A-I Yds T	D Long Sack
Muschamp, Whit	5-9-0 54 1 38 0	Reed, Marcel 5-8-0 117	2 51 0
Receiving	No. Yards TD Long	Receiving No. Yards TD	Long
Jefferson, A.	3 1 0 2	Richards, C. 2 59 1	51
Vincent, Louis	1 38 1 38	Durrett, Hutton 1 23 1	23
Restilli, D.	1 15 0 15	Burd, Ty 1 18 0	18
		Moore, J. 1 17 0	17
Punting	No. Yds Avg Long In20 TB	Punting No. Yds Avg L	ong In20 TB
Keown, Cooper	2 71 35.5 36 0 0		
Punt Returns	No. Yards TD Long	Punt Returns No. Yards TD	Long
		Richards, C. 1 1 0	1
Kick Returns	No. Yards TD Long	Kick Returns No. Yards TD	Long
Joyner, Grady	1 10 0 10	Burd, Ty 1 45 0	45
Whaley, Nyziah	1 9 0 9	•	
Tackles	UA-A Total Sacks TFL	Tackles UA-A Total Sac	cks TFL
White, Domani	1-1 1.5 0.0 0.0		0.0 0.0
Emmendorfer, J.	1-1 1.5 0.0 0.0	Trainer, B. 1-2 2.0 (0.0 1.0
Whaley, Nyziah	1-0 1.0 0.0 0.0		0.0
White, Quincy	1-0 1.0 0.0 0.0	Daniel, Payne 1-1 1.5	0.0
Qtr Time	Scoring Play		V-H
1st 10:25	MBA - Durrett, Hutton 23 yd pass from Reed, Marcel (H	ackett, Liam kick), 5-55 0:32	0 - 7
07:18	BAYLOR - Vincent, Louis 38 yd pass from Muschamp, V		7 - 7
06:58	MBA - Richards, C. 51 yd pass from Reed, Marcel (Hac	kett, Liam kick), 1-51 0:19	7 - 14



3-8

MBA 24

(Derryberry, W.).

Play-by-Play Summary (2nd quarter) Baylor School vs Montgomery Bell Acad (Dec. 1, 2022 at Chattanooga, Tenn.)



P15

3-G Baylor 08	Start of 2nd quarter, clock 12:00.	
3-G Baylor 08	Reed, Marcel pass complete to Moore, J. for 8 yards to the BAYLORO, TOUCHDOWN, clock	
1-G Baylor 03	11:53. Hackett, Liam kick attempt good.	
1-G Baylor 65	Montgomery Bell Acad 21, Baylor School 7	
1-G MBA 40	PENALTY MBA personal foul 15 yards to the MBA25.	
	9 plays, 76 yards, 3:56 Hackett, Liam kickoff 55 yards to the BAYLOR20, Haynie, Evan return 25 yards to the	
	BAYLOR45 (Holder, Nate).	
BAYLOR SCHOOL drive		
	uschamp, Whit pass complete to Jefferson, A. for 7 yards to the MBA48 (Maddux, Caidan).	
	fferson, A. rush for 48 yards to the MBAO, 1ST DOWN BAYLOR, TOUCHDOWN, clock 11:04.	R7
1-G IVIBA U3 KE	eown, Cooper kick attempt good. Montgomery Bell Acad 21, Baylor School 14	
	2 plays, 55 yards, 0:51	
	eown, Cooper kickoff 30 yards to the MBA30, Erickson, C. return 10 yards to the MBA40	
	oyner, Grady;Emmendorfer, J.). CAD drive start at 10:55.	
1-10 MBA 40	Reed, Marcel pass incomplete to Davis, Brooklen.	
2-10 MBA 40	Durrett, Hutton rush for 5 yards to the MBA45 (Joyner, Grady).	
3-5 MBA 45	Reed, Marcel pass incomplete to Burd, Ty (Joyner, Grady).	
4-5 MBA 45	Derryberry, W. punt 40 yards to the BAYLOR15, fair catch by Rice, Tyler. 3 plays, 5 yards, 1:03	
BAYLOR SCHOOL drive		
1-10 Baylor 15 Mi	uschamp, Whit pass complete to Leblanc, Max for 18 yards to the BAYLOR33, 1ST DOWN	P8
	AYLOR, out-of-bounds.	
	uschamp, Whit pass complete to Jefferson, A. for 11 yards to the BAYLOR44 (Holzapfel,), PENALTY BAYLOR holding 10 yards to the BAYLOR34.	
	it and 9.	
1-9 Baylor 34 Mi	uschamp, Whit rush for 7 yards to the BAYLOR41 (Young, Alan).	
	uschamp, Whit pass incomplete to Haynie, Evan (Daniel, Payne), QB hurry by Trainer, B	DO
	ampton, Caleb rush for 3 yards to the BAYLOR44, 1ST DOWN BAYLOR (Soper, Grayson; Daniel, Lyne).	R9
	uschamp, Whit pass complete to Restilli, D. for 8 yards to the MBA48 (Daniel, Payne).	
	uschamp, Whit pass complete to Jefferson, A. for 16 yards to the MBA32, 1ST DOWN BAYLOR	P10
	oper, Grayson). Ampton, Caleb rush for 32 yards to the MBAO, 1ST DOWN BAYLOR, TOUCHDOWN, clock 06:49.	D11
	eown, Cooper kick attempt good.	R11
	Montgomery Bell Acad 21, Baylor School 21	
V	8 plays, 85 yards, 3:12	
	eown, Cooper kickoff 32 yards to the MBA28, Trainer, B. return 26 yards to the BAYLOR46 mmendorfer, J.; Whaley, Nyziah).	
	CAD drive start at 06:40.	
1-10 Baylor 46	Moore, J. rush for 4 yards to the BAYLOR42 (White, Domani).	
2-6 Baylor 42 2-6 Baylor 42	Timeout Montgomery Bell Acad, clock 05:51. Moore, J. rush for 4 yards to the BAYLOR38 (Crawford, Dylan; Boggs, Tony).	
3-2 Baylor 38	Reed, Marcel pass complete to Moore, J. for 38 yards to the BAYLORO, 1ST DOWN MBA,	P7
5 =y.s. 55	TOUCHDOWN, clock 04:49.	
1-G Baylor 03	Hackett, Liam kick attempt good.	
	Montgomery Bell Acad 28, Baylor School 21 3 plays, 46 yards, 1:57	
	Hackett, Liam kickoff 55 yards to the BAYLOR5, Haynie, Evan return 6 yards to the	
	BAYLOR11 (Moore, Jake).	
BAYLOR SCHOOL drive 1-10 Baylor 11 Ha		
	ampton, Caleb rush for 6 yards to the BAYLOR17 (Jeansonne, H.). uschamp, Whit pass complete to Jefferson, A. for loss of 3 yards to the BAYLOR14	
	rainer, B.).	
	uschamp, Whit pass complete to Restilli, D. for 20 yards to the BAYLOR34, 1ST DOWN	P12
	AYLOR (Daniel, Payne; Derryberry, W.). Ampton, Caleb rush for 5 yards to the BAYLOR39 (George, Eriq; Jeansonne, H.).	
	uschamp, Whit pass complete to Leblanc, Max for 24 yards to the MBA37, 1ST DOWN BAYLOR	P13
(F	lolzapfel, M.).	
	uschamp, Whit pass complete to Jefferson, A. for 11 yards to the MBA26, 1ST DOWN BAYLOR	P14
	rainer, B.). uschamp, Whit rush for 2 yards to the MBA24 (Hooper, Cole).	
	meout Montgomery Bell Acad, clock 00:57.	
2-8 MBA 24 Mi	uschamp, Whit pass incomplete to Hampton, Caleb.	
3-8 MBA 24 Mi	uschamp. Whit pass complete to Leblanc. Max for 11 yards to the MBA13, 1ST DOWN BAYLOR	P15

Muschamp, Whit pass complete to Leblanc, Max for 11 yards to the MBA13, 1ST DOWN BAYLOR



Play-by-Play Summary (2nd quarter) Baylor School vs Montgomery Bell Acad (Dec. 1, 2022 at Chattanooga, Tenn.)



1-10 MBA 13 Muschamp, Whit pass incomplete to Jefferson, A...

2-10 MBA 13 Muschamp, Whit pass complete to Hampton, Caleb for 1 yard to the MBA12 (Maddux,

Caidan; Trainer, B.).

3-9 MBA 12 Timeout Baylor School, clock 00:19.

3-9 MBA 12 Muschamp, Whit pass incomplete to Leblanc, Max.

4-9 MBA 12 Keown, Cooper field goal attempt from 29 GOOD, clock 00:09.

Montgomery Bell Acad 28, Baylor School 24

13 plays, 77 yards, 4:41
Keown, Cooper kickoff 55 yards to the MBA5, Burd, Ty return 19 yards to the MBA24

(Joyner, Grady).

MONTGOMERY BELL ACAD drive start at 00:02.

1-10 MBA 24 TEAM rush for loss of 1 yard to the MBA23.

End of half, clock 00:00.

1 play, minus 1 yard, 0:02

END OF 2nd QUARTER: Montgomery Bell Acad 28, Baylor School 24

		Time		1st D	owns	3	Convers	sions			
Quarter Summary	Score	Poss	R	Р	X	Т	3rd	4th	Rushing	Passing	Penalties
Baylor School	17	08:44	3	6	0	9	3-4	0-0	7-103	11-15-0-124	1-10
Montgomery Bell Ac	14	03:16	0	1	0	1	2-3	0-0	4-12	2-4-0-46	1-15



Quickie Statistics (Halftime) Baylor School vs Montgomery Bell Acad (Dec. 1, 2022 at Chattanooga, Tenn.)



	BAYLOR	MBA
Score	24	28
FIRST DOWNS	15	7
RUSHES-YARDS (NET)	15-167	10-74
PASSING YDS (NET)	178	163
Passes Att-Comp-Int	24-16-0	12-7-0
TOTAL OFFENSE PLAYS-YARDS	39-345	22-237
Fumble Returns-Yards	0-0	0-0
Punt Returns-Yards	0-0	1-1
Kickoff Returns-Yards	4-50	4-100
Interception Returns-Yards	0-0	0-0
Punts (Number-Avg)	2-35.5	1-40.0
Fumbles-Lost	0-0	0-0
Penalties-Yards	2-20	2-20
Possession Time	16:11	07:49
Third-Down Conversions	4 of 7	4 of 5
Fourth-Down Conversions	0 of 0	0 of 0

Baylor School		Montgomery Bell Acad
Rushing	No. Gain Loss Net TD Lg Avg	Rushing No. Gain Loss Net TD Lg Avg
Hampton, Caleb	9 92 0 92 1 32 10.2	Moore, J. 5 41 0 41 0 31 8.2
Jefferson, A.	1 48 0 48 1 48 48.0	Reed, Marcel 2 29 1 28 0 29 14.0
Muschamp, Whit	5 27 0 27 0 10 5.4	Durrett, Hutton 1 5 0 5 0 5 5.0
		Davis, Brooklen 1 1 0 1 0 1 1.0
Passing	C-A-I Yds TD Long Sack	Passing C-A-I Yds TD Long Sack
Muschamp, Whit	16-24-0 178 1 38 0	Reed, Marcel 7-12-0 163 4 51 0
wasonamp, wiit	10 21 0 170 1 00 0	7 72 0 100 1 01 0
Receiving	No. Yards TD Long	Receiving No. Yards TD Long
Jefferson, A.	8 43 0 16	Moore, J. 3 63 2 38
Leblanc, Max	3 53 0 24	Richards, C. 2 59 1 51
Restilli, D.	3 43 0 20	Durrett, Hutton 1 23 1 23
Vincent, Louis	1 38 1 38	Burd, Ty 1 18 0 18
Punting	No. Yds Avg Long In20 TB	Punting No. Yds Avg Long In20 TB
Keown, Cooper	2 71 35.5 36 0 0	Derryberry, W. 1 40 40.0 40 1 0
, 000po.	2 , , sele se	20.1920.197 11 10 10.10 10 1
Punt Returns	No. Yards TD Long	Punt Returns No. Yards TD Long
		Richards, C. 1 1 0 1
Kick Returns	No. Yards TD Long	Kick Returns No. Yards TD Long
Haynie, Evan	2 31 0 25	Burd, Ty 2 64 0 45
Joyner, Grady	1 10 0 10	Erickson, C. 1 10 0 10
ooyo., c.aay		2.13.133.14
Tackles	UA-A Total Sacks TFL	Tackles UA-A Total Sacks TFL
White, Domani	2-1 2.5 0.0 0.0	Jeansonne, H. 4-2 5.0 0.0 0.0
Joyner, Grady	2-1 2.5 0.0 0.0	Trainer, B. 3-3 4.5 0.0 2.0
Emmendorfer, J.	1-3 2.5 0.0 0.0	Daniel, Payne 2-3 3.5 0.0 0.0
Whaley, Nyziah	1-1 1.5 0.0 0.0	Holzapfel, M. 2-2 3.0 0.0 0.0
Qtr Time	Scoring Play	V-H
1st 10:25	MBA - Durrett, Hutton 23 yd pass from Reed, Marcel (H	
07:18	BAYLOR - Vincent, Louis 38 yd pass from Muschamp,	
06:58	MBA - Richards, C. 51 yd pass from Reed, Marcel (Hac	
2nd 11:53	MBA - Moore, J. 8 yd pass from Reed, M	
11:04	BAYLOR - Jefferson, A. 48 yd run (Keow	
06:49	BAYLOR - Hampton, Caleb 32 yd run (K	
04:49	MBA - Moore, J. 38 yd pass from Reed,	
00:09	BAYLOR - Keown, Cooper 29 yd field go	
	, _j	



Play-by-Play Summary (3rd quarter) Baylor School vs Montgomery Bell Acad (Dec. 1, 2022 at Chattanooga, Tenn.)



P12

Start of 3rd quarter, clock 12:00.

2-11	MBA 23	BAYLOR ball on BAYLOR40.

Keown, Cooper kickoff 60 yards to the MBAO, touchback.

1-10 MBA 20	Reed, Marcel pass complete to Richards, C. for 12 yards to the MBA32, 1ST DOWN MBA	P8
	(Whaley, Nyziah).	
1-10 MBA 32	Moore, J. rush for 11 yards to the MBA43, 1ST DOWN MBA (Crawford, Dylan).	R9

- Moore, J. rush for 11 yards to the MBA43, 1ST DOWN MBA (Crawford, Dylan). 1-10 MBA 32
- 1-10 MBA 43 Reed, Marcel sacked for loss of 10 yards to the MBA33 (White, Domani).
- 2-20 MBA 33 Reed, Marcel pass complete to Burd, Ty for 11 yards to the MBA44.
- MBA 44 Reed, Marcel pass incomplete to Richards, C... 3-9
- Derryberry, W. punt 32 yards to the BAYLOR24, fair catch by Joyner, Grady. 4-9 MBA 44

5 plays, 24 yards, 2:36

BAYLOR SCHOOL drive start at 09:24.

1-10 Baylor 24	Hampton,	Caleb rush for	no gain to t	the BAYLOR24	(Fisher, Gabe).
----------------	----------	----------------	--------------	--------------	-----------------

- 2-10 Baylor 24 Muschamp, Whit pass complete to Restilli, D. for 21 yards to the BAYLOR45, 1ST DOWN P16 BAYLOR.
- 1-10 Baylor 45 Hampton, Caleb rush for loss of 11 yards to the BAYLOR34 (George, Erig).
- 2-21 Baylor 34 Muschamp, Whit pass incomplete to Jefferson, A. (Holzapfel, M.).
- 3-21 Baylor 34 Hampton, Caleb rush for 5 yards to the BAYLOR39 (Bartholomew, Ty).
- 4-16 Baylor 39 Keown, Cooper punt 37 yards to the MBA24, out-of-bounds.

5 plays, 15 yards, 2:25

MONTGOMERY BELL ACAD drive start at 06:59.

1-10 MBA 24	Moore, J.	. rush for 3 v	ards to the	MBA27 (White, Domani).

- MBA 27 Reed, Marcel rush for 21 yards to the MBA48, 1ST DOWN MBA, out-of-bounds. R10 2-7 1-10 MBA 48 Moore, J. rush for 3 yards to the BAYLOR49 (Boggs, Tony; Emmendorfer, J.).
- 2-7 Baylor 49 Reed, Marcel rush for 11 yards to the BAYLOR38, 1ST DOWN MBA (Fields, Antonio). R11
- 1-10 Baylor 38 Moore, J. rush for 3 yards to the BAYLOR35 (White, Quincy).
- 2-7 Baylor 35 Reed, Marcel pass complete to Richards, C. for 8 yards to the BAYLOR27, 1ST DOWN MBA (Hampton, Joshua).
- 1-10 Baylor 27 Reed, Marcel rush for 4 yards to the BAYLOR23, fumble forced by Boggs, Tony, fumble by Reed, Marcel recovered by BAYLOR Haynie, Evan at BAYLOR22.

7 plays, 54 yards, 3:51

BAYLOR SCHOOL drive start at 03:08.

- 1-10 Baylor 22 Muschamp, Whit pass complete to Restilli, D. for 7 yards to the BAYLOR29 (Jeansonne, H.).
- 2-3 Baylor 29 Hampton, Caleb rush for 1 yard to the BAYLOR30 (Soper, Grayson).
- Baylor 30 Hampton, Caleb rush for 3 yards to the BAYLOR33, 1ST DOWN BAYLOR (George, Eriq). R17 3-2 1-10 Baylor 33 Muschamp, Whit pass incomplete to Leblanc, Max, PENALTY MBA pass interference 15 yards to X18
- the BAYLOR48, 1ST DOWN BAYLOR, NO PLAY. 1-10 Baylor 48 Hampton, Caleb rush for 6 yards to the MBA46 (Dayani, Jordan; Soper, Grayson).
- MBA 46 2-4 Muschamp, Whit pass complete to Jefferson, A. for 46 yards to the MBAO, 1ST DOWN BAYLOR, P19 TOUCHDOWN, clock 00:58.

Keown, Cooper kick attempt good. 1-G MBA 03

Baylor School 31, Montgomery Bell Acad 28

Baylor 40 1-G PENALTY BAYLOR unsportsmanlike conduct (Jefferson, A.) 15 yards to the BAYLOR25.

5 plays, 78 yards, 2:17

Keown, Cooper kickoff 58 yards to the MBA17, Erickson, C. return 23 yards to the MBA40 (Rendessy, B.).

MONTGOMERY BELL ACAD drive start at 00:51.

Reed, Marcel pass complete to Burd, Ty for 2 yards to the MBA42 (Emmendorfer, J.).

END OF 3rd QUARTER: Baylor School 31, Montgomery Bell Acad 28

		Time		1st D	owns	6	Conve	rsions			
Quarter Summary	Score	Poss	R	Р	Χ	Т	3rd	4th	Rushing	Passing	Penalties
Baylor School	7	04:42	1	2	1	4	1-2	0-0	6-4	3-4-0-74	1-15
Montgomery Bell Ac	0	07:18	3	2	0	5	0-1	0-0	8-47	4-5-0-33	1-15



04:49 00:09 00:58

3rd

Quickie Statistics (3rd quarter) Baylor School vs Montgomery Bell Acad (Dec. 1, 2022 at Chattanooga, Tenn.)



21 - 28 24 - 28 31 - 28

	BAYLOR	MBA
Score	31	28
FIRST DOWNS	19	12
RUSHES-YARDS (NET)	21-171	18-121
PASSING YDS (NET)	252	196
Passes Att-Comp-Int	28-19-0	17-11-0
TOTAL OFFENSE PLAYS-YARDS	49-423	35-317
Fumble Returns-Yards	0-0	0-0
Punt Returns-Yards	0-0	1-1
Kickoff Returns-Yards	4-50	5-123
Interception Returns-Yards	0-0	0-0
Punts (Number-Avg)	3-36.0	2-36.0
Fumbles-Lost	0-0	1-1
Penalties-Yards	3-35	3-35
Possession Time	20:53	15:07
Third-Down Conversions	5 of 9	4 of 6
Fourth-Down Conversions	0 of 0	0 of 0

	reartif bewir centrersiens	0 01 0 0 01 0	
Baylor School Rushing Hampton, Caleb Jefferson, A. Muschamp, Whit	No. Gain Loss Net TD Lg Avg 15 107 11 96 1 32 6.4 1 48 0 48 1 48 48.0 5 27 0 27 0 10 5.4	Reed, Marcel 6 66 11 55 0 29 9. Durrett, Hutton 1 5 0 5 0 5 5.	<u>/g</u> .8 .2 .0
Passing Muschamp, Whit	C-A-I Yds TD Long Sack 19-28-0 252 2 46 0	Passing C-A-I Yds TD Long Sac Reed, Marcel 11-17-0 196 4 51	<u>:k</u> 1
Receiving Jefferson, A. Restilli, D. Leblanc, Max Vincent, Louis	No. Yards TD Long 9 89 1 46 5 71 0 21 3 53 0 24 1 38 1 38	Receiving No. Yards TD Long Richards, C. 4 79 1 51 Moore, J. 3 63 2 38 Burd, Ty 3 31 0 18 Durrett, Hutton 1 23 1 23	
Punting Keown, Cooper	No. Yds Avg Long In20 TB 3 108 36.0 37 0 0	Punting No. Yds Avg Long In20 Derryberry, W. 2 72 36.0 40 1	<u>TB</u>
Punt Returns	No. Yards TD Long	Punt Returns No. Yards TD Long Richards, C. 1 1 0 1	
Kick Returns Haynie, Evan Joyner, Grady	No. Yards TD Long 2 31 0 25 1 10 0 10	Kick ReturnsNo. YardsTDLongBurd, Ty264045Erickson, C.233023	
Tackles White, Domani Emmendorfer, J. Joyner, Grady Whaley, Nyziah	UA-A Total Sacks TFL 4-1 4.5 1.0 1.0 2-4 4.0 0.0 0.0 2-1 2.5 0.0 0.0 2-1 2.5 0.0 0.0	Tackles UA-A Total Sacks TFL Jeansonne, H. 5-2 6.0 0.0 0.0 Trainer, B. 3-3 4.5 0.0 2.0 Daniel, Payne 2-3 3.5 0.0 0.0 Soper, Grayson 2-2 3.0 0.0 0.0	
Otr Time 1st 10:25	Scoring Play MBA - Durrett, Hutton 23 yd pass from Reed, Marcel (H BAYLOR - Vincent, Louis 38 yd pass from Muschamp, MBA - Richards, C. 51 yd pass from Reed, Marcel (Hac MBA - Moore, J. 8 yd pass from Reed, N	Whit (Keown, Cooper kick), 7-80 3:16 7 - 7 kett, Liam kick), 1-51 0:19 7 - 14 Parcel (Hackett, Liam kick), 9-76 3:56 7 - 21	
11:04 06:49	BAYLOR - Jefferson, A. 48 yd run (Keow BAYLOR - Hampton, Caleb 32 yd run (K	eown, Cooper kick), 8-85 3:12 21 - 21	

MBA - Moore, J. 38 yd pass from Reed, Marcel (Hackett, Liam kick), 3-46 1:57 BAYLOR - Keown, Cooper 29 yd field goal, 13-77 4:41 BAYLOR - Jefferson, A. 46 yd pass from Muschamp, Whit (Keown, Cooper kick), 5-78 2:17



Play-by-Play Summary (4th quarter) Baylor School vs Montgomery Bell Acad (Dec. 1, 2022 at Chattanooga, Tenn.)



2.0 MDA 42 Chart of 4th guarden plant 12.00	
2-8 MBA 42 Start of 4th quarter, clock 12:00. 2-8 MBA 42 PENALTY MBA false start 5 yards to the MBA37.	
2-13 MBA 37 Reed, Marcel pass complete to Richards, C. for 8 yards to the MBA45 (Whaley, Nyziah).	
3-5 MBA 45 Reed, Marcel pass incomplete to Richards, C	
4-5 MBA 45 Derryberry, W. punt 35 yards to the BAYLOR20, fair catch by Rice, Tyler. <i>3 plays, 5 yards, 1:46</i>	
BAYLOR SCHOOL drive start at 11:05.	
1-10 Baylor 20 Hampton, Caleb rush for 6 yards to the BAYLOR26 (Trainer, B.).2-4 Baylor 26 Muschamp, Whit rush for 3 yards to the BAYLOR29 (Soper, Grayson).	
3-1 Baylor 29 Hampton, Caleb rush for 1 yard to the BAYLOR30, 1ST DOWN BAYLOR (Trainer, B.).	R20
1-10 Baylor 30 Hampton, Caleb rush for 2 yards to the BAYLOR32 (Trainer, B.).	0
2-8 Baylor 32 Muschamp, Whit pass incomplete to Vincent, Louis.	
3-8 Baylor 32 Muschamp, Whit rush for 15 yards to the BAYLOR47, 1ST DOWN BAYLOR.	R21
1-10 Baylor 47 Hampton, Caleb rush for 1 yard to the BAYLOR48 (Soper, Grayson).	
2-9 Baylor 48 Muschamp, Whit rush for 7 yards to the MBA45 (Soper, Grayson).	Daa
3-2 MBA 45 Hampton, Caleb rush for 45 yards to the MBAO, 1ST DOWN BAYLOR, TOUCHDOWN, clock 06:45. 1-G MBA 03 Keown, Cooper kick attempt good.	R22
Baylor School 38, Montgomery Bell Acad 28	
9 plays, 80 yards, 4:26	
Keown, Cooper kickoff 58 yards to the MBA2, Burd, Ty return 28 yards to the MBA30	
(Joyner, Grady).	
MONTGOMERY BELL ACAD drive start at 06:39.	D4.0
1-10 MBA 30 Reed, Marcel pass complete to Durrett, Hutton for 12 yards to the MBA42, 1ST DOWN MBA	P13
(Joyner, Grady; Emmendorfer, J.). 1-10 MBA 42 Reed, Marcel pass incomplete to Burd, Ty.	
2-10 MBA 42 Reed, Marcel rush for 1 yard to the MBA43.	
3-9 MBA 43 Reed, Marcel pass complete to Richards, C. for 15 yards to the BAYLOR42, 1ST DOWN MBA,	P14
out-of-bounds.	
1-10 Baylor 42 Burd, Ty rush for loss of 1 yard to the BAYLOR43 (Emmendorfer, J.).	5.4
2-11 Baylor 43 Reed, Marcel pass complete to Durrett, Hutton for 19 yards to the BAYLOR24, 1ST DOWN MBA	P15
(Haynie, Evan). 1-10 Baylor 24 Reed, Marcel rush for 11 yards to the BAYLOR13, 1ST DOWN MBA (Gravel, Noah; Emmendorfer,	R16
J.).	KIO
1-10 Baylor 13 Timeout Montgomery Bell Acad, clock 03:24.	
1-10 Baylor 13 Reed, Marcel pass complete to Ragsdale, Blake for 13 yards to the BAYLORO, 1ST DOWN MBA,	P17
TOUCHDOWN, clock 03:19.	
1-G Baylor 03 Hackett, Liam kick attempt failed (blocked) (blocked by Haynie, Evan).	
Baylor School 38, Montgomery Bell Acad 34	
8 plays, 70 yards, 3:22 Hackett, Liam kickoff 11 yards to the BAYLOR49, on-side kick, recovered by BAYLOR Postalli, Zone on BAYLOR49	
Restelli, Zane on BAYLOR49. BAYLOR SCHOOL drive start at 03:17.	
1-10 Baylor 49 Hampton, Caleb rush for 6 yards to the MBA45 (Daniel, Payne).	
2-4 MBA 45 Timeout Montgomery Bell Acad, clock 03:09.	
2-4 MBA 45 Hampton, Caleb rush for 1 yard to the MBA44 (Soper, Grayson).	
3-3 MBA 44 Timeout Montgomery Bell Acad, clock 03:02.	
3-3 MBA 44 Timeout Baylor School, clock 03:02.	Daa
3-3 MBA 44 Jefferson, A. rush for 4 yards to the MBA40, 1ST DOWN BAYLOR, out-of-bounds (Maddux, Caidan).	R23
1-10 MBA 40 Hampton, Caleb rush for 2 yards to the MBA38 (Jeansonne, H.; Soper, Grayson).	
2-8 MBA 38 Hampton, Caleb rush for 10 yards to the MBA28, 1ST DOWN BAYLOR (Young, Alan).	R24
1-10 MBA 28 TEAM rush for loss of 4 yards to the MBA32.	
2-14 MBA 32 TEAM rush for loss of 5 yards to the MBA37.	
End of game, clock 00:00.	
7 plays, 14 yards, 3:17 FINAL SCORE: Baylor School 38, Montgomery Bell Acad 34	
TITAL SCORE. Daylor School So, Mortgoriery Bell Acad S4	

		Time		1st D	owns	5	Conver	sions			
Quarter Summary	Score	Poss	R	Р	Χ	Т	3rd	4th	Rushing	Passing	Penalties
Baylor School	7	07:43	5	0	0	5	4-4	0-0	15-94	0-1-0-0	0-0
Montgomery Bell Ac	6	04:17	1	4	0	5	1-2	0-0	3-11	5-7-0-67	1-5



Quickie Statistics (4th quarter) Baylor School vs Montgomery Bell Acad (Dec. 1, 2022 at Chattanooga, Tenn.)



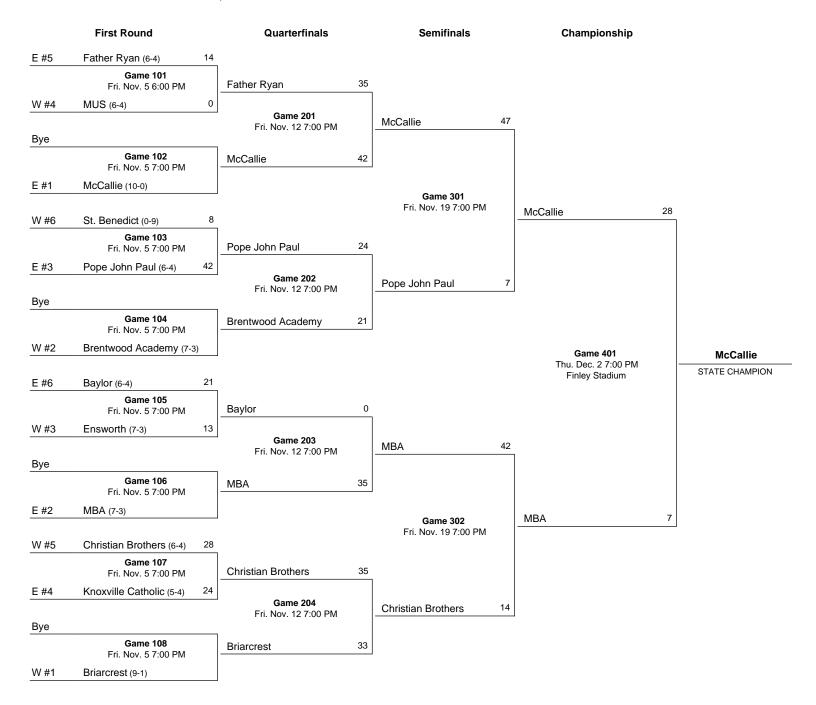
	BAYLOR	MBA
Score	38	34
FIRST DOWNS	24	17
RUSHES-YARDS (NET)	36-265	21-132
PASSING YDS (NET)	252	263
Passes Att-Comp-Int	29-19-0	24-16-0
TOTAL OFFENSE PLAYS-YARDS	65-517	45-395
Fumble Returns-Yards	0-0	0-0
Punt Returns-Yards	0-0	1-1
Kickoff Returns-Yards	4-50	6-151
Interception Returns-Yards	0-0	0-0
Punts (Number-Avg)	3-36.0	3-35.7
Fumbles-Lost	0-0	1-1
Penalties-Yards	3-35	4-40
Possession Time	28:36	19:24
Third-Down Conversions	9 of 13	5 of 8
Fourth-Down Conversions	0 of 0	0 of 0

	Foulth-Down Conversions	0 01 0 0 01 0	
Baylor School		Montgomery Bell Acad	
Rushing	No. Gain Loss Net TD Lg Avg	Rushing No. Gain Loss Net TD Lg Avg	
Hampton, Caleb	24 181 11 170 2 45 7.1	Reed, Marcel 8 78 11 67 0 29 8.4	
Muschamp, Whit	8 52 0 52 0 15 6.5	Moore, J. 9 61 0 61 0 31 6.8	
Jefferson, A.	2 52 0 52 1 48 26.0	Durrett, Hutton 1 5 0 5 0 5 5.0	
TEAM	2 0 9 -9 0 0 -4.5	Davis, Brooklen 1 1 0 1 0 1 1.0	
ILAW	2 0 7 -7 0 0 -4.5	Davis, Drookieri i i o i o i i.o	
Passing	C-A-I Yds TD Long Sack	Passing C-A-I Yds TD Long Sack	
Muschamp, Whit	19-29-0 252 2 46 0	Reed, Marcel 16-24-0 263 5 51 1	
Receiving	No. Yards TD Long	Receiving No. Yards TD Long	
Jefferson, A.	9 89 1 46	Richards, C. 6 102 1 51	
Restilli, D.	5 71 0 21	Moore, J. 3 63 2 38	
Leblanc, Max	3 53 0 24	Durrett, Hutton 3 54 1 23	
Vincent, Louis	1 38 1 38	Burd, Ty 3 31 0 18	
5	N	B	_
Punting	No. Yds Avg Long In20 TB	Punting No. Yds Avg Long In20 TE	
Keown, Cooper	3 108 36.0 37 0 0	Derryberry, W. 3 107 35.7 40 1 (0
Punt Returns	No. Yards TD Long	Punt Returns No. Yards TD Long	
Funt Returns	No. Tarus TD Long	Richards, C. 1 1 0 1	
		Michards, C. 1 1 0 1	
Kick Returns	No. Yards TD Long	Kick Returns No. Yards TD Long	
Haynie, Evan	2 31 0 25	Burd, Ty 3 92 0 45	
Whaley, Nyziah	1 9 0 9	Erickson, C. 2 33 0 23	
Tackles	UA-A Total Sacks TFL	Tackles UA-A Total Sacks TFL	
Emmendorfer, J.	3-6 6.0 0.0 1.0	Trainer, B. 6-3 7.5 0.0 2.0	
White, Domani	4-1 4.5 1.0 1.0	Soper, Grayson 6-3 7.5 0.0 0.0	
Joyner, Grady	3-2 4.0 0.0 0.0	Jeansonne, H. 5-3 6.5 0.0 0.0	
Otr Time	Scoring Play	V-H	
1st 10:25	MBA - Durrett, Hutton 23 yd pass from Reed, Marcel (H		
07:18	BAYLOR - Vincent, Louis 38 yd pass from Muschamp,		
0/.50	MDA Dishards C F1 ud noos from Dood Marcel (Lles	kett Liem kiels) 1 E1 0.10	

Qtr	Time	Scoring Play	V-H
1st	10:25	MBA - Durrett, Hutton 23 yd pass from Reed, Marcel (Hackett, Liam kick), 5-55 0:32	0 - 7
	07:18	BAYLOR - Vincent, Louis 38 yd pass from Muschamp, Whit (Keown, Cooper kick), 7-80 3:16	7 - 7
	06:58	MBA - Richards, C. 51 yd pass from Reed, Marcel (Hackett, Liam kick), 1-51 0:19	7 - 14
2nd	11:53	MBA - Moore, J. 8 yd pass from Reed, Marcel (Hackett, Liam kick), 9-76 3:56	7 - 21
	11:04	BAYLOR - Jefferson, A. 48 yd run (Keown, Cooper kick), 2-55 0:51	14 - 21
	06:49	BAYLOR - Hampton, Caleb 32 yd run (Keown, Cooper kick), 8-85 3:12	21 - 21
	04:49	MBA - Moore, J. 38 yd pass from Reed, Marcel (Hackett, Liam kick), 3-46 1:57	21 - 28
	00:09	BAYLOR - Keown, Cooper 29 yd field goal, 13-77 4:41	24 - 28
3rd	00:58	BAYLOR - Jefferson, A. 46 yd pass from Muschamp, Whit (Keown, Cooper kick), 5-78 2:17	31 - 28
4th	06:45	BAYLOR - Hampton, Caleb 45 yd run (Keown, Cooper kick), 9-80 4:26	38 - 28
	03:19	MBA - Ragsdale, Blake 13 yd pass from Reed, Marcel (Hackett, Liam kick blockd), 8-70 3:22	38 - 34







Notes

All times are local time. The bottom of the bracket will host the First Round and Quarterfinal Round. The higher seeded team will host the Semifinal Round. If two schools are the same seed, in odd-numbered years the top team in each bracket shall be the host team.

Scoring Summary (Final) TSSAA Blue Cross Bowl MBA vs MCCALLIE (Dec 02, 2021 at Chattanooga, TN)

MBA (9-4) vs. MCCALLIE (13-0)

Date: Dec 02, 2021 • Site: Chattanooga, TN • Stadium: Finley Stadium

Attendance:

Score by Quarters	1	2	3	4	Total
MBA	0	7	0	0	7
MCCALLIE	7	7	7	7	28

Qtr Time	Scoring Play	V-H
1st 02:50	MCCALLIE - Gaillardetz, X. 46 yd pass from Riddle, William (Jacques, A. kick), 5-60 2:14	0 - 7
2nd 11:55	MCCALLIE - Paul, Kenzy 30 yd pass from Riddle, William (Jacques, A. kick), 3-40 1:04	0 - 14
06:15	MBA - Hayles, Rhett 10 yd run (Jacobs, Wren kick), 2-19 0:43	7 - 14
3rd 04:56	MCCALLIE - Scott, Damian 12 yd run (Jacques, A. kick), 10-58 5:47	7 - 21
4th 07:04	MCCALLIE - Price, Tario 4 yd run (Jacques, A. kick), 5-83 2:46	7 - 28

Kickoff time: 7:07 pm • End of Game: 9:34 • Total elapsed time: 2:27

Officials: Referee: Robert McConkey; Umpire: Josh Lester; Linesman: Joshua Sharp;

Line judge: J.T. Coleman; Back judge: Dave Wallace; Field judge: Jerry Cowan;

Side judge: Jared Mynatt; Center judge: B. McConkey ECO;

Temperature: 66 • Wind: WSW 2 • Weather: Clear Most valuable player, William Riddle, McCallie School

Team Statistics (Final) TSSAA Blue Cross Bowl MBA vs MCCALLIE (Dec 02, 2021 at Chattanooga, TN)

FIRST DOWNS 11 19 Rushing 4 10 Passing 6 7 Penalty 1 2
Passing 6 7
Penalty 1 2
1 Charty
NET YARDS RUSHING 82 187
Rushing Attempts 21 37
Average Per Rush 3.9 5.1
Rushing Touchdowns 1 2
Yards Gained Rushing 113 220
Yards Lost Rushing 31 33
NET YARDS PASSING 133 172
Completions-Attempts-Int 12-23-1 10-15-0
Average Per Attempt 5.8 11.5
Average Per Completion 11.1 17.2
Passing Touchdowns 0 2
TOTAL OFFENSE YARDS 215 359
Total offense plays 44 52
Average Gain Per Play 4.9 6.9
Fumbles: Number-Lost 1-0 2-1
Penalties: Number-Yards 8-68 4-35
PUNTS-YARDS 3-113 1-30
Average Yards Per Punt 37.7 30.0
Net Yards Per Punt 37.7 30.0
Inside 20 0 0
50+ Yards 0 0
Touchbacks 0 0
Fair catch 2 0
KICKOFFS-YARDS 2-112 5-293
Average Yards Per Kickoff 56.0 58.6 Net Yards Per Kickoff 32.0 43.4
Touchbacks 0 3 Fair Catch Yards 0 0
Punt returns: Number-Yards-TD 0-0-0 0-0-0
Average Per Return 0.0 0.0
Kickoff returns: Number-Yds-TD 1-16-0 2-48-0
Average Per Return 16.0 24.0
Interceptions: Number-Yds-TD 0-0-0 1-5-0
Fumble Returns: Number-Yds-TD 0-0-0 0-0-0
Miscellaneous Yards 0 0
Possession Time 20:34 27:26
1st Quarter 3:19 8:41
2nd Quarter 6:58 5:02
3rd Quarter 4:29 7:31
4th Quarter 5:48 6:12
Third-Down Conversions 1 of 7 3 of 10
Fourth-Down Conversions 0 of 3 2 of 2
Red-Zone Scores-Chances 1-1 2-4
Touchdowns 1-1 2-4
Field goals 0-1 0-4
Sacks By: Number-Yards 2-10 1-13
PAT Kicks 1-1 4-4
Field Goals 0-0 0-2
Points off turnovers 7 7

Individual Statistics (Final) TSSAA Blue Cross Bowl MBA vs MCCALLIE (Dec 02, 2021 at Chattanooga, TN)

N 4 D A	MCCALLI E
MBA	Ι//((ΔΙΙΙΕ

Rushing	No. Gain Loss Net TD Lg Avg	Rushing	No. Gain Loss Net TD Lg Avg
Reed, Marcel	9 78 22 56 0 23 6.2	Price, Tario	12 114 0 114 1 62 9.5
Hayles, Rhett	10 26 8 18 1 10 1.8	Scott, Damian	13 54 3 51 1 12 3.9
Richards, C.	1 9 0 9 0 9 9.0	Hammond, Weston	2 12 0 12 0 8 6.0
Moore, J.	1 0 1 -1 0 0 -1.0	Gaillardetz, X.	1 11 0 11 0 11 11.0
Totals	21 113 31 82 1 23 3.9	Paul, Kenzy	1 11 0 11 0 11 11.0
		Riddle, William	6 18 18 0 0 12 0.0
		TEAM	2 0 12 -12 0 0 -6.0
		Totals	37 220 33 187 2 62 5.1
Passing	C-A-I Yds TD Long Sack	Passing	C-A-I Yds TD Long Sack
Reed, Marcel	12-23-1 133 0 20 1	Riddle, William	10-15-0 172 2 46 2
Totals	12-23-1 133 0 20 1	Totals	10-15-0 172 2 46 2
Receiving	No. Yards TD Long	Receiving	No. Yards TD Long
Richards, C.	4 50 0 14	Gaillardetz, X.	5 117 1 46
Zoller, Keen	3 11 0 6	Paul, Kenzy	2 37 1 30
Burd, Ty	2 38 0 20	Gentle, Carson	1 10 0 10
Durrett, Hutton	1 15 0 15	Bellerose, E.	1 5 0 5
Hayles, Rhett	1 11 0 11	Delinois, A.	1 3 0 3
Ragsdale, Blake	1 8 0 8	Totals	10 172 2 46
Totals	12 133 0 20		
Punting	No. Yds Avg Long In20 TB	Punting	No. Yds Avg Long In20 TB
Punting Schmadtke, Ryan	3 113 37.7 39 0 0	Punting Jacques, A.	1 30 30.0 30 0 0
	No. Yds Avg Long In20 TB 3 113 37.7 39 0 0 3 113 37.7 39 0 0		
Schmadtke, Ryan	3 113 37.7 39 0 0	Jacques, A.	1 30 30.0 30 0 0
Schmadtke, Ryan	3 113 37.7 39 0 0 3 113 37.7 39 0 0	Jacques, A.	1 30 30.0 30 0 0 1 30 30.0 30 0 0 Punt Kickoff Intercept
Schmadtke, Ryan Totals	3 113 37.7 39 0 0 3 113 37.7 39 0 0 Punt Kickoff Intercept	Jacques, A. Totals	1 30 30.0 30 0 0 1 30 30.0 30 0 0 Punt Kickoff Intercept
Schmadtke, Ryan Totals Returns	3 113 37.7 39 0 0 3 113 37.7 39 0 0 Punt Kickoff Intercept No Yds Lg No Yds Lg No Yds Lg	Jacques, A. Totals Returns Paul, Kenzy	1 30 30.0 30 0 0 1 30 30.0 30 0 0 Punt Kickoff Intercept No Yds Lg No Yds Lg
Schmadtke, Ryan Totals Returns Hayles, Rhett	3 113 37.7 39 0 0 3 113 37.7 39 0 0 Punt Kickoff Intercept No Yds Lg No Yds Lg No Yds Lg 0 0 0 1 16 0 0 0	Jacques, A. Totals Returns	1 30 30.0 30 0 0 1 30 30.0 30 0 0 Punt Kickoff Intercept No Yds Lg No Yds Lg No Yds Lg 0 0 0 1 18 18 1 5 5
Schmadtke, Ryan Totals Returns Hayles, Rhett Totals	3 113 37.7 39 0 0 3 113 37.7 39 0 0 Punt Kickoff Intercept No Yds Lg No Yds Lg No Yds Lg 0 0 0 1 16 0 0 0 0 0 0 1 16 16 0 0 0	Jacques, A. Totals Returns Paul, Kenzy Gaillardetz, X. Totals	1 30 30.0 30 0 0 1 30 30.0 30 0 0 Punt Kickoff Intercept No Yds Lg No Yds Lg No Yds Lg 0 0 0 1 18 1 5 5 0 0 0 1 30 30 0 0 0
Schmadtke, Ryan Totals Returns Hayles, Rhett	3 113 37.7 39 0 0 3 113 37.7 39 0 0 Punt Kickoff Intercept No Yds Lg No Yds Lg No Yds Lg 0 0 0 1 16 0 0 0 0 0 0 1 16 16 0 0 0	Jacques, A. Totals Returns Paul, Kenzy Gaillardetz, X. Totals Field goals	1 30 30.0 30 0 0 1 30 30.0 30 0 0 Punt Kickoff Intercept No Yds Lg No Yds Lg 0 0 0 1 18 18 1 5 5 0 0 0 1 30 30 0 0 0 0 0 0 2 48 30 1 5 5 Qtr Time Dist Result
Schmadtke, Ryan Totals Returns Hayles, Rhett Totals	3 113 37.7 39 0 0 3 113 37.7 39 0 0 Punt Kickoff Intercept No Yds Lg No Yds Lg No Yds Lg 0 0 0 1 16 0 0 0 0 0 0 1 16 16 0 0 0	Jacques, A. Totals Returns Paul, Kenzy Gaillardetz, X. Totals	1 30 30.0 30 0 0 1 30 30.0 30 0 0 Punt Kickoff Intercept No Yds Lg No Yds Lg 0 0 0 1 18 1 5 5 0 0 0 1 30 30 0 0 0 0 0 0 2 48 30 1 5 5 Otr Time Dist Result
Schmadtke, Ryan Totals Returns Hayles, Rhett Totals	3 113 37.7 39 0 0 3 113 37.7 39 0 0 Punt Kickoff Intercept No Yds Lg No Yds Lg No Yds Lg 0 0 0 1 16 0 0 0 0 0 0 1 16 16 0 0 0 0 0 0 1 16 16 0 0 0 0 0 0 1 16 16 0 0 0 0 0 0 1 16 16 0 0 0	Jacques, A. Totals Returns Paul, Kenzy Gaillardetz, X. Totals Field goals Boer, Matthew	1 30 30.0 30 0 0 1 30 30.0 30 0 0 Punt Kickoff Intercept No Yds Lg No Yds Lg 0 0 0 1 18 1 5 5 0 0 0 1 30 30 0 0 0 0 0 0 2 48 30 1 5 5 Otr Time Dist Result 1st O6:32 54 yards Missed
Schmadtke, Ryan Totals Returns Hayles, Rhett Totals Field goals	3 113 37.7 39 0 0 3 113 37.7 39 0 0 Punt Kickoff Intercept No Yds Lg No Yds Lg No Yds Lg 0 0 0 1 16 0 0 0 0 0 0 1 16 16 0 0 0 0 0 0 1 16 16 0 0 0 Other Time Dist Result	Jacques, A. Totals Returns Paul, Kenzy Gaillardetz, X. Totals Field goals Boer, Matthew Jacques, A.	1 30 30.0 30 0 0 1 30 30.0 30 0 0 Punt Kickoff Intercept No Yds Lg No Yds Lg 0 0 0 1 18 1 5 5 0 0 0 1 30 30 0 0 0 0 0 0 2 48 30 1 5 5 Otr Time Dist Result 1st 06:32 54 yards Missed 2nd 01:22 30 yards Missed
Schmadtke, Ryan Totals Returns Hayles, Rhett Totals Field goals Kickoffs Schmadtke, Ryan All-purpose	3 113 37.7 39 0 0 3 113 37.7 39 0 0 Punt Kickoff Intercept No Yds Lg No Yds Lg No Yds Lg 0 0 0 1 16 0 0 0 0 0 0 1 16 16 0 0 0 0 0 0 1 16 16 0 0 0 0 0 0 1 16 16 0 0 0 0 0 0 1 16 16 0 0 0	Returns Paul, Kenzy Gaillardetz, X. Totals Field goals Boer, Matthew Jacques, A. Kickoffs Jacques, A. All-purpose	1 30 30.0 30 0 0 1 30 30.0 30 0 0 Punt Kickoff Intercept No Yds Lg No Yds Lg No Yds Lg No Yds Lg No Yards Dist Result 1st O6:32 54 yards Missed No. Yards Avg TB OB
Schmadtke, Ryan Totals Returns Hayles, Rhett Totals Field goals Kickoffs Schmadtke, Ryan	3 113 37.7 39 0 0 3 113 37.7 39 0 0 Punt Kickoff Intercept No Yds Lg No Yds Lg 0 0 0 1 16 0 0 0 Otr Time Dist Result No. Yards Avg TB OB 2 112 56.0 0 0	Returns Paul, Kenzy Gaillardetz, X. Totals Field goals Boer, Matthew Jacques, A. Kickoffs Jacques, A.	1 30 30.0 30 0 0 1 30 30.0 30 0 0 Punt Kickoff Intercept No Yds Lg No Yds Lg No Yds Lg 0 0 0 1 18 1 5 5 0 0 0 1 30 30 0 0 0 0 0 0 1 30 30 0 0 0 0 0 0 2 48 30 1 5 5 Otr Time Dist Result 1st 06:32 54 yards Missed 2nd 01:22 30 yards Missed No. Yards Avg TB OB 5 293 58.6 3 1
Schmadtke, Ryan Totals Returns Hayles, Rhett Totals Field goals Kickoffs Schmadtke, Ryan All-purpose	3 113 37.7 39 0 0 3 113 37.7 39 0 0 Punt Kickoff Intercept No Yds Lg No Yds Lg 0 0 1 16 16 0 0 0 Otr Time Dist Result No. Yards Avg TB OB 2 112 56.0 0 0 Run Rcv KR PR IR Total	Returns Paul, Kenzy Gaillardetz, X. Totals Field goals Boer, Matthew Jacques, A. Kickoffs Jacques, A. All-purpose	1 30 30.0 30 0 0 1 30 30.0 30 0 0 Punt Kickoff Intercept No Yds Lg No Yds Lg No Yds Lg No Yds Lg No Yards Dist Result 1st O6:32 54 yards Missed 2nd O1:22 30 yards Missed No. Yards Avg TB OB 5 293 58.6 3 1 Run Rcv KR PR IR Total
Returns Hayles, Rhett Totals Field goals Kickoffs Schmadtke, Ryan All-purpose Richards, C.	3 113 37.7 39 0 0 3 113 37.7 39 0 0 Punt Kickoff Intercept No Yds Lg No Yds Lg No Yds Lg 0 0 0 1 16 0 0 0 0 0 0 1 16 16 0 0 0 Qtr Time Dist Result No. Yards Avg TB OB 2 112 56.0 0 0 0 Run Rcv KR PR IR Total 9 50 0 0 0 59	Returns Paul, Kenzy Gaillardetz, X. Totals Field goals Boer, Matthew Jacques, A. Kickoffs Jacques, A. All-purpose Gaillardetz, X.	1 30 30.0 30 0 0 1 30 30.0 30 0 0 Punt Kickoff Intercept No Yds Lg No Yds Lg No Yds Lg 0 0 0 1 18 1 5 5 0 0 0 1 30 30 0 0 0 0 0 0 1 30 30 0 0 0 0 0 0 1 30 30 1 5 5 Otr Time Dist Result 1st 06:32 54 yards Missed 2nd 01:22 30 yards Missed No. Yards Avg TB OB 5 293 58.6 3 1 Run Rev KR PR IR Total 11 117 30 0 0 158
Returns Hayles, Rhett Totals Field goals Kickoffs Schmadtke, Ryan All-purpose Richards, C. Reed, Marcel	3 113 37.7 39 0 0 3 113 37.7 39 0 0 Punt Kickoff Intercept No Yds Lg No Yds Lg No Yds Lg 0 0 0 1 16 0 0 0 0 0 0 1 16 16 0 0 0 Qtr Time Dist Result Result No. Yards Avg TB OB 2 112 56.0 0 0 0 Run Rev KR PR IR Total 9 50 0 0 0 56	Returns Paul, Kenzy Gaillardetz, X. Totals Field goals Boer, Matthew Jacques, A. Kickoffs Jacques, A. All-purpose Gaillardetz, X. Price, Tario	1 30 30.0 30 0 0 1 30 30.0 30 0 0 Punt Kickoff Intercept No Yds Lg No Yds Lg No Yds Lg 0 0 0 1 18 1 5 5 0 0 0 1 30 30 0 0 0 0 0 0 0 1 30 30 0 0 0 0 0 0 1 30 30 0 0 0 0 0 0 1 30 30 1 5 5 Otr Time Dist Result Result Nssed Nssed

FUMBLES: MBA-Hayles, Rhett 1-0. MCCALLIE-TEAM 1-0; Riddle, William 1-1.

Defensive Statistics (Final) TSSAA Blue Cross Bowl MBA vs MCCALLIE (Dec 02, 2021 at Chattanooga, TN)

# MBA	Solo	Ast	Total	Sacks-Yds	TFL-Yds	FF	FR-Yds	Int-Yds	BrUp	Blks	QBH
32 Soper, Grayson	4	5	6.5	-	0.5-1	-	1-0	-	-	-	-
2 Daniel, Payne	4	3	5.5	-	-	-	-	-	-	-	-
14 Schmadtke, Ryan	3	5	5.5	-	-	-		-	-	-	-
52 Fisher, Gabe	4	2	5.0	1.0-7	1.0-7	-	-	-	-	-	1
36 Trainer, B.	4	1	4.5	-	-	-	-	-	1	-	-
11 Patikas, Takis	3	0	3.0	-	-	-	-	-	-	-	-
34 Jackson, H.	2	2	3.0	1.0-3	1.5-5	-	-	-	-	-	-
24 Roddey, W.	1	3	2.5	-	-	-	-	-	-	-	-
42 Beavers, Bix	1	2	2.0	-	-	-	-	-	-	-	-
10 George, Eriq	0	3	1.5	-	-	-	-	-	-	-	-
84 Ragsdale, Blake	1	0	1.0	-	-	-	-	-	-	-	-
26 Moore, J.	1	0	1.0	-	-	-	-	-	-	-	-
77 Morgan, Grayson	0	2	1.0	-	-	-	-	-	-	-	-
Totals	28	28	42.0	2.0-10	3.0-13	0	1-0	0-0	1	0	1
# MCCALLIE	Solo	Ast	Total	Sacks-Yds	TFL-Yds	FF	FR-Yds	Int-Yds	BrUp	Blks	QBH
3 Delinois, A.	5	2	6.0	-	=	-	-	-	1	-	1
97 Pilon, Thomas	3	1	3.5	-	2.0-2	1	-	-	-	-	1
99 Gentle, Carson	2	2	3.0	1.0-13	1.0-13	-		-	-	-	-
51 Howard, James	2	2	3.0	-	2.0-9	-	-	-	-	-	-
7 Carter, Oliver	2	1	2.5	-	1.0-3	-	-	-	-	-	-
1 Paul, Kenzy	2	1	2.5	-	-	-	-	1-5	-	-	-
11 Barnes, M.	2	1	2.5	-	-	-	-	-	-	-	-
8 Plunkett, M.	2	0	2.0	-	1.0-4	-	-	-	-	-	-
27 McAdams, J.	0	4	2.0	-	-	-	-	-	-	-	-
17 Crowder, Aaron	1	1	1.5	-	1.0-1	-	-	-	-	-	-
23 Morton, Alex	1	0	1.0	-	-	-	-	-	-	-	-
42 Copeland, Jake	0	1	0.5	-		-		-			_
Totals	22	16	30.0	1.0-13	8.0-32	1	0-0	1-5	1	0	2

Drive Chart (By Team) (Final) TSSAA Blue Cross Bowl MBA vs MCCALLIE (Dec 02, 2021 at Chattanooga, TN)

			Drive S	tarted		Driv	e Ended	Consumed		
Team	Qtr	Spot	Time	Obtained	Spot	Time	How lost	PI - Yds	TOP	
MBA	1st	B20	06:32	Missed FG	B22	05:04	Punt	3 - 2	1:28	
MBA		B20	02:50	Kickoff	B29	00:59	Interception	5 - 9	1:51	
MBA	2nd	B20	11:55	Kickoff	C27	07:02	Downs	9 - 53	4:53	
MBA		C19	06:58	Fumble	C00	06:15	*TOUCHDOWN	2 - 19	0:43.	
MBA		B20	01:22	Missed FG	B21	00:00	End of half	2 - 1	1:22	
MBA	3rd	B20	12:00	Kickoff	B22	10:43	Punt	3 - 2	1:17	
MBA		B17	04:49	Kickoff	B18	02:34	Punt	4 - 1	2:15	
MBA		B31	00:50	Punt	C17	09:50	Downs	8 - 52	3:00	
MBA	4th	B35	07:04	Kickoff	C19	03:26	Downs	8 - 46	3:38	

	1st	2nd	3rd	4th	1st	2nd	
MBA	Qtr	Qtr	Qtr	Qtr	Half	Half	Total
Time of possession	03:19	06:58	04:29	05:48	10:17	10:17	20:34
3rd down conversions	0-1	1-2	0-2	0-2	1-3	0-4	1-7
Average field position	B20	B40	B22	B35	B32	B25	B29
4th down conversions	0-0	0-1	0-0	0-2	0-1	0-2	0-3

	Drive Started					Drive	e Ended	Consumed		
Team	Qtr	Spot	Time	Obtained	Spot	Time	How lost	PI - Yds	TOP	
MCCALLI	1st	C14	12:00	Kickoff	B13	06:32	Missed FG	12 - 73	5:28 .	
MCCALLI		C40	05:04	Punt	B00	02:50	*TOUCHDOWN	5 - 60	2:14	
MCCALLI		B40	00:59	Interception	B00	11:55	*TOUCHDOWN	3 - 40	1:04	
MCCALLI	2nd	C27	07:02	Downs	C19	06:58	Fumble	1 - (8)	0:04	
MCCALLI		C32	06:08	Kickoff	B13	01:22	Missed FG	9 - 55	4:46 .	
MCCALLI	3rd	C42	10:43	Punt	B00	04:56	*TOUCHDOWN	10 - 58	5:47.	
MCCALLI		C43	02:34	Punt	C39	00:50	Punt	3 - (4)	1:44	
MCCALLI	4th	C17	09:50	Downs	B00	07:04	*TOUCHDOWN	5 - 83	2:46.	
MCCALLI		C19	03:26	Downs	C34	00:00	End of half	6 - 15	3:26	

	1st	2nd	3rd	4th	1st	2nd		
MCCALLI E	Qtr	Qtr	Qtr	Qtr	Half	Half	Total	
Time of possession	08:41	05:02	07:31	06:12	13:43	13:43	27:26	
3rd down conversions	1-3	1-2	0-3	1-2	2-5	1-5	3-10	
Average field position	C38	C29	C42	C18	C34	C30	C32	
4th down conversions	1-1	0-0	1-1	0-0	1-1	1-1	2-2	

Drive Chart (By Quarter) (Final) TSSAA Blue Cross Bowl MBA vs MCCALLIE (Dec 02, 2021 at Chattanooga, TN)

		_	Drive S	tarted	_	Drive	e Ended	Consum	ned
Team	Qtr	Spot	Time	Obtained	Spot	Time	How lost	PI - Yds	TOP
MCCALLI	1st	C14	12:00	Kickoff	B13	06:32	Missed FG	12 - 73	5:28 .
MBA		B20	06:32	Missed FG	B22	05:04	Punt	3 - 2	1:28
MCCALLI		C40	05:04	Punt	B00	02:50	*TOUCHDOWN	5 - 60	2:14
MBA		B20	02:50	Kickoff	B29	00:59	Interception	5 - 9	1:51
MCCALLI		B40	00:59	Interception	B00	11:55	*TOUCHDOWN	3 - 40	1:04
MBA	2nd	B20	11:55	Kickoff	C27	07:02	Downs	9 - 53	4:53
MCCALLI		C27	07:02	Downs	C19	06:58	Fumble	1 - (8)	0:04
MBA		C19	06:58	Fumble	C00	06:15	*TOUCHDOWN	2 - 19	0:43.
MCCALLI		C32	06:08	Kickoff	B13	01:22	Missed FG	9 - 55	4:46 .
MBA		B20	01:22	Missed FG	B21	00:00	End of half	2 - 1	1:22
MBA	3rd	B20	12:00	Kickoff	B22	10:43	Punt	3 - 2	1:17
MCCALLI		C42	10:43	Punt	B00	04:56	*TOUCHDOWN	10 - 58	5:47.
MBA		B17	04:49	Kickoff	B18	02:34	Punt	4 - 1	2:15
MCCALLI		C43	02:34	Punt	C39	00:50	Punt	3 - (4)	1:44
MBA		B31	00:50	Punt	C17	09:50	Downs	8 - 52	3:00
MCCALLI	4th	C17	09:50	Downs	B00	07:04	*TOUCHDOWN	5 - 83	2:46 .
MBA		B35	07:04	Kickoff	C19	03:26	Downs	8 - 46	3:38
MCCALLI		C19	03:26	Downs	C34	00:00	End of half	6 - 15	3:26

Play-by-Play Summary (1st quarter) MBA vs MCCALLIE (Dec 02, 2021 at Chattanooga, TN)

Cantaina, MaCallia 7	7	
	7, 27, 14, 17; MBA 12, 14, 24, 77 d receives; MBA to defend east goal	
1-10 MBA 40	MBA ball on MBA40.	
	Schmadtke, Ryan kickoff 54 yards to the MCCALLIE6, Paul, Kenzy return 18 yards to the	
	MCCALLIE24 (Moore, J.), PENALTY MCCALLIE holding (Hammond, Weston) 10 yards to the	
	MCCALLIE14, 1st and 10, MCCALLIE ball on MCCALLIE14.	
1-10 Mccallie	· · · · · · · · · · · · · · · · · · ·	
2-4 Mccallie	, , ,	V1
3-3 Mccallie 1-10 Mccallie	y	X1 R2
1-10 Mccallie		R3
1-10 MBA 40	Riddle, William pass complete to Gaillardetz, X. for 17 yards to the MBA23, 1ST DOWN	P4
	MCCALLIE, out-of-bounds (Patikas, Takis).	
1-10 MBA 23	Price, Tario rush for 4 yards to the MBA19 (Daniel, Payne; Roddey, W.).	
2-6 MBA 19	Price, Tario rush for 2 yards to the MBA17 (Soper, Grayson).	D.E.
3-4 MBA 17	Hammond, Weston rush for 8 yards to the MBA9, 1ST DOWN MCCALLIE (Daniel, Payne; Soper,	R5
1-G MBA 09	Grayson). Scott, Damian rush for 1 yard to the MBA8 (Beavers, Bix;Soper, Grayson).	
2-G MBA 08	Riddle, William pass incomplete to Crowder, Aaron.	
3-G MBA 08	Riddle, William pass incomplete to Breedlove, A	
4-G MBA 08	PENALTY MCCALLIE false start (Thompson, Tre) 5 yards to the MBA13.	
4-G MBA 13	Boer, Matthew field goal attempt from 54 MISSED - wide left, spot at MBA20, clock 06:32.	
NADA III III	12 plays, 73 yards, 5:28	
MBA drive start at (1-10 MBA 20	Reed, Marcel pass incomplete to Hayles, Rhett, QB hurry by Delinois, A., QB hurry by	
1-10 MBA 20	Pilon, Thomas.	
2-10 MBA 20	Hayles, Rhett rush for loss of 1 yard to the MBA19 (Crowder, Aaron).	
3-11 MBA 19	Reed, Marcel pass complete to Zoller, Keen for 3 yards to the MBA22, out-of-bounds.	
4-8 MBA 22	Schmadtke, Ryan punt 38 yards to the MCCALLIE40, downed.	
MCCALLE deixe ete	3 plays, 2 yards, 1:28	
MCCALLIE drive sta 1-10 Mccallie		
1-10 Mccame	Payne).	
2-5 Mccallie		
3-5 Mccallie		
4-2 Mccallie		R6
1-10 MBA 46	Riddle, William pass complete to Gaillardetz, X. for 46 yards to the MBA0, 1ST DOWN MCCALLIE, TOUCHDOWN, clock 02:50.	P7
1-G MBA 03	MCCALLIE ball on MBA3.	
1-G MBA 03	Jacques, A. kick attempt good.	
	MCCALLIE 7, MBA 0	
	5 plays, 60 yards, 2:14	
MPA drive start at (Jacques, A. kickoff 60 yards to the MBAO, touchback.	
MBA drive start at (1-10 MBA 20	Reed, Marcel pass complete to Richards, C. for 13 yards to the MBA33, 1ST DOWN MBA,	P1
1 10 1115/120	out-of-bounds (Barnes, M.).	
1-10 MBA 33	Hayles, Rhett rush for 3 yards to the MBA36 (Gentle, Carson).	
2-7 MBA 36	Reed, Marcel rush for 11 yards to the MBA47, 1ST DOWN MBA (Delinois, A.).	R2
1-10 MBA 47	Reed, Marcel pass complete to Hayles, Rhett for loss of 3 yards to the MBA44 (McAdams,	
1-28 MBA 29	J.; Crowder, Aaron), PENALTY MBA holding (Hagerty, W.) 18 yards to the MBA29, NO PLAY.	
2-28 MBA 29	Reed, Marcel pass incomplete to Zoller, Keen (Delinois, A.). Reed, Marcel pass intercepted by Paul, Kenzy at the MBA45, Paul, Kenzy return 5 yards to	
2-20 IVIDA 27	the MBA40 (Ragsdale, Blake).	
	5 plays, 9 yards, 1:51	
MCCALLIE drive sta		
1-10 MBA 40	Timeout MCCALLIE, clock 00:59.	
1-10 MBA 40	Price, Tario rush for 3 yards to the MBA37 (Beavers, Bix).	DO
2-7 MBA 37	Riddle, William pass complete to Paul, Kenzy for 7 yards to the MBA30, 1ST DOWN MCCALLIE, out-of-bounds (Trainer, B.).	P8
	END OF 1st QUARTER: MCCALLIE 7, MBA 0	

		Time		1st D	owns	5	Conver	sions			
Quarter Summary	Score	Poss	R	Р	Χ	Т	3rd	4th	Rushing	Passing	Penalties
MBA	0	03:19	1	1	0	2	0-1	0-0	3-13	2-5-1-16	2-23
MCCALLIE	7	08:41	4	3	1	8	1-3	1-1	10-65	5-8-0-78	2-15

Quickie Statistics (1st quarter) MBA vs MCCALLIE (Dec 02, 2021 at Chattanooga, TN)

Score

FIRST DOWNS

RUSHES-YARDS (NET)

TOTAL OFFENSE PLAYS-YARDS

PASSING YDS (NET)

Passes Att-Comp-Int

Fumble Returns-Yards

Kickoff Returns-Yards

Punts (Number-Avg)

Fumbles-Lost

Interception Returns-Yards

Punt Returns-Yards

MBA MCCALLIE

7

8

78

0-0

1-5

0-0

1-18

0-0.0

10-65

8-5-0

18-143 0-0

0

2

3-13

5-2-1

8-29

0-0

0-0

0-0

0-0

0-0

1-38.0

16

Possession Time		Penalties-Yards	2-23	2-15	
Third-Down Conversions					
MBA Rushing No. Gain Loss Net TD Lg Avg Rushing No. Gain Loss Net TD Lg Avg Reed, Marcel 1 11 0 11 10 11 11 11		Third-Down Conversions			
Rushing		Fourth-Down Conversions	0 of 0	1 of 1	
Reed, Marcel	MBA		MCCALLIE		
Reed, Marcel	Rushing	No. Gain Loss Net TD Lg Avg	Rushing	No. Gain Loss Net TD Lg	Ava
Hammond, Weston 1 8 0 8 0 8 8 8 0 8 8			Price, Tario		
Passing C-A-I Yds TD Long Sack Reed, Marcel 2-5-1 16 0 13 0 0 Riddle, William 5-8-0 78 1 46 0 0 0 0 0 0 0 0 0	Hayles, Rhett	2 3 1 2 0 3 1.0	Riddle, William	1 12 0 12 0 12	12.0
Passing			Hammond, Weston		8.0
Reed, Marcel 2-5-1 16 0 13 0 Riddle, William 5-8-0 78 1 46 0 Receiving No. Yards TD Long Receiving No. Yards TD Long Richards, C. 1 13 0 13 Gaillardetz, X. 2 63 1 46 Zoller, Keen 1 3 0 3 Paul, Kenzy 1 7 0 7 Bellerose, E. 1 5 0 5 Delinois, A. 1 3 0 3 Punting No. Yds Avg Long In20 TB Punting No. Yds Avg Long In20 TB Schmadtke, Ryan 1 38 38.0 38 0 0 Punt Returns No. Yards TD Long Kick Returns No. Yards TD Long Kick Returns No. Yards TD Long Kick Returns No. Yards TD Long Tackles			Scott, Damian	1 1 0 1 0 1	1.0
Reed, Marcel 2-5-1 16 0 13 0 Riddle, William 5-8-0 78 1 46 0 Receiving No. Yards TD Long Receiving No. Yards TD Long Richards, C. 1 13 0 13 Gaillardetz, X. 2 63 1 46 Zoller, Keen 1 3 0 3 Paul, Kenzy 1 7 0 7 Bellerose, E. 1 5 0 5 Delinois, A. 1 3 0 3 Punting No. Yds Avg Long In20 TB Punting No. Yds Avg Long In20 TB Schmadtke, Ryan 1 38 38.0 38 0 0 Punt Returns No. Yards TD Long Kick Returns No. Yards TD Long Kick Returns No. Yards TD Long Kick Returns No. Yards TD Long Tackles	Dassina	C.A.I. Vdc. TD. Long. Sock	Dassing	CAL Vds TD Long 9	Sack
Receiving No. Yards TD Long Gaillardetz, X. 2 63 1 46				5 9 0 79 1 46	
Richards, C. 1 13 0 13 Gaillardetz, X. 2 63 1 46 Zoller, Keen 1 3 0 3 Paul, Kenzy 1 7 0 7 Bellerose, E. 1 5 0 5 Delinois, A. 1 3 0 3 Punting No. Yds Avg Long TB Punt Returns No. Yards TD Long Rick Returns No. Yards TD Long Trainer, B. 3-0 3.0 0.0 0.0 Delinois, A. 1-0 1.0 0.0 0.0<	Reed, Marcer	2-3-1 10 0 13 0	Madie, William	3-6-0 76 1 40	U
Richards, C. 1 13 0 13 Gaillardetz, X. 2 63 1 46 Zoller, Keen 1 3 0 3 Paul, Kenzy 1 7 0 7 Bellerose, E. 1 5 0 5 Delinois, A. 1 3 0 3 Punting No. Yds Avg Long TB Punt Returns No. Yards TD Long Rick Returns No. Yards TD Long Trainer, B. 3-0 3.0 0.0 0.0 Delinois, A. 1-0 1.0 0.0 0.0<	Receivina	No. Yards TD Long	Receivina	No. Yards TD Long	
Punting No. Yds Avg Long In20 TB Punting No. Yds Avg Long In20 TB Punting No. Yds Avg Long In20 TB Punting No. Yards TD Long Punt Returns No. Yards TD Long TD Long Punt Returns No. Yards TD Long Punt Returns No. Yards TD Long TD TD TD TD TD TD TD T					
Punting No. Yds Avg Long In20 TB Punting No. Yds Avg Long In20 TB Schmadtke, Ryan 1 38 38.0 38 0 0 Punting No. Yds Avg Long In20 TB Punt Returns No. Yards TD Long Punt Returns No. Yards TD Long Kick Returns No. Yards TD Long Kick Returns No. Yards TD Long Faul, Kenzy 1 18 0 18 Tackles UA-A Total Sacks TFL Trainer, B. 3-0 3.0 0.0 0.0 Delinois, A. 1-0 1.0 0.0 0.0 Soper, Grayson 2-2 3.0 0.0 0.0 Barnes, M. 1-0 1.0 0.0 0.0 Schmadtke, Ryan 2-0 2.0 0.0 0.0 Gentle, Carson 1-0 1.0 0.0 0.0	Zoller, Keen	1 3 0 3	Paul, Kenzy	1 7 0 7	
Punting No. Yds Avg Long In20 TB Punting No. Yds Avg Long In20 TB Punt Returns No. Yards TD Long Punt Returns No. Yards TD Long Kick Returns No. Yards TD Long Kick Returns No. Yards TD Long Kick Returns No. Yards TD Long No. Yards TD Long Kick Returns No. Yards TD Long No. Yards TD Long Tackles UA-A Total Sacks TFL Tackles UA-A Total Sacks TFL Trainer, B. 3-0 3.0 0.0 0.0 Delinois, A. 1-0 1.0 0.0 0.0 Soper, Grayson 2-2 3.0 0.0 0.0 Barnes, M. 1-0 1.0 0.0 0.0 Schmadtke, Ryan 2-0 2.0 0.0			Bellerose, E.		
Schmadtke, Ryan 1 38 38.0 38 0 0 Punt Returns No. Yards TD Long Punt Returns No. Yards TD Long Kick Returns No. Yards TD Long Faul, Kenzy 1 18 0 18 Tackles UA-A Total Sacks TFL Tackles UA-A Total Sacks TFL Trainer, B. 3-0 3.0 0.0 0.0 Delinois, A. 1-0 1.0 0.0 0.0 Soper, Grayson 2-2 3.0 0.0 0.0 Barnes, M. 1-0 1.0 0.0 0.0 Schmadtke, Ryan 2-0 2.0 0.0 0.0 Gentle, Carson 1-0 1.0 0.0 0.0 Daniel, Payne 1-2 2.0 0.0 0.0 Crowder, Aaron 1-0 1.0 0.0 1.0			Delinois, A.	1 3 0 3	
Schmadtke, Ryan 1 38 38.0 38 0 0 Punt Returns No. Yards TD Long Punt Returns No. Yards TD Long Kick Returns No. Yards TD Long Faul, Kenzy 1 18 0 18 Tackles UA-A Total Sacks TFL Tackles UA-A Total Sacks TFL Trainer, B. 3-0 3.0 0.0 0.0 Delinois, A. 1-0 1.0 0.0 0.0 Soper, Grayson 2-2 3.0 0.0 0.0 Barnes, M. 1-0 1.0 0.0 0.0 Schmadtke, Ryan 2-0 2.0 0.0 0.0 Gentle, Carson 1-0 1.0 0.0 0.0 Daniel, Payne 1-2 2.0 0.0 0.0 Crowder, Aaron 1-0 1.0 0.0 1.0	Dunting	No. Vds. Avg. Long. In20. TP	Dunting	No. Vds. Ava Long In20) TD
Punt Returns No. Yards TD Long Punt Returns No. Yards TD Long Kick Returns No. Yards TD Long Kick Returns No. Yards TD Long Paul, Kenzy 1 18 0 18 0 18 Tackles UA-A Total Sacks TFL Trainer, B. 3-0 3.0 0.0 0.0 0.0 Delinois, A. 1-0 1.0 0.0 0.0 Soper, Grayson 2-2 3.0 0.0 0.0 Schmadtke, Ryan 2-0 2.0 0.0 0.0 Gentle, Carson 1-0 1.0 0.0 0.0 0.0 Dentle, Carson 1-0 1.0 0.0 0.0 Daniel, Payne 1-2 2.0 0.0 0.0 0.0 Crowder, Aaron 1-0 1.0 0.0 1.0 0.0 1.0 0.0 0.0		1 38 38 0 38 0 0	Punting	NO. TOS AVY LONG THE	<u> </u>
Kick Returns No. Yards TD Long Redul, Kenzy No. Yards TD Long Paul, Kenzy 1 18 0 18 Tackles UA-A Total Sacks TFL Trainer, B. 3-0 3.0 0.0 0.0 Delinois, A. 1-0 1.0 0.0 0.0 0.0 Delinois, A. Soper, Grayson Schmadtke, Ryan 2-0 2.0 0.0 0.0 Schmadtke, Ryan 2-0 2.0 0.0 0.0 Daniel, Payne Outrown Time Scoring Play	John addice, Ryan	1 30 30.0 30 0 0			
Paul, Kenzy 1 18 0 18 Tackles UA-A Total Sacks TFL Tackles UA-A Total Sacks TFL Trainer, B. 3-0 3.0 0.0 0.0 Delinois, A. 1-0 1.0 0.0 0.0 Soper, Grayson 2-2 3.0 0.0 0.0 Barnes, M. 1-0 1.0 0.0 0.0 Schmadtke, Ryan 2-0 2.0 0.0 0.0 Gentle, Carson 1-0 1.0 0.0 0.0 Daniel, Payne 1-2 2.0 0.0 0.0 Crowder, Aaron 1-0 1.0 0.0 1.0	Punt Returns	No. Yards TD Long	Punt Returns	No. Yards TD Long	
Paul, Kenzy 1 18 0 18 Tackles UA-A Total Sacks TFL Tackles UA-A Total Sacks TFL Trainer, B. 3-0 3.0 0.0 0.0 Delinois, A. 1-0 1.0 0.0 0.0 Soper, Grayson 2-2 3.0 0.0 0.0 Barnes, M. 1-0 1.0 0.0 0.0 Schmadtke, Ryan 2-0 2.0 0.0 0.0 Gentle, Carson 1-0 1.0 0.0 0.0 Daniel, Payne 1-2 2.0 0.0 0.0 Crowder, Aaron 1-0 1.0 0.0 1.0					
Tackles UA-A Total Sacks TFL Tackles UA-A Total Sacks TFL Trainer, B. 3-0 3.0 0.0 0.0 Delinois, A. 1-0 1.0 0.0 0.0 Soper, Grayson 2-2 3.0 0.0 0.0 Barnes, M. 1-0 1.0 0.0 0.0 Schmadtke, Ryan 2-0 2.0 0.0 0.0 Gentle, Carson 1-0 1.0 0.0 0.0 Daniel, Payne 1-2 2.0 0.0 0.0 Crowder, Aaron 1-0 1.0 0.0 1.0	Kick Returns	No. Yards TD Long			
Trainer, B. 3-0 3.0 0.0 0.0 Delinois, A. 1-0 1.0 0.0 0.0 Soper, Grayson 2-2 3.0 0.0 0.0 Barnes, M. 1-0 1.0 0.0 0.0 Schmadtke, Ryan 2-0 2.0 0.0 0.0 Gentle, Carson 1-0 1.0 0.0 0.0 Daniel, Payne 1-2 2.0 0.0 0.0 Crowder, Aaron 1-0 1.0 0.0 1.0			Paul, Kenzy	1 18 0 18	
Trainer, B. 3-0 3.0 0.0 0.0 Delinois, A. 1-0 1.0 0.0 0.0 Soper, Grayson 2-2 3.0 0.0 0.0 Barnes, M. 1-0 1.0 0.0 0.0 Schmadtke, Ryan 2-0 2.0 0.0 0.0 Gentle, Carson 1-0 1.0 0.0 0.0 Daniel, Payne 1-2 2.0 0.0 0.0 Crowder, Aaron 1-0 1.0 0.0 1.0	Tackles	UA-A Total Sacks TFL	Tackles	UA-A Total Sacks TF	L
Schmadtke, Ryan 2-0 2.0 0.0 0.0 Gentle, Carson 1-0 1.0 0.0 0.0 Daniel, Payne 1-2 2.0 0.0 0.0 Crowder, Aaron 1-0 1.0 0.0 1.0 Qtr Time Scoring Play V-H					
Schmadtke, Ryan 2-0 2.0 0.0 0.0 Gentle, Carson 1-0 1.0 0.0 0.0 Daniel, Payne 1-2 2.0 0.0 0.0 Crowder, Aaron 1-0 1.0 0.0 1.0 Qtr Time Scoring Play V-H	Soper, Grayson	2-2 3.0 0.0 0.0	Barnes, M.	1-0 1.0 0.0 0.	0
Qtr Time Scoring Play V-H	Schmadtke, Ryan	2-0 2.0 0.0 0.0	Gentle, Carson		
OtrTimeScoring PlayV-H1st02:50MCCALLIE - Gaillardetz, X. 46 yd pass from Riddle, William (Jacques, A. kick), 5-60 2:140 - 7	Daniel, Payne	1-2 2.0 0.0 0.0	Crowder, Aaron	1-0 1.0 0.0 1.	0
1st O2: 50 MCCALLIE - Gaillardetz, X. 46 yd pass from Riddle, William (Jacques, A. kick), 5-60 2:14 O - 7	Otr Time	Scoring Play		V-	Н
		MCCALLIE - Gaillardetz, X. 46 yd pass from Riddle, Wi	lliam (Jacques, A. kick), 5-6		

Play-by-Play Summary (2nd quarter) MBA vs MCCALLIE (Dec 02, 2021 at Chattanooga, TN)

	MBA 30 MBA 30	Start of 2nd quarter, clock 12:00. Riddle, William pass complete to Paul, Kenzy for 30 yards to the MBAO, 1ST DOWN MCCALLIE, TOUCHDOWN, clock 11:55.	P9
1-G	MBA 03	Jacques, A. kick attempt good.	
		MCCALLIE 14, MBA 0	
		<i>3 plays, 40 yards, 1:04</i> Jacques, A. kickoff 60 yards to the MBAO, touchback.	
MBA drive	start at		
1-10 MB		Reed, Marcel rush for 5 yards to the MBA25 (Pilon, Thomas).	
2-5 MB		Hayles, Rhett rush for 2 yards to the MBA27 (McAdams, J.; Gentle, Carson).	
3-3 MB		Reed, Marcel rush for 23 yards to the 50 yardline, 1ST DOWN MBA (Delinois, A.).	R3
1-10 MB	BA 50	Hayles, Rhett rush for no gain to the 50 yardline (Pilon, Thomas; Crowder, Aaron).	
2-10 MB	BA 50	Reed, Marcel pass complete to Richards, C. for 14 yards to the MCCALLIE36, 1ST DOWN MBA (Delinois, A.).	P4
1-10 Mc		Reed, Marcel rush for loss of 4 yards to the MCCALLIE40 (Plunkett, M.).	
2-14 Mc		Reed, Marcel pass complete to Zoller, Keen for 2 yards to the MCCALLIE38 (Carter, Oliver).	
3-12 Mc		Reed, Marcel pass incomplete to Burd, Ty.	
4-12 Mc	callle 38	Reed, Marcel pass complete to Richards, C. for 11 yards to the MCCALLIE27.	
MCCALLIE	drive sta	<i>9 plays, 53 yards, 4:53</i> art at 07:02.	
	Mccallie		
1 10	Wiccamo	recovered by MBA Soper, Grayson at MCCALLIE19.	
		1 play, minus 8 yards, 0:04	
MBA drive	start at	, 3	
1-10 Mc	callie 19	Richards, C. rush for 9 yards to the MCCALLIE10 (Paul, Kenzy).	
2-1 Mc	callie 10	Hayles, Rhett rush for 10 yards to the MCCALLIEO, 1ST DOWN MBA, TOUCHDOWN, clock 06:15.	R5
1-G Mc	callie 03	Jacobs, Wren kick attempt good.	
		MCCALLIE 14, MBA 7	
		2 plays, 19 yards, 0:50 Schmadtke, Ryan kickoff 58 yards to the MCCALLIE2, Gaillardetz, X. return 30 yards to the	
MCCALLIE	drive sta	MCCALLIE32 (Schmadtke, Ryan). art at 06:08.	
		32 Scott, Damian rush for 5 yards to the MCCALLIE37 (Morgan, Grayson; Soper, Grayson).	
2-5	Mccallie		
3-2	Mccallie	40 Timeout MBA, clock 04:35.	
3-2	Mccallie		R10
	Mccallie	MCCALLIE, out-of-bounds.	P11
	MBA 28	Riddle, William pass complete to Gaillardetz, X. for 22 yards to the MBA6, 1ST DOWN MCCALLIE (Daniel, Payne; Schmadtke, Ryan), PENALTY MBA face mask 3 yards to the MBA3.	P12
1-G		1st and 3.	
1-G	MBA 03 MBA 03	Price, Tario rush for no gain to the MBA3 (Fisher, Gabe).	
2-G 3-G	MBA 03	Price, Tario rush for no gain to the MBA3 (Soper, Grayson). TEAM rush for loss of 4 yards to the MBA7, fumble by TEAM recovered by MCCALLIE Riddle, William at MBA13.	
Riddle reco	vered had		
4-G	MBA 13	Clock 01:26.	
4-G	MBA 13	Jacques, A. field goal attempt from 30 MISSED - wide right, spot at MBA20, clock 01:22. 9 plays, 55 yards, 4:46	
MBA drive	start at	, , ,	
1-10 MB		Reed, Marcel rush for loss of 5 yards to the MBA15 (Howard, James).	
2-15 MB	BA 15	Hayles, Rhett rush for 6 yards to the MBA21 (Gentle, Carson; McAdams, J.).	
		End of half, clock 00:00.	
		2 plays, 1 yard, 1:22	
		END OF 2nd QUARTER: MCCALLIE 14, MBA 7	
		Time 1st Downs Conversions	

		Time	1st Downs				Convers	sions			
Quarter Summary	Score	Poss	R	Р	X	Т	3rd	4th	Rushing	Passing	Penalties
MBA	7	07:05	2	1	0	3	1-2	0-1	9-46	3-4-0-27	1-3
MCCALLIE	7	04:55	1	3	0	4	1-2	0-0	6-(-10)	4-4-0-84	0-0

Quickie Statistics (Halftime) MBA vs MCCALLIE (Dec 02, 2021 at Chattanooga, TN)

Score

FIRST DOWNS

RUSHES-YARDS (NET)

TOTAL OFFENSE PLAYS-YARDS

PASSING YDS (NET)

Fumble Returns-Yards

Kickoff Returns-Yards

Punts (Number-Avg)

Fumbles-Lost

Interception Returns-Yards

Punt Returns-Yards

Passes Att-Comp-Int

MBA MCCALLIE

14

12

162

0-0

0-0

1-5

2-1

2-48

0-0.0

16-55

12-9-0

28-217

7

5

43

0-0

0-0

0-0

0-0

0-0

1-38.0

12-59

9-5-1

21-102

	Penalties-Yards	3-26	2-1 2-15
	Possession Time	10:24	13:36
	Third-Down Conversions	1 of 3	2 of 5
	Fourth-Down Conversions	0 of 1	1 of 1
MBA		MCCALLIE	
Rushing	No. Gain Loss Net TD Lg Avg	Rushing	No. Gain Loss Net TD Lg Avg
Reed, Marcel	5 39 9 30 0 23 6.0	Price, Tario	9 44 0 44 0 22 4.9
Hayles, Rhett	6 21 1 20 1 10 3.3	Hammond, Weston	1 8 0 8 0 8 8.0
Richards, C.	1 9 0 9 0 9 9.0	Riddle, William	3 15 8 7 0 12 2.3
		Scott, Damian	2 6 0 6 0 5 3.0
Passing	C-A-I Yds TD Long Sack	Passing	C-A-I Yds TD Long Sack
Reed, Marcel	5-9-1 43 0 14 0	Riddle, William	9-12-0 162 2 46 0
Receiving	No. Yards TD Long	Receiving	No. Yards TD Long
Richards, C.	3 38 0 14	Gaillardetz, X.	5 117 1 46
Zoller, Keen	2 5 0 3	Paul, Kenzy	2 37 1 30
		Bellerose, E.	1 5 0 5
		Delinois, A.	1 3 0 3
Punting	No. Yds Avg Long In20 TB	Punting	No. Yds Avg Long In20 TB
Schmadtke, Ryan	1 38 38.0 38 0 0		3 - 3
Punt Returns	No. Yards TD Long	Punt Returns	No. Yards TD Long
Kick Returns	No. Yards TD Long	Kick Returns	No. Yards TD Long
		Paul, Kenzy	1 18 0 18
		Gaillardetz, X.	1 30 0 30
Tackles	UA-A Total Sacks TFL	Tackles	UA-A Total Sacks TFL
Soper, Grayson	3-3 4.5 0.0 0.0	Delinois, A.	3-0 3.0 0.0 0.0
Schmadtke, Ryan	3-1 3.5 0.0 0.0	Gentle, Carson	1-2 2.0 0.0 0.0
Trainer, B.	3-0 3.0 0.0 0.0	Crowder, Aaron	1-1 1.5 0.0 1.0
Daniel, Payne	1-3 2.5 0.0 0.0	Pilon, Thomas	1-1 1.5 0.0 0.0
	Scoring Play		V-H
	MCCALLIE - Gaillardetz, X. 46 yd pass from Riddle, Wil		
	MCCALLIE - Paul, Kenzy 30 yd pass from Riddle, Willia		
06:15	MBA - Hayles, Rhett 10 yd run (Jacobs,	wien kick), 2-19 0:	50 7 - 14

Play-by-Play Summary (3rd quarter) MBA vs MCCALLIE (Dec 02, 2021 at Chattanooga, TN)

			Start of 3rd quarter, clock 12:00.	
3-9	MBA	A 21	MCCALLIE bail on MCCALLIE40.	
			Jacques, A. kickoff 60 yards to the MBA0, touchback.	
MBA d	rive s	start at 1	12:00.	
1-10) MBA	A 20	Reed, Marcel rush for 5 yards to the MBA25 (Plunkett, M.).	
2-5	MBA	A 25	Reed, Marcel pass incomplete to Richards, C	
3-5		A 25	Hayles, Rhett rush for loss of 3 yards to the MBA22 (Carter, Oliver).	
4-8	MBA	A 22	Schmadtke, Ryan punt 36 yards to the MCCALLIE42, fair catch by Gaillardetz, X	
			3 plays, 2 yards, 1:17	
MCCAL			art at 10:43.	
		Mccallie	·	
	2-3	Mccallie		
	3-2	Mccallie		X13
	4-5	Mccallie	47 Jacques, A. punt 38 yards to the MBA15, downed, PENALTY MBA roughing the kicker (Schmadtke, Ryan) 15 yards to the MBA38, 1ST DOWN MCCALLIE, NO PLAY.	XI3
	1 10	MBA 38		
	2-6	MBA 34		
	3-9	MBA 37		
	4-9	MBA 37		R14
	. ,		Ryan).	
	1-10	MBA 26		
	2-6	MBA 22		P15
			MCCALLIE (Daniel, Payne).	
	1-10	MBA 12	Scott, Damian rush for 12 yards to the MBAO, 1ST DOWN MCCALLIE, TOUCHDOWN, clock 04:56.	R16
	1-G	MBA 03		
			MCCALLIE 21, MBA 7	
			10 plays, 58 yards, 5:54	
			Jacques, A. kickoff 59 yards to the MBA1, Hayles, Rhett return 16 yards to the MBA17	
N4D A -I			(Morton, Alex).	
		start at (D/
) MBA		and the state of t	P6
) MBA MBA		Moore, J. rush for loss of 1 yard to the MBA36 (Pilon, Thomas). Reed, Marcel sacked for loss of 13 yards to the MBA23 (Gentle, Carson).	
	I MBA		Reed, Marcel pass incomplete to Durrett, Hutton.	
	MB/		PENALTY MBA substitution infraction 5 yards to the MBA18.	
) MB		Schmadtke, Ryan punt 39 yards to the MCCALLIE43, fair catch by Gaillardetz, X	
7 2 /	IVIDI	1 10	4 plays, 1 yard, 2:15	
MCCAL	LIE	drive sta	art at 02:34.	
	1-10	Mccallie	43 Riddle, William sacked for loss of 7 yards to the MCCALLIE36 (Fisher, Gabe).	
	2-17	Mccallie	36 Riddle, William rush for 3 yards to the MCCALLIE39 (Trainer, B.; Roddey, W.).	
	3-14	Mccallie	39 Riddle, William pass incomplete to Delinois, A. (Trainer, B.).	
	4-14	Mccallie	39 Jacques, A. punt 30 yards to the MBA31, out-of-bounds.	
			3 plays, minus 4 yards, 1:44	
		start at (
) MBA		Hayles, Rhett rush for 4 yards to the MBA35 (Copeland, Jake; McAdams, J.).	
2-6	MBA	4 35	Reed, Marcel rush for 23 yards to the MCCALLIE42, 1ST DOWN MBA (Carter, Oliver; Howard,	R7

END OF 3rd QUARTER: MCCALLIE 21, MBA 7

		Time		1st D	owns	5	Convers	ions			
Quarter Summary	Score	Poss	R	Р	X	Т	3rd	4th	Rushing	Passing	Penalties
MBA	0	04:22	1	1	0	2	0-2	0-0	6-15	1-3-0-20	2-20
MCCALLIE	7	07:38	2	1	1	4	0-3	1-1	10-29	1-3-0-10	0-0

Quickie Statistics (3rd quarter) MBA vs MCCALLIE (Dec 02, 2021 at Chattanooga, TN)

Score

FIRST DOWNS

RUSHES-YARDS (NET)

TOTAL OFFENSE PLAYS-YARDS

PASSING YDS (NET)

Fumble Returns-Yards

Kickoff Returns-Yards

Interception Returns-Yards

Punt Returns-Yards

Passes Att-Comp-Int

MBA MCCALLIE

7

63

0-0 0-0

1-16

0-0

18-74

12-6-1

30-137

21

16

26-84

15-10-0

41-256 0-0

172

0-0

1-5

2-48

	Punts (Number-Avg)	3-37.7	1-30.0	
	Fumbles-Lost	0-0	2-1	
	Penalties-Yards	5-46	2-15	
	Possession Time	14:46	21:14	
	Third-Down Conversions	1 of 5	2 of 8	
	Fourth-Down Conversions	0 of 1	2 of 2	
MBA		MCCALLIE		
Rushing	No. Gain Loss Net TD Lg Avg	Rushing	No. Gain Loss Net TD	
Reed, Marcel	8 67 22 45 0 23 5.6	Price, Tario	10 48 0 48 0	
Hayles, Rhett	8 25 4 21 1 10 2.6	Scott, Damian	7 30 3 27 1	
Richards, C.	1 9 0 9 0 9 9.0	Paul, Kenzy	1 11 0 11 0	
Moore, J.	1 0 1 -1 0 0 -1.0	Hammond, Weston	1 8 0 8 0	8 8.0
Passing	C-A-I Yds TD Long Sack	Passing	C-A-I Yds TD L	ong Sack
Reed, Marcel	6-12-1 63 0 20 1	Riddle, William	10-15-0 172 2	46 2
Receiving	No. Yards TD Long	Receiving	No. Yards TD Lon	na
Richards, C.	3 38 0 14	Gaillardetz, X.		16
Zoller, Keen	2 5 0 3	Paul, Kenzy	2 37 1 3	30
Burd, Ty	1 20 0 20	Gentle, Carson	1 10 0 1	10
		Bellerose, E.	1 5 0	5
Punting	No. Yds Avg Long In20 TB	Punting	No. Yds Avg Long	In20 TB
Schmadtke, Ryan	3 113 37.7 39 0 0	Jacques, A.	1 30 30.0 30	0 0
Punt Returns	No. Yards TD Long	Punt Returns	No. Yards TD Lon	a
				<u></u>
Kick Returns	No. Yards TD Long	Kick Returns	No. Yards TD Lon	
Hayles, Rhett	1 16 0 16	Paul, Kenzy		8
		Gaillardetz, X.	1 30 0 3	0
Tackles	UA-A Total Sacks TFL	Tackles	UA-A Total Sacks	TFL
Soper, Grayson	3-5 5.5 0.0 0.5	Delinois, A.	3-0 3.0 0.0	0.0
Trainer, B.	4-1 4.5 0.0 0.0	Gentle, Carson	2-2 3.0 1.0	1.0
Fisher, Gabe	4-0 4.0 1.0 1.0	Pilon, Thomas	2-1 2.5 0.0	1.0
Schmadtke, Ryan	3-2 4.0 0.0 0.0	Carter, Oliver	2-1 2.5 0.0	1.0
<u> Otr Time</u>	Scoring Play			V-H
1st 02:50	MCCALLIE - Gaillardetz, X. 46 yd pass from Riddle, Wil			0 - 7
2nd 11:55	MCCALLIE - Paul, Kenzy 30 yd pass from Riddle, Willia			0 - 14
06: 15 3rd 04: 56	MBA - Hayles, Rhett 10 yd run (Jacobs, MCCALLIE - Scott, Damian 12 yd run (Ja			7 - 14 7 - 21
3rd 04:56		2001100 A Itialt\ 10		

Play-by-Play Summary (4th quarter) MBA vs MCCALLIE (Dec 02, 2021 at Chattanooga, TN)

	_	
1-10 Mccallie 42	Start of 4th guarter, clock 12:00.	
	Hayles, Rhett rush for loss of 1 yard to the MCCALLIE43, fumble forced by Pilon, Thomas,	
	fumble by Hayles, Rhett recovered by MBA Fisher, Gabe at MCCALLIE41.	
2-9 Mccallie 41	Reed, Marcel pass complete to Ragsdale, Blake for 8 yards to the MCCALLIE33 (Paul,	
	Kenzy; Howard, James).	
	PENALTY MBA false start 5 yards to the MCCALLIE38.	
	PENALTY MCCALLIE personal foul 15 yards to the MCCALLIE23, 1ST DOWN MBA.	X8
	Reed, Marcel pass incomplete to Moore, J	
	Reed, Marcel pass incomplete to Richards, C Reed, Marcel pass incomplete to Richards, C	
	Reed, Marcel pass complete to Zoller, Keen for 6 yards to the MCCALLIE17 (Delinois, A.).	
4 TO WICCAINC 25	8 plays, 52 yards, 3:00	
MCCALLIE drive sta		
1-10 Mccallie	17 Price, Tario rush for 62 yards to the MBA21, 1ST DOWN MCCALLIE (Patikas, Takis).	R17
1-10 MBA 21	Scott, Damian rush for 3 yards to the MBA18 (Soper, Grayson).	
2-7 MBA 18	Gaillardetz, X. rush for 11 yards to the MBA7, 1ST DOWN MCCALLIE (Daniel, Payne).	R18
1-G MBA 07	Scott, Damian rush for 3 yards to the MBA4 (Roddey, W.; Schmadtke, Ryan).	
2-G MBA 04	Price, Tario rush for 4 yards to the MBAO, TOUCHDOWN, clock 07:04.	
1-G MBA 03	Jacques, A. kick attempt good. MCCALLIE 28, MBA 7	
	5 plays, 83 yards, 2:46	
	Jacques, A. kickoff 54 yards to the MBA6, out-of-bounds, MBA ball on MBA35.	
MBA drive start at C		
1-10 MBA 35	Reed, Marcel pass complete to Hayles, Rhett for 11 yards to the MBA46, 1ST DOWN MBA	P9
	(Paul, Kenzy).	
	Hayles, Rhett rush for loss of 4 yards to the MBA42 (Howard, James).	
2-14 MBA 42	Reed, Marcel pass complete to Durrett, Hutton for 15 yards to the MCCALLIE43, 1ST DOWN	P10
1 10 Macallia 12	MBA (Delinois, A.).	D11
1-10 Mccallie 43	Reed, Marcel pass complete to Burd, Ty for 18 yards to the MCCALLIE25, 1ST DOWN MBA (McAdams, J.; Delinois, A.).	P11
1-10 Mccallie 25	Reed, Marcel pass incomplete to Ragsdale, Blake, QB hurry by Gentle, Carson, PENALTY MBA	
1 10 Wedame 25	holding (Buntin, Gaits) 12 yards to the MCCALLIE37, NO PLAY.	
1-22 Mccallie 37	Reed, Marcel pass incomplete to Burd, Ty.	
2-22 Mccallie 37	Reed, Marcel pass complete to Richards, C. for 12 yards to the MCCALLIE25 (Delinois,	
	A.; Barnes, M.).	
	PENALTY MBA false start (Buntin, Gaits) 5 yards to the MCCALLIE30.	
	Reed, Marcel pass incomplete to Burd, Ty.	
	Timeout MBA, clock 03:45.	
4-15 Mccallie 30	Reed, Marcel rush for 11 yards to the MCCALLIE19 (Barnes, M.).	
MCCALLIE drive sta	<i>8 plays, 46 yards, 3:38</i> rt at 03:26	
1-10 Mccallie		
2-6 Mccallie		
3-2 Mccallie		R19
	Eriq).	
1-10 Mccallie		
1-15 Mccallie		
2-12 Mccallie	, , , , , , , , , , , , , , , , , , , ,	
3-4 Mccallie	· · · · · · · · · · · · · · · · · · ·	
	End of game, clock 00:00. 6 plays, 15 yards, 3:26	
	ο ριαγό, το γαιαό, 5.20	

FINAL SCORE: MCCALLIE 28, MBA 7

		rime		ISLD	OVVIIS	•	Conve	SIONS			
Quarter Summary	Score	Poss	R	Р	X	Т	3rd	4th	Rushing	Passing	Penalties
MBA	0	05:48	0	3	1	4	0-2	0-2	3-8	6-11-0-70	3-22
MCCALLIE	7	06:12	3	0	0	3	1-2	0-0	11-103	0-0-0-0	2-20

Quickie Statistics (4th quarter) MBA vs MCCALLIE (Dec 02, 2021 at Chattanooga, TN)

Score

FIRST DOWNS

RUSHES-YARDS (NET)

TOTAL OFFENSE PLAYS-YARDS

PASSING YDS (NET)

Fumble Returns-Yards

Kickoff Returns-Yards

Punts (Number-Avg)

Interception Returns-Yards

Punt Returns-Yards

Passes Att-Comp-Int

MBA

21-82

23-12-1

44-215

7

11

133

0-0

0-0

1-16

3-37.7

0-0

MCCALLI E

28

19 37-187

172

0-0

0-0

1-5

2-48

1-30.0

15-10-0

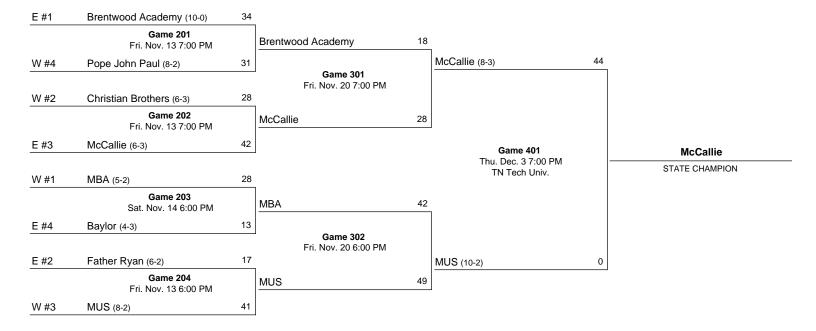
52-359

	Fumbles-Lost	1-0	2-1
	Penalties-Yards	8-68	4-35
	Possession Time	20: 34 1 of 7	27:26
	Third-Down Conversions Fourth-Down Conversions	0 of 3	3 of 10 2 of 2
	Fourth-Down Conversions	0 01 3	2 01 2
MBA		MCCALLIE	
Rushing	No. Gain Loss Net TD Lg Avg	Rushing	No. Gain Loss Net TD Lg Avg
Reed, Marcel	9 78 22 56 0 23 6.2	Price, Tario	12 114 0 114 1 62 9.5
Hayles, Rhett Richards, C.	10 26 8 18 1 10 1.8 1 9 0 9 0 9 9.0	Scott, Damian Hammond, Weston	13 54 3 51 1 12 3.9 2 12 0 12 0 8 6.0
Moore, J.	1 0 1 -1 0 0 -1.0	Paul, Kenzy	1 11 0 11 0 11 11.0
WOOLC, J.	1 0 1 -1 0 0 -1.0	radi, Renzy	1 11 0 11 0 11 11.0
Passing	C-A-I Yds TD Long Sack	Passing	C-A-I Yds TD Long Sack
Reed, Marcel	12-23-1 133 0 20 1	Riddle, William	10-15-0 172 2 46 2
Receiving	No. Yards TD Long	Receiving	No. Yards TD Long
Richards, C.	4 50 0 14	Gaillardetz, X.	5 117 1 46
Zoller, Keen	3 11 0 6	Paul, Kenzy	2 37 1 30
Burd, Ty	2 38 0 20	Gentle, Carson	1 10 0 10
Durrett, Hutton	1 15 0 15	Bellerose, E.	1 5 0 5
Punting	No. Yds Avg Long In20 TB	Punting	No. Yds Avg Long In20 TB
<u>Punting</u> Schmadtke, Ryan	No. Yds Avg Long In20 TB 3 113 37.7 39 0 0	<u>Punting</u> Jacques, A.	No. Yds Avg Long In20 TB 1 30 30.0 30 0 0
Schmadtke, Ryan Punt Returns	3 113 37.7 39 0 0 No. Yards TD Long	Jacques, A. Punt Returns	1 30 30.0 30 0 0 No. Yards TD Long
Schmadtke, Ryan	3 113 37.7 39 0 0	Jacques, A.	1 30 30.0 30 0 0
Schmadtke, Ryan Punt Returns Kick Returns	3 113 37.7 39 0 0 No. Yards TD Long No. Yards TD Long	Jacques, A. Punt Returns Kick Returns	1 30 30.0 30 0 0 No. Yards TD Long No. Yards TD Long
Schmadtke, Ryan Punt Returns Kick Returns Hayles, Rhett Tackles	3 113 37.7 39 0 0 No. Yards TD Long No. Yards TD Long 1 16 0 16 UA-A Total Sacks TFL	Jacques, A. Punt Returns Kick Returns Paul, Kenzy Gaillardetz, X. Tackles	1 30 30.0 30 0 0 No. Yards TD Long No. Yards TD Long 1 18 0 18 1 30 0 30 UA-A Total Sacks TFL
Schmadtke, Ryan Punt Returns Kick Returns Hayles, Rhett Tackles Soper, Grayson	3 113 37.7 39 0 0 No. Yards TD Long No. Yards TD Long 1 16 0 16 UA-A Total Sacks TFL 4-5 6.5 0.0 0.5	Jacques, A. Punt Returns Kick Returns Paul, Kenzy Gaillardetz, X. Tackles Delinois, A.	1 30 30.0 30 0 0 No. Yards TD Long No. Yards TD Long 1 18 0 18 1 30 0 30 UA-A Total Sacks TFL 5-2 6.0 0.0 0.0
Schmadtke, Ryan Punt Returns Kick Returns Hayles, Rhett Tackles Soper, Grayson Daniel, Payne	3 113 37.7 39 0 0 No. Yards TD Long No. Yards TD Long 1 16 0 16 UA-A Total Sacks TFL 4-5 6.5 0.0 0.5 4-3 5.5 0.0 0.0	Jacques, A. Punt Returns Kick Returns Paul, Kenzy Gaillardetz, X. Tackles Delinois, A. Pilon, Thomas	1 30 30.0 30 0 0 No. Yards TD Long No. Yards TD Long 1 18 0 18 1 30 0 30 UA-A Total Sacks TFL 5-2 6.0 0.0 0.0 3-1 3.5 0.0 2.0
Schmadtke, Ryan Punt Returns Kick Returns Hayles, Rhett Tackles Soper, Grayson Daniel, Payne Schmadtke, Ryan	3 113 37.7 39 0 0 No. Yards TD Long No. Yards TD Long 1 16 0 16 UA-A Total Sacks TFL 4-5 6.5 0.0 0.5 4-3 5.5 0.0 0.0 3-5 5.5 0.0 0.0	Jacques, A. Punt Returns Kick Returns Paul, Kenzy Gaillardetz, X. Tackles Delinois, A. Pilon, Thomas Howard, James	1 30 30.0 30 0 0 No. Yards TD Long 1 18 0 18 1 30 0 30 UA-A Total Sacks TFL 5-2 6.0 0.0 0.0 3-1 3.5 0.0 2.0 2-2 3.0 0.0 2.0
Schmadtke, Ryan Punt Returns Kick Returns Hayles, Rhett Tackles Soper, Grayson Daniel, Payne	3 113 37.7 39 0 0 No. Yards TD Long No. Yards TD Long 1 16 0 16 UA-A Total Sacks TFL 4-5 6.5 0.0 0.5 4-3 5.5 0.0 0.0	Jacques, A. Punt Returns Kick Returns Paul, Kenzy Gaillardetz, X. Tackles Delinois, A. Pilon, Thomas	1 30 30.0 30 0 0 No. Yards TD Long No. Yards TD Long 1 18 0 18 1 30 0 30 UA-A Total Sacks TFL 5-2 6.0 0.0 0.0 3-1 3.5 0.0 2.0
Schmadtke, Ryan Punt Returns Kick Returns Hayles, Rhett Tackles Soper, Grayson Daniel, Payne Schmadtke, Ryan Fisher, Gabe Otr Time	3 113 37.7 39 0 0 No. Yards TD Long No. Yards TD Long 1 16 0 16 UA-A Total Sacks TFL 4-5 6.5 0.0 0.5 4-3 5.5 0.0 0.0 3-5 5.5 0.0 0.0 4-2 5.0 1.0 1.0 Scoring Play	Jacques, A. Punt Returns Kick Returns Paul, Kenzy Gaillardetz, X. Tackles Delinois, A. Pilon, Thomas Howard, James Gentle, Carson	No. Yards TD Long No. Yards TD Long 1 18 0 18 1 30 0 30 UA-A Total Sacks TFL 5-2 6.0 0.0 0.0 3-1 3.5 0.0 2.0 2-2 3.0 0.0 2.0 2-2 3.0 1.0 1.0 V-H
Schmadtke, Ryan Punt Returns Kick Returns Hayles, Rhett Tackles Soper, Grayson Daniel, Payne Schmadtke, Ryan Fisher, Gabe Otr Time 1st 02:50	3 113 37.7 39 0 0 No. Yards TD Long No. Yards TD Long 1 16 0 16 UA-A Total Sacks TFL 4-5 6.5 0.0 0.5 4-3 5.5 0.0 0.0 3-5 5.5 0.0 0.0 4-2 5.0 1.0 1.0 Scoring Play MCCALLIE - Gaillardetz, X. 46 yd pass from Riddle, W	Jacques, A. Punt Returns Kick Returns Paul, Kenzy Gaillardetz, X. Tackles Delinois, A. Pilon, Thomas Howard, James Gentle, Carson	1 30 30.0 30 0 0 No. Yards TD Long No. Yards TD Long 1 18 0 18 1 30 0 30 UA-A Total Sacks TFL 5-2 6.0 0.0 0.0 3-1 3.5 0.0 2.0 2-2 3.0 0.0 2.0 2-2 3.0 1.0 1.0 U-H 0 2:14 0 - 7
Schmadtke, Ryan Punt Returns Kick Returns Hayles, Rhett Tackles Soper, Grayson Daniel, Payne Schmadtke, Ryan Fisher, Gabe Otr Time 1st 02:50 2nd 11:55	3 113 37.7 39 0 0 No. Yards TD Long No. Yards TD Long 1 16 0 16 UA-A Total Sacks TFL 4-5 6.5 0.0 0.5 4-3 5.5 0.0 0.0 3-5 5.5 0.0 0.0 4-2 5.0 1.0 1.0 Scoring Play MCCALLIE - Gaillardetz, X. 46 yd pass from Riddle, Will MCCALLIE - Paul, Kenzy 30 yd pass from Riddle, Will	Jacques, A. Punt Returns Kick Returns Paul, Kenzy Gaillardetz, X. Tackles Delinois, A. Pilon, Thomas Howard, James Gentle, Carson (illiam (Jacques, A. kick), 5-60 iam (Jacques, A. kick), 3-40 1	1 30 30.0 30 0 0 No. Yards TD Long No. Yards TD Long 1 18 0 18 1 30 0 30 UA-A Total Sacks TFL 5-2 6.0 0.0 0.0 3-1 3.5 0.0 2.0 2-2 3.0 0.0 2.0 2-2 3.0 1.0 1.0 V-H 0 2:14 0 - 7 1:04 0 - 14
Schmadtke, Ryan Punt Returns Kick Returns Hayles, Rhett Tackles Soper, Grayson Daniel, Payne Schmadtke, Ryan Fisher, Gabe Otr Time 1st 02:50 2nd 11:55 06:15	3 113 37.7 39 0 0 No. Yards TD Long No. Yards TD Long 1 16 0 16 UA-A Total Sacks TFL 4-5 6.5 0.0 0.5 4-3 5.5 0.0 0.0 3-5 5.5 0.0 0.0 4-2 5.0 1.0 1.0 Scoring Play MCCALLIE - Gaillardetz, X. 46 yd pass from Riddle, Will MBA - Hayles, Rhett 10 yd run (Jacobs	Jacques, A. Punt Returns Kick Returns Paul, Kenzy Gaillardetz, X. Tackles Delinois, A. Pilon, Thomas Howard, James Gentle, Carson (illiam (Jacques, A. kick), 5-60 iam (Jacques, A. kick), 2-19 0:	1 30 30.0 30 0 0 No. Yards TD Long No. Yards TD Long 1 18 0 18 1 30 0 30 UA-A Total Sacks TFL 5-2 6.0 0.0 0.0 3-1 3.5 0.0 2.0 2-2 3.0 0.0 2.0 2-2 3.0 1.0 1.0 V-H 02:14 0 - 7 1:04 0 - 14 50 7 - 14
Schmadtke, Ryan Punt Returns Kick Returns Hayles, Rhett Tackles Soper, Grayson Daniel, Payne Schmadtke, Ryan Fisher, Gabe Otr Time 1st 02:50 2nd 11:55 06:15	3 113 37.7 39 0 0 No. Yards TD Long No. Yards TD Long 1 16 0 16 UA-A Total Sacks TFL 4-5 6.5 0.0 0.5 4-3 5.5 0.0 0.0 3-5 5.5 0.0 0.0 4-2 5.0 1.0 1.0 Scoring Play MCCALLIE - Gaillardetz, X. 46 yd pass from Riddle, Will MCCALLIE - Paul, Kenzy 30 yd pass from Riddle, Will	Jacques, A. Punt Returns Kick Returns Paul, Kenzy Gaillardetz, X. Tackles Delinois, A. Pilon, Thomas Howard, James Gentle, Carson (illiam (Jacques, A. kick), 5-60 iam (Jacques, A. kick), 3-40 1 ; Wren kick), 2-19 0: Jacques, A. kick), 10-	1 30 30.0 30 0 0 No. Yards TD Long No. Yards TD Long 1 18 0 18 1 30 0 30 UA-A Total Sacks TFL 5-2 6.0 0.0 0.0 3-1 3.5 0.0 2.0 2-2 3.0 0.0 2.0 2-2 3.0 1.0 1.0 V-H 02:14 0 - 7 1:04 0 - 14 50 7 - 14 -58 5:54 7 - 21

2020 Division II Class AAA State Football Playoffs



November 13 - December 3, 2020



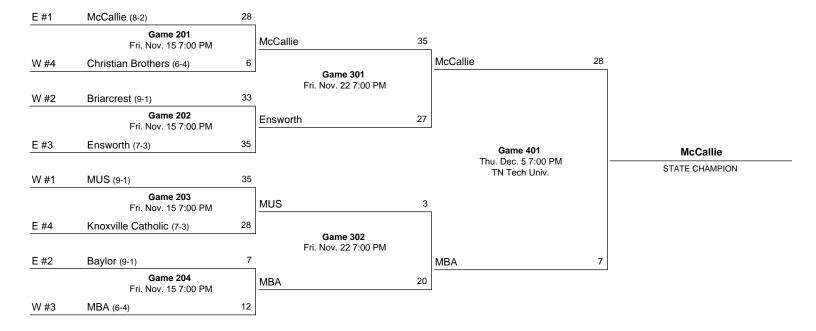
Notes:

All times are local time. The top of the bracket will host the Quarterfinal Round. The higher seeded team will host the Semifinal Round. If two schools are the same seed, in even-numbered years the bottom team in the bracket shall be the host team.

2019 Division II Class AAA State Football Playoffs



November 15 - December 5, 2019



Notes:

All times are local time. The top of the bracket will host the Quarterfinal Round. The higher seeded team will host the Semifinal Round. If two schools are the same seed, in odd-numbered years the top team in the bracket shall be the host team.

Scoring Summary (Final) MBA vs McCallie (Dec. 5, 2019 at Cookeville, Tenn.)

MBA (8-5) vs. McCallie (11-2)

Date: Dec. 5, 2019 • Site: Cookeville, Tenn. • Stadium: Tucker Stadium

Attendance:

Score by Quarters	1	2	3	4	Total
MBA	0	7	0	0	7
McCallie	7	7	7	7	28

Qtr Time	Scoring Play	V-H
1st 02:31	MCCALLIE - Byrd, Thompson 32 yd interception return (Prescott, A. kick)	0 - 7
2nd $03:23$	MBA - McKennon, Jack 81 yd pass from Reed, Marcel (Bulagarino, A. kick), 1-81 0:12	7 - 7
01:26	MCCALLIE - Rivers, Eric 44 yd run (Prescott, A. kick), 5-73 1:57	7 - 14
3rd 01:54	MCCALLIE - Hardy, DeAngelo 2 yd run (Prescott, A. kick), 13-80 5:39	7 - 21
4th 09:03	MCCALLIE - Hardy, DeAngelo 1 yd run (Prescott, A. kick), 5-49 2:27	7 - 28

Kickoff time: 7:00 PM • End of Game: 9:15 PM • Total elapsed time: 2:15

Officials:

Temperature: • Wind: • Weather:

Game MVP: McCallie QB DeAngelo Hardy

McCallie set a state championship game team record with nine sacks, eclipsing the mark of eight set previously by MBA in

1999.

Team Statistics (Final) MBA vs McCallie (Dec. 5, 2019 at Cookeville, Tenn.)

	MBA M	CCALLIE
FIRST DOWNS	13	14
Rushing	4	9
Passing	8	5
Penalty	1	0
NET YARDS RUSHING	42	273
Rushing Attempts	30	41
Average Per Rush	1.4	6.7
Rushing Touchdowns	0	3
Yards Gained Rushing	99	287
Yards Lost Rushing	57	14
NET YARDS PASSING	198	59
Completions-Attempts-Int	12-19-1	5-7-0
Average Per Attempt	10.4	8.4
Average Per Completion	16.5	11.8
Passing Touchdowns	1	0
TOTAL OFFENSE YARDS	240	332
Total offense plays	49	48
Average Gain Per Play	4.9	6.9
Fumbles: Number-Lost	0-0	2-1
Penalties: Number-Yards	3-24	2-20
PUNTS-YARDS	5-154	3-87
Average Yards Per Punt	30.8	29.0
Net Yards Per Punt	26.8	22.3
Inside 20	1	1
50+ Yards	0	0
Touchbacks	1	1
Fair catch	4	0
KICKOFFS-YARDS	2-98	5-261
Average Yards Per Kickoff	49.0	52.2
Net Yards Per Kickoff	39.5	40.4
Touchbacks	0	1
Fair Catch Yards	0	0
Punt returns: Number-Yards-TD	0-0-0	0-0-0
Average Per Return	0.0	0.0
Kickoff returns: Number-Yds-TD	2-39-0	2-19-0
Average Per Return	19.5	9.5
Interceptions: Number-Yds-TD	0-0-0	1-32-1
Fumble Returns: Number-Yds-TD	1-1-0	0-0-0
Miscellaneous Yards	0	0
Possession Time	24:29 5:10	23:31 6:50
1st Quarter 2nd Quarter		
	3:40	8:20
3rd Quarter	6:21	5:39 2:42
4th Quarter Third-Down Conversions	9:18 4 of 11	5 of 9
Fourth-Down Conversions	1 of 2	1 of 2
Red-Zone Scores-Chances	0-0	2-2
Touchdowns	0-0	2-2
Field goals	0-0	0-2
Sacks By: Number-Yards	2-11	9-53
PAT Kicks	1-1	9-53 4-4
Field Goals	0-0	0-0
Points off turnovers	0	7
	-	-

Individual Statistics (Final) MBA vs McCallie (Dec. 5, 2019 at Cookeville, Tenn.)

MBA	McCallie
-----	----------

Rushing No. Gain Loss Net TD Lg Avg Wilk, Patrick 9 48 1 47 0 16 5.2 McKennon, Jack 2 10 0 10 0 5 5.0 Tyrone, William 6 18 11 7 0 10 1.2 Hayles, Rhett 3 2 3 -1 0 2 -0.3 Reed, Marcel 10 21 42 -21 0 20 -2.1 Totals 30 99 57 42 0 20 1.4	Rushing No. Gain Loss Net TD Lg Avg Hardy, DeAngelo 17 114 11 103 2 33 6.1 Harris, B. 15 91 3 88 0 49 5.9 Rivers, Eric 7 81 0 81 1 44 11.6 Cagle, Gavin 2 1 0 1 0 1 0.5 Totals 41 287 14 273 3 49 6.7
Passing C-A-I Yds TD Long Sack Reed, Marcel 11-17-1 179 1 81 7 Banks, Sam 0-1-0 0 0 0 0 Tyrone, William 1-1-0 19 0 19 2 Totals 12-19-1 198 1 81 9	Passing C-A-I Yds TD Long Sack Hardy, DeAngelo 5-7-0 59 0 15 2 Totals 5-7-0 59 0 15 2
Receiving No. Yards TD Long McKennon, Jack 4 95 1 81 Herbstreit, Zak 4 60 0 21 Mendoza, Noah 3 42 0 19 Wilk, Patrick 1 1 0 1 Totals 12 198 1 81	ReceivingNo. YardsTDLongRivers, Eric448015Byrd, Thompson111011Totals559015
Punting No. Yds Avg Long In20 TB Schmadtke, Ryan 4 119 29.8 35 1 0 Tyrone, William 1 35 35.0 35 0 1 Totals 5 154 30.8 35 1 1	Punting No. Yds Avg Long In20 TB Conklin, Jack 3 87 29.0 47 1 1 Totals 3 87 29.0 47 1 1
Returns No Yds Lg	Returns Punt No Yds Lg No Yds Lg No Yds Lg No Yds No Yds Lg No Y
Field goals	Field goals
KickoffsNo. YardsAvgTBOBSchmadtke, Ryan29849.000	KickoffsNo. YardsAvgTBOBPrescott, A.526152.211
All-purpose Run Rcv KR PR IR Total McKennon, Jack 10 95 39 0 0 144 Herbstreit, Zak 0 60 0 0 0 60 Wilk, Patrick 47 1 0 0 0 48 Mendoza, Noah 0 42 0 0 0 42	All-purpose Run Rcv KR PR IR Total Rivers, Eric 81 48 0 0 0 129 Hardy, DeAngelo 103 0 0 0 0 103 Harris, B. 88 0 0 0 0 88 Byrd, Thompson 0 11 19 0 32 62

FUMBLES: MBA-None. McCallie-Hardy, DeAngelo 1-1; Byrd, Thompson 1-0.

Defensive Statistics (Final) MBA vs McCallie (Dec. 5, 2019 at Cookeville, Tenn.)

// NADA	6 1			6 1 1/1	TEL 1/1		ED)/		Б	DII	0.01.1
# MBA 48 Holzapfel, G.	Solo 4	Ast 5	6.5	Sacks-Yds 0.5-3	<u>TFL-Yds</u> 0.5-3	<u>FF</u> 1	FR-Yds	Int-Yds	BrUp	Blks	QBH
10 Allen, Cole	6	0	6.0	0.5-3	0.5-3	- 1	-	-	- 1	-	-
27 Allocco, D.	4	2	5.0	-	-	1	-	-	ı	-	-
7 Stumb, Jake	4	2	5.0	-	-		-	-	-	-	-
23 Turks, Jordan	3	4	5.0	-	-	-	-	-	-	-	-
32 Hayworth, H.	3	2	4.0	0.5-2	0.5-2	-	-	-	-	-	-
51 Gaw, Daniel	3	2	4.0	0.5-2	1.0-3	-	-	-	-	-	-
2 Cook, Nasir	3	0	3.0	-	1.0-3	_	1-1	-	_	_	_
5 Battle, Maxwell	2	1	2.5	-	-	-	1-1	-	-	-	-
50 Endom, John	1	2	2.0	1.0-6	1.0-6	_	-	-	_	_	_
52 Jackson, H.	0	1	0.5	1.0-0	1.0-0	-	-	-	-	-	-
35 Davis, Eli	0	1	0.5								_
28 McGuire, Dan	0	1	0.5	_	_	_	_	_	_	_	_
25 Stevens, Turner	0	1	0.5	_	_			_			_
					-			-			
Lotale	22	1/1	715 (1	7 (1 1 1	.3 (1 .1 /1	,	1 1	() ()			()
Totals	33	24	45.0	2.0-11	3.0-14	2	1-1	0-0	1	0	0
# McCallie	33 Solo		Total	Sacks-Yds	TFL-Yds		FR-Yds	0-0 Int-Yds	·	Blks	QBH
									·	Ü	Ü
# McCallie	Solo	Ast	Total	Sacks-Yds	TFL-Yds				·	Ü	Ü
# McCallie 26 Crowder, Aaron 27 Robinson, N. 50 Mason, T.J.	Solo 7	Ast 1	Total 7.5	Sacks-Yds	TFL-Yds 2.5-8				BrUp -	Ü	Ü
# McCallie 26 Crowder, Aaron 27 Robinson, N.	Solo 7 4	Ast 1 2	Total 7.5 5.0	Sacks-Yds 2.5-8	TFL-Yds 2.5-8				BrUp -	Ü	Ü
# McCallie 26 Crowder, Aaron 27 Robinson, N. 50 Mason, T.J.	Solo 7 4 4	Ast 1 2 1	Total 7.5 5.0 4.5	Sacks-Yds 2.5-8	TFL-Yds 2.5-8			Int-Yds - - -	BrUp - 1	Ü	Ü
# McCallie 26 Crowder, Aaron 27 Robinson, N. 50 Mason, T.J. 1 Byrd, Thompson	Solo 7 4 4 4	Ast 1 2 1 1	Total 7.5 5.0 4.5 4.5	Sacks-Yds 2.5-8	TFL-Yds 2.5-8			Int-Yds - - -	BrUp - 1	Ü	Ü
# McCallie 26 Crowder, Aaron 27 Robinson, N. 50 Mason, T.J. 1 Byrd, Thompson 36 Tessmann, J.	50lo 7 4 4 4 4	Ast 1 2 1 1 1	7.5 5.0 4.5 4.5 4.5	Sacks-Yds 2.5-8 - 0.5-4 -	TFL-Yds 2.5-8 - 1.5-5 -			Int-Yds - - -	BrUp - 1	Ü	Ü
# McCallie 26 Crowder, Aaron 27 Robinson, N. 50 Mason, T.J. 1 Byrd, Thompson 36 Tessmann, J. 20 Howard, James	Solo 7 4 4 4 4	Ast 1 2 1 1 1	Total 7.5 5.0 4.5 4.5 4.5	Sacks-Yds 2.5-8 - 0.5-4 -	TFL-Yds 2.5-8 - 1.5-5 -			Int-Yds - - -	BrUp - 1	Ü	Ü
# McCallie 26 Crowder, Aaron 27 Robinson, N. 50 Mason, T.J. 1 Byrd, Thompson 36 Tessmann, J. 20 Howard, James 19 May, Michael	Solo 7 4 4 4 4 4 3	Ast 1 2 1 1 1 1 1 1 1	Total 7.5 5.0 4.5 4.5 4.5 3.5	Sacks-Yds 2.5-8 - 0.5-4 - 2.0-14	TFL-Yds 2.5-8 - 1.5-5 - 2.5-15			Int-Yds - - -	BrUp - 1	Ü	Ü
# McCallie 26 Crowder, Aaron 27 Robinson, N. 50 Mason, T.J. 1 Byrd, Thompson 36 Tessmann, J. 20 Howard, James 19 May, Michael 57 Smith, Adam	Solo 7 4 4 4 4 4 3 2	Ast 1 2 1 1 1 1 1 2 2	Total 7.5 5.0 4.5 4.5 4.5 3.5 3.0	Sacks-Yds 2.5-8 - 0.5-4 - 2.0-14 - 2.0-15	TFL-Yds 2.5-8 - 1.5-5 - 2.5-15 - 3.0-16			Int-Yds - - -	BrUp - 1	Ü	Ü
# McCallie 26 Crowder, Aaron 27 Robinson, N. 50 Mason, T.J. 1 Byrd, Thompson 36 Tessmann, J. 20 Howard, James 19 May, Michael 57 Smith, Adam 8 Hardy, Jay	Solo 7 4 4 4 4 4 3 2 2	Ast 1 2 1 1 1 1 1 2 1 1 1 1 1 1 1 1	Total 7.5 5.0 4.5 4.5 4.5 3.5 3.0 2.5 1.5	Sacks-Yds 2.5-8 - 0.5-4 - 2.0-14 - 2.0-15	TFL-Yds 2.5-8 - 1.5-5 - 2.5-15 - 3.0-16			Int-Yds - - -	BrUp - 1	Ü	Ü
# McCallie 26 Crowder, Aaron 27 Robinson, N. 50 Mason, T.J. 1 Byrd, Thompson 36 Tessmann, J. 20 Howard, James 19 May, Michael 57 Smith, Adam 8 Hardy, Jay 11 Rivers, Eric	Solo 7 4 4 4 4 4 3 2 2	Ast 1 2 1 1 1 1 1 2 1 1 1 1 1 1 1 1 1 1 1	Total 7.5 5.0 4.5 4.5 4.5 3.5 3.0 2.5 1.5	Sacks-Yds 2.5-8 - 0.5-4 - 2.0-14 - 2.0-15	TFL-Yds 2.5-8 - 1.5-5 - 2.5-15 - 3.0-16			Int-Yds - - -	BrUp - 1	Ü	Ü
# McCallie 26 Crowder, Aaron 27 Robinson, N. 50 Mason, T.J. 1 Byrd, Thompson 36 Tessmann, J. 20 Howard, James 19 May, Michael 57 Smith, Adam 8 Hardy, Jay 11 Rivers, Eric 9 Mitchell, Manny	Solo 7 4 4 4 4 3 2 2 1 1	Ast 1 2 1 1 1 1 1 2 1 1 0	Total 7.5 5.0 4.5 4.5 4.5 3.5 3.0 2.5 1.5	Sacks-Yds 2.5-8 - 0.5-4 - 2.0-14 - 2.0-15	TFL-Yds 2.5-8 - 1.5-5 - 2.5-15 - 3.0-16			Int-Yds - - -	BrUp - 1	Ü	Ü

Participation Report (Final) MBA vs McCallie (Dec. 5, 2019 at Cookeville, Tenn.)

MBA: 2-Cook, Nasir, 4-McKennon, Jack, 5-Battle, Maxwell, 6-Banks, Sam, 7-Stumb, Jake, 10-Allen, Cole, 11-Mendoza, Noah, 12-Reed, Marcel, 15-Tyrone, William, 23-Turks, Jordan, 25-Stevens, Turner, 27-Allocco, D., 28-McGuire, Dan, 32-Hayworth, H., 35-Davis, Eli, 38-Schmadtke, Ryan, 41-Wilk, Patrick, 45-Hayles, Rhett, 48-Holzapfel, G., 50-Endom, John, 51-Gaw, Daniel, 52-Jackson, H., 81-Herbstreit, Zak, 99-Bulagarino, A..

McCallie: 1-Byrd, Thompson, 2-Jones, Caleb, 5-Harris, B., 8-Hardy, Jay, 9-Mitchell, Manny, 11-Rivers, Eric, 17-Hardy, DeAngelo, 19-May, Michael, 20-Howard, James, 26-Crowder, Aaron, 27-Robinson, N., 36-Tessmann, J., 43-Prescott, A., 44-Looper, Chase, 45-Cagle, Gavin, 50-Mason, T.J., 57-Smith, Adam, 97-Conklin, Jack.

Drive Chart (By Team) (Final) MBA vs McCallie (Dec. 5, 2019 at Cookeville, Tenn.)

	Drive Started				Driv	re Ended	Consum	ned	
Team	Qtr	Spot	Time	Obtained	Spot	Time	How lost	PI - Yds	TOP
MBA	1st	V45	08:05	Downs	H47	05:12	Punt	6 - 8	2:53
MBA		V26	02:45	Punt	V28	02:31	Interception	2 - 2	0:14
MBA		V20	02:31	Kickoff	V27	00:28	Punt	3 - 7	2:03
MBA	2nd	V20	09:27	Punt	V22	07:25	Punt	3 - 2	2:02
MBA		V19	03:35	Punt	H00	03:23	*TOUCHDOWN	1 - 81	0:12
MBA		V26	01:26	Kickoff	V38	00:00	End of half	3 - 12	1:26
MBA	3rd	V19	12:00	Kickoff	H35	07:33	Punt	9 - 46	4:27
MBA		V08	01:54	Kickoff	V23	11:30	Punt	6 - 15	2:24
MBA	4th	V15	09:03	Kickoff	V27	04:24	Downs	8 - 12	4:39
MBA		V05	04:09	Fumble	H37	00:00	End of half	8 - 58	4:09

	1st	2nd	3rd	4th	1st	2nd	
MBA	Qtr	Qtr	Qtr	Qtr	Half	Half	Total
Time of possession	05:10	03:40	06:21	09:18	08:50	15:39	24:29
3rd down conversions	1-3	0-1	1-2	2-5	1-4	3-7	4-11
Average field position	V30	V21	V13	V10	V26	V11	V20
4th down conversions	0-0	0-0	0-0	1-2	0-0	1-2	1-2

	Drive Started					Drive	e Ended	Consumed	
Team	Qtr	Spot	Time	Obtained	Spot	Time	How lost	PI - Yds	TOP
MCCALLI	1st	H14	12:00	Kickoff	V45	08:05	Downs	7 - 41	3:55
MCCALLI		H18	05:12	Punt	V48	02:45	Punt	6 - 34	2:27
MCCALLI		V00	02:31	Interception	V00	02:31	*TOUCHDOWN	0 - 0	0:00
MCCALLI		H44	00:28	Punt	V47	09:27	Punt	5 - 9	3:01
MCCALLI	2nd	H43	07:25	Punt	V37	03:35	Punt	6 - 20	3:50
MCCALLI		H27	03:23	Kickoff	V00	01:26	*TOUCHDOWN	5 - 73	1:57
MCCALLI	3rd	H20	07:33	Punt	V00	01:54	*TOUCHDOWN	13 - 80	5:39 .
MCCALLI	4th	V49	11:30	Punt	V00	09:03	*TOUCHDOWN	5 - 49	2:27.
MCCALLI		V27	04:24	Downs	V04	04:09	Fumble	1 - 23	0:15

	1st	2nd	3rd	4th	1st	2nd	
<u>McCallie</u>	Qtr	Qtr	Qtr	Qtr	Half	Half	Total
Time of possession	06:50	08:20	05:39	02:42	15:10	08:21	23:31
3rd down conversions	2-3	1-3	2-3	0-0	3-6	2-3	5-9
Average field position	H25	H35	H20	V38	H29	H48	H36
4th down conversions	0-1	0-0	1-1	0-0	0-1	1-1	1-2

Drive Chart (By Quarter) (Final) MBA vs McCallie (Dec. 5, 2019 at Cookeville, Tenn.)

Drive Started						Drive	e Ended	Consum	ned
Team	Qtr	Spot	Time	Obtained	Spot	Time	How lost	PI - Yds	TOP
MCCALLI	1st	H14	12:00	Kickoff	V45	08:05	Downs	7 - 41	3:55
MBA		V45	08:05	Downs	H47	05:12	Punt	6 - 8	2:53
MCCALLI		H18	05:12	Punt	V48	02:45	Punt	6 - 34	2:27
MBA		V26	02:45	Punt	V28	02:31	Interception	2 - 2	0:14
MCCALLI		V00	02:31	Interception	V00	02:31	*TOUCHDOWN	0 - 0	0:00
MBA		V20	02:31	Kickoff	V27	00:28	Punt	3 - 7	2:03
MCCALLI		H44	00:28	Punt	V47	09:27	Punt	5 - 9	3:01
MBA	2nd	V20	09:27	Punt	V22	07:25	Punt	3 - 2	2:02
MCCALLI		H43	07:25	Punt	V37	03:35	Punt	6 - 20	3:50
MBA		V19	03:35	Punt	H00	03:23	*TOUCHDOWN	1 - 81	0:12
MCCALLI		H27	03:23	Kickoff	V00	01:26	*TOUCHDOWN	5 - 73	1:57
MBA		V26	01:26	Kickoff	V38	00:00	End of half	3 - 12	1:26
MBA	3rd	V19	12:00	Kickoff	H35	07:33	Punt	9 - 46	4:27
MCCALLI		H20	07:33	Punt	V00	01:54	*TOUCHDOWN	13 - 80	5:39.
MBA		80V	01:54	Kickoff	V23	11:30	Punt	6 - 15	2:24
MCCALLI	4th	V49	11:30	Punt	V00	09:03	*TOUCHDOWN	5 - 49	2:27 .
MBA		V15	09:03	Kickoff	V27	04:24	Downs	8 - 12	4:39
MCCALLI		V27	04:24	Downs	V04	04:09	Fumble	1 - 23	0:15
MBA		V05	04:09	Fumble	H37	00:00	End of half	8 - 58	4:09

Play-by-Play Summary (1st quarter) MBA vs McCallie (Dec. 5, 2019 at Cookeville, Tenn.)

McCallie captains: Dougherty, Mitchell, Hardy, Looper MBA captains: Stumb, Mendoza, Turks, Hayworth MBA wins the toss, will defer and defend the south end zone 1-10 MBA 40 MBA ball on MBA40. Schmadtke, Ryan kickoff 50 yards to the MCCALLIE10, Byrd, Thompson return 4 yards to the MCCALLIE14, fumble forced by Holzapfel, G., fumble by Byrd, Thompson recovered by MCCALLIE Byrd, Thompson at MCCALLIE14. 1-10 Mccallie 14 Hardy, DeAngelo pass complete to Rivers, Eric for 15 yards to the MCCALLIE29, 1ST DOWN Р1 MCCALLIE (Turks, Jordan). 1-10 Mccallie 29 Harris, B. rush for 4 yards to the MCCALLIE33 (Gaw, Daniel) Hardy, DeAngelo rush for 14 yards to the MCCALLIE47, 1ST DOWN MCCALLIE (Allocco, D.). R2 2-6 Mccallie 33 Harris, B. rush for 1 yard to the MCCALLIE48 (Stumb, Jake). 1-10 Mccallie 47 2-9 Mccallie 48 Harris, B. rush for 5 yards to the MBA47 (McGuire, Dan; Gaw, Daniel). Harris, B. rush for 2 yards to the MBA45 (Allen, Cole). 3-4 MRA 47 4-2 MBA 45 Harris, B. rush for no gain to the MBA45 (Hayworth, H.). 7 plays, 41 yards, 3:55 MBA drive start at 08:05. 1-10 MBA 45 Wilk, Patrick rush for 2 yards to the MBA47 (May, Michael). 2-8 MBA 47 Reed, Marcel rush for no gain to the MBA47 (Mason, T.J.). 3-8 MBA 47 Reed, Marcel pass complete to Mendoza, Noah for 13 yards to the MCCALLIE40, 1ST DOWN MBA Р1 (Robinson, N.). 1-10 Mccallie 40 Reed, Marcel pass complete to McKennon, Jack for 3 yards to the MCCALLIE37 (Tessmann, J.). Mccallie 37 Wilk, Patrick rush for loss of 1 yard to the MCCALLIE38 (Smith, Adam). 2-7 Reed, Marcel sacked for loss of 9 yards to the MCCALLIE47 (Crowder, Aaron; Smith, Adam). Mccallie 38 4-17 Mccallie 47 Schmadtke, Ryan punt 29 yards to the MCCALLIE18, fair catch by Byrd, Thompson. 6 plays, 8 yards, 2:53 MCCALLIE drive start at 05:12. 1-10 Mccallie 18 Rivers, Eric rush for 9 yards to the MCCALLIE27 (Allen, Cole). 2-1 Mccallie 27 Harris, B. rush for no gain to the MCCALLIE27 (Hayworth, H.). 3-1 Mccallie 27 Hardy, DeAngelo rush for 14 yards to the MCCALLIE41, 1ST DOWN MCCALLIE (Stumb, Jake). R3 1-10 Mccallie 41 Hardy, DeAngelo pass incomplete to Rivers, Eric (Allen, Cole). 2-10 Mccallie 41 Hardy, DeAngelo rush for 3 yards to the MCCALLIE44 (Stumb, Jake; Holzapfel, G.). 3-7 Mccallie 44 Hardy, DeAngelo rush for 8 yards to the MBA48, 1ST DOWN MCCALLIE (Stumb, Jake). R4 Conklin, Jack punt 22 yards to the MBA26, out-of-bounds. 1-10 MBA 48 6 plays, 34 yards, 2:27 MBA drive start at 02:45. Wilk, Patrick rush for 2 yards to the MBA28 (May, Michael). 1-10 MBA 26 2-8 MBA 28 Reed, Marcel pass intercepted by Byrd, Thompson at the MBA32, Byrd, Thompson return 32 yards to the MBAO, TOUCHDOWN, clock 02:31. 2 plays, 2 yards, 0:14 1-G MBA 03 Prescott, A. kick attempt good McCallie 7, MBA 0 Prescott, A. kickoff 60 yards to the MBAO, touchback. MBA drive start at 02:31. Hayles, Rhett rush for loss of 2 yards to the MBA18 (Howard, James; Hardy, Jay). 1-10 MBA 20 2-12 MBA 18 Reed, Marcel pass complete to Herbstreit, Zak for 10 yards to the MBA28 (Byrd, Thompson). **MBA 28** Hayles, Rhett rush for loss of 1 yard to the MBA27 (Mason, T.J.). 3-2 4-3 MBA 27 Schmadtke, Ryan punt 29 yards to the MCCALLIE44, fair catch by Byrd, Thompson. 3 plays, 7 yards, 2:03

MCCALLIE drive start at 00:28.

1-10 Mccallie 44 Harris, B. rush for 6 yards to the 50 yardline (Holzapfel, G.).

END OF 1st QUARTER: McCallie 7, MBA 0

		Time		1st D	owns	6	Conve	rsions			
Quarter Summary	Score	Poss	R	Р	Χ	Т	3rd	4th	Rushing	Passing	Penalties
MBA	0	05:10	0	1	0	1	1-3	0-0	7-(-9)	3-4-1-26	0-0
McCallie	7	06:50	3	1	Ο	4	2-3	0-1	12-66	1-2-0-15	0-0

Quickie Statistics (1st quarter) MBA vs McCallie (Dec. 5, 2019 at Cookeville, Tenn.)

Score

FIRST DOWNS

RUSHES-YARDS (NET)

TOTAL OFFENSE PLAYS-YARDS

PASSING YDS (NET)

Passes Att-Comp-Int

Fumble Returns-Yards

Kickoff Returns-Yards

Punts (Number-Avg)

Fumbles-Lost

02:31

Penalties-Yards

Interception Returns-Yards

Punt Returns-Yards

MBA MCCALLIE

7

4

15

12-66

2-1-0

14-81 0-0

0-0

1-4

1-0

0-0

0 - 7

1-32

1-22.0

0

1

26

7--9

4-3-1

11-17

0-0

0-0

0-0

0-0

0-0

0-0

2-29.0

	Possession Time	05:10	06:50
	Third-Down Conversions	1 of 3	2 of 3
	Fourth-Down Conversions	0 of 0	0 of 1
MBA		McCallie	
Rushing	No. Gain Loss Net TD Lg Avg	Rushing	No. Gain Loss Net TD Lg Avg
Wilk, Patrick	3 4 1 3 0 2 1.0	Hardy, DeAngelo	4 39 0 39 0 14 9.8
Hayles, Rhett	2 0 3 -3 0 0 -1.5	Harris, B.	7 18 0 18 0 6 2.6
Reed, Marcel	2 0 9 -9 0 0 -4.5	Rivers, Eric	1 9 0 9 0 9 9.0
Passing	C-A-I Yds TD Long Sack	Passing	C-A-I Yds TD Long Sack
Reed, Marcel	3-4-1 26 0 13 1	Hardy, DeAngelo	C-A-I Yds TD Long Sack 1-2-0 15 0 15 0
Receiving	No. Yards TD Long	Receiving	No. Yards TD Long
Mendoza, Noah	1 13 0 13	Rivers, Eric	1 15 0 15
Herbstreit, Zak	1 10 0 10	,	
McKennon, Jack	1 3 0 3		
Punting	No. Yds Avg Long In20 TB	Punting	No. Yds Avg Long In20 TB
Schmadtke, Ryan	2 58 29.0 29 1 0	Conklin, Jack	1 22 22.0 22 0 0
Punt Returns	No. Yards TD Long	Punt Returns	No. Yards TD Long
T drit Retains	No. Taras 12 Long	T drit Retains	No. Paras 1D Long
Kick Returns	No. Yards TD Long	Kick Returns	No. Yards TD Long
	_	Byrd, Thompson	1 4 0 4
Tackles	UA-A Total Sacks TFL	Tackles	UA-A Total Sacks TFL
Stumb, Jake	3-1 3.5 0.0 0.0	May, Michael	2-0 2.0 0.0 0.0
Holzapfel, G.	2-1 2.5 0.0 0.0	Mason, T.J.	2-0 2.0 0.0 1.0
Hayworth, H.	2-0 2.0 0.0 0.0	Smith, Adam	1-1 1.5 0.5 1.5
Allen, Cole	2-0 2.0 0.0 0.0	Tessmann, J.	1-0 1.0 0.0 0.0
Otr Time	Scoring Play		V-H

MCCALLIE - Byrd, Thompson 32 yd interception return (Prescott, A. kick)

Play-by-Play Summary (2nd quarter) MBA vs McCallie (Dec. 5, 2019 at Cookeville, Tenn.)

2-4 Mccallie 50 S	Start of 2nd quarter, clock 12:00.	
	Hardy, DeAngelo pass complete to Rivers, Eric for 6 yards to the MBA44, 1ST DOWN MCCALLIE (Stumb, Jake).	P5
1-10 MBA 44	Harris, B. rush for 1 yard to the MBA43 (Endom, John; Jackson, H.).	
	PENALTY MCCALLIE false start (Phillips, Trey) 5 yards to the MBA48.	
	Rivers, Eric rush for 1 yard to the MBA47 (Turks, Jordan; Endom, John). Timeout McCallie, clock 09:41.	
	Hardy, DeAngelo pass incomplete to Rivers, Eric.	
4-13 MBA 47	Conklin, Jack punt 47 yards to the MBAO, touchback.	
MDA drive start at 00.27	5 plays, 9 yards, 3:01	
MBA drive start at 09:27 1-10 MBA 20 Wilk,	Patrick rush for 3 yards to the MBA23 (Tessmann, J.).	
	I, Marcel sacked for loss of 1 yard to the MBA22 (Crowder, Aaron).	
	Patrick rush for no gain to the MBA22 (Howard, James).	
4-8 MBA 22 Schm	nadtke, Ryan punt 35 yards to the MCCALLIE43, fair catch by Byrd, Thompson.	
MCCALLIE drive start at	<i>3 plays, 2 yards, 2:02</i> 07:25	
1-10 Mccallie 43 F	Harris, B. rush for 3 yards to the MCCALLIE46 (Allocco, D.).	
2-7 Mccallie 46 (Cagle, Gavin rush for 1 yard to the MCCALLIE47 (Hayworth, H.).	
	Rivers, Eric rush for 17 yards to the MBA36, 1ST DOWN MCCALLIE (Battle, Maxwell; Holzapfel, G.).	R6
	Cagle, Gavin rush for no gain to the MBA36 (Turks, Jordan; Holzapfel, G.).	
	Hardy, DeAngelo sacked for loss of 6 yards to the MBA42 (Endom, John).	
	Rivers, Eric rush for 5 yards to the MBA37 (Cook, Nasir).	
4-11 MBA 37 (Conklin, Jack punt 18 yards to the MBA19, downed. 6 plays, 20 yards, 3:50	
MBA drive start at 03:35		
	, Marcel pass complete to McKennon, Jack for 81 yards to the MCCALLIEO, 1ST DOWN MBA,	P2
	CHDOWN, clock 03:23.	
1-G Mccallie 03 Bulac	garino, A. kick attempt good. McCallie 7, MBA 7	
	1 play, 81 yards, 0:12	
	nadtke, Ryan kickoff 48 yards to the MCCALLIE12, Byrd, Thompson return 15 yards to the	
MCCA MCCALLIE drive start at	ALLIE27 (Stevens, Turner; Davis, Eli).	
	US.23. Hardy, DeAngelo rush for 3 yards to the MCCALLIE30 (Holzapfel, G.).	
	Hardy, DeAngelo pass complete to Byrd, Thompson for 11 yards to the MCCALLIE41, 1ST DOWN	P7
	MCCALLIE (Cook, Nasir).	
1-10 Mccallie 41 F 2-8 Mccallie 43 F	Hardy, DeAngelo rush for 2 yards to the MCCALLIE43 (Allen, Cole). Hardy, DeAngelo pass complete to Rivers, Eric for 13 yards to the MBA44, 1ST DOWN	P8
	MCCALLIE (Allocco, D.).	РО
	Rivers, Eric rush for 44 yards to the MBAO, 1ST DOWN MCCALLIE, TOUCHDOWN, clock 01:26.	R9
1-G MBA 03 F	Prescott, A. kick attempt good.	
	McCallie 14, MBA 7 5 plays, 73 yards, 1:57	
F	<i>5 plays, 73 yards, 1:57</i> Prescott, A. kickoff 34 yards to the MBA26, fair catch by Herbstreit, Zak.	
MBA drive start at 01:26).	
	, Marcel rush for 20 yards to the MBA46, 1ST DOWN MBA (Byrd, Thompson).	R3
	I, Marcel pass incomplete to Banks, Sam (Byrd, Thompson).	
	l, Marcel sacked for loss of 8 yards to the MBA38 (Hardy, Jay). of half, clock 00:00.	
End	3 plays 12 yards 1:26	

3 plays, 12 yards, 1:26 END OF 2nd QUARTER: McCallie 14, MBA 7

		Time		1st D	owns	5	Conve	rsions			
Quarter Summary	Score	Poss	R	Р	Χ	Т	3rd	4th	Rushing	Passing	Penalties
MBA	7	03:40	1	1	0	2	0-1	0-0	5-14	1-2-0-81	0-0
McCallie	7	08:20	2	3	0	5	1-3	0-0	11-71	3-4-0-30	1-5

Quickie Statistics (Halftime) MBA vs McCallie (Dec. 5, 2019 at Cookeville, Tenn.)

Score

Qtr

Time

2nd 03:23

02:31

01:26

Scoring Play

FIRST DOWNS

RUSHES-YARDS (NET)

TOTAL OFFENSE PLAYS-YARDS

PASSING YDS (NET)

Passes Att-Comp-Int

Fumble Returns-Yards

Kickoff Returns-Yards

Punts (Number-Avg)

Interception Returns-Yards

Punt Returns-Yards

MBA MCCALLIE

14

45

0-0

0-0

2-19

1-32

V-H

0 - 7

7 - 14

7 - 7

3-29.0

23-137

6-4-0

29-182

7

3

12-5

107

0-0

0-0

0-0

0-0

3-31.0

6-4-1

18-112

	Fumbles-Lost	0-0	1-0
	Penalties-Yards	0-0	1-5
	Possession Time	08:50	15:10
	Third-Down Conversions	1 of 4	3 of 6
	Fourth-Down Conversions	0 of 0	0 of 1
MBA		McCallie	
Rushing	No. Gain Loss Net TD Lg Avg	Rushing	No. Gain Loss Net TD Lg Avg
Wilk, Patrick	5 7 1 6 0 3 1.2	Rivers, Eric	5 76 0 76 1 44 15.2
Reed, Marcel	5 20 18 2 0 20 0.4 2 0 3 -3 0 0 -1.5	Hardy, DeAngelo	7 44 6 38 0 14 5.4
Hayles, Rhett	2 0 3 -3 0 0 -1.5	Harris, B.	9 22 0 22 0 6 2.4
		Cagle, Gavin	2 1 0 1 0 1 0.5
Passing	C-A-I Yds TD Long Sack	Passing	C-A-I Yds TD Long Sack
Reed, Marcel	4-6-1 107 1 81 3	Hardy, DeAngelo	4-6-0 45 0 15 1
rtood, maroor	101 107 1 01	riaray, borangolo	
Receiving	No. Yards TD Long	Receiving	No. Yards TD Long
McKennon, Jack	2 84 1 81	Rivers, Eric	3 34 0 15
Mendoza, Noah	1 13 0 13	Byrd, Thompson	1 11 0 11
Herbstreit, Zak	1 10 0 10	·	
Dtim m	No. Vola Aver Land In 20 TD	D the ex	No. Wels Aver Loren Lago. TD
Punting	No. Yds Avg Long In20 TB 3 93 31.0 35 1 0	Punting	No. Yds Avg Long In20 TB 3 87 29.0 47 1 1
Schmadtke, Ryan	3 93 31.0 35 1 0	Conklin, Jack	3 87 29.0 47 1 1
Punt Returns	No. Yards TD Long	Punt Returns	No. Yards TD Long
T diff Retains	140. Taras 12 Long	T drit Retains	140. Faras FB Edity
Kick Returns	No. Yards TD Long	Kick Returns	No. Yards TD Long
		Byrd, Thompson	2 19 0 15
Tackles	UA-A Total Sacks TFL	Tackles	UA-A Total Sacks TFL
Stumb, Jake	4-1 4.5 0.0 0.0	Byrd, Thompson	2-0 2.0 0.0 0.0
Holzapfel, G.	3-3 4.5 0.0 0.0	May, Michael	2-0 2.0 0.0 0.0
Allen, Cole	3-0 3.0 0.0 0.0	Mason, T.J.	2-0 2.0 0.0 1.0
Hayworth, H.	3-0 3.0 0.0 0.0	Tessmann, J.	2-0 2.0 0.0 0.0

MCCALLIE - Byrd, Thompson 32 yd interception return (Prescott, A. kick)

MBA - McKennon, Jack 81 yd pass from Reed, Marcel (Bulagarino, A. kick), 1-81 0:12

MCCALLIE - Rivers, Eric 44 yd run (Prescott, A. kick), 5-73 1:57

Play-by-Play Summary (3rd quarter) MBA vs McCallie (Dec. 5, 2019 at Cookeville, Tenn.)

Start of 3rd quarter, clock 12:00. 3-18 MBA 38 MCCALLIE ball on MCCALLIE40. Prescott, A. kickoff 59 yards to the MBA1, McKennon, Jack return 18 yards to the MBA19 (Crowder, Aaron). MBA drive start at 12:00 1-10 MBA 19 Reed, Marcel pass incomplete to Herbstreit, Zak (Robinson, N.). 2-10 MBA 19 Ρ4 Reed, Marcel pass complete to Herbstreit, Zak for 21 yards to the MBA40, 1ST DOWN MBA (May, Michael; Robinson, N.). 1-10 MBA 40 Reed, Marcel pass incomplete to Mendoza, Noah. Reed, Marcel pass complete to McKennon, Jack for 10 yards to the 50 yardline, 1ST DOWN 2-10 MBA 40 P5 MBA (Byrd, Thompson). 1-10 MBA 50 Reed, Marcel pass complete to Herbstreit, Zak for 13 yards to the MCCALLIE37, 1ST DOWN Р6 MBA (Byrd, Thompson; Tessmann, J.). Wilk, Patrick rush for 15 yards to the MCCALLIE22, 1ST DOWN MBA (Byrd, Thompson). 1-10 Mccallie 37 R7 1-10 Mccallie 22 Reed, Marcel sacked for loss of 6 yards to the MCCALLIE28 (Howard, James) Reed, Marcel pass complete to McKennon, Jack for 1 yard to the MCCALLIE27 (Rivers, 2-16 Mccallie 28 Eric; Robinson, N.). 3-15 Mccallie 27 Reed, Marcel sacked for loss of 8 yards to the MCCALLIE35 (Howard, James). 4-23 Mccallie 35 Tyrone, William punt 35 yards to the MCCALLIEO, touchback. 9 plays, 46 yards, 4:27 MCCALLIE drive start at 07:33. 1-10 Mccallie 20 Rivers, Eric rush for 3 yards to the MCCALLIE23 (Turks, Jordan). Hardy, DeAngelo sacked for loss of 5 yards to the MCCALLIE18 (Holzapfel, G.; Hayworth, H.). Mccallie 23 Hardy, DeAngelo pass complete to Rivers, Eric for 14 yards to the MCCALLIE32, 1ST DOWN P10 3-12 Mccallie 18 MCCALLIE (Allen, Cole). 1-10 Mccallie 32 Hardy, DeAngelo rush for no gain to the MCCALLIE32 (Holzapfel, G.; Gaw, Daniel). Harris, B. rush for 49 yards to the MBA19, 1ST DOWN MCCALLIE (Allen, Cole). 2-10 Mccallie 32 R11 1-10 MBA 19 Harris, B. rush for 5 yards to the MBA14 (Hayworth, H.; Turks, Jordan). 2-5 MBA 14 Hardy, DeAngelo rush for 1 yard to the MBA13 (Allen, Cole). 3-4 MBA 13 Rivers, Eric rush for 2 yards to the MBA11 (Turks, Jordan). 4-2 MBA 11 Harris, B. rush for 7 yards to the MBA4, 1ST DOWN MCCALLIE (Battle, Maxwell). R12 1-G MBA 04 Hardy, DeAngelo rush for no gain to the MBA4 (Stumb, Jake; Allocco, D.), PENALTY MBA face mask 2 yards to the MBA2. 1-G MBA 02 1st and 2. 1-G MBA 02 Harris, B. rush for loss of 3 yards to the MBA5 (Gaw, Daniel). 2-G MBA 05 Hardy, DeAngelo rush for 3 yards to the MBA2 (Holzapfel, G.). 3-G MBA 02 Hardy, DeAngelo rush for 2 yards to the MBAO, TOUCHDOWN, clock 01:54. 1-G MBA 03 Prescott, A. kick attempt good. McCallie 21, MBA 7 13 plays, 80 yards, 5:39 Prescott, A. kickoff 52 yards to the MBA8, out-of-bounds, MBA ball on MBA8. MBA drive start at 01:54. 1-10 MBA 08 Wilk, Patrick rush for 2 yards to the MBA10 (Howard, James). 2-8 MBA 10 Reed, Marcel pass incomplete to Herbstreit, Zak. 3-8 MBA 10 Reed, Marcel pass complete to Herbstreit, Zak for 16 yards to the MBA26, 1ST DOWN MBA P8 (Rivers, Eric). 1-10 MBA 26 Reed, Marcel pass incomplete to Mendoza, Noah. 2-10 MBA 26 Timeout MBA, clock 00:22. 2-10 MBA 26 Reed, Marcel sacked for loss of 8 yards to the MBA18 (Mason, T.J.; Smith, Adam). END OF 3rd QUARTER: McCallie 21, MBA 7

		Time		1st D	owns	;	Conver	sions			
Quarter Summary	Score	Poss	R	Р	Χ	Т	3rd	4th	Rushing	Passing	Penalties
MBA	0	06:21	1	4	0	5	0-1	0-0	5-(-5)	5-9-0-61	1-2
McCallie	7	05:39	2	1	0	3	2-3	1-1	12-64	1-1-0-14	0-0

Quickie Statistics (3rd quarter) MBA vs McCallie (Dec. 5, 2019 at Cookeville, Tenn.)

Score

FIRST DOWNS

RUSHES-YARDS (NET)

TOTAL OFFENSE PLAYS-YARDS

PASSING YDS (NET)

Passes Att-Comp-Int

Fumble Returns-Yards

Kickoff Returns-Yards

Punts (Number-Avg)

Interception Returns-Yards

Punt Returns-Yards

MBA MCCALLIE

21

12

59

0-0

0-0

2-19

1-32

7 - 7

7 - 21

7 - 14

3-29.0

35-201

7-5-0

42-260

7

8

17-0

168

0-0

0-0

0-0

1-18

4-32.0

15-9-1

32-168

	Fumbles-Lost	0-0	1-0
	Penalties-Yards	1-2	1-5
	Possession Time	15:11	20:49
	Third-Down Conversions	2 of 6	5 of 9
	Fourth-Down Conversions	0 of 0	1 of 2
MBA		McCallie	
Rushing	No. Gain Loss Net TD Lg Avg	Rushing	No. Gain Loss Net TD Lg Avg
Wilk, Patrick	7 24 1 23 0 15 3.3	Rivers, Eric	7 81 0 81 1 44 11.6
Hayles, Rhett	2 0 3 -3 0 0 -1.5	Harris, B.	13 83 3 80 0 49 6.2
Reed, Marcel	8 20 40 -20 0 20 -2.5	Hardy, DeAngelo	13 50 11 39 1 14 3.0
		Cagle, Gavin	2 1 0 1 0 1 0.5
Passing	C-A-I Yds TD Long Sack	Passing	C-A-I Yds TD Long Sack
Reed, Marcel	9-15-1 168 1 81 6	Hardy, DeAngelo	5-7-0 59 0 15 2
rtoca, marcor	, 10 1 100 1 01 0	riaray, borangolo	0,000,000
Receiving	No. Yards TD Long	Receiving	No. Yards TD Long
McKennon, Jack	4 95 1 81	Rivers, Eric	4 48 0 15
Herbstreit, Zak	4 60 0 21	Byrd, Thompson	1 11 0 11
Mendoza, Noah	1 13 0 13	,	
Punting	No. Yds Avg Long In20 TB	Punting	No. Yds Avg Long In20 TB
Schmadtke, Ryan	3 93 31.0 35 1 0	Conklin, Jack	3 87 29.0 47 1 1
Tyrone, William	1 35 35.0 35 0 1		
Punt Returns	No. Yards TD Long	Punt Returns	No. Yards TD Long
T drit Retains	TVO. Taras TB Long	T diff (Ctdiff)	TVO. Taras TD Long
Kick Returns	No. Yards TD Long	Kick Returns	No. Yards TD Long
McKennon, Jack	1 18 0 18	Byrd, Thompson	2 19 0 15
Tackles	UA-A Total Sacks TFL	Tackles	UA-A Total Sacks TFL
Holzapfel, G.	4-5 6.5 0.5 0.5	Byrd, Thompson	4-1 4.5 0.0 0.0
Allen, Cole	6-0 6.0 0.0 0.0	Howard, James	4-1 4.5 2.0 2.5
Stumb, Jake	4-2 5.0 0.0 0.0	Mason, T.J.	2-1 2.5 0.5 1.5
Turks, Jordan	3-3 4.5 0.0 0.0	May, Michael	2-1 2.5 0.0 0.0
Qtr Time	Scoring Play		V-H
Otr Time 1st 02:31	MCCALLIE - Byrd, Thompson 32 yd inte	rception return (Pres	
131 02.01	Wide it is a second of the sec	i ooption i otanii (i i o	300 tt, 7tt 1010)

MBA - McKennon, Jack 81 yd pass from Reed, Marcel (Bulagarino, A. kick), 1-81 0:12

MCCALLIE - Rivers, Eric 44 yd run (Prescott, A. kick), 5-73 1:57

MCCALLIE - Hardy, DeAngelo 2 yd run (Prescott, A. kick), 13-80 5:39

2nd 03:23

01:26 3rd 01:54

Play-by-Play Summary (4th quarter) MBA vs McCallie (Dec. 5, 2019 at Cookeville, Tenn.)

3-18 MBA 18 3-18 MBA 18	Start of 4th quarter, clock 12:00. McKennon, Jack rush for 5 yards to the MBA23 (Looper, Chase).	
4-13 MBA 23	Schmadtke, Ryan punt 26 yards to the MBA49, fair catch by Byrd, Thompson.	
MCCALLIE drive sta	6 plays, 15 yards, 2:24 art at 11:30	
1-10 MBA 49		R13
1-10 MBA 16		
2-4 MBA 10	, , , , , , , , , , , , , , , , , , ,	R14
4.0. 140.4.00	Jordan).	
1-G MBA 03		
2-G MBA 01 1-G MBA 03	j. j	
I-G IVIDA US	McCallie 28, MBA 7	
	5 plays, 49 yards, 2:27	
	Prescott, A. kickoff 56 yards to the MBA4, McKennon, Jack return 21 yards to the MBA25	
	(Crowder, Aaron), PENALTY MBA illegal block 10 yards to the MBA15, 1st and 10, MBA ball	
	on MBA15.	
MBA drive start at		
1-10 MBA 15	Hayles, Rhett rush for 2 yards to the MBA17 (Robinson, N.).	
2-8 MBA 17	Reed, Marcel pass complete to Banks, Sam for 10 yards to the MBA27 (Robinson, N.), PENALTY MBA holding (Buntin, Gaits) 12 yards to the MBA5, NO PLAY.	
2-20 MBA 05	Wilk, Patrick rush for 16 yards to the MBA21 (Tessmann, J.).	
3-4 MBA 21	Banks, Sam pass incomplete to Mendoza, Noah, QB hurry by Jones, Caleb.	
4-4 MBA 21	Reed, Marcel pass complete to Mendoza, Noah for 10 yards to the MBA31, 1ST DOWN MBA (May,	P9
	Michael).	
1-10 MBA 31	Reed, Marcel rush for 1 yard to the MBA32 (Tessmann, J.).	
2-9 MBA 32	Reed, Marcel sacked for loss of 2 yards to the MBA30 (Crowder, Aaron).	
3-11 MBA 30	Reed, Marcel pass complete to Wilk, Patrick for 1 yard to the MBA31 (Mason, T.J.).	
4-10 MBA 31	Tyrone, William sacked for loss of 4 yards to the MBA27 (Hardy, Jay).	
MCCALLIE drive sta	8 plays, 12 yards, 4:39	
1-10 MBA 27		
T TO MBACE	Hardy, DeAngelo recovered by MBA Cook, Nasir at MBA4, Cook, Nasir for 1 yard to the MBA5. 1 play, 23 yards, 0:15	
MBA drive start at	04:09, MBA ball on MBA5.	
1-10 MBA 05	Tyrone, William rush for 5 yards to the MBA10 (Robinson, N.).	
2-5 MBA 10	Tyrone, William rush for no gain to the MBA10 (Mason, T.J.).	
3-5 MBA 10	Tyrone, William pass complete to Mendoza, Noah for 19 yards to the MBA29, 1ST DOWN MBA (Mitchell, Manny).	P10
1-10 MBA 29	McKennon, Jack rush for 5 yards to the MBA34 (Robinson, N.).	
2-5 MBA 34	Tyrone, William rush for 3 yards to the MBA37 (Crowder, Aaron).	D11
3-2 MBA 37 1-10 MBA 45	Wilk, Patrick rush for 8 yards to the MBA45, 1ST DOWN MBA (Crowder, Aaron). Tyrone, William rush for 10 yards to the MCCALLIE45, 1ST DOWN MBA (Crowder, Aaron),	R11 X13
1-10 IVIBA 45	PENALTY MCCALLIE personal foul (Crowder, Aaron) 15 yards to the MCCALLIE30, 1ST DOWN MBA.	X13
1-10 Mccallie 30	1st and 10.	
1-10 Mccallie 30	Tyrone, William sacked for loss of 7 yards to the MCCALLIE37 (Smith, Adam).	
	End of game, clock 00:00.	
	8 plays, 58 yards, 4:09	
	FINAL SCORE: McCallie 28, MBA 7	

Time 1st Downs Conversions Quarter Summary Score Rushing Penalties Passing 2 2 0 MBA 0 09:18 2-5 1-2 13-42 3-4-0-30 2-22 McCallie 7 02:42 0 0-0 0-0 6-72 0-0-0-0 1-15

Quickie Statistics (4th quarter) MBA vs McCallie (Dec. 5, 2019 at Cookeville, Tenn.)

Score

09:03

4th

FIRST DOWNS

RUSHES-YARDS (NET)

TOTAL OFFENSE PLAYS-YARDS

PASSING YDS (NET)

Fumble Returns-Yards

Kickoff Returns-Yards

Punts (Number-Avg)

Interception Returns-Yards

Punt Returns-Yards

Passes Att-Comp-Int

MBA MCCALLIE

28

14

59

0-0

0-0

2-19

1-32

7 - 28

3-29.0

41-273

7-5-0

48-332

7

13

198

1-1

0-0

0-0

2-39

5-30.8

30-42

19-12-1

49-240

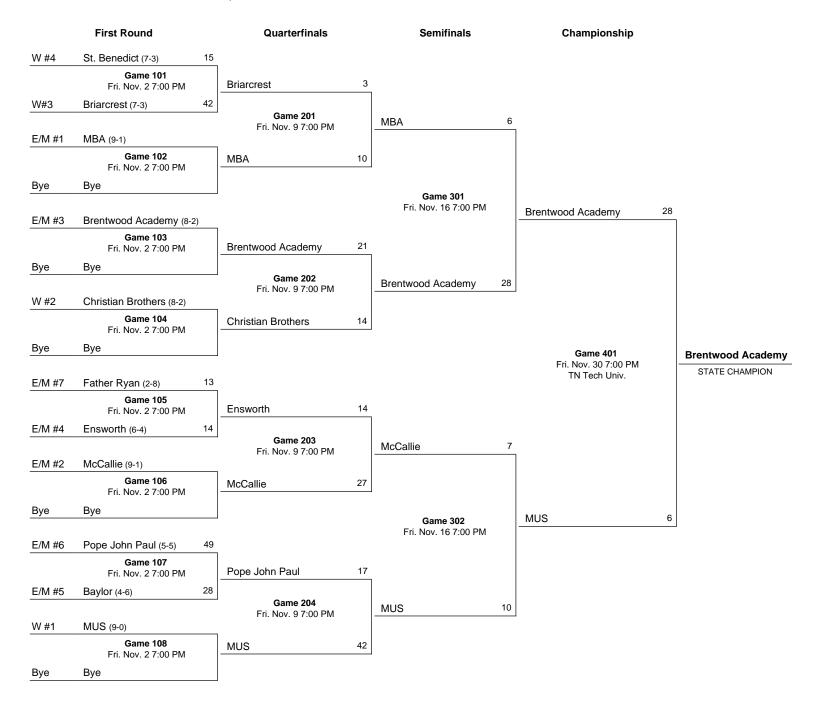
	Fumbles-Lost Penalties-Yards Possession Time Third-Down Conversions Fourth-Down Conversions	5-30.8 0-0 3-24 24:29 4 of 11 1 of 2	3-29.0 2-1 2-20 23:31 5 of 9 1 of 2	
MBA	Fourth-Down Conversions	McCallie	1 01 2	
	No Color Lord Not TD Lor Aven		NI- Calla I and NI-t TI	D. I A
Rushing Wilk, Patrick	No. Gain Loss Net TD Lg Avg 9 48 1 47 0 16 5.2	Rushing Hardy, DeAngelo	No. Gain Loss Net TI 17 114 11 103	D Lg Avg 2 33 6.1
McKennon, Jack	2 10 0 10 0 5 5.0	Harris, B.		0 49 5.9
Tyrone, William	6 18 11 7 0 10 1.2	Rivers, Eric		1 44 11.6
Hayles, Rhett	3 2 3 -1 0 2 -0.3	Cagle, Gavin		0 1 0.5
Passing	C-A-I Yds TD Long Sack	Passing	C-A-I Yds TD L	ong Sack
Reed, Marcel	<u> </u>	Hardy, DeAngelo	5-7-0 59 0	ong Sack 15 2
Tyrone, William	1-1-0 19 0 19 2	riaray, beringelo	3, 6 3, 6	10 2
•		Deschules	Ne Vende TD Lee	•
Receiving McKennon, Jack	No. Yards TD Long 4 95 1 81	Receiving Rivers, Eric	No. Yards TD Loi 4 48 0	<u>19</u> 15
Herbstreit, Zak	4 60 0 21	Byrd, Thompson		11
Mendoza, Noah	3 42 0 19	23. a,		
Wilk, Patrick	1 1 0 1			
Punting	No. Yds Avg Long In20 TB	Punting	No. Yds Avg Long	In20 TB
Schmadtke, Ryan	4 119 29.8 35 1 0	Conklin, Jack	3 87 29.0 47	
Tyrone, William	1 35 35.0 35 0 1	,		
Punt Returns	No. Yards TD Long	Punt Returns	No. Yards TD Lor	ng
				
Kick Returns	No. Yards TD Long	Kick Returns	No. Yards TD Lor	
McKennon, Jack	2 39 0 21	Byrd, Thompson	2 19 0	15
Tackles	UA-A Total Sacks TFL	Tackles	UA-A Total Sacks	TFL
Holzapfel, G.	4-5 6.5 0.5 0.5	Crowder, Aaron	7-1 7.5 2.5	2.5
Allen, Cole	6-0 6.0 0.0 0.0	Robinson, N.	4-2 5.0 0.0	0.0
Allocco, D.	4-2 5.0 0.0 0.0	Byrd, Thompson	4-1 4.5 0.0	0.0
Stumb, Jake	4-2 5.0 0.0 0.0	Mason, T.J.	4-1 4.5 0.5	1.5
Otr Time	Scoring Play			V-H
1st 02:31	MCCALLIE - Byrd, Thompson 32 yd inter			0 - 7
2nd 03:23	MBA - McKennon, Jack 81 yd pass from Reed, Marcel (7 - 7
01:26	MCCALLIE - Rivers, Eric 44 yd run (Pres			7 - 14
3rd 01:54	MCCALLIE - Hardy, DeAngelo 1 vd run (7 - 21

MCCALLIE - Hardy, DeAngelo 1 yd run (Prescott, A. kick), 5-49 2:27

2018 Division II Class AAA State Football Playoffs







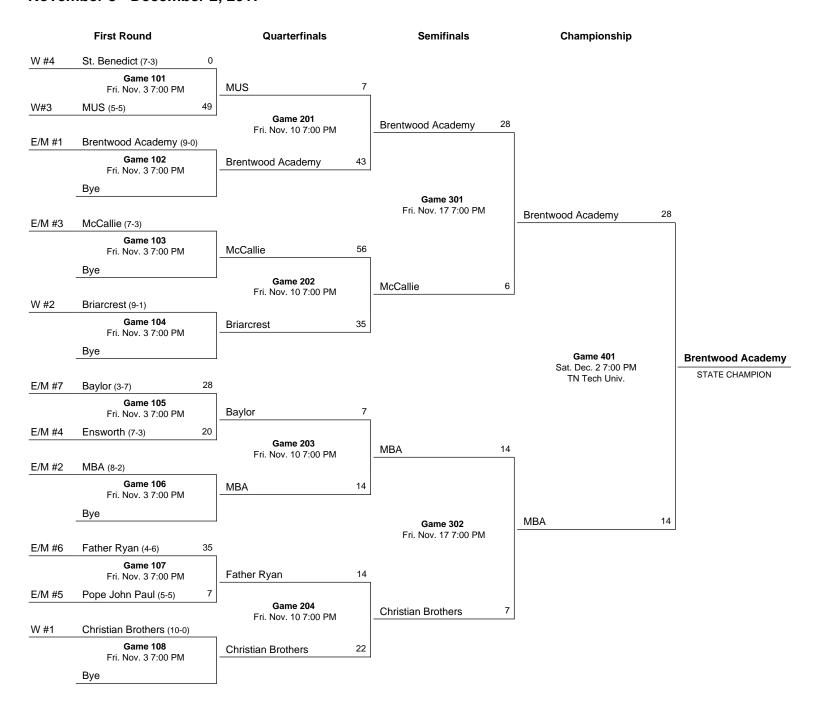
Notes

All times are local time. The bottom of the bracket will host the First Round and Quarterfinal Round. The higher seeded team will host the Semifinal Round. If two schools are the same seed, in even numbered years the bottom team in each bracket shall be host the team.

2017 Division II Class AAA State Football Playoffs



November 3 - December 2, 2017



Notes

All times are local time. The bottom of the bracket will host the First Round and Quarterfinal Round. The higher seeded team will host the Semifinal Round. If two schools are the same seed, in odd numbered years the top team in each bracket shall be host the team.

Scoring Summary (Final) The Automated ScoreBook MBA vs Brentwood Academy (Dec. 2, 2017 at Cookeville, Tenn.)

MBA (10-3) vs. Brentwood Academy (12-0)

Date: Dec. 2, 2017 • Site: Cookeville, Tenn. • Stadium: Tucker Stadium

Attendance:

Score by Quarters	1	2	3	4	Total
MBA	0	7	7	0	14
Brentwood Academy	14	14	0	0	28

Qtr Time	Scoring Play	V-H
1st 09:57	BA - Johnson, Camron 47 yd run (Wilson, Toby kick), 2-47 2:59	0 - 7
06: 34	BA - Pleasant, T 3 yd run (Wilson, Toby kick), 4-55 1:03	0 - 14
2nd 11:09	MBA - McFadden, J. 9 yd pass from Allen, Ty (Massad, Alex kick), 15-79 7:25	7 - 14
07:02	BA - Johnson, Camron 16 yd pass from Schoenwald, G. (Wilson, Toby kick), 10-69 4:07	7 - 21
03:24	BA - Johnson, Camron 19 yd pass from Schoenwald, G. (Wilson, Toby kick), 8-55 2:38	7 - 28
3rd 05:32	MBA - McFadden, J. 11 vd pass from Allen, Tv (Massad, Alex kick), 8-72-3:57	14 - 28

Kickoff time: 7:07 pm • End of Game: 9:34 • Total elapsed time: 2:27

Officials: Referee: Dan Holt; Umpire: Sam. Northcutt; Linesman: Daniel Holt;

Line judge: Phil. Whiteside; Back judge: Jason Hambrick; Field judge: Michael Malone;

Side judge: Alan Lindsey; Center judge: Troy/Pond; Temperature: 44 • Wind: SE 1 mph • Weather: Clear Offensive MVP: Camron Johnson, Brentwood Academy Defensive MVP: Devyn Curtis, Brentwood Academy

Team Statistics (Final) The Automated ScoreBook MBA vs Brentwood Academy (Dec. 2, 2017 at Cookeville, Tenn.)

	MBA	ВА
FIRST DOWNS	18	14
Rushing	9	9
Passing	8	4
Penalty	1	1
NET YARDS RUSHING	93	193
Rushing Attempts	38	31
Average Per Rush	2.4	6.2
Rushing Touchdowns	0	2
Yards Gained Rushing	117	197
Yards Lost Rushing	24	4
NET YARDS PASSING	166	109
Completions-Attempts-Int	17-28-1	9-14-1
Average Per Attempt	5.9	7.8
Average Per Completion	9.8	12.1
Passing Touchdowns	2	2
TOTAL OFFENSE YARDS	259	302
Total offense plays	66	45
Average Gain Per Play	3.9	6.7
Fumbles: Number-Lost	0-0	0-0
Penalties: Number-Yards	3-25	7-52
PUNTS-YARDS	4-117	3-86
Average Yards Per Punt	29.2	28.7
Net Yards Per Punt	29.2	28.7
Inside 20	0	1
50+ Yards	0	0
Touchbacks	0	0
Fair catch	0	1
KICKOFFS-YARDS	3-141	5-294
Average Yards Per Kickoff	47.0	58.8
Net Yards Per Kickoff	37.3	39.8
Touchbacks	0	4
Punt returns: Number-Yards-TD	0-0-0	1-0-0
Average Per Return	0.0	0.0
Kickoff returns: Number-Yds-TD	1-15-0	3-29-0
Average Per Return	15.0	9.7
Interceptions: Number-Yds-TD	1-0-0	1-0-0
Fumble Returns: Number-Yds-TD	0-0-0	0-0-0
Miscellaneous Yards	0	0
Possession Time	27:19	20:41
1st Quarter	7:58	4:02
2nd Quarter	4:49	7:11
3rd Quarter	5:58	6:02
4th Quarter	8:34	3:26
Third-Down Conversions	4 of 12	2 of 7
Fourth-Down Conversions	1 of 3	0 of 1
Red-Zone Scores-Chances	2-3	3-3
Touchdowns	2-3	3-3
Field goals	0-3	0-3
Sacks By: Number-Yards	0-0	3-13
PAT Kicks	2-2	4-4
Field Goals	0-1	0-0
Points off turnovers	0	7

Individual Statistics (Final) The Automated ScoreBook MBA vs Brentwood Academy (Dec. 2, 2017 at Cookeville, Tenn.)

MBA

Brentwood Academy

Rushing McGuire, M. Allen, Ty Dugan, Sam Harris, Brendan Totals	No. Gain Loss Net TD Lg Avg 22 76 9 67 0 13 3.0 14 36 15 21 0 12 1.5 1 3 0 3 0 3 3.0 1 2 0 2 0 2 2.0 38 117 24 93 0 13 2.4	Rushing Pleasant, T Schoenwald, G. Johnson, Camron Annoor, Tahir Totals	No. Gain Loss Net TD Lg Avg 18 67 4 63 1 12 3.5 7 57 0 57 0 25 8.1 1 47 0 47 1 47 47.0 5 26 0 26 0 9 5.2 31 197 4 193 2 47 6.2
Passing Allen, Ty Totals	C-A-I Yds TD Long Sack 17-28-1 166 2 24 3 17-28-1 166 2 24 3	Passing Schoenwald, G. Smith, Harrison Totals	C-A-I Yds TD Long Sack 8-13-1 98 2 23 0 1-1-0 11 0 11 0 9-14-1 109 2 23 0
Receiving McGuire, M. Blackwell, C. McFadden, J. Myers, Braden Totals	No. Yards TD Long 6 36 0 15 5 41 0 20 4 56 2 24 2 33 0 24 17 166 2 24	Receiving Johnson, Camron Archie, Michael Taylor, Daniel Sagan, Preston Totals	No. Yards TD Long 5 76 2 23 2 13 0 8 1 11 0 11 1 9 0 9 9 109 2 23
Punting Allen, Ty Totals	No. Yds Avg Long In20 TB 4 117 29.2 34 0 0 4 117 29.2 34 0 0	Punting Smith, Harrison Totals	No. Yds Avg Long In20 TB 3 86 28.7 40 1 0 3 86 28.7 40 1 0
Returns Pollock, Fenner McGuire, M. Totals	Punt Kickoff Intercept No Yds Lg No Yds Lg No Yds Lg 0 0 0 0 1 0 0 0 0 0 1 0 0 0 0 0 0 0 1 15 15 0 0 0 0 0 0 1 15 15 1 0 0	Returns Taylor, Daniel Sagan, Preston Garlington, K. Totals	Punt Kickoff Intercept No Yds Lg No Yds Lg No Yds Lg 1 0 0 1 7 7 0 0 0 0 0 0 1 12 12 0 0 0 0 0 0 1 10 10 1 0 0 1 0 0 3 29 12 1 0 0
Field goals Massad, Alex	Otr Time Dist Result 2nd 00:00 44 yards Missed	Field goals	Qtr Time Dist Result
Kickoffs Massad, Alex	No. Yards Avg TB OB 3 141 47.0 0 0	Kickoffs Wilson, Toby	No. Yards Avg TB OB 5 294 58.8 4 0
All-purpose McGuire, M. McFadden, J. Blackwell, C. Myers, Braden	Run Rcv KR PR IR Total 67 36 15 0 0 118 0 56 0 0 0 56 0 41 0 0 0 41 0 33 0 0 0 33	All-purpose Johnson, Camron Pleasant, T Schoenwald, G. Annoor, Tahir	Run Rcv KR PR IR Total 47 76 0 0 0 123 63 0 0 0 0 63 57 0 0 0 0 57 26 0 0 0 0 26

 $FUMBLES: \ MBA-None. \ Brentwood \ Academy-None.$

Defensive Statistics (Final) The Automated ScoreBook MBA vs Brentwood Academy (Dec. 2, 2017 at Cookeville, Tenn.)

# MBA	Solo	Ast	Total	Sacks-Yds	TFL-Yds	FF	FR-Yds	Int-Yds	BrUp	Blks	QBH
13 Sullivan, Hugh	7	3	10	-	-		-	-	- Di Op	-	-
50 Hall, Ian	5	2	7	-	1.0-2	-	-	-	-	-	-
10 Graves, H.	3	2	5	-	1.0-1	-	-	_	-	-	-
29 German, Nick	3	1	4	-	-	-	-	-	-	-	-
34 Hannah, Jackson	3	0	3	-	-	-	-	-	-	-	-
11 Pollock, Gordon	3	0	3	-	-	-	-	-	-	-	-
2 Herbstreit, J.	2	1	3	-	-	-	-	-	-	-	-
62 Rutherford, R.	2	1	3	-	0.5-0	-	-	-	-	-	-
33 Garstin, Clay	1	2	3	-	0.5-1	-	-	-	-	-	-
4 Herbstreit, Tye	2	0	2	-	-	-	-	-	-	-	-
3 Maddox, Cooper	1	1	2	-	-	-	-	-	2	-	-
24 Pollock, Fenner	1	0	1	-	-	-	-	1-0	-	-	-
32 Hayworth, H.	0	1	1	-	-	-	-	-	-	-	
Totals	33	14	47	0.0-0	3.0-4	0	0-0	1-0	2	Ω	Ω
			• •		0.0 1	•	0 0		_	•	•
						J				Ü	Ü
# Brentwood Academ	Solo	Ast	Total	Sacks-Yds	TFL-Yds	FF	FR-Yds	Int-Yds	BrUp	Blks	QBH_
# Brentwood Academ 8 Curtis, Devyn	Solo 8	Ast 8	Total 16		TFL-Yds 1.5-1	FF -				Blks -	QBH -
# Brentwood Academ 8 Curtis, Devyn 4 Sirmon, Jackson	Solo 8 5	Ast 8 6	<u>Total</u> 16 11		TFL-Yds 1.5-1 2.5-5	FF - -				Blks - -	QBH - 1
# Brentwood Academ 8 Curtis, Devyn 4 Sirmon, Jackson 55 Gore, Thomas	Solo 8 5 4	Ast 8 6 2	Total : 16	Sacks-Yds - - -	TFL-Yds 1.5-1 2.5-5 2.0-4	FF - - -				BIks - - -	OBH - 1
# Brentwood Academ 8 Curtis, Devyn 4 Sirmon, Jackson 55 Gore, Thomas 9 Knox, Luke	Solo 8 5 4 4	Ast 8 6 2 2	Total : 16		TFL-Yds 1.5-1 2.5-5	FF				Blks	OBH - 1 - 1
# Brentwood Academ 8 Curtis, Devyn 4 Sirmon, Jackson 55 Gore, Thomas 9 Knox, Luke 21 Annoor, Tahir	Solo 8 5 4 4 3	Ast 8 6 2 2 3	Total : 16	Sacks-Yds - - - - 2.0-7	TFL-Yds 1.5-1 2.5-5 2.0-4 2.5-8	FF				Blks	1 - 1 -
# Brentwood Academ 8 Curtis, Devyn 4 Sirmon, Jackson 55 Gore, Thomas 9 Knox, Luke 21 Annoor, Tahir 11 Victory, Jack	Solo 8 5 4 4 3 4	8 6 2 2 3 0	Total : 16	Sacks-Yds - - -	TFL-Yds 1.5-1 2.5-5 2.0-4	FF			BrUp - - - - - -	Blks	QBH - 1 - 1 - 2
# Brentwood Academ 8 Curtis, Devyn 4 Sirmon, Jackson 55 Gore, Thomas 9 Knox, Luke 21 Annoor, Tahir 11 Victory, Jack 28 Taylor, Daniel	Solo 8 5 4 4 3 4 2	Ast 8 6 2 2 3 0	Total 16 11 6 6 6 4 3	Sacks-Yds - - - - 2.0-7	TFL-Yds 1.5-1 2.5-5 2.0-4 2.5-8	FF				BIks	1 - 1 -
# Brentwood Academ 8 Curtis, Devyn 4 Sirmon, Jackson 55 Gore, Thomas 9 Knox, Luke 21 Annoor, Tahir 11 Victory, Jack 28 Taylor, Daniel 58 Spell, Airin	Solo 8 5 4 4 3 4 2	Ast 8 6 2 2 3 0 1 2	Total : 16	Sacks-Yds - - - - 2.0-7	TFL-Yds 1.5-1 2.5-5 2.0-4 2.5-8 - 1.0-6 -	FF			BrUp - - - - - -	BIks	1 - 1 -
# Brentwood Academ 8 Curtis, Devyn 4 Sirmon, Jackson 55 Gore, Thomas 9 Knox, Luke 21 Annoor, Tahir 11 Victory, Jack 28 Taylor, Daniel 58 Spell, Airin 30 Hunt, Michael	Solo 8 5 4 4 3 4 2 1 1	Ast 8 6 2 2 3 0 1 2 2	Total 16 11 6 6 6 4 3 3 3 3	Sacks-Yds - - - - 2.0-7	TFL-Yds 1.5-1 2.5-5 2.0-4 2.5-8	FF			BrUp - - - - - -	Blks	1 - 1 -
# Brentwood Academ 8 Curtis, Devyn 4 Sirmon, Jackson 55 Gore, Thomas 9 Knox, Luke 21 Annoor, Tahir 11 Victory, Jack 28 Taylor, Daniel 58 Spell, Airin 30 Hunt, Michael 27 Johnson, Camron	Solo 8 5 4 4 3 4 2 1 1	8 6 2 2 3 0 1 2 2 0	Total: 16 11 6 6 4 3 3 3 2	Sacks-Yds - - - - 2.0-7	TFL-Yds 1.5-1 2.5-5 2.0-4 2.5-8 - 1.0-6 -	FF			BrUp - - - - - -	Blks	1 - 1 -
# Brentwood Academ 8 Curtis, Devyn 4 Sirmon, Jackson 55 Gore, Thomas 9 Knox, Luke 21 Annoor, Tahir 11 Victory, Jack 28 Taylor, Daniel 58 Spell, Airin 30 Hunt, Michael 27 Johnson, Camron 60 McCoy, Jordan	Solo 8 5 4 4 2 1 1 2 2	8 6 2 2 3 0 1 2 2 0 0 0	Total: 16 11 6 6 4 3 3 3 2 2	Sacks-Yds - - - - 2.0-7	TFL-Yds 1.5-1 2.5-5 2.0-4 2.5-8 - 1.0-6 -	FF		Int-Yds	BrUp 1 1	Blks	1 - 1 -
# Brentwood Academ 8 Curtis, Devyn 4 Sirmon, Jackson 55 Gore, Thomas 9 Knox, Luke 21 Annoor, Tahir 11 Victory, Jack 28 Taylor, Daniel 58 Spell, Airin 30 Hunt, Michael 27 Johnson, Camron	Solo 8 5 4 4 3 4 2 1 1	8 6 2 2 3 0 1 2 2 0	Total: 16 11 6 6 4 3 3 3 2	Sacks-Yds - - - - 2.0-7	TFL-Yds 1.5-1 2.5-5 2.0-4 2.5-8 - 1.0-6 -	FF			BrUp - - - - - -	Blks 0	1 - 1 -

Drive Chart (By Team) (Final) The Automated ScoreBook MBA vs Brentwood Academy (Dec. 2, 2017 at Cookeville, Tenn.)

			Drive S	tarted		Drive Ended			Consumed		
Team	Qtr	Spot	Time	Obtained	Spot	Time	How lost	PI - Yds	TOP		
MBA	1st	M20	12:00	Kickoff	M20	10:36	Interception	3 - 0	1:24		
MBA		M35	09:57	Kickoff	M32	07:37	Punt	3 - (3)	2:20		
MBA		M21	06:34	Kickoff	B00	11:09	*TOUCHDOWN	15 - 79	7:25 .		
MBA	2nd	M20	07:02	Kickoff	M21	06:02	Punt	3 - 1	1:00		
MBA		M20	03:24	Kickoff	M32	01:05	Punt	7 - 12	2:19		
MBA		B46	00:39	Interception	B27	00:00	Missed FG	5 - 19	0:39		
MBA	3rd	M28	09:29	Downs	B00	05:32	*TOUCHDOWN	8 - 72	3:57 .		
MBA		M34	03:23	Punt	M31	01:22	Punt	3 - (3)	2:01		
MBA	4th	M14	11:44	Punt	B42	06:37	Downs	12 - 44	5:07		
MBA		M45	05:02	Punt	B05	01:35	Downs	8 - 50	3:27 .		

	1st	2nd	3rd	4th	1st	2nd	
MBA	Qtr	Qtr	Qtr	Qtr	Half	Half	Total
Time of possession	07:58	04:49	05:58	08:34	12:47	14:32	27:19
3rd down conversions	1-4	0-2	1-2	2-4	1-6	3-6	4-12
Average field position	M20	M31	M31	M29	M27	M30	M28
4th down conversions	1-1	0-0	0-0	0-2	1-1	0-2	1-3

	Drive Started					Driv	e Ended	Consumed		
Team	Qtr	Spot	Time	Obtained	Spot	Time	How lost	PI - Yds	TOP	
BA	1st	M47	10:36	Interception	MOO	07:37	*TOUCHDOWN	2 - 47	2:59	
BA		B45	07:37	Punt	MOO	06:34	*TOUCHDOWN	4 - 55	1:03.	
BA	2nd	B31	11:09	Kickoff	MOO	07:02	*TOUCHDOWN	10 - 69	4:07 .	
BA		B45	06:02	Punt	MOO	03:24	*TOUCHDOWN	8 - 55	2:38.	
BA		B35	01:05	Punt	B40	00:39	Interception	2 - 5	0:26	
BA		B20	00:00	Missed FG	B20	00:00	End of half	0 - 0	0:00	
BA	3rd	B17	12:00	Kickoff	M33	09:29	Downs	7 - 50	2:31	
BA		B20	05:32	Kickoff	B29	03:23	Punt	3 - 9	2:09	
BA		B42	01:22	Punt	B46	11:44	Punt	3 - 4	1:38	
BA	4th	B42	06:37	Downs	B46	05:02	Punt	3 - 4	1:35	
ВА		B05	01:35	Downs	B09	00:00	End of half	3 - 4	1:35	

	1st	2nd	3rd	4th	1st	2nd	
Brentwood Academy	Qtr	Qtr	Qtr	Qtr	Half	Half	Total
Time of possession	04:02	07:11	06:02	03:26	11:13	09:28	20:41
3rd down conversions	0-0	2-2	0-2	0-3	2-2	0-5	2-7
Average field position	B49	B37	B26	B23	B41	B25	B33
4th down conversions	0-0	0-0	0-1	0-0	0-0	0-1	0-1

Drive Chart (By Quarter) (Final) The Automated ScoreBook MBA vs Brentwood Academy (Dec. 2, 2017 at Cookeville, Tenn.)

	Drive Started			tarted		Drive	e Ended	Consumed		
Team	Qtr	Spot	Time	Obtained	Spot	Time	How lost	PI - Yds	TOP	
MBA	1st	M20	12:00	Kickoff	M20	10:36	Interception	3 - 0	1:24	
BA		M47	10:36	Interception	MOO	07:37	*TOUCHDOWN	2 - 47	2:59	
MBA		M35	09:57	Kickoff	M32	07:37	Punt	3 - (3)	2:20	
BA		B45	07:37	Punt	MOO	06:34	*TOUCHDOWN	4 - 55	1:03.	
MBA		M21	06:34	Kickoff	B00	11:09	*TOUCHDOWN	15 - 79	7:25 .	
BA	2nd	B31	11:09	Kickoff	MOO	07:02	*TOUCHDOWN	10 - 69	4:07.	
MBA		M20	07:02	Kickoff	M21	06:02	Punt	3 - 1	1:00	
BA		B45	06:02	Punt	MOO	03:24	*TOUCHDOWN	8 - 55	2:38.	
MBA		M20	03:24	Kickoff	M32	01:05	Punt	7 - 12	2:19	
BA		B35	01:05	Punt	B40	00:39	Interception	2 - 5	0:26	
MBA		B46	00:39	Interception	B27	00:00	Missed FG	5 - 19	0:39	
BA		B20	00:00	Missed FG	B20	00:00	End of half	0 - 0	0:00	
BA	3rd	B17	12:00	Kickoff	M33	09:29	Downs	7 - 50	2:31	
MBA		M28	09:29	Downs	B00	05:32	*TOUCHDOWN	8 - 72	3:57.	
BA		B20	05:32	Kickoff	B29	03:23	Punt	3 - 9	2:09	
MBA		M34	03:23	Punt	M31	01:22	Punt	3 - (3)	2:01	
BA		B42	01:22	Punt	B46	11:44	Punt	3 - 4	1:38	
MBA	4th	M14	11:44	Punt	B42	06:37	Downs	12 - 44	5:07	
BA		B42	06:37	Downs	B46	05:02	Punt	3 - 4	1:35	
MBA		M45	05:02	Punt	B05	01:35	Downs	8 - 50	3:27 .	
BA		B05	01:35	Downs	B09	00:00	End of half	3 - 4	1:35	

Play-by-Play Summary (1st quarter) MBA vs Brentwood Academy (Dec. 2, 2017 at Cookeville, Tenn.)

,	Academy 17, 39, 23, 8; MBA 6, 11, 15	
	wins toss & defers; MBA to receive, defend north goa	
1-10 MBA 40	BA ball on BA40. Wilson Taby kickoff 60 yards to the MBA0, toyahbadk	
1-10 MBA 20	Wilson, Toby kickoff 60 yards to the MBAO, touchback. McGuire, M. rush for 2 yards to the MBA22 (Sirmon, Jackson; Curtis, Devyn).	
2-8 MBA 22	McGuire, M. rush for loss of 2 yards to the MBA22 (Girnoll, Jackson, Curtis, Devyri).	
3-10 MBA 20	Allen, Ty pass intercepted by Garlington, K. at the MBA47, Garlington, K. return 0 yards	
3 10 MB/(20	to the MBA47.	
	3 plays, 0 yards, 1:24	
BRENTWOOD ACAE	DEMY drive start at 10:36.	
1-10 MBA 47	Schoenwald, G. pass complete to Johnson, Camron for no gain to the MBA47 (Maddox,	
	Cooper;Hall, Ian).	
2-10 MBA 47		R1
1-G MBA 03		
	Brentwood Academy 7, MBA 0	
	2 plays, 47 yards, 2:59	
	Wilson, Toby kickoff 60 yards to the MBAO, touchback, PENALTY BA personal foul (Lovins, Aaron) 15 yards to the MBA35, 1st and 10, MBA ball on MBA35.	
1-10 MBA 35	MBA ball on MBA35.	
1-10 MBA 35	McGuire, M. rush for 5 yards to the MBA40 (Annoor, Tahir; Gore, Thomas).	
2-5 MBA 40	McGuire, M. rush for loss of 2 yards to the MBA38 (Sirmon, Jackson).	
3-7 MBA 38	Allen, Ty sacked for loss of 6 yards to the MBA32 (Knox, Luke).	
4-13 MBA 32	Allen, Ty punt 23 yards to the BA45, downed.	
	3 plays, minus 3 yards, 2:20	
BRENTWOOD ACAE	DEMY drive start at 07:37.	
1-10 BA 45	Schoenwald, G. pass complete to Johnson, Camron for 18 yards to the MBA37, 1ST DOWN BA	P2
	(Hall, Ian).	
1-10 MBA 37		
2-1 MBA 28		R3
1-G MBA 03		
1-G MBA 03		
1-G MBA 08	Wilson, Toby kick attempt good. Brentwood Academy 14, MBA 0	
	4 plays, 55 yards, 1:03	
	Wilson, Toby kickoff 54 yards to the MBA6, McGuire, M. return 15 yards to the MBA21	
	(Curtis, Devyn).	
MBA drive start at		
1-10 MBA 21	McGuire, M. rush for 8 yards to the MBA29 (Johnson, Camron).	
2-2 MBA 29	Allen, Ty rush for 1 yard to the MBA30 (Sirmon, Jackson; Curtis, Devyn).	
3-1 MBA 30	McGuire, M. rush for no gain to the MBA30 (Gore, Thomas).	
4-1 MBA 30	Timeout MBA, clock 04:30.	
4-1 MBA 30	Allen, Ty rush for 1 yard to the MBA31, 1ST DOWN MBA (McCoy, Jordan).	R1
1-10 MBA 31	Allen, Ty pass complete to Blackwell, C. for 7 yards to the MBA38 (Annoor, Tahir).	DO
2-3 MBA 38	McGuire, M. rush for 6 yards to the MBA44, 1ST DOWN MBA (Curtis, Devyn; Knox, Luke).	R2
1-10 MBA 44	McGuire, M. rush for 6 yards to the 50 yardline (Gore, Thomas). McGuire, M. rush for 4 yards to the BA46, 1ST DOWN MBA (Curtis, Devyn).	Do
2-4 MBA 50 1-10 BA 46	McGuire, M. rush for loss of 2 yards to the BA48 (Gore, Thomas), PENALTY BA face mask	R3
1-10 DA 40	(Hunt, Michael) 5 yards to the BA43.	
1-7 BA 43	1st and 7.	
1-7 BA 43	Harris, Brendan rush for 2 yards to the BA41 (Sirmon, Jackson; Curtis, Devyn).	
2-5 BA 41	Allen, Ty rush for no gain to the BA41 (Knox, Luke).	
3-5 BA 41	Allen, Ty pass complete to McGuire, M. for 7 yards to the BA34, 1ST DOWN MBA (Sirmon,	P4
	Jackson).	
	END OF 1st QUARTER: Brentwood Academy 14, MBA 0	

		Time		1st D	owns	6	Conver	sions			
Quarter Summary	Score	Poss	R	Ρ	Χ	Т	3rd	4th	Rushing	Passing	Penalties
MBA	0	07:58	3	1	0	4	0-2	0-0	15-23	2-3-1-14	0-0
Brentwood Academy	14	04:02	2	1	Ο	3	0-0	0-0	3-75	3-3-0-27	3-25

Quickie Statistics (1st quarter) MBA vs Brentwood Academy (Dec. 2, 2017 at Cookeville, Tenn.)

	MBA	BA
Score	0	14
FIRST DOWNS	4	3
RUSHES-YARDS (NET)	15-23	3-75
PASSING YDS (NET)	14	27
Passes Att-Comp-Int	3-2-1	3-3-0
TOTAL OFFENSE PLAYS-YARDS	18-37	6-102
Fumble Returns-Yards	0-0	0-0
Punt Returns-Yards	0-0	0-0
Kickoff Returns-Yards	1-15	0-0
Interception Returns-Yards	0-0	1-0
Punts (Number-Avg)	1-23.0	0-0.0
Fumbles-Lost	0-0	0-0
Penalties-Yards	0-0	3-25
Possession Time	07:58	04:02
Third-Down Conversions	1 of 4	0 of 0
Fourth-Down Conversions	1 of 1	0 of 0

MBA		Brentwood Aca	demy
Rushing McGuire, M. Harris, Brendan Allen, Ty	No. Gain Loss Net TD Lg Avg 10 31 6 25 0 8 2.5 1 2 0 2 0 2 2.0 4 2 6 -4 0 1 -1.0	Rushing Johnson, Camron Schoenwald, G. Pleasant, T	No. Gain Loss Net TD Lg Avg 1 47 0 47 1 47 47.0 1 25 0 25 0 25 25.0 1 3 0 3 1 3 3.0
Passing Allen, Ty	C-A-I Yds TD Long Sack 2-3-1 14 0 7 1	Passing Schoenwald, G.	C-A-I Yds TD Long Sack 3-3-0 27 0 18 0
Receiving Blackwell, C. McGuire, M.	No. Yards TD Long 1 7 0 7 1 7 0 7	Receiving Johnson, Camron Sagan, Preston	No. Yards TD Long 2 18 0 18 1 9 0 9
Punting Allen, Ty	No. Yds Avg Long In20 TB 1 23 23.0 23 0 0	Punting	No. Yds Avg Long In20 TB
Punt Returns	No. Yards TD Long	Punt Returns	No. Yards TD Long
Kick Returns McGuire, M.	No. Yards TD Long 1 15 0 15	Kick Returns	No. Yards TD Long
Tackles	UA-A Total Sacks TFL	Tackles	UA-A Total Sacks TFL
Hall, Ian	2-1 3 0.0 0.0	Curtis, Devyn	2-4 6 0.0 0.0
German, Nick	1-0 1 0.0 0.0	Gore, Thomas	4-1 5 0.0 2.0
Maddox, Cooper	0-1 1 0.0 0.0	Sirmon, Jackson	2-3 5 0.0 1.0
		Knox, Luke	2-1 3 1.0 1.0
Otr Time	Scoring Play		V-H
1st 09:57	BA - Johnson, Camron 47 yd run (Wilso		
06:34	BA - Pleasant, T 3 yd run (Wilson, Toby	kick), 4-55 1:03	0 - 14

Play-by-Play Summary (2nd quarter) MBA vs Brentwood Academy (Dec. 2, 2017 at Cookeville, Tenn.)

1-10 BA 34	Start of 2nd quarter, clock 12:00.	
1-10 BA 34	Allen, Ty pass complete to McFadden, J. for 24 yards to the BA10, 1ST DOWN MBA	P5
1.0 01.10	(Garlington, K.).	
1-G BA 10 2-G BA 09	McGuire, M. rush for 1 yard to the BA9 (Curtis, Devyn). Allen, Ty pass complete to McFadden, J. for 9 yards to the BA0, TOUCHDOWN, clock 11:09.	
1-G BA 03	Massad, Alex kick attempt good.	
1 6 6/1 65	Brentwood Academy 14, MBA 7	
	15 plays, 79 yards, 7:25	
	Massad, Alex kickoff 39 yards to the BA21, Garlington, K. return 10 yards to the BA31	
	(Sullivan, Hugh).	
	DEMY drive start at 11:09.	
1-10 BA 31	PENALTY BA false start (Collins, Will) 5 yards to the BA26.	
1-15 BA 26	Pleasant, T rush for 11 yards to the BA37 (Sullivan, Hugh).	
2-4 BA 37 2-9 BA 32	PENALTY BA false start (Collins, Will) 5 yards to the BA32. School world Consist complete to Archie Michael for 8 yards to the BA40, out of bounds.	
2-9 DA 32	Schoenwald, G. pass complete to Archie, Michael for 8 yards to the BA40, out-of-bounds (Sullivan, Hugh).	
3-1 BA 40	Pleasant, T rush for 5 yards to the BA45, 1ST DOWN BA (Graves, H.).	R4
1-10 BA 45	Pleasant, T rush for 1 yard to the BA46 (Maddox, Cooper).	
2-9 BA 46	Pleasant, T rush for 4 yards to the 50 yardline (Sullivan, Hugh), PENALTY MBA personal	X5
	foul (Sullivan, Hugh) 15 yards to the MBA35, 1ST DOWN BA.	
1-10 MBA 35		
1-10 MBA 35	· · · · · · · · · · · · · · · · · · ·	
2-5 MBA 30		R6
1-10 MBA 23		
2-6 MBA 19 3-3 MBA 16	• • • • • • • • • • • • • • • • • • • •	P7
3-3 IVIDA TO	TOUCHDOWN, clock 07:02.	Г/
1-G MBA 03		
1 0 111271 00	Brentwood Academy 21, MBA 7	
	10 plays, 69 yards, 4:07	
	Wilson, Toby kickoff 60 yards to the MBAO, touchback.	
MBA drive start at		
1-10 MBA 20	Allen, Ty rush for 1 yard to the MBA21 (Victory, Jack).	
2-9 MBA 21	Allen, Ty pass incomplete to Blackwell, C. (Garlington, K.).	
3-9 MBA 21 4-9 MBA 21	Allen, Ty pass incomplete to Myers, Braden (Spell, Airin), QB hurry by Knox, Luke. Allen, Ty punt 34 yards to the BA45, Taylor, Daniel return 0 yards to the BA45 (Sullivan,	
4-9 IVIDA 2 I	Hugh).	
	3 plays, 1 yard, 1:00	
BRENTWOOD ACAI	DEMY drive start at 06:02.	
1-10 BA 45	Annoor, Tahir rush for 3 yards to the BA48 (Pollock, Gordon).	
2-7 BA 48	Annoor, Tahir rush for 9 yards to the MBA43, 1ST DOWN BA (Hall, Ian).	R8
1-10 MBA 43		
2-3 MBA 36		R9
1-10 MBA 28		D10
2-10 MBA 28		R10
1-10 MBA 17 2-12 MBA 19		P11
Z-12 WDA 17	TOUCHDOWN, clock 03:24.	
1-G MBA 03		
	Brentwood Academy 28, MBA 7	
	8 plays, 55 yards, 2:38	
	Wilson, Toby kickoff 60 yards to the MBAO, touchback.	
MBA drive start at		
1-10 MBA 20	McGuire, M. rush for 5 yards to the MBA25 (Sirmon, Jackson; Taylor, Daniel).	D/
2-5 MBA 25 1-10 MBA 30	McGuire, M. rush for 5 yards to the MBA30, 1ST DOWN MBA, out-of-bounds (Annoor, Tahir). McGuire, M. rush for 4 yards to the MBA34 (Sirmon, Jackson; Annoor, Tahir).	R6
2-6 MBA 34	Timeout Brentwood Academy, clock 02:20.	
2-6 MBA 34	Allen, Ty rush for 6 yards to the MBA40, 1ST DOWN MBA (Curtis, Devyn).	R7
1-10 MBA 40	Timeout Brentwood Academy, clock 02:13.	
1-10 MBA 40	Allen, Ty pass incomplete to Blackwell, C. (Taylor, Daniel).	
2-10 MBA 40	Allen, Ty sacked for loss of 6 yards to the MBA34 (Victory, Jack).	
3-16 MBA 34	Timeout Brentwood Academy, clock 02:00.	
3-16 MBA 34	Allen, Ty pass complete to McGuire, M. for loss of 2 yards to the MBA32.	
4-18 MBA 32	Allen, Ty punt 33 yards to the BA35, downed.	
RDENITIMOOD ACAI	<i>7 plays, 12 yards, 2:19</i> DEMY drive start at 01:05.	
1-10 BA 35	Schoenwald, G. pass complete to Archie, Michael for 5 yards to the BA40 (Pollock, Fenner).	
2-5 BA 40	Schoenwald, G. pass intercepted by Pollock, Fenner at the BA46, Pollock, Fenner return 0	
2 3 271 10	vards to the BA46.	

yards to the BA46.

Play-by-Play Summary (2nd quarter) MBA vs Brentwood Academy (Dec. 2, 2017 at Cookeville, Tenn.)

2 plays, 5 yards, 0:26

		2 plays, 5 yalus, 0.20	
MBA c	lrive start at	00:39.	
1-10	D BA 46	Allen, Ty pass complete to Blackwell, C. for 6 yards to the BA40 (Victory, Jack).	
2-4	BA 40	Timeout MBA, clock 00:29.	
2-4	BA 40	Allen, Ty pass complete to McGuire, M. for 15 yards to the BA25, 1ST DOWN MBA (Johnson,	P8
		Camron).	
1-10) BA 25	PENALTY MBA illegal procedure 5 yards to the BA30.	
1-1	5 BA 30	Timeout MBA, clock 00:18.	
1-1	5 BA 30	Allen, Ty pass incomplete to Herbstreit, Tye.	
2-1	5 BA 30	Allen, Ty pass complete to Blackwell, C. for 3 yards to the BA27, out-of-bounds (Taylor,	
		Daniel), QB hurry by Sirmon, Jackson.	
3-12	2 BA 27	Massad, Alex field goal attempt from 44 MISSED - wide left, spot at BA20, clock 00:00.	
		5 plays, 19 yards, 0:39	

End of half, clock 00:00. END OF 2nd QUARTER: Brentwood Academy 28, MBA 7

		Time		1st D	owns	;	Conversi	ons			
Quarter Summary	Score	Poss	R	Р	Χ	Т	3rd 4	lth .	Rushing	Passing	Penalties
MBA	7	04:10	2	2	0	4	0-2	0-0	7-16	6-10-0-55	2-20
Brentwood Academy	14	07:11	5	2	1	8	2-2)-O	14-76	4-6-1-48	2-10

Quickie Statistics (Halftime) MBA vs Brentwood Academy (Dec. 2, 2017 at Cookeville, Tenn.)

	MBA	BA
Score	7	28
FIRST DOWNS	8	11
RUSHES-YARDS (NET)	22-39	17-151
PASSING YDS (NET)	69	75
Passes Att-Comp-Int	13-8-1	9-7-1
TOTAL OFFENSE PLAYS-YARDS	35-108	26-226
Fumble Returns-Yards	0-0	0-0
Punt Returns-Yards	0-0	1-0
Kickoff Returns-Yards	1-15	1-10
Interception Returns-Yards	1-0	1-0
Punts (Number-Avg)	3-30.0	0-0.0
Fumbles-Lost	0-0	0-0
Penalties-Yards	2-20	5-35
Possession Time	12:08	11:13
Third-Down Conversions	1 of 6	2 of 2
Fourth-Down Conversions	1 of 1	0 of 0

MBA		Brentwood Aca	demy						
Rushing McGuire, M. Harris, Brendan	No. Gain Loss Net TD Lg Avg 14 46 6 40 0 8 2.9 1 2 0 2 0 2 2.0	Rushing Schoenwald, G. Johnson, Camron	No. Gain Loss Net TD 4 51 0 51 0 1 47 0 47 1						
Allen, Ty	7 9 12 -3 0 6 -0.4	Pleasant, T Annoor, Tahir	7 29 2 27 1 5 26 0 26 0						
Passing Allen, Ty	C-A-I Yds TD Long Sack 8-13-1 69 1 24 2	Passing Schoenwald, G.	C-A-I Yds TD Lo 7-9-1 75 2	ong Sack 19 0					
Receiving McGuire, M. Blackwell, C. McFadden, J.	No. Yards TD Long 3 20 0 15 3 16 0 7 2 33 1 24	Receiving Johnson, Camron Archie, Michael Sagan, Preston	No. Yards TD Lone 4 53 2 1 2 13 0	<u>g</u>					
Punting Allen, Ty	No. Yds Avg Long In20 TB 3 90 30.0 34 0 0	Punting	No. Yds Avg Long	In20 TB					
Punt Returns	No. Yards TD Long	Punt Returns Taylor, Daniel	No. Yards TD Long	<u> </u>					
Kick Returns McGuire, M.	No. Yards TD Long 1 15 0 15	Kick Returns Garlington, K.	No. Yards TD Long						
Tackles	UA-A Total Sacks TFL	Tackles	UA-A Total Sacks	TFL					
Sullivan, Hugh Hall, Ian	6-0 6 0.0 0.0 5-1 6 0.0 1.0	Curtis, Devyn Sirmon, Jackson	4-4 8 0.0 2-5 7 0.0	0.0 1.0					
Pollock, Gordon	5-1 6 0.0 1.0 2-0 2 0.0 0.0	Gore, Thomas	4-1 5 0.0	2.0					
German, Nick	2-0 2 0.0 0.0	Annoor, Tahir	2-2 4 0.0	0.0					
<u> Otr Time</u>	Scoring Play								
1st 09:57									
06:34 2nd 11:09									
2nd 11:09 07:02	BA - Johnson, Camron 16 yd pass from Schoenwald, G	(Wilson Tohykick) 10-60	A:07	7 - 14 7 - 21					
03:24	BA - Johnson, Camron 19 yd pass from Schoenwald, G			7 - 28					

Play-by-Play Summary (3rd quarter) MBA vs Brentwood Academy (Dec. 2, 2017 at Cookeville, Tenn.)

Start of 3rd quarter, clock 12:00.

1-10 BA 20 MBA ball on MBA40.

Massad, Alex kickoff 55 yards to the BA5, Sagan, Preston return 12 yards to the BA17

(Herbstreit, Tve).

BRENTWOOD	ACADEMY drive	start a	at 12:00.

1-10 BA 17	Pleasant, T rush for 10 yards to the BA27, 1ST DOWN BA (German, Nick).	R12
1-10 BA 27	Pleasant, T rush for 12 yards to the BA39, 1ST DOWN BA (Pollock, Gordon).	R13
1-10 BA 39	Schoenwald, G. pass complete to Johnson, Camron for 23 yards to the MBA38, 1ST DOWN BA	P14
	(Herbstreit, J.; German, Nick).	
1-10 MBA 38	PENALTY RA false start (McCov. Jordan) 5 yards to the MRA43	

- BA false start (McCoy, Jordan) 5 yards to the MBA43.
- Pleasant, T rush for loss of 1 yard to the MBA44 (Graves, H.). 1-15 MBA 43
- 2-16 MBA 44 Schoenwald, G. rush for no gain to the MBA44 (Graves, H.; Sullivan, Hugh).
- 3-16 MBA 44 Schoenwald, G. pass incomplete to Garlington, K...
- Smith, Harrison pass complete to Taylor, Daniel for 11 yards to the MBA33 (Herbstreit, 4-16 MBA 44

7 plays, 50 yards, 6:28

- 1-10 MBA 33 PENALTY MBA sideline interference 5 yards to the MBA28.
- 1-15 MBA 28 1st and 10.
- 1-10 MBA 28 MBA ball on MBA28.
- 1-10 MBA 28 Clock 09:29.
- 1-10 MBA 28 Allen, Ty rush for 1 yard to the MBA29 (McCoy, Jordan).
- 2-9 MBA 29 Allen, Ty pass complete to Blackwell, C. for 20 yards to the MBA49, 1ST DOWN MBA. Р9 1-10 MBA 49 Allen, Ty pass complete to Myers, Braden for 9 yards to the BA42 (Sirmon, Jackson).

R10

X12

- McGuire, M. rush for 4 yards to the BA38, 1ST DOWN MBA (Curtis, Devyn; Spell, Airin). 2-1 BA 42
- 1-10 BA 38 McGuire, M. rush for 2 yards to the BA36 (Sirmon, Jackson).
- BA 36 McGuire, M. rush for 1 yard to the BA35 (Spell, Airin). 2-8 BA 35 Allen, Ty rush for 12 yards to the BA23, 1ST DOWN MBA, out-of-bounds (Taylor, Daniel), 3-7
- PENALTY BA personal foul (Taylor, Daniel) 12 yards to the BA11, 1ST DOWN MBA.
- 1-10 BA 11
- Allen, Ty pass complete to McFadden, J. for 11 yards to the BAO, 1ST DOWN MBA, TOUCHDOWN, 1-10 BA 11 P13 clock 05:32.
- Massad, Alex kick attempt good. BA 03 1-G

Brentwood Academy 28, MBA 14

8 plays, 72 yards, 0:00

Massad, Alex kickoff 47 yards to the BA13, Taylor, Daniel return 7 yards to the BA20 (Herbstreit, Tye).

BRENTWOOD ACADEMY drive start at 05:32.

- 1-10 BA 20 Pleasant, T rush for 5 yards to the BA25 (Sullivan, Hugh).
- 2-5 BA 25 Schoenwald, G. rush for 3 yards to the BA28 (Sullivan, Hugh; Hayworth, H.).
- 3-2 BA 28 Pleasant, T rush for 1 yard to the BA29 (Garstin, Clay).
- 4-1 BA 29 Smith, Harrison punt 37 yards to the MBA34, fair catch by Crider, Cole.

3 plays, 9 yards, 2:09

MBA drive start at 03:23.

- 1-10 MBA 34 McGuire, M. rush for loss of 1 yard to the MBA33 (Hunt, Michael).
- 2-11 MBA 33 Allen, Ty rush for loss of 1 yard to the MBA32 (Knox, Luke; Hunt, Michael).
- Allen, Ty pass complete to McGuire, M. for loss of 1 yard to the MBA31 (Curtis, Devyn). 3-12 MBA 32
- 4-13 MBA 31 Allen, Ty punt 27 yards to the BA42, downed.

3 plays, minus 3 yards, 2:01

BRENTWOOD ACADEMY drive start at 01:22.

- Pleasant, T rush for no gain to the BA42 (Hannah, Jackson). 1-10 BA 42
- 2-10 BA 42 Pleasant, T rush for 4 yards to the BA46 (Graves, H.)

END OF 3rd QUARTER: Brentwood Academy 28, MBA 14

		Time		1st D	owns	S	Convers	ions			
Quarter Summary	Score	Poss	R	Ρ	Χ	Т	3rd	4th	Rushing	Passing	Penalties
MBA	7	02:01	2	2	1	5	1-2	0-0	7-18	4-4-0-39	1-5
Brentwood Academy	0	09:59	2	1	0	3	0-2	0-1	9-34	2-3-0-34	2-17

Quickie Statistics (3rd quarter) MBA vs Brentwood Academy (Dec. 2, 2017 at Cookeville, Tenn.)

Sc	Score					14		28				
FII	RST D	OWN	S				13		14			
RL	ISHES	-YAR	DS ((NET)		29-57	26	-185			
PA	SSIN	G YDS	S (N	ET)			108		109			
Pas	sses A	tt-Cor	np-Ii	nt			17-12-1	12	2-9-1			
TC	TAL (OFFEN	ISE I	PLA	/S-YA	RDS	46-165	38	-294			
Fu	mble F	Return	ıs-Ya	rds			0-0		0-0			
Pu	nt Ret	urns-ነ	/ards	6			0-0		1-0			
Kic	koff R	eturns	s-Yar	ds			1-15		3-29			
Int	ercept	tion R	eturr	ns-Ya	ırds		1-0		1-0			
Pu	nts (N	umbei	r-Avo	g)			4-29.2	1-	37.0			
Fui	Fumbles-Lost						0-0		0-0			
Pei	Penalties-Yards						3-25		7-52			
Pos	ssessi	on Tim	ne				14:48	2	1:12			
Th	ird-Do	wn Co	nver	sion	S		2 of 8	2	of 4			
For	urth-D	own (Conve	ersio	ns		1 of 1	0	of 1			
						В	rentwood Aca	ademy	,			
Gain	Loss	Net	TD	Lg	Avg	R	ushing	No. C	Gain L	.oss	Net	-
53	7	46	0	8	2.6	PI	easant, T	14	61	3	58	
22	13	9	0	12	0.9		choenwald, G.	6	54	0	54	
2	0	2	0	2	2.0	Jo	hnson, Camron		47	0	47	
						Αı	nnoor, Tahir	5	26	0	26	

MBA		Brentwood Acad	demy	
Rushing	No. Gain Loss Net TD Lg Avg	Rushing	No. Gain Loss Net TD	
McGuire, M.	18 53 7 46 0 8 2.6	Pleasant, T	14 61 3 58 1	
Allen, Ty	10 22 13 9 0 12 0.9	Schoenwald, G.	6 54 0 54 0	
Harris, Brendan	1 2 0 2 0 2 2.0	Johnson, Camron	1 47 0 47 1	
		Annoor, Tahir	5 26 0 26 0	9 5.2
Passing	C-A-I Yds TD Long Sack	Passing	C-A-I Yds TD Lo	ong Sack
Allen, Ty	12-17-1 108 2 24 2	Schoenwald, G.	8-11-1 98 2	23 0
		Smith, Harrison	1-1-0 11 0	11 0
Receiving	No. Yards TD Long	Receiving	No. Yards TD Lon	g
Blackwell, C.	4 36 0 20	Johnson, Camron		3
McGuire, M.	4 19 0 15	Archie, Michael		8
McFadden, J.	3 44 2 24	Taylor, Daniel	1 11 0 1	
Myers, Braden	1 9 0 9	Sagan, Preston	1 9 0	9
Punting	No. Yds Avg Long In20 TB	Punting	No. Yds Avg Long 1 37 37.0 37	In20 TB
Allen, Ty	4 117 29.2 34 0 0	Smith, Harrison	1 37 37.0 37	0 0
Punt Returns	No. Yards TD Long	Punt Returns	No. Yards TD Long	g
	 	Taylor, Daniel		0
Kick Returns	No. Yards TD Long	Kick Returns	No. Yards TD Long	q
McGuire, M.	1 15 0 15	Taylor, Daniel		7
		Sagan, Preston	1 12 0 13	2
Tackles	UA-A Total Sacks TFL	Tackles	UA-A Total Sacks	TFL
Sullivan, Hugh	7-2 9 0.0 0.0	Curtis, Devyn	5-5 10 0.0	1.0
Hall, Ian	5-1 6 0.0 1.0	Sirmon, Jackson	4-5 9 0.0	1.0
Graves, H.	3-2 5 0.0 1.0	Gore, Thomas	4-1 5 0.0	2.0
German, Nick	3-1 4 0.0 0.0	Knox, Luke	2-2 4 1.0	1.5
<u> Otr</u> Time	Scoring Play			V-H
1st 09:57	BA - Johnson, Camron 47 yd run (Wilso		2:59	0 - 7
06:34	BA - Pleasant, T 3 yd run (Wilson, Toby			0 - 14
2nd 11:09	MBA - McFadden, J. 9 yd pass from Alle			7 - 14
07:02	BA - Johnson, Camron 16 yd pass from Schoenwald, G			7 - 21
03:24	BA - Johnson, Camron 19 yd pass from Schoenwald, G			7 - 28
3rd 05:32	MBA - McFadden, J. 11 yd pass from All	en, ry (wassad, Alex	. KICK), 8-72 U:UU	14 - 28

Play-by-Play Summary (4th quarter) MBA vs Brentwood Academy (Dec. 2, 2017 at Cookeville, Tenn.)

3-6 BA 46 3-6 BA 46 4-6 BA 46	Start of 4th quarter, clock 12:00. Schoenwald, G. pass incomplete to Sagan, Preston. Smith, Harrison punt 40 yards to the MBA14, out-of-bounds. 3 plays, 4 yards, 1:38	
MBA drive start at	, , , , , , , , , , , , , , , , , , , ,	
1-10 MBA 14	Allen, Ty pass incomplete to Blackwell, C	
2-10 MBA 14	Allen, Ty sacked for loss of 1 yard to the MBA13 (Knox, Luke).	
3-11 MBA 13	Allen, Ty pass complete to McFadden, J. for 12 yards to the MBA25, 1ST DOWN MBA (Curtis, Devyn).	P14
1-10 MBA 25	Allen, Ty rush for 5 yards to the MBA30 (Curtis, Devyn).	
2-5 MBA 30	Allen, Ty pass incomplete to Blackwell, C	
3-5 MBA 30	Allen, Ty pass complete to McGuire, M. for 9 yards to the MBA39, 1ST DOWN MBA (Knox, Luke), QB hurry by Spell, Airin.	P15
1-10 MBA 39	Allen, Ty pass incomplete to Blackwell, C	
2-10 MBA 39	McGuire, M. rush for 13 yards to the BA48, 1ST DOWN MBA (Annoor, Tahir).	R16
1-10 BA 48	Allen, Ty pass complete to Blackwell, C. for 5 yards to the BA43 (Garlington, K.).	
2-5 BA 43 3-2 BA 40	McGuire, M. rush for 3 yards to the BA40 (Gore, Thomas; Spell, Airin).	
	McGuire, M. rush for loss of 2 yards to the BA42 (Sirmon, Jackson). Timeout MBA, clock 06:42.	
4-4 BA 42 4-4 BA 42	Allen, Ty pass incomplete to Crider, Cole.	
4-4 DA 42	12 plays, 44 yards, 5:07	
BRENTWOOD ACAI	DEMY drive start at 06:37.	
1-10 BA 42	Schoenwald, G. rush for 3 yards to the BA45 (Hannah, Jackson).	
2-7 BA 45	Pleasant, T rush for 1 yard to the BA46 (Rutherford, R.).	
3-6 BA 46	Schoenwald, G. pass incomplete to Johnson, Camron (Maddox, Cooper).	
4-6 BA 46	Smith, Harrison punt 9 yards to the MBA45, downed.	
	3 plays, 4 yards, 1:35	
MBA drive start at	05:02.	
1-10 MBA 45	Dugan, Sam rush for 3 yards to the MBA48 (Curtis, Devyn; Hunt, Michael).	
2-7 MBA 48	Allen, Ty pass complete to Myers, Braden for 24 yards to the BA28, 1ST DOWN MBA.	P17
1-10 BA 28	Allen, Ty pass complete to McGuire, M. for 8 yards to the BA20 (Victory, Jack).	
2-2 BA 20	Allen, Ty rush for 9 yards to the BA11, 1ST DOWN MBA (Curtis, Devyn).	R18
1-10 BA 11	Allen, Ty pass incomplete to McFadden, J., QB hurry by Victory, Jack.	
2-10 BA 11	McGuire, M. rush for 7 yards to the BA4 (Curtis, Devyn; Annoor, Tahir).	
3-3 BA 04	Allen, Ty rush for loss of 1 yard to the BA5 (Sirmon, Jackson; Curtis, Devyn).	
4-4 BA 05	Timeout MBA, clock 01:43.	
4-4 BA 05	Allen, Ty pass incomplete to McGuire, M. (Garlington, K.), QB hurry by Victory, Jack, PENALTY MBA illegal formation declined.	
	8 plays, 50 yards, 3:27	
	DEMY drive start at 01:35.	
1-10 BA 05	Pleasant, T rush for 2 yards to the BA7 (Sullivan, Hugh; Hall, Ian).	
2-8 BA 07 3-5 BA 10	Pleasant, T rush for 3 yards to the BA10 (Herbstreit, J.). Timeout MBA, clock 00:34.	
3-5 BA 10	Pleasant, T rush for loss of 1 yard to the BA9 (Garstin, Clay; Rutherford, R.).	
3-0 DA 10	End of game, clock 00:00.	

В

3 plays, 4 yards, 1:35 FINAL SCORE: Brentwood Academy 28, MBA 14

		Time		1st D	owns	5	Conve	rsions			
Quarter Summary	Score	Poss	R	Р	Χ	Т	3rd	4th	Rushing	Passing	Penalties
MBA	0	08:34	2	3	0	5	2-4	0-2	9-36	5-11-0-58	0-0
Brentwood Academy	0	03:26	0	0	0	0	0-3	0-0	5-8	0-2-0-0	0-0

Quickie Statistics (4th quarter) MBA vs Brentwood Academy (Dec. 2, 2017 at Cookeville, Tenn.)

Score

FIRST DOWNS

RUSHES-YARDS (NET)

TOTAL OFFENSE PLAYS-YARDS

PASSING YDS (NET)

Fumble Returns-Yards

Kickoff Returns-Yards

Interception Returns-Yards

Punt Returns-Yards

Passes Att-Comp-Int

MBA

38-93

28-17-1

66-259

166

0-0

0-0

1-0

1-15

14

18

ВА

28

14

109

0-0

1-0 3-29

1-0

0 - 14

7 - 14 7 - 21

7 - 28 14 - 28

31-193

14-9-1

45-302

	interception returns-raids	1-0	1-0
	Punts (Number-Avg)	4-29.2	3-28.7
	Fumbles-Lost	0-0	0-0
	Penalties-Yards	3-25	7-52
	Possession Time	23:22	24:38
	Third-Down Conversions	4 of 12	2 of 7
	Fourth-Down Conversions	1 of 3	0 of 1
	Todi til Down Conversions	1 01 3	0 01 1
MBA		Brentwood Aca	demy
Rushing	No. Gain Loss Net TD Lg Avg	Rushing	No. Gain Loss Net TD Lg Avg
McGuire, M.	22 76 9 67 0 13 3.0	Pleasant, T	18 67 4 63 1 12 3.5
Allen, Ty	14 36 15 21 0 12 1.5	Schoenwald, G.	7 57 0 57 0 25 8.1
Dugan, Sam	1 3 0 3 0 3 3.0	Johnson, Camron	1 47 0 47 1 47 47.0
Harris, Brendan	1 2 0 2 0 2 2.0	Annoor, Tahir	5 26 0 26 0 9 5.2
Passing	C-A-I Yds TD Long Sack	Passing	C-A-I Yds TD Long Sack
Allen, Ty	17-28-1 166 2 24 3	Schoenwald, G.	8-13-1 98 2 23 0
. 3		Smith, Harrison	1-1-0 11 0 11 0
Receiving	No. Yards TD Long	Receiving	No. Yards TD Long
McGuire, M.	6 36 0 15	Johnson, Camron	5 76 2 23
Blackwell, C.	5 41 0 20	Archie, Michael	2 13 0 8
McFadden, J.	4 56 2 24	Taylor, Daniel	1 11 0 11
Myers, Braden	2 33 0 24	Sagan, Preston	1 9 0 9
		-	
Punting	No. Yds Avg Long In20 TB 4 117 29.2 34 0 0	Punting	No. Yds Avg Long In20 TB 3 86 28.7 40 1 0
Allen, Ty	4 117 29.2 34 0 0	Smith, Harrison	3 86 28.7 40 1 0
Punt Returns	No. Yards TD Long	Punt Returns	No. Yards TD Long
		Taylor, Daniel	No. Yards TD Long 1 0 0 0
		3, 3, 3, 3	
Kick Returns	No. Yards TD Long	Kick Returns	No. Yards TD Long
McGuire, M.	1 15 0 15	Taylor, Daniel	1 7 0 7
		Sagan, Preston	1 12 0 12
Tackles	UA-A Total Sacks TFL	Tackles	UA-A Total Sacks TFL
Sullivan, Hugh	7-3 10 0.0 0.0	Curtis, Devyn	8-8 16 0.0 1.5
Hall, Ian	5-2 7 0.0 1.0	Sirmon, Jackson	5-6 11 0.0 2.5
Graves, H.	3-2 5 0.0 1.0	Knox, Luke	4-2 6 2.0 2.5
German, Nick	3-1 4 0.0 0.0	Gore, Thomas	4-2 6 0.0 2.0
German, Mick	3 1 4 0.0 0.0	GOIC, ITIOITIAS	7 2 0 0.0 2.0
<u> Otr Time</u>	Scoring Play		V-H_
1st 09:57	BA - Johnson, Camron 47 yd run (Wilso	n, Toby kick), 2-47 2	2:59 0 - 7

BA - Pleasant, T 3 yd run (Wilson, Toby kick), 4-55 1:03

BA - Johnson, Camron 16 yd pass from Schoenwald, G. (Wilson, Toby kick), 10-69 4:07

BA - Johnson, Camron 19 yd pass from Schoenwald, G. (Wilson, Toby kick), 8-55 2:38

MBA - McFadden, J. 9 yd pass from Allen, Ty (Massad, Alex kick), 15-79 7:25

MBA - McFadden, J. 11 yd pass from Allen, Ty (Massad, Alex kick), 8-72 0:00

06:34

11:09

07:02

03:24

05:32

2nd

Quickie Statistics (Final) MBA vs Brentwood Academy (Dec. 2, 2017 at Cookeville, Tenn.)

Score

FIRST DOWNS

RUSHES-YARDS (NET)

TOTAL OFFENSE PLAYS-YARDS

PASSING YDS (NET)

Fumble Returns-Yards

Kickoff Returns-Yards

Punts (Number-Avg)

Fumbles-Lost

Interception Returns-Yards

Punt Returns-Yards

Passes Att-Comp-Int

MBA

38-93

28-17-1

66-259

166

0-0

0-0

1-0

0-0

1-15

4-29.2

14

18

BA

28

14

109

0-0

1-0

1-0

0-0

3-29

3-28.7

31-193

14-9-1

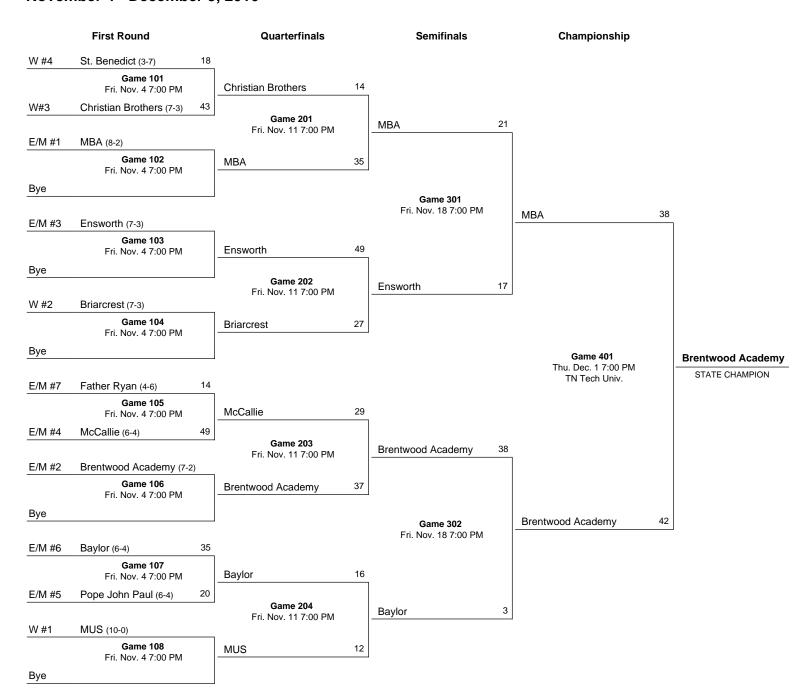
45-302

	Penalties-Yards	3-25	7-52	
	Possession Time	27:19	20:41	
	Third-Down Conversions	4 of 12	2 of 7	
	Fourth-Down Conversions	1 of 3	0 of 1	
	Red-Zone Scores-Chances	2-3	3-3	
MBA		Brentwood Aca	demy	
Rushing	No. Gain Loss Net TD Lg Avg	Rushing	No. Gain Loss Net	
McGuire, M.	22 76 9 67 0 13 3.0	Pleasant, T	18 67 4 63	
Allen, Ty	14 36 15 21 0 12 1.5	Schoenwald, G.	7 57 0 57	
Dugan, Sam Harris, Brendan	1 3 0 3 0 3 3.0 1 2 0 2 0 2 2.0	Johnson, Camron Annoor, Tahir	1 47 0 47 5 26 0 26	
панть, втенцан	1 2 0 2 0 2 2.0	ATITIOOT, TATIII	5 26 0 20	0 9 5.2
Passing	C-A-I Yds TD Long Sack	Passing		D Long Sack
Allen, Ty	17-28-1 166 2 24 3	Schoenwald, G.		2 23 0
		Smith, Harrison	1-1-0 11	0 11 0
Receiving	No. Yards TD Long	Receiving	No. Yards TD	Long
McGuire, M.	6 36 0 15	Johnson, Camron	5 76 2	23
Blackwell, C.	5 41 0 20	Archie, Michael	2 13 0	8
McFadden, J.	4 56 2 24	Taylor, Daniel	1 11 0 1 9 0	11
Myers, Braden	2 33 0 24	Sagan, Preston	1 9 0	9
Punting	No. Yds Avg Long In20 TB	Punting	No. Yds Avg Lo	
Allen, Ty	4 117 29.2 34 0 0	Smith, Harrison	3 86 28.7	40 1 0
Punt Returns	No. Yards TD Long	Punt Returns	No. Yards TD	Long
		Taylor, Daniel	1 0 0	0
Kick Returns	No. Yards TD Long	Kick Returns	No. Yards TD	Long
McGuire, M.	1 15 0 15	Taylor, Daniel	1 7 0	7
		Sagan, Preston	1 12 0	12
Tackles	UA-A Total Sacks TFL	Tackles	UA-A Total Sac	ks TFL
Sullivan, Hugh	7-3 10 0.0 0.0	Curtis, Devyn		0.0 1.5
Hall, Ian	5-2 7 0.0 1.0	Sirmon, Jackson		0.0 2.5
Graves, H.	3-2 5 0.0 1.0	Knox, Luke		2.5
German, Nick	3-1 4 0.0 0.0	Gore, Thomas	4-2 6 0	0.0 2.0
Otr Time	Scoring Play			V-H
1st 09:57	BA - Johnson, Camron 47 yd run (Wilson Tohy		2:59	0 - 7
06: 34 2nd 11: 09	BA - Pleasant, T 3 yd run (Wilson, Toby MBA - McFadden, J. 9 yd pass from Allei	n Ty (Massad May	kick) 15 70 7:25	0 - 14 7 - 14
07:02	BA - Johnson, Camron 16 yd pass from Schoenwald, G			7 - 14 7 - 21
03:24	BA - Johnson, Camron 19 yd pass from Schoenwald, G			7 - 28
3rd 05:32	MBA - McFadden, J. 11 yd pass from All-			14 - 28

2016 Division II Class AA State Football Playoffs



November 4 - December 3, 2016



Notes

All times are local time. The bottom of the bracket will host the First Round and Quarterfinal Round. The higher seeded team will host the Semifinal Round. If two schools are the same seed, in even numbered years the bottom team in each bracket shall be host the team.

MBA VS. BRENTWOOD ACADEMY DIVISION II AA PLAYOFFS



12/1/2016 Tucker Stadium - Cookeville, Tenn.

FINAL STATS

Brentwood Academy (10-2)

42

MBA (10-3)

38

MBA (10-3) vs. Brentwood Academy (10-2)
Date: 12/1/2016 • Site: Cookeville, Tenn. • Stadium: Tucker Stadium
Attendance: 0 • Start Time: 7:07 • Duration: 2:43

Scoring Summary(Final) MBA vs. Brentwood Academy (12/1/2016 at Cookeville, Tenn.)

MBA (10-3) vs. Brentwood Academy (10-2)

Date: 12/1/2016 • Site: Cookeville, Tenn. • Stadium: Tucker Stadium

Attendance: 0

Score by Quarters	1	2	3	4	Total
MBA	7	10	14	7	38
Brentwood Academy	0	20	14	8	42

Qtr	Time	Scoring Play	V-H
1st	08:57	MBA - Allen 1 yd TD RUSH (KICK by Cheevers), 6-65 3:03	7-0
2nd	10:05	MBA - Cheevers 24 yd FG 8-85 3:19	10-0
2nd	05:32	BRENT - Pleasant 4 yd TD RUSH (KICK by T. Wilson), 12-80 4:33	10-7
2nd	03:47	BRENT - Segree 49 yd TD PASS from Oatsvall 1-49 0:10	10-13
2nd	00:59	MBA - Evans 19 yd TD PASS from Allen (KICK by Cheevers), 1-19 0:09	17-13
2nd	00:02	BRENT - Segree 6 yd TD PASS from Oatsvall (KICK by T. Wilson), 7-75 0:57	17-20
3rd	07:30	BRENT - Pleasant 2 yd TD RUSH (KICK by T. Wilson), 11-80 4:30	17-27
3rd	05:17	MBA - Chandler 55 yd TD RUSH (KICK by Cheevers), 4-64 2:13	24-27
3rd	03:55	BRENT - Ca. Johnson 67 yd TD PASS from Oatsvall (KICK by T. Wilson), 5-80 1:22	24-34
3rd	80:00	MBA - Chandler 2 yd TD RUSH (KICK by Cheevers), 8-59 3:47	31-34
4th	02:05	MBA - Chandler 4 yd TD RUSH (KICK by Cheevers), 7-47 2:22	38-34
4th	00:25	BRENT - Oatsvall 6 yd TD RUSH (RUSH by McDonald), 5-80 1:40	38-42

Kickoff time: 7:07 • End of Game: 9:50 • Total elapsed time: 2:43

Officials: Referee: Todd Dunnaway; Umpire: Kelly Williams; Linesman: Chris Coppedge;

Line judge: Scott Carver; Back judge: James Stacy; Field judge: Timothy Cooper;

Side judge: Robert Shearin; Scorer: ;

Temperature: 37 • Wind: E 1 mph • Weather: Clear

Team Statistics(Final) MBA vs. Brentwood Academy (12/1/2016 at Cookeville, Tenn.)

	MBA	BRENT
FIRST DOWNS	16	30
Rushing	10	14
Passing	6	14
Penalty	0	2
NET YARDS RUSHING	224	277
Rushing Attempts	37	41
Average Per Rush	6.1	6.8
Rushing Touchdowns	4	3
Yards Gained Rushing	240	278
Yards Lost Rushing	16	1
NET YARDS PASSING	136	356
Completions-Attempts-Int	8-16-2	23-31-1
Average Per Attempt	8.5	11.5
Average Per Completion	17	15.5
Passing Touchdowns	1	3
TOTAL OFFENSIVE YARDS	360	633
Total offensive plays	53	72
Average Gain Per Play	6.8	8.8
Fumbles: Number-Lost	0-0	2-2
Penalties: Number-Yards	7-52	6-46
PUNTS-YARDS	3-97	1-0
Average Yards Per Punt	32.3	0.0
Net Yards Per Punt	32.3	-15.0
Inside 20	0	0
50+ Yards	0	0
Touchbacks	0	0
Fair catch	3	0
KICKOFFS-YARDS	7-417	6-195
Average Yards Per Kickoff	59.6	32.5
Net Yards Per Kickoff	51.9	26.2
Touchbacks	5	0
Punt returns: Number-Yards-TD	1-15-0	0-0-0
Average Per Return	15	0
Kickoff returns: Number-Yards-TD	5-54-0	2-38-0
Average Per Return	10.8	19
Interceptions: Number-Yards-TD	1-0-0	2-2-0
Fumble Returns: Number-Yards	2-18	-
Miscellaneous Yards	0	0
Possession Time	23:45	24:15
1st Quarter	07:29	04:31
2nd Quarter	04:56	07:04
3rd Quarter	06:00	06:00
4th Quarter	05:20	06:40
Third-Down Conversions	2 of 9	8 of 10
Fourth-Down Conversions	2 of 2	0 of 1
Red Zone Scores-Chances	5 of 5	4 of 5
Touchdowns	4	4
Field Goals	1 of 1	0 of 0
Sacks By: Number-Yards	0-0	1-10
PAT Kicks	5-5	4-5
Field Goals	1 of 1	of
Points off turnovers	10	0

Individual Statistics(Final) MBA vs. Brentwood Academy (12/1/2016 at Cookeville, Tenn.)

MBA

Rushing No. Gain Loss Net TD Lg Avg Chandler Allen Mcguire 6.1 Totals

Passing	C-A-I	Yds	TD	Long	Sack
Allen	8-15-2	136	1	59	1
Chandler	0-1-0	0	0	0	0
Totals	8-16-2	136	1	59	1

Receiving	No.	Yards	TD	Long	Tgt
M. Owen	4	95	0	59	6
Evans	2	24	1	19	3
Powell	1	12	0	12	2
Battle	1	5	0	5	2
Totals	8	136	1	59	14

Punting	No.	Yds	Avg	Long	In20	TB
Cheevers	3	97	32.3	41	0	0
Totals	3	97	32.3	41	0	0

		Punt		Kickoff		Intercept		t	
Returns	No	Yds	Lg	No	Yds	Lg	No	Yds	Lg
Battle	0	0	0	1	17	17	0	0	0
McFadden	0	0	0	1	6	6	0	0	0
G. Pollock	1	15	0	0	0	0	0	0	0
Munoz	0	0	0	2	21	11	0	0	0
F. Pollock	0	0	0	0	0	0	1	0	0
Mcguire	0	0	0	1	10	10	0	0	0
Totals	1	15	0	5	54	17	1	0	0

Field goals	Qtr	Time	Dist	Result
Cheevers	2nd	10:05	24 yards	good

Kickoffs	No.	Yards	Avg	ТВ	ОВ
Cheevers	7	417 yards	59.6	5	0

All-purpose	Run	Rcv	KR	PR	IR	Total
Chandler	218	0	0	0	0	218
M. Owen	0	95	0	0	0	95
Evans	0	24	0	0	0	24
Rattle	0	5	17	Ω	Λ	22

Brentwood Academy

Rushing	No.	Gain	Loss	Net	TD	Lg	Avg
Oatsvall	11	142	0	142	1	37	12.9
Pleasant	20	100	0	100	2	13	5
Harris	9	36	0	36	0	7	4
TEAM	1	0	1	-1	0	0	-1
Totals	41	278	1	277	3	37	6.8

Passing	C-A-I	Yds	TD	Long	Sack
Oatsvall	23-30-1	356	3	67	0
TEAM	0-1-0	0	0	0	0
Totals	23-31-1	356	3	67	0

Receiving	No.	Yards	TD	Long	Tgt
Ca. Johnson	6	156	1	67	7
Segree	5	76	2	49	6
Schoenwald	5	61	0	18	5
D. Taylor	4	39	0	17	5
Archie	2	17	0	16	5
McDonald	1	7	0	7	1
Totals	23	356	3	67	29

Punting	No.	Yds	Avg	Long	In20	TB
TEAM	1	0	0.0	0	0	0
Totals	1	0	0.0	0	0	0

	Punt			K	ickoff		Intercept			
Returns	No	Yds	Lg	No	Yds	Lg	No	Yds	Lg	
Pittman	0	0	0	0	0	0	1	0	0	
Hodge	0	0	0	2	38	23	0	0	0	
Sirmon	0	0	0	0	0	0	1	2	2	
Totals	0	0	0	2	38	23	2	2	2	

Field goals		Qtr Time	Dist	Resu	lt
Kickoffs	No.	Yards	Avg	тв	ОВ
T. Wilson	6	195 vards	32.5	0	1

All-purpose	Run	Rcv	KR	PR	IR	Total
Ca. Johnson	0	156	0	0	0	156
Oatsvall	142	0	0	0	0	142
Pleasant	100	0	0	0	0	100
Segree	0	76	0	0	0	76

FUMBLES: MBA- . Brentwood Academy- Pleasant 1-1 Schoenwald 1-1 .

Defensive Statistics(Final) MBA vs. Brentwood Academy (12/1/2016 at Cookeville, Tenn.)

				,	\ /		at cooke		,					
#	MBA	Solo	Ast	Tota	ıl S	Sacks-Yo	ls TFL-Y	ds FF	FR-Y	ds Ir	nt-Yds	BrUp	Blks	QBH
29	German	5	5	10	0	-	-	-	2-18	3	-	1	-	_
3	Starr	6	2	:	8	-	-	-	-		-	-	-	-
39	Kosson	4	4	:	8	-	-	-	-		-	-	-	-
10	Mulloy	3	3	(6	-	-	-	-		-	-	-	-
24	F. Pollock	4	2	(6	-	-	-	-		1-0	-	-	-
55	Streaty	3	3	(6	-	-	1	-		-	-	-	-
8	Wade	3	2		5	-	-	-	-		-	1	-	-
21	Cashwell	3	1		4	-	-	-	-		-	-	-	-
4	Lassing	3	0		3	-	-	-	-		-	-	-	-
9	Graves	3	0		3	-	-	-	-		-	-	-	-
11	G. Pollock	2	1		3	-	-	1	-		-	-	-	-
34	Hannah	2	0	:	2	-	-	-	-		-	-	-	-
45	Benson	2	0	:	2	-	-	-	-		-	-	-	-
2	M. Owen	0	1		1	-	-	-	-		-	-	-	-
22	Crider	1	0	:	1	-	-	-	-		-	-	-	-
35	Sartain	1	0		1	-	-	-	-		-	-	-	-
99	Gauldin	1	0	:	1	-	-	-	-		-	-	-	-
	Totals	46	24	70	0	0-0	0.0	- 2	2-18	3	1-0	2	0	0
#	Brentwood Acade	my		Solo	Ast	Total	Sacks-Yds	TFL-Yds	FF	FR-Yds	Int-Yds	BrUp	Blks	QBH
36	Beddoe			4	4	8	-	-	-	-	-	-	-	-
18	McDonald			3	3	6	-	1.5-3	-	-	-	-	-	-
	Ca. Johnson			3	2	5	-	-	-	-	-	-	-	-
	Cline			2	2	4	-	-	-	-	-	-	-	-
15	Garlington			3	1	4	-	-	-	-	-	-	-	-
44	Sirmon			4	0	4	1.0-10	1.0-10	-	-	1-2	-	-	-
56	Waldrop			1	3	4	-	1.5-2	-	-	-	-	-	1
11	Victory			2	1	3	-	-	-	-	-	-	-	-
55	Gore			2	1	3	-	1.0-1	-	-	-	-	-	-
6	Ozburn			2	0	2	-	-	-	-	-	-	-	-
21	Annoor			2	0	2	-	-	-	-	-	-	-	-
28	D. Taylor			2	0	2	=	=	-	-	=	-	-	1
2	Pittman			0	1	1	-	-	-	-	1-0	-	-	-
10	Schoenwald			1	0	1	=	-	-	-	-	-	-	-
20	Hughes			1	0	1	-	-	-	-	-	-	-	_
24	Curtis			1	0	1	-	-	-	-	-	-	-	-
50	Consti													
20	Spell			1	0	1	-	-	-	-	-	-	-	-

1

36 18

0

1

54

1-10

5.0-16

0

0-0

2-2

0

0

3

64 McCoy

Totals

Participation Report(Final) MBA vs. Brentwood Academy (12/1/2016 at Cookeville, Tenn.)

MBA

Brentwood Academy

Pos	##	OFFENSE	Pos	##	OFFENSE	
Pos	##	DEFENSE	Pos	##	DEFENSE	

MBA: 2-M. Owen; 3-Starr; 4-Lassing; 5-Battle; 6-McFadden; 8-Wade; 9-Graves; 10-Mulloy; 11-G. Pollock; 15-Allen; 21-Cashwell; 22-Crider; 23-Munoz; 24-F. Pollock; 28-Mcguire; 29-German; 34-Hannah; 35-Sartain; 39-Kosson; 41-Powell; 42-Cheevers; 44-Chandler; 45-Benson; 55-Streaty; 80-Evans; 99-Gauldin;

Brentwood Academy: 2-Pittman; 3-Hodge; 4-Oatsvall; 5-Pleasant; 6-Ozburn; 7-Cline; 9-Segree; 10-Schoenwald; 11-Victory; 15-Garlington; 17-Archie; 18-McDonald; 20-Hughes; 21-Annoor; 24-Curtis; 27-Ca. Johnson; 28-D. Taylor; 34-Harris; 36-Beddoe; 39-T. Wilson; 44-Sirmon; 55-Gore; 56-Waldrop; 58-Spell; 59-Higgs; 64-McCoy;

Drive Chart (By Team)(Final) MBA vs. Brentwood Academy (12/1/2016 at Cookeville, Tenn.)

				arted		Drive En	nded	Con	sumed
Team	Qtr	Spot	Time	Obtained	Spot	Time	How lost	Pl-Yds	TOP
MBA	1st	MBA35	12:00	КО	BRENT00	08:57	*TD	6 - 65	3:03
MBA	1st	MBA26	06:50	DOWNS	MBA30	03:48	PUNT	5 - 4	3:02
MBA	1st	MBA08	01:24	FUMB	BRENT07	10:05	*FG	8 - 85	3:19
MBA	2nd	MBA32	05:32	KO	MBA25	03:57	PUNT	37	1:35
MBA	2nd	MBA34	03:47	KO	MBA37	02:32	PUNT	3 - 3	1:15
MBA	2nd	BRENT19	01:08	PUNT	BRENT00	00:59	*TD	1 - 19	0:09
MBA	2nd	MBA41	00:02	KO	MBA41	00:00	HALF	0 - 0	0:02
MBA	3rd	MBA36	07:30	KO	BRENT00	05:17	*TD	4 - 64	2:13
MBA	3rd	MBA41	03:55	KO	BRENT00	00:08	*TD	8 - 59	3:47
MBA	4th	MBA34	10:36	INT	BRENT37	07:52	INT	8 - 29	2:44
MBA	4th	BRENT47	04:27	FUMB	BRENT00	02:05	*TD	7 - 47	2:22
MBA	4th	BRENT48	00:25	KO	BRENT48	00:11	INT	1 - 0	0:14

	1st	2nd	3rd	4th	1st	2nd	
МВА	Qtr	Qtr	Qtr	Qtr	Half	Half	Total
Time of possession	07:29	04:56	06:00	05:20	12:25	11:20	23:45
3rd down conversions	0-2	0-3	0-1	2-3	0-5	2-4	2-9
4th down conversions	1-1	0-0	1-1	0-0	1-1	1-1	2-2

			Drive Sta	rted		Drive En	ded	Cons	sumed
Team	Qtr	Spot	Time	Obtained	Spot	Time	How lost	Pl-Yds	TOP
BRENT	1st	BRENT16	08:57	КО	MBA26	06:50	DOWNS	7 - 58	2:07
BRENT	1st	BRENT38	03:48	PUNT	MBA08	01:24	FUMB	8 - 54	2:24
BRENT	2nd	BRENT20	10:05	KO	MBA00	05:32	*TD	12 - 80	4:33
BRENT	2nd	MBA49	03:57	PUNT	MBA00	03:47	*TD	1 - 49	0:10
BRENT	2nd	BRENT22	02:32	PUNT	BRENT34	01:08	PUNT	4 - 12	1:24
BRENT	2nd	BRENT25	00:59	KO	MBA00	00:02	*TD	7 - 75	0:57
BRENT	3rd	BRENT20	12:00	KO	MBA00	07:30	*TD	11 - 80	4:30
BRENT	3rd	BRENT20	05:17	KO	MBA00	03:55	*TD	5 - 80	1:22
BRENT	3rd	BRENT20	00:08	KO	BRENT42	10:36	INT	4 - 22	1:32
BRENT	4th	BRENT19	07:52	INT	BRENT47	04:27	FUMB	7 - 28	3:25
BRENT	4th	BRENT20	02:05	KO	MBA00	00:25	*TD	5 - 80	1:40
BRENT	4th	BRENT37	00:11	INT	BRENT36	00:00	HALF	11	0:11

	1st	2nd	3rd	4th	1st	2nd	
Brentwood Academy	Qtr	Qtr	Qtr	Qtr	Half	Half	Total
Time of possession	04:31	07:04	06:00	06:40	11:35	12:40	24:15
3rd down conversions	1-2	2-3	4-4	1-1	3-5	5-5	8-10
4th down conversions	0-1	0-0	0-0	0-0	0-1	0-0	0-1

Drive Chart (By Quarter)(Final) MBA vs. Brentwood Academy (12/1/2016 at Cookeville, Tenn.)

			Drive Sta	rted	Drive Ended			Cons	umed
Team	Qtr	Spot	Time	Obtained	Spot	Time	How lost	PI-Yds	TOP
MBA	1st	MBA35	12:00	КО	BRENT00	08:57	*TD	6 - 65	3:03
BRENT	1st	BRENT16	08:57	KO	MBA26	06:50	DOWNS	7 - 58	2:07
MBA	1st	MBA26	06:50	DOWNS	MBA30	03:48	PUNT	5 - 4	3:02
BRENT	1st	BRENT38	03:48	PUNT	MBA08	01:24	FUMB	8 - 54	2:24
MBA	1st	MBA08	01:24	FUMB	BRENT07	10:05	*FG	8 - 85	3:19
BRENT	2nd	BRENT20	10:05	KO	MBA00	05:32	*TD	12 - 80	4:33
MBA	2nd	MBA32	05:32	KO	MBA25	03:57	PUNT	37	1:35
BRENT	2nd	MBA49	03:57	PUNT	MBA00	03:47	*TD	1 - 49	0:10
MBA	2nd	MBA34	03:47	KO	MBA37	02:32	PUNT	3 - 3	1:15
BRENT	2nd	BRENT22	02:32	PUNT	BRENT34	01:08	PUNT	4 - 12	1:24
MBA	2nd	BRENT19	01:08	PUNT	BRENT00	00:59	*TD	1 - 19	0:09
BRENT	2nd	BRENT25	00:59	KO	MBA00	00:02	*TD	7 - 75	0:57
MBA	2nd	MBA41	00:02	KO	MBA41	00:00	HALF	0 - 0	0:02
BRENT	3rd	BRENT20	12:00	KO	MBA00	07:30	*TD	11 - 80	4:30
MBA	3rd	MBA36	07:30	KO	BRENT00	05:17	*TD	4 - 64	2:13
BRENT	3rd	BRENT20	05:17	KO	MBA00	03:55	*TD	5 - 80	1:22
MBA	3rd	MBA41	03:55	KO	BRENT00	80:00	*TD	8 - 59	3:47
BRENT	3rd	BRENT20	80:00	KO	BRENT42	10:36	INT	4 - 22	1:32
MBA	4th	MBA34	10:36	INT	BRENT37	07:52	INT	8 - 29	2:44
BRENT	4th	BRENT19	07:52	INT	BRENT47	04:27	FUMB	7 - 28	3:25
MBA	4th	BRENT47	04:27	FUMB	BRENT00	02:05	*TD	7 - 47	2:22
BRENT	4th	BRENT20	02:05	KO	MBA00	00:25	*TD	5 - 80	1:40
MBA	4th	BRENT48	00:25	KO	BRENT48	00:11	INT	1 - 0	0:14
BRENT	4th	BRENT37	00:11	INT	BRENT36	00:00	HALF	11	0:11

Play-by-Play Summary (1st quarter) MBA vs. Brentwood Academy (12/1/2016 at Cookeville, Tenn.)

BA Captains 18, 36, 65, 4 MBA captains 3, 2, 44, 5 MBA wins toss and elects to receive BRENT ball on BRENT40.

T. Wilson kickoff 40	vards to the MBA20	. out-of-bounds.	MBA ball on MBA35.

1-10	MBA35	Chandler	rush	for 3	yards t	to the	MBA38	(Sirmon)	
------	-------	----------	------	-------	---------	--------	-------	----------	--

- 2-7 MBA38 Allen pass complete to M. Owen for 59 yards to the BRENT3, 1ST DOWN MBA (D. Taylor).
- 1-0 BRENT03 Chandler rush for 2 yards to the BRENT1 (Beddoe; Gore).
- 2-0 BRENT01 Chandler rush for loss of 1 yard to the BRENT2 (McDonald; Waldrop).
- 3-0 BRENT02 Chandler rush for 1 yard to the BRENT1 (Victory; Ca. Johnson).
- 4-0 BRENT01 Allen rush for 1 yard to the BRENT0, TOUCHDOWN, clock 08:57.
- 1-0 BRENT03 Cheevers kick attempt good.

MBA 7, Brentwood Academy 0

6 plays, 65 yards, 3:03

Cheevers kickoff 59 yards to the BRENT1, Hodge return 15 yards to the BRENT16 (Gauldin).

BRENTWOOD ACADEMY drive start at 08:57.

1-10 BRENT16 Pleasant rush for 13 yards to the BRENT29, out-of-bounds (German), PENALTY BRENT holding 10 yards to the BRENT19.

1st and 7.

it and 7. 1-7 BRENT19 Oatsvall pass complete to D. Taylor for 11 yards to the BRENT30, 1ST DOWN BRENT (German).

R

R

R

R

1-10 BRENT30 Oatsvall rush for 32 yards to the MBA38, 1ST DOWN BRENT, out-of-bounds (Mulloy), PENALTY MBA personal foul 15 yards to the MBA23, 1ST DOWN BRENT.

1st and 10.

1-10 MBA23 PENALTY BRENT false start 5 yards to the MBA28.

- 1-15 MBA28 Oatsvall pass incomplete to Archie, PENALTY BRENT holding 16 yards to the MBA44, NO PLAY.
- 1-31 MBA44 Oatsvall pass complete to McDonald for 7 yards to the MBA37 (Starr).
- 2-24 MBA37 PENALTY BRENT delay of game 5 yards to the MBA42.
- 2-29 MBA42 Oatsvall pass incomplete to Archie.
- 3-29 MBA42 Oatsvall pass complete to Archie for 16 yards to the MBA26 (F. Pollock).
- 4-13 MBA26 Oatsvall pass incomplete to Segree.

7 plays, 58 yards, 2:07

MBA drive start at 06:50.

1-10	MBA26	Allen pass complete to Battle for 5 yards to the MBA31, out-of-bounds (Beddoe).	
------	-------	---	--

- 2-5 MBA31 Chandler rush for 6 yards to the MBA37, 1ST DOWN MBA (Ca. Johnson).
- 1-10 MBA37 Allen sacked for loss of 10 yards to the MBA27 (Sirmon).
- 2-20 MBA27 Chandler rush for 3 yards to the MBA30 (Spell).
- 3-17 MBA30 Chandler rush for no gain to the MBA30 (Higgs).
- 4-17 MBA30 Cheevers punt 32 yards to the BRENT38, fair catch by Beddoe.

5 plays, 4 yards, 3:02

BRENTWOOD ACADEMY drive start at 03:48.

- 1-10 BRENT38 Oatsvall rush for 6 yards to the BRENT44 (Kosson; Mulloy).
- 2-4 BRENT44 Oatsvall pass complete to Segree for 5 yards to the BRENT49, 1ST DOWN BRENT, out-of-bounds (Wade).

1-10 BRENT49 Oatsvall rush for 8 yards to the MBA43 (Graves).

- 2-2 MBA43 Oatsvall pass complete to Archie for 1 yard to the MBA42, out-of-bounds (Mulloy).
- 3-1 MBA42 Pleasant rush for 11 yards to the MBA31, 1ST DOWN BRENT (Lassing).
 1-10 MBA31 Pleasant rush for 6 yards to the MBA25 (G. Pollock).
- 2-4 MBA25 Pleasant rush for 5 yards to the MBA20, 1ST DOWN BRENT (Hannah).

1-10 MBA20 Oatsvall pass complete to Schoenwald for 8 yards to the MBA12, fumble forced by G. Pollock, fumble by

Schoenwald recovered by MBA German at MBA8, German for 18 yards to the MBA26 (Ca. Johnson).

8 plays, 54 yards, 2:24

MBA drive start at 01:24.

- 1-10 MBA26 Chandler rush for 45 yards to the BRENT29, 1ST DOWN MBA (Garlington; Beddoe).
- 1-10 BRENT29 Allen pass complete to Powell for 12 yards to the BRENT17, 1ST DOWN MBA (Beddoe).
- 1-10 BRENT17 Chandler rush for 6 yards to the BRENT11 (McCoy).

END OF 1st QUARTER: MBA 7, Brentwood Academy 0

		Time	1:	st D	ow	ns	Conve	rsions			
Quarter Summary	Score	Poss	R	P	X	Т	3rd	4th	Rushing	Passing	Penalties
МВА	7	07:29	2	2	0	4	0-2	1-1	11-56	3-3-0-76	1-15
Brentwood Academy	0	04:31	3	2	1	6	1-2	0-1	7-81	6-8-0-52	4-36

Quickie Statistics (1st Quarter only) MBA vs. Brentwood Academy (12/1/2016 at Cookeville, Tenn.)

	MBA	BRENT
Score	7	0
FIRST DOWNS	4	6
RUSHES-YARDS (NET)	11-56	7-81
PASSING-YARDS (NET)	76	52
Passes Att-Comp-Int	3-3-0	8-6-0
TOTAL OFFENSE PLAYS-YARDS	14-132	15-133
Fumble Returns-Yards	1-18	0-0
Punt Returns-Yards	0-0	0-0
Kickoff Returns-Yards	0-0	1-15
Interception Returns-Yards	0-0	0-0
Punts (Number-Avg)	1-32.0	-
Fumbles-Lost	0-0	1-1
Penalties-Yards	1-15	4-36
Possession Time	07:29	04:31
Third-Down Conversions	0-2	1-2
Fourth-Down Conversions	1-1	0-1

MBA

Brentwood Academy

MDA								Brentwood	u AC	ideiliy	/				
Rushing	No.	Gain	Loss	Net	TD	Avg	Lg	Rushing	No.	Gain	Loss	Net	TD	Avg	Lg
Chandler	9	66	-1	65	0	7.2	45	Oatsvall	3	46	0	46	0	15.3	32
Allen	1	1	0	1	1	1	1	Pleasant	4	35	0	35	0	8.8	13
Passing	C-	A-I	Yds	TD	Lg	S	ack	Passing		C-A-I	Yds	TD	Lg	9	Sack
Allen	3-	3-0	66	0	59		1	Oatsvall		6-8-0	48	0	16		0
Receiving	r	No.	Yar	ds ⁻	TD	Tgt	Lg	Receiving		No.	Ya	rds	TD	Tgt	Lg
M. Owen		1		59	0	1	59	Segree		1		5	0	2	5
Battle		1		5	0	1	5	Schoenwald		1		8	0	1	8
Powell		1	:	12	0	1	12	D. Taylor		1		11	0	1	11
Punting	No.	Yds	Av	g L	ng	In20	ТВ	Punting	No.	. Yds	Avg	L	ng	In20	ТВ
Cheevers	1	32	32.	0	32	0	0								
Punt Returns			No.	Ya	rds	TD	Lg	Punt Returns			No.	Y	ards	TD	Lg
Kick Returns			No.	Ya	rds	TD	Lg	Kick Returns			No.	Y	ards	TD	Lg
								Hodge			1		15	0	15
Tackles	UA-A		Total	I	Sac	ks	TFL	Tackles		UA-A	То	tal	Sa	cks	TFL
German	2	-0	2.0)	(0.0	0.0	Beddoe		2-2		3.0		0.0	0.0
Starr	1	-0	1.0)	(0.0	0.0	McDonald		0-1		0.5		0.0	1.0
Kosson	0	-1	0.5	5	(0.0	0.0	Ca. Johnson		2-1		2.5		0.0	0.0
Mulloy	2	-1	2.5	:		0.0	0.0	-							

Play-by-Play Summary (2nd quarter) MBA vs. Brentwood Academy (12/1/2016 at Cookeville, Tenn.)

2-4	BRENT11	Start of 2nd quarter, clock 12:00.	
2-4		Chandler rush for 4 yards to the BRENT7, 1ST DOWN MBA (Cline;Ca. Johnson).	R
1-0		Chandler rush for 2 yards to the BRENT5 (Cline).	
2-0		Chandler rush for loss of 2 yards to the BRENT7 (McDonald).	
3-0		Allen pass incomplete to M. Owen.	
4-0	BKEN107	Cheevers field goal attempt from 24 GOOD, clock 10:05.	
		MBA 10, Brentwood Academy 0	
		8 plays, 67 yards, 3:19	
		Cheevers kickoff 60 yards to the BRENTO, touchback.	
		DEMY drive start at 10:05.	
		Harris rush for 1 yard to the BRENT21 (Graves).	
2-9 3-2		Harris rush for 7 yards to the BRENT28 (Lassing). Harris rush for 2 yards to the BRENT30, 1ST DOWN BRENT (Benson).	R
1-10		Oatsvall rush for 2 yards to the BRENT32 (Sartain).	11
2-8		Oatsvall pass complete to D. Taylor for 9 yards to the BRENT41, 1ST DOWN BRENT (F. Pollock).	Р
1-10		Harris rush for 6 yards to the BRENT47 (Starr).	
2-4	BRENT47		Р
1-10		Oatsvall pass complete to Schoenwald for 18 yards to the MBA29, 1ST DOWN BRENT (Mulloy;German).	Р
1-10		Harris rush for 2 yards to the MBA27 (Starr;Kosson).	
2-8	MBA27	Oatsvall rush for 6 yards to the MBA21 (Starr).	_
3-2	MBA21	Oatsvall pass complete to Ca. Johnson for 17 yards to the MBA4, 1ST DOWN BRENT, out-of-bounds (German).	Р
1-0 1-0	MBA04 MBA03	Pleasant rush for 4 yards to the MBA0, TOUCHDOWN, clock 05:32. T. Wilson kick attempt good.	
1-0	MDAOS	1. Wilson Rick attempt good.	
		MBA 10, Brentwood Academy 7	
1-0	BRENT40	PENALTY MBA personal foul 15 yards to the MBA45.	
		12 plays, 80 yards, 4:33	
		T. Wilson kickoff 13 yards to the MBA32, on-side kick, recovered by MBA Crider on MBA32.	
MBA dr	rive start a		
	MBA32	Chandler pass incomplete to Evans.	
	MBA32	Chandler rush for no gain to the MBA32 (McDonald).	
	MBA32	PENALTY MBA false start (Garber) 5 yards to the MBA27.	
	MBA27 MBA25	Chandler rush for loss of 2 yards to the MBA25 (Waldrop). Cheevers punt 24 yards to the MBA49, fair catch by Beddoe.	
4-17	MDAZJ	3 plays, -7 yards, 1:35	
		DEMY drive start at 03:57.	_
1-10	MBA49 MBA03	Oatsvall pass complete to Segree for 49 yards to the MBA0, 1ST DOWN BRENT, TOUCHDOWN, clock 03:47. T. Wilson kick attempt failed.	Р
1-0	MDAOS	1. Wilson Rick attempt failed.	
		MBA 10, Brentwood Academy 13	
L.		1 plays, 49 yards, 0:10	
		T. Wilson kickoff 32 yards to the MBA28, McFadden return 6 yards to the MBA34 (Ozburn).	
MBA dr	rive start a		
1-10	MBA34	Chandler rush for 8 yards to the MBA42 (Sirmon).	
2-2	MBA42	PENALTY MBA false start (Lampley) 5 yards to the MBA37.	
2-7	MBA37	Allen pass incomplete to Wade, QB hurry by D. Taylor.	
3-7	MBA37	Allen pass incomplete to M. Owen, QB hurry by Waldrop.	
4-7	MBA37	Cheevers punt 41 yards to the BRENT22, fair catch by Beddoe. 3 plays, 3 yards, 1:15	
		5 plays, 5 yards, 1.15	
		DEMY drive start at 02:32.	
		Pleasant rush for 10 yards to the BRENT32, 1ST DOWN BRENT (Wade; German).	R
1-10		Pleasant rush for no gain to the BRENT32 (Streaty;Cashwell).	
		Oatsvall pass incomplete to Ca. Johnson (German).	
3-10 4-8		Oatsvall pass complete to D. Taylor for 2 yards to the BRENT34 (Cashwell). Timeout MBA, clock 01:15.	
4-8 4-8		TEAM punt BLOCKED, recovered by MBA Hannah at BRENT19 (blocked by G. Pollock).	
	DILLIVIDA	4 plays, 12 yards, 1:24	
	rive start a		_
		Allen pass complete to Evans for 19 yards to the BRENTO, 1ST DOWN MBA, TOUCHDOWN, clock 00:59.	Р

MBA 17, Brentwood Academy 13

1-0

BRENT03 Cheevers kick attempt good.

Cheevers kickoff 58 yards to the BRENT2, Hodge return 23 yards to the BRENT25 (Crider). **BRENTWOOD ACADEMY drive start at 00:59.**

1-10		Oatsvall pass incomplete to D. Taylor.	
2-10	BRENT25	Oatsvall rush for 37 yards to the MBA38, 1ST DOWN BRENT (F. Pollock; Kosson).	R
1-10	MBA38	Timeout Brentwood Academy, clock 00:35.	
1-10	MBA38	Oatsvall pass incomplete to Archie.	
2-10	MBA38	Timeout MBA, clock 00:30.	
2-10	MBA38	Oatsvall rush for 15 yards to the MBA23, 1ST DOWN BRENT (Wade).	R
1-10	MBA23	Timeout Brentwood Academy, clock 00:17.	
1-10	MBA23	Oatsvall pass complete to Schoenwald for 17 yards to the MBA6, 1ST DOWN BRENT (M. Owen;German).	Р
1-0	MBA06	TEAM pass incomplete.	
2-0	MBA06	Oatsvall pass complete to Segree for 6 yards to the MBA0, TOUCHDOWN, clock 00:02.	
1-0	MBA03	T. Wilson kick attempt good.	

MBA 17, Brentwood Academy 20

7 plays, 75 yards, 0:57

T. Wilson kickoff 29 yards to the MBA31, Mcguire return 10 yards to the MBA41 (Victory).

MBA drive start at 00:02.

End of half, clock 00:00. 1-10 MBA41

0 plays, 0 yards, 0:02

END OF 2nd QUARTER: MBA 17, Brentwood Academy 20

		Time	1	st	Dov	vns	Convers	ions			
Quarter Summary	Score	Poss	R	Ρ	X	Т	3rd	4th	Rushing	Passing	Penalties
MBA	10	04:56	1	1	0	2	0-3	0-0	6-10	1-5-0-19	3-25
Brentwood Academy	20	07:04	4	6	0	10	2-3	0-0	12-92	8-12-0-124	0-0

Quickie Statistics (Halftime Cumulative) MBA vs. Brentwood Academy (12/1/2016 at Cookeville, Tenn.)

	MBA	BRENT
Score	17	20
FIRST DOWNS	6	16
RUSHES-YARDS (NET)	17-66	19-173
PASSING-YARDS (NET)	95	176
Passes Att-Comp-Int	8-4-0	20-14-0
TOTAL OFFENSE PLAYS-YARDS	25-161	39-349
Fumble Returns-Yards	1-18	0-0
Punt Returns-Yards	1-15	0-0
Kickoff Returns-Yards	2-16	2-38
Interception Returns-Yards	0-0	0-0
Punts (Number-Avg)	3-64.5	1-0
Fumbles-Lost	0-0	2-2
Penalties-Yards	4-40	4-36
Possession Time	12:25	11:35
Third-Down Conversions	0-5	3-5
Fourth-Down Conversions	1-1	0-1

MBA

Brentwood Academy

								Di ciitii oo	<i>a 7</i> 100						
Rushing	No.	Gain	Loss	Net	TD	Lg	Avg	Rushing	No.	Gain	Loss	Net	TD	Lg	Avg
Chandler	15	80	-5	75	0	45	5	Oatsvall	7	106	0	106	0	37	15.1
Allen	1	1	0	1	0	1	1	Pleasant	7	49	0	49	0	13	7
								Harris	5	18	0	18	0	7	3.6
Passing		C-A-I	Yds	TD	Lg		Sack	Passing		C-A-I	Yds	TI) Lo	3	Sack
Allen		4-7-0	85	0	59		1	Oatsvall		14-19-0	172		0 49	9	0
Chandler		0-1-0	0	0			0								
Receiving		No.	Yds	TI)	Tgt	Lg	Receiving		N	o. Y	ds	TD	Tgt	Lg
M. Owen		1	59	(0	3	59	Ca. Johnson			1	17	0	2	17
Evans		1	19	(0	2	19	Segree			3	60	0	4	49
Battle		1	5	(0	1	5	Schoenwald			4	49	0	4	18
Powell		1	12	(0	1	12	D. Taylor			3	22	0	4	11
Punting		No. Yd	s A	vg L	-g	In20	ТВ	Punting	No	. Yds	Av	g L	g	In20	ТВ
Cheevers		3 9	7 32	2.3 4	11	0	0								
Punt Returns			No.	Ya	rds	TD	Lg	Punt Returns			No.	Υ	ards	TD	Lg
Kick Returns			No.	Ya	rds	TD	Lg	Kick Returns			No.	Y	ards	TD	Lg
Mcguire			1		10	0	10	Hodge			2		38	0	23
McFadden			1		6	0	6								
Tackles	UA	- A	Total		Sac	ks	TFL	Tackles		UA-A	Tot	tal	Sa	cks	TFL
Tackles German	UA	-A 3-3	Total 4.5			: ks 0.0	TFL 0.0	Tackles Beddoe		UA-A 2-2		tal	Sa	cks	TFL
	UA				-						3		Sa		
German	UA	3-3	4.5		(0.0	0.0	Beddoe		2-2	3	3.0	Sa	0.0	0.0

Qtr	Time	Scoring Play	V-H
1st	08:57	MBA - Allen 1 yd TD RUSH (KICK by Cheevers), 6-65 3:03	7-0
2nd	10:05	MBA - Cheevers 24 yd FG 8-85 3:19	10-0
2nd	05:32	BRENT - Pleasant 4 yd TD RUSH (KICK by T. Wilson), 12-80 4:33	10-7
2nd	03:47	BRENT - Segree 49 yd TD PASS from Oatsvall 1-49 0:10	10-13
2nd	00:59	MBA - Evans 19 yd TD PASS from Allen (KICK by Cheevers), 1-19 0:09	17-13
2nd	00:02	BRENT - Segree 6 yd TD PASS from Oatsvall (KlCK by T. Wilson), 7-75 0:57	17-20

Quickie Statistics (2nd Quarter only) MBA vs. Brentwood Academy (12/1/2016 at Cookeville, Tenn.)

	MBA	BRENT
Score	10	20
FIRST DOWNS	2	10
RUSHES-YARDS (NET)	6-10	12-92
PASSING-YARDS (NET)	19	124
Passes Att-Comp-Int	5-1-0	12-8-0
TOTAL OFFENSE PLAYS-YARDS	11-29	24-216
Fumble Returns-Yards	0-0	0-0
Punt Returns-Yards	1-15	0-0
Kickoff Returns-Yards	2-16	1-23
Interception Returns-Yards	0-0	0-0
Punts (Number-Avg)	2-32.5	1-0.0
Fumbles-Lost	0-0	0-0
Penalties-Yards	3-25	0-0
Possession Time	04:56	07:04
Third-Down Conversions	0-3	2-3
Fourth-Down Conversions	0-0	0-0

MRΔ

McFadden

Tackles

German

Kosson

Mulloy

Starr

Brentwood Academy

Total

2.0

0.5

1.5

Sacks

0.0

0.0

0.0

TFL

1.0

0.0

0.0

UA-A

2-0

0-1

1-1

MBA									Brentwood	d Ac	ademy	/				
Rushing	No.	G	Gain	Loss	Net	TD	Avg	Lg	Rushing	No.	Gain	Loss	Net	TD	Avg	Lg
Chandler	6		14	-4	10	0	1.7	8	Oatsvall	4	60	0	60	0	15	37
									Pleasant	3	14	0	14	1	4.7	10
									Harris	5	18	0	18	0	3.6	7
Passing		C-A	A-I	Yds	TD	Lg	9	Sack	Passing		C-A-I	Yds	TD	Lg	9	Sack
Allen		1-4	1-0	19	1	19		0	Oatsvall		8-11-0	124	2	49		0
Chandler		0-1	1-0	0	0			0								
Receiving		N	ο.	Yard	ds	TD	Tgt	Lg	Receiving		No.	Yar	ds	TD	Tgt	Lg
M. Owen			0		0	0	2		Ca. Johnson		1		17	0	2	17
Evans			1		19	1	2	19	Segree		2		55	2	2	49
									Schoenwald		3		41	0	3	18
									D. Taylor		2		11	0	3	9
Punting	N	lo.	Yds	Av	g L	.ng	In20	тв	Punting	No	. Yds	Avg	Ln	g	In20	ТВ
Cheevers		2	65	32.	5	41	0	0				<u>-</u>				
Punt Returns			ı	No.	Ya	ards	TD	Lg	Punt Returns			No.	Ya	ards	TD	Lg
Kick Returns			1	No.	Ya	ards	TD	Lg	Kick Returns			No.	Ya	rds	TD	Lg
Mcguire				1		10	0	10	Hodge			1		23	0	23

Qtr	Time	Scoring Play	V-H
2nd	10:05	MBA - Cheevers 24 yd FG 8-85 3:19	10-0
2nd	05:32	BRENT - Pleasant 4 yd TD RUSH (KICK by T. Wilson), 12-80 4:33	10-7
2nd	03:47	BRENT - Segree 49 yd TD PASS from Oatsvall 1-49 0:10	10-13
2nd	00:59	MBA - Evans 19 yd TD PASS from Allen (KICK by Cheevers), 1-19 0:09	17-13
2nd	00:02	BRENT - Segree 6 vd TD PASS from Oatsvall (KICK by T. Wilson), 7-75 0:57	17-20

Tackles

Cline

McDonald

Ca. Johnson

1

Total

2.5

2.5

1.0

0.5

UA-A

1-3

2-1

0-2

0-1

6

Sacks

0.0

0.0

0.0

0.0

0

6

TFL

0.0

0.0

0.0

0.0

Play-by-Play Summary (3rd quarter) MBA vs. Brentwood Academy (12/1/2016 at Cookeville, Tenn.)

1-10 MBA41 Start of 3rd quarter, clock 12:00. MBA ball on MBA40. Cheevers kickoff 60 vards to the BRENTO, touchback. BRENTWOOD ACADEMY drive start at 12:00. 1-10 BRENT20 Oatsvall pass complete to Ca. Johnson for 3 yards to the BRENT23 (F. Pollock; Streaty). 2-7 BRENT23 Oatsvall pass complete to Ca. Johnson for 2 yards to the BRENT25 (Cashwell). BRENT25 Oatsvall pass complete to Ca. Johnson for 28 yards to the MBA47, 1ST DOWN BRENT (F. Pollock). 3-5 MBA47 Pleasant rush for 3 yards to the MBA44 (Kosson). 1-10 MBA44 Pleasant rush for 5 yards to the MBA39 (Starr). 2-7 MBA39 Oatsvall rush for 4 yards to the MBA35, 1ST DOWN BRENT (Graves). 3-2 MBA35 Pleasant rush for 9 yards to the MBA26 (Mulloy). 1-10 2-1 MBA26 Pleasant rush for 5 yards to the MBA21, 1ST DOWN BRENT (Starr), PENALTY MBA personal foul 10 yards to the R MBA11, 1ST DOWN BRENT. 1st and 10. 1-10 MBA11 Pleasant rush for 1 yard to the MBA10 (Streaty; Kosson). MBA10 Oatsvall pass complete to Schoenwald for 8 yards to the MBA2 (Wade). 2-9 3-1 MBA02 Pleasant rush for 2 yards to the MBAO, 1ST DOWN BRENT, TOUCHDOWN, clock 07:30. R MBA03 1-0 T. Wilson kick attempt good. MBA 17, Brentwood Academy 27 11 plays, 80 yards, 4:30 T. Wilson kickoff 34 yards to the MBA26, Munoz return 10 yards to the MBA36 (Curtis). MBA drive start at 07:30. 1-10 MBA36 Chandler rush for 4 yards to the MBA40 (Schoenwald). Allen pass complete to Evans for 5 yards to the MBA45 (McDonald; Waldrop). 2-6 MBA40 Allen rush for no gain to the MBA45 (McDonald; Beddoe). MBA45 3-1 MBA45 Chandler rush for 55 yards to the BRENTO, 1ST DOWN MBA, TOUCHDOWN, clock 05:17. R 1-0 BRENT03 Cheevers kick attempt good. MBA 24, Brentwood Academy 27 4 plays, 64 yards, 2:13 Cheevers kickoff 60 yards to the BRENTO, touchback. BRENTWOOD ACADEMY drive start at 05:17. 1-10 BRENT20 Harris rush for 5 yards to the BRENT25 (Streaty). 2-5 BRENT25 Oatsvall pass complete to Segree for 5 yards to the BRENT30, 1ST DOWN BRENT. BRENT30 Harris rush for 3 yards to the BRENT33 (Starr; Mulloy). 1-10 2-7 BRENT33 Oatsvall pass incomplete to Archie (Wade). Oatsvall pass complete to Ca. Johnson for 67 yards to the MBA0, 1ST DOWN BRENT, TOUCHDOWN, clock 3-7 BRENT33 MBA03 1-0 T. Wilson kick attempt good. MBA 24, Brentwood Academy 34 5 plays, 80 yards, 1:22 T. Wilson kickoff 30 yards to the MBA30, Munoz return 11 yards to the MBA41 (Hughes). MBA drive start at 03:55. Chandler rush for 1 yard to the MBA42 (Annoor). 1-10 MBA41 2-9 MBA42 Allen pass complete to M. Owen for 18 yards to the BRENT40, 1ST DOWN MBA, QB hurry by Higgs. BRENT40 Chandler rush for 6 yards to the BRENT34 (Cline). 1-10 2-4 BRENT34 Chandler rush for 6 yards to the BRENT28, 1ST DOWN MBA (Annoor). 1-10 BRENT28 Allen pass complete to M. Owen for 12 yards to the BRENT16, 1ST DOWN MBA (Garlington). 1-10 BRENT16 Timeout MBA, clock 01:13. BRENT16 Chandler rush for 1 yard to the BRENT15 (Ca. Johnson). 1-10 2-9 BRENT15 Allen rush for 13 yards to the BRENT2, 1ST DOWN MBA (Beddoe). R 1-0 BRENT02 Chandler rush for 2 yards to the BRENTO, TOUCHDOWN, clock 00:08. 1-0 BRENT03 Cheevers kick attempt good.

MBA 31, Brentwood Academy 34

8 plays, 59 yards, 3:47

Cheevers kickoff 60 yards to the BRENTO, touchback.

BRENTWOOD ACADEMY drive start at 00:08.

1-10 BRENT20 Pleasant rush for 1 yard to the BRENT21 (Kosson).

END OF 3rd QUARTER: MBA 31, Brentwood Academy 34

Time 1st Downs Conversions

Quarter Summary	Score	Poss	R	P	X	Т	3rd	4th	Rushing	Passing	Penalties
MBA	14	06:00	3	2	0	5	0-1	1-1	9-88	3-3-0-35	1-10
Breaktero & warmany	Sqqre	Po.99	B	₿	X	Ŧ	3rd	4 th	Rughing	₽as sing₃	Penalties

Quickie Statistics (3rd Quarter Cumulative) MBA vs. Brentwood Academy (12/1/2016 at Cookeville, Tenn.)

	MBA	BRENT
Score	31	34
FIRST DOWNS	11	23
RUSHES-YARDS (NET)	26-154	29-211
PASSING-YARDS (NET)	130	289
Passes Att-Comp-Int	11-7-0	27-20-0
TOTAL OFFENSE PLAYS-YARDS	37-284	56-500
Fumble Returns-Yards	1-18	0-0
Punt Returns-Yards	1-15	0-0
Kickoff Returns-Yards	4-37	2-38
Interception Returns-Yards	0-0	0-0
Punts (Number-Avg)	3-64.5	1-0
Fumbles-Lost	0-0	2-2
Penalties-Yards	5-50	4-36
Possession Time	18:25	17:35
Third-Down Conversions	0-6	7-9
Fourth-Down Conversions	2-2	0-1

MBA

Brentwood Academy

МВА									brentwoo	u AC	auemy	/				
Rushing	No.	Gain		Loss	Net	TD	Lg	Avg	Rushing	No.	Gain	Loss	Ne	t TD	Lg	Avg
Chandler	22	155	,	-5	150	0	55	6.8	Oatsvall	8	110	0	11	0 0	37	13.8
Allen	3	14		0	14	0	13	4.7	Pleasant	14	75	0	7	5 0	13	5.4
									Harris	7	26	0	2	6 0	7	3.7
Passing		C-A-I	ı	Yds	TD	Lg		Sack	Passing		C-A- l	I Y	ds '	TD L	g	Sack
Allen		7-10-0)	120	0	59		1	Oatsvall		20-26-0) 2	85	0 6		C
Chandler		0-1-0)	0	0			0								
Receiving		No	٠.	Yds	TE	•	Tgt	Lg	Receiving		N	lo.	Yds	TD	Tgt	Lg
M. Owen			3	89	()	5	59	Ca. Johnson			5	117	0	6	67
Evans		:	2	24	()	3	19	Segree			4	65	0	5	49
Battle			1	5	()	1	5	Schoenwald			5	57	0	5	18
Powell			1	12	()	1	12	D. Taylor			3	22	0	4	11
Punting	ı	No.	Yds	Av	/g L	g	In20	тв	Punting	N	o. Yd	s i	Avg	Lg	In20	ТВ
Cheevers		3	97	32.	.3 4	1	C	0								
Punt Returns			N	ο.	Yaı	rds	TD	Lg	Punt Returns			No.		Yards	TD	Lg

Kick Returns	No.	Yards	TD	Lg
Munoz	2	21	0	11
Mcguire	1	10	0	10
McFadden	1	6	0	6

Kick Returns	No.	Yards	TD	Lg
Hodge	2	38	0	23

Tackles	UA-A	Total	Sacks	TFL	Tackles	UA-A	Total	Sacks	TFL
German	3-3	4.5	0.0	0.0	Beddoe	3-3	4.5	0.0	0.0
Starr	5-2	6.0	0.0	0.0	McDonald	2-3	3.5	0.0	2.0
Kosson	2-4	4.0	0.0	0.0	Ca. Johnson	3-2	4.0	0.0	0.0
Mulloy	3-3	4.5	0.0	0.0	Cline	2-1	2.5	0.0	0.0

Qtr	Time	Scoring Play	V-H
1st	08:57	MBA - Allen 1 yd TD RUSH (KICK by Cheevers), 6-65 3:03	7-0
2nd	10:05	MBA - Cheevers 24 yd FG 8-85 3:19	10-0
2nd	05:32	BRENT - Pleasant 4 yd TD RUSH (KICK by T. Wilson), 12-80 4:33	10-7
2nd	03:47	BRENT - Segree 49 yd TD PASS from Oatsvall 1-49 0:10	10-13

Qtr	Time	Scoring Play	V-H
2nd	00:59	MBA - Evans 19 yd TD PASS from Allen (KICK by Cheevers), 1-19 0:09	17-13
2nd	00:02	BRENT - Segree 6 yd TD PASS from Oatsvall (KICK by T. Wilson), 7-75 0:57	17-20
3rd	07:30	BRENT - Pleasant 2 yd TD RUSH (KICK by T. Wilson), 11-80 4:30	17-27
3rd	05:17	MBA - Chandler 55 yd TD RUSH (KICK by Cheevers), 4-64 2:13	24-27
3rd	03:55	BRENT - Ca. Johnson 67 yd TD PASS from Oatsvall (KICK by T. Wilson), 5-80 1:22	24-34
3rd	80:00	MBA - Chandler 2 vd TD RUSH (KICK by Cheevers), 8-59 3:47	31-34

Quickie Statistics (3rd Quarter only) MBA vs. Brentwood Academy (12/1/2016 at Cookeville, Tenn.)

	MBA	BRENT
Score	14	14
FIRST DOWNS	5	7
RUSHES-YARDS (NET)	9-88	10-38
PASSING-YARDS (NET)	35	113
Passes Att-Comp-Int	3-3-0	7-6-0
TOTAL OFFENSE PLAYS-YARDS	12-123	17-151
Fumble Returns-Yards	0-0	0-0
Punt Returns-Yards	0-0	0-0
Kickoff Returns-Yards	2-21	0-0
Interception Returns-Yards	0-0	0-0
Punts (Number-Avg)	-	-
Fumbles-Lost	0-0	0-0
Penalties-Yards	1-10	0-0
Possession Time	06:00	06:00
Third-Down Conversions	0-1	4-4
Fourth-Down Conversions	1-1	0-0

MBA			
ива			

Qtr Time Scoring Play

3rd

3rd 3rd

Brentwood Academy

V-H

17-27

24-27 24-34

31-34

Rushing	No.	Gain	Loss	Net	TD	Avg	Lg	Rushing	No.	Gain	Loss	Net	TD	Avg	Lg
Chandler	7	75	0	75	2	10.7	55	Oatsvall	1	4	0	4	0	4	
Allen	2	13	0	13	0	6.5	13	Pleasant	7	26	0	26	1	3.7	9
								Harris	2	8	0	8	0	4	
Passing		C-A-I	Yds	TD	Lg	9	Sack	Passing		C-A-I	Yds	TD	Lg	S	Sack
Allen		3-3-0	35	0			0	Oatsvall		6-7-0	113	1	67		0
Receiving		No.	Yar	ds	TD	Tgt	Lg	Receiving		No.	Yar	ds	TD	Tgt	Lg
M. Owen		2		30	0	2	18	Ca. Johnson		4	1	.00	1	4	67
Evans		1		5	0	1	5	Segree		1		5	0	1	5
								Schoenwald		1		8	0	1	8
Punting	No.	Yds	Avg	L	ng	In20	ТВ	Punting	No	. Yds	Avg	Ln	ng	In20	ТВ
Punt Returns			No.	Y	ards	TD	Lg	Punt Returns			No.	Ya	ards	TD	Lg
Kick Returns			No.	Y	ards	TD	Lg	Kick Returns			No.	Ya	ards	TD	Lg
Munoz			2		21	0	11								
Tackles	UA	- A	Tota	ı	Sac	:ks	TFL	Tackles		UA-A	Tot	:al	Sa	cks	TFL
Starr		2-1	2.	5		0.0	0.0	Beddoe		1-1]	L.5		0.0	0.0
Kosson		2-1	2.	5		0.0	0.0	McDonald		0-2	1	0		0.0	0.0
Mulloy		1-1	1.5	5		0.0	0.0	Ca. Johnson		1-0	1	0		0.0	0.0
								Cline		1-0	_	.0		0.0	0.0

07:30 BRENT - Pleasant 2 yd TD RUSH (KICK by T. Wilson), 11-80 4:30
05:17 MBA - Chandler 55 yd TD RUSH (KICK by Cheevers), 4-64 2:13
03:55 BRENT - Ca. Johnson 67 yd TD PASS from Oatsvall (KICK by T. Wilson), 5-80 1:22
00:08 MBA - Chandler 2 yd TD RUSH (KICK by Cheevers), 8-59 3:47

Play-by-Play Summary (4th quarter) MBA vs. Brentwood Academy (12/1/2016 at Cookeville, Tenn.)

2-9	BRENT21	Start of 4th quarter, clock 12:00.	
2-9		Oatsvall rush for 21 yards to the BRENT42, 1ST DOWN BRENT (F. Pollock).	R
		PENALTY BRENT false start 5 yards to the BRENT37.	
		Oatsvall rush for 5 yards to the BRENT42 (Starr).	
2-10	BRENT42	Oatsvall pass intercepted by F. Pollock at the MBA34, F. Pollock return 0 yards to the MBA34.	
		4 plays, 22 yards, 1:32	
	rive start a		
	MBA34	Allen pass incomplete to Battle.	_
	MBA34	Chandler rush for 17 yards to the BRENT49, 1ST DOWN MBA (Victory).	R
1-10		Chandler rush for 4 yards to the BRENT45 (Cline; Beddoe).	
2-6		Chandler rush for no gain to the BRENT45 (Pittman; Waldrop).	_
3-6		Allen pass complete to M. Owen for 6 yards to the BRENT39, 1ST DOWN MBA, out-of-bounds (Garlington).	Р
		Chandler rush for 2 yards to the BRENT37 (Beddoe).	
2-8		Allen pass incomplete to Powell.	
3-8	BREN137	Allen pass intercepted by Pittman at the BRENT19, Pittman return 0 yards to the BRENT19.	
		8 plays, 29 yards, 2:44	
DDENIT	MUUD VCV	DEMY drive start at 07:52	
		DEMY drive start at 07:52. Pleasant rush for 9 yards to the BRENT28 (German).	
1-10 2-1		Pleasant rush for 5 yards to the BRENT33, 1ST DOWN BRENT (Cashwell).	R
		Pleasant rush for 9 yards to the BRENT42 (Wade; German).	г
2-1		Pleasant rush for no gain to the BRENT42 (Kosson).	
3-1		Pleasant rush for 1 yard to the BRENT43, 1ST DOWN BRENT (Streaty).	R
		Harris rush for 3 yards to the BRENT46 (Benson).	11
2-7		Pleasant rush for 2 yards to the BRENT48, fumble forced by Streaty, fumble by Pleasant recovered by MBA	
2-1	DIVENTAG	German at BRENT47.	
		7 plays, 28 yards, 3:25	
MBA ba	II on BRENT4	17 .	
MBA d	rive start a	t 04:27.	
1-10	BRENT47	Chandler rush for 13 yards to the BRENT34, 1ST DOWN MBA (D. Taylor).	R
1-10	BRENT34	Chandler rush for 18 yards to the BRENT16, 1ST DOWN MBA (Garlington).	R
1-10	BRENT16	Chandler rush for 16 yards to the BRENTO, clock 03:25, PENALTY MBA illegal shift off-setting, PENALTY BRENT	
		face mask off-setting, NO PLAY.	
1-10		Chandler rush for 9 yards to the BRENT7, out-of-bounds (McDonald).	
2-1		Mcguire rush for 3 yards to the BRENT4, 1ST DOWN MBA (Gore).	R
1-0		Mcguire rush for loss of 1 yard to the BRENT5 (Gore).	
2-0		Chandler rush for 1 yard to the BRENT4 (Sirmon).	
3-0		Timeout Brentwood Academy, clock 02:12.	
3-0		Chandler rush for 4 yards to the BRENT0, TOUCHDOWN, clock 02:05.	
1-0	BRENT03	Cheevers kick attempt good.	
		MDA 20. Dwarture and April 24	\neg
		MBA 38, Brentwood Academy 34	
		7 plays, 47 yards, 2:22	
		Cheevers kickoff 60 yards to the BRENTO, touchback.	
BRENT	WOOD ACA	DEMY drive start at 02:05.	
		Oatsvall pass complete to D. Taylor for 17 yards to the BRENT37, 1ST DOWN BRENT (German).	Р
1-10			Р
1-10		Timeout MBA, clock 01:17.	-
1-10		Oatsvall pass complete to Segree for 11 yards to the MBA13, 1ST DOWN BRENT (Kosson).	Р
1-10		Harris rush for 7 yards to the MBA6 (Hannah).	
2-3	MBA06	Oatsvall rush for 6 yards to the MBA0, 1ST DOWN BRENT, TOUCHDOWN, clock 00:25.	R
1-0	MBA03	PENALTY MBA encroachment 1 yards to the MBA2.	
1-0	MBA02	PENALTY MBA encroachment 1 yards to the MBA1.	
1-0	MBA01	McDonald rush attempt good.	
		MBA 38, Brentwood Academy 42	
1-0	BRENT40	PENALTY BRENT delay of game 5 yards to the BRENT35.	
		F / 00 / 1.40	

5 plays, 80 yards, 1:40

T. Wilson kickoff 30 yards to the MBA35, Battle return 17 yards to the BRENT48 (Ozburn).

MBA drive start at 00:25.

1-10 BRENT48 Allen pass intercepted by Sirmon at the BRENT35, Sirmon return 2 yards to the BRENT37.

1 plays, 0 yards, 0:14

BRENTWOOD ACADEMY drive start at 00:11.

- 1-10 BRENT37 Timeout Brentwood Academy, clock 00:11.
 1-10 BRENT37 TEAM rush for loss of 1 yard to the BRENT36.
 2-11 BRENT36 End of game, clock 00:00.

MBA 38, Brentwood Academy 42

		Time	1:	1st Downs			Conve	rsions			
Quarter Summary	Score	Poss	R	Ρ	X	Т	3rd	4th	Rushing	Passing	Penalties
MBA	7	05:20	4	1	0	5	2-3	0-0	11-70	1-5-2-6	2-2
Brentwood Academy	8	06:40	4	3	0	7	1-1	0-0	12-66	3-4-1-67	2-10

Quickie Statistics (4th Quarter only) MBA vs. Brentwood Academy (12/1/2016 at Cookeville, Tenn.)

	MBA	BRENT
Score	7	8
FIRST DOWNS	5	7
RUSHES-YARDS (NET)	11-70	12-66
PASSING-YARDS (NET)	6	67
Passes Att-Comp-Int	5-1-2	4-3-1
TOTAL OFFENSE PLAYS-YARDS	16-76	16-133
Fumble Returns-Yards	1-0	0-0
Punt Returns-Yards	0-0	0-0
Kickoff Returns-Yards	1-17	0-0
Interception Returns-Yards	1-0	2-2
Punts (Number-Avg)	-	-
Fumbles-Lost	0-0	1-1
Penalties-Yards	2-2	2-10
Possession Time	05:20	06:40
Third-Down Conversions	2-3	1-1
Fourth-Down Conversions	0-0	0-0

MBA	Brentwood Academy

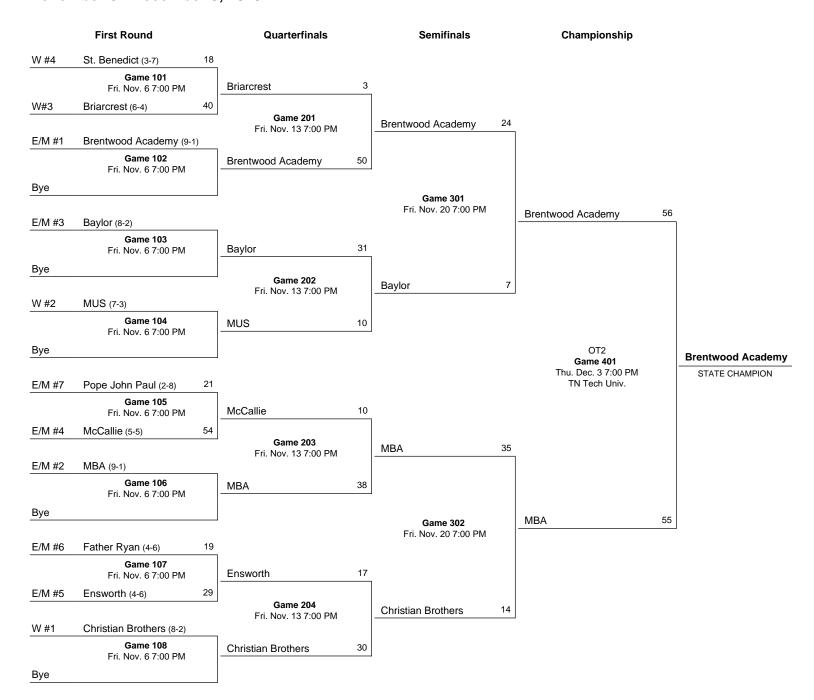
Rushing	No.	Gain	Loss	Net	TD	Avg	Lg	Rushing	No.	Gain	Loss	Net	TD	Avg	Lg
Chandler	9	68	0	68	1	7.6	18	Oatsvall	3	32	0	32	1	10.7	21
Mcguire	2	3	-1	2	0	1	3	Pleasant	6	26	0	26	0	4.3	9
								Harris	2	10	0	10	0	5	
Passing		C-A-I	Yds	TD	Lg	9	Sack	Passing		C-A-I	Yds	TD	Lg	9	Sack
Allen		1-5-2	6	0	6		0	Oatsvall		3-4-1	67	C	39		0
Receiving		No.	Yar	ds	TD	Tgt	Lg	Receiving		No.	Ya	ırds	TD	Tgt	Lg
M. Owen		1		6	0	1	6	Ca. Johnson		1		39	0	1	39
Battle		0		0	0	1		Segree		1		11	0	1	11
Powell		0 0 0 1			D. Taylor			1	17		0	1	17		
Punting	No.	Yds	Avg	Lı	ng	In20	ТВ	Punting	No	. Yds	Avg	ı L	ng	In20	ТВ
Punt Returns			No.	Y	ards	TD	Lg	Punt Returns			No.	١	′ards	TD	Lg
Kick Returns			No.	Y	ards	TD	Lg	Kick Returns			No.	Y	'ards	TD	Lg
Battle			1		17	0	17								
Tackles	UA	- A	Tota	ı	Sac	:ks	TFL	Tackles	,	JA-A	Tot	:al	Sac	cks	TFL
German		2-2	3.0)		0.0	0.0	Beddoe		1-1	1	L.5		0.0	0.0
Starr		1-0	1.0)		0.0	0.0	McDonald		1-0	1	0		0.0	0.0
Kosson		2-0	2.0)		0.0	0.0	Cline		0-1	().5		0.0	0.0

Qtr	Time	Scoring Play	V-H
4th	02:05	MBA - Chandler 4 yd TD RUSH (KICK by Cheevers), 7-47 2:22	38-34
4th	00:25	BRENT - Oatsvall 6 vd TD RUSH (RUSH by McDonald), 5-80 1:40	38-42

2015 Division II Class AA State Football Playoffs



November 6 - December 5, 2015



Notes

All times are local time. The bottom of the bracket will host the First Round and Quarterfinal Round. The higher seeded team will host the Semifinal Round. If two schools are the same seed, in odd numbered years the top team in each bracket shall be host the team.

Scoring Summary (Final) The Automated ScoreBook MBA vs Brentwood Academy (Dec 03, 2015 at Cookeville, Tenn.)

MBA (11-2) vs. Brentwood Academy (12-1)

Date: Dec 03, 2015 • Site: Cookeville, Tenn. • Stadium: Tucker Stadium

Attendance:

Score by Quarters	1	2	3	4	ОТ	01	02	Total
MBA	14	14	3	14	10	3	7	55
Brentwood Academy	14	17	3	11	11	3	8	56

Qt	r Time	Scoring Play	V-H
1st	08:12	MBA - Ty Chandler 1 yd run (Dean Cheevers kick), 7-66 3:48	7 - 0
	06:30	BRENT - Jeremiah Oatsvall 10 yd run (Isaac Way kick), 6-65 1:42	7 - 7
	03:48	MBA - Ty Chandler 3 yd run (Dean Cheevers kick), 9-80 2:42	14 - 7
	00:10	BRENT - Camron Johnson 22 yd run (Isaac Way kick), 9-85 3:38	14 - 14
2nd	11:52	MBA - Glenn Coleman 8 yd run (Dean Cheevers kick), 2-80 0:18	21 - 14
	09:54	BRENT - Daniel Taylor 24 yd pass from Jeremiah Oatsvall (Isaac Way kick), 6-78 1:58	21 - 21
	06:42	MBA - Ty Chandler 39 yd pass from Glenn Coleman (Dean Cheevers kick), 8-80 3:12	28 - 21
	03:12	BRENT - Jack McDonald 3 yd pass from Jeremiah Oatsvall (Isaac Way kick), 8-80 3:30	28 - 28
	00:00	BRENT - Isaac Way 34 yd field goal, 6-63 1:13	28 - 31
3rc	05:33	BRENT - Isaac Way 24 yd field goal, 41 1:58	28 - 34
	00:47	MBA - Dean Cheevers 26 yd field goal, 9-62 4:46	31 - 34
4th	10:04	BRENT - Isaac Way 42 yd field goal, 6-40 2:43	31 - 37
	09:49	MBA - Ty Chandler 99 yd kickoff return (Dean Cheevers kick)	38 - 37
	02:41	MBA - Ty Chandler 2 yd run (Dean Cheevers kick), 9-44 5:18	45 - 37
	01:01	BRENT - Prince Momodu 2 yd run (Prince Momodu rush), 7-59 1:40	45 - 45
ОТ	12:00	BRENT - Isaac Way 22 yd field goal, 4-5 0:00	45 - 48
	12:00	MBA - Dean Cheevers 27 yd field goal, 4-0 0:00	48 - 48
	12:00	MBA - Jake Evans 10 yd pass from Glenn Coleman (Dean Cheevers kick), 1-10 0:00	55 - 48
	12:00	BRENT - Jeremiah Oatsvall 8 yd run (Camron Johnson pass from Oatsvall), 3-10 0:00	55 - 56

Kickoff time: 7 PM • End of Game: 10:30 • Total elapsed time: 3:30

Officials: Referee: Gary Compton; Umpire: Andy Watterson; Linesman: Alan Dotson; Line judge: Guy Evans; Back judge: Adam Knobloch; Field judge: HaroldPatterson;

Side judge: Scott Thornton; Center judge: Tyler Bowman EC; Temperature: 37 • Wind: Calm • Weather: Clear and cold

Offensive MVP: Jeremiah Oatsvall (BA) Defensive MVP: Sam Sullivan (MBA)

Team Statistics (Final) The Automated ScoreBook MBA vs Brentwood Academy (Dec 03, 2015 at Cookeville, Tenn.)

	MBA	BRENT
FIRST DOWNS	20	24
Rushing	13	13
Passing	6	10
Penalty	1	1
NET YARDS RUSHING	272	274
Rushing Attempts	45	41
Average Per Rush	6.0	6.7
Rushing Touchdowns	4	4
Yards Gained Rushing	278	284
Yards Lost Rushing	6	10
NET YARDS PASSING	221	280
Completions-Attempts-Int	9-17-0	17-29-1
Average Per Attempt	13.0	9.7
Average Per Completion	24.6	16.5
Passing Touchdowns	2	2
TOTAL OFFENSE YARDS	493	554
Total offense plays	62	70
Average Gain Per Play	8.0	7.9
Fumbles: Number-Lost	1-1	0-0
Penalties: Number-Yards	9-72	5-38
PUNTS-YARDS	1-24	0-0
Average Yards Per Punt	24.0	0.0
Net Yards Per Punt	24.0	0.0
Inside 20	0	0
50+ Yards	0	0
Touchbacks	0	0
Fair catch	1	0
KICKOFFS-YARDS	8-432	8-442
Average Yards Per Kickoff	54.0	55.2
Net Yards Per Kickoff	40.8	25.9
Touchbacks	1	4
Punt returns: Number-Yards-TD	0-0-0	0-0-0
Average Per Return	0.0	0.0
Kickoff returns: Number-Yds-TD	3-155-1	5-86-0
Average Per Return	51.7	17.2
Interceptions: Number-Yds-TD	1-13-0	0-0-0
Fumble Returns: Number-Yds-TD	0-0-0	1-5-0
Miscellaneous Yards	0	0
Possession Time	24:08	23:52
1st Quarter	6:40	5:20
2nd Quarter	5:19	6:41
3rd Quarter	5:35	6:25
4th Quarter	6:34	5:26
OT Quarter	0:00	0:00
Third-Down Conversions	4 of 9	8 of 13
Fourth-Down Conversions	1 of 2	0 of 1
Red-Zone Scores-Chances	7-7	7-7
Touchdowns	5-7	4-7
Field goals	2-7	3-7
Sacks By: Number-Yards	0-0	0-0
PAT Kicks	7-7	4-4
Field Goals	2-2	4-4
Points off turnovers	0	3

Individual Statistics (Final) The Automated ScoreBook MBA vs Brentwood Academy (Dec 03, 2015 at Cookeville, Tenn.)

MBA

Brentwood Academy

Rushing No. Gain Loss Net TD Lg Avg Ty Chandler 41 264 6 258 3 34 6.3 Glenn Coleman 3 11 0 11 1 8 3.7 Harold Turks 1 3 0 3 0 3 0 3 3.0 Totals 45 278 6 272 4 34 6.0 Passing C-A-I Yds TD Long Sack Glenn Coleman 9-16-0 221 2 72 0 TEAM 0-1-0 0 0 0 0 0 Totals 9-17-0 221 2 72 0	Rushing No. Gain Loss Net TD Lg Avg Jeremiah Oatsvall 23 160 1 159 2 27 6.9 Camron Johnson 3 63 0 63 1 24 21.0 Prince Momodu 15 61 9 52 1 17 3.5 Totals 41 284 10 274 4 27 6.7 Passing C-A-I Yds TD Long Sack Jeremiah Oatsvall 17-29-1 280 2 51 0 Totals 17-29-1 280 2 51 0
Receiving No. Yards TD Long Jake Evans 3 30 1 19 Montgomery Owen 2 107 0 72 Chapman Malone 2 43 0 25 Ty Chandler 2 41 1 39 Totals 9 221 2 72	ReceivingNo.YardsTDLongCamron Johnson8124051Daniel Taylor6137140Lawrence Segree114014Jack McDonald1313Prince Momodu1202Totals17280251
Punting No. Yds Avg Long In20 TB Gray Adelman 1 24 24.0 24 0 0 Totals 1 24 24.0 24 0 0	PuntingNo.YdsAvg Long In20TBTotals000.000
Returns No Yds Lg	Returns Punt No Yds Kickoff Intercept Camron Johnson Coutrell Plair 0 0 0 4 72 37 0 0 0 0 0 1 1 14 14 0 0 0 0 0 5 86 37 0 0
Field goalsQtrTimeDistResultDean Cheevers3rd00:4726 yardsGoodDean CheeversOT12:0027 yardsGood	Field goals Otr Time Dist Result Isaac Way 2nd 00:00 34 yards Good Isaac Way 3rd 05:33 24 yards Good Isaac Way 4th 10:04 42 yards Good Isaac Way OT 12:00 22 yards Good
KickoffsNo. YardsAvgTBOBDean Cheevers843254.012	KickoffsNo. YardsAvgTBOBIsaac Way844255.241
All-purpose Run Rcv KR PR IR Total Ty Chandler 258 41 99 0 0 398 Montgomery Owen 0 107 56 0 0 163	All-purpose Run Rcv KR PR IR Total Camron Johnson 63 124 72 0 0 259

FUMBLES: MBA-Ty Chandler 1-1. Brentwood Academy-None.

Defensive Statistics (Final) The Automated ScoreBook MBA vs Brentwood Academy (Dec 03, 2015 at Cookeville, Tenn.)

# MBA	Solo	Ast	Total	Sacks-Yds	TFL-Yds	FF	FR-Yds	Int-Yds	BrUp	Blks	QBH
13 Sam Sullivan	9	1	10	-	2.5-7	-	-	-	-	-	_
5 D'On Coofer	8	1	9	-	0.5-1	-	-	-	-	-	-
8 Charles West	5	3	8	-	0.5-1	-	-	-	-	-	-
16 Gordon Pollock	5	1	6	-	1.0-1	-	-	-	-	-	-
21 Karlton Bruton	5	0	5	-	-	-	-	-	-	-	-
28 Clarke Allen	3	2	5	-	-	-	-	-	-	-	-
19 Brett Starr	3	0	3	-	-	-	-	-	-	-	-
26 Connor Mulloy	2	1	3	-	-	-	-	-	1	-	-
82 Cameron Wade	2	1	3	-	-	-	-	-	-	-	-
33 Jack King	2	1	3	-	0.5-0	-	-	1-13	-	-	-
7 Grant Green	1	2	3	-	-	-	-	-	-	-	-
25 Winston Hewett	1	1	2	-	-	-	-	-	-	-	-
2 Montgomery Owen	1	1	2	-	-	-	-	-	-	-	-
44 Ty Chandler	1	0	1	-	-	-	-	-	-	-	-
49 Fenner Pollock	1	0	1	-	-	-	-	-	-	-	-
14 Chapman Malone	0	1	1	-	-	-	-	-	-	-	-
Totals	49	16	65	0.0-0	5.0-10	0	0-0	1-13	1	0	0
# Brentwood Academ	Solo	Ast	Total	Sacks-Yds	TFL-Yds	FF	FR-Yds	Int-Yds	BrUp	Blks	QBH
60 Brandon Adams	4	4	8	-	0.5-0	-	-	-	-	-	-
36 Evan Beddoe	7	0	7	-	-	-	-	-	1	-	-
42 Brock Schoenwald	7	Ο	7	-	-	-	1-5	-	-	-	-
27 Camron Johnson	6	0	6	-	-	-	-	-	-	-	-
55 Michael DiPasquale	4	Ο	4	-	-	-	-	-	-	-	-
8 Coutrell Plair	3	1	4	-	-	-	-	-	3	-	-
7 Easton Cline	3	1	4	-	0.5-1	-	-	-	-	-	-
1 Trent Taylor	3	0	3	-	-	-	-	-	2	-	-
59 Joshua Higgs	3	Ο	3	-	-	-	-	-	-	-	-
5 Chris Hopkins	1	1	2	-	-	-	-	-	-	-	-
10 Gavin Schoenwald	1	1	2	-	-	-	-	-	-	-	_
18 Jack McDonald	1	0	1	-	-	-	-	-	-	-	-
50 Ryan Franklin	1	0	1	-	-	-	-	-	_		-
Totals	44	8	52	0.0-0	1.0-1	0	1-5	0-0	6	0	0

Drive Chart (By Team) (Final) The Automated ScoreBook MBA vs Brentwood Academy (Dec 03, 2015 at Cookeville, Tenn.)

			Drive S	tarted		Drive	e Ended	Consumed		
Team	Qtr	Spot	Time	Obtained	Spot	Time	How lost	PI - Yds	TOP	
MBA	1st	M34	12:00	Kickoff	B00	08:12	*TOUCHDOWN	7 - 66	3:48 .	
MBA		M20	06:30	Kickoff	B00	03:48	*TOUCHDOWN	9 - 80	2:42.	
MBA		M20	00:10	Kickoff	B00	11:52	*TOUCHDOWN	2 - 80	0:18 .	
MBA	2nd	M20	09:54	Kickoff	B00	06:42	*TOUCHDOWN	8 - 80	3:12	
MBA		M20	03:12	Kickoff	B44	01:13	Punt	6 - 36	1:59	
MBA	3rd	M40	12:00	Possession	M40	12:00	Kickoff	0 - 0	0:00	
MBA		M12	08:20	Interception	M10	07:31	Fumble	2 - (2)	0:49	
MBA		M29	05:33	Kickoff	B09	00:47	*FIELD GOAL	9 - 62	4:46 .	
MBA	4th	B00	09:49	Kickoff	B00	09:49	*TOUCHDOWN	0 - 0	0:00	
MBA		B44	07:59	Downs	B00	02:41	*TOUCHDOWN	9 - 44	5:18.	
MBA		M35	01:01	Kickoff	B41	00:00	Downs	7 - 24	1:01	
MBA	OT	B10	12:00	Possession	B10	12:00	*FIELD GOAL	4 - 0	0:00 .	
MBA		B10	12:00	Possession	B00	12:00	*TOUCHDOWN	1 - 10	0:00 .	

	1st	2nd	3rd	4th	1st	2nd	
MBA	Qtr	Qtr	Qtr	Qtr	Half	Half	Total
Time of possession	06:40	05:19	05:35	06:34	11:59	12:09	24:08
3rd down conversions	1-1	1-3	0-1	2-3	2-4	2-4	4-9
Average field position	M24	M20	M20	B37	M22	M46	M34
4th down conversions	0-0	1-1	0-0	0-1	1-1	0-1	1-2

			Drive S	tarted		Driv	e Ended	Consumed		
Team	Qtr	Spot	Time	Obtained	Spot	Time	How lost	PI - Yds	TOP	
BRENT	1st	B40	12:00	Possession	B40	12:00	Kickoff	0 - 0	0:00	
BRENT		B35	08:12	Kickoff	MOO	06:30	*TOUCHDOWN	6 - 65	1:42.	
BRENT		B15	03:48	Kickoff	MOO	00:10	*TOUCHDOWN	9 - 85	3:38	
BRENT	2nd	B22	11:52	Kickoff	MOO	09:54	*TOUCHDOWN	6 - 78	1:58	
BRENT		B20	06:42	Kickoff	MOO	03:12	*TOUCHDOWN	8 - 80	3:30 .	
BRENT		B20	01:13	Punt	M17	00:00	*FIELD GOAL	6 - 63	1:13.	
BRENT	3rd	B23	12:00	Kickoff	M22	08:20	Interception	9 - 55	3:40	
BRENT		M05	07:31	Fumble	M06	05:33	*FIELD GOAL	4 - (1)	1:58.	
BRENT		B35	00:47	Kickoff	M25	10:04	*FIELD GOAL	6 - 40	2:43	
BRENT	4th	B20	09:49	Kickoff	B44	07:59	Downs	6 - 24	1:50	
BRENT		B41	02:41	Kickoff	MOO	01:01	*TOUCHDOWN	7 - 59	1:40 .	
BRENT	OT	B41	12:00	Downs	B41	00:00	Possession	0 - 0	0:00	
BRENT		M10	12:00	Possession	M05	12:00	*FIELD GOAL	4 - 5	0:00 .	
BRENT		M10	12:00	Possession	MOO	12:00	*TOUCHDOWN	3 - 10	0:00 .	

	1st	2nd	3rd	4th	1st	2nd	
Brentwood Academy	Qtr	Qtr	Qtr	Qtr	Half	Half	Total
Time of possession	05:20	06:41	06:25	05:26	12:01	11:51	23:52
3rd down conversions	3-4	0-0	2-3	2-4	3-4	4-7	8-13
Average field position	B25	B20	M49	B30	B22	B42	B32
4th down conversions	0-0	0-0	0-0	0-1	0-0	0-1	0-1

Drive Chart (By Quarter) (Final) The Automated ScoreBook MBA vs Brentwood Academy (Dec 03, 2015 at Cookeville, Tenn.)

	Drive Started					Driv	e Ended	Consumed		
Team	Qtr	Spot	Time	Obtained	Spot	Time	How lost	PI - Yds	TOP	
BRENT	1st	B40	12:00	Possession	B40	12:00	Kickoff	0 - 0	0:00	
MBA		M34	12:00	Kickoff	B00	08:12	*TOUCHDOWN	7 - 66	3:48.	
BRENT		B35	08:12	Kickoff	MOO	06:30	*TOUCHDOWN	6 - 65	1:42 .	
MBA		M20	06:30	Kickoff	B00	03:48	*TOUCHDOWN	9 - 80	2:42.	
BRENT		B15	03:48	Kickoff	MOO	00:10	*TOUCHDOWN	9 - 85	3:38	
MBA		M20	00:10	Kickoff	B00	11:52	*TOUCHDOWN	2 - 80	0:18.	
BRENT	2nd	B22	11:52	Kickoff	MOO	09:54	*TOUCHDOWN	6 - 78	1:58	
MBA		M20	09:54	Kickoff	B00	06:42	*TOUCHDOWN	8 - 80	3:12	
BRENT		B20	06:42	Kickoff	MOO	03:12	*TOUCHDOWN	8 - 80	3:30 .	
MBA		M20	03:12	Kickoff	B44	01:13	Punt	6 - 36	1:59	
BRENT		B20	01:13	Punt	M17	00:00	*FIELD GOAL	6 - 63	1:13 .	
MBA	3rd	M40	12:00	Possession	M40	12:00	Kickoff	0 - 0	0:00	
BRENT		B23	12:00	Kickoff	M22	08:20	Interception	9 - 55	3:40	
MBA		M12	08:20	Interception	M10	07:31	Fumble	2 - (2)	0:49	
BRENT		M05	07:31	Fumble	M06	05:33	*FIELD GOAL	4 - (1)	1:58 .	
MBA		M29	05:33	Kickoff	B09	00:47	*FIELD GOAL	9 - 62	4:46 .	
BRENT		B35	00:47	Kickoff	M25	10:04	*FIELD GOAL	6 - 40	2:43	
MBA	4th	B00	09:49	Kickoff	B00	09:49	*TOUCHDOWN	0 - 0	0:00	
BRENT		B20	09:49	Kickoff	B44	07:59	Downs	6 - 24	1:50	
MBA		B44	07:59	Downs	B00	02:41	*TOUCHDOWN	9 - 44	5:18.	
BRENT		B41	02:41	Kickoff	MOO	01:01	*TOUCHDOWN	7 - 59	1:40 .	
MBA		M35	01:01	Kickoff	B41	00:00	Downs	7 - 24	1:01	
BRENT	OT	B41	12:00	Downs	B41	00:00	Possession	0 - 0	0:00	
BRENT		M10	12:00	Possession	M05	12:00	*FIELD GOAL	4 - 5	0:00 .	
MBA		B10	12:00	Possession	B10	12:00	*FIELD GOAL	4 - 0	0:00 .	
MBA		B10	12:00	Possession	B00	12:00	*TOUCHDOWN	1 - 10	0:00 .	
BRENT		M10	12:00	Possession	MOO	12:00	*TOUCHDOWN	3 - 10	0:00 .	

Play-by-Play Summary (1st quarter) MBA vs Brentwood Academy (Dec 03, 2015 at Cookeville, Tenn.)

	Saptains: 59, 72, 49, 30										
	emy Captains: 13, 11, 5, 71 Thou will receive the feethall										
	They will receive the football. Change of possession, BRENT ball on BRENT40, 1st and 10.										
1 10 1112/110	Way kickoff 55 yards to the MBA5, Owen return 29 yards to the MBA34 (McDonald).										
MBA drive start at 12											
	Chandler rush for 14 yards to the MBA48, 1ST DOWN MBA (B. Schoenwald).	R1									
	Chandler rush for 1 yard to the MBA49 (Hopkins).										
2-9 MBA 49 Coleman pass incomplete to Owen, PENALTY BRENT holding (Plair) 10 yards to the BRENT41, X.											
	IST DOWN MBA, NO PLAY. Chandler rush for 3 yards to the BRENT38 (G. Schoenwald; Adams).										
	Coleman pass complete to Owen for 35 yards to the BRENT3, 1ST DOWN MBA, PENALTY BRENT HOL	Р3									
	declined.										
1-G Brent 03 (Chandler rush for no gain to the BRENT3 (Adams).										
	Coleman pass complete to Chandler for 2 yards to the BRENT1 (DiPasquale).										
	Chandler rush for 1 yard to the BRENTO, TOUCHDOWN, clock 08:12.										
1-G Brent 03 (Cheevers kick attempt good.										
	MBA 7, Brentwood Academy 0										
(<i>7 plays, 66 yards, 3:48</i> Cheevers kickoff 56 yards to the BRENT4, out-of-bounds, BRENT ball on BRENT35.										
	MY drive start at 08:12.										
1-10 Brent 35	Oatsvall rush for 4 yards to the BRENT39 (Coofer).										
2-6 Brent 39	Oatsvall pass incomplete to C. Johnson.										
3-6 Brent 39	Oatsvall rush for 26 yards to the MBA35, 1ST DOWN BRENT (Bruton).	R1									
1-10 MBA 35	C. Johnson rush for 17 yards to the MBA18, 1ST DOWN BRENT (Hewett).	R2									
1-10 MBA 18	Oatsvall pass complete to C. Johnson for 8 yards to the MBA10, out-of-bounds (G. Pollock).										
2-2 MBA 10	Oatsvall rush for 10 yards to the MBAO, 1ST DOWN BRENT, TOUCHDOWN, clock 06:30.	R3									
1-G MBA 03	Way kick attempt good. Brentwood Academy 7, MBA 7										
	6 plays, 65 yards, 1:42										
	Way kickoff 60 yards to the MBAO, touchback.										
MBA drive start at 06											
1-10 MBA 20 (Coleman pass incomplete to Malone (T. Taylor).										
	Chandler rush for 22 yards to the MBA42, 1ST DOWN MBA, out-of-bounds (B. Schoenwald).	R4									
	Chandler rush for 2 yards to the MBA44 (B. Schoenwald).	D.E.									
	Coleman pass complete to Evans for 19 yards to the BRENT37, 1ST DOWN MBA (G. Schoenwald).	P5									
	Chandler rush for 6 yards to the BRENT31 (B. Schoenwald). Chandler rush for 1 yard to the BRENT30, out-of-bounds (C. Johnson), PENALTY MBA holding										
	(Scowden) 10 yards to the BRENT40.										
	2nd and 13.										
	Chandler rush for 34 yards to the BRENT6, 1ST DOWN MBA (C. Johnson).	R6									
1-G Brent 06	Fimeout MBA, clock 04:26.										
	Chandler rush for 3 yards to the BRENT3 (DiPasquale).										
	Chandler rush for 3 yards to the BRENTO, TOUCHDOWN, clock 03:48.										
1-G Brent 03 (Cheevers kick attempt good.										
	MBA 14, Brentwood Academy 7 9 plays, 80 yards, 2:42										
(Cheevers kickoff 58 yards to the BRENT2, C. Johnson return 13 yards to the BRENT15										
	(Green; G. Pollock).										
	MY drive start at 03:48.										
1-10 Brent 15	Oatsvall pass incomplete to C. Johnson.										
2-10 Brent 15	Momodu rush for loss of 2 yards to the BRENT13 (Sullivan).										
3-12 Brent 13	Oatsvall pass incomplete to Plair.	V/ 4									
4-12 Brent 13	Douglas punt 42 yards to the MBA45, Owen return to the MBA46 (Beddoe), PENALTY MBA	X4									
1-10 Brent 28	roughing the kicker 15 yards to the BRENT28, 1ST DOWN BRENT, NO PLAY. Momodu rush for 5 yards to the BRENT33 (Mulloy).										
2-5 Brent 33	Momodu rush for 3 yards to the BRENT36 (Coofer).										
3-2 Brent 36	Oatsvall pass complete to D. Taylor for 40 yards to the MBA24, 1ST DOWN BRENT (F.	P5									
	Pollock).										
1-10 MBA 24	Oatsvall pass incomplete to Beddoe.										
2-10 MBA 24	Oatsvall pass complete to C. Johnson for 2 yards to the MBA22 (Sullivan).	5 :									
3-8 MBA 22	C. Johnson rush for 22 yards to the MBAO, 1ST DOWN BRENT, TOUCHDOWN, clock 00:10.	R6									
1-G MBA 03	Way kick attempt good. Brentwood Academy 14, MBA 14										
	9 plays, 85 yards, 3:38										
	Way kickoff 60 yards to the MBAO, touchback.										

Way kickoff 60 yards to the MBAO, touchback.

MBA drive start at 00:10.

Coleman pass complete to Owen for 72 yards to the BRENT8, 1ST DOWN MBA (T. Taylor).

END OF 1st QUARTER: Brentwood Academy 14, MBA 14 1-10 MBA 20

Play-by-Play Summary (1st quarter) MBA vs Brentwood Academy (Dec 03, 2015 at Cookeville, Tenn.)

		Time		1st Downs		Conversions					
Quarter Summary	Score	Poss	R	Р	Χ	Т	3rd	4th	Rushing	Passing	Penalties
MBA	14	06:40	3	3	1	7	1-1	0-0	12-90	4-5-0-128	2-25
Brentwood Academy	14	05:20	4	1	1	6	3-4	0-0	8-85	3-7-0-50	1-10

Quickie Statistics (1st quarter) MBA vs Brentwood Academy (Dec 03, 2015 at Cookeville, Tenn.)

Score

1-0

Scoring Play

Winston Hewett

Qtr

1st

Time

08:12

06:30 03:48

00:10

FIRST DOWNS

RUSHES-YARDS (NET)

TOTAL OFFENSE PLAYS-YARDS

PASSING YDS (NET)

Fumble Returns-Yards

Kickoff Returns-Yards

Interception Returns-Yards

0.0

1

0.0

MBA - Ty Chandler 1 yd run (Dean Cheevers kick), 7-66 3:48

MBA - Ty Chandler 3 yd run (Dean Cheevers kick), 9-80 2:42

BRENT - Jeremiah Oatsvall 10 yd run (Isaac Way kick), 6-65 1:42

BRENT - Camron Johnson 22 yd run (Isaac Way kick), 9-85 3:38

Punt Returns-Yards

Passes Att-Comp-Int

MBA

12-90

5-4-0

17-218

128

0-0

0-0

0-0

1-29

14

7

BRENT

14

8-85

7-3-0

15-135

6

50

0-0

0-0

1-13

1-1

Gavin Schoenwald

2

0.0

0.0

V-H

7 - 0

14 - 7

14 - 14

7 - 7

0-0

	merception retains raids	0 0	0 0					
	Punts (Number-Avg)	0-0.0	0-0.0					
	Fumbles-Lost	0-0	0-0					
	Penalties-Yards	2-25	1-10					
	Possession Time	06:40	05:20					
	Third-Down Conversions	1 of 1	3 of 4					
	Fourth-Down Conversions	0 of 0	0 of 0					
MBA		Brentwood Academy						
	No Coin Loss Not TD La Ava		3	and Not TD La Ava				
Rushing	No. Gain Loss Net TD Lg Avg 12 90 0 90 2 34 7.5	Rushing Jeremiah Oatsvall	3 40	oss Net TD Lg Avg 0 40 1 26 13.3				
Ty Chandler	12 90 0 90 2 34 7.5	Camron Johnson	2 39	0 40 1 26 13.3 0 39 1 22 19.5				
		Prince Momodu	3 8	2 6 0 5 2.0				
		THICC MOTIOGG	3 0	2 0 0 3 2.0				
Passing	C-A-I Yds TD Long Sack	Passing	C-A-I	Yds TD Long Sack				
Glenn Coleman	4-5-0 128 0 72 0	Jeremiah Oatsvall	3-7-0	50 0 40 0				
Receiving Montgomery Owen		Receiving Camron Johnson	No. Yard 2 1	<u>ls TD Long</u> 0 0 8				
Jake Evans	1 19 0 19	Daniel Taylor		10 0 40				
Ty Chandler	1 2 0 2	Darlier raylor	' -	10 0 40				
ry charact	1 2 0 2							
Punting	No. Yds Avg Long In20 TB	Punting	No. Yds	Avg Long In20 TB				
Punt Returns	No. Yards TD Long	Punt Returns	No. Yard	ls TD Long				
•	-	•		-				
Kick Returns	No. Yards TD Long	Kick Returns	No. Yard					
Montgomery Owe	1 29 0 29	Camron Johnson	1 1	3 0 13				
-		-						
Tackles	UA-A Total Sacks TFL	Tackles	UA-A Tot					
Sam Sullivan	2-0 2 0.0 1.0	Brock Schoenwald	4-0	4 0.0 0.0				
D'On Coofer	2-0 2 0.0 0.0	Camron Johnson	2-0	2 0.0 0.0				
Gordon Pollock	1-1 2 0.0 0.0	Michael DiPasqual	2-0	2 0.0 0.0				

Play-by-Play Summary (2nd quarter) MBA vs Brentwood Academy (Dec 03, 2015 at Cookeville, Tenn.)

1-G Brent 08 Start of 2nd quarter, clock 12:00.	
1-G Brent 08 Coleman rush for 8 yards to the BRENTO, TOUCHDOWN, clock 11:52. 1-G Brent 03 Cheevers kick attempt good.	
MBA 21, Brentwood Academy 14	
2 plays, 80 yards, 0:18	
Cheevers kickoff 51 yards to the BRENT9, C. Johnson return 13 yards to the BRENT22	
(Green; Hewett). BRENTWOOD ACADEMY drive start at 11:52.	
1-10 Brent 22 Momodu rush for 4 yards to the BRENT26 (Sullivan).	
2-6 Brent 26 Momodu rush for 8 yards to the BRENT34, 1ST DOWN BRENT (Coofer).	R7
1-10 Brent 34 Oatsvall pass complete to C. Johnson for 29 yards to the MBA37, 1ST DOWN BRENT (West).	P8
1-10 MBA 37 Oatsvall rush for 1 yard to the MBA36 (Coofer).	
2-9 MBA 36 Oatsvall pass complete to D. Taylor for 12 yards to the MBA24, 1ST DOWN BRENT, out-of-bounds (Mulloy).	P9
1-10 MBA 24 Oatsvall pass complete to D. Taylor for 24 yards to the MBAO, 1ST DOWN BRENT, TOUCHDOWN, clock 09:54.	P10
1-G MBA 03 Way kick attempt good.	
Brentwood Academy 21, MBA 21	
6 plays, 78 yards, 1:58	
Way kickoff 60 yards to the MBAO, touchback. MBA drive start at 09:54.	
1-10 MBA 20 Chandler rush for 24 yards to the MBA44, 1ST DOWN MBA (C. Johnson).	R8
1-10 MBA 44 Chandler rush for 6 yards to the 50 yardline, out-of-bounds (Plair).	NO
2-4 MBA 50 Chandler rush for 3 yards to the BRENT47 (Plair; Adams).	
3-1 Brent 47 Coleman rush for 2 yards to the BRENT45, 1ST DOWN MBA (Cline).	R9
1-10 Brent 45 Coleman pass incomplete to Malone (T. Taylor).	
2-10 Brent 45 Chandler rush for 7 yards to the BRENT38 (DiPasquale).	
3-3 Brent 38 Chandler rush for loss of 1 yard to the BRENT39 (Cline; Adams).	
4-4 Brent 39 Timeout Brentwood Academy, clock 06:51.4-4 Brent 39 Coleman pass complete to Chandler for 39 yards to the BRENTO, 1ST DOWN MBA, TOUCHDOWN,	P10
clock 06:42.	FIU
1-G Brent 03 Cheevers kick attempt good.	
MBA 28, Brentwood Academy 21	
8 plays, 80 yards, 3:12	
Cheevers kickoff 49 yards to the BRENT11, C. Johnson return 9 yards to the BRENT20	
(Sullivan).	
BRENTWOOD ACADEMY drive start at 06:42. 1-10 Brent 20 Oatsvall pass complete to Momodu for 2 yards to the BRENT22 (West).	
2-8 Brent 22 Oatsvall rush for 19 yards to the BRENT41, 1ST DOWN BRENT (Bruton).	R11
1-10 Brent 41 Oatsvall rush for 1 yard to the BRENT42 (Sullivan).	
2-9 Brent 42 Oatsvall pass complete to C. Johnson for 51 yards to the MBA7, 1ST DOWN BRENT,	P12
out-of-bounds (Owen), PENALTY BRENT face mask 5 yards to the MBA12.	
1-G MBA 12 1st and 10.	
1-10 MBA 12 Oatsvall pass complete to C. Johnson for 5 yards to the MBA7.	540
2-5 MBA 07 Oatsvall rush for 6 yards to the MBA1, 1ST DOWN BRENT (King).1-G MBA 01 Momodu rush for loss of 2 yards to the MBA3 (Sullivan; West).	R13
2-G MBA 03 Oatsvall pass complete to McDonald for 3 yards to the MBA0, TOUCHDOWN, clock 03:12.	
1-G MBA 03 Way kick attempt good.	
Brentwood Academy 28, MBA 28	
8 plays, 80 yards, 3:30	
Way kickoff 60 yards to the MBAO, touchback.	
MBA drive start at 03:12.	5
1-10 MBA 20 Chandler rush for 23 yards to the MBA43, 1ST DOWN MBA (Plair).	R11
1-10 MBA 43 Chandler rush for 9 yards to the BRENT48 (B. Schoenwald).2-1 Brent 48 Coleman rush for 1 yard to the BRENT47, 1ST DOWN MBA (B. Schoenwald).	R12
1-10 Brent 47 Coleman pass incomplete to Bryan.	IX IZ
2-10 Brent 47 Turks rush for 3 yards to the BRENT44 (C. Johnson).	
3-7 Brent 44 Timeout MBA, clock 01:29.	
3-7 Brent 44 Coleman pass incomplete to Battle (Beddoe).	
4-7 Brent 44 Adelman punt 24 yards to the BRENT20, fair catch by Beddoe.	
6 plays, 36 yards, 1:59	
BRENTWOOD ACADEMY drive start at 01:13.	D1 /
 1-10 Brent 20 Oatsvall pass complete to D. Taylor for 22 yards to the BRENT42, 1ST DOWN BRENT (Bruton). 1-10 Brent 42 Oatsvall rush for 4 yards to the BRENT46 (Sullivan). 	P14
2-6 Brent 46 Oatsvall pass incomplete to Plair, PENALTY MBA IS 5 yards to the MBA49, NO PLAY.	
2-1 MBA 49 Oatsvall pass complete to D. Taylor for 21 yards to the MBA28, 1ST DOWN BRENT (West).	P15
1-10 MBA 28 Timeout Brentwood Academy, clock 00:23.	. 0
1-10 MBA 28 Oatsvall pass incomplete to D. Taylor.	
2-10 MBA 28 Oatsvall rush for 11 yards to the MBA17, 1ST DOWN BRENT (G. Pollock).	R16

Play-by-Play Summary (2nd quarter) MBA vs Brentwood Academy (Dec 03, 2015 at Cookeville, Tenn.)

Timeout Brentwood Academy, clock 00:05. 1-10 MBA 17

1-10 MBA 17 Timeout MBA, clock 00:05.

Way field goal attempt from 34 GOOD, clock 00:00. 1-10 MBA 17

Brentwood Academy 31, MBA 28

End of half, clock 00:00.

6 plays, 63 yards, 1:13 END OF 2nd QUARTER: Brentwood Academy 31, MBA 28

		Time		1st D	owns	S	Conve	rsions			
Quarter Summary	Score	Poss	R	Р	Χ	Т	3rd	4th	Rushing	Passing	Penalties
MBA	14	05:19	4	1	0	5	1-3	1-1	11-85	1-4-0-39	1-5
Brentwood Academy	17	06:41	4	6	0	10	0-0	0-0	9-52	9-10-0-169	1-5

Quickie Statistics (Halftime) MBA vs Brentwood Academy (Dec 03, 2015 at Cookeville, Tenn.)

	MBA	BRENT
Score	28	31
FIRST DOWNS	12	16
RUSHES-YARDS (NET)	23-175	17-137
PASSING YDS (NET)	167	219
Passes Att-Comp-Int	9-5-0	17-12-0
TOTAL OFFENSE PLAYS-YARDS	32-342	34-356
Fumble Returns-Yards	0-0	0-0
Punt Returns-Yards	0-0	0-0
Kickoff Returns-Yards	1-29	3-35
Interception Returns-Yards	0-0	0-0
Punts (Number-Avg)	1-24.0	0-0.0
Fumbles-Lost	0-0	0-0
Penalties-Yards	3-30	2-15
Possession Time	11:59	12:01
Third-Down Conversions	2 of 4	3 of 4
Fourth-Down Conversions	1 of 1	0 of 0

MBA			Brentwood Academy	
		No Coin Lond Not TD Lon According	3	
Rushing Ty Chanc		No. Gain Loss Net TD Lg Avg 19 162 1 161 2 34 8.5	Rushing No. Gain Loss Net TD Lg Avg Jeremiah Oatsvall 9 82 0 82 1 26 9.1	
Glenn Co		3 11 0 11 1 8 3.7	Camron Johnson 2 39 0 39 1 22 19.5	
Harold Tu		1 3 0 3 0 3 3.0	Prince Momodu 6 20 4 16 0 8 2.7	
Passing		C-A-I Yds TD Long Sack	Passing C-A-I Yds TD Long Sack	
Glenn Co	leman	5-9-0 167 1 72 0	Jeremiah Oatsvall 12-17-0 219 2 51 0	
		N	B	
Receivin		No. Yards TD Long D 72	Receiving No. Yards TD Long Daniel Taylor 5 119 1 40	
Montgom Ty Chanc		n 2 107 0 72 2 41 1 39	Daniel Taylor 5 119 1 40 Camron Johnson 5 95 0 51	
Jake Eva		1 19 0 19	Jack McDonald 1 3 1 3	
Jake Eval	115	1 19 0 19	Prince Momodu 1 2 0 2	
			Trince Mornoud	
Punting		No. Yds Avg Long In20 TB	Punting No. Yds Avg Long In20 TB	
Gray Ade	lman	1 24 24.0 24 0 0		
•				
Punt Re	turns	No. Yards TD Long	Punt Returns No. Yards TD Long	
Kick Ret	turns	No. Yards TD Long	Kick Returns No. Yards TD Long	
Montgon			Camron Johnson 3 35 0 13	
<u>Tackles</u>		UA-A Total Sacks TFL	Tackles UA-A Total Sacks TFL	
Sam Sull		6-1 7 0.0 1.5	Brock Schoenwald 6-0 6 0.0 0.0	
D'On Cod		4-0 4 0.0 0.0	Camron Johnson 4-0 4 0.0 0.0	
Charles \		3-1 4 0.0 0.5	Brandon Adams 1-3 4 0.0 0.5	
Karlton E	Bruton	3-0 3 0.0 0.0	Michael DiPasqual 3-0 3 0.0 0.0	
04.0	T:	Cooring Dlay	WII	
<u>Qtr</u>	Time 08:12	Scoring Play MBA - Ty Chandler 1 yd run (Dean Che	<u>V-H</u> evers kick), 7-66 3:48 7 - 0	
1st	06: 12	BRENT - Jeremiah Oatsvall 10 yd run (Isaac Way kick), 6-65 1:42 7 - 7	
	03:48	MBA - Ty Chandler 3 yd run (Dean Che		
	00:10	BRENT - Camron Johnson 22 yd run (Is		
2nd	11:52	MBA - Glenn Coleman 8 yd run (Dean G	Cheevers kick), 2-80 0:18 21 - 14	
2110	09:54	BRENT - Daniel Taylor 24 yd pass from Jeremiah Oat	svall (Isaac Way kick), 6-78 1:58 21 - 21	
	06:42	MBA - Ty Chandler 39 yd pass from Glenn Coleman (
	03:12	BRENT - Jack McDonald 3 yd pass from Jeremiah Oa		
	00.12	DIVERT 300K INCOMINIO 3 YO POSS HOLLI JELEHIIAH OC	13 vali (13 aac vva y Nick), 0-00 3.30	
	00:00	BRENT - Isaac Way 34 yd field goal, 6-	63 1:13 28 - 31	

Play-by-Play Summary (3rd quarter) MBA vs Brentwood Academy (Dec 03, 2015 at Cookeville, Tenn.)

Start of 3rd quarter, clock 12:00.

1-G Brent 40 Change of possession, MBA ball on MBA40, 1st and 10.

MBA drive start at 12:00.

Cheevers kickoff 51 yards to the BRENT9, Plair return 14 yards to the BRENT23 (West: Malone).

BRENTWOOD ACADEMY drive start at 12:00.

1-10 E	Brent 23	Momodu rush for	or 6	yards to	the B	RENT29	(C.	Allen).

Brent 29 Momodu rush for 1 yard to the BRENT30 (Starr). 2-4

Oatsvall pass complete to C. Johnson for 11 yards to the BRENT41, 1ST DOWN BRENT, 3-3 Brent 30 out-of-bounds (West).

P17

R18

R19

R14

R15

R20

R21

1-10 Brent 41 Momodu rush for 17 yards to the MBA42, 1ST DOWN BRENT (Wade).

1-10 MBA 42 PENALTY BRENT false start (D. Taylor) 11 yards to the BRENT47.

1-21 Brent 47 Oatsvall pass complete to Segree for 14 yards to the MBA39 (Wade; C. Allen).

Oatsvall rush for 5 yards to the MBA34 (Starr) 2-7 MBA 39

Momodu rush for 6 yards to the MBA28, 1ST DOWN BRENT (Sullivan). 3-2 MBA 34

1-10 MBA 28 Oatsvall rush for 6 yards to the MBA22 (Starr).

2-4 MBA 22 Oatsvall pass intercepted by King at the MBA9, King return 13 yards to the MBA22 (Franklin), PENALTY MBA illegal block 10 yards to the MBA12, 1st and 10, MBA ball on MBA12.

9 plays, 55 yards, 3:40

MBA drive start at 08:20.

1-10 MBA 12 Chandler rush for 1 yard to the MBA13 (Higgs).

Chandler rush for loss of 8 yards to the MBA5, fumble by Chandler recovered by BRENT B. MBA 13

Schoenwald at MBA10, B. Schoenwald for 5 yards to the MBA5 (Chandler).

2 plays, minus 2 yards, 0:49

BRENTWOOD ACADEMY drive start at 07:31, BRENT ball on MBA5.

MBA 05 Oatsvall rush for no gain to the MBA5 (Sullivan) 1-G

2-G MBA 05 Oatsvall rush for loss of 1 yard to the MBA6 (Coofer; King).

MBA 06 Oatsvall rush for no gain to the MBA6 (C. Allen). 3-G

Way field goal attempt from 24 GOOD, clock 05:33 4-G MBA 06

Brentwood Academy 34, MBA 28

4 plays, minus 1 yard, 1:58

Way kickoff 58 yards to the MBA2, Owen return 27 yards to the MBA29 (Beddoe).

MBA drive start at 05:33.

MRA

Brentwood Academy

1-10 MBA 29 Chandler rush for 2 yards to the MBA31 (Beddoe).

2-8 MBA 31 Coleman pass complete to Malone for 25 yards to the BRENT44, 1ST DOWN MBA, out-of-bounds P13 (Beddoe)

1-10 Brent 44 Chandler rush for 6 yards to the BRENT38 (B. Schoenwald).

Brent 38 Chandler rush for 15 yards to the BRENT23, 1ST DOWN MBA (Cline). 2-4

1-10 Brent 23 Chandler rush for 14 yards to the BRENT9, 1ST DOWN MBA, out-of-bounds (T. Taylor).

1-G Brent 09 Chandler rush for 1 yard to the BRENT8 (Higgs).

3

06:25

2-G Brent 08 Chandler rush for loss of 2 yards to the BRENT10.

Coleman pass complete to Evans for 1 yard to the BRENT9 (Beddoe). 3-G Brent 10

Brent 09 Cheevers field goal attempt from 26 GOOD, clock 00:47 4-G

Brentwood Academy 34, MBA 31

9 plays, 62 yards, 4:46

Cheevers kickoff 51 yards to the BRENT9, out-of-bounds, BRENT ball on BRENT35.

5

BRENTWOOD ACADEMY drive start at 00:47.

Oatsvall rush for 10 yards to the BRENT45, 1ST DOWN BRENT (G. Pollock).

1-10 Brent 45 C. Johnson rush for 24 yards to the MBA31, 1ST DOWN BRENT (G. Pollock) END OF 3rd QUARTER: Brentwood Academy 34, MBA 31

Time 1st Downs Conversions Quarter Summary Score Poss Ρ 3rd 4th Rushing Passing Penalties 3 05.352 1 0 3 $\Omega - 1$ Ω - Ω 8-34 2-2-0-26 1-10

2-3

0-0

11-74

2-3-1-25

1-11

Quickie Statistics (3rd quarter) MBA vs Brentwood Academy (Dec 03, 2015 at Cookeville, Tenn.)

	MBA	BRENT
Score	31	34
FIRST DOWNS	15	21
RUSHES-YARDS (NET)	31-209	28-211
PASSING YDS (NET)	193	244
Passes Att-Comp-Int	11-7-0	20-14-1
TOTAL OFFENSE PLAYS-YARD	S 42-402	48-455
Fumble Returns-Yards	0-0	1-5
Punt Returns-Yards	0-0	0-0
Kickoff Returns-Yards	2-56	4-49
Interception Returns-Yards	1-13	0-0
Punts (Number-Avg)	1-24.0	0-0.0
Fumbles-Lost	1-1	0-0
Penalties-Yards	4-40	3-26
Possession Time	17:34	18:26
Third-Down Conversions	2 of 5	5 of 7
Fourth-Down Conversions	1 of 1	0 of 0
	Dropty wood Ac	adamı,

MBA			Brentwood Academy	
Rushing		No. Gain Loss Net TD Lg Avg	Rushing No. Gain Loss Net TD Lg Avg	ı
Ty Chand	ller	27 201 6 195 2 34 7.2	Jeremiah Oatsvall 15 103 1 102 1 26 6.8	_
Glenn Co		3 11 0 11 1 8 3.7	Camron Johnson 3 63 0 63 1 24 21.0	
Harold Tu	ırks	1 3 0 3 0 3 3.0	Prince Momodu 10 50 4 46 0 17 4.6)
Passing		C-A-I Yds TD Long Sack	Passing C-A-I Yds TD Long Sack	
Glenn Co	leman	7-11-0 193 1 72 0	Jeremiah Oatsvall 14-20-1 244 2 51 0)
Receivin		No. Yards TD Long	Receiving No. Yards TD Long	
Montgom			Camron Johnson 6 106 0 51	
Ty Chand		2 41 1 39	Daniel Taylor 5 119 1 40	
Jake Evar		2 20 0 19 1 25 0 25	Lawrence Segree 1 14 0 14 Jack McDonald 1 3 1 3	
Chapman	i watone	1 25 0 25	Jack McDonald 1 3 1 3	
Punting		No. Yds Avg Long In20 TB	Punting No. Yds Avg Long In20 TI	В
Gray Ade	lman	1 24 24.0 24 0 0		_
Punt Re	turns	No. Yards TD Long	Punt Returns No. Yards TD Long	
1 ditt ite	tarris	TWO. Taras TB Long	Tant Netarns No. Taras 15 Long	
Kick Ret		No. Yards TD Long	Kick Returns No. Yards TD Long	
Montgom	nery Owe	2 56 0 29	Camron Johnson 3 35 0 13	
			Coutrell Plair 1 14 0 14	
Tackles		UA-A Total Sacks TFL	Tackles UA-A Total Sacks TFL	
Sam Sull		8-1 9 0.0 1.5	Brock Schoenwald 7-0 7 0.0 0.0	
Charles V		4-2 6 0.0 0.5	Evan Beddoe 4-0 4 0.0 0.0	
D'On Coo	oter	4-1 5 0.0 0.5	Camron Johnson 4-0 4 0.0 0.0	
Qtr	Time	Scoring Play	V-H	
1st	08:12	MBA - Ty Chandler 1 yd run (Dean Chee		
	06:30	BRENT - Jeremiah Oatsvall 10 yd run (I		
	03:48	MBA - Ty Chandler 3 yd run (Dean Chee		
	00:10	BRENT - Camron Johnson 22 yd run (Is		
2nd	11:52	MBA - Glenn Coleman 8 yd run (Dean C		
	09:54	BRENT - Daniel Taylor 24 yd pass from Jeremiah Oats		
	06:42	MBA - Ty Chandler 39 yd pass from Glenn Coleman (D		
	03:12	BRENT - Jack McDonald 3 yd pass from Jeremiah Oats		
0. /	00:00	BRENT - Isaac Way 34 yd field goal, 6-6		
3rd	05:33	BRENT - Isaac Way 24 yd field goal, 4 MBA - Dean Cheevers 26 yd field goal,		
	00:47	wibA - Death Cheevers 20 yu nelu goal,	7-02 4.40 31 - 34	

Play-by-Play Summary (4th quarter) MBA vs Brentwood Academy (Dec 03, 2015 at Cookeville, Tenn.)

1-10 MBA 31	Start of 4th quarter, clock 12:00.	
1-10 MBA 31	Momodu rush for 4 yards to the MBA27 (Bruton).	
2-6 MBA 27 3-10 MBA 31	Momodu rush for loss of 4 yards to the MBA31 (Sullivan). Oatsvall rush for 6 yards to the MBA25 (Coofer).	
4-4 MBA 25	Way field goal attempt from 42 GOOD, clock 10:04.	
	Brentwood Academy 37, MBA 31	
	6 plays, 40 yards, 2:58 Way kickoff 59 yards to the MBA1, Chandler return 99 yards to the BRENTO, TOUCHDOWN,	
	clock 09: 49.	
1-G Brent 03	Cheevers kick attempt good.	
	MBA 38, Brentwood Academy 37	
	O plays, O yards, O: 15 Cheevers kickoff 60 yards to the BRENTO, touchback.	
	EMY drive start at 09:49.	
1-10 Brent 20		P22
1-10 Brent 36	· · · · · · · · · · · · · · · · · · ·	
2-11 Brent 35	Oatsvall rush for 4 yards to the BRENT39 (King), PENALTY BRENT illegal block (Segree) 10 yards to the BRENT29.	
2-17 Brent 29	g e e e e e e e e e e e e e e e e e e e	
2-17 Brent 29	· · · · · · · · · · · · · · · · · · ·	
3-17 Brent 29 4-17 Brent 29	1 1 9	
4-17 Brent 24 4-2 Brent 44		
	6 plays, 24 yards, 1:50	
MBA drive start at 0		
	Chandler rush for 6 yards to the BRENT38 (C. Johnson). Chandler rush for 6 yards to the BRENT32, 1ST DOWN MBA (DiPasquale).	R16
	PENALTY MBA false start (Evans) 5 yards to the BRENT37.	
	Chandler rush for no gain to the BRENT37 (Adams).	
	Chandler rush for 1 yard to the BRENT36 (Adams). Timeout MBA, clock 05:13.	
	Coleman pass complete to Malone for 18 yards to the BRENT18, 1ST DOWN MBA (Plair).	P17
1-10 Brent 18	Chandler rush for 2 yards to the BRENT16 (Hopkins; Adams).	
	Chandler rush for 3 yards to the BRENT13 (Cline).	D10
	Chandler rush for 9 yards to the BRENT4, 1ST DOWN MBA (Beddoe). PENALTY BRENT IS 2 yards to the BRENT2.	R18
	Chandler rush for 2 yards to the BRENTO, TOUCHDOWN, clock 02:41.	
1-G Brent 03	Cheevers kick attempt good.	
	MBA 45, Brentwood Academy 37 9 plays, 44 yards, 5:18	
	Cheevers kickoff 56 yards to the BRENT4, C. Johnson return 37 yards to the BRENT41	
	(Green).	
1-10 Brent 41	EMY drive start at 02:41. Oatsvall rush for 5 yards to the BRENT46 (Coofer).	
2-5 Brent 46		
3-5 Brent 46	Oatsvall pass complete to D. Taylor for 18 yards to the MBA36, 1ST DOWN BRENT (West).	P23
1-10 MBA 36	Momodu rush for 5 yards to the MBA31 (Coofer).	
2-5 MBA 31 3-3 MBA 29	Oatsvall pass complete to C. Johnson for 2 yards to the MBA29 (C. Allen). Timeout Brentwood Academy, clock 01:22.	
3-3 MBA 29	Oatsvall rush for 27 yards to the MBA2, 1ST DOWN BRENT (Bruton).	R24
1-G MBA 02	Momodu rush for 2 yards to the MBAO, TOUCHDOWN, clock 01:01.	
1-G MBA 03 1-G MBA 03	Timeout MBA, clock 01:01. Timeout MBA, clock 01:01.	
1-G MBA 03	PENALTY MBA encroachment 2 yards to the MBA1.	
1-G MBA 01	Momodu rush attempt good.	
	Brentwood Academy 45, MBA 45 7 plays, 59 yards, 1:40	
	Way kickoff 30 yards to the MBA30, out-of-bounds, MBA ball on MBA35.	
MBA drive start at 0	y , , , , , , , , , , , , , , , , , , ,	
	Chandler rush for 9 yards to the MBA44 (T. Taylor).	D10
	Chandler rush for 1 yard to the MBA45, 1ST DOWN MBA, out-of-bounds (Beddoe). PENALTY MBA false start 5 yards to the MBA40.	R19
	Chandler rush for 15 yards to the BRENT45, 1ST DOWN MBA (C. Johnson).	R20
1-10 Brent 45	PENALTY MBA delay of game 5 yards to the 50 yardline.	
	1st and 10. Chandler rush for 9 yards to the BRENT41 (Beddoe).	
	TEAM pass incomplete.	
3-1 Brent 41	Coleman pass incomplete to Malone (Plair).	
4-1 Brent 41	Timeout Brentwood Academy, clock 00:02.	

Play-by-Play Summary (4th quarter) MBA vs Brentwood Academy (Dec 03, 2015 at Cookeville, Tenn.)

4-1 Brent 41 Coleman pass incomplete to Owen (Plair).

7 plays, 24 yards, 1:01

BRENTWOOD ACADEMY drive start at 00:00.

END OF 4th QUARTER: Brentwood Academy 45, MBA 45

		Time		1st D	owns	;	Conver	sions			
Quarter Summary	Score	Poss	R	Р	Χ	Т	3rd	4th	Rushing	Passing	Penalties
MBA	14	06:19	4	1	0	5	2-3	0-1	12-63	1-4-0-18	5-32
Brentwood Academy	11	05:41	1	2	0	3	2-4	0-1	9-48	3-7-0-36	2-12

Quickie Statistics (4th quarter) MBA vs Brentwood Academy (Dec 03, 2015 at Cookeville, Tenn.)

	MBA	BRENT
Score	45	45
FIRST DOWNS	20	24
RUSHES-YARDS (NET)	43-272	37-259
PASSING YDS (NET)	211	280
Passes Att-Comp-Int	15-8-0	27-17-1
TOTAL OFFENSE PLAYS-YARDS	58-483	64-539
Fumble Returns-Yards	0-0	1-5
Punt Returns-Yards	0-0	0-0
Kickoff Returns-Yards	3-155	5-86
Interception Returns-Yards	1-13	0-0
Punts (Number-Avg)	1-24.0	0-0.0
Fumbles-Lost	1-1	0-0
Penalties-Yards	9-72	5-38
Possession Time	23:53	24:07
Third-Down Conversions	4 of 8	7 of 11
Fourth-Down Conversions	1 of 2	0 of 1

Glenn Coleman 3 11 0 11 Harold Turks 1 3 0 3	D Lg Avg 3 34 6.6 1 8 3.7 0 3 3.0 Long Sack 72 0 0 0	Brentwood Acade Rushing Jeremiah Oatsvall Camron Johnson Prince Momodu Passing Jeremiah Oatsvall	No. Gain Los 19 145 3 63 15 61	ss Net TD 1 144 1 0 63 1 9 52 1 Yds TD Lo 280 2	27 7.6 24 21.0 17 3.5
Chapman Malone 2 43 0 Ty Chandler 2 41 1	ng 72 25 39	Receiving Camron Johnson Daniel Taylor Lawrence Segree Jack McDonald	No. Yards 8 124 6 137 1 14 1 3	TD Long 0 5 1 4 0 1 1 :	1 0
Punting No. Yds Avg Long Gray Adelman 1 24 24.0 24	In20 TB 0 0	Punting	No. Yds	Avg Long	In20 TB
Punt Returns No. Yards TD Lor	<u>ng</u>	Punt Returns	No. Yards	TD Long	<u>a</u>
5 5	<u>ng</u> 29 99	Kick Returns Camron Johnson Coutrell Plair	No. Yards 4 72 1 14	TD Long 0 37 0 14	7
TacklesUA-ATotalSacksSam Sullivan9-1100.0D'On Coofer7-180.0	TFL 2.5 0.5	Tackles Brock Schoenwald Evan Beddoe	UA-A Tota 7-0 7 7-0 7	0.0	TFL 0.0 0.0
Otr Time Scoring Play 1st 08:12 MBA - Ty Chandler 1 yd r 06:30 BRENT - Jeremiah Oatsva 03:48 MBA - Ty Chandler 3 yd r 00:10 BRENT - Camron Johnson 2nd 11:52 MBA - Glenn Coleman 8 y 09:54 BRENT - Daniel Taylor 24 yd pass 06:42 MBA - Ty Chandler 39 yd pass fron 03:12 BRENT - Jack McDonald 3 yd pass 00:00 BRENT - Isaac Way 34 yd 3rd 05:33 BRENT - Isaac Way 24 yd 00:47 MBA - Dean Cheevers 26 4th 10:04 BRENT - Isaac Way 42 yd 09:49 MBA - Ty Chandler 99 yd 09:41 MBA - Ty Chandler 99 yd	all 10 yd run (Is. run (Dean Cheev n 22 yd run (Isa. yd run (Dean Ch from Jeremiah Oatsva n Glenn Coleman (De. s from Jeremiah Oatsva d field goal, 6-63 d field goal, 41 yd field goal, 6 d field goal, 6 d field goal, 6 d field goal, 9	aac Way kick), 6-65 vers kick), 9-80 2:42 ac Way kick), 9-85 3 neevers kick), 2-80 C all (Isaac Way kick), 6-78 1:5 an Cheevers kick), 8-80 3:12 vall (Isaac Way kick), 8-80 3:3 1:13 1:58 -62 4:46 C 2:58 Dean Cheevers kick)	1: 42 2: 3: 38 3: 18 8: 3: 30		V-H 7 - 0 7 - 7 14 - 7 14 - 14 21 - 14 21 - 21 28 - 21 28 - 28 28 - 31 28 - 34 31 - 34 31 - 37
02:41 MBA - Ty Chandler 2 yd r 01:01 BRENT - Prince Momodu					45 - 37 45 - 45

Play-by-Play Summary (OT quarter) MBA vs Brentwood Academy (Dec 03, 2015 at Cookeville, Tenn.)

Brentwood Academy	von the toss and elects to play defense. will be on offense first.
Play will be at the nor	
	Start of OT quarter, clock 12:00.
1-10 Brent 41	3 - 1
1-G MBA 10	BRENT ball on MBA10.
1-G MBA 10	Oatsvall pass incomplete to McDonald.
2-G MBA 10	Oatsvall rush for 3 yards to the MBA7 (Coofer).
3-G MBA 07	Oatsvall rush for 2 yards to the MBA5 (West; C. Allen).
4-G MBA 05	Way field goal attempt from 22 GOOD, clock 12:00.
	Brentwood Academy 48, MBA 45
1-G Brent 40	Change of possession, MBA ball on BRENT10, 1st and 10.
	4 plays, 5 yards, 0:00
MBA drive start at 1	12:00.
1-G Brent 10	Chandler rush for no gain to the BRENT10 (Adams).
2-G Brent 10	Chandler rush for no gain to the BRENT10 (Higgs).
3-G Brent 10	Coleman pass incomplete to Malone (Plair).
4-G Brent 10	Timeout Brentwood Academy, clock 12:00.
4-G Brent 10	Cheevers field goal attempt from 27 GOOD, clock 12:00.
	Brentwood Academy 48, MBA 48
1-G MBA 40	Change of possession, MBA ball on BRENT10, 1st and 10.
	4 plays, O yards, 0:00
MBA drive start at 1	12:00.
1-G Brent 10	Coleman pass complete to Evans for 10 yards to the BRENTO, TOUCHDOWN, clock 12:00.
1-G Brent 03	Cheevers kick attempt good.
	MBA 55, Brentwood Academy 48
1-G MBA 40	Change of possession, BRENT ball on MBA10, 1st and 10.
	1 play, 10 yards, 0:00
BRENTWOOD ACAD	EMY drive start at 12:00.
1-G MBA 10	Oatsvall rush for 2 yards to the MBA8 (Owen; Mulloy).
2-G MBA 08	Oatsvall pass incomplete to Beddoe.
3-G MBA 08	Oatsvall rush for 8 yards to the MBAO, TOUCHDOWN, clock 12:00.
1-G MBA 03	Timeout MBA, clock 12:00.
1-G MBA 03	Oatsvall pass attempt to C. Johnson good.
	Brentwood Academy 56, MBA 55
	3 plays, 10 yards, 0:00
	Description of Academic E.C. NDA EE

		Time		1st D	owns	5	Conve	rsions			
Quarter Summary	Score	Poss	R	Р	Χ	Т	3rd	4th	Rushing	Passing	Penalties
MBA	10	00:00	13	6	1	20	4-8	1-2	43-272	8-15-0-211	9-72
Brentwood Academy	11	00:00	13	10	1	24	7-11	0-1	37-259	17-27-1-280	5-38

Brentwood Academy 56, MBA 55

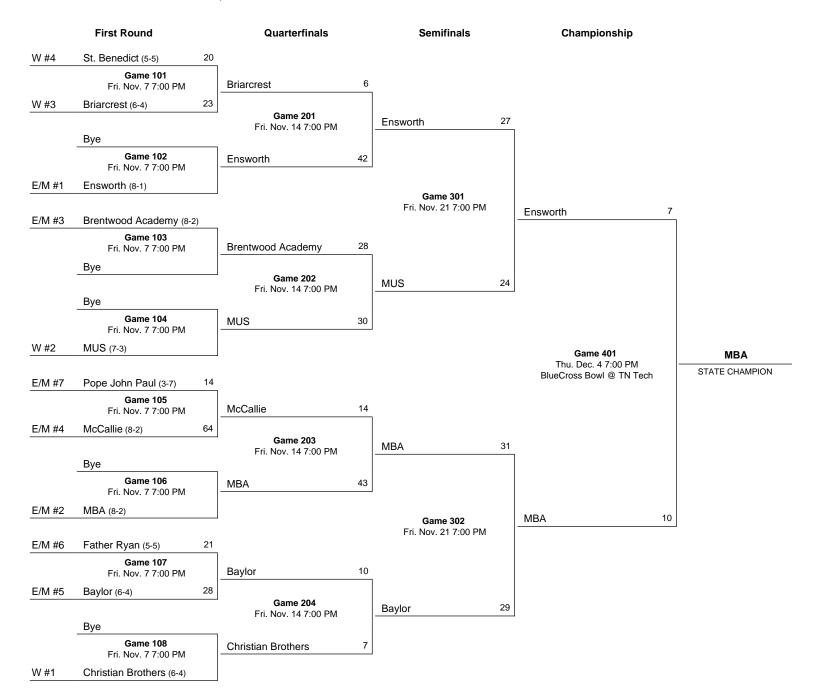
Quickie Statistics (OT quarter) MBA vs Brentwood Academy (Dec 03, 2015 at Cookeville, Tenn.)

	MBA	BRENT
Score	55	56
FIRST DOWNS	20	24
RUSHES-YARDS (NET)	45-272	41-274
PASSING YDS (NET)	221	280
Passes Att-Comp-Int	17-9-0	29-17-1
TOTAL OFFENSE PLAYS-YARD	S 62-493	70-554
Fumble Returns-Yards	0-0	1-5
Punt Returns-Yards	0-0	0-0
Kickoff Returns-Yards	3-155	5-86
Interception Returns-Yards	1-13	0-0
Punts (Number-Avg)	1-24.0	0-0.0
Fumbles-Lost	1-1	0-0
Penalties-Yards	9-72	5-38
Possession Time	23:53	24:07
Third-Down Conversions	4 of 9	8 of 13
Fourth-Down Conversions	1 of 2	0 of 1
	Brantwood Ac	vademy

MBA			Brentwood Acad	demy			
Rushino	1	No. Gain Loss Net TD Lg Avg	Rushing	No. Gain Loss Net TD Lg Avg			
Ty Chang		41 264 6 258 3 34 6.3	Jeremiah Oatsvall	23 160 1 159 2 27 6.9			
Glenn Co		3 11 0 11 1 8 3.7	Camron Johnson	3 63 0 63 1 24 21.0			
Harold T		1 3 0 3 0 3 3.0	Prince Momodu	15 61 9 52 1 17 3.5			
Passing		C-A-I Yds TD Long Sack	Passing	C-A-I Yds TD Long Sack			
Glenn Co	oleman	9-16-0 221 2 72 0	Jeremiah Oatsvall	17-29-1 280 2 51 0			
TEAM		0-1-0 0 0 0 0					
Receivir	a c	No. Yards TD Long	Receiving	No. Yards TD Long			
Jake Eva		3 30 1 19	Camron Johnson	8 124 0 51			
	nery Owe		Daniel Taylor	6 137 1 40			
	n Malone	2 43 0 25	Lawrence Segree	1 14 0 14			
Ty Chan		2 41 1 39	Jack McDonald	1 3 1 3			
ry oriani	aror	2 11 1 07	Saok Moboriala				
Punting		No. Yds Avg Long In20 TB	Punting	No. Yds Avg Long In20 TB			
Gray Ade	elman	1 24 24.0 24 0 0					
Punt Re	eturns	No. Yards TD Long	Punt Returns	No. Yards TD Long			
Kick Do	turne	No. Yards TD Long	Kick Doturns	No. Yards TD Long			
Kick Re	nery Owe		Kick Returns Camron Johnson	No. Yards TD Long 4 72 0 37			
Ty Chan		1 99 1 99	Coutrell Plair	1 14 0 14			
ry Criair	ulei	1 99 1 99	Coullell Flall	1 14 0 14			
Tackles		UA-A Total Sacks TFL	Tackles	UA-A Total Sacks TFL			
Sam Sul		9-1 10 0.0 2.5	Brandon Adams	4-4 8 0.0 0.5			
D'On Co	ofer	8-1 9 0.0 0.5	Evan Beddoe	7-0 7 0.0 0.0			
Qtr	Time	Scoring Play		V-H			
1st	08:12	MBA - Ty Chandler 1 yd run (Dean Chee	evers kick), 7-66 3:48	3 7 - 0			
	06:30	BRENT - Jeremiah Oatsvall 10 yd run (I					
	03:48	MBA - Ty Chandler 3 yd run (Dean Chee					
	00:10	BRENT - Camron Johnson 22 yd run (Is	aac Way kick), 9-85 3	3:38 14 - 14			
2nd	11:52	MBA - Glenn Coleman 8 yd run (Dean C					
	09:54	BRENT - Daniel Taylor 24 yd pass from Jeremiah Oats					
	06:42	MBA - Ty Chandler 39 yd pass from Glenn Coleman (D					
	03:12	BRENT - Jack McDonald 3 yd pass from Jeremiah Oat					
	00:00	BRENT - Isaac Way 34 yd field goal, 6-0		28 - 31			
3rd	05:33	BRENT - Isaac Way 24 yd field goal, 4		28 - 34			
	00:47	MBA - Dean Cheevers 26 yd field goal,		31 - 34			
4th	10:04	BRENT - Isaac Way 42 yd field goal, 6-40 2:58 31 - 37					
	09:49	MBA - Ty Chandler 99 yd kickoff return					
	02:41	MBA - Ty Chandler 2 yd run (Dean Chee					
	01:01	BRENT - Prince Momodu 2 yd run (Prince	ce Momodu rush), 7-5				
OT	12:00	BRENT - Isaac Way 22 yd field goal, 4-9	0:00	45 - 48			
	12:00	MBA - Dean Cheevers 27 yd field goal,		48 - 48			
	10.00	MDA Jalia Francia 10 and a Colonia Col	Ob I' I\ 4 40 0 00	EE 10			
	12:00 12:00	MBA - Jake Evans 10 yd pass from Glenn Coleman (De BRENT - Jeremiah Oatsvall 8 yd run (Camron Johnson					

November 7 - December 4, 2014





2014 TSSAA BlueCross Bowl Division II Class AA Championship Game

Ensworth School vs Montgomery Bell Acad (Dec 04, 2014)

Scoring Summary

Scoring Summary (Final)

Ensworth School (10-2) vs. Montgomery Bell Acad (11-2)

Date: Dec 04, 2014 Site: Cookeville, Tenn. Stadium: Tucker Stadium Attendance:

	Scor	e by	Quarters	1	2	3	4	Score	
	Ensv	worth	n School	0	0	0	7	7	
	Mon	tgom	nery Bell Acad	7	0	3	0	10	
sco	RING S	UMMA	RY					ENS	-MBA
1st	02:34	MBA	Chandler 3 yd pass	from E	uverar	d (Lu	ster ki	ck)	
				9 plays	s, 56 y	ards,	TOP 3	:13 0 -	- 7
3rd	08:00	MBA	Luster 27 yd field go	oal					
				6 play	/s, 7 y	ards,	TOP 2	:38 0 -	- 10
4th	09:18	ENS	Morehead 1 yd run	(Cochr	an kicl	()			
			é	8 plays	s, 75 y	ards,	TOP 3	:18 7 –	- 10

Kickoff time: 7:07 End of Game: 9:48 Total elapsed time: 2:41

Referee: Gary Robinson Umpire: Aubrey Carter Linesman: Scott Flerl Line judge: Aaron Davis Back judge: Matt Nunley Field judge: William Nida Side judge: Kell Harvey Alternate: ECO C. Summers

Temperature: 53 Wind: Calm Weather: Remarkably Warm

Offensive MVP: Cole Euverard (MBA)

Defensive MVP: Luke Bullock (MBA)

Team Statistics

Team Statistics (Final)

		Tea
Team Totals	ENS	MBA
FIRST DOWNS	14	14
Rushing	7	9
Passing	6	5
Penalty	1	0
NET YARDS RUSHING	132	154
Rushing Attempts	36	37
Average Per Rush	3.7	4.2
Rushing Touchdowns	1	0
Yards Gained Rushing	151	164
Yards Lost Rushing	19	10
NET YARDS PASSING	145	114
Completions-Attempts-Int	9-18-2	9-22-2
Average Per Attempt	8.1	5.2
Average Per Completion	16.1	12.7
Passing Touchdowns	0	1
TOTAL OFFENSE YARDS	277	268
Total offense plays	54	59
Average Gain Per Play	5.1	4.5
Fumbles: Number-Lost	2-2	1-0
Penalties: Number-Yards	8-62	7-59
PUNTS-YARDS	4-140	4-146
Average Yards Per Punt	35.0	36.5
Net Yards Per Punt	35.0	36.5
Inside 20	0	2
50+ Yards	1	0
Touchbacks	0	0
Fair catch	0	2
KICKOFFS-YARDS	2-77	3-123
Average Yards Per Kickoff	38.5	41.0
Net Yards Per Kickoff	30.0	27.7
Touchbacks	0	27.7
Punt returns: Number-Yards-TD	1-0-0	2-0-0
Average Per Return	0.0	0.0
Kickoff returns: Number-Yds-TD	0-0-0	1-17-0
Average Per Return	0.0	17.0
Interceptions: Number-Yds-TD	2-0-0	2-7-0
Fumble Returns: Number-Yds-TD	0-0-0	0-0-0
Miscellaneous Yards	0	0
Possession Time	24:44	23:16
1st Quarter	3:34	8:26
2nd Quarter	7:20	4:40
3rd Quarter	4:58	7:02
4th Quarter	8:52	3:08
Third-Down Conversions	5 of 11	2 of 11
Fourth-Down Conversions	0 of 1	1 of 3
Red-Zone Scores-Chances	1-2	2-3
Touchdowns	1-2	1-3
Field goals	0-2	1-3
Sacks By: Number-Yards	0-2	0-0
PAT Kicks	1-1	1-1
Field Goals	0-1	1-1
Points off turnovers	0-1	3
i onits on turnovers	U	3

Individual Statistics

Individual Statistics (Final)

Ensworth School

Montgomery Bell Acad

RUSHING	No.	Gain	Loss	Net	TD	Lg	Avg.
Settles	13	72	2	70	0	10	5.4
Morehead	19	62	13	49	1	10	2.6
Covington	1	11	0	11	0	11	11.0
Freeland	1	2	0	2	0	2	2.0
Sheffield	2	4	4	0	0	4	0.0
Totals	36	151	19	132	1	11	3.7

RUSHING	No.	Gain	Loss	Net	TD	Lg	Avg.
Chandler	17	80	3	77	0	15	4.5
Euverard	13	52	5	47	0	12	3.6
Lacey	2	20	0	20	0	13	10.0
Tusie	4	12	1	11	0	5	2.8
TEAM	1	0	1	-1	0	0	-1.0
Totals	37	164	10	154	0	15	4.2

PASSING	Cmp-Att-Int	Yds	TD	Long	Sack
Settles	8-17-2	142	0	48	0
Goodwin	1-1-0	3	0	3	0
Totals	9-18-2	145	0	48	0

PASSING	Cmp-Att-Int	Yds	TD	Long	Sack
Euverard	9-21-2	114	1	25	0
TEAM	0-1-0	0	0	0	0
Totals	9-22-2	114	1	25	0

RECEIVING	No.	Yds	TD	Lg
Hopkins	3	36	0	15
Sheffield	2	54	0	48
McGraw	2	41	0	25
Morehead	2	14	0	11
Totals	9	145	0	48

RECEIVING	No.	Yds	TD	Lg
Rolfe	5	65	0	20
Chandler	2	11	1	8
Wilson	1	25	0	25
Tusie	1	11	0	11
Lacey	0	2	0	0
Totals	9	114	1	25

PUNTING	No.	Yds	Avg	Long	In20	ТВ
Green	3	119	39.7	54	0	0
TEAM	1	21	21.0	21	0	0
Totals	4	140	35.0	54	0	0

PUNTING	No.	Yds	Avg	Long	In20	ТВ
Luster	4	146	36.5	44	2	0
Totals	4	146	36.5	44	2	0

		Punts		K	ickoff	s	In	iterce	pt
ALL RETURNS	No	Yds	Lg	No	Yds	Lg	No	Yds	Lg
Sheffield	0	0	0	0	0	0	1	0	0
McGraw	1	0	0	0	0	0	0	0	0
Holt	0	0	0	0	0	0	1	0	0
Totals	1	0	0	0	0	0	2	0	0

		Punts		K	ickoff	s	In	terce	pt
ALL RETURNS	No	Yds	Lg	No	Yds	Lg	No	Yds	Lg
Wilson	0	0	0	1	17	17	0	0	0
Bullock	0	0	0	0	0	0	1	0	0
Owen	2	0	0	0	0	0	1	7	7
Totals	2	0	0	1	17	17	2	7	7

ALL PURPOSE	Rush	Rcv	KR	PR	IR	Total
Settles	70	0	0	0	0	70
Morehead	49	14	0	0	0	63
Sheffield	0	54	0	0	0	54
McGraw	0	41	0	0	0	41
Hopkins	0	36	0	0	0	36
Covington	11	0	0	0	0	11
Freeland	2	0	0	0	0	2
Totals	132	145	0	0	0	277

ALL PURPOSE	Rush	Rcv	KR	PR	IR	Total
Chandler	77	11	0	0	0	88
Rolfe	0	65	0	0	0	65
Euverard	47	0	0	0	0	47
Wilson	0	25	17	0	0	42
Lacey	20	2	0	0	0	22
Tusie	11	11	0	0	0	22
Owen	0	0	0	0	7	7
TEAM	-1	0	0	0	0	-1
Totals	154	114	17	0	7	292

FIELD GOAL ATTEMPTS

Cochran 4th 00:00 29 yards Missed

 	٠٠.		•••	 •	
		_		 	_

Luster	3rd	08:00	27 yards	Good

KICKOFFS	No.	Yds	ТВ	ОВ	Avg.
Green	2	77	0	1	38.5

KICKOFFS	No.	Yds	ТВ	ОВ	Avg.
Luster	3	123	2	1	41.0

Drive Chart

Drive Chart (Final)

Drive Started					Driv	e E	nded		Consu	med			
Team	Qtr	Spot	Time	Obt	ained	Spot	Time		How	Lost	PI-Yds	ТОР	RZ
ENS	1st	E18	09:26	Inte	rception	E18	09:21		Interd	eption	1-0	0:05	
ENS	1st	E31	07:42	Dow	/ns	E29	05:47		Punt		3–2	1:55	
ENS	1st	E35	02:34	Kick	off	E44	01:00		Punt		3-9	1:34	
ENS	2nd	E08	11:48	Pun	t	M35	05:46		Fumb	le	12-57	6:02	
ENS	2nd	E20	03:39	Pun	t	E18	03:30		Fumb	le	1–2	0:09	
ENS	2nd	E20	02:15	Inte	rception	E48	01:06		Down	S	5-28	1:09	
ENS	3rd	E20	12:00	Kick	off	E17	10:38		Interd	eption	3–3	1:22	
ENS	3rd	E20	08:00	Kick	off	E35	05:00		Punt		4-15	3:00	
ENS	3rd	E25	00:36	Dow	/ns	MOO	09:18	*	TOUC	HDOWN	8-75	3:18	#
ENS	4th	E06	07:07	Pun	t	E12	03:48		Punt		6-6	3:19	
ENS	4th	E41	02:51	Pun	t	M12	00:00		Misse	d FG	9-47	2:51	#
MBA	1st	M35	12:00	Kick	off	E27	09:26		Interd	eption	6-38	2:34	
MBA	1st	E36	09:21	Inte	rception	E31	07:42		Down	S	4-5	1:39	
MBA	1st	M44	05:47	Pun	t	E00	02:34	*	TOUC	HDOWN	9-56	3:13	#
MBA	1st	M35	01:00	Pun	t	E41	11:48		Punt		4-24	1:12	
MBA	2nd	M35	05:46	Fum	ble	M42	03:39		Punt		3-7	2:07	
MBA	2nd	E18	03:30	Fum	ble	E08	02:15		Interd	eption	3-10	1:15	#
MBA	2nd	E48	01:06	Dow	/ns	E28	00:00		End o	f half	7-20	1:06	
MBA	3rd	E17	10:38	Inte	rception	E10	08:00	*	FIELD	GOAL	6-7	2:38	#
MBA	3rd	M27	05:00	Pun	t	E25	00:36		Down	S	11-48	4:24	
MBA	4th	M35	09:18	Kick	off	M50	07:07		Punt		4-15	2:11	
MBA	4th	M34	03:48	Pun	t	M43	02:51		Punt		3-9	0:57	
MBA	4th	E20	00:00	Miss	ed FG	E20	00:00		End o	f half	0-0	0:00	
				1st	2nd	3rd	4th		1st	2nd			
Enswo	rth So	chool	(Qtr	Qtr	Qtr	Qtr		Half	Half	Total		
Time of	posse	ession	0:	3:34	07:20	04:58	08:52		10:54	13:50	24:44		
3rd Dov	vn Coi	nversior	ns (0/2	1/2	0/2	4/5		1/4	4/7	5/11		
Average	e field	position	า [E28	E16	E21	E23		E22	E22	E22		
4th Dov	vn Cor	nversior	ns (0/0	0/1	0/0	0/0		0/1	0/0	0/1		
				1st	2nd	3rd	4th		1st	2nd			
Montg	omery	Bell A	cad	Qtr	Qtr	Qtr	Qtr		Half	Half	Total		
Time of	posse	ession	0	8:26	04:40	07:02	03:08		13:06	10:10	23:16		
3rd Dov	vn Coi	nversior	าร	1/3	0/3	1/3	0/2		1/6	1/5	2/11		
Average	e field	position	n N	Л44	E44	E45	M34		M49	M44	M47		
4th Dov	vn Cor	nversior	ns	1/2	0/0	0/1	0/0		1/2	0/1	1/3		

Drive Chart (By Quarter)

DIIVE	<u> </u>	iait	(Dy C	zuai (ei)						
		Dr	ive Star	ted		Drive	Ended	Consu		
Team	Qtr	Spot	Time	Obtained	Spot	Time	How Lost	PI-Yds	ТОР	RZ
MBA	1st	M35	12:00	Kickoff	E27	09:26	Interception	6-38	2:34	
ENS	1st	E18	09:26	Interception	E18	09:21	Interception	1-0	0:05	
MBA	1st	E36	09:21	Interception	E31	07:42	Downs	4-5	1:39	
ENS	1st	E31	07:42	Downs	E29	05:47	Punt	3–2	1:55	
MBA	1st	M44	05:47	Punt	E00	02:34	* TOUCHDOWN	9-56	3:13	#
ENS	1st	E35	02:34	Kickoff	E44	01:00	Punt	3-9	1:34	
MBA	1st	M35	01:00	Punt	E41	11:48	Punt	4-24	1:12	
ENS	2nd	E08	11:48	Punt	M35	05:46	Fumble	12-57	6:02	
MBA	2nd	M35	05:46	Fumble	M42	03:39	Punt	3-7	2:07	
ENS	2nd	E20	03:39	Punt	E18	03:30	Fumble	1–2	0:09	
MBA	2nd	E18	03:30	Fumble	E08	02:15	Interception	3-10	1:15	#
ENS	2nd	E20	02:15	Interception	E48	01:06	Downs	5-28	1:09	
MBA	2nd	E48	01:06	Downs	E28	00:00	End of half	7-20	1:06	
ENS	3rd	E20	12:00	Kickoff	E17	10:38	Interception	3–3	1:22	
MBA	3rd	E17	10:38	Interception	E10	08:00	* FIELD GOAL	6-7	2:38	#
ENS	3rd	E20	08:00	Kickoff	E35	05:00	Punt	4-15	3:00	
MBA	3rd	M27	05:00	Punt	E25	00:36	Downs	11-48	4:24	
ENS	3rd	E25	00:36	Downs	M00	09:18	* TOUCHDOWN	8-75	3:18	#
MBA	4th	M35	09:18	Kickoff	M50	07:07	Punt	4-15	2:11	
ENS	4th	E06	07:07	Punt	E12	03:48	Punt	6-6	3:19	
MBA	4th	M34	03:48	Punt	M43	02:51	Punt	3-9	0:57	
ENS	4th	E41	02:51	Punt	M12	00:00	Missed FG	9-47	2:51	#
MBA	4th	E20	00:00	Missed FG	E20	00:00	End of half	0-0	0:00	

Defensive Statistics

Defensive Statistics (Final)

##	Ensworth School	Solo	Ast	Total	TFL/Yds	FF	FR-Yds	Int-Yds	BrUp	Blkd	Sack/Yds	QBH
14	Freeland	9	3	10.5					1			
72	Moorer	7	2	8.0	1.0/1							1
13	Mangum	3	1	3.5								
9	Hopkins	2	3	3.5	2.0/4							
1	McGraw	3		3.0								
5	Settles	2	2	3.0								
27	Travis	2	1	2.5								
78	Douglas	2		2.0								
21	Sheffield	1	1	1.5				1-0				
4	Holt	1		1.0	1.0/2			1-0				1
2	Owens	1		1.0								
12	Goodwin	1		1.0								•
83	Lowe	1		1.0								ė
23	Clifton	1		1.0			•					•
34	Covington	1		1.0	1.0/2							•
24	Rowan		1	0.5								•
77	Terry		1	0.5								ė
10	Antonutti		1	0.5					•			
##	Montgomery Bell	Acad	Solo	Ast	Total TF	L/Yds	FF FR	R-Yds In	-Yds	BrUp	Blkd Sack	/Yds Q
24	Jefferson		8	1	8.5			1-0				
8	Lacey		5	1	5.5					1		
21	Gaw		4		4.0			•		•		
2	Bruton		3		3.0 1	1.0/2		•		•		
18	Bullock		3		3.0 1	1.0/4		1-0	1-0	2	1	
13	Sullivan		3		3.0			•		•		
43	Owen		3		3.0				1-7	•		
6	Powell, O.		3		3.0 1	1.0/5	1	•		•		
	Coofer		2	1	2.5			•				
55	COOICI											
55 65	Roberts		2	1	2.5 2	2.0/6			•	•		
					2.5 2 1.5	2.0/6						
65	Roberts		2	1		2.0/6						· ·
65 28	Roberts Allen		2 1	1 1	1.5	2.0/6 .						

Participation Report

Participation Report (Final)

Ensworth School: 1-McGraw, 2-Owens, 3-Morehead, 4-Holt, 5-Settles, 9-Hopkins, 10-Antonutti, 12-Goodwin, 13-Mangum, 14-Freeland, 21-Sheffield, 23-Clifton, 24-Rowan, 27-Travis, 34-Covington, 62-Green, 72-Moorer, 77-Terry, 78-Douglas, 83-Lowe, 85-Cochran.

Montgomery Bell Acad: 2-Bruton, 3-Wilson, 5-Lien, 6-Powell, O., 7-Rolfe, 8-Lacey, 9-Tusie, 13-Sullivan, 15-Euverard, 18-Bullock, 21-Gaw, 24-Jefferson, 28-Allen, 43-Owen, 44-Chandler, 46-Luster, 55-Coofer, 65-Roberts, 84-Tipps.

Box Score

Box Score (Final)

```
Score by Quarters
                    1 2 3 4
                                 Score
Ensworth School.... 0 0 0 7 - 7
                                         Record: (10-2)
Montgomery Bell Acad 7 0 3 0 - 10
                                         Record: (11-2)
Scoring Summary:
1st 02:34 MBA - Chandler 3 yd pass from Euverard (Luster kick), 9-56 3:13, ENS 0 - MBA 7
3rd 08:00 MBA - Luster 27 yd field goal, 6-7 2:38, ENS 0 - MBA 10
4th 09:18 ENS - Morehead 1 yd run (Cochran kick), 8-75 3:18, ENS 7 - MBA 10
                                  ENS
                                          MBA
FIRST DOWNS.....
                                  14
                                           14
RUSHES-YARDS (NET).....
                               36-132
                                        37-154
PASSING YDS (NET).....
                                  145
                                          114
                              18-9-2
Passes Att-Comp-Int.....
                                       22-9-2
                                      59-268
TOTAL OFFENSE PLAYS-YARDS..... 54-277
Fumble Returns-Yards.....
                                 0 - 0
                                          0 - 0
Punt Returns-Yards.....
                                 1-0
                                          2-0
Kickoff Returns-Yards.....
                                 0 - 0
                                        1-17
                                         2-7
Interception Returns-Yards....
                                  2 - 0
                                      4-36.5
Punts (Number-Avg).....
                               4 - 35.0
Fumbles-Lost.....
                                  2-2
                                          1-0
Penalties-Yards.....
                                 8-62
                                         7-59
Possession Time.....
                                24:44
                                        23:16
Third-Down Conversions...... 5 of 11 2 of 11
Fourth-Down Conversions..... 0 of 1
                                      1 of 3
Red-Zone Scores-Chances.....
                                          2-3
                                  1-2
Sacks By: Number-Yards......
                                  0 - 0
                                          0 - 0
RUSHING: Ensworth School-Settles 13-70; Morehead 19-49; Covington 1-11;
Freeland 1-2; Sheffield 2-0. Montgomery Bell Acad-Chandler 17-77; Euverard
13-47; Lacey 2-20; Tusie 4-11; TEAM 1-minus 1.
PASSING: Ensworth School-Settles 8-17-2-142; Goodwin 1-1-0-3. Montgomery
Bell Acad-Euverard 9-21-2-114; TEAM 0-1-0-0.
RECEIVING: Ensworth School-Hopkins 3-36; Sheffield 2-54; McGraw 2-41;
Morehead 2-14. Montgomery Bell Acad-Rolfe 5-65; Chandler 2-11; Wilson 1-25;
Tusie 1-11; Lacey 0-2.
INTERCEPTIONS: Ensworth School-Holt 1-0; Sheffield 1-0. Montgomery Bell
Acad-Owen 1-7; Bullock 1-0.
FUMBLES: Ensworth School-Settles 2-2. Montgomery Bell Acad-TEAM 1-0.
Stadium: Tucker Stadium
                             Attendance: 0
                     End of Game: 9:48
Kickoff time: 7:07
                                           Total elapsed time: 2:41
Officials: Referee: Gary Robinson; Umpire: Aubrey Carter; Linesman: Scott Flerl;
Line judge: Aaron Davis; Back judge: Matt Nunley; Field judge: William Nida;
Side judge: Kell Harvey; Alternate: ECO C. Summers;
Temperature: 53
                     Wind: Calm
                                 Weather: Remarkably Warm
Offensive MVP: Cole Euverard (MBA)
Defensive MVP: Luke Bullock (MBA)
```

Ensworth School vs Montgomery Bell Acad (Dec 04, 2014 at Cookeville, Tenn.)

SACKS (UA-A): Ensworth School-None. Montgomery Bell Acad-None.

TACKLES (UA-A): Ensworth School-Freeland 9-3; Moorer 7-2; Mangum 3-1; Hopkins 2-3; McGraw 3-0; Settles 2-2; Travis 2-1; Douglas 2-0; Sheffield 1-1; Clifton 1-0; Lowe 1-0; Covington 1-0; Goodwin 1-0; Owens 1-0; Holt 1-0; Rowan 0-1; Terry 0-1; Antonutti 0-1. Montgomery Bell Acad-Jefferson 8-1; Lacey 5-1; Gaw 4-0; Owen 3-0; Powell, O. 3-0; Bruton 3-0; Sullivan 3-0; Bullock 3-0; Roberts 2-1; Coofer 2-1; Lien 1-1; Allen 1-1; Tipps 1-0; Rolfe 1-0.

Player participation:

Ensworth School: 1-McGraw, 2-Owens, 3-Morehead, 4-Holt, 5-Settles, 9-Hopkins, 10-Antonutti, 12-Goodwin, 13-Mangum, 14-Freeland, 21-Sheffield, 23-Clifton, 24-Rowan, 27-Travis, 34-Covington, 62-Green, 72-Moorer, 77-Terry, 78-Douglas, 83-Lowe, 85-Cochran.

Montgomery Bell Acad: 2-Bruton, 3-Wilson, 5-Lien, 6-Powell, O., 7-Rolfe, 8-Lacey, 9-Tusie, 13-Sullivan, 15-Euverard, 18-Bullock, 21-Gaw, 24-Jefferson, 28-Allen, 43-Owen, 44-Chandler, 46-Luster, 55-Coofer, 65-Roberts, 84-Tipps.

Play-by-Play Summary

Play-by-Play Summary

1st Quarter

			Captains for MBA 15, 7, 24, Ensworth 21, 5, 27
			MBA won the toss and will receive.
			Green kickoff 42 yards to the MBA18, Wilson return 17 yards to the MBA35 (Clifton).
Mba	1- 10	at Mba35	Euverard pass complete to Chandler for 8 yards to the MBA43, out-of-bounds (McGraw).
Mba	2-2	at Mba43	Chandler rush for 4 yards to the MBA47, 1ST DOWN MBA (Douglas).
Mba	1- 10	at Mba47	Lacey rush for 7 yards to the ENS46 (Freeland).
Mba	2-3	at Ens46	Euverard pass complete to Rolfe for 17 yards to the ENS29, 1ST DOWN MBA (Freeland).
Mba	1- 10	at Ens29	Euverard rush for 2 yards to the ENS27 (Moorer).
Mba	2-8	at Ens27	Timeout Montgomery Bell Acad, clock 09:31.
Mba	2-8	at Ens27	Euverard pass intercepted by Holt at the ENS18, Holt return 0 yards to the ENS18.
			Drive: 6 plays, 38 yards, TOP 02:34
Ens	1- 10	at Ens18	ENSWORTH SCHOOL drive start at 09:26.
Ens	1- 10	at Ens18	Settles pass intercepted by Bullock at the ENS36, Bullock return 0 yards to the ENS36.
			Drive: 1 plays, 0 yards, TOP 00:05
Mba	1- 10	at Ens36	MONTGOMERY BELL ACAD drive start at 09:21.
Mba	1- 10	at Ens36	Euverard rush for 2 yards to the ENS34 (Moorer).
Mba	2-8	at Ens34	Chandler rush for 3 yards to the ENS31 (Hopkins; Travis).
Mba	3-5	at Ens31	Euverard pass incomplete to Rolfe, PENALTY MBA IE declined.
Mba	4-5	at Ens31	Euverard pass incomplete to Rolfe (Freeland), QB hurry by Moorer.
			Drive: 4 plays, 5 yards, TOP 01:39
Ens	1- 10	at Ens31	ENSWORTH SCHOOL drive start at 07:42.
Ens	1- 10	at Ens31	Morehead rush for loss of 3 yards to the ENS28 (Roberts).
Ens	2- 13	at Ens28	Morehead rush for loss of 3 yards to the ENS25 (Roberts).
Ens	3- 16	at Ens25	Settles rush for 4 yards to the ENS29 (Jefferson).
Ens	4- 12	at Ens29	Green punt 27 yards to the MBA44, out-of-bounds.
			Drive: 3 plays, minus 2 yards, TOP 01:55
Mba	1- 10	at Mba44	MONTGOMERY BELL ACAD drive start at 05:47.
Mba	1- 10	at Mba44	Chandler rush for 15 yards to the ENS41, 1ST DOWN MBA (Settles; Freeland).
Mba	1- 10	at Ens41	Chandler rush for 12 yards to the ENS29, 1ST DOWN MBA (Rowan; Freeland).
Mba	1- 10	at Ens29	TEAM rush for no gain to the ENS29, fumble by TEAM recovered by MBA Euverard at ENS30.
Mba	2- 11	at Ens30	Euverard rush for 4 yards to the ENS26 (Mangum; Moorer).
Mba	3-7	at Ens26	Euverard pass incomplete to Rolfe.
Mba	4-7	at Ens26	Timeout Montgomery Bell Acad, clock 03:34.
Mba	4-7	at Ens26	Euverard pass complete to Rolfe for 20 yards to the ENS6, 1ST DOWN MBA , out-of-bounds (Sheffield).
Mba	1-G	at Ens06	PENALTY MBA false start 5 yards to the ENS11.

Mba	1-G	at Ens11	Euverard pass incomplete to Rolfe.
Mba	2-G	at Ens11	Euverard rush for 8 yards to the ENS3 (Freeland).
Mba	3-G	at Ens03	Euverard pass complete to Chandler for 3 yards to the ENSO, TOUCHDOWN, clock 02:34.
			Luster kick attempt good.
			Montgomery Bell Acad 7, Ensworth School 0
			Drive: 9 plays, 56 yards, TOP 03:13
			Luster kickoff 35 yards to the ENS25, out-of-bounds, ENS ball on ENS35.
Ens	1- 10	at Ens35	ENSWORTH SCHOOL drive start at 02:34.
Ens	1- 10	at Ens35	Morehead rush for 3 yards to the ENS38 (Gaw).
Ens	2-7	at Ens38	Settles pass incomplete to Sheffield.
Ens	3-7	at Ens38	Settles pass complete to Hopkins for 6 yards to the ENS44 (Sullivan).
Ens	4-1	at Ens44	TEAM punt 21 yards to the MBA35, Owen return 0 yards to the MBA35 (blocked by Bullock).
			Drive: 3 plays, 9 yards, TOP 01:34
Mba	1- 10	at Mba35	MONTGOMERY BELL ACAD drive start at 01:00.
Mba	1- 10	at Mba35	Euverard pass complete to Wilson for 25 yards to the ENS40, 1ST DOWN MBA , out-of-bounds (Freeland).
Mba	1- 10	at Ens40	Tusie rush for 4 yards to the ENS36 (Mangum).
Mba	2-6	at Ens36	Tusie rush for loss of 1 yard to the ENS37 (Hopkins).
			Drive: 3 plays, 28 yards, TOP 01:12
			Montgomery Bell Acad 7, Ensworth School 0

2nd Quarter

Mba	3-7	at Ens37	Start of 2nd quarter, clock 12:00.
Mba	3-7	at Ens37	Euverard pass incomplete to Tusie.
Mba	4-7	at Ens37	PENALTY MBA delay of game (Euverard) 4 yards to the ENS41.
Mba	4- 11	at Ens41	Luster punt 33 yards to the ENS8, out-of-bounds.
			Drive: 4 plays, 24 yards, TOP 01:12
Ens	1- 10	at Ens08	ENSWORTH SCHOOL drive start at 11:48.
Ens	1- 10	at Ens08	Morehead rush for 10 yards to the ENS18, 1ST DOWN ENS (Owen).
Ens	1- 10	at Ens18	Morehead rush for 3 yards to the ENS21 (Jefferson; Coofer).
Ens	2-7	at Ens21	Settles rush for 10 yards to the ENS31, 1ST DOWN ENS (Coofer).
Ens	1- 10	at Ens31	Morehead rush for 5 yards to the ENS36 (Sullivan).
Ens	2-5	at Ens36	Sheffield rush for loss of 4 yards to the ENS32 (Bullock).
Ens	3-9	at Ens32	Settles pass complete to Morehead for 11 yards to the ENS43, 1ST DOWN ENS , out-of-bounds (Owen).
Ens	1- 10	at Ens43	Morehead rush for 3 yards to the ENS46 (Bruton).
Ens	2-7	at Ens46	Settles rush for 9 yards to the MBA45, 1ST DOWN ENS (Gaw).
Ens	1- 10	at Mba45	Timeout Ensworth School, clock 07:37.
Ens	1- 10	at Mba45	Covington rush for 11 yards to the MBA34, 1ST DOWN ENS , out-of-bounds (Lacey).
Ens	1- 10	at Mba34	PENALTY ENS false start (McCloud) 5 yards to the MBA39.
Ens	1- 15	at Mba39	Settles pass complete to Sheffield for 6 yards to the MBA33 (Jefferson), PENALTY ENS holding 10 yards to the MBA43.
Ens	1- 19	at Mba43	1st and 19.
Ens	1- 19	at Mba43	Settles rush for 7 yards to the MBA36 (Lacey).
Ens	2- 12	at Mba36	Settles rush for no gain to the MBA36, fumble forced by Powell, O., fumble by Settles recovered by MBA Jefferson at MBA35.
			Drive: 12 plays, 57 yards, TOP 06:02
Mba	1- 10	at Mba35	MONTGOMERY BELL ACAD drive start at 05:46.
Mba	1- 10	at Mba35	Chandler rush for 5 yards to the MBA40 (Owens).
Mba	2-5	at Mba40	Chandler rush for 2 yards to the MBA42 (Moorer).
Mba	3-3	at Mba42	Euverard rush for no gain to the MBA42 (Hopkins; Moorer).
Mba	4-3	at Mba42	Luster punt 38 yards to the ENS20, McGraw return 0 yards to the ENS20 (Gaw).
			Drive: 3 plays, 7 yards, TOP 02:07
Ens	1- 10	at Ens20	ENSWORTH SCHOOL drive start at 03:39.
Ens	1- 10	at Ens20	Settles rush for loss of 2 yards to the ENS18, fumble by Settles recovered by MBA Bullock at ENS18.
			Drive: 1 plays, minus 2 yards, TOP 00:09
Mba	1- 10	at Ens18	MONTGOMERY BELL ACAD drive start at 03:30.
Mba	1- 10	at Ens18	Chandler rush for 3 yards to the ENS15 (Mangum).
Mba	2-7	at Ens15	Chandler rush for 7 yards to the ENS8, 1ST DOWN MBA (Hopkins; Freeland).
Mba	1-G	at Ens08	Euverard pass intercepted by Sheffield at the ENSO, Sheffield return 0 yards to the ENSO, touchback.
			Drive: 3 plays, 10 yards, TOP 01:15

Ens	1- 10	at Ens20	ENSWORTH SCHOOL drive start at 02:15.
			There was an inadvertent whistle on the previous play, resulting in a
			touchback.
Ens	1- 10	at Ens20	Settles pass complete to McGraw for 25 yards to the ENS45, 1ST DOWN ENS , out-of-bounds (Rolfe).
Ens	1- 10	at Ens45	Settles rush for no gain to the ENS45 (Jefferson).
Ens	2- 10	at Ens45	Timeout Ensworth School, clock 01:35.
Ens	2- 10	at Ens45	Settles pass incomplete to Hopkins (Rolfe).
Ens	3- 10	at Ens45	Settles pass incomplete to Sheffield.
Ens	4- 10	at Ens45	Goodwin pass complete to Morehead for 3 yards to the ENS48, out-of-bounds (Tipps).
			Drive: 5 plays, 28 yards, TOP 01:09
Mba	1- 10	at Ens48	MONTGOMERY BELL ACAD drive start at 01:06.
Mba	1- 10	at Ens48	Euverard rush for 8 yards to the ENS40 (Moorer).
Mba	2-2	at Ens40	Euverard rush for 4 yards to the ENS36, 1ST DOWN MBA (Mangum).
Mba	1- 10	at Ens36	Euverard pass complete to Rolfe for 12 yards to the ENS24, 1ST DOWN MBA (Freeland).
Mba	1- 10	at Ens24	TEAM pass incomplete.
Mba	2- 10	at Ens24	PENALTY MBA delay of game (Euverard) 5 yards to the ENS29.
Mba	2- 15	at Ens29	Euverard rush for loss of 2 yards to the ENS31, out-of-bounds (Holt), PENALTY MBA holding (Mitchell) 10 yards to the ENS41.
Mba	2- 27	at Ens41	2nd and 27.
Mba	2- 27	at Ens41	Euverard pass incomplete to Lacey.
Mba	3- 27	at Ens41	Timeout Montgomery Bell Acad, clock 00:05.
Mba	3- 27	at Ens41	Euverard pass complete to Rolfe for 11 yards to the ENS30, Lacey for 2 yards to the ENS28, out-of-bounds (McGraw).
Mba	4- 14	at Ens28	End of half, clock 00:00.
			Drive: 7 plays, 20 yards, TOP 01:06

Montgomery Bell Acad 7, Ensworth School 0

3rd Quarter

Mba	4- 14	at Ens28	Start of 3rd quarter, clock 12:00.
			Drive: 7 plays, 20 yards, TOP 01:06
			Luster kickoff 28 yards to the ENSO, touchback.
Ens	1- 10	at Ens20	ENSWORTH SCHOOL drive start at 12:00.
Ens	1- 10	at Ens20	Morehead rush for 2 yards to the ENS22 (Jefferson).
Ens	2-8	at Ens22	Morehead rush for loss of 5 yards to the ENS17 (Powell, O.).
Ens	3- 13	at Ens17	Settles pass intercepted by Owen at the ENS24, Owen return 7 yards to the ENS17, out-of-bounds, <i>PENALTY ENS holding declined</i> .
			Drive: 3 plays, minus 3 yards, TOP 01:22
Mba	1- 10	at Ens17	MONTGOMERY BELL ACAD drive start at 10:38.
Mba	1- 10	at Ens17	Chandler rush for loss of 1 yard to the ENS18 (Moorer).
Mba	2- 11	at Ens18	Lacey rush for 13 yards to the ENS5, 1ST DOWN MBA (Settles).
Mba	1-G	at Ens05	Chandler rush for loss of 2 yards to the ENS7 (Covington).
Mba	2-G	at Ens07	Euverard rush for loss of 3 yards to the ENS10 (Hopkins).
Mba	3-G	at Ens10	Timeout Montgomery Bell Acad, clock 08:13.
Mba	3-G	at Ens10	Euverard pass incomplete to Ball.
Mba	4-G	at Ens10	Luster field goal attempt from 27 GOOD, clock 08:00.
			Montgomery Bell Acad 10, Ensworth School 0
			Drive: 6 plays, 7 yards, TOP 02:38
			Luster kickoff 60 yards to the ENSO, touchback.
Ens	1- 10	at Ens20	ENSWORTH SCHOOL drive start at 08:00.
Ens	1- 10	at Ens20	Morehead rush for 3 yards to the ENS23 (Bullock).
Ens	2-7	at Ens23	Settles pass incomplete to Freeland (Owen), PENALTY MBA pass interference (Owen) 15 yards to the ENS38, 1ST DOWN ENS, NO PLAY.
Ens	1- 10	at Ens38	Settles pass incomplete to Hopkins (Gaw), PENALTY ENS pass interference (Hopkins) 15 yards to the ENS23, NO PLAY.
Ens	1- 25	at Ens23	Freeland rush for 2 yards to the ENS25 (Jefferson).
Ens	2- 23	at Ens25	Settles rush for 8 yards to the ENS33 (Jefferson).
Ens	3- 15	at Ens33	Morehead rush for 2 yards to the ENS35 (Lien; Roberts).
Ens	4- 13	at Ens35	Green punt 38 yards to the MBA27, Owen return 0 yards to the MBA27 (Lowe).
			Drive: 4 plays, 15 yards, TOP 03:00
Mba	1- 10	at Mba27	MONTGOMERY BELL ACAD drive start at 05:00.
Mba	1- 10	at Mba27	Chandler rush for no gain to the MBA27 (Travis).
Mba	2- 10	at Mba27	Euverard pass complete to Rolfe for 5 yards to the MBA32.
Mba	3-5	at Mba32	Euverard rush for 9 yards to the MBA41, 1ST DOWN MBA (Freeland).
Mba	1- 10	at Mba41	Chandler rush for 5 yards to the MBA46, out-of-bounds (Freeland).
Mba	2-5	at Mba46	Euverard rush for 12 yards to the ENS42, 1ST DOWN MBA (Settles).
Mba	1- 10	at Ens42	Tusie rush for 3 yards to the ENS39 (Moorer).
Mba	2-7	at Ens39	Chandler rush for 13 yards to the ENS26, 1ST DOWN MBA (Settles; Sheffield).

Mba	1- 10	at Ens26	Chandler rush for 1 yard to the ENS25 (Antonutti; Terry).
Mba	2-9	at Ens25	Euverard pass incomplete to Wilson, QB hurry by Holt.
Mba	3-9	at Ens25	Euverard pass incomplete to Wilson.
Mba	4-9	at Ens25	Euverard pass incomplete to Lacey.
			Drive: 11 plays, 48 yards, TOP 04:24
Ens	1-	at Enc25	ENSWORTH SCHOOL drive start at 00:36.
	10	at LIISZS	ENSWORTH SOFFOOL GRIVE Start at 50.50.
Ens	10 1- 10		Morehead rush for 9 yards to the ENS34 (Sullivan).
Ens Ens	10 1- 10 2-1	at Ens25	
	10 1- 10 2-1	at Ens25	Morehead rush for 9 yards to the ENS34 (Sullivan).

Montgomery Bell Acad 10, Ensworth School 0

4th Quarter

Ens	1- 10	at Ens37	Start of 4th quarter, clock 12:00.
Ens	1- 10	at Ens37	Sheffield rush for 4 yards to the ENS41 (Jefferson).
Ens	2-6	at Ens41	PENALTY ENS false start (Davis) 5 yards to the ENS36.
Ens	2- 11	at Ens36	Settles pass complete to Sheffield for 48 yards to the MBA16, 1ST DOWN ENS (Owen).
Ens	1- 10	at Mba16	PENALTY ENS false start (Douglas) 5 yards to the MBA21.
Ens	1- 15	at Mba21	Settles rush for 5 yards to the MBA16 (Bruton).
Ens	2- 10	at Mba16	Settles pass incomplete to Covington (Bullock).
Ens	3- 10	at Mba16	Settles pass complete to Hopkins for 15 yards to the MBA1, 1ST DOWN ENS (Bullock).
Ens	1-G	at Mba01	Morehead rush for 1 yard to the MBAO, TOUCHDOWN, clock 09:18.
			Cochran kick attempt good.
			Montgomery Bell Acad 10, Ensworth School 7
			Drive: 8 plays, 75 yards, TOP 03:18
	1		Green kickoff 35 yards to the MBA25, out-of-bounds, MBA ball on MBA35.
Mba	1- 10	at Mba35	MONTGOMERY BELL ACAD drive start at 09:18.
Mba	1- 10	at Mba35	Euverard pass complete to Tusie for 11 yards to the MBA46, 1ST DOWN MBA (McGraw).
Mba	1- 10	at Mba46	Tusie rush for 5 yards to the ENS49 (Goodwin).
Mba	2-5	at Ens49	Euverard rush for 3 yards to the ENS46 (Travis).
Mba	3-2	at Ens46	Chandler rush for 1 yard to the ENS45 (Moorer).
Mba	4-1	at Ens45	PENALTY MBA delay of game 5 yards to the 50 yardline.
Mba	4-6	at Mba50	Luster punt 44 yards to the ENS6, fair catch by McGraw.
			Drive: 4 plays, 15 yards, TOP 02:11
Ens	1- 10	at Ens06	ENSWORTH SCHOOL drive start at 07:07.
Ens	1- 10	at Ens06	Morehead rush for 7 yards to the ENS13 (Gaw).
Ens	2-3	at Ens13	Morehead rush for loss of 2 yards to the ENS11 (Bruton).
Ens	3-5	at Ens11	Settles rush for 9 yards to the ENS20, 1ST DOWN ENS .
Ens	1- 10	at Ens20	Morehead rush for 1 yard to the ENS21 (Jefferson).
Ens	2-9	at Ens21	Morehead rush for 3 yards to the ENS24 (Coofer).
Ens	3-6	at Ens24	Settles pass complete to Hopkins for 43 yards to the MBA33 (Jefferson), <i>PENALTY ENS pass interference (Hopkins)</i> 12 yards to the ENS12, NO PLAY.
Ens	3- 18	at Ens12	Settles pass incomplete to Freeland (Bullock).
Ens	4- 18	at Ens12	Green punt 54 yards to the MBA34, downed.
			Drive: 6 plays, 6 yards, TOP 03:19
Mba	1- 10	at Mba34	MONTGOMERY BELL ACAD drive start at 03:48.

	1-	at	
Mba	10	Mba34	Chandler rush for 5 yards to the MBA39 (Freeland).
Mba	2-5	at Mba39	Timeout Ensworth School, clock 03:37.
Mba	2-5	at Mba39	Chandler rush for 4 yards to the MBA43 (Freeland).
Mba	3-1	at Mba43	Euverard rush for no gain to the MBA43 (Douglas).
Mba	4-1	at Mba43	Timeout Ensworth School, clock 02:58.
Mba	4-1	at Mba43	Luster punt 31 yards to the ENS26, fair catch by McGraw, <i>PENALTY MBA kick catching interference 15 yards to the ENS41</i> , 1st and 10, ENS ball on ENS41.
			Drive: 3 plays, 9 yards, TOP 00:57
Ens	1- 10	at Ens41	ENSWORTH SCHOOL drive start at 02:51.
Ens	1- 10	at Ens41	Settles rush for 6 yards to the ENS47 (Lacey).
Ens	2-4	at Ens47	Settles pass complete to McGraw for 16 yards to the MBA37, 1ST DOWN ENS (Lacey).
Ens	1- 10	at Mba37	Settles pass incomplete to McGraw.
Ens	2- 10	at Mba37	Settles rush for 8 yards to the MBA29, out-of-bounds (Powell, O.).
Ens	3-2	at Mba29	Morehead rush for 7 yards to the MBA22, 1ST DOWN ENS (Allen).
Ens	1- 10	at Mba22	Settles pass incomplete to McGraw (Lacey).
Ens	2- 10	at Mba22	Settles rush for 5 yards to the MBA17 (Lacey).
Ens	3-5	at Mba17	PENALTY ENS offside 5 yards to the MBA22.
Ens	3- 10	at Mba22	Settles pass complete to McGraw for 22 yards to the MBAO, clock 00:14, PENALTY ENS IE (Freeland) 5 yards to the MBA27, NO PLAY.
Ens	3- 15	at Mba27	Settles pass complete to Hopkins for 15 yards to the MBA12, 1ST DOWN ENS (Lacey; Allen).
Ens	1- 10	at Mba12	Timeout Ensworth School, clock 00:04.
Ens	1- 10	at Mba12	Timeout Montgomery Bell Acad, clock 00:04.
Ens	1- 10	at Mba12	Timeout Montgomery Bell Acad, clock 00:04.
Ens	1- 10	at Mba12	Cochran field goal attempt from 29 MISSED – wide right, spot at ENS20, clock 00:00.
			Drive: 9 plays, 47 yards, TOP 00:00
Mba	1- 10	at Ens20	End of game, clock 00:00.
			FINAL SCORE
			Montgomery Bell Acad 10, Ensworth School 7

Play Breakdown Summary

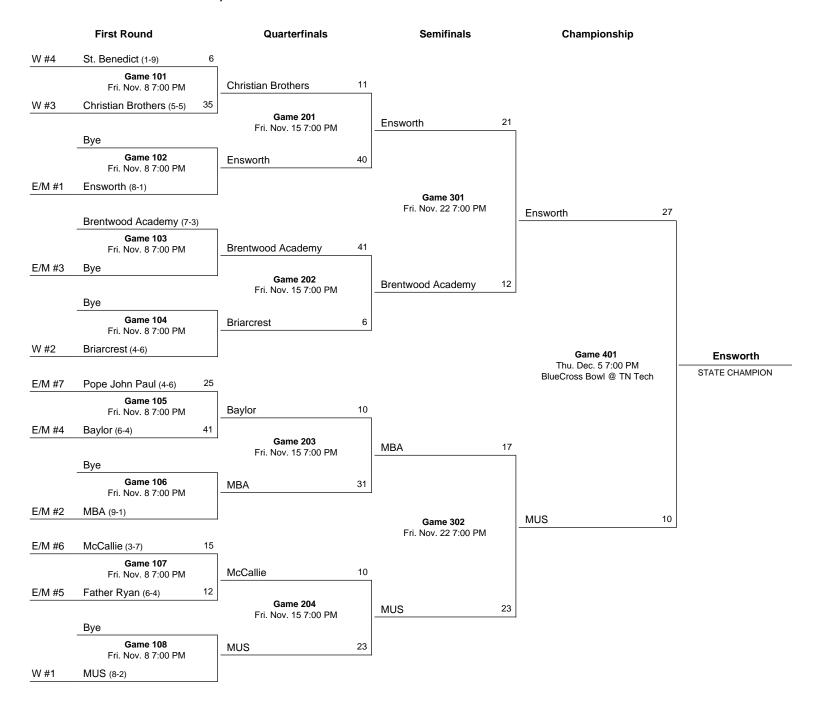
Play Breakdown Summary (Final)

Play	Breakdown Summary (Final)
Ensworth School	Montgomery Bell Acad
Down RUN PASS Total OVERALL	Down RUN PASS Total OVERALL
Ensworth School (Sorted by Play type)	
1ST DOWN RUN (20 RUN, 5 PASS) 1-25 E23 #14 2 [] 1-10 E37 #21 4 [] 1-10 E20 #3 1 [] 1-10 E20 #3 3 [] 1-10 E31 #3 -3 [] 1-10 E08 #3 10 [] 1-10 E18 #3 3 [] 1-10 E20 #3 2 [] 1-10 E20 #3 2 [] 1-10 E43 #3 3 [] 1-10 E20 #3 7 [] 1-10 E35 #3 3 [] 1-10 E35 #3 3 [] 1-10 E35 #3 3 [] 1-10 E35 #3 1 [] 1-10 E35 #3 1 [] 1-10 E35 #3 1 [] 1-10 E45 #3 5 [] 1-10 E45 #5 0 [] 1-19 M43 #5 7 [] 1-15 M21 #5 5 [] 1-10 E41 #5 6 [] 1-10 E20 #5 -2 []	1ST DOWN PASS 1-10 E20 #5 to #1 25 [] 1-10 M22 #5 to #1 - [] 1-10 M37 #5 to #1 - [] 1-10 E18 #5 to #18 INT [] 1-15 M39 #5 to #21 6 []
2ND-SHORT RUN (2 RUN, 0 PASS) 2-1 E34 #3 3 [] 2-3 E13 #3 -2 []	2ND-SHORT PASS
2ND-MIDDLE RUN (1 RUN, 1 PASS) 2-5 E36 #21 -4 []	2ND-MIDDLE PASS 2-4 E47 #5 to #1 16 []
2ND-LONG RUN (9 RUN, 4 PASS) 2-9 E21 #3 3 [] 2-13 E28 #3 -3 [] 2-8 E22 #3 -5 [] 2-12 M36 #5 0 [] 2-10 M22 #5 5 [] 2-10 M37 #5 8 [] 2-7 E46 #5 9 [] 2-7 E21 #5 10 [] 2-23 E25 #5 8 []	2ND-LONG PASS 2-11 E36 #5 to #21 48 [] 2-7 E38 #5 to #21 - [] 2-10 M16 #5 to #34 - [] 2-10 E45 #5 to #9 - []
3RD-SHORT RUN (1 RUN, 0 PASS) 3-2 M29 #3 7 []	3RD-SHORT PASS
3RD-MIDDLE RUN (0 RUN, 0 PASS)	3RD-MIDDLE PASS
3RD-LONG RUN (3 RUN, 7 PASS) 3-15 E33 #3 2 [] 3-5 E11 #5 9 []	3RD-LONG PASS 3-18 E12 #5 to #14 - [] 3-10 E45 #5 to #21 - []

3-16 E25 #5 4 []	3-9 E32 #5 to #3 11 []
	3-13 E17 #5 to #43 INT []
	3-7 E38 #5 to #9 6 []
	3-10 M16 #5 to #9 15 []
	3-15 M27 #5 to #9 15 []
4TH DOWN RUN (0 RUN, 1 PASS)	4TH DOWN PASS	
TIII DOWN ROW (O ROW, I FASS)	4-10 E45 #12 to #3 3 []
Montgomery Bell Acad (Sorted by Play type)		
Montgomery Berr Acad (Softed by Fray type)		
1ST DOWN RUN (18 RUN, 7 PASS)	1ST DOWN PASS	,
1-10 E48 #15 8 []	1-8 E08 #15 to #21 INT []
1-10 E29 #15 2 []	1-10 M35 #15 to #3 25 []
1-10 E36 #15 2 []	1-10 M35 #15 to #44 8 [1-11 E11 #15 to #7 - []
1-10 E41 #44	1-11 E11 #15 to #7 - [1-10 E36 #15 to #7 12 []
1-10 M44 #44 15 []	1-10 M35 #15 to #9]
1-10 M41 #44 5 []	1-10 E24 #TM to # - [i
1-10 M27 #44 0 []		-
1-10 M34 #44 5 []		
1-5 E05 #44 -2 []		
1-10 E17 #44 -1 []		
1-10 M35 #44 5 []		
1-10 E18 #44 3 []		
1-10 M47 #8 7 []		
1-10 E42 #9 3 []		
1-10 M46 #9 5 []		
1-10 E40 #9		
1-10 E29 #1M 0 []		
2ND-SHORT RUN (2 RUN, 1 PASS)	2ND-SHORT PASS	
2-2 E40 #15 4 []	2-3 E46 #15 to #7 17 []
2-2 M43 #44 4 []		-
2ND-MIDDLE RUN (5 RUN, 0 PASS)	2ND-MIDDLE PASS	
2-5 M46 #15 12 []		
2-5 E49 #15 3 []		
2-5 M39 #44 4 []		
2-5 M40 #44 2 []		
2-6 E36 #9 -1 []		
2ND-LONG RUN (8 RUN, 4 PASS)	2ND-LONG PASS	
2-11 E11 #15 8 []	2-9 E25 #15 to #3 - [1
2-7 E07 #15 -3 []	2-8 E27 #15 to #4 INT [j
2-11 E30 #15 4 []	2-10 M27 #15 to #7 5 [j
2-15 E29 #15 -2 []	2-27 E41 #15 to #8 - [j
2-7 E39 #44 13 []		-
2-8 E34 #44 3 []		
2-7 E15 #44 7 []		
2-11 E18 #8 13 []		
2DD GHODE DIN /2 DIN 0 DAGG	2DD GHODE PAGG	
3RD-SHORT RUN (2 RUN, 0 PASS) 3-1 M43 #15 0 []	3RD-SHORT PASS	
3-1 M43 #15 0 [] 3-2 E46 #44 1 []		
3RD-MIDDLE RUN (1 RUN, 1 PASS)	3RD-MIDDLE PASS	
3-3 M42 #15 0 []	3-3 E03 #15 to #44 3 []
3RD-LONG RUN (1 RUN, 6 PASS)	3RD-LONG PASS	
3-5 M32 #15 9 []	3-9 E25 #15 to #3 - []
	3-10 E10 #15 to #49 - []
	3-7 E26 #15 to #7 - []
	3-27 E41 #15 to #7]
	3-5 E31 #15 to #7 - []
	3-7 E37 #15 to #9 - []
4TH DOWN RUN (0 RUN, 3 PASS)	4TH DOWN PASS	
1212 25,111 11011 (0 11011) 5 11100)	4-7 E26 #15 to #7 20 []
	4-5 E31 #15 to #7 - [j
	4-9 E25 #15 to #8 - [j
I	1	4

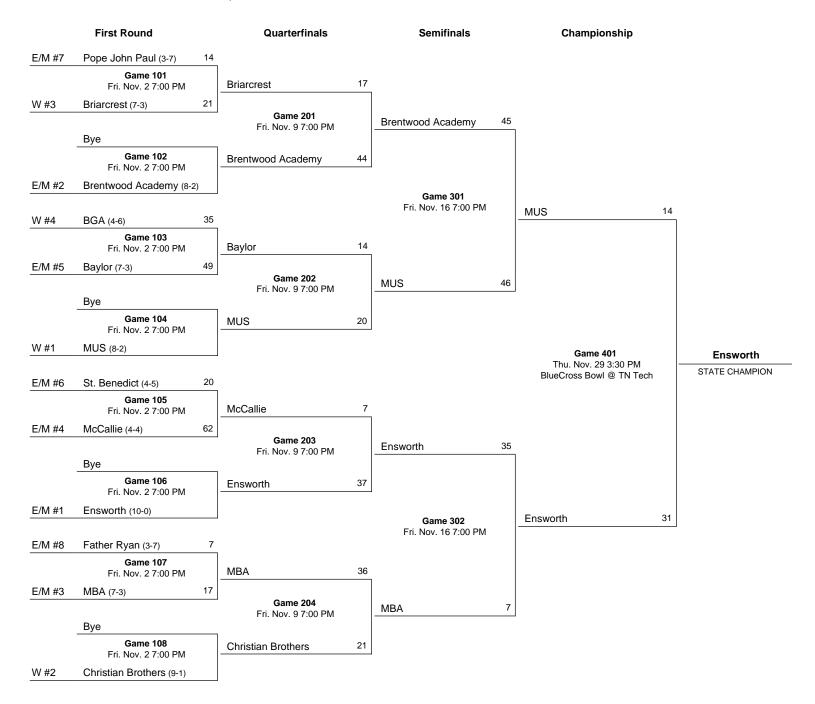
November 8 - December 5, 2013





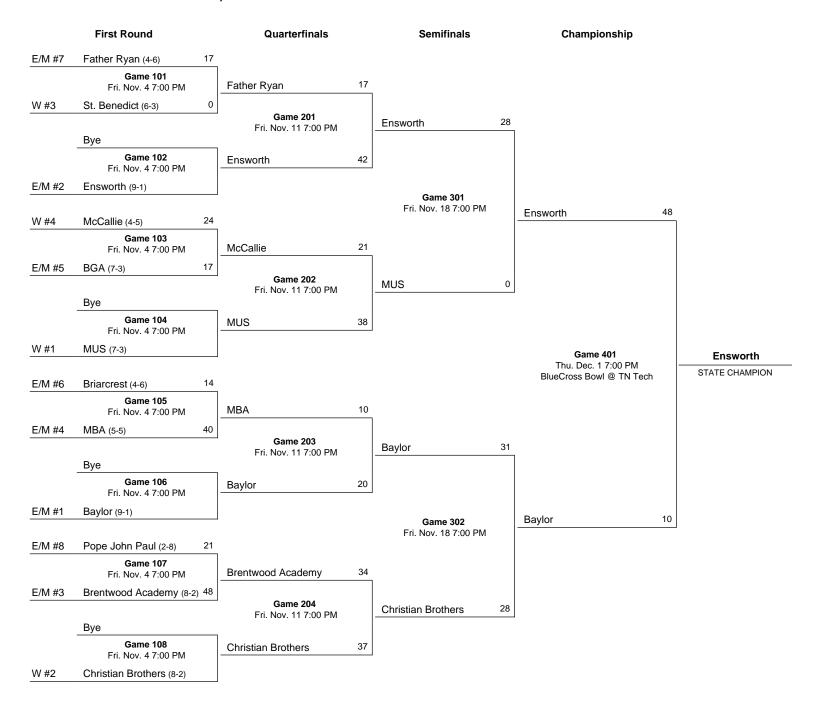
November 2 - November 29, 2012





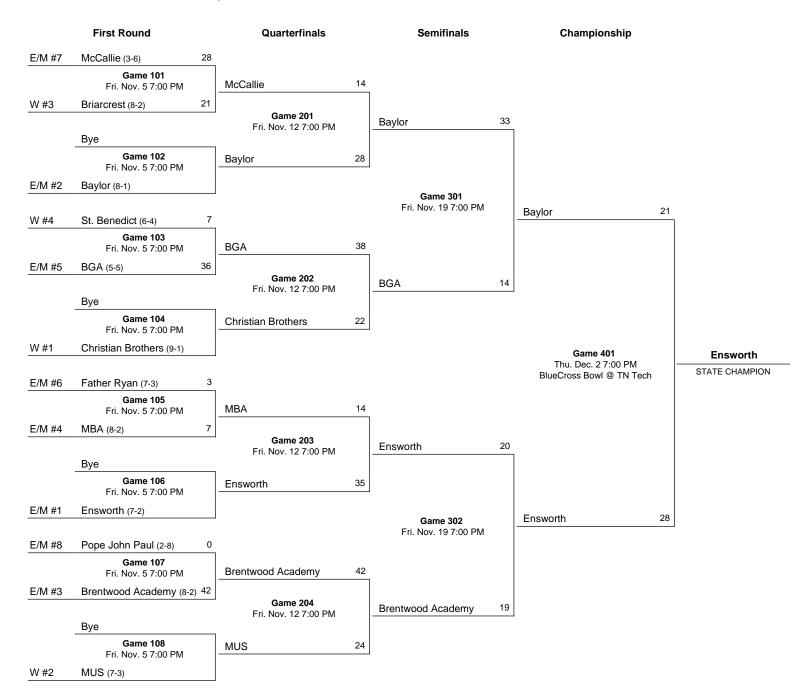
November 4 - December 1, 2011





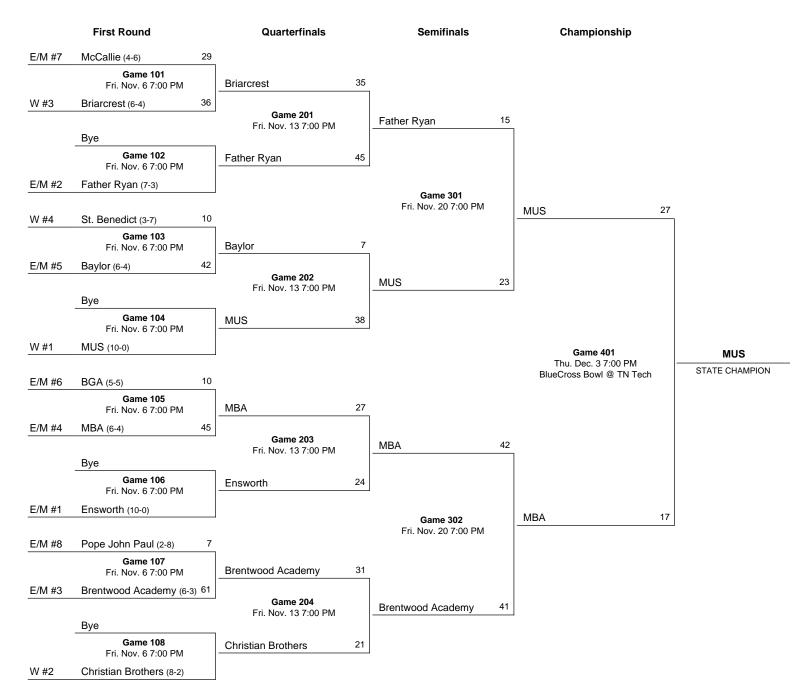












2009 TSSAA BlueCross Bowl Division II Class AA Championship Game

Scoring Summary

Scoring Summary (Final) The Automated ScoreBook

Montgomery Bell Acad vs Memphis Univ. School (Dec 03, 2009 at Cookeville, Tenn.)

Montgomery Bell Acad (9-5) vs. Memphis Univ. School (13-0)

Date: Dec 03, 2009 Site: Cookeville, Tenn. Stadium: Tucker Stadium Attendance:

Score by Quarters 2 3 Score 1 Montgomery Bell Acad 0 0 3 14 17 Memphis Univ.School 7 3 7 10 27

SCORING SUMMARY	MBA -MUS
1st 06:44 MUS Hill, Hank 19 yd pass from Brunetti, Barry (Kauffman, Christ kick)	
7 plays, 80 yards, TOP 2:1	4 0 - 7
2nd 07:48 MUS Kauffman, Christ 27 yd field goal	
11 plays, 47 yards, TOP 3:3	<i>3</i> 0 - 10
3rd 05:44 MBA Fletcher, Andrew 29 yd field goal	
14 plays, 51 yards, TOP 6:1	6 3 - 10
03:31 MUS McBride, Keith 7 yd run (Kauffman, Christ kick)	
8 plays, 80 yards, TOP 2:1.	<i>3</i> 3 - 17
4th 11:26 MBA Lassing, Fitz 9 yd run (Fletcher, Andrew kick)	
12 plays, 57 yards, TOP 4:0	<i>5</i> 10 - 17
08:57 MUS Crenshaw,Bryan 5 yd pass from Brunetti,Barry (Kauffman,Christ kick)
6 plays, 80 yards, TOP 2:2	9 10 - 24
02:37 MUS Kauffman,Christ 20 yd field goal	
7 plays, 24 yards, TOP 3:3	<i>8</i> 10 - 27
00:26 MBA Lassing, Fitz 3 yd run (Fletcher, Andrew kick)	
12 plays, 80 yards, TOP 2:1	<i>1</i> 17 - 27

Kickoff time: 7:07 ? End of Game: 9:34 ? Total elapsed time: 2:27

Referee: Gerald Parrish? Umpire: Tony Fondren? Linesman: Steve Phillips? Line judge: Don Holsinger? Back

judge: Mich. Anderson? Field judge: ECO J. Weaver? Scorer: Layman/Morris?

Temperature: 38 ? Wind: WNW at 6 ? Weather: Cloudy

Offensive MVP: #11 Barry Brunetti (MUS) Defensive MVP: #51 Harrison Martin (MUS)

Team Statistics

Team Statistics (Final) The Automated ScoreBook

Montgomery Bell Acad vs Memphis Univ. School (Dec 03, 2009 at Cookeville, Tenn.)

Montgomery Bell Ac	ad vs N	/lemphi
Team Totals	MBA	MUS
FIRST DOWNS	21	20
Rushing	12	8
Passing	8	12
Penalty	1	0
NET YARDS RUSHING	198	142
Rushing Attempts	42	31
Average Per Rush	4.7	4.6
Rushing Touchdowns	2	1
Yards Gained Rushing	220	163
Yards Lost Rushing	22	21
NET YARDS PASSING	141	242
Completions-Attempts-Int	15-27-0	20-26-0
Average Per Attempt	5.2	9.3
Average Per Completion	9.4	12.1
Passing Touchdowns	0	2
TOTAL OFFENSE YARDS	339	384
Total offense plays	69	57
Average Gain Per Play	4.9	6.7
Fumbles: Number-Lost	2-1	0-0
Penalties: Number-Yards	4-24	4-29
PUNTS-YARDS	3-126	4-139
Average Yards Per Punt	42.0	34.8
Net Yards Per Punt	42.7	33.0
Inside 20	2	1
50+ Yards	0	0
Touchbacks	0	0
Fair catch	1	1
KICKOFFS-YARDS	3-179	6-364
Average Yards Per Kickoff	59.7	60.7
Net Yards Per Kickoff	40.0	35.3
Touchbacks	2	1
Punt returns: Number-Yards-TD	3-7-0	12-0
Average Per Return	2.3	-2.0
Kickoff returns: Number-Yds-TD	5-132-0	1-19-0
Average Per Return	26.4	19.0
Interceptions: Number-Yds-TD	0-0-0	0-0-0
Fumble Returns: Number-Yds-TD	0-0-0	0-0-0
Miscellaneous Yards	0	0
Possession Time	28:10	19:50
1st Quarter	7:13	4:47
2nd Quarter	6:45	5:15
3rd Quarter	9:47	2:13
4th Quarter	4:25	7:35
Third-Down Conversions	5 of 15	
Fourth-Down Conversions	3 of 4	
Red-Zone Scores-Chances	3-3	5-5
Sacks By: Number-Yards	2-10	
PAT Kicks	2-2	3-3
Field Goals	1-3	2-2

Individual Statistics (Final) The Automated ScoreBook

Montgomery Bell Acad vs Memphis Univ.School (Dec 03, 2009 at Cookeville, Tenn.) Montgomery Bell Acad Memphis Univ.School

RUSHING	No.	Gain	Loss	Net	TD	Lg	Avg.	RUSHING	No.	Gain	Loss	Net	TD Lg	Avg.
Lassing,Fitz	25	129	3	126	2	32	5.0	McBride, Keith	19	148	1	147	1 39	7.7
Tanner, William	3	47	1	46	0	24	15.3	Allmond, Stephor	1 2	10	C	10	0 9	5.0
Simonis, Aaron	8	25	2	23	0	12	2.9	Bryant, Elliott	1	0	3	-3	0 0	-3.0
Franks,Tyler	5	19	0	19	0	8	3.8	TEAM	3	0	5	-5	0 0	-1.7
TEAM	1	0	16	-16	0	0	-16.0	Brunetti,Barry	6	5	12	-7	0 3	3 -1.2
Totals	42	220	22	198	2	32	4.7	Totals	31	163	21	142	1 39	4.6
PASSING	Cmp	-Att-	Int Y	ds T	D L	ong	Sack	PASSING C	mp-A	Att-In	t Yds	TD	Long S	Sack
Simonis, Aaron	15	5-27-0) 1	41	0	34	0	Brunetti,Barry	20-2	26-0	242	2	26	2
Totals	15	5-27-0) 1	41	0	34	0	Totals	20-2	26-0	242	2 2	26	2
RECEIVING	No.	Yds 1	ΓD Lg	ı				RECEIVING		Yds				
Mobley, Holden	7	82	0 34	1				Hill,Hank	6		1 24			
Tanner, William	4	30	0 11					Allmond,Stephor			0 20			
Bars,Brad	2	13	0 12	2				Crenshaw, Bryan			1 11			
Pruett,Chase	1	10	0 10)				McBride, Keith	3		0 9			
Lassing,Fitz	1	6	0 6)				Williams,Matt	2		0 26			
Totals	15	141	0 34	ļ				Bryant,Elliott	1		0 16			
								Totals	20	242	2 26	5		
PUNTING No	. Yd	s Avo	J Lon	g In	20	ТВ		PUNTING No.	Yds	Avg L	.ong	In20) TB	
Lassing,Fitz	3 12	6 42.0) 4	8	2	0		Baker, Toby 4	139	34.8	41	1	0	
Totals	3 12	6 42.0) 4	8	2	0		Totals 4	139	34.8	41	1	0	
	Р	unts	Ki	ickof	fs	Int	ercept		Pu	nts	Kic	koffs	Inte	ercept
ALL RETURNS	No	Yds L	g No	Yds	Lg	No	Yds Lg	ALL RETURNS I	Vo Y	ds Lg	No Y	'ds L	g No \	/ds Lg
Tanner,William	3	7	5 4	100	31	0	0 0	\ \ \ \ \ \ \ \ \ \ \ \ \ \ \ \ \ \ \	_	0 0	- 1	10 1	9 0	
	_	,	•	100	51	U	0 (Williams,Matt	0	0 0	1	19 1	9 0	0 0
Wright,Jhamal	0	0	0 1		32	0	0 0			-2 0	0	0	0 0	0 0
Wright, Jhamal Totals			0 1		32			Baty,Forrest	1				0 0	
-	0 3	0 7	0 1 5 5	32 132	32 32	0	0 0	Baty,Forrest	1	-2 0 -2 0	0 1	0 19 1	0 0	0 0
Totals	0 3 • Rus	0 7 s h Rc v	0 1 5 5	32 132 PR	32 32	0	0 0	Baty,Forrest Totals	1	-2 0 -2 0 sh Rc v	0 1 / KR	0 19 1 PR I	0 0 9 0	0 0 0 0
Totals ALL PURPOSE	0 3 • Rus	0 7 sh Rcv 46 30	0 1 5 5 / KR 0 100	32 132 PR 7	32 32 IR 1	0 0 Γ ota	0 0 0 0	Baty,Forrest Totals ALL PURPOSE	1 1 Rus	-2 0 -2 0 sh Rc v	0 1 / KR	0 19 1 PR I 0	0 0 9 0 R Tot a	0 0 0 0 11
Totals ALL PURPOSE Tanner, William	0 3 • Rus	0 7 sh Rcv 46 30	0 1 5 5 / KR 0 100 6 0	32 132 PR 7 0	32 32 IR 1 0	0 0 Γota 183	0 0 0 0 1 3 2	Baty,Forrest Totals ALL PURPOSE McBride,Keith	1 1 Rus	-2 0 -2 0 sh Rcv 47 20	0 1 / KR 0 0 5 0	0 19 1 PR I 0 0	0 0 9 0 R Tot a 0 16	0 0 0 0 0 0
Totals ALL PURPOSE Tanner, William Lassing, Fitz	0 3 • Rus	0 7 sh Rcv 16 30	0 1 5 5 / KR 0 100 6 0 2 0	32 132 PR 7 0	32 32 IR 1 0 0	0 0 Γota 183	0 0 0 0 11 3 2 2	Baty,Forrest Totals ALL PURPOSE McBride,Keith Hill,Hank	1 1 Rus	-2 0 -2 0 sh Rcv 17 20 0 76	0 1 / KR 0 0 5 0	0 19 1 PR I 0 0	0 0 9 0 R Tota 0 16 0 7	0 0 0 0 11 7 6
Totals ALL PURPOSE Tanner,William Lassing,Fitz Mobley,Holden	0 3 E Rus 4 12	0 7 sh Rev 16 30 26 6	0 1 5 5 / KR 0 100 6 0 2 0	32 132 PR 7 0 0	32 32 IR 1 0 0 0	0 0 7 ota 18: 13:	0 0 0 0 1 3 2 2 2	Baty,Forrest Totals ALL PURPOSE McBride,Keith Hill,Hank Allmond,Stephor	1 1 Rus	-2 0 -2 0 sh Rcv 47 20 0 76	0 1 / KR 0 0 6 0 9 0	0 19 1 PR I 0 0 0	0 0 9 0 R Tota 0 16 0 7	0 0 0 0 0 0 11 7 66 9
Totals ALL PURPOSE Tanner, William Lassing, Fitz Mobley, Holden Wright, Jhamal	0 3 2 Rus 4 12	0 7 sh Rev 46 30 26 6 0 82	0 1 5 5 7 KR 0 100 6 0 2 0 0 32	32 132 PR 7 0 0 0	32 32 1R 1 0 0 0	0 0 183 133 83	0 0 0 0 11 3 2 2 2 2 3	Baty,Forrest Totals ALL PURPOSE McBride,Keith Hill,Hank Allmond,Stephor Williams,Matt	1 1 Rus 14	-2 0 -2 0 sh Rev 147 20 0 76 10 59 0 50	0 1 / KR 0 0 6 0 9 0 19 1	0 19 1 PR I 0 0 0 0	0 0 9 0 R Tota 0 16 0 7 0 6	0 0 0 0 11 7 6 9 9
Totals ALL PURPOSE Tanner, William Lassing, Fitz Mobley, Holden Wright, Jhamal Simonis, Aaron	0 3 2 Rus 4 12	0 7 8 h Rcv 16 30 26 6 0 82 0 (23	0 1 5 5 7 KR 0 100 6 0 2 0 0 32 0 0	32 132 PR 7 0 0 0 0	32 32 1R 1 0 0 0 0	0 0 183 133 83 33 23	0 C 0 C 1 1 3 3 3 2 2 2 2 3 3 9 9	Baty,Forrest Totals ALL PURPOSE McBride,Keith Hill,Hank Allmond,Stephor Williams,Matt Crenshaw,Bryan	1 1 Rus 14	-2 0 -2 0 sh Rev 17 20 0 76 10 59 0 50 0 2	0 1 / KR 0 0 6 0 9 0 1 19 1 0 6 0	0 19 1 PR I 0 0 0 0 0	0 0 9 0 R Tota 0 16 0 7 0 6 0 6	0 0 0 0 0 1 1 7 7 6 6 9 9 1 3 3
Totals ALL PURPOSE Tanner,William Lassing,Fitz Mobley,Holden Wright,Jhamal Simonis,Aaron Franks,Tyler	0 3 2 Rus 4 12	0 7 7 8 h Rcv 46 30 6 6 6 6 6 6 6 6 6 6 6 6 6 6 6 6 6 6	0 1 5 5 / KR 0 100 6 0 2 0 0 32 0 0 0 0 0 0	32 132 PR 7 0 0 0 0 0	32 32 0 0 0 0 0	0 0 183 133 83 33 23	0 C 0 C 1 3 3 2 2 2 2 3 3 9 3 3	Baty,Forrest Totals ALL PURPOSE McBride,Keith Hill,Hank Allmond,Stephor Williams,Matt Crenshaw,Bryan Bryant,Elliott	1 1 Rus 14	-2 0 -2 0 sh Rev 147 20 0 76 10 50 0 2 ² -3 16 0 0	0 1 / KR 0 0 6 0 9 0 1 19 1 0 6 0	0 19 1 PR I 0 0 0 0 0	0 0 9 0 R Tota 0 16 0 6 0 6 0 6 0 1	0 0 0 0 0 1 1 7 7 6 6 9 9 1 1 3 3 2 2
Totals ALL PURPOSE Tanner,William Lassing,Fitz Mobley,Holden Wright,Jhamal Simonis,Aaron Franks,Tyler Bars,Brad	0 3 Rus 12 2	0 7 sh Rev 16 30 26 6 0 82 0 0 23 0 9 0	0 1 5 5 v KR 0 100 6 0 0 0 0 0 0 0 0 0 0 0 0 0 0 0 0	32 132 PR 7 0 0 0 0 0 0	32 32 0 0 0 0 0 0	0 0 183 132 83 33 23 19	0 C 0 C 1 1 3 3 2 2 2 2 3 3 9 3 3 0 0	Baty,Forrest Totals ALL PURPOSE McBride,Keith Hill,Hank Allmond,Stephor Williams,Matt Crenshaw,Bryan Bryant,Elliott Baty,Forrest	1 1 Rus 14	-2 0 -2 0 sh Rev 147 20 0 76 10 59 0 50 0 2 ² -3 16 0 0	0 1 / KR 0 0 6 0 0 19 1 0 6 0	0 19 1 PR I 0 0 0 0 0 0 0	0 0 9 0 R Tota 0 16 0 6 0 6 0 6 0 1	0 0 0 0 0 1 1 7 7 6 6 9 9 9 1 3 3 2 2 5 5
Totals ALL PURPOSE Tanner,William Lassing,Fitz Mobley,Holden Wright,Jhamal Simonis,Aaron Franks,Tyler Bars,Brad Pruett,Chase	0 3 2 Rus 12 1	0 7 7 8 h Rcv 16 30 26 6 6 0 82 0 0 0 23 0 0 13 0 10 10	0 1 5 5 v KR 0 100 6 0 0 0 0 0 0 0 0 0 0 0 0 0 0 0 0	32 132 PR 7 0 0 0 0 0 0 0	32 32 0 0 0 0 0 0 0	0 0 183 132 83 23 24 19 11	0 C 0 C 1 1 3 3 2 2 2 2 3 3 9 3 3 0 6 6	Baty,Forrest Totals ALL PURPOSE McBride,Keith Hill,Hank Allmond,Stephor Williams,Matt Crenshaw,Bryan Bryant,Elliott Baty,Forrest TEAM	1 1 Rus 14	-2 0 -2 0 sh Rev 147 20 0 76 10 59 0 50 0 2 ² -3 16 0 0	0 1 / KR 0 0 6 0 0 19 1 0 6 0 0 0 0 0	0 19 1 PR I 0 0 0 0 0 0 -2 0	0 0 9 0	0 0 0 0 0 11 7 7 6 6 9 9 9 1 1 3 3 2 2 5 7 7
Totals ALL PURPOSE Tanner, William Lassing, Fitz Mobley, Holden Wright, Jhamal Simonis, Aaron Franks, Tyler Bars, Brad Pruett, Chase TEAM	0 3 2 12 1 19	0 7 7 8 16 30 6 6 0 82 0 0 13 0 10 10 10 10 10 10 10 10 10 10 10 10 1	0 1 5 5 / KR 0 100 6 0 0 0 0 0 0 0 0 0 0 0 0 0 0 0 0	32 132 PR 7 0 0 0 0 0 0 0	32 32 0 0 0 0 0 0 0	0 0 183 132 82 33 23 19 13 10 -10	0 C 0 C 1 1 3 3 2 2 2 2 3 3 9 3 3 0 6 6	Baty,Forrest Totals ALL PURPOSE McBride,Keith Hill,Hank Allmond,Stephor Williams,Matt Crenshaw,Bryan Bryant,Elliott Baty,Forrest TEAM Brunetti,Barry Totals	1 1 1 1 1 1 1 1 1 1 1 1 1 1 1 1 1 1 1	-2 0 -2 0 sh Rcv 47 20 0 76 10 50 0 20 -3 16 0 0 -5 (-7 (42 242	0 1 / KR 0 0 6 0 0 19 1 0 6 0 0 0 0 0	0 19 1 PR I 0 0 0 0 0 0 -2 0	0 0 9 0	0 0 0 0 0 11 7 7 6 6 9 9 9 1 1 3 3 2 2 5 7 7
Totals ALL PURPOSE Tanner,William Lassing,Fitz Mobley,Holden Wright,Jhamal Simonis,Aaron Franks,Tyler Bars,Brad Pruett,Chase TEAM Totals	0 3 4 12 2 1 -1 19	0 7 7 8	0 1 5 5 / KR 0 100 6 0 2 0 0 32 0 0 0 0 0 0 0 1 132	32 132 PR 7 0 0 0 0 0 0 0 0 7	32 32 1R 1 0 0 0 0 0 0 0 0	0 0 183 132 82 33 23 19 11 10 -16 478	0 C 0 C 1	Baty,Forrest Totals ALL PURPOSE McBride,Keith Hill,Hank Allmond,Stephor Williams,Matt Crenshaw,Bryan Bryant,Elliott Baty,Forrest TEAM Brunetti,Barry Totals FIELD GOAL AT	1 1 1 Rus	-2 0 -2 0 sh Rev 47 20 0 76 10 59 0 20 -3 16 0 0 -5 0 -7 0 42 242 PTS	0 1 / KR 0 0 6 0 0 19 1 0 6 0 0 0 0 0 0 0 2 19	0 19 1 PR I 0 0 0 0 0 0 0 0 0 0 0 0 0 0 0 0 0 0	0 0 9 0 R Tota 0 16 0 7 0 6 0 6 0 2 0 1 0 - 0 -	0 0 0 0 0 11 7 7 6 6 9 9 9 1 1 3 3 2 2 5 7 7
Totals ALL PURPOSE Tanner,William Lassing,Fitz Mobley,Holden Wright,Jhamal Simonis,Aaron Franks,Tyler Bars,Brad Pruett,Chase TEAM Totals FIELD GOAL A	0 3 4 12 2 1 -1 19 ATTE	0 7 8h Rcv 16 30 26 6 0 82 0 (23 (19 (10) 0 10 66 (10) 28 14 ² MPTS	0 1 5 5 / KR 0 100 6 0 0 0 0 0 0 0 1 132 8 38	32 132 PR 1 7 0 0 0 0 0 0 0 0 7	32 32 0 0 0 0 0 0 0 0 0	0 0 183 132 83 32 23 10 -10 478	0 C 0 C 1 1 3 3 2 2 2 2 3 3 9 9 3 3 0 6 6 8 8 1	Baty,Forrest Totals ALL PURPOSE McBride,Keith Hill,Hank Allmond,Stephor Williams,Matt Crenshaw,Bryan Bryant,Elliott Baty,Forrest TEAM Brunetti,Barry Totals FIELD GOAL AT Kauffman,Christ	1 1 1 14 14 14 14 14 14 14 14 14 14 14 1	-2 0 -2 0 sh Rev 47 20 0 76 10 59 0 50 0 2 -3 16 -7 (12 242 PTS 07:48	0 1 / KR 0 0 6 0 0 19 1 0 6 0 0 0 0 0 0 0 1 9 1 0 2 19	0 19 1 PR I 0 0 0 0 0 0 0 0 0 0 0 0 0 0 0 0 0 0	0 0 9 0 R Tota 0 16 0 7 0 6 0 6 0 2 0 1 0 - 0 - 0 -	0 0 0 0 0 11 7 7 6 6 9 9 9 1 1 3 3 2 2 5 7 7
Totals ALL PURPOSE Tanner,William Lassing,Fitz Mobley,Holden Wright,Jhamal Simonis,Aaron Franks,Tyler Bars,Brad Pruett,Chase TEAM Totals FIELD GOAL A Fletcher,Andrew	0 3 4 12 2 1 1 -1 1,49 W 1sti w 1sti	0 7 7 8	0 1 5 5 / KR 0 100 6 0 0 0 0 0 0 0 1 132 8 38 8 53	32 132 7 0 0 0 0 0 0 0 7 yards	32 32 0 0 0 0 0 0 0 0 0 0	0 0 183 132 83 33 23 19 11 478 478	0 C 0 C 1 1 3 3 2 2 2 2 3 3 9 9 3 3 0 6 6 8 8 1	Baty,Forrest Totals ALL PURPOSE McBride,Keith Hill,Hank Allmond,Stephor Williams,Matt Crenshaw,Bryan Bryant,Elliott Baty,Forrest TEAM Brunetti,Barry Totals FIELD GOAL AT	1 1 1 14 14 14 14 14 14 14 14 14 14 14 1	-2 0 -2 0 sh Rev 47 20 0 76 10 59 0 50 0 2 -3 16 -7 (12 242 PTS 07:48	0 1 / KR 0 0 6 0 0 19 1 0 6 0 0 0 0 0 0 0 1 9 1 0 2 19	0 19 1 PR I 0 0 0 0 0 0 0 0 0 0 0 0 0 0 0 0 0 0	0 0 9 0 R Tota 0 16 0 7 0 6 0 6 0 2 0 1 0 - 0 - 0 -	0 0 0 0 0 11 7 7 6 6 9 9 9 1 1 3 3 2 2 5 7 7
Totals ALL PURPOSE Tanner, William Lassing, Fitz Mobley, Holden Wright, Jhamal Simonis, Aaron Franks, Tyler Bars, Brad Pruett, Chase TEAM Totals FIELD GOAL A Fletcher, Andrew Fletcher, Andrew Fletcher, Andrew	0 3 4 122 1 1 1 1 1 1 1 1 1 1 1 1 1 1 1 1 1	0 7 7 8	0 1 5 5 / KR 0 100 6 0 2 0 0 32 0 0 0 0 0 0 1 132 8 38 8 53 4 29	32 132 7 0 0 0 0 0 0 0 7 yard:	32 32 0 0 0 0 0 0 0 0 0 0 0	0 0 183 132 83 33 23 19 11 478 478	0 C 0 C 1 1 3 3 2 2 2 2 3 3 9 9 3 3 0 6 6 8 8 1	Baty,Forrest Totals ALL PURPOSE McBride,Keith Hill,Hank Allmond,Stephor Williams,Matt Crenshaw,Bryan Bryant,Elliott Baty,Forrest TEAM Brunetti,Barry Totals FIELD GOAL AT Kauffman,Christ	1 1 1 1 1 1 1 1 1 1 1 1 1 1 1 1 1 1 1	-2 0 -2 0 sh Rev 47 20 0 76 10 59 0 50 0 2 -3 16 -7 (12 242 PTS 07:48	0 1 / KR 0 0 6 0 0 19 1 0 6 0 0 0 0 0 0 0 2 19 27 ys	0 19 1 1 0 0 0 0 0 0 0 0 0 0 0 0 0 0 0 0	0 0 9 0 R Tota 0 16 0 6 0 6 0 2 0 1 0 - 0 - 0 40 Good	0 0 0 0 0 11 7 7 6 6 9 9 9 1 1 3 3 2 2 5 7 7
Totals ALL PURPOSE Tanner, William Lassing, Fitz Mobley, Holden Wright, Jhamal Simonis, Aaron Franks, Tyler Bars, Brad Pruett, Chase TEAM Totals FIELD GOAL A Fletcher, Andrew Fletcher, Andrew	0 3 4 12 12 1 1 1 1 1 1 1 1 1 1 1 1 1 1 1 1	0 7 7 8	0 1 5 5	32 132 7 0 0 0 0 0 0 0 7 yard:	32 32 0 0 0 0 0 0 0 0 0 0 0 0 0 0 0 0 0	0 0 183 132 83 33 23 19 11 478 478	0 C 0 C 1 1 3 3 2 2 2 2 3 3 9 9 3 3 0 6 6 8 8 1	Baty,Forrest Totals ALL PURPOSE McBride,Keith Hill,Hank Allmond,Stephor Williams,Matt Crenshaw,Bryan Bryant,Elliott Baty,Forrest TEAM Brunetti,Barry Totals FIELD GOAL AT Kauffman,Christ Kauffman,Christ	1 1 1 1 1 1 1 1 1 1 1 1 1 1 1 1 1 1 1	-2 0 -2 0 sh Rcv 47 20 0 76 10 59 0 50 0 22 -3 16 0 (0 -5 (0 -7 (1 42 242 PTS 07:48 02:37	0 1 / KR 0 0 0 19 1 0 0 0 0 0 0 19 1 0 2 19 27 ya 20 ya	0 19 1 1 0 0 0 0 0 0 0 0 0 0 0 0 0 0 0 0	0 0 9 0 R Tota 0 16 0 7 0 6 0 6 0 2 0 1 0 - 0 - 0 40 Good	0 0 0 0 0 11 7 7 6 6 9 9 9 1 1 3 3 2 2 5 7 7

FUMBLES: Montgomery Bell Acad-Tanner, William 1-1; TEAM 1-0. Memphis Univ. School-None.

Drive Chart

Drive Chart (Final) The Automated ScoreBook

Montgomery Bell Acad vs Memphis Univ. School (Dec 03, 2009 at Cookeville, Tenn.)

		Drive Ended					Consumed							
Team	Qtr S	pot	Time	Obtaine	d Spot	Time	е	How	Lost		PI-`	Yds	TOP	RΖ
MBA	1st M	117	11:03	Punt	U22	08:58	8	Misse	ed FG		6-	61	2:05	
MBA	1st M	126	06:44	Kickoff	U37	03:38	8	Misse	ed FG		9-	37	3:06	
MBA	1st M	130	02:02	Punt	U43	11:2	1	Dow	าร		7-	27	2:41	
MBA	2nd M	131	07:48	Kickoff	M50	03:49	9	Punt			6-	19	3:59	
MBA	2nd M	150	03:08	Punt	U44	01:0	1	Punt			3-	-6	2:07	
MBA	3rd M			Kickoff	U12	05:44	4 *	FIEL	D GOA	ΑL	14	-51	6:16	#
MBA	3rd M	143	03:31	Kickoff	U00	11:20	6 *	TOU	CHDO	WN	12	-57	4:05	#
MBA	4th M		08:57	Kickoff	M23	07:1		Punt			3-	-3	1:40	
MBA	4th M	129	00:00	Punt	M27	06:1!	5	Fuml	ole		0-	-2	0:00	
MBA	4th M	120	02:37	Kickoff	U00	00:2	6 *	TOU	CHDO	WN	12	-80	2:11	#
MUS	1st U	20	12:00	Kickoff	M40	11:03	3	Punt			5-	40	0:57	
MUS	1st U	20	08:58	Missed F	G M00	06:44	4 *	TOU	CHDO	WN	7-	80	2:14	#
MUS	1st U	20	03:38	Missed F	G U36	02:02	2	Punt			5-	16	1:36	
MUS	2nd U	43	11:21	Downs	M10	07:48	8 *	FIEL	O GOA	ΑL	11	-47	3:33	#
MUS	2nd U	13	03:49	Punt	U18	03:08	8	Punt			3-	-5	0:41	
MUS	2nd U	03	01:01	Punt	U05	00:00	О	End	of half	f	3-	-2	1:01	
MUS	3rd U	20	05:44	Kickoff	M00	03:3	1 *	TOU	CHDO	WN	8-	80	2:13	#
MUS	4th U	20	11:26	Kickoff	MOO	08:5	7 *	TOU	CHDO	WN	6-	80	2:29	#
MUS	4th U	27	07:17	Punt	U30	06:1!	5	Punt			3-	-3	1:02	
MUS	4th M	127	06:15	Fumble	MO3	02:3	7 *	FIEL	D GOA	ΑL	7-	24	3:38	#
MUS	4th U	50	00:26	Kickoff	U48	00:00			of half			-2	0:26	
				1st	2nd	3rd	4t		1st	2n				
_	gomer	_			Qtr	Qtr	Qt		Half	Ha		Tot		
	of poss			07:13					13:58			28:		
	own Co			0/2	1/4	4/5	0/		1/6	4/		5/1		
	ge field	•		M24		M40	M2		M30	M3		M3		
4th Do	own Co	nver	rsions	0/0	0/1	0/0	3/	3	0/1	3/	3	3/	4	
				1st	2nd	3rd	4t		1st	2n				
_	his Ur				Qtr	Qtr	Qt		Half	Ha		Tot		
	of poss			04:47					10:02			19:		
	own Co			1/3	1/4	0/0	1/		2/7	1/		3/1		
•	ge field	•		U20	U19	U20	U4		U19	U3		U2		
4th Do	own Co	nver	rsions	0/0	0/0	0/0	0/	O	0/0	0/	U	0/	U	

Drive Chart (By Quarter)

5 110				rted	-	Drive	Ended	Consu	med
Team	Qtr	Spot	Time	Obtained	Spot	Time	How Lost	PI-Yds	TOP RZ
MUS	1st	U20	12:00	Kickoff	M40	11:03	Punt	5-40	0:57
MBA	1st	M17	11:03	Punt	U22	08:58	Missed FG	6-61	2:05
MUS	1st	U20	08:58	Missed FG	MOO	06:44 *	TOUCHDOWN	7-80	2:14 #
MBA	1st	M26	06:44	Kickoff	U37	03:38	Missed FG	9-37	3:06
MUS	1st	U20	03:38	Missed FG	U36	02:02	Punt	5-16	1:36
MBA	1st	M30	02:02	Punt	U43	11:21	Downs	7-27	2:41
MUS	2nd	U43	11:21	Downs	M10	07:48 *	FIELD GOAL	11-47	3:33 #
MBA	2nd	M31	07:48	Kickoff	M50	03:49	Punt	6-19	3:59
MUS	2nd	U13	03:49	Punt	U18	03:08	Punt	3-5	0:41
MBA	2nd	M50	03:08	Punt	U44	01:01	Punt	3-6	2:07
MUS	2nd	U03	01:01	Punt	U05	00:00	End of half	3-2	1:01
MBA	3rd	M37	12:00	Kickoff	U12	05:44 *	FIELD GOAL	14-51	6:16 #
MUS	3rd	U20	05:44	Kickoff	MOO	03:31 *	TOUCHDOWN	8-80	2:13 #
MBA	3rd	M43	03:31	Kickoff	U00	11:26 *	TOUCHDOWN	12-57	4:05 #
MUS	4th	U20	11:26	Kickoff	MOO	08:57 *	TOUCHDOWN	6-80	2:29 #
MBA	4th	M26	08:57	Kickoff	M23	07:17	Punt	33	1:40
MUS	4th	U27	07:17	Punt	U30	06:15	Punt	3-3	1:02
MBA	4th	M29	00:00	Punt	M27	06:15	Fumble	02	0:00
MUS	4th	M27	06:15	Fumble	MO3	02:37 *	FIELD GOAL	7-24	3:38 #
MBA	4th	M20	02:37	Kickoff	U00	00:26 *	TOUCHDOWN	12-80	2:11 #
MUS	4th	U50	00:26	Kickoff	U48	00:00	End of half	12	0:26

Defensive Statistics

Defensive Statistics (Final) The Automated ScoreBook

Montgomery Bell Acad vs Memphis Univ. School (Dec 03, 2009 at Cookeville, Tenn.)

##	Montgomery Bell Acad	Solo	Ast	Total	TFL/Yd	s FF	FR-Yds	Int-Yds	BrUp E	lkd	Sack/Yds	QBH
5	Riegle, Joe	6	3	9								
33	Wright,Jhamal	6	3	9							•	
23	Lassing,Fitz	6	2	8	1.0/1						•	
19	Bars,Brad	5	1	6	2.0/6						1/4	
17	Nutkis,Jeff	3	3	6							•	
4	Kay, James	1	5	6	0.5/3						1/3	
57	Caldwell,Connor	1	3	4	0.5/3		•				1/3	1
24	Hughes, De'Ante	1	2	3								
11	Tanner,William	1	2	3								
50	Lucaci, Andrei	2		2	1.0/3							
55	Cain,Bennett	1		1								
62	Hornbuckle, Alex	1		1								
##	Memphis Univ.School S	Solo <i>P</i>	Ast 1	otal T	FL/Yds	FF I	R-Yds	Int-Yds E	BrUp Bl	kd S	Sack/Yds	QBH
51	Martin, Harrison	7	5	12	0.5/1		•		1		•	
41	Wilder,Eli	3	5	8	0.5/1		•		•		•	
6	Thompson, Mitche	6	1	7			•		2		•	
9	Martin,Franklin	6	1	7			•		1		•	
13	Rudolph, Jake	6		6			•		1		•	
25	Gardella, Andrew	3	3	6	1.0/3		•		•		•	
7	Coleman, Wylie	3	2	5								
8	Harris,Sam	1	3	4								
32	Erickson,Zach	1	3	4	0.5/1				1			
42	Stallworth,Quay	1	2	3			1-0		1			
37	Manis, Jason	2		2					•			
18	Kauffman,Christ	2		2					•			
46	Dickinson, Henry	1	1	2								
55	Vergos, Nick		2	2								
47	Jackson,Louis		2	2	0.5/0				•			
49	Furr,Clayton	1		1				•	•			
23	Finney,Landon	1		1					•			
19	Perdzock, Holt		1	1					•			
3	Schaefer,Matt		1	1					•			
					Dai	ctic	inati	on Po	nort			

Participation Report

Participation Report (Final)

The Automated ScoreBook

Montgomery Bell Acad vs Memphis Univ. School (Dec 03, 2009 at Cookeville, Tenn.)

Montgomery Bell Acad: 1-Fletcher, Andrew, 2-Simonis, Aaron, 3-Mobley, Holden, 4-Kay, James, 5-Riegle, Joe, 11-Tanner, William, 17-Nutkis, Jeff, 19-Bars, Brad, 22-Franks, Tyler, 23-Lassing, Fitz, 24-Hughes, De'Ante, 33-Wright, Jhamal, 50-Lucaci, Andrei, 55-Cain, Bennett, 57-Caldwell, Connor, 62-Hornbuckle, Alex, 81-Pruett, Chase.

Memphis Univ.School: 3-Schaefer, Matt, 4-Hill, Hank, 5-Williams, Matt, 6-

Thompson, Mitche, 7-Coleman, Wylie, 8-Harris, Sam, 9-Martin, Franklin, 11-Brunetti, Barry,

13-Rudolph, Jake, 15-Baker, Toby, 16-Baty, Forrest, 17-Sousoulas, John, 18-

Kauffman, Christ, 19-Perdzock, Holt, 20-McBride, Keith, 22-Allmond, Stephon, 23-

Finney, Landon, 25-Gardella, Andrew, 32-Erickson, Zach, 37-Manis, Jason, 38-Bryant, Elliott,

41-Wilder, Eli, 42-Stallworth, Quay, 46-Dickinson, Henry, 47-Jackson, Louis, 49-

Furr, Clayton, 51-Martin, Harrison, 55-Vergos, Nick, 86-Crenshaw, Bryan.

Box Score

Box Score (Final)

Montgomery Bell Acad vs Memphis Univ. School (Dec 03, 2009 at Cookeville, Tenn.)

```
Score by Quarters
Montgomery Bell Acad 0 0 3 14 - 17
                                            Record: (9-5)
Memphis Univ.School. 7 3 7 10 - 27
                                           Record: (13-0)
Scoring Summary:
1st 06:44 MUS - Hill, Hank 19 yd pass from Brunetti, Barry (Kauffman, Christ kick), 7-80 2:14, MBA 0
2nd 07:48 MUS - Kauffman, Christ 27 yd field goal, 11-47 3:33, MBA 0 - MUS 10
3rd 05:44 MBA - Fletcher, Andrew 29 yd field goal, 14-51 6:16, MBA 3 - MUS 10
   03:31 MUS - McBride, Keith 7 yd run (Kauffman, Christ kick), 8-80 2:13, MBA 3 - MUS 17
4th 11:26 MBA - Lassing, Fitz 9 yd run (Fletcher, Andrew kick), 12-57 4:05, MBA 10 - MUS 17
   08:57 MUS - Crenshaw, Bryan 5 yd pass from Brunetti, Barry (Kauffman, Christ kick), 6-80 2:29,
MBA 10 - MUS 24
    02:37 MUS - Kauffman, Christ 20 yd field goal, 7-24 3:38, MBA 10 - MUS 27
    00:26 MBA - Lassing, Fitz 3 yd run (Fletcher, Andrew kick), 12-80 2:11, MBA 17 - MUS 27
                                   MBA
                                            MUS
                                   21
FIRST DOWNS.....
                                            20
RUSHES-YARDS (NET).....
                                42-198
                                         31-142
PASSING YDS (NET).....
                                   141
                                            242
Passes Att-Comp-Int..... 27-15-0
                                        26-20-0
TOTAL OFFENSE PLAYS-YARDS.....
                                69-339
                                         57-384
Fumble Returns-Yards.....
                                   0-0
                                           0 - 0
                                   3-7
                                          1--2
Punt Returns-Yards.....
Kickoff Returns-Yards.....
                                5-132
                                          1-19
                                 0 - 0
                                          0 - 0
Interception Returns-Yards....
                              3-42.0
                                        4-34.8
Punts (Number-Avg).....
Fumbles-Lost.....
                                 2-1
                                          0 - 0
Penalties-Yards.....
                                 4-24
                                          4-29
Possession Time.....
                                28:10
                                         19:50
Third-Down Conversions...... 5 of 15 3 of 10
Fourth-Down Conversions..... 3 of 4
                                       0 of 0
Red-Zone Scores-Chances.....
                                  3-3
                                           5-5
Sacks By: Number-Yards.....
                                  2-10
                                            0 - 0
RUSHING: Montgomery Bell Acad-Lassing, Fitz 25-126; Tanner, William 3-46;
Simonis, Aaron 8-23; Franks, Tyler 5-19; TEAM 1-minus 16. Memphis
Univ.School-McBride, Keith 19-147; Allmond, Stephon 2-10; Bryant, Elliott 1-minus
3; TEAM 3-minus 5; Brunetti, Barry 6-minus 7.
PASSING: Montgomery Bell Acad-Simonis, Aaron 15-27-0-141. Memphis
Univ.School-Brunetti,Barry 20-26-0-242.
RECEIVING: Montgomery Bell Acad-Mobley, Holden 7-82; Tanner, William 4-30;
Bars, Brad 2-13; Pruett, Chase 1-10; Lassing, Fitz 1-6. Memphis
Univ.School-Hill, Hank 6-76; Allmond, Stephon 5-59; Crenshaw, Bryan 3-21;
McBride, Keith 3-20; Williams, Matt 2-50; Bryant, Elliott 1-16.
INTERCEPTIONS: Montgomery Bell Acad-None. Memphis Univ.School-None.
FUMBLES: Montgomery Bell Acad-TEAM 1-0; Tanner, William 1-1. Memphis
Univ.School-None.
Stadium: Tucker Stadium
                              Attendance: 0
Kickoff time: 7:07
                      End of Game: 9:34
                                             Total elapsed time: 2:27
Officials: Referee: Gerald Parrish; Umpire: Tony Fondren; Linesman: Steve Phillips;
Line judge: Don Holsinger; Back judge: Mich. Anderson; Field judge: ECO J. Weaver;
Scorer: Layman/Morris;
Temperature: 38
                      Wind: WNW at 6 Weather: Cloudy
Offensive MVP: #11 Barry Brunetti (MUS)
Defensive MVP: #51 Harrison Martin (MUS)
Montgomery Bell Acad vs Memphis Univ. School (Dec 03, 2009 at Cookeville, Tenn.)
```

SACKS (UA-A): Montgomery Bell Acad-Bars, Brad 1-0; Caldwell, Connor 0-1; Kay, James 0-1. Memphis Univ.School-None.

TACKLES (UA-A): Montgomery Bell Acad-Wright, Jhamal 6-3; Riegle, Joe 6-3; Lassing, Fitz 6-2; Bars, Brad 5-1; Nutkis, Jeff 3-3; Kay, James 1-5; Caldwell, Connor 1-3; Tanner, William 1-2; Hughes, De'Ante 1-2; Lucaci, Andrei 2-0; Hornbuckle, Alex 1-0; Cain, Bennett 1-0. Memphis Univ.School-Martin, Harrison 7-5; Wilder, Eli 3-5; Martin, Franklin 6-1; Thompson, Mitche 6-1; Rudolph, Jake 6-0; Gardella, Andrew 3-3; Coleman, Wylie 3-2; Harris, Sam 1-3; Erickson, Zach 1-3; Stallworth, Quay 1-2; Manis, Jason 2-0; Kauffman, Christ 2-0; Dickinson, Henry 1-1; Jackson, Louis 0-2; Vergos, Nick 0-2; Finney, Landon 1-0; Furr, Clayton 1-0; Schaefer, Matt 0-1; Perdzock, Holt 0-1.

Player participation:

Montgomery Bell Acad: 1-Fletcher, Andrew, 2-Simonis, Aaron, 3-Mobley, Holden, 4-Kay, James, 5-Riegle, Joe, 11-Tanner, William,

17-Nutkis, Jeff, 19-Bars, Brad, 22-Franks, Tyler, 23-Lassing, Fitz, 24-Hughes, De'Ante, 33-Wright, Jhamal, 50-Lucaci, Andrei,

55-Cain, Bennett, 57-Caldwell, Connor, 62-Hornbuckle, Alex, 81-Pruett, Chase.

Memphis Univ.School: 3-Schaefer, Matt, 4-Hill, Hank, 5-Williams, Matt, 6-Thompson, Mitche, 7-Coleman, Wylie, 8-Harris, Sam,

9-Martin, Franklin, 11-Brunetti, Barry, 13-Rudolph, Jake, 15-Baker, Toby, 16-Baty, Forrest, 17-Sousoulas, John, 18-Kauffman, Christ,

19-Perdzock, Holt, 20-McBride, Keith, 22-Allmond, Stephon, 23-Finney, Landon, 25-Gardella, Andrew, 32-Erickson, Zach, 37-Manis, Jason,

38-Bryant, Elliott, 41-Wilder, Eli, 42-Stallworth, Quay, 46-Dickinson, Henry, 47-Jackson, Louis, 49-Furr, Clayton, 51-Martin, Harrison,

55-Vergos, Nick, 86-Crenshaw, Bryan.

Play-by-Play Summary

Play-by-Play Summary The Automated ScoreBook

Montgomery Bell Acad vs Memphis Univ.School (Dec 03, 2009 at Cookeville, Tenn.) 1st Quarter

Fletcher, Andrew kickoff 59 yards to the MUS1, Williams, Matt return 19 yards to the MUS20

(Bars, Brad).

Mus 1-10 at Mus20 Brunetti, Barry pass complete to Allmond, Stephon for 20 yards to the MUS40, **1ST DOWN MUS**, out-of-bounds (Riegle, Joe).

Mus 1-10 at Mus40 Brunetti, Barry pass complete to Allmond, Stephon for 12 yards to the MBA48, **1ST DOWN MUS**, out-of-bounds (Wright, Jhamal).

Mus 1-10 at Mba48 McBride, Keith rush for 5 yards to the MBA43, out-of-bounds (Wright, Jhamal).

Mus 2-5 at Mba43 PENALTY MUS false start 4 yards to the MBA47.

Mus 2-9 at Mba47 Brunetti, Barry sacked for loss of 4 yards to the MUS49 (Bars, Brad), *PENALTY MUS illegal procedure declined*.

Mus 3-13 at Mus49 Brunetti, Barry pass complete to Hill, Hank for 11 yards to the MBA40, out-of-bounds (Nutkis, Jeff).

Mus 4-2 at Mba40 Timeout Memphis Univ. School, clock 11:11.

Mus 4-2 at Mba40 Baker, Toby punt 28 yards to the MBA12, Tanner, William return 5 yards to the MBA17 (Manis, Jason).

Drive: 5 plays, 40 yards, TOP 00:57

Mba 1-10 at Mba17 MONTGOMERY BELL ACAD drive start at 11:03.

Mba 1-10 at Mba17 Tanner, William rush for 23 yards to the MBA40, 1ST DOWN MBA, out-of-bounds

(Martin, Harrison), PENALTY MUS personal foul 15 yards to the MUS45, 1ST DOWN MBA.

Mba 1-10 at Mus45 1st and 10.

Mba 1-10 at Mus45 Tanner, William rush for 24 yards to the MUS21, **1ST DOWN MBA**, out-of-bounds (Rudolph, Jake).

Mba 1-10 at Mus21 Lassing, Fitz rush for no gain to the MUS21 (Martin, Harrison).

Mba 2-10 at Mus21 Simonis, Aaron rush for loss of 2 yards to the MUS23 (Erickson, Zach; Martin, Harrison).

Mba 3-12 at Mus23 Simonis, Aaron pass complete to Bars, Brad for 1 yard to the MUS22 (Coleman, Wylie).

Mba 4-11 at Mus22 Fletcher, Andrew field goal attempt from 38 MISSED - wide right, spot at MUS20, clock 08:58.

Drive: 6 plays, 61 yards, TOP 02:05

Mus 1-10 at Mus20 MEMPHIS UNIV.SCHOOL drive start at 08:58.

Mus 1-10 at Mus20 McBride, Keith rush for 2 yards to the MUS22 (Lassing, Fitz).

Mus 2-8 at Mus22 Brunetti, Barry pass complete to Williams, Matt for 24 yards to the MUS46, **1ST DOWN MUS**, out-of-bounds (Wright, Jhamal).

Mus 1-10 at Mus46 Brunetti, Barry pass complete to Hill, Hank for 2 yards to the MUS48, out-of-bounds (Wright, Jhamal).

Mus 2-8 at Mus48 Brunetti, Barry pass complete to Crenshaw, Bryan for 5 yards to the MBA47 (Kay, James; Caldwell, Connor).

Mus 3-3 at Mba47 McBride, Keith rush for 7 yards to the MBA40, **1ST DOWN MUS** (Hornbuckle, Alex).

Mus 1-10 at Mba40 McBride, Keith rush for 21 yards to the MBA19, **1ST DOWN MUS** (Riegle, Joe; Wright, Jhamal).

Mus 1-10 at Mba19 Brunetti, Barry pass complete to Hill, Hank for 19 yards to the MBA0, **1ST DOWN MUS**, TOUCHDOWN, clock 06:44.

Kauffman, Christ kick attempt good.

Memphis Univ. School 7, Montgomery Bell Acad 0

Drive: 7 plays, 80 yards, TOP 02:14

Sousoulas, John kickoff 58 yards to the MBA2, Tanner, William return 24 yards to the MBA26

(Finney, Landon).

Mba 1-10 at Mba26 MONTGOMERY BELL ACAD drive start at 06:44.

Mba 1-10 at Mba26 Simonis, Aaron pass complete to Mobley, Holden for 10 yards to the MBA36, **1ST DOWN MBA** (Thompson, Mitche).

Mba 1-10 at Mba 36 Lassing, Fitz rush for 19 yards to the MUS45, **1ST DOWN MBA** (Thompson, Mitche).

Mba 1-10 at Mus45 Lassing, Fitz rush for 2 yards to the MUS43 (Martin, Harrison; Gardella, Andrew).

Mba 2-8 at Mus43 Simonis, Aaron pass complete to Tanner, William for 11 yards to the MUS32, **1ST DOWN MBA** (Martin, Harrison).

Mba 1-10 at Mus32 Lassing, Fitz rush for 5 yards to the MUS27 (Wilder, Eli; Jackson, Louis).

Mba 2-5 at Mus27 Simonis, Aaron pass incomplete to Mobley, Holden.

Mba 3-5 at Mus27 Simonis, Aaron rush for 4 yards to the MUS23 (Rudolph, Jake), *PENALTY MBA holding 10 yards to the MUS33*.

Mba 3-11 at Mus33 3rd and 11.

Mba 3-11 at Mus33 PENALTY MBA false start 4 yards to the MUS37.

Mba 3-15 at Mus37 Simonis, Aaron pass incomplete to Tanner, William.

Fletcher, Andrew field goal attempt from 53 MISSED - short, spot at MUS20, clock 03:38. Mba 4-15 at Mus37 Drive: 9 plays, 37 yards, TOP 03:06 MEMPHIS UNIV.SCHOOL drive start at 03:38. Mus 1-10 at Mus20 Mus 1-10 at Mus20 McBride, Keith rush for 8 yards to the MUS28 (Kay, James; Tanner, William). Mus 2-2 at Mus28 McBride, Keith rush for 6 yards to the MUS34, 1ST DOWN MUS, out-of-bounds (Wright, Jhamal; Hughes, De'Ante). Brunetti, Barry pass incomplete to Hill, Hank, QB hurry by Caldwell, Connor. Mus 1-10 at Mus34 Mus 2-10 at Mus34 Brunetti, Barry pass incomplete to Allmond, Stephon. Brunetti, Barry pass complete to McBride, Keith for 2 yards to the MUS36 (Lassing, Fitz). Mus 3-10 at Mus34 Baker, Toby punt 38 yards to the MBA26, Tanner, William return 4 yards to the MBA30 Mus 4-8 at Mus 36 (Perdzock, Holt; Schaefer, Matt). Drive: 5 plays, 16 yards, TOP 01:36 Mba 1-10 at Mba 30 MONTGOMERY BELL ACAD drive start at 02:02. Simonis, Aaron rush for 12 yards to the MBA42, 1ST DOWN MBA (Martin, Franklin). Mba 1-10 at Mba30 Mba 1-10 at Mba42 PENALTY MBA false start 5 yards to the MBA37.

Simonis, Aaron rush for 3 yards to the MBA40 (Harris, Sam; Coleman, Wylie).

Lassing, Fitz rush for no gain to the MUS28 (Coleman, Wylie, Martin, Harrison).

Lassing, Fitz rush for 32 yards to the MUS28, 1ST DOWN MBA, out-of-bounds (Wilder, Eli).

Drive: 4 plays, 42 yards, TOP 02:41

Mba 1-15 at Mba37

Mba 2-12 at Mba40

Mba 1-10 at Mus28

Memphis Univ. School 7, Montgomery Bell Acad 0

```
2nd Quarter
Mba 2-10 at Mus28 Start of 2nd quarter, clock 12:00.
Mba 2-10 at Mus28 Simonis, Aaron rush for 1 yard to the MUS27 (Martin, Harrison).
Mba 3-9 at Mus27 Simonis, Aaron pass incomplete to Bars, Brad (Thompson, Mitche).
Mba 4-9 at Mus27TEAM rush for loss of 6 yards to the MUS33, fumble by TEAM recovered by MBA Beckner, Jack at
MUS43.
                   Drive: 7 plays, 27 yards, TOP 02:41
Mus 1-10 at Mus43 MEMPHIS UNIV. SCHOOL drive start at 11:21.
Mus 1-10 at Mus43 Brunetti, Barry pass complete to Bryant, Elliott for 16 yards to the MBA41, 1ST DOWN
MUS (Lassing, Fitz).
Mus 1-10 at Mba41Brunetti, Barry pass complete to Hill, Hank for 9 yards to the MBA32, out-of-bounds (Nutkis, Jeff).
Mus 2-1 at Mba32Brunetti, Barry rush for 2 yards to the MBA30, 1ST DOWN MUS (Cain, Bennett).
Mus 1-10 at Mba30Brunetti, Barry pass complete to Hill, Hank for 11 yards to the MBA19, 1ST DOWN
MUS (Nutkis, Jeff; Lassing, Fitz).
Mus 1-10 at Mba19Bryant, Elliott rush for loss of 3 yards to the MBA22 (Lucaci, Andrei).
Mus 2-13 at Mba22Brunetti, Barry pass complete to Allmond, Stephon for 8 yards to the MBA14
(Riegle, Joe; Hughes, De'Ante).
Mus 3-5 at Mba14Brunetti, Barry pass complete to McBride, Keith for 9 yards to the MBA5, 1ST DOWN
MUS (Lassing, Fitz).
Mus 1-G at Mba05McBride, Keith rush for 1 yard to the MBA4 (Bars, Brad).
Mus 2-G at MbaO4Timeout Memphis Univ. School, clock 08:34.
Mus 2-G at MbaO4Brunetti, Barry pass incomplete to McBride, Keith.
Mus 3-G at Mba04Brunetti, Barry sacked for loss of 6 yards to the MBA10 (Kay, James; Caldwell, Connor).
Mus 4-G at Mba10Kauffman, Christ field goal attempt from 27 GOOD, clock 07:48.
                   Memphis Univ. School 10, Montgomery Bell Acad 0
                   Drive: 11 plays, 47 yards, TOP 03:33
                   Kauffman, Christ kickoff 50 yards to the MBA10, Tanner, William return 21 yards to the MBA31
(Kauffman, Christ).
Mba 1-10 at Mba31MONTGOMERY BELL ACAD drive start at 07:48.
Mba 1-10 at Mba31Lassing, Fitz rush for 6 yards to the MBA37 (Martin, Harrison).
Mba 2-4 at Mba37Lassing, Fitz rush for 3 yards to the MBA40 (Wilder, Eli).
          at Mba40Lassing, Fitz rush for 2 yards to the MBA42, 1ST DOWN MBA (Harris, Sam; Erickson, Zach).
Mba 1-10 at Mba42Simonis, Aaron pass complete to Mobley, Holden for 8 yards to the 50 yardline (Martin, Franklin).
Mba 2-2
         at Mba50Lassing, Fitz rush for no gain to the 50 yardline (Martin, Harrison).
Mba 3-2
          at Mba50Lassing, Fitz rush for no gain to the 50 yardline (Wilder, Eli; Gardella, Andrew).
Mba 4-2
          at Mba50Timeout Montgomery Bell Acad, clock 03:55.
Mba 4-2 at Mba50Lassing, Fitz punt 37 yards to the MUS13, fair catch by Baty, Forrest.
                   Drive: 6 plays, 19 yards, TOP 03:59
Mus 1-10 at Mus13 MEMPHIS UNIV. SCHOOL drive start at 03:49.
Mus 1-10 at Mus13McBride, Keith rush for 7 yards to the MUS20 (Lassing, Fitz; Bars, Brad).
Mus 2-3
          at Mus20 Brunetti, Barry pass incomplete to Allmond, Stephon.
Mus 3-3
          at Mus20 Brunetti, Barry rush for loss of 2 yards to the MUS18 (Bars, Brad).
Mus 4-5 at Mus18 Baker, Toby punt 32 yards to the 50 yardline, fair catch by Tanner, William.
                   Drive: 3 plays, 5 yards, TOP 00:41
Mba 1-10 at Mba50MONTGOMERY BELL ACAD drive start at 03:08.
Mba 1-10 at Mba50Tanner, William rush for loss of 1 yard to the MBA49 (Wilder, Eli; Jackson, Louis).
Mba 2-11 at Mba49Franks, Tyler rush for 6 yards to the MUS45 (Wilder, Eli).
Mba 3-5 at Mus45 Franks, Tyler rush for 1 yard to the MUS44 (Coleman, Wylie).
Mba 4-4 at Mus44 Timeout Montgomery Bell Acad, clock 01:10.
Mba 4-4 at Mus44 Lassing, Fitz punt 41 yards to the MUS3, downed.
                   Drive: 3 plays, 6 yards, TOP 02:07
Mus 1-10 at Mus03 MEMPHIS UNIV. SCHOOL drive start at 01:01.
Mus 1-10 at Mus03TEAM rush for loss of 1 yard to the MUS2.
Mus 2-11 at Mus02 Brunetti, Barry rush for no gain to the MUS2 (Kay, James).
```

Mus 4-8 at Mus05 End of half, clock 00:00.

Drive: 3 plays, 2 yards, TOP 01:01

Mus 3-11 at Mus02Timeout Memphis Univ.School, clock 00:12. Mus 3-11 at Mus02 PENALTY MBA Encroachment 5 yards to the MUS7.

Mus 3-6 at Mus07 TEAM rush for loss of 2 yards to the MUS5.

Memphis Univ. School 10, Montgomery Bell Acad 0

3rd Quarter

```
Mus 4-8 at Mus05
                      Start of 3rd quarter, clock 12:00.
                   Drive: 3 plays, 2 yards, TOP 01:01
                   Kauffman, Christ kickoff 89 yards to the MBA6, Tanner, William return 31 yards to the MBA37
(Kauffman, Christ).
Mba 1-10 at Mba37
                      MONTGOMERY BELL ACAD drive start at 12:00.
Mba 1-10 at Mba37
                      Lassing, Fitz rush for 11 yards to the MBA48, 1ST DOWN MBA (Thompson, Mitche).
Mba 1-10 at Mba48
                      Simonis, Aaron pass complete to Mobley, Holden for 4 yards to the MUS48 (Rudolph, Jake).
Mba 2-6 at Mus48
                      Franks, Tyler rush for 3 yards to the MUS45 (Coleman, Wylie).
Mba 3-3 at Mus45
                      Simonis, Aaron rush for 5 yards to the MUS40, 1ST DOWN
MBA (Martin, Harrison; Dickinson, Henry).
Mba 1-10 at Mus40
                      Lassing, Fitz rush for 2 yards to the MUS38 (Martin, Harrison).
                      Lassing, Fitz rush for 7 yards to the MUS31 (Thompson, Mitche; Stallworth, Quay).
Mba 2-8 at Mus38
Mba 3-1 at Mus31
                      Lassing, Fitz rush for 7 yards to the MUS24, 1ST DOWN MBA (Vergos, Nick; Harris, Sam).
Mba 1-10 at Mus24
                      Franks, Tyler rush for 8 yards to the MUS16 (Martin, Franklin; Stallworth, Quay).
Mba 2-2 at Mus16
                      Simonis, Aaron pass incomplete to Mobley, Holden.
                      Lassing, Fitz rush for 4 yards to the MUS12, 1ST DOWN MBA (Dickinson, Henry).
Mba 3-2 at Mus16
Mba 1-10 at Mus12
                      Lassing, Fitz rush for no gain to the MUS12 (Wilder, Eli; Martin, Harrison).
Mba 2-10 at Mus12
                      Simonis, Aaron rush for no gain to the MUS12 (Erickson, Zach).
Mba 3-10 at Mus12
                      Simonis, Aaron pass incomplete to Tanner, William (Rudolph, Jake).
Mba 4-10 at Mus12
                      Fletcher, Andrew field goal attempt from 29 GOOD, clock 05:44.
                   Memphis Univ. School 10, Montgomery Bell Acad 3
                   Drive: 14 plays, 51 yards, TOP 06:16
                   Fletcher, Andrew kickoff 60 yards to the MUSO, touchback.
Mus 1-10 at Mus20
                      MEMPHIS UNIV.SCHOOL drive start at 05:44.
Mus 1-10 at Mus20
                      Brunetti, Barry pass complete to Crenshaw, Bryan for 11 yards to the MUS31, 1ST DOWN
MUS (Hughes, De'Ante).
Mus 1-10 at Mus31
                      Brunetti, Barry pass incomplete to Crenshaw, Bryan.
Mus 2-10 at Mus31
                      Brunetti, Barry pass complete to Allmond, Stephon for 14 yards to the MUS45, 1ST DOWN
MUS (Tanner, William).
Mus 1-10 at Mus45
                      McBride, Keith rush for 6 yards to the MBA49 (Caldwell, Connor; Kay, James).
Mus 2-4 at Mba49
                      McBride, Keith rush for 14 yards to the MBA35, 1ST DOWN MUS (Riegle, Joe).
Mus 1-10 at Mba35
                      Brunetti, Barry pass complete to Williams, Matt for 26 yards to the MBA9, 1ST DOWN
MUS (Tanner, William; Nutkis, Jeff).
Mus 1-G at Mba09
                      PENALTY MUS false start 5 yards to the MBA14.
Mus 1-G at Mba14
                      McBride, Keith rush for 7 yards to the MBA7 (Wright, Jhamal).
Mus 2-G at Mba07
                      McBride, Keith rush for 7 yards to the MBAO, TOUCHDOWN, clock 03:31.
                   Kauffman, Christ kick attempt good.
                   Memphis Univ. School 17, Montgomery Bell Acad 3
                   Drive: 8 plays, 80 yards, TOP 02:13
                   Kauffman, Christ kickoff 49 yards to the MBA11, Wright, Jhamal return 32 yards to the MBA43,
out-of-bounds (Thompson, Mitche).
Mba 1-10 at Mba43
                      MONTGOMERY BELL ACAD drive start at 03:31.
Mba 1-10 at Mba43
                      Lassing, Fitz rush for 9 yards to the MUS48 (Martin, Franklin).
Mba 2-1 at Mus48
                      Lassing, Fitz rush for 2 yards to the MUS46, 1ST DOWN MBA (Erickson, Zach; Vergos, Nick).
Mba 1-10 at Mus46
                      Timeout Montgomery Bell Acad, clock 02:38.
                      Simonis, Aaron pass complete to Mobley, Holden for no gain to the MUS46
Mba 1-10 at Mus46
(Wilder, Eli; Gardella, Andrew).
Mba 2-10 at Mus46
                      Simonis, Aaron pass complete to Tanner, William for 11 yards to the MUS35, 1ST DOWN
MBA (Martin, Franklin).
                      Simonis, Aaron pass incomplete to Tanner, William.
Mba 1-10 at Mus35
                      Franks, Tyler rush for 1 yard to the MUS34 (Stallworth, Quay).
Mba 2-10 at Mus35
Mba 3-9 at Mus34
                      Simonis, Aaron pass complete to Bars, Brad for 12 yards to the MUS22, 1ST DOWN
MBA (Rudolph, Jake).
Mba 1-10 at Mus22
                      Lassing, Fitz rush for 1 yard to the MUS21 (Gardella, Andrew).
Mba 2-9 at Mus21
                      Simonis, Aaron rush for no gain to the MUS21 (Furr, Clayton).
                   Drive: 9 plays, 36 yards, TOP 04:05
```

Memphis Univ. School 17, Montgomery Bell Acad 3

4th Quarter

```
Mba 3-9 at Mus21
                      Start of 4th quarter, clock 12:00.
Mba 3-9
          at Mus21
                      Simonis, Aaron pass incomplete to Bars, Brad (Erickson, Zach).
Mba 4-9 at Mus21
                      Timeout Montgomery Bell Acad, clock 11:52.
                      Simonis, Aaron pass complete to Mobley, Holden for 12 yards to the MUS9, 1ST DOWN MBA.
Mba 4-9 at Mus21
Mba 1-G at Mus09
                      Lassing, Fitz rush for 9 yards to the MUSO, TOUCHDOWN, clock 11:26.
                  Fletcher, Andrew kick attempt good.
                  Memphis Univ. School 17, Montgomery Bell Acad 10
                  Drive: 12 plays, 57 yards, TOP 04:05
                  Fletcher, Andrew kickoff 60 yards to the MUSO, touchback.
Mus 1-10 at Mus20
                      MEMPHIS UNIV.SCHOOL drive start at 11:26.
Mus 1-10 at Mus20
                      McBride, Keith rush for 39 yards to the MBA41, 1ST DOWN MUS (Riegle, Joe; Nutkis, Jeff).
                      Brunetti, Barry pass incomplete to Allmond, Stephon, PENALTY MUS illegal procedure 5 yards to
Mus 1-10 at Mba41
the MBA46, NO PLAY.
Mus 1-15 at Mba46
                      Brunetti, Barry pass complete to McBride, Keith for 9 yards to the MBA37 (Caldwell, Connor).
Mus 2-6 at Mba37
                      Brunetti, Barry pass complete to Hill, Hank for 24 yards to the MBA13, 1ST DOWN
MUS (Nutkis, Jeff).
Mus 1-10 at Mba13
                      McBride, Keith rush for 3 yards to the MBA10 (Lucaci, Andrei).
Mus 2-7 at Mba10
                      Brunetti, Barry pass complete to Allmond, Stephon for 5 yards to the MBA5, out-of-bounds
(Wright, Jhamal).
Mus 3-2 at Mba05
                      Brunetti, Barry pass complete to Crenshaw, Bryan for 5 yards to the MBAO, 1ST DOWN MUS,
TOUCHDOWN, clock 08:57.
                  Kauffman, Christ kick attempt good.
                  Memphis Univ. School 24, Montgomery Bell Acad 10
                  Drive: 6 plays, 80 yards, TOP 02:29
                  Kauffman, Christ kickoff 58 yards to the MBA2, Tanner, William return 24 yards to the MBA26, out-
of-bounds (Manis, Jason).
                      MONTGOMERY BELL ACAD drive start at 08:57.
Mba 1-10 at Mba26
Mba 1-10 at Mba26
                      Lassing, Fitz rush for no gain to the MBA26 (Rudolph, Jake).
Mba 2-10 at Mba26
                      Lassing, Fitz rush for loss of 3 yards to the MBA23 (Gardella, Andrew).
Mba 3-13 at Mba23
                      Simonis, Aaron pass incomplete to Tanner, William (Stallworth, Quay).
Mba 4-13 at Mba23
                      Lassing, Fitz punt 48 yards to the MUS29, Baty, Forrest return -2 yards to the MUS27
(Riegle, Joe).
                  Drive: 3 plays, minus 3 yards, TOP 01:40
Mus 1-10 at Mus27
                      MEMPHIS UNIV.SCHOOL drive start at 07:17.
Mus 1-10 at Mus27
                      McBride, Keith rush for no gain to the MUS27 (Riegle, Joe).
Mus 2-10 at Mus27
                      Brunetti, Barry pass incomplete to Hill, Hank.
Mus 3-10 at Mus27
                      Brunetti, Barry rush for 3 yards to the MUS30, out-of-bounds.
Mus 4-7 at Mus30
                      Baker, Toby punt 41 yards to the MBA29, Tanner, William return 0 yards to the MBA29, fumble
by Tanner, William recovered by MUS Stallworth, Quay at MBA27.
                  Drive: 3 plays, 3 yards, TOP 01:02
Mus 1-10 at Mba27
                      MEMPHIS UNIV.SCHOOL drive start at 06:15.
                      McBride, Keith rush for 10 yards to the MBA17, 1ST DOWN MUS (Riegle, Joe).
Mus 1-10 at Mba27
Mus 1-10 at Mba17
                      McBride, Keith rush for 1 yard to the MBA16 (Bars, Brad).
Mus 2-9 at Mba16
                      Allmond, Stephon rush for 9 yards to the MBA7, 1ST DOWN MUS, out-of-bounds
(Wright, Jhamal; Kay, James).
                      McBride, Keith rush for 4 yards to the MBA3 (Lassing, Fitz).
Mus 1-G at Mba07
Mus 2-G at Mba03
                      Allmond, Stephon rush for 1 yard to the MBA2 (Riegle, Joe).
Mus 3-G at Mba02
                      McBride, Keith rush for loss of 1 yard to the MBA3 (Lassing, Fitz).
Mus 4-G at Mba03
                      Timeout Memphis Univ. School, clock 02:40.
                      Kauffman, Christ field goal attempt from 20 GOOD, clock 02:37.
Mus 4-G at Mba03
                  Memphis Univ. School 27, Montgomery Bell Acad 10
                  Drive: 7 plays, 24 yards, TOP 03:38
                  Kauffman, Christ kickoff 60 yards to the MBAO, touchback.
Mba 1-10 at Mba20
                      MONTGOMERY BELL ACAD drive start at 02:37.
Mba 1-10 at Mba20
                      Simonis, Aaron pass complete to Mobley, Holden for 14 yards to the MBA34, 1ST DOWN
MBA (Rudolph, Jake).
Mba 1-10 at Mba34
                      Simonis, Aaron pass incomplete to Mobley, Holden (Martin, Harrison).
Mba 2-10 at Mba34
                      Simonis, Aaron pass complete to Mobley, Holden for 34 yards to the MUS32, 1ST DOWN
MBA (Martin, Franklin).
Mba 1-10 at Mus32
                      Simonis, Aaron pass incomplete to Tanner, William.
Mba 2-10 at Mus32
                      Simonis, Aaron pass incomplete to Bars, Brad (Martin, Franklin).
Mba 3-10 at Mus32
                      Simonis, Aaron pass complete to Tanner, William for 5 yards to the MUS27 (Thompson, Mitche).
```

Simonis, Aaron pass complete to Pruett, Chase for 10 yards to the MUS17, 1ST DOWN Mba 4-5 at Mus27 MBA (Harris, Sam). Mba 1-10 at Mus17 Simonis, Aaron pass complete to Tanner, William for 3 yards to the MUS14 (Thompson, Mitche). Mba 2-7 at Mus14 Simonis, Aaron pass incomplete to Tanner, William (Thompson, Mitche). Mba 3-7 at Mus14 Simonis, Aaron pass complete to Lassing, Fitz for 6 yards to the MUS8 (Gardella, Andrew). Lassing, Fitz rush for 5 yards to the MUS3, 1ST DOWN MBA (Martin, Franklin). Mba 4-1 at Mus08 Mba 1-G at Mus03 Lassing, Fitz rush for 3 yards to the MUSO, TOUCHDOWN, clock 00:26. Fletcher, Andrew kick attempt good. Memphis Univ. School 27, Montgomery Bell Acad 17 Drive: 12 plays, 80 yards, TOP 02:11

Fletcher, Andrew kickoff 10 yards to the 50 yardline, on-side kick, recovered by MUS on 50

yardline.

Mus 1-10 at Mus50 MEMPHIS UNIV.SCHOOL drive start at 00:26. Mus 1-10 at Mus50 TEAM rush for loss of 2 yards to the MUS48. Mus 2-12 at Mus48 End of game, clock 00:00.

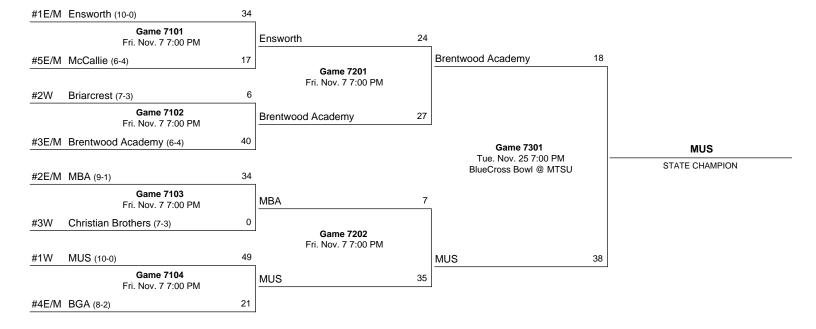
Drive: 1 plays, minus 2 yards, TOP 00:26

FINAL SCORE

Memphis Univ. School 27, Montgomery Bell Acad 17

November 7 - November 25, 2008 -





Notes:

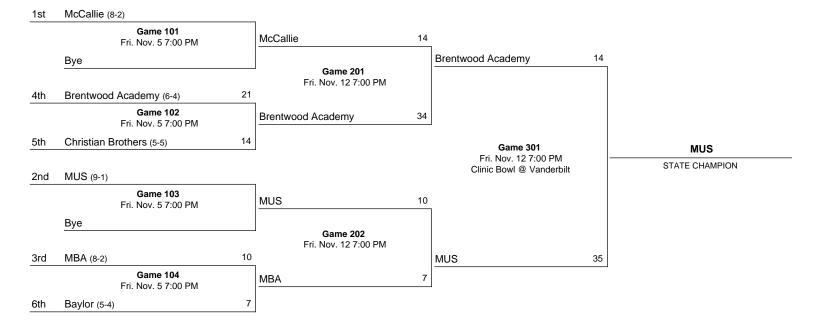


November 4 - November 19, 2005 -





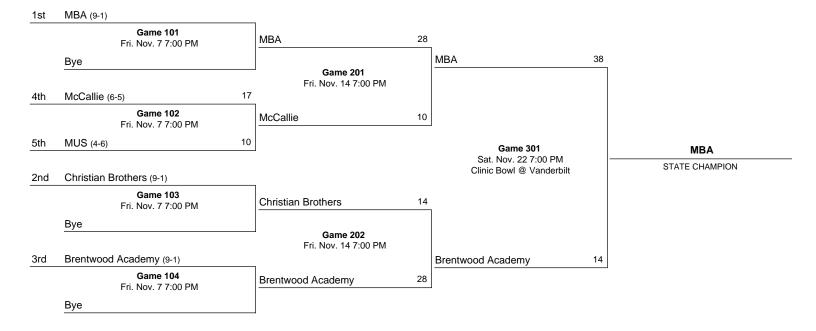




Notes:

November 7 - November 22, 2003 -





Notes:

Box Score

Box Score (Final)

Brentwood Academy vs Montgomery Bell Acad (Nov 22, 2003 at Nashville, TN)

Scoring Summary:

	BA	MBA
FIRST DOWNS	12	23
RUSHES-YARDS (NET)	26-147	43-178
PASSING YDS (NET)	68	335
Passes Att-Comp-Int	17-5-1	27-23-0
TOTAL OFFENSE PLAYS-YARDS	43-215	70-513
Fumble Returns-Yards	0 - 0	0-0
Punt Returns-Yards	0 - 0	4-69
Kickoff Returns-Yards	5-87	1-21
Interception Returns-Yards	0 - 0	1-0
Punts (Number-Avg)	5-42.0	0-0.0
Fumbles-Lost	0 - 0	4-2
Penalties-Yards	5-20	2-20
Possession Time	19:51	28:09
Third-Down Conversions	4 of 10	8 of 11
Fourth-Down Conversions	0 of 1	2 of 2
Red-Zone Scores-Chances	0-1	6-7
Sacks By: Number-Yards	1-6	1-10

RUSHING: Brentwood Academy-TOWNSEND, Theo 15-88; HOLBERT, David 6-47; GRIFFIN, Tyler 5-12. Montgomery Bell Acad-SNYDER, Andy 15-102; KOBAN, Michael 21-76; SANTI, Tom 2-7; JOHNSON, McGavoc 1-minus 3; FISHER, Michael 4-minus 4.

PASSING: Brentwood Academy-GRIFFIN, Tyler 5-17-1-68. Montgomery Bell Acad-FISHER, Michael 22-26-0-302; FRENCH, Brad 1-1-0-33.

RECEIVING: Brentwood Academy-BUCK, Chris 2-47; TURNER, Barry 2-8; REALL, Scottie 1-13. Montgomery Bell Acad-FRENCH, Brad 9-166; SANTI, Tom 4-35; KOBAN, Michael 2-59; PETTUS, Scott 2-25; FISHER, Michael 1-33; JACQUES, Matthew 1-10; BURNS, Ryan 1-8; GARNES, Justin 1-4; TIPTON, Hughes 1-1; SNYDER, Andy 1-minus 6.

INTERCEPTIONS: Brentwood Academy-None. Montgomery Bell Acad-JACQUES, Matthew 1-0.

FUMBLES: Brentwood Academy-None. Montgomery Bell Acad-KOBAN, Michael 2-1; FRENCH, Brad 1-1; JACQUES, Matthew 1-0.

Stadium: Vanderbilt Stadium Attendance: 14500

Kickoff time: 6:00p End of Game: 8:10p Total elapsed time: 2:10

Officials: Referee: Jack Crews; Umpire: Freddie Rich; Linesman: Dan Holt;

Line judge: Mike Malone; Back judge: Bob Pack; Scorer: Jerome Dooley;

Temperature: Wind: Weather:

Brentwood Academy vs Montgomery Bell Acad (Nov 22, 2003 at Nashville, TN)

SACKS (UA-A): Brentwood Academy-MURPHY, Terrell 1-0. Montgomery Bell Acad-MORGAN, Charlie 1-0.

TACKLES (UA-A): Brentwood Academy-CASON, Parker 5-9; WALSH, J.T. 3-6; TURNER, Barry 2-7; BURRIS, Stephen 1-8; BUTLER, Josh 3-4; WILLIS, Kyle 2-5; SLAY, Chris 3-3; HOLBERT, David 2-4; WILCHER, J.P. 4-0; BUCK, Chris 2-2; MURPHY, Terrell 1-3; TOWNSEND, Tremay 1-1; FORTE, Nick 0-2; LITTLE, Bruce 0-2; GRIFFIN, Tyler 0-2; MWIZERWA, Moses 1-0; RALLS, Brian 1-0; BEKI, Yoseph 0-1; GARRETT, John 0-1. Montgomery Bell Acad-HUME, Chad 4-4; NOEL, Lee 3-3; MORGAN, Charlie 3-2; PILKERTON, Jay 0-5; BECKNER, Jim 4-0; BROWN, Luke 2-2; SLOAN, Benson 1-2; BUBIS, Matt 0-3; HAURY, Clay 1-1; HAHNFELDT, Bryan 0-2; TIPTON, Hughes 0-2; KOBAN, Michael 0-2; CARNEY, Drew 1-0; DAWSON, Lewis 0-1; CRUMBO, Jed 0-1.

Montgomery Bell Acad

CB 5 JACQUES, Matthew

Game Starters:

Brentwood Academy

DICII	CWOC	a neadelly	1101109	, OIIIC	ery berr neda
POS	##	OFFENSE	POS	##	OFFENSE
SE	8	REALL, Scottie	QB	12	FISHER, Michael
$_{ m LT}$	76	HESTER, Justin	RB	19	KOBAN,Michael
LG	59	GRIGGS, William	WR	10	FRENCH, Brad
C	52	HEWETT, Trevor	WR	2	GARNES, Justin
RG	71	BURRIS, Stephen	TE	6	SANTI, Tom
RT	70	FORTE, Nick	WR	3	PETTUS, Scott
TE	99	TURNER, Barry	C	63	EDWARDS,Leonard
QB	2	GRIFFIN, Tyler	$_{ m LT}$	74	BIRDSONG, Joseph
FB	23	HOLBERT, David	LG	57	MacDONALD,Sam
TB	1	TOWNSEND, Theo	RG	59	GLUCK,Jonathan
FL	80	BUCK, Chris	RT	54	BARNES, Matthew
POS		DEFENSE	POS		DEFENSE
DE	23	HOLBERT, David	T		HAURY,Clay
$_{ m LT}$		MURPHY, Terrell	DE		TIPTON, Hughes
N		FORTE, Nick	DE		BUBIS,Matt
RT		BUTLER, Josh	LB		MORGAN,Charlie
DE	99	TURNER, Barry	LB		NOEL,Lee
LB	56	WALSH, J.T.	LB		PILKERTON, Jay
LB	44	CASON, Parker	LB	19	KOBAN,Michael
FS	2	GRIFFIN, Tyler	SS	9	DAWSON,Lewis
SS	10	WILLIS, Kyle	WS		SLOAN,Benson
CB	24	LITTLE, Bruce	CB	17	CRUMBO, Jed

Player participation:

47 SLAY, Chris

СВ

Brentwood Academy: 5-FORD, Tyree, 12-GARRETT, John, 21-TOWNSEND, Tremay, 48-MWIZERWA, Moses, 60-BEKI, Yoseph, 81-RALLS, Brian, 85-WILCHER, J.P., 92-PALMER, Hunter.

Montgomery Bell Acad: 7-BURNS,Ryan, 13-BROWN,Luke, 16-BECKNER,Jim, 20-HARPER,David, 22-HAHNFELDT,Bryan, 31-CARNEY,Drew, 33-JOHNSON,McGavoc, 34-HUME,Chad, 40-SNYDER,Andy.

Scoring Summary

Scoring Summary (Final)
The Automated ScoreBook

Brentwood Academy vs Montgomery Bell Acad (Nov 22, 2003 at Nashville, TN)

Brentwood Academy (10-2) vs. Montgomery Bell Acad (11-1)

Date: Nov 22, 2003 Site: Nashville, TN Stadium: Vanderbilt Stadium

Attendance: 14500

Scoring Summary:

1st 04:40 MBA - HAHNFELDT, Bryan 22 yd field goal 11 plays, 54 yards, TOP 3:59, BA 0 - MBA 3 01:45 BA - TOWNSEND, Theo 33 yd run (PALMER, Hunter kick) 3 plays, 46 yards, TOP 0:58, BA 7 - MBA 3 2nd 08:37 MBA - KOBAN, Michael 1 yd run (HAHNFELDT, Bryan kick) 12 plays, 78 yards, TOP 5:01, BA 7 - MBA 10 05:03 MBA - FISHER, Michael 1 yd run (HAHNFELDT, Bryan kick) 5 plays, 68 yards, TOP 1:57, BA 7 - MBA 17 00:23 MBA - FISHER, Michael 1 yd run (HAHNFELDT, Bryan kick) 8 plays, 31 yards, TOP 2:53, BA 7 - MBA 24 3rd 08:34 MBA - TIPTON, Hughes 1 yd pass from FISHER, Michael (HAHNFELDT, Bryan kick) 8 plays, 80 yards, TOP 3:26, BA 7 - MBA 31 03:35 BA - TOWNSEND, Theo 28 yd run (PALMER, Hunter kick) 10 plays, 80 yards, TOP 4:59, BA 14 - MBA 31 4th 07:29 MBA - GARNES, Justin 4 yd pass from FISHER, Michael (HAHNFELDT, Bryan kick) 13 plays, 82 yards, TOP 4:39, BA 14 - MBA 38

Kickoff time: 6:00p End of Game: 8:10p Total elapsed time: 2:10 Officials: Referee: Jack Crews; Umpire: Freddie Rich; Linesman: Dan Holt; Line judge: Mike Malone; Back judge: Bob Pack; Scorer: Jerome Dooley; Temperature: Wind: Weather:

Team Statistics

Team Statistics (Final)
The Automated ScoreBook

Brentwood Academy vs Montgomery Bell Acad (Nov 22, 2003 at Nashville, TN)

	BA	MBA
FIRST DOWNS	12	23
Rushing	7	11
Passing	4	11
Penalty	1	1
Rushing Attempts	26	43
Yards Gained Rushing	173	188
Yards Lost Rushing	26	10
NET YARDS RUSHING	147	178
NET YARDS PASSING	68	335
Passes Attempted	17	27
Passes Completed	5	23
Had Intercepted	1	0
TOTAL OFFENSIVE PLAYS	43	70
TOTAL NET YARDS	215	513
Average Gain Per Play	5.0	7.3
Fumbles: Number-Lost	0-0	4-2
Penalties: Number-Yards	5-20	2-20
Number of Punts-Yards	5-210	0-0
Average Per Punt	42.0	0.0
Punt Returns: Number-Yards	0 - 0	4-69
Kickoff Returns: Number-Yards.	5-87	1-21
Interceptions: Number-Yards	0 - 0	1-0
Fumble Returns: Number-Yards	0 - 0	0-0
Miscellaneous Yards	0	0
Possession Time	19:51	28:09
Third-Down Conversions	4 of 10	8 of 11
Fourth-Down Conversions	0 of 1	2 of 2
Red-Zone Scores-Chances	0-1	6-7
Sacks By: Number-Yards	1-6	1-10

Individual Statistics

Individual Statistics (Final)
The Automated ScoreBook

Brentwood Academy vs Montgomery Bell Acad (Nov 22, 2003 at Nashville, TN)

Brentwood Academy

Field goal attempts

Rushing	No	Gair	ı Lo	oss	Ne	t T	D	Lg	Αv	g
TOWNSEND, Theo	15			16				33		
HOLBERT, David	6 5	47		0			0	16		
GRIFFIN, Tyler	26			10 26	_		0	6 33	2.	
Totals	20	173	5	∠0	14	. /	2	33	5.	/
Passing	Att	-Cmr)-I1	nt :	Yds	TD :	Lc	ng	Sck	
GRIFFIN, Tyler	:	17-5-	-1		68	0		28	1	
Totals	-	L7-5-	-1		68	0		28	1	
Receiving	No	o. 3	ds	•	TD I	ong				
BUCK, Chris		2	47		0	28				
TURNER, Barry		2	8		0	7				
REALL,Scottie		1	13		0	13				
Totals		5	68		0	28				
Punting	No	o. 3	ds	i	Avg	Lon	g	In	20	
PALMER, Hunter		5 2	210	4:	 2.0	4	 9		1	
Totals		5 2	210	4	2.0	4	9		1	
	1	unts	3	Ki	ckof	fs	I	nte	erce	pt
All Returns	No.	.Yds	Lg	No	. Yds	.Lg	N	io.	Yds.	Lg
BUCK, Chris	0	0	0	3	69	24		0	0	0
FORD, Tyree	0	0	0	1	10	10		0	0	0
GRIFFIN, Tyler	0	0	0	1	8	8		0	0	0
Totals	0	0	0	5	87	24		0	0	0

Montgomery Bell Acad

Rushing	No	Gain	Los	s 1	let	TD	Lg	Avg
SNYDER, Andy	15	103		1 :	L02	0	21	6.8
KOBAN,Michael	21	76		0	76			3.6
	2			0	7			3.5
JOHNSON, McGavoc	1	0		3			0	-3.0
FISHER,Michael	4	2		6	-4	2	1	-1.0
Totals	43	188	1	.0 2	L78	3	21	4.1
Passing	Att	-Cmp	-Int	Yd:	s TI) L	ong	Sck
FISHER, Michael	:	 26-22-	 -0	302	2 2	 2	 52	1
FRENCH, Brad		1-1-0			3 ()	33	0
Totals		27-23-	-0	33!	5 2	2	52	1
Receiving	No	o. Yo	ds	TD	Loi	ng		
FRENCH, Brad		9 16	 66	0		 13		
SANTI, Tom			35			±3 20		
KOBAN, Michael			59			52		
PETTUS, Scott			25			15		
FISHER, Michael			33			33		
JACQUES, Matthew				0		10		
BURNS, Ryan			8	0		8		
GARNES, Justin		1	4	1		4		
TIPTON, Hughes		1	1	1		1		
SNYDER, Andy			-6	0		0		
Totals	2	23 33	35	2	į	52		
	No	o. Yo	ds	Avg	y Lo	ong	In	20
Totals		0	0	0.0)	0		0
All Returns		Punts .Yds.1						_

All Returns								erce Yds. 	_
JACQUES, Matthew	4	69	32	0	0	0	1	0	0
SNYDER, Andy	0	0	0	1	21	21	0	0	0
Totals	4	69	32	1	21	21	1	0	0

Field goal attempts

HAHNFELDT, Bryan 1st 04:40 22 yds - Good

FUMBLES: Brentwood Academy-None. Montgomery Bell Acad-KOBAN, Michael 2-1; JACQUES, Matthew 1-0; FRENCH, Brad 1-1.

Drive Chart

Drive Chart (Final)

Brentwood Academy vs Montgomery Bell Acad (Nov 22, 2003 at Nashville, TN)

		1	Drive	Starte	i		Drive	Ended		Cons	umed
Team				Obta:				How L		Pl-Yds	
BA			12:00				08:39			5-20	
BA	1st	B19	04:34	Kick	off	B19	03:29	Punt		3-0	01:05
BA	1st	M46	02:43	Fumb!	le	M00	01:45	*TOUCH	IDOWN	3-46	00:58
BA	2nd	B27	08:30	Kick	off	B32	07:00	Punt		3-5	01:30
BA	2nd	B27	04:57			B30				3-3	01:41
BA	2nd	B23	00:16	Kick	off	B42	12:00	End c		2-19	00:16
BA	3rd	B20	08:34	Kick	off	M00	03:35	*TOUCH	IDOWN	10-80	04:59
BA	3rd	B30	01:19	Fumb.	le	В37	00:08	Punt		4-7	01:11
BA	4th	B25	07:23	Kick	off	M35	03:05	Inter	ception	n 10-40	04:18#
MBA	1st	M41	08:39	Punt		в05		*FIELD			03:59#
MBA	1st	M41	03:29	Punt		M46	02:43	Fumbl	.e	2-5	00:46
MBA	1st	M22	01:38	Kick	off	B00	08:37	*TOUCH	IDOWN	2-5 12-78 5-68	05:01#
MBA	2nd	M32	07:00	Punt		B00	05:03	*TOUCH	IDOWN	5-68	01:57#
MBA	2nd	B31	03:16			B00	00:23	*TOUCH	IDOWN	8-31	02:53#
MBA	3rd	M20	12:00	Kick	off	B00	08:34	*TOUCH	IDOWN	8-80	03:26#
MBA	3rd	M20	03:35	Kick	off	B30	01:19	Fumbl	.e	6-50	02:16
MBA	3rd	M18	00:08	Punt		B00	07:29	*TOUCH	IDOWN	13-82	04:39#
MBA	4th	M20	03:05	Inte	ception	n B10	00:00	End c	of half	6-70	03:05#
ва				1st	2nd	3rd	4th	1st	2nd		
				Qtr	Qtr	~			Half		
Time of	posse										
3rd Down	Con	versi	ons	0/2	0/2	3/4	1/2	0/4	4/6	4/10	
Avg Field	d Pos	sitio	n	B31	B25	B25	B25	B28	B25	B27	
4th Down						0/0	0/1	0/0	0/1	0/1	
MBA				1st	2nd	3rd	4th	1st	2nd		
				Qtr					Half	Total	
Time of				06:30	08:13	05:50	07:36	14:43	13:26	28:09	
3rd Down					5/5				3/4	8/11	
Avg Field	d Pos	sitio	n	M34	M50	M19	M20	M41	M19	M31	
4th Down						0/0	1/1	1/1	1/1	2/2	

Drive Chart (By Quarter)

		Drive S	tarted	;	Drive E	Ended	Cons	umed
						How Lost		
BA						Punt		
MBA	1st M41	08:39	Punt	B05	04:40	*FIELD GOAL	11-54	03:59#
BA	1st B19	04:34	Kickoff	B19	03:29	Punt	3-0	01:05
MBA	1st M41	03:29	Punt	M46	02:43	Fumble	2-5	00:46
BA	1st M46	02:43	Fumble	M00	01:45	*TOUCHDOWN	3-46	00:58
MBA	1st M22	01:38	Kickoff	B00	08:37	*TOUCHDOWN	12-78	05:01#
D.7	0 a D 0 7	00.20	V: -1 E-E	חמת	07.00	Punt	2 F	01.20
BA	2nd B27							
MBA	2nd M32		Punt			*TOUCHDOWN		
BA	2nd B27		Kickoff			Punt		
MBA	2nd B31		Punt			*TOUCHDOWN	8-31	02:53#
BA	2nd B23	00:16	Kickoff	B42	12:00	End of half	2-19	00:16
MBA	3rd M20	12:00	Kickoff	B00	08:34	*TOUCHDOWN	8-80	03:26#
BA	3rd B20		Kickoff			*TOUCHDOWN		04:59
MBA	3rd M20		Kickoff			Fumble		
BA	3rd B30		Fumble			Punt		
MBA	3rd M18	00:08	Punt	В00	07:29	*TOUCHDOWN	13-82	04:39#
BA	4th B25	07:23	Kickoff	M35	03:05	Interception	10-40	04:18#
	4th M20		Interception			End of half		

Defensive Statistics

Defensive Statistics (Final) The Automated ScoreBook

Brentwood Academy vs Montgomery Bell Acad (Nov 22, 2003 at Nashville, TN)

	entwood Academy Player	Solo	Ast 	Tot	TFL/Yds	FF	FR-Yd	Intc	PD	Blkd	Sack/Yds	QН
44	CASON,Parker	5	9	14	1.0/3		1-0				/	
56	WALSH, J.T.	3	6	9		1	1-0				/	
99	TURNER, Barry	2	7	9	1.0/6						/	•
71	BURRIS,Stephen	1	8	9	0.5/1						/	
50	BUTLER, Josh	3	4	7	•						/	
10	WILLIS,Kyle	2	5	7	•						/	
47	SLAY,Chris	3	3	6	•	2					/	
23	HOLBERT, David	2	4	6	0.5/0						/	
85	WILCHER, J.P.	4		4							/	
80	BUCK, Chris	2	2	4					1		/	
33	MURPHY, Terrell	1	3	4	1.0/6						1/6	
21	TOWNSEND, Tremay	1	1	2							/	
24	LITTLE,Bruce		2	2							/	
70	FORTE, Nick		2	2							/	•
2	GRIFFIN, Tyler		2	2							/	
81	RALLS,Brian	1		1							/	
48	MWIZERWA, Moses	1		1							/	
60	BEKI,Yoseph		1	1							/	
12	GARRETT, John		1	1							/	•
		-										
	ntgomery Bell Aca		3	m-+	mm /v-1		ED V4	T	DD.	D11-4	al- /3/4-	077
	ntgomery Bell Aca Player	ad Solo 	Ast	Tot	TFL/Yds	FF	FR-Yd	Intc	PD	Blkd	Sack/Yds	QН
##	_		Ast 4	Tot 	TFL/Yds	FF 	FR-Yd	Intc 	PD 	Blkd	Sack/Yds /	Он
## 34	Player	Solo			TFL/Yds 1.5/6	FF	FR-Yd	Intc 	PD 	Blkd 	Sack/Yds / /	QH
## 34 47	Player HUME, Chad	Solo 4	4	8		FF 	FR-Yd	Intc	PD	Blkd 	Sack/Yds / / / 1/10	QH
## 34 47 42	Player HUME, Chad NOEL, Lee	Solo 4 3	 4 3	8 6	1.5/6	FF 	FR-Yd	Intc 	· ·	Blkd 	/ /	ОН
## 34 47 42 32	Player HUME, Chad NOEL, Lee MORGAN, Charlie	Solo 4 3	4 3 2	8 6 5	1.5/6	FF	FR-Yd	Intc	· · · · · · · · · · · · · · · · · · ·	Blkd 	/ /	QH
## 34 47 42 32 16	Player HUME, Chad NOEL, Lee MORGAN, Charlie PILKERTON, Jay	Solo 4 3 3 .	4 3 2 5	8 6 5 5	1.5/6 1.0/10	FF	FR-Yd	Intc	· · · · · · · · · · · · · · · · · · ·	Blkd 	/ /	QH
## 34 47 42 32 16 13	Player HUME, Chad NOEL, Lee MORGAN, Charlie PILKERTON, Jay BECKNER, Jim	\$\ \text{Solo} \\ \ \ \ \ \ \ \ \ \ \ \ \ \ \ \ \ \	4 3 2 5	8 6 5 5 4	1.5/6 1.0/10	FF	FR-Yd	Intc	· · · · · · · · · · · · · · · · · · ·	Blkd 	/ /	QH
## 34 47 42 32 16 13	Player HUME, Chad NOEL, Lee MORGAN, Charlie PILKERTON, Jay BECKNER, Jim BROWN, Luke	\$\ \ \ \ \ \ \ \ \ \ \ \ \ \ \ \ \ \ \	4 3 2 5	8 6 5 5 4 4	1.5/6 1.0/10	FF	FR-Yd	Intc		Blkd 	/ /	QH
## 34 47 42 32 16 13 11 50	Player HUME, Chad NOEL, Lee MORGAN, Charlie PILKERTON, Jay BECKNER, Jim BROWN, Luke SLOAN, Benson	\$\ \ \ \ \ \ \ \ \ \ \ \ \ \ \ \ \ \ \	4 3 2 5 2	8 6 5 5 4 4	1.5/6 1.0/10	FF	FR-Yd	Intc		Blkd 	/ /	QH
## 34 47 42 32 16 13 11 50 49	Player HUME, Chad NOEL, Lee MORGAN, Charlie PILKERTON, Jay BECKNER, Jim BROWN, Luke SLOAN, Benson BUBIS, Matt	**Solo	4 3 2 5 2 2 3	8 6 5 5 4 4 3 3	1.5/6 1.0/10	FF	FR-Yd	Intc		Blkd 	/ /	QH
## 34 47 42 32 16 13 11 50 49 91	Player HUME, Chad NOEL, Lee MORGAN, Charlie PILKERTON, Jay BECKNER, Jim BROWN, Luke SLOAN, Benson BUBIS, Matt HAURY, Clay	\$010 4 3 3 4 2 1	4 3 2 5 2 2 2 3	8 6 5 5 4 4 3 3	1.5/6 1.0/10 1.0/1 1.0/8	FF	FR-Yd	Intc		Blkd 	/ /	QH
## 34 47 42 32 16 13 11 50 49 91 19	Player HUME, Chad NOEL, Lee MORGAN, Charlie PILKERTON, Jay BECKNER, Jim BROWN, Luke SLOAN, Benson BUBIS, Matt HAURY, Clay TIPTON, Hughes	\$010 4 3 3 4 2 1	4 3 2 5 2 2 3 1	8 6 5 5 4 4 3 3 2 2	1.5/6 1.0/10 1.0/1 1.0/8	FF	FR-Yd	Intc		Blkd 	/ /	QH
## 34 47 42 32 16 13 11 50 49 91 19 22	Player HUME, Chad NOEL, Lee MORGAN, Charlie PILKERTON, Jay BECKNER, Jim BROWN, Luke SLOAN, Benson BUBIS, Matt HAURY, Clay TIPTON, Hughes KOBAN, Michael	\$010 4 3 3 4 2 1	4 3 2 5 2 2 3 1 2	8 6 5 5 4 4 3 3 2 2	1.5/6 1.0/10 1.0/1 1.0/8	FF	FR-Yd	Intc		Blkd	/ /	QH
## 34 47 42 32 16 13 11 50 49 91 19 22	Player HUME, Chad NOEL, Lee MORGAN, Charlie PILKERTON, Jay BECKNER, Jim BROWN, Luke SLOAN, Benson BUBIS, Matt HAURY, Clay TIPTON, Hughes KOBAN, Michael HAHNFELDT, Bryan	solo 4 3 3 . 4 2 1 . 1	4 3 2 5 2 2 3 1 2 2	8 6 5 5 4 4 3 3 2 2 2	1.5/6 1.0/10 1.0/1 1.0/8	FF	FR-Yd	Intc		Blkd	/ /	QH
## 34 47 42 32 16 13 11 50 49 91 19 22 31 9	Player HUME, Chad NOEL, Lee MORGAN, Charlie PILKERTON, Jay BECKNER, Jim BROWN, Luke SLOAN, Benson BUBIS, Matt HAURY, Clay TIPTON, Hughes KOBAN, Michael HAHNFELDT, Bryan CARNEY, Drew	solo 4 3 3 . 4 2 1 . 1	4 3 2 5 2 2 3 1 2 2 2	8 6 5 5 4 4 3 3 2 2 2 2	1.5/6 1.0/10 1.0/1 1.0/8	FF	FR-Yd	Intc		Blkd	/ /	QH
## 34 47 42 32 16 13 11 50 49 91 19 22 31 9	Player HUME, Chad NOEL, Lee MORGAN, Charlie PILKERTON, Jay BECKNER, Jim BROWN, Luke SLOAN, Benson BUBIS, Matt HAURY, Clay TIPTON, Hughes KOBAN, Michael HAHNFELDT, Bryan CARNEY, Drew DAWSON, Lewis	solo 4 3 3 . 4 2 1 . 1	4 3 2 5 2 2 3 1 2 2 2 2	8 6 5 5 4 4 3 3 2 2 2 2 1	1.5/6 1.0/10 1.0/1 1.0/8	FF	FR-Yd	Intc		Blkd	/ /	QH
## 34 47 42 32 16 13 11 50 49 91 19 22 31 9	Player HUME, Chad NOEL, Lee MORGAN, Charlie PILKERTON, Jay BECKNER, Jim BROWN, Luke SLOAN, Benson BUBIS, Matt HAURY, Clay TIPTON, Hughes KOBAN, Michael HAHNFELDT, Bryan CARNEY, Drew DAWSON, Lewis CRUMBO, Jed	## solo 4 3 3 4 2 1 . . 1 	4 3 2 5 2 2 3 1 2 2 2 2	8 6 5 5 4 4 3 3 2 2 2 2 1	1.5/6 1.0/10 1.0/1 1.0/8	FF	FR-Yd	Intc		Blkd	/ /	QH

Quickie Statistics

Quickie Statistics (Final)

Brentwood Academy vs Montgomery Bell Acad (Nov 22, 2003 at Nashville, TN)

	BA	MBA
Score	14	38
FIRST DOWNS	12	23
RUSHES-YARDS (NET)	26-147	43-178
PASSING YDS (NET)	68	335
Passes Att-Comp-Int	17-5-1	27-23-0
TOTAL OFFENSE PLAYS-YARDS	43-215	70-513
Fumble Returns-Yards	0-0	0-0
Punt Returns-Yards	0-0	4-69
Kickoff Returns-Yards	5-87	1-21
Interception Returns-Yards	0-0	1-0
Punts (Number-Avg)	5-42.0	0-0.0
Fumbles-Lost	0-0	4-2
Penalties-Yards	5-20	2-20
Possession Time	19:51	28:09
Third-Down Conversions	4 of 10	8 of 11
Fourth-Down Conversions	0 of 1	2 of 2
Red-Zone Scores-Chances	0-1	6-7

Brentwood Academy

Montgomery Bell Acad

Rushing TOWNSEND, Theo HOLBERT, David	No Yds TD Lg Avg 15 88 2 33 5.9 6 47 0 16 7.8	Rushing SNYDER,Andy KOBAN,Michael	21 76	0 21 6.8 1 9 3.6
GRIFFIN, Tyler	5 12 0 6 2.4	SANTI, Tom JOHNSON, McGavoc	1 -3	0 6 3.5 0 0 -3.0
Passing GRIFFIN,Tyler	AttCmpInt Yds TD Lng 17-5-1 68 0 28	Passing FISHER,Michael FRENCH,Brad	AttCmpInt 26-22-0 1-1-0	Yds TD Lng 302 2 52 33 0 33
Receiving	No. Yds TD Long	Receiving	No. Yds	- 3
BUCK,Chris	2 47 0 28	FRENCH, Brad	9 166	
TURNER, Barry	2 8 0 7	SANTI, Tom	4 35	
REALL,Scottie	1 13 0 13	KOBAN, Michael	2 59	
		PETTUS, Scott	2 25	0 15
Punting PALMER,Hunter	No. Avg Long I20 5 42.0 49 1	Punting	No. Av	g Long I20
Punt returns	No. Yds TD Long	Punt returns JACQUES, Matthew	No. Yds 4 69	TD Long 0 32
Kick returns BUCK,Chris GRIFFIN,Tyler	No. Yds TD Long 3 69 0 24 1 8 0 8	Kick returns SNYDER,Andy	No. Yds 1 21	TD Long 0 21

Team	Qtr Time	Scoring play	Conversion	Plays-Yards	TOP	BA - MBA
MBA	1st 04:40	HAHNFELDT,Bryan 22 yd field goal		11-54	3:59	0 - 3
BA	1st 01:45	TOWNSEND, Theo 33 yd run	PALMER, Hunter kick	3-46	0:58	7 - 3
MBA	2nd 08:37	KOBAN, Michael 1 yd run	HAHNFELDT,Bryan kick	12-78	5:01	7 - 10
MBA	2nd 05:03	FISHER, Michael 1 yd run	HAHNFELDT,Bryan kick	5-68	1:57	7 - 17
MBA	2nd 00:23	FISHER, Michael 1 yd run	HAHNFELDT,Bryan kick	8-31	2:53	7 - 24
MBA	3rd 08:34	TIPTON, Hughes 1 yd pass from FISHER, Michael	HAHNFELDT,Bryan kick	8-80	3:26	7 - 31
BA	3rd 03:35	TOWNSEND, Theo 28 yd run	PALMER, Hunter kick	10-80	4:59	14 - 31
MBA	4th 07:29	GARNES, Justin 4 yd pass from FISHER, Michael	HAHNFELDT,Bryan kick	13-82	4:39	14 - 38

Participation Report

Participation Report (Final) The Automated ScoreBook

Brentwood Academy vs Montgomery Bell Acad (Nov 22, 2003 at Nashville, TN)

Brentwood Academy Montgomery Bell Acad POS ## OFFENSE POS ## OFFENSE 8 REALL, Scottie QB 12 FISHER, Michael SE 76 HESTER, Justin RB 19 KOBAN, Michael LT59 GRIGGS, William WR 10 FRENCH, Brad T.G 52 HEWETT, Trevor WR 2 GARNES, Justin C 71 BURRIS, Stephen TE 6 SANTI, Tom RG 70 FORTE, Nick WR 3 PETTUS, Scott TE 99 TURNER, Barry 63 EDWARDS, Leonard C QB 2 GRIFFIN, Tyler LT 74 BIRDSONG, Joseph LG 57 MacDONALD, Sam FB 23 HOLBERT, David RG 59 GLUCK, Jonathan 1 TOWNSEND, Theo TB FL80 BUCK, Chris RT 54 BARNES, Matthew POS ## DEFENSE POS ## DEFENSE 23 HOLBERT, David 49 HAURY, Clay DE 91 TIPTON, Hughes 33 MURPHY, Terrell LTDE 50 BUBIS, Matt 70 FORTE, Nick Ν RT 50 BUTLER, Josh LB 42 MORGAN, Charlie DE 99 TURNER, Barry LB 47 NOEL, Lee 56 WALSH, J.T. LB 32 PILKERTON, Jay LB 44 CASON, Parker LB 19 KOBAN, Michael FS 2 GRIFFIN, Tyler SS 9 DAWSON, Lewis SS 10 WILLIS, Kyle WS 11 SLOAN, Benson CB 24 LITTLE, Bruce CB 17 CRUMBO, Jed 47 SLAY, Chris CB CB 5 JACQUES, Matthew

Brentwood Academy: 5-FORD, Tyree, 12-GARRETT, John, 21-TOWNSEND, Tremay, 48-MWIZERWA, Moses, 60-BEKI, Yoseph, 81-RALLS, Brian, 85-WILCHER, J.P., 92-PALMER, Hunter.

Montgomery Bell Acad: 7-BURNS,Ryan, 13-BROWN,Luke, 16-BECKNER,Jim, 20-HARPER,David, 22-HAHNFELDT,Bryan, 31-CARNEY,Drew, 33-JOHNSON,McGavoc, 34-HUME,Chad, 40-SNYDER,Andy.

Play-by-Play Summary (1st Quarter)

```
MBA wins toss and defers. BA will receive.
 B 1-10 B40
             MBA ball on MBA40.
                 HAHNFELDT, Bryan kickoff 60 yards to the BAO, touchback.
 B 1-10 B20
             TOWNSEND, Theo rush for 3 yards to the BA23 (HAURY, Clay; TIPTON, Hughes).
 B 2-7 B23
             HOLBERT, David rush for 8 yards to the BA31, 1ST DOWN BA (SLOAN, Benson; HUME, Chad).
             TOWNSEND, Theo rush for loss of 2 yards to the BA29 (TIPTON, Hughes; NOEL, Lee).
 B 1-10 B31
             GRIFFIN, Tyler rush for 6 yards to the BA35 (PILKERTON, Jay; HUME, Chad).
 B 2-12 B29
 B 3-6 B35
B 4-1 B40
             GRIFFIN, Tyler rush for 5 yards to the BA40 (PILKERTON, Jay; KOBAN, Michael).
            PALMER, Hunter punt 37 yards to the MBA23, JACQUES, Matthew return 18 yards to
             the MBA41 (BUTLER, Josh).
----- 5 plays, 20 yards, TOP 03:21 -----
                 MONTGOMERY BELL ACAD drive start at 08:39 (1st).
     M 1-10 M41
     M 1-10 M41
                 FISHER, Michael pass complete to KOBAN, Michael for 7 yards to the MBA48
                 (WILLIS, Kyle; SLAY, Chris).
     M 2-3 M48
                 KOBAN, Michael rush for 2 yards to the 50 yardline (LITTLE, Bruce; CASON, Parker).
     M 3-1 M50
                 KOBAN, Michael rush for no gain to the 50 yardline (BURRIS, Stephen; WALSH, J.T.).
     M 4-1 M50
                 KOBAN, Michael rush for 3 yards to the BA47, 1ST DOWN MBA (WALSH, J.T.; SLAY, Chris).
     M 1-10 B47
                 FISHER, Michael pass complete to FRENCH, Brad for 23 yards to the BA24,
                 1ST DOWN MBA (WILLIS, Kyle; LITTLE, Bruce).
     M 1-10 B24
                 FISHER, Michael pass incomplete to KOBAN, Michael.
                 FISHER, Michael pass complete to FRENCH, Brad for 17 yards to the BA7,
     M 2-10 B24
                 1ST DOWN MBA (CASON, Parker).
     M 1-G B07
                 KOBAN, Michael rush for 2 yards to the BA5 (MURPHY, Terrell; GRIFFIN, Tyler).
     M 2-G B05
                 FISHER, Michael pass incomplete to SANTI, Tom.
     M 3-G B05
                 FISHER, Michael rush for no gain to the BA5 (BUTLER, Josh).
                 {\tt HAHNFELDT}, {\tt Bryan} field goal attempt from 22 GOOD, clock 04:40.
     M 4-G B05
                        _____
                        BRENTWOOD ACADEMY 0, MONTGOMERY BELL ACAD 3
                        ----- 11 plays, 54 yards, TOP 03:59 -----
                 HAHNFELDT, Bryan kickoff 51 yards to the BA9, FORD, Tyree return 10 yards
                 to the BA19 (BUBIS, Matt; HAHNFELDT, Bryan).
 B 1-10 B19
             BRENTWOOD ACADEMY drive start at 04:34 (1st).
             TOWNSEND, Theo rush for no gain to the BA19 (BROWN, Luke).
 B 1-10 B19
 B 2-10 B19
             GRIFFIN, Tyler pass incomplete to BUCK, Chris.
 B 3-10 B19
             GRIFFIN, Tyler pass incomplete (KOBAN, Michael).
 B 4-10 B19
             PALMER, Hunter punt 46 yards to the MBA35, JACQUES, Matthew return 0 yards to the MBA35,
             fumble by JACQUES, Matthew recovered by MBA JACQUES, Matthew at MBA41.
----- 3 plays, 0 yards, TOP 01:05 -----
     M 1-10 M41
                 MONTGOMERY BELL ACAD drive start at 03:29 (1st), MBA ball on MBA41.
                 FISHER, Michael pass complete to SANTI, Tom for 6 yards to the MBA47
     M 1-10 M41
                 (HOLBERT, David; BEKI, Yoseph).
     M 2-4 M47
                PENALTY MBA false start 5 yards to the MBA42.
     M 2-9 M42
                FISHER, Michael pass complete to FRENCH, Brad to the MBA46, fumble forced
                 by SLAY, Chris, fumble by FRENCH, Brad recovered by BA CASON, Parker at MBA46.
----- 2 plays, 11 yards, TOP 00:46 -----
 B 1-10 M46 BRENTWOOD ACADEMY drive start at 02:43 (1st).
            HOLBERT, David rush for 9 yards to the MBA37 (NOEL, Lee).
 B 1-10 M46
 B 2-1 M37
             HOLBERT, David rush for 4 yards to the MBA33, 1ST DOWN BA (HUME, Chad).
 B 1-10 M33
             TOWNSEND, Theo rush for 33 yards to the MBAO, 1ST DOWN BA, TOUCHDOWN, clock 01:45.
              PALMER, Hunter kick attempt good.
                        _____
                        BRENTWOOD ACADEMY 7, MONTGOMERY BELL ACAD 3
                        _____
----- 3 plays, 46 yards, TOP 00:58 -----
             PALMER, Hunter kickoff 59 yards to the MBA1, SNYDER, Andy return 21 yards to
              the MBA22 (MWIZERWA, Moses).
     M 1-10 M22
                 MONTGOMERY BELL ACAD drive start at 01:38 (1st).
     M 1-10 M22
                 KOBAN, Michael rush for 3 yards to the MBA25 (CASON, Parker).
                 FISHER, Michael pass complete to SANTI, Tom for 20 yards to the MBA45, 1ST DOWN MBA.
     M 2-7 M25
     M 1-10 M45 KOBAN, Michael rush for 3 yards to the MBA48 (CASON, Parker; TURNER, Barry).
     M 2-7 M48
                 KOBAN, Michael rush for 3 yards to the BA49 (WALSH, J.T.; BUTLER, Josh).
                        =======END OF 1st QUARTER=======
                        BRENTWOOD ACADEMY 7, MONTGOMERY BELL ACAD 3
                        _____
```

Play-by-Play Summary (2nd quarter)

M 1-10 B19

```
M 3-4 B49
                 Start of 2nd quarter, clock 12:00.
     M 3-4 B49
                 FISHER, Michael pass complete to FRENCH, Brad for 11 yards to the BA38,
                 1ST DOWN MBA (BUCK, Chris).
     M 1-10 B38
                 FISHER, Michael pass complete to FRENCH, Brad for 6 yards to the BA32
                 (WILCHER, J.P.).
     M 2-4 B32
                 KOBAN, Michael rush for 3 yards to the BA29 (CASON, Parker).
     M 3-1 B29
                 KOBAN, Michael rush for 4 yards to the BA25, 1ST DOWN MBA
                 (TURNER, Barry; CASON, Parker).
     M 1-10 B25
                 FISHER, Michael pass complete to FRENCH, Brad for 24 yards to the BA1,
                 1ST DOWN MBA.
     M 1-G B01
                 KOBAN, Michael rush for no gain to the BA1 (BURRIS, Stephen; CASON, Parker).
                 KOBAN, Michael rush for no gain to the BA1 (BURRIS, Stephen; BUTLER, Josh).
     M 2-G B01
     M 3-G B01
                 KOBAN, Michael rush for 1 yard to the BAO, TOUCHDOWN, clock 08:37.
                 HAHNFELDT, Bryan kick attempt good.
                        _____
                        BRENTWOOD ACADEMY 7, MONTGOMERY BELL ACAD 10
                        _____
----- 12 plays, 78 yards, TOP 05:01 ------
                 HAHNFELDT, Bryan kickoff 55 yards to the BA5, BUCK, Chris return 22 yards
                 to the BA27 (CARNEY, Drew).
 B 1-10 B27 BRENTWOOD ACADEMY drive start at 08:30 (2nd).
 B 1-10 B27 PENALTY BA false start 5 yards to the BA22.
 B 1-15 B22 TOWNSEND, Theo rush for 4 yards to the BA26 (BROWN, Luke; MORGAN, Charlie).
 B 2-11 B26 GRIFFIN, Tyler pass incomplete to BUCK, Chris.
 B 3-11 B26 GRIFFIN, Tyler rush for 6 yards to the BA32 (HUME, Chad).
 B 4-5 B32 PALMER, Hunter punt 49 yards to the MBA19, JACQUES, Matthew return 13 yards to
             the MBA32.
----- 3 plays, 5 yards, TOP 01:30 -----
     M 1-10 M32
                 MONTGOMERY BELL ACAD drive start at 07:00 (2nd).
     M 1-10 M32
                 FISHER, Michael pass complete to FRENCH, Brad for 31 yards to the BA37,
                 1ST DOWN MBA (TURNER, Barry).
     M 1-10 B37
                 SNYDER, Andy rush for 2 yards to the BA35 (WILCHER, J.P.).
     M 2-8 B35
                 FRENCH, Brad pass complete to FISHER, Michael for 33 yards to the BA2,
                 1ST DOWN MBA (WILCHER, J.P.).
     M 1-G B02
                 SNYDER, Andy rush for 1 yard to the BA1 (FORTE, Nick; TURNER, Barry).
     M 2-G B01
                 FISHER, Michael rush for 1 yard to the BAO, TOUCHDOWN, clock 05:03.
                 HAHNFELDT, Bryan kick attempt good.
                        ______
                        BRENTWOOD ACADEMY 7, MONTGOMERY BELL ACAD 17
                        _____
----- 5 plays, 68 yards, TOP 01:57 -----
                 HAHNFELDT, Bryan kickoff 56 yards to the BA4, BUCK, Chris return 23 yards
                 to the BA27 (BECKNER, Jim).
 B 1-10 B27
            BRENTWOOD ACADEMY drive start at 04:57 (2nd).
 B 1-10 B27 HOLBERT, David rush for 2 yards to the BA29 (MORGAN, Charlie).
 B 2-8 B29 GRIFFIN, Tyler pass incomplete to BUCK, Chris (CRUMBO, Jed).
 B 3-8 B29 Timeout Brentwood Academy, clock 04:14.
 B 3-8 B29 GRIFFIN, Tyler pass complete to TURNER, Barry for 1 yard to the BA30
             (NOEL,Lee).
 B 4-7 B30 PALMER, Hunter punt 33 yards to the MBA37, JACQUES, Matthew return 32 yards to
             the BA31 (RALLS, Brian).
----- 3 plays, 3 yards, TOP 01:41 -----
     M 1-10 B31
                 MONTGOMERY BELL ACAD drive start at 03:16 (2nd).
     M 1-10 B31
                 FISHER, Michael pass complete to SNYDER, Andy for loss of 6 yards to the
                 BA37 (TURNER, Barry).
     M 2-16 B37
                 FISHER, Michael pass complete to PETTUS, Scott for 15 yards to the BA22
                 (WILLIS, Kyle).
     M 3-1 B22
                 KOBAN, Michael rush for 3 yards to the BA19, 1ST DOWN MBA
                 (BUTLER, Josh).
```

FISHER, Michael pass complete to SANTI, Tom for 5 yards to the BA14

			(BUCK, Chris; GARRETT, John).
M	2-5	B14	SANTI, Tom rush for 6 yards to the BA8, 1ST DOWN MBA
			(TURNER, Barry; FORTE, Nick).
M	1-G	B08	FISHER, Michael pass complete to SANTI, Tom for 4 yards to the BA4
			(SLAY,Chris;WILLIS,Kyle).
M	2-G	B04	KOBAN, Michael rush for 3 yards to the BA1 (CASON, Parker; HOLBERT, David).
M	3-G	B01	Timeout Montgomery Bell Acad, clock 00:25.
M	3-G	B01	PENALTY BA offside 0 yards to the BA1.
M	3-G	B01	FISHER, Michael rush for 1 yard to the BAO, TOUCHDOWN, clock 00:23.
			HAHNFELDT,Bryan kick attempt good.
			=======================================
			BRENTWOOD ACADEMY 7, MONTGOMERY BELL ACAD 24
			=======================================
			1 22 1 22 22 22
		8	plays, 31 yards, TOP 02:53
			HALINGER DE Describble of AF words to the DATE CRIERIA Solor cotions of
			HAHNFELDT, Bryan kickoff 45 yards to the BA15, GRIFFIN, Tyler return 8
в 1-1	0 500	חחם	yards to the BA23 (BECKNER,Jim). NTWOOD ACADEMY drive start at 00:16 (2nd).
В 1-1 В 1-1			FFIN, Tyler pass complete to BUCK, Chris for 19 yards to the BA42, 1ST
В 1-1	0 623		
D 1 1	0 540		N BA (PILKERTON, Jay; HUME, Chad).
B 1-1			eout Brentwood Academy, clock 00:06.
B 1-1			FFIN, Tyler pass incomplete to TURNER, Barry.
B 2-1	U B42	Ena	of 1st half, clock 00:00.
			========END OF 2nd OUARTER======
			BRENTWOOD ACADEMY 7, MONTGOMERY BELL ACAD 24
			DRENIWOOD ACADEMI /, MONIGOMERI BELL ACAD 24

Play-by-Play Summary (3rd quarter)

```
B 2-10 B42
            Start of 3rd quarter, clock 12:00, BA ball on BA40.
    ----- 2 plays, 19 yards, TOP 00:16 -----
              PALMER, Hunter kickoff 60 yards to the MBAO, touchback.
                  MONTGOMERY BELL ACAD drive start at 12:00 (3rd).
     M 1-10 M20
     M 1-10 M20
                  KOBAN, Michael rush for 9 yards to the MBA29 (TURNER, Barry; CASON, Parker).
     M 2-1 M29
                  KOBAN, Michael rush to the MBA38, fumble forced by WALSH, J.T., fumble by
                  KOBAN, Michael recovered by MBA -BIG RED- at MBA38, 1ST DOWN MBA.
     M 1-10 M38
                  KOBAN, Michael rush for 4 yards to the MBA42 (CASON, Parker; WALSH, J.T.).
     M 2-6 M42
                  FISHER, Michael pass complete to FRENCH, Brad for 43 yards to the BA15,
                  1ST DOWN MBA (WILLIS, Kyle; BUCK, Chris).
                  {\tt SNYDER}\,{\tt ,Andy} rush for 5 yards to the BA10 (WALSH,J.T.).
     M 1-10 B15
     M 2-5 B10
                  SNYDER, Andy rush for 8 yards to the BA2, 1ST DOWN MBA
                  (BURRIS, Stephen; GRIFFIN, Tyler).
                  SNYDER, Andy rush for 1 yard to the BA1 (MURPHY, Terrell; WILLIS, Kyle).
     M 1-G B02
                  FISHER, Michael pass complete to TIPTON, Hughes for 1 yard to the BAO,
     M 2-G B01
                  TOUCHDOWN, clock 08:34.
                  HAHNFELDT, Bryan kick attempt good.
                         ______
                        BRENTWOOD ACADEMY 7, MONTGOMERY BELL ACAD 31
                         _____
----- 8 plays, 80 yards, TOP 03:26 -----
                  HAHNFELDT, Bryan kickoff 60 yards to the BAO, touchback.
 B 1-10 B20
             BRENTWOOD ACADEMY drive start at 08:34 (3rd).
             TOWNSEND, Theo rush for 4 yards to the BA24 (BUBIS, Matt; KOBAN, Michael).
 B 1-10 B20
 B 2-6 B24
             TOWNSEND, Theo rush for 5 yards to the BA29 (HUME, Chad).
 B 3-1 B29
B 3-6 B24
             PENALTY BA illegal shift 5 yards to the BA24.
             GRIFFIN, Tyler pass complete to TURNER, Barry for 7 yards to the BA31, 1ST
             DOWN BA (HUME, Chad).
            HOLBERT, David rush for 16 yards to the BA47, 1ST DOWN BA
 B 1-10 B31
              (PILKERTON, Jay; CRUMBO, Jed).
 В 1-10 В47
             GRIFFIN, Tyler pass incomplete to BUCK, Chris.
 B 2-10 B47
             GRIFFIN, Tyler rush for 5 yards to the MBA48 (BUBIS, Matt; PILKERTON, Jay).
             GRIFFIN, Tyler pass complete to REALL, Scottie for 13 yards to the MBA35,
 B 3-5 M48
             1ST DOWN BA (BECKNER, Jim).
 B 1-10 M35
             TOWNSEND, Theo rush for loss of 1 yard to the MBA36 (BECKNER, Jim).
 B 2-11 M36
             HOLBERT, David rush for 8 yards to the MBA28 (NOEL, Lee; HUME, Chad).
 B 3-3 M28
             TOWNSEND, Theo rush for 28 yards to the MBAO, 1ST DOWN BA, TOUCHDOWN,
              clock 03:35.
              PALMER, Hunter kick attempt good.
                        ______
                       BRENTWOOD ACADEMY 14, MONTGOMERY BELL ACAD 31
                       ______
----- 10 plays, 80 yards, TOP 04:59 -----
              PALMER, Hunter kickoff 60 yards to the MBAO, touchback.
                  MONTGOMERY BELL ACAD drive start at 03:35 (3rd).
     M 1-10 M20
     M 1-10 M20
                  SNYDER, Andy rush for 20 yards to the MBA40, 1ST DOWN MBA
                  (HOLBERT, David).
     M 1-10 M40
                  KOBAN, Michael rush for 6 yards to the MBA46 (HOLBERT, David).
                  FISHER, Michael sacked for loss of 6 yards to the MBA40 (MURPHY, Terrell).
     M 2-4 M46
                  FISHER, Michael pass complete to JACQUES, Matthew for 10 yards to the 50
     M 3-10 M40
                  yardline, 1ST DOWN MBA (TOWNSEND, Tremay).
     M 1-10 M50
                  FISHER, Michael pass complete to FRENCH, Brad for 7 yards to the BA43
                  (BURRIS, Stephen).
     M 2-3 B43
                  KOBAN, Michael rush to the BA35, fumble forced by SLAY, Chris, fumble by
                  KOBAN, Michael recovered by BA WALSH, J.T. at BA30.
----- 6 plays, 50 yards, TOP 02:16 -----
 B 1-10 B30
             BRENTWOOD ACADEMY drive start at 01:19 (3rd).
 B 1-10 B30 Timeout Brentwood Academy, clock 01:19.
 B 1-10 B30 GRIFFIN, Tyler pass incomplete to WILLIS, Kyle (SLOAN, Benson), PENALTY MBA
              pass interference 15 yards to the BA45, 1ST DOWN BA.
```

M 1-10 M18 MONTGOMERY BELL ACAD drive start at 00:08 (3rd).
M 1-10 M18 FISHER, Michael pass complete to BURNS, Ryan for 8 yards to the MBA26 (CASON, Parker).

BRENTWOOD ACADEMY 14, MONTGOMERY BELL ACAD 31

Play-by-Play Summary (4th quarter)

```
M 2-2 M26
                  Start of 4th quarter, clock 12:00.
     M 2-2 M26
                  KOBAN, Michael rush for 5 yards to the MBA31, 1ST DOWN MBA
                  (BUTLER, Josh; BURRIS, Stephen).
     M 1-10 M31
                  SNYDER, Andy rush for 9 yards to the MBA40
                  (HOLBERT, David; BURRIS, Stephen), PENALTY BA face mask 5 yards to the
                  MBA45, 1ST DOWN MBA.
     M 1-10 M45
                  1st and 10.
     M 1-10 M45
                  SNYDER, Andy rush for 21 yards to the BA34, 1ST DOWN MBA
                  (WILLIS, Kyle).
     M 1-10 B34
                  FISHER, Michael pass incomplete to FRENCH, Brad (BUCK, Chris).
     M 2-10 B34
                  SNYDER, Andy rush for 7 yards to the BA27 (BURRIS, Stephen; CASON, Parker).
     M 3-3 B27
                  FISHER, Michael pass incomplete to FRENCH, Brad.
     M 4-3 B27
                  FISHER, Michael pass complete to PETTUS, Scott for 10 yards to the BA17,
                  1ST DOWN MBA.
     M 1-10 B17
                  SNYDER, Andy rush for 9 yards to the BA8 (BUCK, Chris).
     M 2-1 B08
                  SNYDER, Andy rush for 4 yards to the BA4, 1ST DOWN MBA
                  (WILCHER, J.P.).
     M 1-G B04
                  SNYDER, Andy rush for loss of 1 yard to the BA5
                  (BURRIS, Stephen; HOLBERT, David).
     M 2-G B05
                  SANTI, Tom rush for 1 yard to the BA4 (TURNER, Barry; TOWNSEND, Tremay).
                  FISHER, Michael pass complete to GARNES, Justin for 4 yards to the BAO,
     M 3-G B04
                  TOUCHDOWN, clock 07:29.
                  HAHNFELDT, Bryan kick attempt good.
                        ______
                        BRENTWOOD ACADEMY 14, MONTGOMERY BELL ACAD 38
                        ______
----- 13 plays, 82 yards, TOP 04:39 ------
                  HAHNFELDT, Bryan kickoff 59 yards to the BA1, BUCK, Chris return 24 yards
                  to the BA25 (MORGAN, Charlie; HAHNFELDT, Bryan).
 B 1-10 B25
              BRENTWOOD ACADEMY drive start at 07:23 (4th).
 B 1-10 B25
              TOWNSEND, Theo rush for no gain to the BA25 (NOEL, Lee; DAWSON, Lewis).
 B 2-10 B25
              GRIFFIN, Tyler pass complete to BUCK, Chris for 28 yards to the MBA47, 1ST
              DOWN BA (SLOAN, Benson).
 B 1-10 M47
              TOWNSEND, Theo rush for 15 yards to the MBA32, 1ST DOWN BA
              (BROWN, Luke; SLOAN, Benson).
 B 1-10 M32
              GRIFFIN, Tyler pass incomplete to BUCK, Chris (HARPER, David).
 B 2-10 M32
             TOWNSEND, Theo rush for 6 yards to the MBA26 (MORGAN, Charlie).
 B 3-4 M26
             TOWNSEND, Theo rush for 6 yards to the MBA20, 1ST DOWN BA
              (HAURY, Clay).
 B 1-10 M20
              GRIFFIN, Tyler pass incomplete to TURNER, Barry (MORGAN, Charlie).
 B 2-10 M20
              TOWNSEND, Theo rush for loss of 5 yards to the MBA25 (NOEL, Lee).
              GRIFFIN, Tyler sacked for loss of 10 yards to the MBA35 (MORGAN, Charlie).
 B 3-15 M25
 B 4-25 M35
              GRIFFIN, Tyler pass intercepted by JACQUES, Matthew at the MBAO,
              JACQUES, Matthew return 0 yards to the MBAO, touchback.
----- 10 plays, 40 yards, TOP 04:18 ------
     M 1-10 M20
                  MONTGOMERY BELL ACAD drive start at 03:05 (4th).
     M 1-10 M20
                  SNYDER, Andy rush for 8 yards to the MBA28 (WALSH, J.T.; MURPHY, Terrell).
                  KOBAN, Michael rush for no gain to the MBA28 (TURNER, Barry; CASON, Parker).
     M 2-2 M28
     M 3-2 M28
                  FISHER, Michael pass complete to KOBAN, Michael for 52 yards to the BA20,
                  1ST DOWN MBA (SLAY, Chris).
     M 1-10 B20
                  SNYDER, Andy rush for 3 yards to the BA17 (WALSH, J.T.), PENALTY BA
                  face mask 5 yards to the BA12.
     M 1-2 B12
                  1st and 2.
     M 1-2 B12
                  SNYDER, Andy rush for 5 yards to the BA7, 1ST DOWN MBA
                  (WALSH, J.T.; BUTLER, Josh).
     M 1-G B07
                  JOHNSON, McGavoc rush for loss of 3 yards to the BA10 (CASON, Parker).
                End of 2nd half, clock 00:00.
     M 2-G B10
----- 6 plays, 70 yards, TOP 03:05 ------
```

BRENTWOOD ACADEMY 14, MONTGOMERY BELL ACAD 38

Play Breakdown Summary

Play Breakdown Summary (Final)

Brentwood Academy vs Montgomery Bell Acad (Nov 22, 2003 at Nashville, TN)

Brentwood Academy				Montgomery Bell Acad	
Down	RUN	PASS	Total	Down RUN PASS Total	
OVERALL	25	18	43	OVERALL 42 28 70	
1ST DOWN	12	7	19	1ST DOWN 20 13 33	
2ND DOWN-SHORT	1	0	1	2ND DOWN-SHORT 8 1 9	
2ND DOWN-MIDDLE	1	0	1	2ND DOWN-MIDDLE 5 3 8	
2ND DOWN-LONG	6	5	11	2ND DOWN-LONG 2 5 7	
3RD DOWN-SHORT	0	0	0	3RD DOWN-SHORT 5 1 6	
3RD DOWN-MIDDLE	2	0	2	3RD DOWN-MIDDLE 0 3 3	
3RD DOWN-LONG	3	5	8	3RD DOWN-LONG 1 1 2	
4TH DOWN	0	1	1	4TH DOWN 1 1 2	
Brentwood Academy Montgomery Bell Acad					
Formation R	UN PA	ASS T	otal	Formation RUN PASS Total	
	25	18	43		

Play Breakdown

Play Breakdown (Final)

Brentwood Academy vs Montgomery Bell Acad (Nov 22, 2003 at Nashville, TN)

Brentwood Academy (Sorted by Play type)

	Brentwood Academy (Sorted by Play	type)
1ST DOWN RUN (12 RUN, 7 PASS) 1-10 B19 #1 0 [] 1-10 B20 #1 3 [] 1-10 M33 #1 33 [] 1-15 B22 #1 4 [] 1-10 M35 #1 -1 [] 1-10 M47 #1 15 [] 1-10 B25 #1 0 [] 1-10 B20 #1 4 [] 1-10 B31 #1 -2 [] 1-10 B27 #23 2 [] 1-10 B31 #23 16 [] 1-10 M46 #23 9 []		1ST DOWN PASS 1-10 B30 #10 - [] 1-10 M32 #80 - [] 1-10 B23 #80 19 [] 1-10 B47 #80 - [] 1-10 B45 #80 - [] 1-10 M20 #99 - [] 1-10 B42 #99 - []
2ND-SHORT RUN (1 RUN, 0 PASS) 2-1 M37 #23 4 []		2ND-SHORT PASS
2ND-MIDDLE RUN (1 RUN, 0 PASS 2-6 B24 #1 5 [])	2ND-MIDDLE PASS
2ND-LONG RUN (6 RUN, 5 PASS) 2-10 M20 #1 -5 [] 2-10 M32 #1 6 [] 2-10 B47 #2 5 [] 2-12 B29 #2 6 [] 2-7 B23 #23 8 [] 2-11 M36 #23 8 []		2ND-LONG PASS 2-10 B45 #8 - [] 2-8 B29 #80 - [] 2-10 B25 #80 28 [] 2-11 B26 #80 - [] 2-10 B19 #80 - []
3RD-SHORT RUN (0 RUN, 0 PASS)		3RD-SHORT PASS
3RD-MIDDLE RUN (2 RUN, 0 PASS 3-3 M28 #1 28 [] 3-4 M26 #1 6 [])	3RD-MIDDLE PASS
3RD-LONG RUN (3 RUN, 5 PASS) 3-10 B45 #1 -8 [] 3-6 B35 #2 5 [] 3-11 B26 #2 6 []		3RD-LONG PASS 3-5 M48 #8 13 [] 3-6 B24 #99 7 [] 3-8 B29 #99 1 [] 3-15 M25 # SACK [] 3-10 B19 # - []
4TH DOWN RUN (0 RUN, 1 PASS)		4TH DOWN PASS 4-25 M35 # INT []

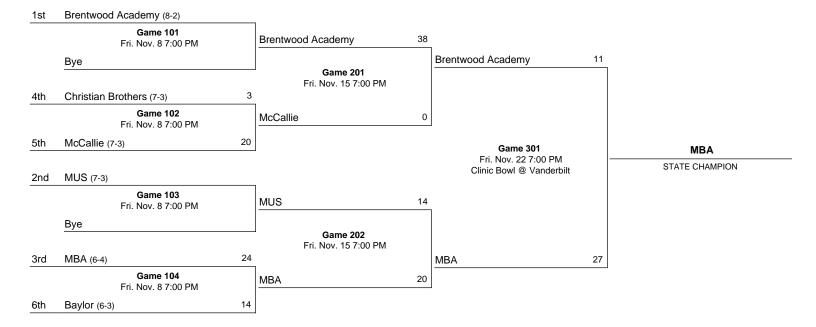
Play Breakdown

Play Breakdown (Final)
Brentwood Academy vs Montgomery Bell Acad (Nov 22, 2003 at Nashville, TN)
Montgomery Bell Acad (Sorted by Play type)

Montegomery Bell Acad (Softed by Play	суре)
1ST DOWN RUN (20 RUN, 13 PASS) 1-10 M40 #19 6 [] 1-7 B07 #19 2 [] 1-10 M38 #19 4 [] 1-10 M20 #19 9 [] 1-10 M22 #19 3 [] 1-10 M45 #19 3 [] 1-1 B01 #19 0 [] 1-7 B07 #33 -3 [] 1-2 B02 #40 1 [] 1-10 M31 #40 9 [] 1-10 M45 #40 21 [] 1-4 B04 #40 -1 [] 1-2 B02 #40 1 [] 1-1 B04 #40 2 [] 1-10 B37 #40 2 [] 1-10 B37 #40 2 [] 1-10 B20 #40 3 [] 1-2 B12 #40 5 [] 1-10 M20 #40 8 [] 1-10 B20 #40 3 [] 1-2 B12 #40 5 []	1ST DOWN PASS 1-10 B38 #10 6 [] 1-10 B34 #10 - [] 1-10 B25 #10 24 [] 1-10 B47 #10 23 [] 1-10 M32 #10 31 [] 1-10 M50 #10 7 [] 1-10 B24 #19 - [] 1-10 M41 #19 7 [] 1-10 B31 #40 -6 [] 1-8 B08 #6 4 [] 1-10 B19 #6 5 [] 1-10 M41 #6 6 [] 1-10 M18 #7 8 []
2ND-SHORT RUN (8 RUN, 1 PASS)	2ND-SHORT PASS
2-1 B01 #12 1 [] 2-3 B43 #19 8 [] 2-1 M29 #19 9 [] 2-2 M26 #19 5 [] 2-3 M48 #19 2 [] 2-2 M28 #19 0 [] 2-1 B01 #19 0 [] 2-1 B08 #40 4 []	2-1 B01 #91 1 []
2ND-MIDDLE RUN (5 RUN, 3 PASS)	2ND-MIDDLE PASS
2-4 B32 #19 3 [] 2-4 B04 #19 3 [] 2-5 B10 #40 8 [] 2-5 B05 #6 1 [] 2-5 B14 #6 6 []	2-6 M42 #10 43 [] 2-5 B05 #6 - [] 2-4 M46 # SACK []
2ND-LONG RUN (2 RUN, 5 PASS)	2ND-LONG PASS
2-7 M48 #19 3 [] 2-10 B34 #40 7 []	2-9 M42 #10 4 [] 2-10 B24 #10 17 []
	2-8 B35 #12 33 [] 2-16 B37 #3 15 [] 2-7 M25 #6 20 []
3RD-SHORT RUN (5 RUN, 1 PASS) 3-1 B01 #12 1 [] 3-1 M50 #19 0 [] 3-1 B22 #19 3 [] 3-1 B29 #19 4 [] 3-1 B01 #19 1 []	3RD-SHORT PASS 3-2 M28 #19 52 []
3RD-MIDDLE RUN (0 RUN, 3 PASS)	3RD-MIDDLE PASS
	3-4 B49 #10 11 [] 3-3 B27 #10 - []
	3-4 B04 #2 4 []
3RD-LONG RUN (1 RUN, 1 PASS) 3-5 B05 #12 0 []	3RD-LONG PASS 3-10 M40 #5 10 []
4TH DOWN RUN (1 RUN, 1 PASS) 4-1 M50 #19 3 []	4TH DOWN PASS 4-3 B27 #3 10 []







Notes:

Box Score

Box Score (Final)

Montgomery Bell Acad vs Brentwood Academy (Nov 22, 2002 at Nashville, TN)

```
      Score by Quarters
      1
      2
      3
      4
      Score

      ------
      ------
      ------
      ------

      Montgomery Bell Acad
      7
      7
      13
      0
      -
      27
      Record: (9-4)

      Brentwood Academy...
      3
      0
      0
      8
      -
      11
      Record: (9-3)
```

Scoring Summary:

1st 04:59 BA - VAUGHN, John 37 yd field goal, 6-60 0:26, MBA 0 - BA 3
 01:10 MBA - SANTI, Tom 18 yd pass from FISHER, Michael (HAHNFELDT, Bryan kick), 9-90 3:38, MBA 7 - BA 3
2nd 11:53 MBA - GOODMAN, Blake 6 yd run (HAHNFELDT, Bryan kick), 3-21 0:48, MBA 14 - BA 3
3rd 06:56 MBA - GOODMAN, Blake 28 yd pass from FISHER, Michael (HAHNFELDT, Bryan kick), 5-46 1:49, MBA 21 - BA 3
 03:36 MBA - FISHER, Michael 22 yd run (HAHNFELDT, Bryan kick failed), 2-24 0:16, MBA 27 - BA 3
4th 03:39 BA - LITTLE, Bruce 12 yd run (LITTLE, Bruce rush), 11-74 4:37, MBA 27 - BA 11

	MBA	BA
FIRST DOWNS	16	12
RUSHES-YARDS (NET)	32-121	31-70
PASSING YDS (NET)	244	211
Passes Att-Comp-Int	21-14-1	28-10-2
TOTAL OFFENSE PLAYS-YARDS	53-365	59-281
Fumble Returns-Yards	0 - 0	0-0
Punt Returns-Yards	36	2-9
Kickoff Returns-Yards	2-8	6-112
Interception Returns-Yards	2-31	1-8
Punts (Number-Avg)	2-31.5	3 - 31.7
Fumbles-Lost	0-0	2-2
Penalties-Yards	5-18	2-8
Possession Time	23:05	24:55
Third-Down Conversions	3 of 9	3 of 13
Fourth-Down Conversions	1 of 3	2 of 5
Red-Zone Scores-Chances	2-6	2-3
Sacks By: Number-Yards	0 - 0	0-0

RUSHING: Montgomery Bell Acad-FISHER, Michael 4-41; GOODMAN, Blake 8-33; ADAMS, Preston 3-17; SAYLES, Brent 2-14; KOBAN, Michael 8-12; GRAHAM, Bennett 1-6; FRENCH, Brad 1-4; 18 1-1; PETTUS, Scott 1-1; TEAM 3-minus 8. Brentwood Academy-LITTLE, Bruce 8-26; ADCOCK, Jefferso 9-16; McTORRY, Chase 1-9; TOWSEND, Theo 8-8; GRIFFIN, Tyler 1-7; MUSTIN, Darren 2-3; VAUGHN, Will 2-1.

PASSING: Montgomery Bell Acad-FISHER, Michael 13-20-1-246; PETTUS, Scott 1-1-0-minus 2. Brentwood Academy-ADCOCK, Jefferso 10-28-2-211.

RECEIVING: Montgomery Bell Acad-SANTI, Tom 5-94; GOODMAN, Blake 4-45; FRENCH, Brad 2-87; JACQUES, Mattew 1-15; KOBAN, Michael 1-5; FISHER, Michael 1-minus 2. Brentwood Academy-McTORRY, Chase 3-72; TURNER, Barry 3-72; FUSON, Chad 3-54; GRIFFIN, Tyler 1-13.

INTERCEPTIONS: Montgomery Bell Acad-DAWSON,Lewis 1-31; JACQUES,Mattew
1-0. Brentwood Academy-FUSON,Chad 1-8.

FUMBLES: Montgomery Bell Acad-None. Brentwood Academy-TOWSEND, Theo 1-1; LITTLE, Bruce 1-1.

Stadium: Vanderbilt Stadium Attendance: 3042

Kickoff time: 7:00p End of Game: 9:30p Total elapsed time:

Officials:

Temperature: 39 deg Wind: Weather: cool and clear

Montgomery Bell Acad vs Brentwood Academy (Nov 22, 2002 at Nashville, TN)

SACKS (UA-A): Montgomery Bell Acad-None. Brentwood Academy-None.

TACKLES (UA-A): Montgomery Bell Acad-SLOAN, Benson 5-3; SAYLES, Brent 4-0; DAVIS, Aaron 3-1; DAWSON, Lewis 2-2; 18 2-2; KOBAN, Michael 2-1; HAURY, Clay 1-2; JACQUES, Mattew 1-2; MORGAN, Charlie 2-0; HAHNFELDT, Bryan 2-0; GOODMAN, Blake 2-0; GLUCK, Daniel 2-0; HUME, Chad 1-1; FOSTER, Robert 1-0; KWAS, Michael 1-0; FISHER, Michael 1-0; BECKNER, Jim 1-0; BARTHOLOMEW, Wil 1-0; 97 1-0; BUBIS, Matt 1-0; GRUBER, Chase 1-0; ADAMS, Preston 1-0; FRENCH, Brad 1-0; PARKER, John 0-1; GRAHAM, Bennett 0-1. Brentwood Academy-LITTLE, Bruce 5-1; MUSTIN, Darren 4-2; McTORRY, Chase 3-2; FUSON, Chad 4-0; LAWSON, JOSH 3-0; TAYLOR, Cliff 3-0; COMPTON, Pete 2-0; FORTE, Nick 2-0; TURNER, Barry 1-1; 24 1-1; WILLIS, Kyle 1-1; SUTHERLAND, Phil 0-2; BLISS, Cody 0-2; GRIFFIN, Tyler 1-0; EDMONDSON, Addis 1-0; MURPHY-RUTTIEN, 0-1; BUTLER, Josh 0-1; SMITH, Drew 0-1; BURRIS, Steven 0-1; DUNLAP, King 0-1; REALL, Scottie 0-1; HOUK, Davis 0-1; TOWSEND, Theo 0-1.

Player participation:

Montgomery Bell Acad: 1-SAYLES, Brent, 2-CALDWELL, Fletch, 3-PETTUS, Scott, 5-JACQUES, Mattew, 6-SANTI, Tom, 7-GOODMAN, Blake,

8-MOSES, Ryan, 9-DAWSON, Lewis, 10-FRENCH, Brad, 11-SLOAN, Benson, 12-FISHER, Michael, 14-BURNS, Ryan, 16-BECKNER, Jim, 17-CRUMBO, Jed,

19-KOBAN, Michael, 21-GLUCK, Daniel, 22-HAHNFELDT, Bryan, 23-ADAMS, Preston, 28-DAVIS, Aaron, 29-GRAHAM, Bennett, 35-BARTHOLOMEW, Wil,

40-HUME, Chad, 42-MORGAN, Charlie, 44-KWAS, Michael, 49-HAURY, Clay, 50-BUBIS, Matt, 63-GRUBER, Chase, 78-FOSTER, Robert, 98-PARKER, John.

Brentwood Academy: 1-TOWSEND, Theo, 2-GRIFFIN, Tyler, 3-ADCOCK, Jefferso, 5-McTORRY, Chase, 6-VAUGHN, John, 7-VAUGHN, Will,

8-REALL, Scottie, 10-WILLIS, Kyle, 11-SUTHERLAND, Phil, 12-FUSON, Chad, 14-BEASLEY, Michael, 15-HOUK, Davis, 18-BLISS, Cody,

23-LITTLE, Bruce, 28-SMITH, Drew, 29-MUSTIN, Darren, 33-TAYLOR, Cliff, 35-EDMONDSON, Addis, 40-LAWSON, JOSH, 43-MURPHY-RUTTIEN,

50-BUTLER, Josh, 68-COMPTON, Pete, 70-FORTE, Nick, 71-BURRIS, Steven, 79-DUNLAP, King, 99-TURNER, Barry.

Scoring Summary

Scoring Summary (Final)
The Automated ScoreBook

Montgomery Bell Acad vs Brentwood Academy (Nov 22, 2002 at Nashville, TN)

Montgomery Bell Acad (9-4) vs. Brentwood Academy (9-3)

Date: Nov 22, 2002 Site: Nashville, TN Stadium: Vanderbilt Stadium

Attendance: 3042

 Score by Quarters
 1
 2
 3
 4
 Score

 ---- - - - - -

 Montgomery Bell Acad
 7
 7
 13
 0
 27

 Brentwood Academy...
 3
 0
 0
 8
 11

Scoring Summary:

1st 04:59 BA - VAUGHN, John 37 yd field goal

6 plays, 60 yards, TOP 0:26, MBA 0 - BA 3

01:10 MBA - SANTI, Tom 18 yd pass from FISHER, Michael (HAHNFELDT, Bryan kick)

9 plays, 90 yards, TOP 3:38, MBA 7 - BA 3

2nd 11:53 MBA - GOODMAN, Blake 6 yd run (HAHNFELDT, Bryan kick)

3 plays, 21 yards, TOP 0:48, MBA 14 - BA 3

3rd 06:56 MBA - GOODMAN, Blake 28 yd pass from FISHER, Michael (HAHNFELDT, Bryan kick)

5 plays, 46 yards, TOP 1:49, MBA 21 - BA 3

03:36 MBA - FISHER, Michael 22 yd run (HAHNFELDT, Bryan kick failed)

2 plays, 24 yards, TOP 0:16, MBA 27 - BA 3

4th 03:39 BA - LITTLE, Bruce 12 yd run (LITTLE, Bruce rush)

11 plays, 74 yards, TOP 4:37, MBA 27 - BA 11

Kickoff time: 7:00p End of Game: 9:30p Total elapsed time:

Officials:

Temperature: 39 deg Wind: Weather: cool and clear

Team Statistics

Team Statistics (Final) The Automated ScoreBook

Montgomery Bell Acad vs Brentwood Academy (Nov 22, 2002 at Nashville,TN)

	MBA	BA
FIRST DOWNS	16	12
Rushing	7	4
Passing	9	7
Penalty	0	1
Rushing Attempts	32	31
Yards Gained Rushing	137	100
Yards Lost Rushing	16	30
NET YARDS RUSHING	121	70
NET YARDS PASSING	244	211
Passes Attempted	21	28
Passes Completed	14	10
Had Intercepted	1	2
TOTAL OFFENSIVE PLAYS	53	59
TOTAL NET YARDS	365	281
Average Gain Per Play	6.9	4.8
Fumbles: Number-Lost	0-0	2-2
Penalties: Number-Yards	5-18	2-8
Number of Punts-Yards	2-63	3-95
Average Per Punt	31.5	31.7
Punt Returns: Number-Yards	36	2-9
Kickoff Returns: Number-Yards.	2-8	6-112
Interceptions: Number-Yards	2-31	1-8
Fumble Returns: Number-Yards	0-0	0-0
Miscellaneous Yards	0	0
Possession Time	23:05	24:55
Third-Down Conversions	3 of 9	3 of 13
Fourth-Down Conversions	1 of 3	2 of 5
Red-Zone Scores-Chances	2-6	2-3
Sacks By: Number-Yards	0-0	0-0

Individual Statistics

Individual Statistics (Final)
The Automated ScoreBook

Montgomery Bell Acad vs Brentwood Academy (Nov 22, 2002 at Nashville,TN)

Iontgomery Bell Acad								
Rushing) Lg		
FISHER, Michael						 L 22		
GOODMAN,Blake						12		
ADAMS, Preston								
SAYLES,Brent KOBAN,Michael	0	16	4	1.	2 () 10	7.	
GRAHAM, Bennett	1	10	- 1	Τ.	2 (c () 6	Ξ.	. 5
EDENGLI Desad	1	4	0	,	0 (0	٥.	. 0
FRENCH, Brad	1	4	0		4 () 4	4.	. 0
18 PETTUS, Scott TEAM	1	1	0		T () 1	Ι.	. 0
PETTUS, Scott	1	1	0		Ι () 1	1.	. 0
TEAM	3	0	8	- 8	8 (0	-2.	. 7
Totals	32	137	16	12	1 2	2 22	3.	. 8
Passing			nt Y	ds '	rd i	ong	Sck	ζ
FISHER, Michael			 _ 2	46	 2	 54		-)
PETTUS, Scott		1 – 1 – N		-2	0	0	()
Totals								
IUCais	۷.	T-T4-T	. 2		2	71	(J
Dogoissing	Mo	77-0		ים ד				
Receiving								
SANTI,Tom		5 94	ŧ	1	44			
SANTI,Tom GOODMAN,Blake FRENCH,Brad	4	4 45	-	1	28			
FRENCH,Brad	2	2 87	7	0	54			
JACQUES,Mattew	-	1 15	5	0	15			
KOBAN,Michael	-	1 5	5	0	5			
FISHER,Michael	-	1 -2	2	0	0			
KOBAN,Michael FISHER,Michael Totals	14	4 244	ŀ	2	54			
Punting								
MOSES,Ryan		 2 63	 } 31	 5		-	 1	
Totals		2 63	31	. 5	3.	7	1	
	•	_			J.		-	
	Dı	inte	Kia	kof.	fs	Tnta	arae	+n+
All Returns	No.3	Yds.Lo	NO.	Yds	La	No.3	rds.	. La
JACQUES,Mattew		0 0	0			1		0
CRUMBO,Jed	0	0 0) 1	0	0	0	0	0
BURNS, Ryan	0	0 0) 1	8	8	0	0	0
DAWSON,Lewis	0	0 0		0		1	31	
CALDWELL, Fletch		3 3			0		0	
SAYLES, Brent		-9 C			0		0	0
Totals		-6 3		8		2		
100015	J	0 3	, 4	0	J	_	91	J T
Field goal atte	mpts							
	_						_	

Drive Chart

Drive Chart (Final)
The Automated ScoreBook
Montgomery Bell Acad vs Brentwood Academy (Nov 22, 2002 at Nashville,TN)

		Γ	rive S	tarted			Drive B	Ended		Cons	umed	
Team	Qtr S	Spot	Time	Obtair	ned	Spot	Time	How L	ost	Cons Pl-Yds	TOP	
MBA	1st M			Punt			05:25	Downs		6-38		
MBA	1st M			Kickoi		В00		*TOUCH		9-90	03:38#	
MBA	1st E			Fumble	9	B00		*TOUCH			00:48#	
MBA	2nd M		10:48	Punt		B21				a 3-43	01:19#	
MBA	2nd M		06:52		9					12-74	05:53#	
MBA	2nd E		00:38	Inter	ception				f half		00:38	
MBA	3rd E		08:45	Punt		B00		*TOUCH		5-46	01:49	
MBA	3rd E		03:52	Interd	ception			*TOUCH	DOWN	2-24	00:16	
MBA	4th M		10:16	Downs		В46	08:16	Punt		4-16	02:00	
MBA	4th E	346	03:35	Kickot	Ef	В45	02:04	Punt		3-1	01:31	
MBA	4th E	326	00:33	Downs		В28	00:00	End o	f half	32	00:33#	
BA	1st E		12:00		Ef			Punt		3-1	02:10	
BA	1st E		05:25	Downs		M20	04:59	*FIELD			00:26#	
BA	1st E		00:55	Kickoi		B21			е	11	00:14	
BA	2nd E		11:43	Kickot		B32				31	00:55	
BA	2nd E	310	09:29		ception			Fumbl	е		02:37#	
BA	2nd E	301	00:59	Downs	ĒĒ	B03	00:38		ception		00:21	
BA	3rd E	303	12:00	Kickot	Ef	B05	08:45	Punt		5-2	03:15	
BA	3rd E	325	06:41	Kickot	Ef	M46	03:52	Inter	ception	n 6-29	02:49	
BA	3rd E	322	02:56	Kickot	Ef	M38	10:16	Downs		14-40	04:40	
BA	4th E	326	08:16	Punt		M00	03:39	*TOUCH	DOWN	11-74	04:37#	
BA	4th E	311	02:04	Punt		B20		Downs		4-9	01:31	
1003				1	01	2	4.1.	1	01			
MBA				1st Qtr	2nd Qtr		4th Qtr		2nd Half	Total		
Time of												
3rd Down	Conve	ersio	ns	1/3	1/2	1/1	0/3	2/5	1/4	3/9		
Avg Fiel	d Posi	ition	1	M43	M41	B35	B45		В41	M50		
Avg Fiel 4th Down	Conve	ersic	ns	1/2	0/1	0/0	0/0			1/3		
BA				1st	2nd	3rd	4th		2nd			
				Qtr	Qtr	Qtr	Qtr		Half	Total		
Time of	posses							07:08				
3rd Down							0/5		3/10			
Avg Fiel					B14		B18		B17			
4th Down			ns	0/0	0/0	0/0	2/5	0/0		2/5		
TOTT DOWL			/110	0 / 0	0,0	0,0	2,5	0 / 0	۵/ ۶	2,5		

Drive Chart (By Quarter)

_			tarted			Ended	Cons	
Team	Qtr Spot	Time	Obtained	Spot	Time	How Lost	Pl-Yds	TOP
BA	1st B29	12:00	Kickoff	В30	09:50	Punt	3-1	02:10
MBA	1st M42	09:50	Punt	B20	05:25	Downs	6-38	04:25#
BA	1st B20	05:25	Downs	M20	04:59	*FIELD GOAL	6-60	00:26#
MBA	1st M10	04:48	Kickoff	B00	01:10	*TOUCHDOWN	9-90	03:38#
BA	1st B22	00:55	Kickoff	B21	00:41	Fumble	11	00:14
MBA	1st B21	00:41	Fumble	В00	11:53	*TOUCHDOWN	3-21	00:48#
BA	2nd B33	11:43	Kickoff	В32	10:48	Punt	31	00:55
MBA	2nd M36	10:48	Punt	B21	09:29	Interception	3-43	01:19#
BA	2nd B10	09:29	Interception	M25	06:52	Fumble	5-65	02:37#
MBA	2nd M25	06:52	Fumble	B01	00:59	Downs	12-74	05:53#
BA	2nd B01	00:59	Downs	B03	00:38	Interception	2-2	00:21
MBA	2nd B36	00:38	Interception	В26	12:00	End of half	3-10	00:38
BA	3rd B03	12:00	Kickoff	в05	08:45	Punt	5-2	03:15
MBA	3rd B46	08:45	Punt	B00	06:56	*TOUCHDOWN	5-46	01:49
BA	3rd B25	06:41	Kickoff	M46	03:52	Interception	6-29	02:49
MBA	3rd B24	03:52	Interception	B00	03:36	*TOUCHDOWN	2-24	00:16
BA	3rd B22	02:56	Kickoff	M38	10:16	Downs	14-40	04:40
MBA	4th M38	10:16	Downs	В46	08:16	Punt	4-16	02:00
BA	4th B26	08:16	Punt	M00	03:39	*TOUCHDOWN	11-74	04:37#
MBA	4th B46	03:35	Kickoff	B45	02:04	Punt	3-1	01:31
BA	4th B11	02:04	Punt	B20	00:33	Downs	4-9	01:31
MBA	4th B26	00:33	Downs	B28	00:00	End of half	32	00:33#

Defensive Statistics

Defensive Statistics (Final) The Automated ScoreBook

Montgomery Bell Acad vs Brentwood Academy (Nov 22, 2002 at Nashville,TN)

	ntgomery Bell Aca Player	ad Solo	Ast	Tot	TFL/Yds	FF	FR-Yd	Intc	PD	Blkd	Sack/Yds	QН
11	SLOAN,Benson	5	3	8					•		/	
1	SAYLES, Brent	4		4	2.0/12	•		•	1	•	/	•
28	DAVIS,Aaron	3	1	4	0.5/3	•		•			/	
18	18	2	2	4	0.5/3	1	1-0	•			/	
9	DAWSON,Lewis	2	2	4	1.0/1			1-31	1		/	
19	KOBAN,Michael	2	1	3				•	2		/	
49	HAURY, Clay	1	2	3	•						/	
5	JACQUES, Mattew	1	2	3				1-0	2		/	
42	MORGAN, Charlie	2		2							/	
7	GOODMAN,Blake	2		2	1.0/5	1	1-0				/	
22	HAHNFELDT, Bryan	2		2							/	
	GLUCK, Daniel	2	_	2	_			_			/	
	HUME, Chad	1	1	2	-						,	
	97	1	-	1	•	•	·	·	-	•	,	•
	FRENCH, Brad	1	•	1	•	•	·	·	-	•	,	•
	KWAS, Michael	1	•	1	•	•	•	•	•	•	,	•
	FOSTER, Robert	1	•	1	•	•	•	•	•	•	,	•
	FISHER, Michael	1	•	1	•	•	•	•	•	•	/	•
	BARTHOLOMEW, Wil		•		•	•	•	•	•	•	/	•
		1	•	1	•	•	•	•	•	•	/	•
	GRUBER, Chase	1	•	1	1 0/2	•	•	•	•	•	/	•
	ADAMS, Preston	1	•	1	1.0/3	•	•	•	•	•	/	•
	BUBIS, Matt	1	•	1	•	•	•	•	•	•	/	•
	BECKNER, Jim	1	•	1	•	•	•	•	•	•	/	•
	GRAHAM, Bennett	•	1	1	•	•	•	•	•	•	/	•
98	PARKER, John	•	1	1	•	•	•	•	•	•	/	•
D-m	ontrood Agademii											
	entwood Academy Player	Solo	Ast	Tot	TFL/Yds	FF	FR-Yd	Intc	PD	Blkd	Sack/Yds	QН
##	Player				TFL/Yds	FF	FR-Yd	Intc	PD 	Blkd	Sack/Yds	QН
## 23	Player LITTLE,Bruce	 5	1	6		FF 	FR-Yd 	Intc 	•	Blkd 	Sack/Yds / /	QH
## 23 29	Player LITTLE,Bruce MUSTIN,Darren	5 4	1 2	 6 6	1.0/2	FF 	FR-Yd 	Intc 	PD 1	Blkd 	Sack/Yds / / /	Qн
## 23 29 5	Player LITTLE,Bruce MUSTIN,Darren McTORRY,Chase	5 4 3	1	6 6 5		FF 	FR-Yd 	· · ·	 1	Blkd 	Sack/Yds / / /	QH
## 23 29 5 12	Player LITTLE, Bruce MUSTIN, Darren McTORRY, Chase FUSON, Chad	5 4 3 4	1 2	6 6 5 4	1.0/2	FF 	FR-Yd 	Intc	•	Blkd 	Sack/Yds / / / /	QH
## 23 29 5 12 40	Player LITTLE,Bruce MUSTIN,Darren McTORRY,Chase FUSON,Chad LAWSON,JOSH	5 4 3 4 3	1 2	6 6 5 4 3	1.0/2	FF 	FR-Yd 	· · ·	 1	Blkd 	Sack/Yds 	QH
## 23 29 5 12 40 33	Player LITTLE, Bruce MUSTIN, Darren McTORRY, Chase FUSON, Chad LAWSON, JOSH TAYLOR, Cliff	5 4 3 4 3 3	1 2	6 6 5 4 3	1.0/2	FF 	FR-Yd 	· · ·	 1	Blkd 	Sack/Yds	QH
## 23 29 5 12 40 33 70	Player LITTLE, Bruce MUSTIN, Darren McTORRY, Chase FUSON, Chad LAWSON, JOSH TAYLOR, Cliff FORTE, Nick	5 4 3 4 3 3 2	1 2 2	6 6 5 4 3 3	1.0/2	FF 	FR-Yd	· · ·	 1	Blkd 	Sack/Yds / / / / / / / / / / / / / / / / / / /	QH
## 23 29 5 12 40 33 70 68	Player LITTLE, Bruce MUSTIN, Darren McTORRY, Chase FUSON, Chad LAWSON, JOSH TAYLOR, Cliff FORTE, Nick COMPTON, Pete	5 4 3 4 3 3 2 2	1 2 2	6 6 5 4 3 3 2 2	1.0/2 0.5/1	FF 	FR-Yd	· · ·	 1	Blkd 	Sack/Yds / / / / / / / / / / / / / / / / / / /	QH
## 23 29 5 12 40 33 70 68 99	Player LITTLE, Bruce MUSTIN, Darren McTORRY, Chase FUSON, Chad LAWSON, JOSH TAYLOR, Cliff FORTE, Nick COMPTON, Pete TURNER, Barry	5 4 3 4 3 3 2 2	1 2 2	6 6 5 4 3 3 2 2	1.0/2	FF 	FR-Yd	· · ·	 1	Blkd 	Sack/Yds / / / / / / / / / / / / / / / / / / /	QH
## 23 29 5 12 40 33 70 68 99 24	Player LITTLE, Bruce MUSTIN, Darren McTORRY, Chase FUSON, Chad LAWSON, JOSH TAYLOR, Cliff FORTE, Nick COMPTON, Pete TURNER, Barry 24	5 4 3 4 3 3 2 2 1 1	1 2 2	6 6 5 4 3 3 2 2 2	1.0/2 0.5/1	FF 	FR-Yd	· · ·	1 1 1	Blkd 	Sack/Yds // // // // // // // // // // // // //	QH
## 23 29 5 12 40 33 70 68 99 24	Player LITTLE, Bruce MUSTIN, Darren McTORRY, Chase FUSON, Chad LAWSON, JOSH TAYLOR, Cliff FORTE, Nick COMPTON, Pete TURNER, Barry 24 WILLIS, Kyle	5 4 3 4 3 3 2 2 1 1	1 2 2	6 6 5 4 3 3 2 2 2 2	1.0/2 0.5/1	FF	FR-Yd	· · ·	 1	Blkd 	Sack/Yds // // // // // // // // // // // // //	QH
## 23 29 5 12 40 33 70 68 99 24 10	Player LITTLE, Bruce MUSTIN, Darren McTORRY, Chase FUSON, Chad LAWSON, JOSH TAYLOR, Cliff FORTE, Nick COMPTON, Pete TURNER, Barry 24 WILLIS, Kyle SUTHERLAND, Phil	5 4 3 4 3 3 2 2 1 1	1 2 2	6 6 5 4 3 2 2 2 2 2	1.0/2 0.5/1 0.5/1	FF	FR-Yd	· · ·	1 1 1	Blkd	Sack/Yds / / / / / / / / / / / / / / / / / / /	QH
## 23 29 5 12 40 33 70 68 99 24 10 11	Player LITTLE, Bruce MUSTIN, Darren McTORRY, Chase FUSON, Chad LAWSON, JOSH TAYLOR, Cliff FORTE, Nick COMPTON, Pete TURNER, Barry 24 WILLIS, Kyle SUTHERLAND, Phil BLISS, Cody	5 4 3 4 3 3 2 2 1 1 1	1 2 2	6 6 5 4 3 2 2 2 2 2 2 2	1.0/2 0.5/1	FF	FR-Yd	· · ·	1 1 1	Blkd	Sack/Yds // // // // // // // // // // // // //	QH
## 23 29 5 12 40 33 70 68 99 24 10 11 18 35	Player LITTLE, Bruce MUSTIN, Darren McTORRY, Chase FUSON, Chad LAWSON, JOSH TAYLOR, Cliff FORTE, Nick COMPTON, Pete TURNER, Barry 24 WILLIS, Kyle SUTHERLAND, Phil BLISS, Cody EDMONDSON, Addis	5 4 3 4 3 3 2 2 1 1 1	1 2 2	6 6 5 4 3 3 2 2 2 2 2 2 2 2	1.0/2 0.5/1 0.5/1	FF	FR-Yd	· · ·	1 1 1	Blkd	Sack/Yds // // // // // // // // // // // // //	QH
## 23 29 5 12 40 33 70 68 99 24 10 11 18 35 2	LITTLE, Bruce MUSTIN, Darren McTORRY, Chase FUSON, Chad LAWSON, JOSH TAYLOR, Cliff FORTE, Nick COMPTON, Pete TURNER, Barry 24 WILLIS, Kyle SUTHERLAND, Phil BLISS, Cody EDMONDSON, Addis GRIFFIN, Tyler	5 4 3 4 3 3 2 2 1 1 1	1 2 2	6 6 5 4 3 3 2 2 2 2 2 2 2 2 1	1.0/2 0.5/1 0.5/1 	FF	FR-Yd	· · ·	1 1 1	Blkd	Sack/Yds // // // // // // // // // // // // //	QH
## 23 5 12 40 33 70 68 99 24 10 11 18 35 2	Player LITTLE, Bruce MUSTIN, Darren McTORRY, Chase FUSON, Chad LAWSON, JOSH TAYLOR, Cliff FORTE, Nick COMPTON, Pete TURNER, Barry 24 WILLIS, Kyle SUTHERLAND, Phil BLISS, Cody EDMONDSON, Addis GRIFFIN, Tyler BURRIS, Steven	5 4 3 4 3 3 2 2 1 1 1	1 2 2	6 6 5 4 3 3 2 2 2 2 2 2 2 2 1 1	1.0/2 0.5/1 0.5/1	FF	FR-Yd	· · ·	1 1 1	Blkd	Sack/Yds	QH
## 23 5 12 40 33 70 68 99 24 10 11 18 35 2 71 43	LITTLE, Bruce MUSTIN, Darren McTORRY, Chase FUSON, Chad LAWSON, JOSH TAYLOR, Cliff FORTE, Nick COMPTON, Pete TURNER, Barry 24 WILLIS, Kyle SUTHERLAND, Phil BLISS, Cody EDMONDSON, Addis GRIFFIN, Tyler BURRIS, Steven MURPHY-RUTTIEN,	5 4 3 4 3 3 2 2 1 1 1	1 2 2	6 6 5 4 3 3 2 2 2 2 2 2 2 2 1 1	1.0/2 0.5/1 0.5/1 	FF	FR-Yd	· · ·	1 1 1	Blkd	Sack/Yds // // // // // // // // // // // // //	QH
## 23 5 12 40 33 70 68 99 24 10 11 18 35 2 71 43	LITTLE, Bruce MUSTIN, Darren McTORRY, Chase FUSON, Chad LAWSON, JOSH TAYLOR, Cliff FORTE, Nick COMPTON, Pete TURNER, Barry 24 WILLIS, Kyle SUTHERLAND, Phil BLISS, Cody EDMONDSON, Addis GRIFFIN, Tyler BURRIS, Steven MURPHY-RUTTIEN, REALL, Scottie	5 4 3 4 3 3 2 2 1 1 1	1 2 2	6 6 5 4 3 3 2 2 2 2 2 2 2 2 1 1 1	1.0/2 0.5/1 0.5/1 	FF	FR-Yd	· · ·	1 1 1	Blkd	Sack/Yds	QH
## 23 29 5 12 40 33 70 68 99 24 10 11 18 5 2 71 43 8 28	LITTLE, Bruce MUSTIN, Darren McTORRY, Chase FUSON, Chad LAWSON, JOSH TAYLOR, Cliff FORTE, Nick COMPTON, Pete TURNER, Barry 24 WILLIS, Kyle SUTHERLAND, Phil BLISS, Cody EDMONDSON, Addis GRIFFIN, Tyler BURRIS, Steven MURPHY-RUTTIEN, REALL, Scottie SMITH, Drew	5 4 3 4 3 3 2 2 1 1 1	1 2 2	6 6 5 4 3 3 2 2 2 2 2 2 2 2 1 1 1 1	1.0/2 0.5/1 0.5/1 	FF	FR-Yd	· · ·	1 1 1	Blkd	Sack/Yds	QH
## 23 29 5 12 40 33 70 68 99 24 10 11 18 5 2 71 43 8 28	LITTLE, Bruce MUSTIN, Darren McTORRY, Chase FUSON, Chad LAWSON, JOSH TAYLOR, Cliff FORTE, Nick COMPTON, Pete TURNER, Barry 24 WILLIS, Kyle SUTHERLAND, Phil BLISS, Cody EDMONDSON, Addis GRIFFIN, Tyler BURRIS, Steven MURPHY-RUTTIEN, REALL, Scottie	5 4 3 4 3 3 2 2 1 1 1	1 2 2	6 6 5 4 3 3 2 2 2 2 2 2 2 2 1 1 1	1.0/2 0.5/1 0.5/1 	FF	FR-Yd	· · ·	1 1 1	Blkd	Sack/Yds	QH
## 23 29 5 12 40 33 70 68 99 24 10 11 18 5 2 71 43 8 28	LITTLE, Bruce MUSTIN, Darren McTORRY, Chase FUSON, Chad LAWSON, JOSH TAYLOR, Cliff FORTE, Nick COMPTON, Pete TURNER, Barry 24 WILLIS, Kyle SUTHERLAND, Phil BLISS, Cody EDMONDSON, Addis GRIFFIN, Tyler BURRIS, Steven MURPHY-RUTTIEN, REALL, Scottie SMITH, Drew	5 4 3 4 3 3 2 2 1 1 1	1 2 2	6 6 5 4 3 3 2 2 2 2 2 2 2 2 1 1 1 1	1.0/2 0.5/1 	FF	FR-Yd	· · ·	1 1 1	Blkd	Sack/Yds	QH
## 23 29 5 12 40 33 70 68 99 24 10 11 18 35 27 43 8 28 15	LITTLE, Bruce MUSTIN, Darren McTORRY, Chase FUSON, Chad LAWSON, JOSH TAYLOR, Cliff FORTE, Nick COMPTON, Pete TURNER, Barry 24 WILLIS, Kyle SUTHERLAND, Phil BLISS, Cody EDMONDSON, Addis GRIFFIN, Tyler BURRIS, Steven MURPHY-RUTTIEN, REALL, Scottie SMITH, Drew HOUK, Davis	5 4 3 4 3 3 2 2 1 1 1	1 2 2 	6665443332222222111111111111111111111111111	1.0/2 0.5/1 0.5/1 	FF	FR-Yd	· · ·	1 1 1	Blkd	Sack/Yds	QH
## 23 29 5 12 40 33 70 68 92 4 10 11 18 35 27 43 8 8 15 7 9	LITTLE, Bruce MUSTIN, Darren McTORRY, Chase FUSON, Chad LAWSON, JOSH TAYLOR, Cliff FORTE, Nick COMPTON, Pete TURNER, Barry 24 WILLIS, Kyle SUTHERLAND, Phil BLISS, Cody EDMONDSON, Addis GRIFFIN, Tyler BURRIS, Steven MURPHY-RUTTIEN, REALL, Scottie SMITH, Drew HOUK, Davis TOWSEND, Theo	5 4 3 4 3 3 2 2 1 1 1	1 2 2	6 6 5 4 3 2 2 2 2 2 2 2 1 1 1 1 1 1	1.0/2 0.5/1 	FF	FR-Yd	· · ·	1 1 1	Blkd	Sack/Yds	QH

Quickie Statistics

Quickie Statistics (Final) Montgomery Bell Acad vs Brentwood Academy (Nov 22, 2002 at Nashville,TN)

BA

MBA

				•						
Score					27	11				
FIRST DOWNS					16	12				
RUSHES-YARDS (N	ET)			32-1	L21	31-70				
PASSING YDS (NE	T)			2	244	211				
Passes Att-Comp	-Int.			21-14	1-1	28-10-2				
TOTAL OFFENSE P	LAYS-Y	ZARDS.		53-3	365	59-281				
Fumble Returns-	Yards			(0 – 0	0-0				
Punt Returns-Ya	rds			3-	6	2-9				
Kickoff Returns	-Yards	3		2	2-8	6-112				
Interception Re	turns-	-Yards		2-	-31	1-8				
Punts (Number-A	vg)			2-31	L.5	3-31.7				
Fumbles-Lost				(0 – 0	2-2				
Penalties-Yards				5-	-18	2-8				
Possession Time				23	05	24:55				
Third-Down Conv	ersion	ıs		3 of	9	3 of 13				
Fourth-Down Con	versi	ons		1 of	3	2 of 5				
Red-Zone Scores	-Chan	ces		2	2-6	2-3				
	_									
Montgo	_			_	_		wood 2		-	_
Rushing			_	Avg		shing		Yds TI	_	_
FISHER, Michael						TTLE, Bruce		26 1		
GOODMAN,Blake						COCK, Jefferso		16 (
ADAMS, Preston			20			TORRY, Chase		9 (-	9.0
SAYLES, Brent	2	14 0	10	7.0	TC	WSEND, Theo	8	8 () 9	1.0
Passing	Δ++Cr	nnTnt	Vde r	TD Lng	Da	ssing	2 + + C1	mnTnt	Vde	TD Lng
FISHER, Michael		13-1	246	2 54		COCK,Jefferso		-	211	0 60
PETTUS, Scott		L-0			AL	COCK, OCTICIBO	20	10 2	211	0 00
TETTOD, DCOCC		. 0	2	0 0						
Receiving	No.	Yds	TD	Long	Re	ceiving	No.	Yds	TD	Long
SANTI, Tom	5	94	1	44	TU	RNER, Barry	3	72	0	60
GOODMAN,Blake	4	45	1	28	Мс	TORRY,Chase				30
FRENCH, Brad	2	87	0	54		SON, Chad	3		0	34
JACQUES, Mattew	1	15	0	15	GR	IFFIN, Tyler	1	13	0	13

FRENCH, Brad	2	8 /	U	54	FUSON, Chad	3	54	0 34	Ł
JACQUES, Mattew	1	15	0	15	GRIFFIN, Tyler	1	13	0 13	3
Punting MOSES,Ryan	No.	Avg 31.5	Long	g I20 7 1	Punting BLISS,Cody	No.	Avg 31.7	Long I20	
Punt returns SAYLES,Brent CALDWELL,Fletch	No. 2 1	Yds -9 3	TD 0 0	Long 0 3	Punt returns FUSON,Chad	No. 2	Yds 9	TD Long 0 6	_
Kick returns BURNS,Ryan CRUMBO,Jed	No. 1 1	Yds 8 0	TD 0 0	Long 8 0	Kick returns GRIFFIN,Tyler TOWSEND,Theo	No. 3 2	Yds 57 28	TD Long 0 22 0 28	2

1	Team	Qtr Time	Scoring play	Conversion I	Plays-Yards	TOP	MBA - BA
-							
Ε	BA	1st 04:59	VAUGHN, John 37 yd field goal		6-60	0:26	0 - 3
N	/IBA	1st 01:10	SANTI, Tom 18 yd pass from FISHER, Michael	HAHNFELDT,Bryan kick	9-90	3:38	7 - 3
N	/IBA	2nd 11:53	GOODMAN,Blake 6 yd run	HAHNFELDT,Bryan kick	3-21	0:48	14 - 3
N	/IBA	3rd 06:56	GOODMAN,Blake 28 yd pass from FISHER,Michael	HAHNFELDT,Bryan kick	5-46	1:49	21 - 3
N	ИВА	3rd 03:36	FISHER, Michael 22 yd run	HAHNFELDT, Bryan kick failed	1 2-24	0:16	27 - 3
Ε	BA	4th 03:39	LITTLE, Bruce 12 yd run	LITTLE, Bruce rush	11-74	4:37	27 - 11

Participation Report

Participation Report (Final)
The Automated ScoreBook

Montgomery Bell Acad vs Brentwood Academy (Nov 22, 2002 at Nashville, TN)

Montgomery Bell Acad: 1-SAYLES,Brent, 2-CALDWELL,Fletch, 3-PETTUS,Scott, 5-JACQUES,Mattew, 6-SANTI,Tom, 7-GOODMAN,Blake, 8-MOSES,Ryan, 9-DAWSON,Lewis, 10-FRENCH,Brad, 11-SLOAN,Benson, 12-FISHER,Michael, 14-BURNS,Ryan, 16-BECKNER,Jim, 17-CRUMBO,Jed, 19-KOBAN,Michael, 21-GLUCK,Daniel, 22-HAHNFELDT,Bryan, 23-ADAMS,Preston, 28-DAVIS,Aaron, 29-GRAHAM,Bennett, 35-BARTHOLOMEW,Wil, 40-HUME,Chad, 42-MORGAN,Charlie, 44-KWAS,Michael, 49-HAURY,Clay, 50-BUBIS,Matt, 63-GRUBER,Chase, 78-FOSTER,Robert, 98-PARKER,John.

Brentwood Academy: 1-TOWSEND, Theo, 2-GRIFFIN, Tyler, 3-ADCOCK, Jefferso, 5-McTORRY, Chase, 6-VAUGHN, John, 7-VAUGHN, Will, 8-REALL, Scottie, 10-WILLIS, Kyle, 11-SUTHERLAND, Phil, 12-FUSON, Chad, 14-BEASLEY, Michael, 15-HOUK, Davis, 18-BLISS, Cody, 23-LITTLE, Bruce, 28-SMITH, Drew, 29-MUSTIN, Darren, 33-TAYLOR, Cliff, 35-EDMONDSON, Addis, 40-LAWSON, JOSH, 43-MURPHY-RUTTIEN,, 50-BUTLER, Josh, 68-COMPTON, Pete, 70-FORTE, Nick, 71-BURRIS, Steven, 79-DUNLAP, King, 99-TURNER, Barry.

Play-by-Play Summary (1st Quarter)

```
M 1-10 M40
             MBA ball on MBA40.
              18 kickoff 58 yards to the BA2, BEASLEY, Michael return 27 yards to the BA29
              (HUME, Chad; JACQUES, Mattew).
     B 1-10 B29
                 VAUGHN, Will rush for no gain to the BA29 (HUME, Chad).
     B 2-10 B29
                VAUGHN, Will rush for 1 yard to the BA30 (JACQUES, Mattew; PARKER, John).
     B 3-9 B30 ADCOCK, Jefferso pass incomplete to VAUGHN, Will.
     B 4-9 B30 BLISS, Cody punt 31 yards to the MBA39, CALDWELL, Fletch return 3 yards to
                 the MBA42 (HOUK, Davis; SMITH, Drew).
----- 3 plays, 1 yards, TOP 02:10 -----
              MONTGOMERY BELL ACAD drive start at 09:50 (1st).
 M 1-10 M42
              SAYLES, Brent rush for 10 yards to the BA48, 1ST DOWN MBA (COMPTON, Pete).
 M 1-10 M42
 M 1-10 B48
              ADAMS, Preston rush for 20 yards to the BA28, 1ST DOWN MBA
              (BLISS, Cody; TOWSEND, Theo).
 M 1-10 B28
              PETTUS, Scott pass complete to FISHER, Michael for loss of 2 yards to the BA30
              (McTORRY, Chase; BLISS, Cody).
 M 2-12 B30
              GRAHAM, Bennett rush for 6 yards to the BA24 (SUTHERLAND, Phil; McTORRY, Chase).
 M 3-6 B24 SAYLES, Brent rush for 4 yards to the BA20 (COMPTON, Pete).
 M 4-2 B20 ADAMS, Preston rush for no gain to the BA20
             (MURPHY-RUTTIEN,; SUTHERLAND, Phil).
----- 6 plays, 38 yards, TOP 04:25 ------
     B 1-10 B20
                 BRENTWOOD ACADEMY drive start at 05:25 (1st).
     B 1-10 B20
                 ADCOCK, Jefferso pass incomplete to McTORRY, Chase (KOBAN, Michael).
     B 2-10 B20 ADCOCK, Jefferso pass complete to TURNER, Barry for 60 yards to the MBA20,
                 1ST DOWN BA (BUBIS, Matt).
     B 1-10 M20
                 TOWSEND, Theo rush for loss of 3 yards to the MBA23 (ADAMS, Preston).
     B 2-13 M23 TOWSEND, Theo rush for 3 yards to the MBA20 (KOBAN, Michael).
     B 3-10 M20
                 LITTLE, Bruce rush for no gain to the MBA20 (FOSTER, Robert).
     B 4-10 M20 VAUGHN, John field goal attempt from 37 GOOD, clock 04:59.
                        ______
                        MONTGOMERY BELL ACAD 0, BRENTWOOD ACADEMY 3
                        _____
 ----- 6 plays, 60 yards, TOP 00:26 -----
                  BLISS, Cody kickoff 58 yards to the MBA2, BURNS, Ryan return 8 yards to
                  the MBA10 (24; REALL, Scottie).
              MONTGOMERY BELL ACAD drive start at 04:48 (1st).
 M 1-10 M10
 M 1-10 M10
              KOBAN, Michael rush for no gain to the MBA10 (TAYLOR, Cliff).
 M 2-10 M10
              FISHER, Michael pass complete to KOBAN, Michael for 5 yards to the MBA15
              (MUSTIN, Darren; LITTLE, Bruce).
 M 3-5 M15
              FISHER, Michael pass complete to SANTI, Tom for 2 yards to the MBA17
              (LITTLE, Bruce).
 M 4-3 M17
              FISHER, Michael pass complete to FRENCH, Brad for 54 yards to the BA29, 1ST
              DOWN MBA (GRIFFIN, Tyler).
 M 1-10 B29
              GOODMAN, Blake rush for 5 yards to the BA24 (LITTLE, Bruce).
 M 2-5 B24
              GOODMAN, Blake rush for 3 yards to the BA21 (LITTLE, Bruce).
 M 3-2 B21
              FISHER, Michael rush for 3 yards to the BA18, 1ST DOWN MBA (LITTLE, Bruce).
 M 1-10 B18
              KOBAN, Michael rush for no gain to the BA18.
 M 2-10 B18
              FISHER, Michael pass complete to SANTI, Tom for 18 yards to the BAO, 1ST
              DOWN MBA, TOUCHDOWN, clock 01:10.
              HAHNFELDT, Bryan kick attempt good.
                        ______
                        MONTGOMERY BELL ACAD 7, BRENTWOOD ACADEMY 3
                        _____
```

----- 9 plays, 90 yards, TOP 03:38 -----

18 kickoff 53 yards to the BA7, GRIFFIN, Tyler return 15 yards to the BA22 (HAURY,Clay).

B 1-10 B22 BRENTWOOD ACADEMY drive start at 00:55 (1st).

B 1-10 B22 TOWSEND, Theo rush to the BA21, fumble forced by GOODMAN, Blake, fumble by TOWSEND, Theo recovered by MBA GOODMAN, Blake at BA21.

----- 1 plays, minus 1 yards, TOP 00:14 -----

M 1-10 B21 MONTGOMERY BELL ACAD drive start at 00:41 (1st).

M 1-10 B21 KOBAN, Michael rush for loss of 2 yards to the BA23 (MUSTIN, Darren).

MONTGOMERY BELL ACAD 7, BRENTWOOD ACADEMY 3

Play-by-Play Summary (2nd quarter)

M 1-G B03

```
Start of 2nd quarter, clock 12:00.
 M 2-12 B23
 M 2-12 B23
              FISHER, Michael pass complete to SANTI, Tom for 17 yards to the BA6, 1ST
              DOWN MBA (FUSON, Chad).
 M 1-G B06
              GOODMAN, Blake rush for 6 yards to the BAO, TOUCHDOWN, clock 11:53.
              HAHNFELDT, Bryan kick attempt good.
                         ______
                         MONTGOMERY BELL ACAD 14, BRENTWOOD ACADEMY 3
                         ----- 3 plays, 21 yards, TOP 00:48 -----
              18 kickoff 55 yards to the BA5, TOWSEND, Theo return 28 yards to the BA33
              (BECKNER, Jim).
     B 1-10 B33
                 BRENTWOOD ACADEMY drive start at 11:43 (2nd).
     B 1-10 B33
                ADCOCK, Jefferso rush for loss of 1 yard to the BA32 (DAWSON, Lewis).
     B 2-11 B32 ADCOCK, Jefferso pass incomplete to REALL, Scottie.
     B 3-11 B32 ADCOCK, Jefferso pass incomplete to REALL, Scottie.
                BLISS, Cody punt 32 yards to the MBA36, SAYLES, Brent return 0 yards to
     B 4-11 B32
                  the MBA36 (WILLIS, Kyle).
----- 3 plays, minus 1 yards, TOP 00:55 ------
 M 1-10 M36
              MONTGOMERY BELL ACAD drive start at 10:48 (2nd).
              FISHER, Michael pass complete to SANTI, Tom for 44 yards to the BA20, 1ST
 M 1-10 M36
              DOWN MBA (FUSON, Chad).
 M 1-10 B20
              FRENCH, Brad pass complete to FISHER, Michael for 20 yards to the BAO, clock
              09:42, PENALTY MBA clipping 1 yards to the BA21, NO PLAY.
 M 1-11 B21
              FISHER, Michael pass incomplete to GOODMAN, Blake.
 M 2-11 B21
              FISHER, Michael pass intercepted by FUSON, Chad at the BA2, FUSON, Chad return
              8 yards to the BA10 (FRENCH, Brad).
----- 3 plays, 43 yards, TOP 01:19 ------
     B 1-10 B10
                  BRENTWOOD ACADEMY drive start at 09:29 (2nd).
                  LITTLE, Bruce rush for 7 yards to the BA17 (JACQUES, Mattew).
     B 1-10 B10
                  MUSTIN, Darren rush for 3 yards to the BA20, 1ST DOWN BA
     B 2-3 B17
                  (DAWSON, Lewis; SLOAN, Benson).
     B 1-10 B20
                  ADCOCK, Jefferso pass complete to FUSON, Chad for 34 yards to the MBA46,
                  1ST DOWN BA (SLOAN, Benson).
     B 1-10 M46
                  PENALTY BA delay of game 3 yards to the MBA49.
     B 1-13 M49
                  ADCOCK, Jefferso pass complete to McTORRY, Chase for 29 yards to the
                  MBA20, 1ST DOWN BA (DAWSON, Lewis).
     B 1-10 M20
                  LITTLE, Bruce rush to the MBA25, fumble forced by 18, fumble by
                  LITTLE, Bruce recovered by MBA 18 at MBA25.
----- 5 plays, 65 yards, TOP 02:37 -----
 M 1-10 M25
              MONTGOMERY BELL ACAD drive start at 06:52 (2nd).
 M 1-10 M25
              KOBAN, Michael rush for 8 yards to the MBA33 (LAWSON, JOSH).
 M 2-2 M33
              KOBAN, Michael rush for 2 yards to the MBA35, 1ST DOWN MBA
              (TAYLOR, Cliff).
              FISHER, Michael pass complete to GOODMAN, Blake for 3 yards to the MBA38
 M 1-10 M35
              (LAWSON, JOSH).
 M 2-7 M38
              FISHER, Michael pass complete to SANTI, Tom for 13 yards to the BA49, 1ST
              DOWN MBA (McTORRY, Chase).
 M 1-10 B49
              FISHER, Michael pass incomplete to JACQUES, Mattew.
 M 2-10 B49
              FISHER, Michael pass complete to FRENCH, Brad for 33 yards to the BA16, 1ST
              DOWN MBA (McTORRY, Chase).
              GOODMAN, Blake rush for 3 yards to the BA13 (FORTE, Nick).
 M 1-10 B16
 M 2-7 B13
              FISHER, Michael pass complete to GOODMAN, Blake for 10 yards to the BA3,
              1ST DOWN MBA (FUSON, Chad).
 M 1-G B03
              Timeout Montgomery Bell Acad, clock 02:16.
```

FISHER, Michael pass incomplete to SANTI, Tom (WILLIS, Kyle).

```
M 2-G B03 18 rush for 1 yard to the BA2 (MUSTIN, Darren).
 M 3-G B02 PETTUS, Scott rush for 1 yard to the BA1 (FORTE, Nick).
 M 4-G B01 KOBAN, Michael rush for no gain to the BA1 (WILLIS, Kyle; MUSTIN, Darren).
----- 12 plays, 74 yards, TOP 05:53 -----
     B 1-10 B01 BRENTWOOD ACADEMY drive start at 00:59 (2nd).
     B 1-10 B01 ADCOCK, Jefferso rush for 2 yards to the BA3 (KWAS, Michael).
     B 2-8 B03 ADCOCK, Jefferso pass intercepted by JACQUES, Mattew at the BA36,
                 JACQUES, Mattew return 0 yards to the BA36.
----- 2 plays, 2 yards, TOP 00:21 -----
 M 1-10 B36
            MONTGOMERY BELL ACAD drive start at 00:38 (2nd).
 M 1-10 B36 FISHER, Michael pass incomplete.
 M 2-10 B36 PENALTY MBA false start 5 yards to the BA41.
 M 2-15 B41 FISHER, Michael pass incomplete to JACQUES, Mattew (MUSTIN, Darren).
 M 3-15 B41 FISHER, Michael pass complete to JACQUES, Mattew for 15 yards to the BA26,
              1ST DOWN MBA (McTORRY, Chase).
 M 1-10 B26 End of 1st half, clock 00:00.
```

MONTGOMERY BELL ACAD 14, BRENTWOOD ACADEMY 3

Play-by-Play Summary (3rd quarter)

```
Start of 3rd quarter, clock 12:00, MBA ball on MBA40.
----- 3 plays, 10 yards, TOP 00:38 ------
             18 kickoff 57 yards to the BA3, TOWSEND, Theo return 0 yards to the BA3,
             out-of-bounds.
     B 1-10 B03
               BRENTWOOD ACADEMY drive start at 12:00 (3rd).
     B 1-10 B03 ADCOCK, Jefferso rush for 8 yards to the BA11 (SLOAN, Benson).
     B 2-2 B11 ADCOCK, Jefferso rush for 3 yards to the BA14, 1ST DOWN BA
                 (MORGAN, Charlie).
     B 1-10 B14 TOWSEND, Theo rush for no gain to the BA14 (KOBAN, Michael).
     B 2-10 B14 MUSTIN, Darren rush for no gain to the BA14 (DAVIS, Aaron).
     B 3-10 B14 LITTLE, Bruce rush for loss of 9 yards to the BA5 (SAYLES, Brent).
     B 4-19 B05 BLISS, Cody punt 32 yards to the BA37, SAYLES, Brent return -9 yards to
                 the BA46 (EDMONDSON, Addis).
----- 5 plays, 2 yards, TOP 03:15 -------
            MONTGOMERY BELL ACAD drive start at 08:45 (3rd).
 M 1-10 B46
 M 1-10 B46 KOBAN, Michael rush for loss of 2 yards to the BA48
             (TURNER, Barry; BURRIS, Steven).
 M 2-12 B48
            KOBAN, Michael rush for 6 yards to the BA42 (LITTLE, Bruce).
 M 3-6 B42 FISHER, Michael rush for 14 yards to the BA28, 1ST DOWN MBA
             (FUSON, Chad).
 M 1-10 B28
             FISHER, Michael pass incomplete to FISHER, Michael.
 M 2-10 B28
             FISHER, Michael pass complete to GOODMAN, Blake for 28 yards to the BAO,
             1ST DOWN MBA, TOUCHDOWN, clock 06:56.
             HAHNFELDT, Bryan kick attempt good.
                        _____
                       MONTGOMERY BELL ACAD 21, BRENTWOOD ACADEMY 3
                       _____
 ----- 5 plays, 46 yards, TOP 01:49 -------
             HAHNFELDT, Bryan kickoff 57 yards to the BA3, GRIFFIN, Tyler return 22 yards
             to the BA25 (HAHNFELDT, Bryan).
                BRENTWOOD ACADEMY drive start at 06:41 (3rd).
     B 1-10 B25
     B 1-10 B25 TOWSEND, Theo rush for 5 yards to the BA30 (DAVIS, Aaron).
     B 2-5 B30 ADCOCK, Jefferso pass complete to FUSON, Chad for 2 yards to the BA32
                (SLOAN, Benson).
     B 3-3 B32 ADCOCK, Jefferso pass complete to FUSON, Chad for 18 yards to the 50
                 yardline, 1ST DOWN BA (SLOAN, Benson).
     B 1-10 B50
                 ADCOCK, Jefferso rush for 4 yards to the MBA46 (18).
               ADCOCK, Jefferso pass incomplete to McTORRY, Chase.
     B 2-6 M46
     B 3-6 M46
                 ADCOCK, Jefferso pass intercepted by DAWSON, Lewis at the MBA45,
                 DAWSON, Lewis return 31 yards to the BA24.
----- 6 plays, 29 yards, TOP 02:49 ------
             MONTGOMERY BELL ACAD drive start at 03:52 (3rd).
 M 1-10 B24
 M 1-10 B24
             FISHER, Michael rush for 2 yards to the BA22 (LAWSON, JOSH).
 M 2-8 B22
             FISHER, Michael rush for 22 yards to the BAO, 1ST DOWN MBA, TOUCHDOWN,
             clock 03:36.
             HAHNFELDT, Bryan kick attempt failed.
                       _____
                       MONTGOMERY BELL ACAD 27, BRENTWOOD ACADEMY 3
                       ______
----- 2 plays, 24 yards, TOP 00:16 ------
```

HAHNFELDT, Bryan kickoff 58 yards to the BA2, GRIFFIN, Tyler return 20 yards to the BA22 (HAHNFELDT, Bryan).

B 1-10 B22 BRENTWOOD ACADEMY drive start at 02:56 (3rd).
B 1-10 B22 LITTLE, Bruce rush for no gain to the BA22 (SLOAN, Benson).
B 2-10 B22 TOWSEND, Theo rush for 9 yards to the BA31 (GLUCK, Daniel).
B 3-1 B31 ADCOCK, Jefferso rush for 2 yards to the BA33, 1ST DOWN BA (GLUCK, Daniel).
B 1-10 B33 TOWSEND, Theo rush for no gain to the BA33 (KOBAN, Michael; HAURY, Clay).
B 2-10 B33 ADCOCK, Jefferso pass incomplete (KOBAN, Michael).
B 3-10 B33 ADCOCK, Jefferso pass complete to McTORRY, Chase for 13 yards to the BA46, 1ST DOWN BA.
B 1-10 B46 ADCOCK, Jefferso rush for 3 yards to the BA49 (18; SLOAN, Benson).

Play-by-Play Summary (4th quarter)

(TAYLOR, Cliff).

```
Start of 4th quarter, clock 12:00.
     B 2-7 B49
                  ADCOCK, Jefferso pass incomplete to TURNER, Barry (JACQUES, Mattew).
     B 2-7
           B49
     В 3-7 В49
                  ADCOCK, Jefferso pass complete to TURNER, Barry for loss of 3 yards to the
                  BA46 (SAYLES, Brent).
     B 4-10 B46
                  ADCOCK, Jefferso pass complete to TURNER, Barry for 15 yards to the MBA39,
                  1ST DOWN BA (SAYLES, Brent).
     B 1-10 M39
                  ADCOCK, Jefferso pass incomplete to McTORRY, Chase (SAYLES, Brent).
     B 2-10 M39
                  ADCOCK, Jefferso rush for 1 yard to the MBA38
                  (GRAHAM, Bennett; HAURY, Clay).
     B 3-9 M38
                  ADCOCK, Jefferso pass incomplete to TURNER, Barry.
     B 4-9 M38
                ADCOCK, Jefferso pass incomplete to McTORRY, Chase.
  ----- 14 plays, 40 yards, TOP 04:40 -------
 M 1-10 M38
              MONTGOMERY BELL ACAD drive start at 10:16 (4th).
 M 1-10 M38
              GOODMAN, Blake rush for 12 yards to the 50 yardline, 1ST DOWN MBA
              (24).
 M 1-10 M50
              GOODMAN, Blake rush for 1 yard to the BA49 (MUSTIN, Darren).
 M 2-9 B49
              Timeout Montgomery Bell Acad, clock 09:28.
              FRENCH, Brad rush for 4 yards to the BA45 (MUSTIN, Darren).
 M 2-9 B49
 M 3-5 B45
              GOODMAN, Blake rush for loss of 1 yard to the BA46 (BUTLER, Josh; DUNLAP, King).
 M 4-6 B46
              MOSES, Ryan punt 26 yards to the BA20, FUSON, Chad return 6 yards to the BA26
              (BARTHOLOMEW, Wil).
----- 4 plays, 16 yards, TOP 02:00 ------
     B 1-10 B26
                  BRENTWOOD ACADEMY drive start at 08:16 (4th).
     B 1-10 B26
                  LITTLE, Bruce rush for 21 yards to the BA47, 1ST DOWN BA
                  (DAWSON, Lewis; SLOAN, Benson).
     B 1-10 B47
                  ADCOCK, Jefferso rush for loss of 6 yards to the BA41 (DAVIS, Aaron; 18).
                  ADCOCK, Jefferso pass incomplete to TURNER, Barry.
     B 2-16 B41
     B 3-16 B41
                 ADCOCK, Jefferso pass complete to GRIFFIN, Tyler for 13 yards to the MBA46
                  (MORGAN, Charlie).
     B 4-3 M46
                  ADCOCK, Jefferso pass complete to McTORRY, Chase for 30 yards to the
                  MBA16, 1ST DOWN BA (DAVIS, Aaron).
     B 1-10 M16
                  LITTLE, Bruce rush for no gain to the MBA16 (GRUBER, Chase).
     B 2-10 M16
                  GRIFFIN, Tyler rush for 7 yards to the MBA9 (SAYLES, Brent).
     B 3-3 M09
                  TOWSEND, Theo rush for loss of 5 yards to the MBA14 (GOODMAN, Blake).
     B 4-8 M14
                  ADCOCK, Jefferso pass incomplete to REALL, Scottie, PENALTY MBA pass
                  interference 7 yards to the MBA7, 1ST DOWN BA.
     B 1-G M07
                  1st and 7.
     B 1-G M07
                 PENALTY BA illegal procedure 5 yards to the MBA12.
     B 1-G M12
                  ADCOCK, Jefferso pass incomplete to FUSON, Chad.
     B 2-G M12
                  LITTLE, Bruce rush for 12 yards to the MBAO, TOUCHDOWN, clock 03:39.
     B 1-G M02
                  Timeout Montgomery Bell Acad, clock 03:35.
     B 1-G M02
                  PENALTY MBA pass interference 1 yards to the MBA1.
                  LITTLE, Bruce rush attempt good.
                        _____
                        MONTGOMERY BELL ACAD 27, BRENTWOOD ACADEMY 11
                        _____
----- 11 plays, 74 yards, TOP 04:37 -------
                  BLISS, Cody kickoff 6 yards to the BA46, CRUMBO, Jed return 0 yards to the
                  BA46.
 M 1-10 B46
              MONTGOMERY BELL ACAD drive start at 03:35 (4th).
 M 1-10 B46
              ADAMS, Preston rush for loss of 3 yards to the BA49.
 M 2-13 B49
              PENALTY MBA false start 4 yards to the MBA47.
 M 2-17 M47
              GOODMAN, Blake rush for 4 yards to the BA49 (TURNER, Barry).
 M 3-13 B49
              Timeout Brentwood Academy, clock 02:33.
 M 3-13 B49
              FISHER, Michael pass complete to GOODMAN, Blake for 4 yards to the BA45
```

M 4-9 B45 MOSES, Ryan punt 37 yards to the BA8, FUSON, Chad return 3 yards to the BA11 (FISHER, Michael). ----- 3 plays, 1 yards, TOP 01:31 -----B 1-10 B11 BRENTWOOD ACADEMY drive start at 02:04 (4th). B 1-10 B11 ADCOCK, Jefferso pass incomplete to GRIFFIN, Tyler. B 2-10 B11 ADCOCK, Jefferso pass incomplete to McTORRY, Chase. B 3-10 B11 McTORRY, Chase rush for 9 yards to the BA20 (97). B 4-1 B20 ADCOCK, Jefferso pass incomplete. ----- 4 plays, 9 yards, TOP 01:31 ------M 1-10 B20 TEAM rush for loss of 4 yards to the BA24. M 2-14 B24 TEAM rush for loss of 2 yards to the BA26. M 3-16 B26 MONTGOMERY BELL ACAD drive start at 00:33 (4th), MBA ball on BA26. M 3-16 B26 TEAM rush for loss of 2 yards to the BA28. Offensive MVP-#12 MICHAEL FISHER Defensive MVP-#9 Lewis Dawson M 4-18 B28 End of 2nd half, clock 00:00. ----- 3 plays, minus 8 yards, TOP 00:33 ------

MONTGOMERY BELL ACAD 27, BRENTWOOD ACADEMY 11

Play Breakdown Summary

Play Breakdown Summary (Final)

Montgomery Bell Acad vs Brentwood Academy (Nov 22, 2002 at Nashville, TN)

Montgomery Bell Ac	ad			Brentwood Academy			
Down	RUN	PASS	Total	Down	RUN	PASS	Total
OVERALL	32	21	53	OVERALL	31	28	59
1ST DOWN	15	8	23	1ST DOWN	17	6	23
2ND DOWN-SHORT	2	0	2	2ND DOWN-SHORT	2	0	2
2ND DOWN-MIDDLE	1	0	1	2ND DOWN-MIDDLE	0	2	2
2ND DOWN-LONG	6	9	15	2ND DOWN-LONG	7	7	14
3RD DOWN-SHORT	2	0	2	3RD DOWN-SHORT	1	0	1
3RD DOWN-MIDDLE	0	0	0	3RD DOWN-MIDDLE	1	1	2
3RD DOWN-LONG	4	3	7	3RD DOWN-LONG	3	7	10
4TH DOWN	2	1	3	4TH DOWN	0	5	5
Montgomery Bell Ac	ad			Brentwood Academy			
Formation F	UN PA	ASS I	otal	Formation R	UN P	ASS :	Гotal
	32	21	53		31	28	59

Play Breakdown

Play Breakdown (Final)

Montgomery Bell Acad vs Brentwood Academy (Nov 22, 2002 at Nashville, TN)

Montgomery Bell Acad (Sorted by Play type)

```
1ST DOWN RUN (15 RUN, 8 PASS)
                                                                 1ST DOWN PASS
1-10 M42 #1
             10 [ ]
                                                                 1-10 B28 #12
                                                                                  - [
1-10 B24 #12
             2 [
                                                                 1-10 B28 #12
                                                                                 -2 [
1-10 M25 #19
                                                                 1-10 B49 #5
                                                                                 - [
             1 8
                                                                                 - [
1-10 M10 #19
              1 0
                                                                 1-3 B03 #6
              0 [
                                                                                44 [
1-10 B18 #19
                                                                 1-10 M36 #6
             -2 [
1-10 B21 #19
                                                                 1-10 M35 #7
                                                                                 3 [
                                                                                         ]
             -2 [
1-10 B46 #19
                                                                 1-11 B21 #7
                                                                                  - [
                                                                                         ]
1-10 B48 #23
            20 [
                                                                 1-10 B36 #
1-10 B46 #23
            -3 [
1-6 B06 #7
             6 [
                     1
1-10 M50 #7
             1 [
1-10 M38 #7
             12 [
1-10 B16 #7
              3 [
                      ]
1-10 B29 #7
              5 [
                     1
1-10 B20 #TM -4 [
2ND-SHORT RUN (2 RUN, 0 PASS)
                                                                 2ND-SHORT PASS
2-3 B03 #18
              1 [ ]
2-2 M33 #19
              2 [
2ND-MIDDLE RUN (1 RUN, 0 PASS)
                                                                 2ND-MIDDLE PASS
2-5 B24 #7
              3 [
             (6 RUN, 9 PASS)
                                                                 2ND-LONG PASS
2ND-LONG RUN
                                                                 2-10 B49 #10
2-9 B49 #10
             4 [
                                                                                 33 [
2-8 B22 #12
             22 [
                                                                 2-11 B21 #
                                                                                INT [
2-12 B48 #19
              6 [
                                                                 2-10 M10 #19
                                                                                 5 [
                     ]
                                                                                         ]
2-12 B30 #29
              6 [
                                                                 2-15 B41 #5
                     ]
                                                                                  - [
2-17 M47 #7
              4 [
                                                                 2-7 M38 #6
                                                                                13 [
2-14 B24 #TM -2 [
                                                                 2-12 B23 #6
                                                                                17 [
                                                                 2-10 B18 #6
                                                                                18 [
                                                                                         ]
                                                                 2-7 B13 #7
                                                                                10 [
                                                                                         ]
                                                                 2-10 B28 #7
                                                                                 28 [
```

3RD-SHORT RUN 3-2 B21 #12 3-2 B02 #3	(2 RUN, 0 PASS) 3 [] 1 []	3RD-SHORT PASS	
3RD-MIDDLE RUN	(0 RUN, 0 PASS)	3RD-MIDDLE PASS	
3RD-LONG RUN	(4 RUN, 3 PASS)	3RD-LONG PASS	
3-6 B24 #1	4 []	3-15 B41 #5 15 []
3-6 B42 #12	14 []	3-5 M15 #6 2 []
3-5 B45 #7	-1 []	3-13 B49 #7 4 []
3-16 B26 #TM	-2 []		
4TH DOWN RUN	(2 RUN, 1 PASS)	4TH DOWN PASS	
4-1 B01 #19	0 []	4-3 M17 #10 54 []
4-2 B20 #23	0 []		

Play Breakdown

Play Breakdown (Final)
Montgomery Bell Acad vs Brentwood Academy (Nov 22, 2002 at Nashville,TN)

Brentwood Academy (Sorted by Play type)

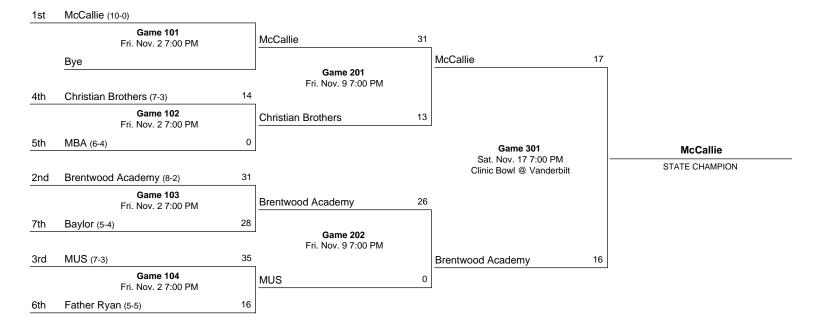
	Brentwood Academy	(Soliced by Play	cybe)					
1ST DOWN RUN (17 RUN, 6 1-10 M20 #1 -3 [] 1-10 B25 #1 5 [] 1-10 B14 #1 0 [] 1-10 B33 #1 -1 [] 1-10 M16 #23 0 [] 1-10 M20 #23 -5 [] 1-10 B26 #23 21 [] 1-10 B10 #23 7 [] 1-10 B22 #23 0 [] 1-10 B246 #3 3 [] 1-10 B46 #3 3 [] 1-10 B47 #3 -6 [] 1-10 B33 #3 -1 [] 1-10 B01 #3 2 [] 1-10 B03 #3 8 [] 1-10 B29 #7 0 []	PASS)		1 1 1 1	LST DOWN L-12 M12 L-10 B20 L-10 B11 L-10 M39 L-10 B20 L-13 M49	#12 #12 #2 #5 #5	34 - - -	[[[]]]]
2ND-SHORT RUN (2 RUN, 0 2-3 B17 #29 3 [] 2-2 B11 #3 3 []	PASS)		2	2nd-short	r PASS			
2ND-MIDDLE RUN (0 RUN, 2	2 PASS)		2	2ND-MIDDI 2-5 B30 2-6 M46	#12	2	[[]
2ND-LONG RUN (7 RUN, 7 B 2-10 B22 #1 9 [] 2-13 M23 #1 3 [] 2-10 M16 #2 7 [] 2-12 M12 #23 12 [] 2-10 B14 #29 0 [] 2-10 M39 #3 1 [] 2-10 B29 #7 1 [] 3RD-SHORT RUN (1 RUN, 0			2 2 2 2 2 2 2 2	2ND-LONG 2-10 B11 2-8 B03 2-11 B32 2-7 B49 2-10 B20 2-16 B41 2-10 B33	#5 # 8 #99 #99 #99	- 60 -	[[[[]]]]
3-1 B31 #3 2 [] 3RD-MIDDLE RUN (1 RUN, 1	L PASS)		3	BRD-MIDDI	LE PASS	}		

3-3 M09 #1	-5 []	3-3 B32 #12 18 []
3RD-LONG RUN	(3 RUN, 7 PASS)	3RD-LONG PASS
3-10 B14 #23	-9 []	3-16 B41 #2 13 []
3-10 M20 #23	0 []	3-10 B33 #5 13 []
3-10 B11 #5	9 []	3-9 B30 #7 - []
		3-11 B32 #8 - []
		3-6 M46 # INT []
		3-9 M38 #99 - []
		3-7 B49 #99 -3 []
4TH DOWN RUN	(0 RUN, 5 PASS)	4TH DOWN PASS
		4-9 M38 #5 - []
		4-3 M46 #5 30 []
		4-8 M14 #8 - []
		4-10 B46 #99 15 []
		4-1 B20 # - []

2001 Division II Class AAA Football Playoffs

November 2 - November 17, 2001 -





Notes:

2000 Division II Class AA Football Playoffs



November 3 - November 18, 2000 -



Box Score (Final)

Brentwood Academy vs Montgomery Bell Acad (Nov 18, 2000 at Nashville, TN)

Scoring Summary:

1st 04:21 BA - SLAUGHTER, Jake 1 yd run (VAUGHN, John kick), 10 plays, 63 yards, TOP 6:02, BA 7 - MBA 0
3rd 01:50 MBA - WALL, Zach safety, , BA 7 - MBA 2
4th 00:38 MBA - MODRIS Dominique 21 yd pagg from MARTIN Ingle (MARTIN Ingle pagg failed), 2 plays, 22 yards, TO

4th 09:38 MBA - MORRIS, Dominiqu 21 yd pass from MARTIN, Ingle (MARTIN, Ingle pass failed), 3 plays, 23 yards, TOP 0:55, BA 7 - MBA 8

BA	MBA
10	8
39-53	31-84
106	57
18-12-0	13-5-1
57-159	44-141
0-0	0-0
2-10	2-24
1-8	2-44
1-3	0-0
6-41.2	7-37.6
1-1	0-0
5-55	7-37
27:06	20:54
0-0	5-47
	10 39-53 106 18-12-0 57-159 0-0 2-10 1-8 1-3 6-41.2 1-1 5-55 27:06

RUSHING: Brentwood Academy-BARNES, Darius 15-34; SLAUGHTER, Jake 10-20; ASHLEY, Ned 1-3; -EAGLES- 1-minus 1; KELLOGG, Jesse 12-minus 3. Montgomery Bell Acad-MARTIN, Ingle 10-39; MURPHY, Reid 12-18; OSEMWEGIE, Moses 5-17; MORRIS, Dominiqu 2-7; EVANS, Mitchell 1-4; TM 1-minus 1.

PASSING: Brentwood Academy-KELLOGG, Jesse 12-18-0-106. Montgomery Bell Acad-MARTIN, Ingle 5-13-1-57.

RECEIVING: Brentwood Academy-FUSON, Chad 5-45; HARRISON, David 2-24; HESSON, R.L. 2-12; BARNES, Darius 2-12; SLAUGHTER, Jake 1-13. Montgomery Bell Acad-MORRIS, Dominiqu 2-33; INGRAM, Steve 1-9; SENSING, Nathan 1-8; BILLIPS, B.J. 1-7.

INTERCEPTIONS: Brentwood Academy-MUSTIN,Darrien 1-3. Montgomery Bell
Acad-None.

Stadium: Dudley Field Attendance: 4000

Kickoff time: 5:12p End of Game: 7:20p Total elapsed time: 2:08

Officials: Referee: Julian Sampson; Umpire: Rod Goodner; Linesman: Allen Melton; Line judge: Mike Hammontree; Back judge: Larry Humphrey; Field judge: Steve Jones;

Scorer: CMC Stat Crew;

Temperature: 32 deg Wind: s10-15mp Weather: overcast & cold

Offensive MVP-Jesse Kellogg-BA Defensive MVP-Moses Osemwegie-MBA Brentwood Academy vs Montgomery Bell Acad (Nov 18, 2000 at Nashville, TN)

SACKS (UA-A): Brentwood Academy-None. Montgomery Bell Acad-TOMPKINS, Tee 1-1; MORRIS, Dominiqu 0-1; OSEMWEGIE, Moses 0-1; WALL, Zach 1-0; DENBO, Will 0-1.

TACKLES (UA-A): Brentwood Academy-AKERS,Tim 5-2; BOWKER,Clay 4-3; HARRISON,David 4-2; ABERNATHY,Brand 2-4; SLAUGHTER,Jake 2-3; GANICK,Chandler 2-2; McCULLOUGH,Tyle 1-2; THOMPSON,Quinto 1-1; JACOBS,Mikael 1-1; DAVIS,Jermonde 1-0; MARTIN,Chris 1-0; BARNES,Darius 0-1; FUSON,Chad 0-1; JACOBS,Brent 0-1; WILLIAMS,Blake 0-1. Montgomery Bell Acad-OSEMWEGIE,Moses 7-8; WALL,Zach 5-5; TOMPKINS,Tee 3-7; MORRIS,Dominiqu 3-6; INGRAM,Steve 4-4; BILLIPS,B.J. 1-5; WILSON,Andrew 2-3; DENBO,Will 1-3; WYLLY,Cook 0-4; SENSING,Nathan 2-0; MURPHY,Reid 1-0; FRAZIER,Bill 0-1.

Brentwood Academy vs Montgomery Bell Acad (Nov 18, 2000 at Nashville, TN)

Game Starters:

Brentwood Academy	Montgomery Bell Acad
-------------------	----------------------

POS	##	OFFENSE	POS		OFFENSE
SE	2	DAVIS, Jermonde	QB	10	MARTIN, Ingle
$_{ m LT}$	74	NELSON, Graham	FB	31	OSEMWEGIE, Moses
LG	69	HUSBAND, Andrew	TB	7	MURPHY,Reid
С	64	GANICK, Chandler	SE	1	MORRIS,Dominiqu
RG	72	BERRY,Michael	$_{ m FL}$	81	SENSING, Nathan
RT	60	BOURGEOIS, Taylo	С	62	RUSSELL, Ian
TE	96	96	RG	63	DENBO, Will
FL	12	FUSON, Chad	RT	73	SMITH, Hulsey
FB	44	SLAUGHTER, Jake	LG	53	LILES,William
TB	14	BARNES, Darius	$_{ m LT}$	59	LILES,Leighton
QB	7	KELLOGG,Jesse	TE	5	BILLIPS, B.J.
POS	##	DEFENSE	POS	##	DEFENSE
POS WE	## 29	DEFENSE MUSTIN, Darrien	POS FS	## 7	DEFENSE MURPHY,Reid
	29				·-
WE	29	MUSTIN, Darrien	FS	7	MURPHY, Reid
WE LT	29 54	MUSTIN, Darrien AKERS, Tim JACOBS, Brent	FS SS	7 1	MURPHY, Reid MORRIS, Dominiqu
WE LT LG	29 54 51	MUSTIN, Darrien AKERS, Tim JACOBS, Brent	FS SS RC	7 1 3	MURPHY,Reid MORRIS,Dominiqu INGRAM,Steve
WE LT LG RG	29 54 51 64	MUSTIN, Darrien AKERS, Tim JACOBS, Brent GANICK, Chandler	FS SS RC LC	7 1 3 11	MURPHY,Reid MORRIS,Dominiqu INGRAM,Steve JACKSON,Tate
WE LT LG RG RT	29 54 51 64 60 17	MUSTIN, Darrien AKERS, Tim JACOBS, Brent GANICK, Chandler BOURGEOIS, Taylo	FS SS RC LC LB	7 1 3 11 31	MURPHY, Reid MORRIS, Dominiqu INGRAM, Steve JACKSON, Tate OSEMWEGIE, Moses
WE LT LG RG RT SE	29 54 51 64 60 17	MUSTIN, Darrien AKERS, Tim JACOBS, Brent GANICK, Chandler BOURGEOIS, Taylo BOWKER, Clay	FS SS RC LC LB LB	7 1 3 11 31 66	MURPHY, Reid MORRIS, Dominiqu INGRAM, Steve JACKSON, Tate OSEMWEGIE, Moses WALL, Zach
WE LT LG RG RT SE LB	29 54 51 64 60 17 44	MUSTIN, Darrien AKERS, Tim JACOBS, Brent GANICK, Chandler BOURGEOIS, Taylo BOWKER, Clay SLAUGHTER, Jake	FS SS RC LC LB LB	7 1 3 11 31 66 5 83	MURPHY, Reid MORRIS, Dominiqu INGRAM, Steve JACKSON, Tate OSEMWEGIE, Moses WALL, Zach BILLIPS, B.J.
WE LT LG RG RT SE LB	29 54 51 64 60 17 44 30	MUSTIN, Darrien AKERS, Tim JACOBS, Brent GANICK, Chandler BOURGEOIS, Taylo BOWKER, Clay SLAUGHTER, Jake ABERNATHY, Brand	FS SS RC LC LB LB DE	7 1 3 11 31 66 5 83 78	MURPHY, Reid MORRIS, Dominiqu INGRAM, Steve JACKSON, Tate OSEMWEGIE, Moses WALL, Zach BILLIPS, B.J. WYLLY, Cook
WE LT LG RG RT SE LB LB CB	29 54 51 64 60 17 44 30 5	MUSTIN, Darrien AKERS, Tim JACOBS, Brent GANICK, Chandler BOURGEOIS, Taylo BOWKER, Clay SLAUGHTER, Jake ABERNATHY, Brand THOMPSON, Quinto	FS SS RC LC LB LB DE DE	7 1 3 11 31 66 5 83 78 63	MURPHY, Reid MORRIS, Dominiqu INGRAM, Steve JACKSON, Tate OSEMWEGIE, Moses WALL, Zach BILLIPS, B.J. WYLLY, Cook WILSON, Andrew

Player participation:

Brentwood Academy: 4-ASHLEY, Ned, 6-VAUGHN, John, 15-JACOBS, Mikael, 16-MARTIN, Chris, 18-BUSS, Kody, 27-WILLIAMS, Blake, 28-HARRISON, David, 45-HESSON, R.L..

Montgomery Bell Acad: 21-EVANS, Mitchell, 89-FRAZIER, Bill.

Team Statistics

Team Statistics (Final) CLINIC BOWL - 2000

Brentwood Academy vs Montgomery Bell Acad (Nov 18, 2000 at Nashville, TN)

	BA	MBA
FIRST DOWNS	10	8
Rushing	4	4
Passing	6	2
Penalty	0	2
Rushing Attempts	39	31
Yards Gained Rushing	112	103
Yards Lost Rushing	59	19
NET YARDS RUSHING	53	84
NET YARDS PASSING	106	57
Passes Attempted	18	13
Passes Completed	12	5
Had Intercepted	0	1
TOTAL OFFENSIVE PLAYS	57	44
TOTAL NET YARDS	159	141
Average Gain Per Play	2.8	3.2
Fumbles: Number-Lost	1-1	0-0
Penalties: Number-Yards	5-55	7-37
Number of Punts-Yards	6-247	7-263
Average Per Punt	41.2	37.6
Punt Returns: Number-Yards	2-10	2-24
Kickoff Returns: Number-Yards.	1-8	2-44
Interceptions: Number-Yards	1-3	0 – 0
Fumble Returns: Number-Yards	0-0	0-0
Miscellaneous Yards	0	0
Possession Time	27:06	20:54
Third-Down Conversions	6 of 15	3 of 12
Fourth-Down Conversions	1 of 1	0 of 1
Sacks By: Number-Yards	0 - 0	5-47

Play-by-Play Summary (1st Quarter)

```
Brentwood Academy wins toss and defers to 2nd half, MBA will receive
              BUSS, Kody kickoff 59 yards to the MBA1, MARTIN, Ingle return 23 yards to the
              MBA24 (MARTIN, Chris).
     M 1-10 M24 MURPHY, Reid rush for loss of 3 yards to the MBA21 (HARRISON, David).
     M 2-13 M21 MARTIN, Ingle pass incomplete (HARRISON, David).
     M 3-13 M21 EVANS, Mitchell rush for 4 yards to the MBA25
                  (BOWKER, Clay; McCULLOUGH, Tyle).
                MARTIN, Ingle punt 38 yards to the BA37, downed.
     M 4-9 M25
----- 3 plays, 1 yards, TOP 01:37 ------
 B 1-10 B37
              BRENTWOOD ACADEMY drive start at 10:23 (1st).
 B 1-10 B37
              KELLOGG, Jesse pass complete to FUSON, Chad for 7 yards to the BA44
              (INGRAM, Steve; OSEMWEGIE, Moses).
 B 2-3 B44
              KELLOGG, Jesse pass complete to HARRISON, David for 11 yards to the MBA45,
              1ST DOWN BA (OSEMWEGIE, Moses).
 B 1-10 M45
              BARNES, Darius rush for 22 yards to the MBA23, 1ST DOWN BA (MURPHY, Reid).
 B 1-10 M23
              SLAUGHTER, Jake rush for 5 yards to the MBA18 (WILSON, Andrew).
 B 2-5 M18
              BARNES, Darius rush for 1 yard to the MBA17 (MORRIS, Dominiqu; TOMPKINS, Tee).
 B 3-4 M17
              KELLOGG, Jesse pass complete to HARRISON, David for 13 yards to the MBA4,
              1ST DOWN BA (WYLLY, Cook; MORRIS, Dominiqu).
 B 1-G M04
              PENALTY MBA offside defense 2 yards to the MBA2.
 B 1-G M02
              BARNES, Darius rush for no gain to the MBA2 (OSEMWEGIE, Moses).
 B 2-G M02
              BARNES, Darius rush for 1 yard to the MBA1 (DENBO, Will; TOMPKINS, Tee).
 B 3-G M01
              SLAUGHTER, Jake rush for no gain to the MBA1 (BILLIPS, B.J.).
 B 4-G M01
              SLAUGHTER, Jake rush for 1 yard to the MBAO, TOUCHDOWN, clock 04:21.
              VAUGHN, John kick attempt good.
                         _____
                        BRENTWOOD ACADEMY 7, MONTGOMERY BELL ACAD 0
                        _____
----- 10 plays, 63 yards, TOP 06:02 ------
              BUSS, Kody kickoff 60 yards to the MBAO, touchback.
                 MONTGOMERY BELL ACAD drive start at 04:21 (1st).
     M 1-10 M20
     M 1-10 M20 MARTIN, Ingle rush for 1 yard to the MBA21 (JACOBS, Mikael).
     M 2-9 M21 MARTIN, Ingle pass complete to SENSING, Nathan for 8 yards to the MBA29
                 (BOWKER, Clay).
     M 3-1 M29
                OSEMWEGIE, Moses rush for no gain to the MBA29 (BOWKER, Clay).
     M 4-1 M29
                  Timeout Montgomery Bell Acad, clock 02:46.
     M 4-1 M29
                 MARTIN, Ingle punt 28 yards to the BA43, downed.
 ----- 3 plays, 9 yards, TOP 01:46 -----
 B 1-10 B43
              BRENTWOOD ACADEMY drive start at 02:35 (1st).
 B 1-10 B43
              BARNES, Darius rush for loss of 4 yards to the BA39 (OSEMWEGIE, Moses).
 B 2-14 B39
              KELLOGG, Jesse pass complete to BARNES, Darius for 2 yards to the BA41
              (OSEMWEGIE, Moses; INGRAM, Steve).
 B 3-12 B41
              KELLOGG, Jesse rush for 3 yards to the BA44 (OSEMWEGIE, Moses).
 B 4-9 B44 BUSS, Kody punt 41 yards to the MBA15, MORRIS, Dominiqu return 3 yards to the
             MBA18 (FUSON, Chad; WILLIAMS, Blake).
----- 3 plays, 1 yards, TOP 02:12 ------
     M 1-10 M18
                MONTGOMERY BELL ACAD drive start at 00:23 (1st).
     M 1-10 M18
                 MARTIN, Ingle pass incomplete to BILLIPS, B.J..
     M 2-10 M18
                 MORRIS, Dominiqu rush for 5 yards to the MBA23 (GANICK, Chandler).
                        =======END OF 1st QUARTER=======
                        BRENTWOOD ACADEMY 7, MONTGOMERY BELL ACAD 0
```

Play-by-Play Summary (2nd quarter)

M4-8 M21

```
Start of 2nd quarter, clock 12:00.
     M 3-5 M23
     M 3-5 M23
                  MARTIN, Ingle rush for 4 yards to the MBA27
                  (BARNES, Darius; ABERNATHY, Brand).
     M4-1 M27
                  MARTIN, Ingle punt 31 yards to the BA42, HESSON, R.L. return 7 yards to
                  the BA49 (WALL, Zach; WYLLY, Cook).
----- 3 plays, 9 yards, TOP 01:06 ------
              BRENTWOOD ACADEMY drive start at 11:17 (2nd).
 B 1-10 B49
 B 1-10 B49
              KELLOGG, Jesse pass complete to HESSON, R.L. for 6 yards to the MBA45
              (OSEMWEGIE, Moses; BILLIPS, B.J.).
 B 2-4 M45
              BARNES, Darius rush for 3 yards to the MBA42 (INGRAM, Steve).
 B 3-1 M42
              SLAUGHTER, Jake rush for 2 yards to the MBA40, 1ST DOWN BA (WALL, Zach).
 B 1-10 M40
              SLAUGHTER, Jake rush for 4 yards to the MBA36 (DENBO, Will).
 B 2-6 M36
              KELLOGG, Jesse pass incomplete to FUSON, Chad.
 B 3-6 M36
              KELLOGG, Jesse rush for 8 yards to the MBA28, 1ST DOWN BA (WALL, Zach).
 B 1-10 M28
              PENALTY BA delay of game 5 yards to the MBA33.
              PENALTY MBA offside defense 5 yards to the MBA28.
 B 1-15 M33
 B 1-10 M28
              KELLOGG, Jesse pass complete to SLAUGHTER, Jake for 13 yards to the MBA15
              (OSEMWEGIE, Moses), PENALTY BA clipping 15 yards to the MBA30.
 B 1-12 M30
 B 1-12 M30
              BARNES, Darius rush for 2 yards to the MBA28 (MORRIS, Dominiqu).
 B 2-10 M28
              SLAUGHTER, Jake rush for 2 yards to the MBA26 (WILSON, Andrew).
 B 3-8 M26
              Timeout Brentwood Academy, clock 07:15.
 B 3-8 M26
              KELLOGG, Jesse pass complete to FUSON, Chad for 11 yards to the MBA15, 1ST
              DOWN BA (INGRAM, Steve).
 B 1-10 M15
              SLAUGHTER, Jake rush for no gain to the MBA15 (WALL, Zach).
 B 2-10 M15
              KELLOGG, Jesse sacked to the MBA31, fumble by KELLOGG, Jesse recovered by MBA
              DENBO, Will at MBA31.
----- 12 plays, 20 yards, TOP 05:30 -----
     M 1-10 M31
                  MONTGOMERY BELL ACAD drive start at 05:47 (2nd).
     M 1-10 M31
                  MARTIN, Ingle rush for 1 yard to the MBA32 (McCULLOUGH, Tyle).
     M 2-9 M32
                  Timeout Montgomery Bell Acad, clock 05:07.
     M 2-9 M32
                  MURPHY, Reid rush for 3 yards to the MBA35 (AKERS, Tim), PENALTY BA
                  face mask 15 yards to the MBA50, 1ST DOWN MBA.
     M 1-10 M50
                  1st and 10.
     M 1-10 M50
                  MURPHY, Reid rush for 2 yards to the BA48 (BOWKER, Clay; HARRISON, David).
     M 2-8 B48
                  Timeout Montgomery Bell Acad, clock 04:01.
     M 2-8 B48
                  MURPHY, Reid rush for 2 yards to the BA46 (BOWKER, Clay).
                  MARTIN, Ingle pass complete to BILLIPS, B.J. for 7 yards to the BA39,
     M 3-6 B46
                  1ST DOWN MBA (ABERNATHY, Brand; SLAUGHTER, Jake).
     M 1-10 B39
                  OSEMWEGIE, Moses rush for 2 yards to the BA37 (HARRISON, David).
     M 2-8 B37
                  MARTIN, Ingle pass incomplete to BILLIPS, B.J..
     M 3-8 B37
                  MARTIN, Ingle pass intercepted by MUSTIN, Darrien at BA24, MUSTIN, Darrien
                  return 3 yards to the BA27 (SENSING, Nathan).
----- 8 plays, 32 yards, TOP 03:08 -----
 B 1-10 B27
              BRENTWOOD ACADEMY drive start at 02:39 (2nd).
              BARNES, Darius rush for 3 yards to the BA30 (BILLIPS, B.J.; OSEMWEGIE, Moses).
 B 1-10 B27
              BARNES, Darius rush for loss of 3 yards to the BA27 (TOMPKINS, Tee).
 B 2-7 B30
 B 3-10 B27
              BARNES, Darius rush for 3 yards to the BA30 (WALL, Zach).
 B 4-7 B30
             BUSS, Kody punt 51 yards to the MBA19, downed.
----- 3 plays, 3 yards, TOP 02:04 -----
     M 1-10 M19
                  MONTGOMERY BELL ACAD drive start at 00:35 (2nd).
     M 1-10 M19
                  MARTIN, Ingle pass incomplete to SENSING, Nathan (THOMPSON, Quinto).
     M 2-10 M19
                  PENALTY MBA illegal participation 5 yards to the MBA14.
     M 2-15 M14
                  MARTIN, Ingle rush for loss of 1 yard to the MBA13 (AKERS, Tim).
     M 3-16 M13
                  Timeout Brentwood Academy, clock 00:18.
     M 3-16 M13
                  OSEMWEGIE, Moses rush for 8 yards to the MBA21 (HARRISON, David).
```

Timeout Brentwood Academy, clock 00:11.

M 4-8 M21 MARTIN, Ingle punt 41 yards to the BA38, downed. ----- 3 plays, 2 yards, TOP 00:33 -----

B 1-10 B38 BRENTWOOD ACADEMY drive start at 00:02 (2nd).

B 1-10 B38 -EAGLES- rush for loss of 1 yard to the BA37.

B 2-11 B37 End of 1st half, clock 00:00.

BRENTWOOD ACADEMY 7, MONTGOMERY BELL ACAD 0

Play-by-Play Summary (3rd quarter)

```
B 2-11 B37 Start of 3rd quarter, clock 12:00, MBA ball on MBA40.
                  Brentwood Academy will receive ball to start 2nd half
----- 1 plays, minus 1 yards, TOP 00:02 ------
                  MARTIN, Ingle kickoff 60 yards to the BAO, touchback.
 B 1-10 B20
              BRENTWOOD ACADEMY drive start at 12:00 (3rd).
 B 1-10 B20
              KELLOGG, Jesse pass complete to HESSON, R.L. for 6 yards to the BA26
              (INGRAM, Steve).
 B 2-4 B26
              KELLOGG, Jesse pass incomplete to FUSON, Chad.
 B 3-4 B26 SLAUGHTER, Jake rush for 2 yards to the BA28 (TOMPKINS, Tee; BILLIPS, B.J.).
 B 4-2 B28 BUSS, Kody punt 37 yards to the MBA35, fair catch by MORRIS, Dominiqu,
              PENALTY BA kick catching interference 15 yards to the MBA50, 1ST DOWN
              MBA, 1st and 10, MBA ball on MBA50.
 ----- 3 plays, 8 yards, TOP 00:51 -----
                 MONTGOMERY BELL ACAD drive start at 11:09 (3rd).
     M 1-10 M50
                MURPHY, Reid rush for 13 yards to the BA37, 1ST DOWN MBA
     M 1-10 M50
                  (HARRISON, David; McCULLOUGH, Tyle).
     M 1-10 B37 MORRIS, Dominiqu rush for 2 yards to the BA35
                 (THOMPSON, Quinto; SLAUGHTER, Jake).
     M 2-8 B35 MURPHY, Reid rush for 2 yards to the BA33 (AKERS, Tim; ABERNATHY, Brand).
     M 3-6 B33 MARTIN, Ingle rush for 5 yards to the BA28 (ABERNATHY, Brand).
     M 4-1 B28 PENALTY MBA false start 5 yards to the BA33.
     M 4-6 B33 MARTIN, Ingle pass incomplete to BILLIPS, B.J., dropped pass.
----- 5 plays, 17 yards, TOP 02:23 ------
 B 1-10 B33
             BRENTWOOD ACADEMY drive start at 08:46 (3rd).
 B 1-10 B33 BARNES, Darius rush for 2 yards to the BA35 (OSEMWEGIE, Moses; WALL, Zach).
 B 2-8 B35
              BARNES, Darius rush for 2 yards to the BA37 (WILSON, Andrew; OSEMWEGIE, Moses).
 В 3-6 В37
              KELLOGG, Jesse rush for 15 yards to the MBA48, 1ST DOWN BA
              (WALL, Zach; FRAZIER, Bill).
 B 1-10 M48
              Timeout Brentwood Academy, clock 07:11.
 B 1-10 M48
             KELLOGG, Jesse sacked for loss of 11 yards to the BA41
              (TOMPKINS, Tee; DENBO, Will).
 B 2-21 B41 BARNES, Darius rush for 6 yards to the BA47 (MORRIS, Dominiqu; BILLIPS, B.J.).
 B 3-15 B47 KELLOGG, Jesse rush for 1 yard to the BA48 (MORRIS, Dominiqu).
 B 4-14 B48 BUSS, Kody punt 29 yards to the MBA23, downed.
----- 6 plays, 15 yards, TOP 03:41 ------
     M 1-10 M23
                MONTGOMERY BELL ACAD drive start at 05:05 (3rd).
     M 1-10 M23 MARTIN, Ingle pass complete to INGRAM, Steve for 9 yards to the MBA32
                  (THOMPSON, Quinto).
     M 2-1 M32 MURPHY, Reid rush for loss of 10 yards to the MBA22 (AKERS, Tim).
     M 3-11 M22
                 PENALTY MBA delay of game 5 yards to the MBA17.
     M 3-16 M17 MARTIN, Ingle rush for 11 yards to the MBA28 (BOWKER, Clay).
     M 4-5 M28 MARTIN, Ingle punt 53 yards to the BA19, downed.
----- 3 plays, 5 yards, TOP 02:18 ------
 B 1-10 B19
              BRENTWOOD ACADEMY drive start at 02:47 (3rd).
 B 1-10 B19
              PENALTY BA false start 5 yards to the BA14.
 B 1-15 B14 KELLOGG, Jesse pass incomplete to FUSON, Chad.
B 2-15 B14 BARNES, Darius rush for no gain to the BA14 (WILSON, Andrew; TOMPKINS, Tee).
 B 3-15 B14 KELLOGG, Jesse sacked for loss of 14 yards to the BA0 (WALL, Zach), WALL, Zach
              safety, clock 01:50.
                         ______
                         BRENTWOOD ACADEMY 7, MONTGOMERY BELL ACAD 2
                         _____
```

----- 3 plays, minus 19 yards, TOP 00:57 ------

BUSS, Kody kickoff 47 yards to the MBA33, MARTIN, Ingle return 21 yards to the BA46 (JACOBS, Mikael; ABERNATHY, Brand).

M 1-10 B46 MONTGOMERY BELL ACAD drive start at 01:41 (3rd).

M 1-10 B46 MURPHY, Reid rush for loss of 2 yards to the BA48 (HARRISON, David). M 2-12 B48 OSEMWEGIE, Moses rush for 3 yards to the BA45 (SLAUGHTER, Jake).

M 3-9 B45 MARTIN, Ingle pass incomplete to MORRIS, Dominiqu.

M 4-9 B45 MARTIN, Ingle punt 39 yards to the BA6, downed.

----- 3 plays, 1 yards, TOP 01:41 ------

======END OF 3rd QUARTER======= BRENTWOOD ACADEMY 7, MONTGOMERY BELL ACAD 2 _____

Play-by-Play Summary (4th quarter)

```
B 1-10 B06
              Start of 4th quarter, clock 12:00.
 B 1-10 B06
              ASHLEY, Ned rush for 3 yards to the BA9 (WILSON, Andrew; INGRAM, Steve).
 В 2-7 В09
              SLAUGHTER, Jake rush for 3 yards to the BA12 (OSEMWEGIE, Moses).
 B 3-4 B12 BARNES, Darius rush for loss of 4 yards to the BA8 (MORRIS, Dominiqu).
 B 4-8 B08 BUSS, Kody punt 36 yards to the BA44, MARTIN, Ingle return 21 yards to the
              BA23, out-of-bounds.
----- 3 plays, 2 yards, TOP 01:27 ------
     M 1-10 B23
                  MONTGOMERY BELL ACAD drive start at 10:33 (4th).
     M 1-10 B23
                  PENALTY MBA holding 10 yards to the BA33.
     M 1-20 B33
                  MARTIN, Ingle pass complete to MORRIS, Dominiqu for 12 yards to the BA21
                  (DAVIS, Jermonde).
     M 2-8 B21
                  MARTIN, Ingle pass incomplete to MURPHY, Reid (BOURGEOIS, Taylo).
     M 3-8 B21
                  Timeout Montgomery Bell Acad, clock 09:48.
                  MARTIN, Ingle pass complete to MORRIS, Dominiqu for 21 yards to the BAO,
     M 3-8 B21
                  1ST DOWN MBA, TOUCHDOWN, clock 09:38.
     M 1-G B02
                  Timeout Montgomery Bell Acad, clock 09:38.
                  MARTIN, Ingle pass attempt failed.
                         ______
                         BRENTWOOD ACADEMY 7, MONTGOMERY BELL ACAD 8
                         _____
----- 3 plays, 23 yards, TOP 00:55 ------
                  MARTIN, Ingle kickoff 45 yards to the BA15, FUSON, Chad return 8 yards to
                  the BA23 (SENSING, Nathan).
 B 1-10 B23
              BRENTWOOD ACADEMY drive start at 09:32 (4th).
 B 1-10 B23
              KELLOGG, Jesse pass complete to FUSON, Chad for 7 yards to the BA30
              (INGRAM, Steve; WYLLY, Cook).
 B 2-3 B30
              SLAUGHTER, Jake rush for 1 yard to the BA31 (BILLIPS, B.J.; TOMPKINS, Tee).
 B 3-2 B31
              KELLOGG, Jesse sacked for loss of 5 yards to the BA26
              (MORRIS, Dominiqu; OSEMWEGIE, Moses).
             BUSS, Kody punt 53 yards to the MBA21, downed.
 B 4-7 B26
 ----- 3 plays, 3 yards, TOP 02:08 ------
     M 1-10 M21
                  MONTGOMERY BELL ACAD drive start at 07:24 (4th).
     M 1-10 M21
                  MURPHY, Reid rush for loss of 1 yard to the MBA20
                  (JACOBS, Brent; GANICK, Chandler).
     M 2-11 M20
                  MARTIN, Ingle rush for 12 yards to the MBA32, 1ST DOWN MBA
                  (SLAUGHTER, Jake).
     M 1-10 M32
                  OSEMWEGIE, Moses rush for 4 yards to the MBA36
                  (GANICK, Chandler; AKERS, Tim).
     M 2-6 M36
                  MURPHY, Reid rush for no gain to the MBA36 (AKERS, Tim).
                  MARTIN,Ingle rush for 7 yards to the MBA43, {\tt 1ST} DOWN {\tt MBA},
     M 3-6 M36
                  out-of-bounds.
     M 1-10 M43
                  MURPHY, Reid rush for 12 yards to the BA45, 1ST DOWN MBA
                  (SLAUGHTER, Jake; BOWKER, Clay).
     M 1-10 B45
                  MARTIN, Ingle rush for no gain to the BA45 (ABERNATHY, Brand).
     M 2-10 B45
                  MURPHY, Reid rush for no gain to the BA45 (GANICK, Chandler).
     M 3-10 B45
                  MARTIN, Ingle rush for loss of 1 yard to the BA46 (AKERS, Tim).
     M 4-11 B46
                  PENALTY MBA delay of game 5 yards to the MBA49.
     M 4-16 M49
                  MARTIN, Ingle punt 33 yards to the BA18, HESSON, R.L. return 3 yards to
                  the BA21 (MORRIS, Dominiqu; OSEMWEGIE, Moses).
----- 9 plays, 28 yards, TOP 05:16 ------
              BRENTWOOD ACADEMY drive start at 02:08 (4th).
 B 1-10 B21
              KELLOGG, Jesse rush for 6 yards to the BA27 (OSEMWEGIE, Moses).
 B 1-10 B21
 B 2-4 B27
              KELLOGG, Jesse pass complete to BARNES, Darius for 10 yards to the BA37,
              1ST DOWN BA (WALL, Zach; DENBO, Will).
 B 1-10 B37
              KELLOGG, Jesse rush for 6 yards to the BA43 (TOMPKINS, Tee).
```

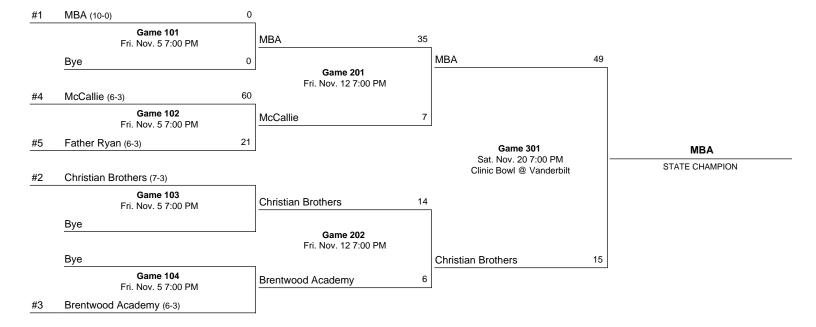
```
B 2-4 B43
             Timeout Brentwood Academy, clock 01:19.
 B 2-4 B43
             KELLOGG, Jesse pass incomplete to BARNES, Darius.
 В 3-4 В43
             KELLOGG, Jesse pass complete to FUSON, Chad for 8 yards to the MBA49, 1ST
             DOWN BA (MORRIS, Dominiqu; WYLLY, Cook).
             KELLOGG, Jesse sacked for loss of 1 yard to the BA50 (TOMPKINS, Tee).
 B 1-10 M49
 B 2-11 B50
             Timeout Brentwood Academy, clock 00:39.
 B 2-11 B50
             KELLOGG, Jesse pass complete to FUSON, Chad for 12 yards to the MBA38, 1ST
             DOWN BA (INGRAM, Steve).
 B 1-10 M38
             KELLOGG, Jesse rush for 5 yards to the MBA33 (TOMPKINS, Tee; WALL, Zach).
 B 2-5 M33
             KELLOGG, Jesse pass incomplete.
 B 3-5 M33 KELLOGG, Jesse pass incomplete to HESSON, R.L. (INGRAM, Steve).
 B 4-5 M33 BUSS, Kody field goal attempt from 51 MISSED, spot at MBA20, clock 00:02.
----- 11 plays, 46 yards, TOP 02:06 -----
     M 1-10 M20
                 TM rush for loss of 1 yard to the MBA19.
     M 2-11 M19 End of 2nd half, clock 00:00.
----- 1 plays, minus 1 yards, TOP 00:02 ------
```

BRENTWOOD ACADEMY 7, MONTGOMERY BELL ACAD 8

1999 Division II Class AA Football Playoffs

November 5 - November 20, 1999 -





Notes:

Box Score

Box Score (Final)

Christian Brothers vs Montgomery Bell (Nov 20, 1999 at Nashville, Tenn.)

```
Score by Quarters 1 2 3 4 Score
```

Christian Brothers.. 0 7 0 8 - 15 Record: (8-4)
Montgomery Bell.... 21 14 7 7 - 49 Record: (12-0)

Scoring Summary:

```
1st 10:30 MBA - Ingle Martin 20 yd run (Sean Holland kick), 1 play, 20 yards, TOP 0:16, CB 0 - MBA 7
03:56 MBA - Jonas Rodriguez 5 yd run (Sean Holland kick), 9 plays, 34 yards, TOP 4:49, CB 0 - MBA 14
01:42 MBA - Ingle Martin 27 yd run (Sean Holland kick), 4 plays, 54 yards, TOP 0:35, CB 0 - MBA 21
2nd 09:44 MBA - Ingle Martin 3 yd run (Sean Holland kick), 6 plays, 45 yards, TOP 2:06, CB 0 - MBA 28
06:47 MBA - Barton Simmons 74 yd pass from Ingle Martin (Sean Holland kick), 2 plays, 69 yards, TOP 0:35, CB
0 - MBA 35
02:21 CB - Nick Signiago 1 yd run (Forest Broyles kick), 11 plays, 71 yards, TOP 4:26, CB 7 - MBA 35
3rd 03:54 MBA - Mark McDonald 19 yd pass from Ingle Martin (Sean Holland kick), 11 plays, 48 yards, TOP 5:17, CB
7 - MBA 42
4th 07:41 MBA - Jonas Rodriguez 3 yd run (Sean Holland kick), 6 plays, 44 yards, TOP 3:17, CB 7 - MBA 49
01:26 CB - Paul Dill 44 yd pass from Nick Bradshaw (Robert Keller pass), 5 plays, 59 yards, TOP 1:31, CB 15
```

	01:26	CB	- Paul	Dill	44	yd r	pass	from	Nick	Bradshaw	(Robert	Keller	pass),	5 plays,	59	yards,	TOP	1:31,	CB	15 -
MBA 4	19																			

16
35-163
192
8-11-0
53-355
0 - 0
3-11
2-24
1-0
2-31.5
2-1
7-49
24:10
7-49
- 2

RUSHING: Christian Brothers-Chad House 2-16; Nick Signiago 5-16; Martin Veasey 2-15; Brett Canale 4-13; Justin Mosby 6-10; Nick Bradshaw 12-minus 26. Montgomery Bell-Jonas Rodriguez 20-77; Ingle Martin 8-60; Stewart Miller 3-16; Andrew Ellis 3-10; M. Osemwegie 1-0.

PASSING: Christian Brothers-Nick Bradshaw 13-28-1-177. Montgomery Bell-Ingle Martin 10-17-0-170; Jonas Rodriguez 1-1-0-22.

RECEIVING: Christian Brothers-Thomas Slattery 4-50; Chad House 2-28; Justin Mosby 2-18; Robert Keller 2-13; Paul Dill 1-44; Martin Veasey 1-29; Nick Signiago 1-minus 5. Montgomery Bell-Jonas Rodriguez 4-38; Mark McDonald 2-37; Barton Simmons 1-74; Ingle Martin 1-22; Clark Lea 1-18; M. Osemwegie 1-2; Vann Webb 1-1.

INTERCEPTIONS: Christian Brothers-None. Montgomery Bell-D. Morris 1-0.

Stadium: Vanderbilt Stadium Attendance: 2000

Kickoff time: 7 pm End of Game: 9:25 pm Total elapsed time: 2:25

Officials: Referee: Steve Hodson; Umpire: David Warwick; Linesman: Tommy Stinnett;

Line judge: Larry Renfro; Back judge: Mark Everett; Scorer: Brent Ross;

Temperature: 53 Wind: Calm Weather: Cloudy

Offensive MVP: Ingle Martin (MBA) Defensive MVP: Tate Rich (MBA) Christian Brothers vs Montgomery Bell (Nov 20, 1999 at Nashville, Tenn.)

SACKS (UA-A): Christian Brothers-None. Montgomery Bell-Carlton Stewart 1-1; Tate Rich 1-0; Barton Simmons 1-0; Andrew Ellis 1-0; Clark Lea 1-0; M. Osemwegie 0-1; Mike Bass 1-0.

TACKLES (UA-A): Christian Brothers-Nick Brignole 8-3; Nick Signiago 5-1; Justin Mosby 5-1; Chad House 4-0; Paul Dill 3-0; Rob Mayer 3-0; David Ligon 2-1; Robert Keller 2-0; John Sykes 2-0; Morgan Tate 1-0; Martin Veasey 0-1; Adam Signiago 0-1. Montgomery Bell-Tate Rich 9-2; M. Osemwegie 5-2; Andrew Ellis 4-2; Carlton Stewart 3-2; Barton Simmons 3-1; Dominick Smith 2-1; Clark Lea 2-0; Roddy Story 2-0; Murphy Reid 2-0; Ryan Hall 1-1; Charlie Ezzel 0-2; Zach Wall 0-2; K.B. Parkes 1-0; Mike Bass 1-0; Jack Turner 1-0; James Pitman 1-0; Justin Elliott 1-0; D. Morris 1-0; M. McIntosh 1-0; B.J. Billups 0-1.

Player participation:

Christian Brothers: 3-Justin Mosby, 5-Nick Signiago, 10-Nick Bradshaw, 14-Forest Broyles, 15-Chad House, 18-Rob Mayer,

20-Thomas Slattery, 21-Paul Dill, 31-Martin Veasey, 32-Brett Canale, 35-Nick Brignole, 40-John Sykes, 45-Jon Lumm,

67-Morgan Tate, 80-David Ligon, 86-Robert Keller, 89-Adam Signiago.

Montgomery Bell: 1-D. Morris, 2-Mark McDonald, 3-Barton Simmons, 5-Jonas Rodriguez, 6-Zach Wall, 7-Murphy Reid, 8-B.J. Billups,

10-Ingle Martin, 15-Jack Turner, 21-Sean Holland, 22-Carlton Stewart, 23-Roddy Story, 25-Justin Elliott, 27-Stewart Miller,

30-M. McIntosh, 31-M. Osemwegie, 32-Brett Begley, 33-Andrew Ellis, 34-Mike Bass, 35-Clark Lea, 37-Ryan Hall, 38-K.B. Parkes,

44-Dominick Smith, 48-Tate Rich, 75-James Pitman, 85-Charlie Ezzel, 88-Vann Webb.

Play-by-Play Summary (1st Quarter)

```
MBA wins toss and defers. CBHS receives and defends north goal.
 C 1-10 C40
             MBA ball on MBA40.
                 Sean Holland kickoff 57 yards to the CB3, Justin Mosby return 20 yards
                 to the CB23 (Tate Rich).
             Justin Mosby rush left for loss of 3 yards to the CB20 (Barton Simmons).
 C 2-13 C20
             Nick Bradshaw rush to the CB20, fumble by Nick Bradshaw recovered by MBA
             Tate Rich at CB20.
 ----- 2 plays, minus 3 yards, TOP 01:14 -------
     M 1-10 C20
                 MONTGOMERY BELL drive start at 10:46 (1st).
     M 1-10 C20
                 Ingle Martin rush for 20 yards to the CBO, 1ST DOWN MBA,
                 TOUCHDOWN, clock 10:30.
                 Sean Holland kick attempt good.
                         _____
                         CHRISTIAN BROTHERS 0, MONTGOMERY BELL 7
                         ______
----- 1 plays, 20 yards, TOP 00:16 -------
                 Sean Holland kickoff 57 yards to the CB3, Chad House return 5 yards to
                 the CB8 (M. Osemwegie).
             CHRISTIAN BROTHERS drive start at 10:30 (1st).
 C 1-10 C08
 C 1-10 C08 Nick Bradshaw sacked for loss of 5 yards to the CB3 (Carlton Stewart).
 C 2-15 C03 Brett Canale rush for 5 yards to the CB8 (K.B. Parkes).
 C 3-10 C08 Nick Bradshaw pass incomplete to Paul Dill.
 C 4-10 C08
             Brett Canale punt 37 yards to the CB45, D. Morris return 11 yards to the
             CB34 (Nick Brignole).
----- 3 plays, 0 yards, TOP 01:45 -----
     M 1-10 C34
                 MONTGOMERY BELL drive start at 08:45 (1st).
     M 1-10 C34
                 Jonas Rodriguez rush for 3 yards to the CB31 (Paul Dill).
     M 2-7 C31
                 Jonas Rodriguez rush for 1 yard to the CB30 (John Sykes).
     M 3-6 C30
                 Jonas Rodriguez rush left for 5 yards to the CB25 (Nick Brignole).
     M 4-1 C25
                 Jonas Rodriguez rush up middle for 7 yards to the CB18, 1ST DOWN
                 MBA (David Ligon).
     M 1-10 C18
                 Jonas Rodriguez rush left for 5 yards to the CB13 (Justin Mosby).
     M 2-5 C13
                 Andrew Ellis rush up middle for 6 yards to the CB7, 1ST DOWN MBA
                 (Nick Brignole).
     M 1-G C07
                 M. Osemwegie rush right for no gain to the CB7 (David Ligon; Nick
                 Brignole).
     M 2-G C07
                 Jonas Rodriguez rush up middle for 2 yards to the CB5 (David Ligon).
     M 3-G C05
                 Jonas Rodriguez rush left for 5 yards to the CBO, TOUCHDOWN, clock
                 Sean Holland kick attempt good.
                         ______
                         CHRISTIAN BROTHERS 0, MONTGOMERY BELL 14
                         _____
----- 9 plays, 34 yards, TOP 04:49 -----
                 Sean Holland kickoff 50 yards to the CB10, Chad House return 16 yards to
                 the CB26 (Zach Wall; Andrew Ellis).
 C 1-10 C26
             CHRISTIAN BROTHERS drive start at 03:56 (1st).
 C 1-10 C26
             PENALTY CB false start 5 yards to the CB21.
 C 1-15 C21
             Brett Canale rush up middle for no gain to the CB21 (Tate Rich).
 C 2-15 C21
             Nick Bradshaw rush for 4 yards to the CB25 (Andrew Ellis).
 C 3-11 C25
             Nick Bradshaw rush for 5 yards to the CB30 (James Pitman).
```

```
C 4-6 C30 Brett Canale punt 24 yards to the MBA46, out-of-bounds.
----- 3 plays, 4 yards, TOP 01:39 ------
     M 1-10 M46
                 MONTGOMERY BELL drive start at 02:17 (1st).
     M 1-10 M46 Ingle Martin pass incomplete to B.J. Billups.
     M 2-10 M46 PENALTY MBA false start 5 yards to the MBA41.
     M 2-15 M41 Ingle Martin pass incomplete to Mark McDonald.
     M 3-15 M41 Ingle Martin pass complete to Jonas Rodriguez for 32 yards to the CB27,
                 1ST DOWN MBA, out-of-bounds (Paul Dill).
     M 1-10 C27
                 Timeout Montgomery Bell, clock 01:51.
     M 1-10 C27
                 Ingle Martin rush draw play for 27 yards to the CBO, 1ST DOWN
                 MBA, TOUCHDOWN, clock 01:42.
                 Sean Holland kick attempt good.
                         _____
                         CHRISTIAN BROTHERS 0, MONTGOMERY BELL 21
                         _____
----- 4 plays, 54 yards, TOP 00:35 ------
                 Sean Holland kickoff 55 yards to the CB5, Justin Mosby return 22 yards
                 to the CB27 (Tate Rich).
            CHRISTIAN BROTHERS drive start at 01:42 (1st).
 C 1-10 C27
 C 1-10 C27 PENALTY CB false start 5 yards to the CB22.
 C 1-15 C22 Chad House rush left for 4 yards to the CB26 (Andrew Ellis; M. Osemwegie).
 C 2-11 C26 Brett Canale rush up middle for 5 yards to the CB31 (Dominick Smith).
 C 3-6 C31 Nick Bradshaw sacked for loss of 8 yards to the CB23 (Andrew Ellis).
```

Play-by-Play Summary (2nd quarter) C 4-14 C23 Start of 2nd quarter, clock 12:00. C 4-14 C23 Brett Canale punt 25 yards to the CB48, D. Morris return 3 yards to the CB45 (John Sykes). ----- 3 plays, minus 4 yards, TOP 01:52 ------MONTGOMERY BELL drive start at 11:50 (2nd). M 1-10 C45 M 1-10 C45 Ingle Martin pass incomplete to Mark McDonald, PENALTY CB pass interference 15 yards to the CB30, 1ST DOWN MBA, NO PLAY. M 1-10 C30 Ingle Martin pass complete to Vann Webb for 1 yard to the CB29 (Justin M 2-9 C29 Ingle Martin screen pass complete to Jonas Rodriguez for 12 yards to the CB17 (Nick Signiago), PENALTY MBA clipping 15 yards to the CB32. M 2-12 C32 2nd and 12. M 2-12 C32 Andrew Ellis rush up middle for 3 yards to the CB29 (Nick Brignole). M_{3-9} C29 Jonas Rodriguez rush left for 4 yards to the CB25, out-of-bounds (Chad House). M 4-5 C25 Jonas Rodriguez pass complete to Ingle Martin for 22 yards to the CB3, 1ST DOWN MBA (Justin Mosby). Ingle Martin rush right for 3 yards to the CBO, TOUCHDOWN, clock 09:44. M 1-G C03 Sean Holland kick attempt good. ______ CHRISTIAN BROTHERS 0, MONTGOMERY BELL 28 _____ ----- 6 plays, 45 yards, TOP 02:06 -----Sean Holland kickoff 57 yards to the CB3, Justin Mosby return 15 yards to the CB18 (Roddy Story). CHRISTIAN BROTHERS drive start at 09:44 (2nd). C 1-10 C18 C 1-10 C18 Nick Bradshaw pass complete to Thomas Slattery for 26 yards to the CB44, 1ST DOWN CB (Barton Simmons). C 1-10 C44 Brett Canale rush up middle for 3 yards to the CB47 (Tate Rich). C 2-7 C47 Nick Signiago rush for 1 yard to the CB48 (M. Osemwegie). C 3-6 C48 Nick Bradshaw sacked for loss of 11 yards to the CB37 (Barton Simmons). C 4-17 C37 Brett Canale punt 29 yards to the MBA34, D. Morris return -3 yards to the MBA31 (Rob Mayer). ----- 4 plays, 19 yards, TOP 02:22 ------M 1-10 M31 MONTGOMERY BELL drive start at 07:22 (2nd). M 1-10 M31 Jonas Rodriguez rush left for 1 yard to the MBA32 (Chad House), PENALTY MBA illegal motion 5 yards to the MBA26, NO PLAY. M 1-15 M26 Ingle Martin pass incomplete to Mark McDonald. M 2-15 M26 Ingle Martin pass complete to Barton Simmons for 74 yards to the CBO, 1ST DOWN MBA, TOUCHDOWN, clock 06:47. Sean Holland kick attempt good. CHRISTIAN BROTHERS 0, MONTGOMERY BELL 35 _____ ----- 2 plays, 69 yards, TOP 00:35 ------Sean Holland kickoff 55 yards to the CB5, Justin Mosby return 24 yards to the CB29 (Jack Turner). CHRISTIAN BROTHERS drive start at 06:47 (2nd). C 1-10 C29 C 1-10 C29 Justin Mosby rush up middle for 2 yards to the CB31 (Dominick Smith). C 2-8 C31 Nick Bradshaw pass complete to Thomas Slattery for 5 yards to the CB36 (Tate C 3-3 C36 Nick Bradshaw pass complete to Thomas Slattery for 14 yards to the 50 yardline, 1ST DOWN CB (Carlton Stewart). C 1-10 C50 Nick Bradshaw pass complete to Martin Veasey for 29 yards to the MBA21,

```
1ST DOWN CB (Murphy Reid).
 C 1-10 M21
             Nick Signiago rush up middle for 4 yards to the MBA17 (B.J. Billups; Tate
              Rich).
 C 2-6 M17
              Nick Bradshaw pass incomplete to Thomas Slattery.
 C 3-6 M17
             Nick Bradshaw pass incomplete to Robert Keller.
 C 4-6 M17
             Timeout Christian Brothers, clock 04:07.
 C 4-6 M17
             Nick Bradshaw rush right for 6 yards to the MBA11, 1ST DOWN CB
             (Barton Simmons; Carlton Stewart).
 C 1-10 M11
             Nick Signiago rush up middle for 9 yards to the MBA2 (Andrew Ellis).
 C 2-1 M02
             Nick Signiago rush over left tackle for 1 yard to the MBA1, 1ST DOWN
              CB (Tate Rich).
 C 1-G M01
              PENALTY MBA Encroachment 0 yards to the MBA1.
 C 1-G M01
             Nick Signiago rush over left tackle for 1 yard to the MBAO, TOUCHDOWN, clock
              Forest Broyles kick attempt good.
                          CHRISTIAN BROTHERS 7, MONTGOMERY BELL 35
                          _____
----- 11 plays, 71 yards, TOP 04:26 ------
              Forest Broyles kickoff 45 yards to the MBA15, Jonas Rodriguez return 14
             yards to the MBA29 (Justin Mosby).
     M 1-10 M29
                 MONTGOMERY BELL drive start at 02:21 (2nd).
     M 1-10 M29
                 Jonas Rodriguez rush up middle for 4 yards to the MBA33 (Nick Brignole).
     M 2-6 M33
                 Ingle Martin pass incomplete to Mark McDonald (Paul Dill).
     M 3-6 M33
                 Timeout Montgomery Bell, clock 01:39.
     M 3-6 M33
                 Ingle Martin pass complete to Mark McDonald for 18 yards to the CB49,
                 1ST DOWN MBA, out-of-bounds (Robert Keller).
     M 1-10 C49
                 Ingle Martin pass complete to M. Osemwegie for 2 yards to the CB47 (Nick
                 Brignole; Justin Mosby).
     M 2-8 C47
                 Ingle Martin pass complete to Jonas Rodriguez for 1 yard to the CB46
                 (Rob Mayer).
     M 3-7 C46
                 Timeout Montgomery Bell, clock 00:49.
     M 3-7 C46
                 Ingle Martin pass incomplete to B.J. Billups.
     M 4-7 C46
                 Ingle Martin rush for loss of 15 yards to the MBA39.
----- 7 plays, 10 yards, TOP 01:44 ------
 C 1-10 M39
              CHRISTIAN BROTHERS drive start at 00:37 (2nd).
 C 1-10 M39
             Nick Bradshaw pass complete to Chad House for 4 yards to the MBA35 (Carlton
 C 2-6 M35
             Timeout Christian Brothers, clock 00:29.
 C 2-6 M35
             Nick Bradshaw pass incomplete to Paul Dill (Tate Rich).
 C 3-6 M35
             Nick Bradshaw sacked for loss of 8 yards to the MBA43 (Clark Lea).
             Timeout Christian Brothers, clock 00:12.
 C 4-14 M43
 C 4-14 M43
             Nick Bradshaw crossing pass complete to Paul Dill to the MBA17, fumble
              forced by Andrew Ellis, fumble by Paul Dill recovered by MBA Ingle Martin at
             MBA15, PENALTY MBA roughing passer 15 yards to the MBA28, 1ST DOWN
             CB, NO PLAY.
            Forest Broyles field goal attempt from 45 MISSED - short, spot at MBA28,
 C 1-10 M28
             clock 00:00.
----- 4 plays, 11 yards, TOP 00:37 ------
```

CHRISTIAN BROTHERS 7, MONTGOMERY BELL 35

Play-by-Play Summary (3rd quarter) Start of 3rd quarter, clock 12:00, CB ball on CB40. Forest Broyles kickoff 50 yards to the MBA10, Jonas Rodriguez return 10 yards to the MBA20, out-of-bounds (Chad House). M 1-10 M20MONTGOMERY BELL drive start at 12:00 (3rd). Jonas Rodriguez rush up middle for 5 yards to the MBA25 (Nick M 1-10 M20 Signiago; Nick Brignole). Jonas Rodriguez rush up middle for 7 yards to the MBA32, 1ST DOWN M 2-5 M25 MBA (Nick Signiago). Jonas Rodriguez rush over left tackle for 4 yards to the MBA36 (Nick M 1-10 M32 Signiago). M 2-6 M36 Jonas Rodriguez rush up middle for 4 yards to the MBA40 (Nick Brignole). M 3-2 M40 Ingle Martin rush for loss of 2 yards to the MBA38 (Chad House). M 4-4 M38Ingle Martin punt 31 yards to the CB31, Paul Dill return 8 yards to the CB39 (Roddy Story). ----- 5 plays, 18 yards, TOP 02:49 ------CHRISTIAN BROTHERS drive start at 09:11 (3rd). C 1-10 C39 C 1-10 C39 PENALTY MBA Encroachment 4 yards to the CB43. C 1-6 C43 Justin Mosby rush up middle for 5 yards to the CB48 (M. Osemwegie). C 2-1 C48 Justin Mosby rush up middle for no gain to the CB48 (Clark Lea). C 3-1 C48 Nick Bradshaw pass incomplete to Chad House (Barton Simmons). C 4-1 C48 PENALTY MBA Encroachment 5 yards to the MBA47, 1ST DOWN CB. C 1-10 M47 Nick Bradshaw pass incomplete to Paul Dill. C 2-10 M47 Nick Bradshaw screen pass complete to Nick Signiago for loss of 5 yards to the CB48 (M. Osemwegie). MBA ball on CB48. C 3-15 C48 M 3-15 C48 Clock 06:36. M 3-15 C48 Ingle Martin pass complete to Clark Lea for 18 yards to the CB30, 1ST DOWN MBA. M 1-10 C30 Jonas Rodriguez rush right for 9 yards to the CB21 (Paul Dill). M 2-1 C21 Ingle Martin rush draw play for 7 yards to the CB14, 1ST DOWN MBA. M 1-10 C14 Ingle Martin rush for loss of 3 yards to the CB17. M 2-13 C17 Jonas Rodriguez rush up middle for loss of 2 yards to the CB19 (Nick Brignole). M 3-15 C19 Ingle Martin pass complete to Mark McDonald for 19 yards to the CBO, 1ST DOWN MBA, TOUCHDOWN, clock 03:54. Sean Holland kick attempt good. ______ CHRISTIAN BROTHERS 7, MONTGOMERY BELL 42 _____ ----- 11 plays, 57 yards, TOP 05:17 ------Sean Holland kickoff 42 yards to the CB18, Chad House return 14 yards to the CB32 (Tate Rich). C 1-10 C32 CHRISTIAN BROTHERS drive start at 03:54 (3rd). Nick Bradshaw pass intercepted by D. Morris at the MBA48, D. Morris return 0 C 1-10 C32 yards to the MBA48. ----- 1 plays, 0 yards, TOP 00:19 -----M 1-10 M48 MONTGOMERY BELL drive start at 03:35 (3rd). M 1-10 M48 Ingle Martin deep pass incomplete to Charlie Ezzel. M 2-10 M48Ingle Martin screen pass complete to Jonas Rodriguez for loss of 7 yards to the MBA41 (Nick Signiago). M 3-17 M41 Ingle Martin deep pass incomplete to Vann Webb. Ingle Martin punt 32 yards to the CB27, fair catch by Paul Dill. M 4-17 M41----- 3 plays, minus 7 yards, TOP 01:08 ------

CHRISTIAN BROTHERS drive start at 02:27 (3rd).

C 1-10 C27 PENALTY CB false start 5 yards to the CB22.

C 1-10 C27

- C 1-15 C22 Nick Bradshaw rush for 5 yards to the CB27 (Andrew Ellis).
- C 2-10 C27 Timeout Christian Brothers, clock 01:35.
- C 2-10 C27 Nick Bradshaw pass complete to Chad House for 24 yards to the MBA49, **1ST DOWN CB** (Murphy Reid).
- C 1-10 M49 Nick Bradshaw sacked for loss of 2 yards to the CB49 (Carlton Stewart; M. Osemwegie).
- C 2-12 C49 PENALTY CB false start 5 yards to the CB44.

Play-by-Play Summary (4th quarter) Start of 4th quarter, clock 12:00. C 2-17 C44 Nick Bradshaw pass complete to Justin Mosby for no gain to the CB44. C 3-17 C44 Nick Bradshaw deep pass incomplete to Chad House (Barton Simmons). C 4-17 C44 Nick Bradshaw pass incomplete to Paul Dill (Charlie Ezzel). ----- 6 plays, 17 yards, TOP 03:29 -----M 1-10 C44 MONTGOMERY BELL drive start at 10:58 (4th). M 1-10 C44 Jonas Rodriguez rush right for 5 yards to the CB39 (Chad House). Andrew Ellis rush up middle for 1 yard to the CB38 (Rob Mayer). M 2-5 C39 M 3-4 C38 Ingle Martin rush draw play for 23 yards to the CB15, 1ST DOWN MBA (Justin Mosby). M 1-10 C15 Jonas Rodriguez rush right for 7 yards to the CB8 (Nick Signiago). M 2-3 C08 Jonas Rodriguez rush up middle for 2 yards to the CB6 (Nick Brignole). M 3-1 C06 PENALTY CB offside 3 yards to the CB3, 1ST DOWN MBA. M 1-G C03 Jonas Rodriguez rush up middle for 3 yards to the CBO, TOUCHDOWN, clock 07:41. Sean Holland kick attempt good. ______ CHRISTIAN BROTHERS 7, MONTGOMERY BELL 49 _____ ----- 6 plays, 44 yards, TOP 03:17 ------Sean Holland kickoff 54 yards to the CB6, Justin Mosby return 3 yards to the CB9. C 1-10 C09 CHRISTIAN BROTHERS drive start at 07:41 (4th). C 1-10 C09 Martin Veasey rush up middle for 13 yards to the CB22, 1ST DOWN CB (Charlie Ezzel; Ryan Hall). C 1-10 C22 Martin Veasey rush up middle for 2 yards to the CB24 (Tate Rich; Dominick C 2-8 C24 Nick Bradshaw post pass incomplete to Paul Dill. C 3-8 C24 Chad House rush left for 12 yards to the CB36, 1ST DOWN CB, out-of-bounds (Justin Elliott). C 1-10 C36 Nick Bradshaw pass incomplete to Paul Dill. C 2-10 C36 Nick Bradshaw sacked for loss of 5 yards to the CB31 (Mike Bass). C 3-15 C31 Nick Bradshaw sacked to the CB21 (Tate Rich), fumble by Nick Bradshaw recovered by CB Martin Veasey at CB24. C 4-22 C24 Brett Canale punt 30 yards to the MBA46, fair catch by William Floyd. ----- 7 plays, 15 yards, TOP 03:10 ------M 1-10 M46 MONTGOMERY BELL drive start at 04:31 (4th). M 1-10 M46 Stewart Miller rush up middle for 9 yards to the CB45 (Morgan Tate). M 2-1 C45 Stewart Miller rush up middle for 9 yards to the CB36, 1ST DOWN MBA (Robert Keller). M 1-10 C36 Fumble by Jonas Rodriguez, Jonas Rodriguez rush for loss of 3 yards to the CB39 (Adam Signiago; Martin Veasey). M 2-13 C39 Timeout Montgomery Bell, clock 03:03. Stewart Miller rush to the CB41, fumble by Stewart Miller recovered by M 2-13 C39 CB Jon Lumm at CB41. ----- 4 plays, 13 yards, TOP 01:34 ------C 1-10 C41 CHRISTIAN BROTHERS drive start at 02:57 (4th). C 1-10 C41 Nick Bradshaw pass complete to Robert Keller for 9 yards to the 50 yardline (M. McIntosh). C 2-1 C50 Nick Bradshaw slant pass incomplete to Thomas Slattery. Justin Mosby rush over right tackle for 5 yards to the MBA45, 1ST DOWN C 3-1 C50 CB (Zach Wall; Charlie Ezzel). C 1-10 M45 Justin Mosby rush left for 1 yard to the MBA44 (Ryan Hall).

1ST DOWN CB, TOUCHDOWN, clock 01:26. Nick Bradshaw pass attempt to Robert Keller good. ______ CHRISTIAN BROTHERS 15, MONTGOMERY BELL 49 _____ ----- 5 plays, 59 yards, TOP 01:31 ------Forest Broyles kickoff 20 yards to the MBA40, on-side kick, recovered by CB on MBA40. C 1-10 M40 CHRISTIAN BROTHERS drive start at 01:26 (4th). C 1-10 M40 Nick Bradshaw pass incomplete to Paul Dill (Barton Simmons). C 2-10 M40 Timeout Christian Brothers, clock 01:14. C 2-10 M40 Nick Bradshaw screen pass complete to Robert Keller for 4 yards to the MBA36 (Tate Rich). C 3-6 M36 Nick Bradshaw screen pass complete to Justin Mosby for 18 yards to the MBA18 (M. Osemwegie), PENALTY CB personal foul 15 yards to the MBA33. C 3-3 M33 1st and 10. C 1-10 M33 Nick Bradshaw pass complete to Thomas Slattery for 5 yards to the MBA28 (D. Morris). C 2-5 M28 Timeout Christian Brothers, clock 00:09. C 2-5 M28 Nick Bradshaw deep pass incomplete to Chad House. C 3-5 M28 Nick Bradshaw pass incomplete to Thomas Slattery. C 4-5 M28 End of 2nd half, clock 00:00. ----- 6 plays, 12 yards, TOP 01:26 ------=========FINAL SCORE========

Nick Bradshaw deep pass complete to Paul Dill for 44 yards to the MBAO,

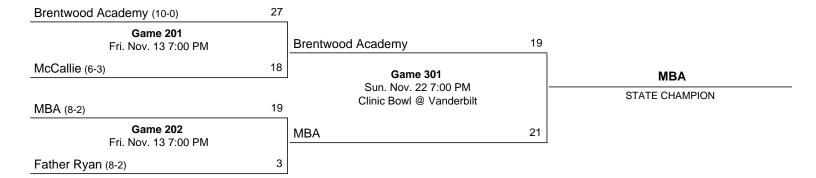
C 2-9 M44

CHRISTIAN BROTHERS 15, MONTGOMERY BELL 49

1998 Division II Class AA Football Playoffs



November 6 - November 22, 1998 -



Box Score

Box Score (Final)

Montgomery Bell vs Brentwood Academy (Nov 21, 1998 at Nashville, Tenn.)

Score by Quarters 1 2 3 4 Score

Montgomery Bell.... 7 14 0 0 - 21 Record: (10-2) Brentwood Academy... 0 12 0 7 - 19 Record: (11-1)

Scoring Summary:

1st 08:29~MBA - Jonas Rodriguez 3 yd pass from John Thompson (Jay Davis kick), 5 plays, 20 yards, TOP 2:40, MBA 7 - BA 0

2nd 11:55 MBA - David McIntosh 7 yd run (Jay Davis kick), 7 plays, 81 yards, TOP 2:50, MBA 14 - BA 0 06:49 BA - Benjamin Walker 23 yd run (G. Barksdale kick failed), 9 plays, 79 yards, TOP 5:06, MBA 14 - BA 6

06:30 MBA - David McIntosh 63 yd run (Jay Davis kick), 1 play, 63 yards, TOP 0:19, MBA 21 - BA 6 02:05 BA - Benjamin Walker 1 yd run (Benjamin Walker rush failed), 7 plays, 81 yards, TOP 4:25, MBA 21 - BA 12

4th 11:17 BA - Brandon Potter 14 yd pass from Benjamin Walker (G. Barksdale kick), 5 plays, 31 yards, TOP 2:20, MBA 21 - BA 19

MBA	BA
13	12
33-223	40-250
83	81
12-6-0	13-7-1
45-306	53-331
0 - 0	0 - 0
0-0	1-5
4-46	3-51
1-0	0-0
2-36.0	3-30.3
6-2	1-1
3-30	2-10
18:31	29:29
3-17	0 - 0
	13 33-223 83 12-6-0 45-306 0-0 0-0 4-46 1-0 2-36.0 6-2 3-30 18:31

RUSHING: Montgomery Bell-David McIntosh 12-158; Jonas Rodriguez 8-45; Todd Prevost 3-23; Barton Simmons 1-9; Ingle Martin 2-0; John Thompson 7-minus 12. Brentwood Academy-Ian Bass 18-138; Benjamin Walker 16-105; Jody Locke 5-6; Jonathan Leddy 1-1.

PASSING: Montgomery Bell-John Thompson 5-7-0-85; Ingle Martin 1-5-0-minus 2. Brentwood Academy-Benjamin Walker 7-12-1-81; Eric Settle 0-1-0-0.

RECEIVING: Montgomery Bell-H. Hillenmeyer 2-51; Jay Davis 2-4; Blake Bergeron 1-25; Jonas Rodriguez 1-3. Brentwood Academy-Brandon Potter 5-59; Laveil Allen 1-16; Eric Settle 1-6.

INTERCEPTIONS: Montgomery Bell-Cole Barfield 1-0. Brentwood Academy-None.

Stadium: Vanderbilt Stadium Attendance: 3200
Kickoff time: 7 pm End of Game: 9:10 pm Total elapsed time: 2:10
Officials: Referee: Bill Malone; Umpire: Dick Pack; Linesman: M. McKenzie;
Line judge: Bill Marbert; Back judge: John Troy; Scorer: Brent Ross;

Temperature: Wind: Weather:

Offensive MVP: David McIntosh Defensive MVP: Tate Rich

Montgomery Bell vs Brentwood Academy (Nov 21, 1998 at Nashville, Tenn.)

SACKS (UA-A): Montgomery Bell-Tate Rich 0-2; Todd Prevost 1-0; David Farrell 0-1; Clark Lea 0-1. Brentwood Academy-None.

TACKLES (UA-A): Montgomery Bell-Barton Simmons 1-9; Carlton Stewart 3-6; Tate Rich 0-9; Ingle Martin 2-5; Todd Prevost 2-5; David McIntosh 1-6; Clark Lea 0-6; Moses Osemwegie 1-4; David Farrell 1-3; Cole Barfield 1-2; H. Hillenmeyer 1-1; James Pitman 1-1; K.B. Parkes 0-2; Mike Bass 0-1; Andrew Ellis 0-1; James Greek 0-1. Brentwood Academy-Ian Bass 3-3; Benjamin Walker 1-5; Justin Allen 0-5; Jonathan Leddy 0-4; Mikie Patton 0-4; Laveil Allen 3-0; David Harrison 0-3; Jody Locke 1-1; Brandon Potter 1-1; Eric Settle 0-2; David Murphy 0-2; Randy Ferragina 0-2; 54 0-2; G. Barksdale 1-0; Scott Wells 1-0; Roy Schuyler 0-1; Josh Willoughby 0-1; Justin Uselton 0-1; Chad Milam 0-1.

Player participation:

Montgomery Bell: 3-Barton Simmons, 5-Jonas Rodriguez, 6-H. Hillenmeyer, 9-David McIntosh, 10-Ingle Martin, 12-James Greek,

16-John Thompson, 20-Jay Davis, 22-Carlton Stewart, 29-Andrew Ellis, 31-Moses Osemwegie, 34-Mike Bass, 35-Clark Lea,

38-K.B. Parkes, 45-Todd Prevost, 48-Tate Rich, 54-Will Caldwell,63-David Farrell, 64-Cole Barfield, 75-James Pitman, 80-Blake Bergeron.

Brentwood Academy: 2-Brandon Potter, 3-Benjamin Walker, 7-Laveil Allen, 13-Randy Ferragina, 19-Jonathan Holt, 20-Jody Locke,

21-Mikie Patton, 23-Justin Allen, 28-Eric Settle, 30-Ian Bass, 31-Chad Milam, 34-Jonathan Leddy, 41-David Murphy,

60-Justin Uselton, 64-Scott Wells, 71-Josh Willoughby, 77-Roy Schuyler, 82-G. Barksdale, 93-David Harrison.

Play-by-Play Summary (1st Quarter)

```
Brentwood wins toss and elect to receive. MBA to defend north goal.
              MBA ball on MBA40.
              Jay Davis kickoff 60 yards to the BAO, touchback.
                 Ian Bass rush for no gain to the BA20 (Todd Prevost; David Farrell).
                  Jody Locke rush to the BA20, fumble forced by David McIntosh, fumble by
                  Jody Locke recovered by MBA David McIntosh at BA20.
----- 2 plays, 0 yards, TOP 00:51 ------
 M 1-10 B20
             MONTGOMERY BELL drive start at 11:09 (1st).
 M 1-10 B20
              Jonas Rodriguez rush over right tackle for 9 yards to the BA11 (Jonathan
              Leddy; Roy Schuyler).
 M 2-1 B11
              Jonas Rodriguez rush right for 3 yards to the BA8, 1ST DOWN MBA (Ian
 M 1-G B08
              Jonas Rodriguez rush right for 2 yards to the BA6 (Jonathan Leddy; Mikie
              Patton).
 M 2-G B06
              John Thompson rush right for 3 yards to the BA3 (54; Ian Bass).
 M 3-G B03
              John Thompson pass complete to Jonas Rodriguez for 3 yards to the BAO,
              TOUCHDOWN, clock 08:29.
              Jay Davis kick attempt good.
                           MONTGOMERY BELL 7, BRENTWOOD ACADEMY 0
                           _____
----- 5 plays, 20 yards, TOP 02:40 ------
              Jay Davis kickoff 59 yards to the BA1, Jody Locke return 17 yards to the
              BA18, out-of-bounds (K.B. Parkes; Tate Rich).
                 BRENTWOOD ACADEMY drive start at 08:29 (1st).
     B 1-10 B18
     B 1-10 B18
                 Benjamin Walker rush up middle for 19 yards to the BA37, 1ST DOWN
                 BA (Carlton Stewart).
     B 1-10 B37
                 Ian Bass rush over left tackle for 2 yards to the BA39 (Tate Rich; Clark
     B 2-8 B39
                 Ian Bass rush up middle for 3 yards to the BA42 (James Pitman; Tate
     B 3-5 B42
                 Benjamin Walker pass incomplete to Eric Settle (Ingle Martin).
     B 4-5 B42
                 Jonathan Leddy punt 37 yards to the MBA21, fair catch by Jonas
                 Rodriguez.
----- 4 plays, 24 yards, TOP 02:07 ------
             MONTGOMERY BELL drive start at 06:22 (1st).
 M 1-10 M21
 M 1-10 M21
              Jonas Rodriguez rush left for 1 yard to the MBA22 (Ian Bass).
 M 2-9 M22
              Ingle Martin pass incomplete to Barton Simmons (David Harrison).
 M 3-9 M22 Ingle Martin pass incomplete to Barton Simmons.
 M 4-9 M22 Ingle Martin punt 41 yards to the BA37, Jody Locke return 5 yards to the
             BA42 (David McIntosh; James Greek).
----- 3 plays, 1 yards, TOP 01:01 -----
     B 1-10 B42
                 BRENTWOOD ACADEMY drive start at 05:21 (1st).
     B 1-10 B42
                 Benjamin Walker pass complete to Brandon Potter for 1 yard to the BA43,
                 out-of-bounds (David McIntosh; Barton Simmons).
     B 2-9 B43
                 Benjamin Walker pass complete to Brandon Potter for 8 yards to the MBA49
                 (Barton Simmons; Todd Prevost).
     B 3-1 M49
                 Ian Bass rush over left tackle for 8 yards to the MBA41, 1ST DOWN
                 BA (Ingle Martin; Barton Simmons).
     B 1-10 M41
                 Timeout Brentwood Academy, clock 04:02.
     B 1-10 M41
                 Eric Settle pass incomplete to Laveil Allen.
     B 2-10 M41
                 Jody Locke rush right for 1 yard to the MBA40 (Barton Simmons; Carlton
                 Stewart).
```

B 3-9 M40 Benjamin Walker rush for 1 yard to the MBA39. B 4-8 M39 Jonathan Leddy punt 20 yards to the MBA19, downed.

----- 6 plays, 19 yards, TOP 02:36 -----

- M 1-10 M19 MONTGOMERY BELL drive start at 02:45 (1st).
- M 1-10 M19 Jonas Rodriguez rush up middle to the MBA22, fumble by Jonas Rodriguez recovered by MBA Will McMurray at MBA26.
- M 2-3 M26 John Thompson pass complete to Blake Bergeron for 25 yards to the BA49, 1ST DOWN MBA (Mikie Patton; Jody Locke).
- M 1-10 B49 Todd Prevost rush up middle for 2 yards to the BA47 (Scott Wells).
- M 2-8 B47 John Thompson pass complete to H. Hillenmeyer for 23 yards to the BA24, 1ST DOWN MBA (Benjamin Walker; Brandon Potter).
- M 1-10 B24 Ingle Martin rush over left tackle for 6 yards to the BA18 (Benjamin Walker; Josh Willoughby).
- M 2-4 B18 David McIntosh rush up middle for 11 yards to the BA7, **1ST DOWN MBA** (Laveil Allen).

======END OF 1st QUARTER====== MONTGOMERY BELL 7, BRENTWOOD ACADEMY 0

Play-by-Play Summary (2nd quarter)

M 1-G B07 Start of 2nd quarter, clock 12:00.

M 1-G B07 David McIntosh rush left for 7 yards to the BA0, TOUCHDOWN, clock 11:55. Jay Davis kick attempt good.

MONTGOMERY BELL 14, BRENTWOOD ACADEMY 0

----- 7 plays, 81 yards, TOP 02:50 -----

Jay Davis kickoff 59 yards to the BA1, Jody Locke return 20 yards to the BA21 (Andrew Ellis; Moses Osemwegie).

- B 1-10 B21 BRENTWOOD ACADEMY drive start at 11:55 (2nd).
- B 1-10 B21 Ian Bass rush up middle for 3 yards to the BA24 (H. Hillenmeyer).
- B 2-7 B24 Ian Bass rush over left tackle for 20 yards to the BA44, **1ST DOWN**BA (Clark Lea; Tate Rich).
- B 1-10 B44 Benjamin Walker rush for 8 yards to the MBA48 (David McIntosh; Clark Lea).
- B 2-2 M48 Benjamin Walker pass incomplete to Brandon Potter.
- B 3-2 M48 Ian Bass rush over left tackle for 17 yards to the MBA31, **1ST DOWN**BA (Ingle Martin).
- B 1-10 M31 Jody Locke rush right for 5 yards to the MBA26 (Ingle Martin; Carlton Stewart).
- B 2-5 M26 Jonathan Leddy rush over left tackle for 1 yard to the MBA25 (Clark Lea; Moses Osemwegie).
- B 3-4 M25 Timeout Montgomery Bell, clock 07:40.
- B 3-4 M25 Ian Bass rush up middle for 2 yards to the MBA23 (Todd Prevost; David McIntosh).
- B 4-2 M23 Timeout Brentwood Academy, clock 06:58.
- B 4-2 M23 Benjamin Walker rush for 23 yards to the MBA0, **1ST DOWN BA**, TOUCHDOWN, clock 06:49.
 - G. Barksdale kick attempt failed.

MONTGOMERY BELL 14, BRENTWOOD ACADEMY 6

----- 9 plays, 79 yards, TOP 05:06 -----

G. Barksdale kickoff 36 yards to the MBA24, Todd Prevost return 13 yards to the MBA37 (Chad Milam; Justin Allen).

M 1-10 M37 MONTGOMERY BELL drive start at 06:49 (2nd).

M 1-10 M37 David McIntosh rush over right tackle for 63 yards to the BAO, **1ST DOWN**MBA, TOUCHDOWN, clock 06:30.

Jay Davis kick attempt good.

MONTGOMERY BELL 21, BRENTWOOD ACADEMY 6

----- 1 plays, 63 yards, TOP 00:19 -----

Jay Davis kickoff 55 yards to the BA5, Laveil Allen return 14 yards to the BA19 (Mike Bass; K.B. Parkes).

- B 1-10 B19 BRENTWOOD ACADEMY drive start at 06:30 (2nd).
- B 1-10 B19 Benjamin Walker rush draw play for 6 yards to the BA25 (James Pitman).
- B 2-4 B25 Ian Bass rush up middle for 2 yards to the BA27 (Todd Prevost; Moses Osemwegie).
- B 3-2 B27 Ian Bass rush up middle for 58 yards to the MBA15, **1ST DOWN BA** (Carlton Stewart), *PENALTY MBA face mask 8 yards to the MBA*7.
- B 1-2 M07 1st and 7.
- B 1-G M07 Benjamin Walker rush draw play for 1 yard to the MBA6 (Moses Osemwegie).

- B 2-G M06 Benjamin Walker sacked for loss of 5 yards to the MBA11 (Tate Rich; David Farrell).
- B 3-G M11 Benjamin Walker pass complete to Brandon Potter for 10 yards to the MBA1 (Carlton Stewart).
- B 4-G M01 Benjamin Walker rush quarterback sneek for 1 yard to the MBA0, TOUCHDOWN, clock 02:05.

 Benjamin Walker rush attempt failed.

MONTGOMERY BELL 21, BRENTWOOD ACADEMY 12

----- 7 plays, 81 yards, TOP 04:25 -----

G. Barksdale kickoff 35 yards to the MBA25, Todd Prevost return 9 yards to the MBA34 (Randy Ferragina; David Murphy).

- M 1-10 M34 MONTGOMERY BELL drive start at 02:05 (2nd).
- M 1-10 M34 Ingle Martin pass incomplete to Todd Prevost.
- M 2-10 M34 Timeout Montgomery Bell, clock 01:54.
- M 2-10 M34 David McIntosh rush for 23 yards to the BA43, **1ST DOWN MBA**, out-of-bounds (Laveil Allen).
- M 1-10 B43 Todd Prevost rush up middle for 18 yards to the BA25, **1ST DOWN MBA** (Benjamin Walker; Justin Allen).
- M 1-10 B25 Ingle Martin rush left for 4 yards to the BA21 (Benjamin Walker), PENALTY MBA illegal motion 5 yards to the BA30, NO PLAY.
- M 1-15 B30 John Thompson pass incomplete to Jay Davis (Brandon Potter).
- M 2-15 B30 Ingle Martin pass incomplete to Jay Davis (Brandon Potter).
- M 3-15 B30 Ingle Martin pass complete to Jay Davis for loss of 2 yards to the BA32.
- M 4-17 B32 Jay Davis field goal attempt from 48 MISSED, spot at BA20, clock 00:11.

----- 7 plays, 34 yards, TOP 01:54 ------

- B 1-10 B20 Benjamin Walker rush for loss of 1 yard to the BA19.
- B 2-11 B19 End of 1st half, clock 00:00.

=======END OF 2nd QUARTER======= MONTGOMERY BELL 21, BRENTWOOD ACADEMY 12

Play-by-Play Summary (3rd quarter) Start of 3rd quarter, clock 12:00. MBA to receive. Brentwood Academy to kick and defend south goal. Start of 3rd quarter, clock 12:00, BA ball on BA40. B 2-11 B19 ----- 1 plays, minus 1 yards, TOP 00:11 ------G. Barksdale kickoff 45 yards to the MBA15, David McIntosh return 22 yards to the MBA37 (G. Barksdale). M 1-10 M37 MONTGOMERY BELL drive start at 12:00 (3rd). M 1-10 M37 Jonas Rodriguez rush up middle for 14 yards to the BA49, 1ST DOWN MBA (Benjamin Walker). Barton Simmons rush right for 9 yards to the BA40, out-of-bounds (Mikie M 1-10 B49 Patton; Justin Allen). Todd Prevost rush up middle for 3 yards to the BA37, 1ST DOWN MBA (Ian Bass). M 2-1 B40 M 1-10 B37 David McIntosh rush right for 7 yards to the BA30 (Benjamin Walker; Mikie Patton). M 2-3 B30 David McIntosh rush up middle for 4 yards to the BA26, 1ST DOWN MBA (David Harrison; Jonathan Leddy). M 1-10 B26 David McIntosh rush over left tackle for 5 yards to the BA21 (David Harrison; Justin Allen). Jonas Rodriguez rush up middle for 4 yards to the BA17 (Jonathan M 2-5 B21 Leddy; Justin Uselton). M 3-1 B17 Timeout Montgomery Bell, clock 08:44. M 3-1 B17 John Thompson rush to the BA17, fumble by John Thompson recovered by MBA John Thompson at BA18. M 4-2 B18 Jay Davis field goal attempt from 36 MISSED, spot at BA20, clock 07:59. ------ 9 plays, 45 yards, TOP 04:01 ------Benjamin Walker rush for loss of 4 yards to the BA16 (Barton Simmons). B 1-10 B20 B 2-14 B16 Benjamin Walker pass complete to Laveil Allen for 16 yards to the BA32, 1ST DOWN BA (Carlton Stewart; Moses Osemwegie). B 1-10 B32 Ian Bass rush for 1 yard to the BA33 (Barton Simmons; David Farrell). В 2-9 В33 Benjamin Walker pass incomplete, PENALTY MBA pass interference 17 yards to the BA50, 1ST DOWN BA, NO PLAY. B 1-10 B50 Benjamin Walker rush for 7 yards to the MBA43 (Barton Simmons; Tate Rich). B 2-3 M43 Benjamin Walker pass incomplete to Brandon Potter. Timeout Brentwood Academy, clock 05:16. B 3-3 M43 B 3-3 M43 Benjamin Walker rush left for 32 yards to the MBA11, 1ST DOWN BA (Ingle Martin; David McIntosh). B 1-10 M11 Jody Locke rush for loss of 3 yards to the MBA14 (Clark Lea; Tate Rich). B 2-13 M14 Benjamin Walker pass complete to Eric Settle for 6 yards to the MBA8 (Ingle Martin). B 3-7 M08 Benjamin Walker pass incomplete to Laveil Allen. B 4-7 M08 Jonathan Holt field goal attempt from 26 MISSED, spot at MBA20, clock 03:02. ----- 10 plays, 72 yards, TOP 04:57 -----John Thompson rush to the MBA20, fumble by John Thompson recovered by MBA M 1-10 M20 John Thompson at MBA19. M 2-11 M19 John Thompson pass complete to H. Hillenmeyer for 28 yards to the MBA47, 1ST DOWN MBA (Benjamin Walker; Ian Bass). John Thompson rush to the MBA45, fumble by John Thompson recovered by MBA M 1-10 M47 Jonas Rodriguez at MBA37. M 2-20 M37 Timeout Montgomery Bell, clock 01:46. M 2-20 M37 Ingle Martin rush to the MBA37, fumble by Ingle Martin recovered by BA Ian Bass at MBA31. ----- 4 plays, 11 yards, TOP 01:25 ------B 1-10 M31 BRENTWOOD ACADEMY drive start at 01:37 (3rd). B 1-10 M31 Ian Bass rush up middle for 7 yards to the MBA24 (Barton Simmons; Ingle Martin). B 2-3 M24 Ian Bass rush over left tackle for no gain to the MBA24 (David Farrell). B 3-3 M24 Ian Bass rush up middle for 11 yards to the MBA13, 1ST DOWN BA (David McIntosh; Ingle Martin). ======END OF 3rd QUARTER======

MONTGOMERY BELL 21, BRENTWOOD ACADEMY 12

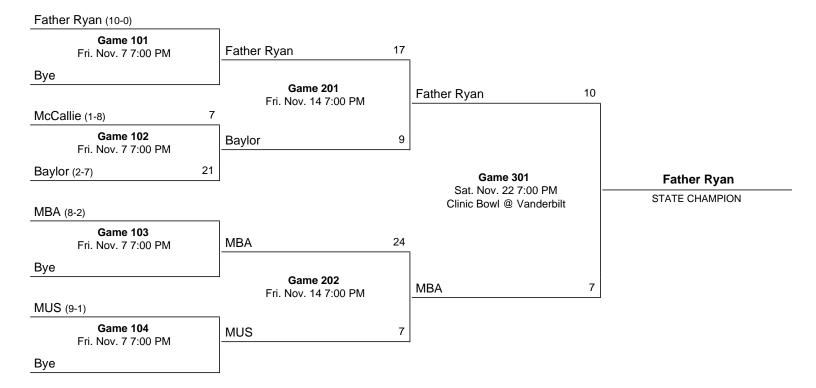
```
Play-by-Play Summary (4th quarter)
B 1-10 M13
           Start of 4th quarter, clock 12:00.
     B 1-10 M13
                 Ian Bass rush over right tackle for loss of 1 yard to the MBA14 (Tate
                 Rich; Barton Simmons).
     B 2-11 M14 Benjamin Walker pass complete to Brandon Potter for 14 yards to the
                 MBA0, 1ST DOWN BA, TOUCHDOWN, clock 11:17.
                 G. Barksdale kick attempt good.
                          _____
                          MONTGOMERY BELL 21, BRENTWOOD ACADEMY 19
                          _____
  ----- 5 plays, 31 yards, TOP 02:20 ------
                 G. Barksdale kickoff 57 yards to the MBA3, Jonas Rodriguez return 2
                 yards to the MBA5 (Randy Ferragina; David Murphy).
              MONTGOMERY BELL drive start at 11:17 (4th).
 M 1-10 M05
 M 1-10 M05
              John Thompson pass complete to Jay Davis for 6 yards to the MBA11 (Justin
              Allen; Eric Settle).
 M 2-4 M11
             David McIntosh rush left for 14 yards to the MBA25, 1ST DOWN MBA
              (Jody Locke).
 M 1-10 M25
             David McIntosh rush right for 14 yards to the MBA39, 1ST DOWN MBA,
              out-of-bounds (Brandon Potter).
 M 1-10 M39 John Thompson pass incomplete to H. Hillenmeyer.
 M 2-10 M39 David McIntosh rush up middle for 4 yards to the MBA43 (David Harrison;54).
 M 3-6 M43 David McIntosh rush left for 4 yards to the MBA47, out-of-bounds (Laveil
              Allen).
 M4-2 M47
             Ingle Martin punt 31 yards to the BA22, fair catch by Jody Locke.
 ----- 6 plays, 42 yards, TOP 02:21 -------
                BRENTWOOD ACADEMY drive start at 08:56 (4th).
     B 1-10 B22
     B 1-10 B22 Timeout Montgomery Bell, clock 08:56.
     B 1-10 B22 Ian Bass rush for loss of 1 yard to the BA21 (Carlton Stewart; H.
                 Hillenmeyer).
     B 2-11 B21 PENALTY BA delay of game 5 yards to the BA16.
     B 2-16 B16 Benjamin Walker sacked for loss of 7 yards to the BA9 (Tate Rich; Clark
                 Lea), PENALTY BA illegal formation declined.
     B 3-23 B09 Benjamin Walker rush for 21 yards to the BA30 (Carlton Stewart; Cole
                 Barfield).
     B 4-2 B30
                 Jonathan Leddy punt 34 yards to the MBA36, fair catch by Jonas
                 Rodriguez.
 ----- 3 plays, 8 yards, TOP 02:42 -----
 M 1-10 M36
            MONTGOMERY BELL drive start at 06:14 (4th).
 M 1-10 M36 MBA ball on MBA37.
 M 1-10 M37 David McIntosh rush up middle for 2 yards to the MBA39 (Ian Bass; Eric
              Settle).
 M 2-8 M39 Jonas Rodriguez rush to the MBA40, fumble by Jonas Rodriguez recovered by BA
             Laveil Allen at MBA44.
----- 2 plays, 7 yards, TOP 00:48 ------
     B 1-10 M44
                 BRENTWOOD ACADEMY drive start at 05:26 (4th).
     B 1-10 M44
                 Jody Locke rush up middle for 3 yards to the MBA41 (Todd Prevost).
     B 2-7 M41
                 Benjamin Walker sacked for loss of 5 yards to the MBA46 (Todd Prevost).
     B 3-12 M46
                 Benjamin Walker rush draw play for 8 yards to the MBA38 (Carlton
                 Stewart; Barton Simmons).
     B 4-4 M38
                 Timeout Brentwood Academy, clock 03:27.
     B 4-4 M38
                 Benjamin Walker pass complete to Brandon Potter for 26 yards to the
                 MBA12, 1ST DOWN BA (David McIntosh).
     B 1-10 M12
                 Ian Bass rush up middle for 3 yards to the MBA9 (Cole Barfield; Todd
     B 2-7 M09
                 PENALTY BA delay of game 5 yards to the MBA14.
     B 2-12 M14
                 Ian Bass rush over right tackle for 3 yards to the MBA11 (Cole
```

MONTGOMERY BELL 21, BRENTWOOD ACADEMY 19

1997 Division II Large Class Football Playoffs



November 7 - November 22, 1997 -



FINAL SCORING SUMMARY

Montgomery Bell A. Big Red VS Father Ryan Fighting Irish

11/22/97 AT Nashville, Tenn ATTENDANCE 8,000 DATE ______ Score By Quarters 3 4 OT 1 2 ______ VISITOR Montgomery Bell A. Big Red 0 0 7 0 ______ Father Ryan Fighting Irish 7 0 0 3 0 ______ TEAM PER TIME SCORING PLAY PL YD POSS MBA FR FR 1 5:34 Campbell 17 rush - Girtman kick good 13 80 9:26 0 7 MBA 4 11:55 McIntosh 31 rush - McGuigan kick good 2 34 3:12 7 7 8 42 4:18 7 10 FR 4 3:47 Girtman 24 FG

TIME OF GAME: KICKOFF 7:04 END OF GAME 9:21 TOTAL ELAPSED TIME 2:17

LINE JUDGE David Ulmer BACK JUDGE Jody Templeton OFFICIALS: REFEREE Mike Welch UMPIRE Gene Nye

LINESMAN Konrad Heider SIDE JUDGE

FIELD JUDGE

TEMPERATURE 49 Degrees WIND AND DIRECTION NW 5-10 mph WEATHER Cloudy

FINAL TEAM STATISTICS

Big Red First Downs	Fighting 7	g Irish 15
Rushing Passing Penalty	5 2 0	11 4 0
Rushing Attempts. Yards Gained Rushing. Tackles-Yards Lost Rushing. Net Yards Rushing. Net Yards Passing.	26 99 9/27 72 54	54 197 7/17 180 79
Passes Attempted Passes Completed Had Intercepted	15 5 0	10 6 0
Total Offensive Plays Total Net Yards	41 126	64 259
Avg Gain Per Play	3.1	4.0
Return Yards. Fumbles:Number-Lost. Penalties:Number-Yards. Interceptions:Number-Yards. Number of Punts-Yards.	-2 $1-0$ $4-25$ $0-0$ $7-244$	-3 2-2 7-65 0-0 4-177
Average per Punt	34.9	44.3
Punt Returns:Number-Yards Interception Returns:Number-Yards Fumble Returns:Number-Yards Kickoff Returns:Number-Yards Possession Time Third Down Conversions	12 0-0 3-0 1-0 17:16 1/9 - 11%	43 $0-0$ $0-0$ $2-44$ $30:44$ $4/15-27$ %
Fourth Down Conversions	0/0 - 0%	4/4 -100%

FINAL DEFENSIVE STATISTICS

VISITORS: Big Red HOME: Fighting Irish

Hillenmeyer 9 2 1 2 0.0 0 0 0 0 0 Berry 7 1 1 2 0.0 0 0 0 0 0 0 0 0 0 0 0 0 0 0 0 0 0	PLAYER	TK AS TL YD SK YD IN PD FF BLK PLAYER TK AS TL YD	SK YD IN PD FF BLK					
T. Rich 9 0 2 2 0.0 0 0 0 0 Schultz 6 0 3 17 2.0 10 0 0 0 0 Burn 6 1 0 0 0.0 0 0 0 0 0 Meacham 4 1 1 2 0.0 0 0 0 0 0 0 Barfield 4 3 2 3 1.0 1 0 0 1 0 Van Nuck 3 1 0 0 0.0 0 0 1 0 Farrell 5 1 0 0 0.0 0 0 0 0 0 Montalbano 2 0 1 1 0 0 0 0 0 0 0			0.0 0 0 0 0 0					
Barfield 4 3 2 3 1.0 1 0 0 1 0 Van Nuck 3 1 0 0 0.0 0 0 1 0 0 Farrell 5 1 0 0 0.0 0 0 0 0 Montalbano 2 0 1 1 0.0 0 0 0 0								
Farrell 5 1 0 0 0.0 0 0 0 0 Montalbano 2 0 1 1 0.0 0 0 0	Burn	6 1 0 0 0.0 0 0 0 0 Meacham 4 1 1 2	0.0 0 0 0 0 0					
	Barfield	4 3 2 3 1.0 1 0 0 1 0 Van Nuck 3 1 0 0	0.0 0 0 1 0 0					
Dale 4 2 0 0 0.0 0 0 0 0 0 0 0 Bryan 2 0 2 2 0.0 0 0 0 0	Farrell	5 1 0 0 0.0 0 0 0 0 Montalbano 2 0 1 1	0.0 0 0 1 0 0					
	Dale	4 2 0 0 0.0 0 0 0 0 0 0 0 Bryan 2 0 2 2	0.0 0 0 0 0 0					
Sloan 4 2 0 0 0.0 0 0 0 0 Russo 2 0 0 0.0 0 0 0 0	Sloan	4 2 0 0 0.0 0 0 0 0 Russo 2 0 0 0	0.0 0 0 0 0 0					
Simmons 3 2 0 0 0.0 0 0 0 0 Bateman 1 1 0 0 0.0 0 0 1 0 0	Simmons		0.0 0 0 1 0 0					
Bearden 4 0 0 0 0.0 0 0 0 0 Castleman 2 0 0 0 0.0 0 0 0	Bearden							
McIntosh 4 0 0 0 0.0 0 1 0 0 Stewart 1 0 1 2 0.0 0 0 0 0			0.0 0 0 0 0 0					
C. Neal 2 0 1 1 0.0 0 0 1 0								
J. Rich 2 0 0 0.0 0 0 0 0								
Sawyer 1 0 1 9 0.0 0 0 0 0	-							
Ozier 1 0 0 0 0.0 0 0 0	-							
Rodriguez 1 0 0 0.0 0 0 0 0	•							
Larence 0 1 0 0 0.0 0 0 0 0								
Higgins 1 0 0 0 0.0 0 0 0 0	Higgins	1 0 0 0 0.0 0 0 0 0						
TOTALS 60 14 7 17 1.0 1 0 1 2 0 TOTALS 30 4 9 26 2.0 10 0 3 0 0	TOTALS	60 14 7 17 1.0 1 0 1 2 0 TOTALS 30 4 9 26	2.0 10 0 3 0 0					
PLAYER IR IRA KR KRA PLAYER IR IRA KR KRA								
TOTALS 0 0 0 0 TOTALS 0 0 0 0	TOTALS	0 0 0 0 TOTALS 0 0	0 0					
KEY:	KEY:							
TK < TACKLES IR < EXTRA PT INT. RETURNS	TK <	TACKLES IR < EXTRA PT INT. R	ETURNS					
AS < ASSISTED TACKLES IRA < EXTRA PT INT. RETURN ATTEMPTS	AS <	- ASSISTED TACKLES IRA < EXTRA PT INT. R	ETURN ATTEMPTS					
TL < TACKLES FOR LOSS KR < EXTRA PT KICK RETURNS	TL <	TACKLES FOR LOSS KR < EXTRA PT KICK R	ETURNS					
YD < TACKLES FOR LOSS - YARDS KRA < EXTRA PT KICK RETURN ATTEMPTS	YD <	- TACKLES FOR LOSS - YARDS KRA < EXTRA PT KICK R	ETURN ATTEMPTS					
SK < SACKS	SK <	- SACKS						
YD < SACK YARDS	YD <	- SACK YARDS						
IN < INTERCEPTIONS	IN <							
PD < PASSES DEFENSED	PD <							
FF < FUMBLES FORCED	FF <	- FUMBLES FORCED						
BLK < KICKS BLOCKED	BLK <	- KICKS BLOCKED						

FINAL INDIVIDUAL STATISTICS

VISITORS: Big Red						HOME: Fighting Irish			
RUSHING		IN LOS	NET T				NO GAIN LOS NET TD LG AVG		
McIntosh Sloan Rodriguez	13 10	66 9 23 15 10 3		1 31 0 11 0 10	4.4 0.8	Stewart Girtman	23 99 13 86 1 21 3.7 19 65 1 64 0 13 3.4 6 17 3 14 0 9 2.3 2 6 0 6 0 4 3.0 1 5 0 5 0 5 5.0		
TOTALS	26	99 27	72	1 31	2.8	T. Humphrey Dunn TOTALS	1 1 0 1 0 1 1.0		
PASSING		I YDS	TD LO	SK/Y		PASSING	NO CP I YDS TD LG SK/YDS		
Sloan TOTALS	15 5	0 54		. 2	10 10	Campbell TOTALS	10 6 0 79 0 32 1 1		
RECEIVING			D LG			RECEIVING			
Eskind	3	22	0 13			Forte	2 50 0 32		
McIntosh Ozier	1 1		0 11 0 21			Russo T. Humphrey Wilkes	$\begin{array}{cccccccccccccccccccccccccccccccccccc$		
TOTALS	5	54	0 21			Stewart TOTALS	1 12 0 12 6 79 0 32		
PUNTING			AVG I		I20 	PUNTING			
McGuigan		244 3		9 0	0	Stack TOTALS	4 177 44.3 58 1 1		
FIELD GOALS						FIELD GOALS			
						Girtman :	33WL,41SH,24		
INTERCEPTS	NO		D LG			INTERCEPTS			
TOTALS	0		0 0				0 0 0 0		
PUNT RETURN	S NC	FC		D LG		PUNT RETURN	S NO FC YDS TD LG		
McIntosh Sloan	0		0 -2	0 0		Castleman	4 0 -3 0 5		
TOTALS	1		-2	0 0		TOTALS	4 0 -3 0 5		
KICK RETURN		YDS		ıG		KICK RETURN			
Sloan	 1			0		Castleman	2 44 0 27		
TOTALS	1	. 0	0	0		TOTALS	2 44 0 27		
FUMBLES	NO OWN	YD TD	LG OF	PP YD	TD LG	FUMBLES I	NO OWN YD TD LG OPP YD TD LG		
Rodriguez Farrell	1 1 0 0			0 0 1 0	0 0	Campbell			
C. Neal TOTALS	0 0			1 0 2 0	0 0	TOTALS	2 0 0 0 0 0 0 0 0		

PLAY BY PLAY

Montgomery Bell A. Big Red AT Father Ryan Fighting Irish

1ST QUARTER

Montgomery Bell A. wins the coin toss and elect to defer choice to the second half

Father Ryan elect to receive.

Montgomery Bell A. elect to defend the NORTH goal.

McGuigan kicks off for 57 to the FR3

Castleman returns 17 (Higgins, Larence)

Father Ryan Ball

```
1-10-
       FR20 Montalbano right for 5 to the FR25 (Barfield).
2- 5-
       FR25
               Montalbano up the middle for 3'to the FR28 (Burn, Farrell).
3- 2-
       FR2S
               Montalbano up the middle for 2 to the FR30 (Burn).
1-10-
               Campbell right for 18 to the FR48 (Sloan) .
       FR30
               Montalbano right for 13 to the MBA39 (Ozier).
1-10-
       FR48
               Montalbano up the middle for S to the MBA34 (Farrell, Barfield).
1-10-
       MBA39
2- 5-
              Montalbano up the middle for 3 to the MBA31 (Burn).
       MBA34
               Campbell left for 0 to the MBA3I (Hillenmeyer, Dale).
3- 2-
       MBA31
4- 2-
       NBA3I
               T. Humphrey pitch left for 4 to the MBA27 (Simmons).
       MBA27
1-10-
                Campbell wide left for 2 to the MBA25 (T. Rich, Sloan).
2- 8-
               Dunn up the middle for 1 to the NBA24 (Hillenmeyer).
       MBA25
3- 7-
       MBA24
                Father Ryan (FR) PENALIZED for ILLEGAL MOTION for 5 yards.
3-12-
       MBA29
                Campbell passes to Stewart for 12 to the MBA17 (Simmons).
1-10-
       MBA17
                Campbell wide left for 17 for a TOUCHDOWN.
Father Ryan scoring drive was 80 yards in 13 plays and took 9:26
```

Girtman kicks off for 56 to the MBA4 Sloan returns 0.

Girtman's extra point kick attempt SUCCESSFUL.

Montgomery Bell A. Ball (5:34)

1-10-MBA4	Rodriguez right for -1 to the MBA3 (Montalbano, Berry).	
2-11-MBA3	Sloan wide right for 4, is pushed out of bounds at the MBA7	(Castleman).
3- 7-MBA7	Rodriguez wide left for 10 to the MBAI7 (Russo, Bateman).	
1-10-MBAI7	MBA (MBA) PENALIZED for ILLEGAL MOTION for 0 yards.	
1-10-MBA17	Sloan right for -2 to the MBAlO (Meacham).	
2-17-MBA10	Rodriguez pitch right for -2, fumbles , recovers at the MBA8	(Berry, Meacham)
3-19-MBA8	Mcintosh up the middle for 3 to the NBAll (Berry).	
4-16-MBA11	McGuigan punts for 27, downed at the MBA38.	

Father Ryan Ball (1:42)

```
1-10-MBA38 Stewart up the middle for 4 to the MBA34 (Bearden).
2- 6-MBA34 Montalbano pitch right for 0 to the MBA34 (Barfield).
3- 6-MBA34 Campbell left for 4 to the MBA30 (C. Neal, Barfield).
END QUARTER: Big Red 0 Fighting Irish 7
```

SECOND QUARTER

Father Ryan Ball

```
4-2-MBA30
               Girtman pitch left for 5 to the MBA25 (Dale).
                      FAKE FIELD GOAL ATTEMPT
1-10-MBA25
               Montalbano up the middle for 3 to the MBA22 (Farrell).
2- 7-MBA22
               Montalbano right for 4 to the MBAI8 (Farrell).
3- 3-MBAI8
               Stewart pitch left for 2 to the MBAl6 (T. Rich)
4- 1-MBA16
               Campbell up the middle for 1 to the MBA15 (Hillenmeyer).
               T. Humphrey pitch right for 0 to the MBAl5 (Mcintosh).
1-10-MBA15
               Campbell wide left for -5, fumbles (Barfield)
2-10-MBA15
               Recovered by Farrell at the MBA22.
```

Montgomery Bell A. Ball (9:48)

```
1-10-MBA22 Sloan back to pass, rushes for -3 to the MBA19.
2-13-MBA19 Sloan passes to Mcintosh for 11 to the MBA30 (Meacham).
Big Red timeout #1 at 8:23.
```

3- 2-MBA30 Mcintosh right for -1 to the MBA29 (O'Bryan).

Fighting Irish timeout #1 at 7:56.

4- 3-MBA29 McGuigan punts for 29, downed at the FR42.

Father Ryan Ball (7:46)

- 1-10- FR42 Campbell passes to Bunch, INCOMPLETE (Mcintosh).
- 2-10- FR42 Campbell right for 2 to the FR44 (Dale).

Father Ryan (FR) PENALIZED for HOLDING for 10 yards.

- 2-18-FR34 Campbell passes to Montalbano, INCOMPLETE.
- 3-18-FR34 Campbell back to pass, rushes for 21 to the MBA45 (Mcintosh).
- 1-10-MBA45 Campbell right for 9 to the MBA36 (Dale).
- 2- 1-MBA36 Campbell wide right for -2 to the MBA38 (Barfield)
- 3- 3-MBA38 Campbell passes to Wilkes for 0 to the MBA38 (Bearden).
- 4- 3-MBA38 Stack punts for 38, into the endzone for a TOUCHBACK.

Montgomery Bell A. Ball (4:47)

- 1-10-MBA20 Mcintosh up the middle for 3 to the MBA23 (Montalbano).
- 2- 7-MBA23 Sloan passes to Eskind for 0 pushed out of bounds at the MBA23 (Van Nuck).
- 3-7-MBA23 Sloan back to pass, rushes for 2 to the MBA25 (Schultz)
- 5- 5-MBA25 McGuigan punts for 40 to the FR35.

Castleman returns 2 (Hillenmeyer, Sloan)

MBA (MBA) PENALIZED for PERSONAL FOULD for 15 yards.

Father Ryan Ball (3:18)

· · · · · · · · · · · · · · · · · · ·	
Campbell passes to Forte for 18 to the MBA30 (Dale).	
Campbell up the middle for 4 to the MBA26 (J. Rich).	
Campbell up the middle for 3 to the MBA23 (Hillenmeyer).	
Montalbano left for 4 to the MBAl9 (J. Rich). R~ll	
Campbell passes to T. Humphrey, INCOMPLETE.	
Montalbano right for 2 to the MBA17 (Burn).	
Campbell wide left for 6 to the MBAll (Bearden, Simmons).	
Father Ryan (FR) PENALIZED for ILLEGAL PROCEDURE for 5	yards.
Girtman's 33 yard field goal attempt no good, wide left.	
	Campbell up the middle for 4 to the MBA26 (J. Rich). Campbell up the middle for 3 to the MBA23 (Hillenmeyer). Montalbano left for 4 to the MBA19 (J. Rich). R~ll Campbell passes to T. Humphrey, INCOMPLETE. Montalbano right for 2 to the MBA17 (Burn). Campbell wide left for 6 to the MBA11 (Bearden, Simmons). Father Ryan (FR) PENALIZED for ILLEGAL PROCEDURE for 5

Montgomery Bell A. Ball (0:16)

```
1-10-MBA20 Mcintosh left for 9 to the MBA29 (Berry).
Big Red timeout #2 at 0:05.
2- 1-MBA29 Sloan up the middle for 4 to the MBA33 (Berry).
END QUARTER: Big Red 0 Fighting Irish 7
```

```
3RD QUARTER
```

Montgomery Bell A. will receive.

Father Ryan will defend the SOUTH goal.

Girtman kicks off, for 60 into the endzone - TOUCHBACK.

Montgomery Bell A. Ball

```
1-10-MBA20 McIntosh left for 0 to the MBA20 (Bateman).
```

2-10-MBA20 Mcintosh right for 0 to the MBA20 (Schultz)

3-10-MBA20 MBA (MBA) PENALIZED for DELAY OF GAME for 5 yards.

3-15-MBAl5 Sloan sacked for a loss of 3 at the MBAl2 (Schultz).

4-18-MBAl2 McGuigan punts for 40 to the FR48.

Castleman returns -1 (C. Neal)

Father Ryan Ball (9:48)

```
1-10-FR47 Wilkes up the middle for 4 to the MBA49 (Bearden).
```

2- 6-MBA49 Campbell passes to T. Humphreyl INCOMPLETE.

3- 6-MBA49 Wilkes right for 2 to the MBA47.

Father Ryan (FR) PENALIZED for HOLDING for 10 yards.

3-14-FR43 Campbell up the middle for 0 to the FR43 (Burn).

4-14-FR43 Stack punts for 41 to the MBAI6.

Fair catch by McIntosh.

Montgomery Bell A. Ball (8:14)

```
1-10-MBA16 Sloan wide left for 11 to the MBA27 (Russol Van Nuck).
```

1-10-MBA27 Sloan sacked for a loss of 7 at the MBA20 (Schultz).

2-17-MBA20 Sloan passes to Rodriguez, INCOMPLETE.

3-17-MBA20 McIntosh right for 4 to the MBA24 (Schultz).

4-13-MBA24 McGuigan punts for 27 to the FR49.

Castleman returns 5.

Father Ryan Ball (6:22)

1-10-MBA4G	Camphell	gacked	for a	1000	\circ f T	аt	the MRA47	(Barfield).
T-IU-MDA4G	Callibrett	Sacred	IUI a	TOSS	OT T	aı	CHE MDAT/	(Darrela).

2-11-MBA47 Montalbano up the middle for 3 to the MBA44 (T. Rich).

3- 8-MBA44 Campbell passes to Russo for 6 to the MBA38 (T. Rich).

4- 2-MBA38 Montalbano up the middle for 6 to the MBA32.

1-10-MBA32 Wilkes left for 2 to the MBA30 (Burn).

2- 8-MBA30 Montalbano up the middle for 6 to the MBA24 (Sloan).

3- 2-MBA24 Montalbano up the middle for 0 to the MBA24 (Farrell, Burn).

4- 2-MBA24 Girtman's 41 yard field goal attempt no good, short, ball goes out of

bounds at the MBAO

Montgomery Bell A. Ball (2:07)

```
1-10-MBA20 Mcintosh left for -1 to the MBA19 (O'Bryan).
```

2-11-MBA19 Sloan passes to McIntosh, INCOMPLETE.

3-11-MBA19 Sloan passes to Ozier, INCOMPLETE.

4-11-MBA19 McGuigan punts for 49 to the FR32.

Castleman returns -9 (Sawyer)

Father Ryan Ball (1:05)

1-10-FR23 Wilkes up the middle for 9 to the FR32 (Sloan).

2- 1-FR32 Campbell left for 5 to the FR37 (Farrell) .

1-10-FR37 Campbell left for 0, fumbles (C. Neal)

Recovered by C. Neal at the FR34.

Montgomery Bell A. Ball (0:07)

1-10- FR34 Mcintosh left for 3 to the FR3I (Meacham).

END QUARTER: Big Red 0 Fighting Irish 7

4TH QUARTER

Montgomery Bell A. Ball

2- 7- FR31 Mcintosh left for 31 for a TOUCHDOWN.

Montgomery Bell A. scoring drive was 34 yards in 2 plays and took 3:12 McGuigan's extra point kick attempt SUCCESSFUL.

McGuigan kicks off for 55 to the FR5 Castleman returns 27 (Rodriguez) Father Ryan (FR) PENALIZED for PERSONAL FOUL for 15 yards.

Father Ryan Ball (11:55)

```
1-10-FR17
               Campbell right for 3 to the FR20 (Hillenmeyer)
2- 7-FR20
               Wilkes pitch right for -2 to the FRI8 (Hillenmeyer)
3- 9-FR18
               Campbell wide left for 1 to the FR19 (T. Rich)
4- 8-FR19
               Stack punts for 58, downed at the MBA23.
```

Montgomery Bell A. Ball (9:45)

```
1-10-MBA23
                   Sloan wide right for I to the MBA24 (Meacham).
                   McIntosh wide left for -7 to the MBA17 (Schultz) Sloan passes to Ozier, INCOMPLETE (Montalbano).
2- 9-MBA24
3-16-MBA17
4-16-MBA17
                   McGuigan punts for 32, out of bounds at the MBA49.
```

Father Ryan Ball (8:05)

```
1-10-MBA49
               Montalbano up the middle for -1 to the FR50 (T. Rich1 Barfield).
2-11-FR50
               Campbell passes to T. Humphrey for 11 to the MBA39 (Simmons).
               Montalbano wide right for 1 to the MBA38 (Hillenmeyer).
1-10-MBA39
2- 9-MBA38
               Campbell passes to Forte for 32 to the MBAG
1- 6-MBA6
               Wilkes left for -1 to the MBA7 (T. Rich, Hillenmeyer).
               Fighting Irish timeout #1 at 5:15.
2- 7-MBA7
               Montalbano up the middle for 5 to the MBA2
                                                             (T. Rich).
3- 2-MBA2
               Father Ryan (FR) PENALIZED for ILLEGAL PROCEDURE for 5 yards.
3- 7-MBA7
               Montalbano up the middle for 0 to the MBA7 (T. Rich, Simmons).
4- 7-MBA7
               Girtman kicks a 24 yard field goal.
       Father Ryan scoring drive was 42 yards in 8 plays and took
```

Girtman kicks off for 60 into the endzone - TOUCHBACK.

Montgomery Bell A. Ball (3:47)

```
Sloan passes to Eskind for 9 to the MBA29 (Van Nuck),
1-10-MBA20
               McIntosh up the middle for 8 to the MBA37 (Berry).
2-1- MBA29
               McIntosh up the middle for S to the MBA42 (Berry).
1-10-MBA37
               Sloan passes to Eskind for 13 to the FR4S (Castleman)
2- 5-MBA42
1-10-FR45
               MBA (MBA) PENALIZED for ILLEGAL PROCEDURE for 5 yards.
1-15-FR50
               Sloan passes to Eskind, INCOMPLETE.
2-15-FR50
               Sloan right for 1 to the FR49 (Berry)
Big Red timeout #1 at 1:38.
              Sloan passes to Ozier, INCOMPLETE (Van Nuck).
3-14-FR49
4-14-FR49
               Sloan passes to Eskind, INCOMPLETE.
```

Father Ryan Ball (1:27)

```
Fighting Irish timeout #2 at 1:27.
               Campbell wide right for 0 to the FR49 (McIntosh, Hillenmeyer).
1-10-FR49
```

Big Red timeout #2 at 1:20. Campbell left for 2 to the MBA49 (Hillenmeyer) 2-10-FR49 3- 8-MBA49 Campbell left for I to the MBA48 (McIntosh, Dale)

Big Red timeout #3 at 0:39.

4- 7-MBA48 Father Ryan (FR) PE~ALIZED for BLOCKING BELOW THE WAIST for 15 yards. 4-22-FR37 Stack punts for 40 to the MBA23.

Sloan returns -2 (Stewart)

Montgomery Bell A. Ball (0:21)

```
1-10-MBA2I
               Sloan passes to Simmons, INCOMPLETE (Bateman).
```

2-10-MBA21 Sloan passes to Ozier for 21 to the MBA42 (Van Nuck).

1-10-MBA42 Sloan passes to Ozier, INCOMPLETE.

2-10-MBA42 Sloan passes to Rodriguez, INCOMPLETE.

END QUARTER: Big Red 7 Fighting Irish 10

November 8 - December 7, 1996





November 3 - December 2, 1995





November 11 - December 10, 1994





November 13 - December 12, 1992





November 15 - December 14, 1991





November 9 - November 9, 1990





November 6 - December 5, 1987





November 7 - December 6, 1986





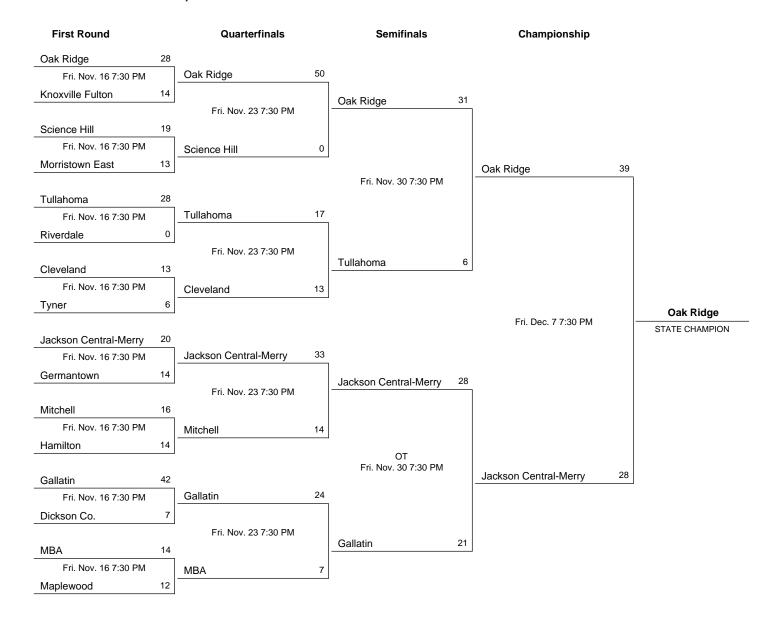
November 8 - December 7, 1985





November 16 - December 7, 1979





Notes:



November 19 - November 26, 1971 -

