

McCallie School Football Chattanooga, TN



POSTSEASON HISTORY REPORT

GENERATED MAY 3, 2024

Summary

Championship Record: 34-31

Appearances (36): 2023, 2022, 2021, 2020, 2019, 2018, 2017, 2016, 2015, 2014, 2013, 2012, 2011, 2010, 2009, 2008, 2006, 2005, 2004, 2003, 2002, 2001, 2000, 1999, 1998, 1997, 1996, 1993, 1989, 1988, 1987, 1986, 1985, 1983, 1982, 1974

Finals Appearances/Runners-up (6): 2001, 2006, 2019, 2020, 2021, 2023

Championships (5): 2023, 2021, 2020, 2019, 2001

Finals Appearances

Year	Class	Award	Detail
2001	Division II AAA	Team Champions	(12-0)
2006	Division II AAA	Team Runner-Up	(10-2)
2019	Division II AAA	Team Champions	(11-2)
2020	Division II-AAA	Team Champions	(9-3)
2021	Division II-AAA	Team Champions	(13-0)
2023	Division II-AAA	Team Champions	(12-1)

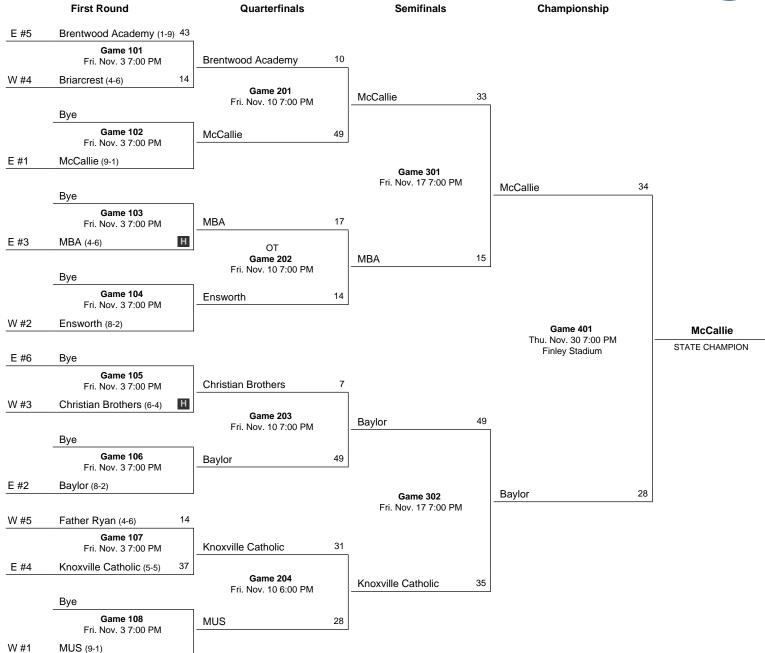
Awards

Year	Award	Name	Class
2001	American General Mr. Football Lineman of the Year	Keppy Baucom	Division II AAA
2002	American General Mr. Football Back of the Year	Ryan Moore	Division II AAA
2004	American General Mr. Football Back of the Year	Lee Hilt	Division II AAA
2004	American General Mr. Football Lineman of the Year	Ayanga Okpokowuruk	Division II AAA
2005	American General Mr. Football Back of the Year	B.J. Coleman	Division II AAA
2006	American General Mr. Football Back of the Year	B. J. Coleman	Division II AAA

2023 Division II Class AAA State Football Playoffs

November 3 - November 30, 2023





Notes:

All times are local time. The bottom of the bracket will host the First Round and Quarterfinal Round. The higher seeded team will host the Semifinal Round. If two schools are the seam seed, in odd-numbered years the top team in each bracket shall be the host team.



Scoring Summary (Final) TSSAA Blue Cross Bowl Baylor vs McCallie (Nov 30, 2023 at Chattanooga, TN)



Baylor (10-3) vs. McCallie (12-1)

Date: Nov 30, 2023 • Site: Chattanooga, TN • Stadium: Finley Stadium

Attendance:

Score by Quarters	1	2	3	4	Total
Baylor	14	7	0	7	28
McCallie	14	13	7	0	34

Qtr Time	Scoring Play	V-H
1st 10:18	BAYLOR - Jefferson, A. 41 yd pass from Muschamp, Whit (Keown, Cooper kick), 6-80 1:42	7 - 0
09:07	MCCALLIE - McMahan, Ja'von 2 yd run (Arnold, Elliott kick), 4-50 1:03	7 - 7
07:18	BAYLOR - Millks-Knight 64 yd run (Keown, Cooper kick), 4-80 1:49	14 - 7
00:45	MCCALLIE - Leclair, E. 27 yd pass from St. Hilaire, J. (Arnold, Elliott kick), 12-84 6:27	14 - 14
2nd 06:45	BAYLOR - McKnight, N. 97 yd fumble recovery (Keown, Cooper kick)	21 - 14
03:21	MCCALLIE - Chari, Zachary 21 yd pass from St. Hilaire, J. (Arnold, Elliott kick failed), 9-80 3:24	21 - 20
00:15	MCCALLIE - Gentle, Carson 7 yd pass from St. Hilaire, J. (Arnold, Elliott kick), 5-35 1:10	21 - 27
3rd 06:44	MCCALLIE - Sergeant, Nolan 5 yd pass from St. Hilaire, J. (Arnold, Elliott kick), 3-64 1:04	21 - 34
4th 06:39	BAYLOR - Jefferson, A. 63 yd pass from Muschamp, Whit (Keown, Cooper kick), 1-63 0:14	28 - 34

Kickoff time: 7:10 pm • End of Game: 10:14 • Total elapsed time: 3:04

Officials: Referee: Thomas Sherron; Umpire: Jimmie Bryant; Linesman: Mike Blackwood;

Line judge: David Spencer; Back judge: Kirk Moore; Field judge: James Summers;

Side judge: Jared Anderson; Center judge: Barry Capps ECO;

Temperature: 51 • Wind: SSE 4mph • Weather: Cloudy

97-yard fumble return by N. McKnight sets title game record

Most valuable player: Jay St. Hilaire, McCallie



Team Statistics (Final) TSSAA Blue Cross Bowl Baylor vs McCallie (Nov 30, 2023 at Chattanooga, TN)



BAYLOR MCCALLIE				
FIRST DOWNS	18	21		
Rushing	7	9		
Passing	8	12		
Penalty	3	0		
NET YARDS RUSHING	149	165		
Rushing Attempts	21	35		
Average Per Rush	7.1	4.7		
Rushing Touchdowns	1	1		
Yards Gained Rushing	187	177		
Yards Lost Rushing	38	12		
NET YARDS PASSING	258	309		
Completions-Attempts-Int	13-32-1	22-28-1		
Average Per Attempt	8.1	11.0		
Average Per Completion	19.8	14.0		
Passing Touchdowns	2	4		
TOTAL OFFENSE YARDS	407	474		
Total offense plays	53	63		
Average Gain Per Play	7.7	7.5		
Fumbles: Number-Lost	1-0	1-1		
Penalties: Number-Yards	6-41	9-98		
PUNTS-YARDS	1-38	3-114		
Average Yards Per Punt	38.0	38.0		
Net Yards Per Punt	38.0	38.0		
Inside 20	0	2		
50+ Yards	0	0		
Touchbacks	0	0		
Fair catch	0	0		
KICKOFFS-YARDS	5-274	6-322		
Average Yards Per Kickoff	54.8	53.7		
Net Yards Per Kickoff	36.8	33.0		
Touchbacks	1	3		
Fair Catch Yards	0	0		
Punt returns: Number-Yards-TD	0-0-0	0-0-0		
Average Per Return	0.0	0.0		
Kickoff returns: Number-Yds-TD	3-64-0	4-70-0		
Average Per Return	21.3	17.5		
Interceptions: Number-Yds-TD	1-15-0	1-32-0		
Fumble Returns: Number-Yds-TD	1-97-1	0-0-0		
Miscellaneous Yards	0	0		
Possession Time	17:27	30:33		
1st Quarter	4:16	7:44		
2nd Quarter	2:34	9:26		
3rd Quarter	5:51	6:09		
4th Quarter Third-Down Conversions	4:46 3 of 8	7:14 6 of 11		
Fourth-Down Conversions	0 of 4	0 of 2		
Red-Zone Scores-Chances	0-2	3-4		
Touchdowns	0-2	3-4		
	0-2	0-4		
Field goals Sacks By: Number-Yards	0-2	2-16		
PAT Kicks	4-4	4-5		
Field Goals	0-0	0-0		
Points off turnovers	7	7		
	•	•		



Individual Statistics (Final) TSSAA Blue Cross Bowl



Baylor vs McCallie (Nov 30, 2023 at Chattanooga, TN)

Rushing	No.	Gain I	_oss	Net	TD	Lg	Avg
Millks-Knight	15	158	4	154	1	64	10.3
Muschamp, Whit	5	23	18	5	0	19	1.0
TEAM	1	0	16	-16	0	0 -	-16.0
Keown, Cooper	0	6	0	6	0	0	0.0
Totals	21	187	38	149	1	64	7.1

Passing	C-A-I	Yds	TD	Long	Sack
Muschamp, Whit	13-32-1	258	2	63	2
Totals	13-32-1	258	2	63	2

Receiving	No.	Yards	TD	Long
Jefferson, A.	8	210	2	63
Leblanc, Max	3	32	0	16
Sparks, Cameron	2	16	0	9
Totals	13	258	2	63

Punting	No.	Yds	Avg	Long	In20	TB
Keown, Cooper	1	38	38.0	38	0	0
Totals	1	38	38.0	38	0	0

	Punt						Intercept		
Returns	No	Yds	Lg	No	Yds	Lg	No	Yds	Lg
Fields, Antonio	0	0	0	0	0	0	1	15	15
Rice, Tyler	0	0	0	2	26	19	0	0	0
Jefferson, A.	0	0	0	1	38	20	0	0	0
Totals	0	0	0	3	64	20	1	15	15

Field goals	Qtr	Time	Dist	Res	sult	
Kickoffs	No.	Yards	Avg	ТВ	ОВ	_
Koown Cooper	5	27/	5/1 8	1	$\overline{}$	

All-purpose	Run	Rcv	KR	PR	ΙR	Total
Jefferson, A.	0	210	38	0	0	248
Millks-Knight	154	0	0	0	0	154
Leblanc, Max	0	32	0	0	0	32
Rice, Tyler	0	0	26	Ο	0	26

FUMBLES: Baylor-TEAM 1-0. McCallie-St. Hilaire, J. 1-1.

McCallie

Rushing	No.	<u>Gain l</u>	LOSS	Net	TD	Lg	Avg
McMahan, Ja'von	22	122	0	122	1	30	5.5
Tabuteau, K.	2	32	0	32	0	32	16.0
St. Hilaire, J.	6	18	1	17	0	9	2.8
Syam, Keylan	2	5	0	5	0	3	2.5
TEAM	2	0	2	-2	0	0	-1.0
Leclair, E.	1	0	9	-9	0	0	-9.0
Totals	35	177	12	165	1	32	4.7

Passing	C-A-I	Yds	TD	Long	Sack
St. Hilaire, J.	22-28-1	309	4	59	0
Totals	22-28-1	309	4	59	0

Receiving	No.	Yards	TD	Long
Leclair, E.	8	173	1	59
McMahan, Ja'von	3	58	0	48
Tabuteau, K.	3	10	0	12
Chari, Zachary	2	28	1	21
Sergeant, Nolan	2	17	1	12
Gentle, Carson	2	9	1	7
Larrabee, Ryan	1	9	0	9
Hebert, Mathieu	1	5	0	5
Totals	22	309	4	59

Punting	No.	Yds	Avg	Long	In20	TB
Leclair, E.	3	114	38.0	49	2	0
Totals	3	114	38.0	49	2	0

		Punt .					Intercept		
Returns	No	Yds	Lg	No	Yds	Lg	No	Yds	Lg
Leclair, E.	0	0	0	3	55	34	0	0	0
Tabuteau, K.	0	0	0	1	15	15	0	0	0
Barnes, M.	0	0	0	0	0	0	1	32	32
Totals	0	0	0	4	70	34	1	32	32

Field goals	Qtr	Time	Dist	Res	sult	
Kickoffs	No.	Yards	Ava	ТВ	ОВ	
Arnold, Elliott	6	322	53.7	3	0	

All-purpose	Run	Rcv	KR	PR	ΙR	Total
Leclair, E.	-9	173	55	0	0	219
McMahan, Ja'von	122	58	0	0	Ο	180
Tabuteau, K.	32	10	15	0	Ο	57
Barnes, M.	0	0	0	0	32	32



Defensive Statistics (Final) TSSAA Blue Cross Bowl Baylor vs McCallie (Nov 30, 2023 at Chattanooga, TN)



# Baylor	Solo		Total S	Sacks-Yds	TFL-Yds	FF	FR-Yds	Int-Yds	BrUp	Blks	QBH
20 Joyner, Grady	6	2	7.0	-	-	-	-	-	-	-	-
8 Hampton, Joshua	5	1	5.5	-	1.0-2	-	-	-	-	-	-
16 McKnight, N.	4	2	5.0	-	2.0-10	1	1-97	-	-	-	-
48 Amofah, John	3	4	5.0	-	-	-	-	-	-	-	-
6 Fields, Antonio	4	1	4.5	-	-	-	-	1-15	-	-	-
10 White, Domani	2	5	4.5	-	-	-	-	-	-	-	-
4 Lowenburg, Joel	2	5	4.5	-	-	-	-	-	-	-	-
27 Renegar, Chris	2	4	4.0	-	1.0-4	-	-	-	-	-	-
0 White, Quincy	2	3	3.5	-	-	-	-	-	-	-	-
25 Rice, Tyler	1	1	1.5	-	-	-	-	-	-	-	-
17 Sparks, Cameron	1	0	1.0	-	-	-	-	-	-	-	-
35 Wyller, Cj	0	1	0.5	-	-	-	-	-	-	-	-
33 Rendessy, B.	0	1	0.5	-	-	-	-	-	-	-	-
58 Bryson, Jimmy	0	1	0.5	-	-	-	-	-	-	-	-
56 Nkunzimana, R.	0	1	0.5	-	-	-	-	-	-	-	-
43 Garrett, Davis	0	1	0.5	-	-	-	-	-	-	-	-
2 Restelli, Zane	0	1	0.5	-	-	-	-	-	-	-	-
Totals	32	34	49.0	0.0-0	4.0-16	1	1-97	1-15	0	0	0
# McCallie	Solo			Sacks-Yds	TFL-Yds	FF	FR-Yds	Int-Yds	BrUp	Blks	QBH
5 Bouthot, P.	5	0	5.0	Sacks-Yds -	TFL-Yds 1.0-1	FF -	FR-Yds -	Int-Yds -	BrUp -	Blks -	QBH -
5 Bouthot, P. 20 Tipton, De'shun	5 4	0 1	5.0 4.5	-	1.0-1 -	FF - -	FR-Yds - -	Int-Yds - -		Blks - -	<u>QBH</u> - -
5 Bouthot, P. 20 Tipton, De'shun 15 Chari, Zachary	5 4 3	0 1 1	5.0 4.5 3.5	Sacks-Yds - - -	1.0-1 - 1.5-2	FF - - -	FR-Yds - - -	Int-Yds - - -	BrUp - - 1	Blks - - -	- - -
5 Bouthot, P. 20 Tipton, De'shun 15 Chari, Zachary 6 Lokombe, C.	5 4 3 2	0 1 1 2	5.0 4.5 3.5 3.0	-	1.0-1 - 1.5-2 0.5-1	FF - - -	FR-Yds - - - -	Int-Yds - - - -		Blks - - - -	OBH - - - 1
5 Bouthot, P.20 Tipton, De'shun15 Chari, Zachary6 Lokombe, C.55 Camerlain, O.	5 4 3 2 2	0 1 1 2 1	5.0 4.5 3.5 3.0 2.5	-	1.0-1 - 1.5-2	FF - - - -	FR-Yds - - - - -	- - - -		Blks - - - - -	- - -
 5 Bouthot, P. 20 Tipton, De'shun 15 Chari, Zachary 6 Lokombe, C. 55 Camerlain, O. 11 Barnes, M. 	5 4 3 2 2 2	0 1 1 2 1 0	5.0 4.5 3.5 3.0 2.5 2.0	-	1.0-1 - 1.5-2 0.5-1	FF	FR-Yds - - - - - -	Int-Yds 1-32		Blks	- - -
 5 Bouthot, P. 20 Tipton, De'shun 15 Chari, Zachary 6 Lokombe, C. 55 Camerlain, O. 11 Barnes, M. 9 Couvertiere, S. 	5 4 3 2 2 2 2	0 1 1 2 1 0	5.0 4.5 3.5 3.0 2.5 2.0 2.0	- - - -	1.0-1 - 1.5-2 0.5-1 1.0-10 -	FF - - - - -	FR-Yds	- - - -		BIks	- - -
 5 Bouthot, P. 20 Tipton, De'shun 15 Chari, Zachary 6 Lokombe, C. 55 Camerlain, O. 11 Barnes, M. 9 Couvertiere, S. 54 Serrano, Eythan 	5 4 3 2 2 2 2 2	0 1 1 2 1 0 0	5.0 4.5 3.5 3.0 2.5 2.0 2.0	- - - -	1.0-1 - 1.5-2 0.5-1 1.0-10	FF	FR-Yds	- - - -		Blks	- - -
 5 Bouthot, P. 20 Tipton, De'shun 15 Chari, Zachary 6 Lokombe, C. 55 Camerlain, O. 11 Barnes, M. 9 Couvertiere, S. 54 Serrano, Eythan 8 Dogui, P. 	5 4 3 2 2 2 2 2 1 1	0 1 1 2 1 0 0 1	5.0 4.5 3.5 3.0 2.5 2.0 2.0 1.5	- - - -	1.0-1 - 1.5-2 0.5-1 1.0-10 -	FF	FR-Yds	- - - -	1 1	Blks	- - -
 5 Bouthot, P. 20 Tipton, De'shun 15 Chari, Zachary 6 Lokombe, C. 55 Camerlain, O. 11 Barnes, M. 9 Couvertiere, S. 54 Serrano, Eythan 8 Dogui, P. 3 Lawrence, C. 	5 4 3 2 2 2 2 1 1 1	0 1 1 2 1 0 0 1 1	5.0 4.5 3.5 3.0 2.5 2.0 2.0 1.5 1.5	- - - - - - 1.5-14	1.0-1 - 1.5-2 0.5-1 1.0-10 - - 1.5-14	- - - - -	FR-Yds	- - - - 1-32 -		Blks	- - -
5 Bouthot, P. 20 Tipton, De'shun 15 Chari, Zachary 6 Lokombe, C. 55 Camerlain, O. 11 Barnes, M. 9 Couvertiere, S. 54 Serrano, Eythan 8 Dogui, P. 3 Lawrence, C. 10 Robert, P.	5 4 3 2 2 2 2 1 1 1 0	0 1 1 2 1 0 0 1 1 1 3	5.0 4.5 3.5 3.0 2.5 2.0 2.0 1.5 1.5	- - - -	1.0-1 - 1.5-2 0.5-1 1.0-10 -	- - - - -	FR-Yds	- - - - 1-32 -	1 1	Blks	- - -
5 Bouthot, P. 20 Tipton, De'shun 15 Chari, Zachary 6 Lokombe, C. 55 Camerlain, O. 11 Barnes, M. 9 Couvertiere, S. 54 Serrano, Eythan 8 Dogui, P. 3 Lawrence, C. 10 Robert, P. 19 Yancey, David	5 4 3 2 2 2 2 1 1 1	0 1 1 2 1 0 0 1 1 1 3	5.0 4.5 3.5 3.0 2.5 2.0 2.0 1.5 1.5 1.5	- - - - - - 1.5-14	1.0-1 - 1.5-2 0.5-1 1.0-10 - - 1.5-14	- - - - -	FR-Yds	- - - - 1-32 -	1 1	Blks	- - -
5 Bouthot, P. 20 Tipton, De'shun 15 Chari, Zachary 6 Lokombe, C. 55 Camerlain, O. 11 Barnes, M. 9 Couvertiere, S. 54 Serrano, Eythan 8 Dogui, P. 3 Lawrence, C. 10 Robert, P.	5 4 3 2 2 2 2 1 1 1 0	0 1 1 2 1 0 0 0 1 1 1 3 0	5.0 4.5 3.5 3.0 2.5 2.0 2.0 1.5 1.5 1.5 1.0	- - - - - - 1.5-14	1.0-1 - 1.5-2 0.5-1 1.0-10 - - 1.5-14 - 0.5-2 -	- - - - -	FR-Yds	- - - - 1-32 -	1 1	Blks	- - -
5 Bouthot, P. 20 Tipton, De'shun 15 Chari, Zachary 6 Lokombe, C. 55 Camerlain, O. 11 Barnes, M. 9 Couvertiere, S. 54 Serrano, Eythan 8 Dogui, P. 3 Lawrence, C. 10 Robert, P. 19 Yancey, David 21 Haisten, W. 17 Gentle, Carson	5 4 3 2 2 2 2 1 1 1 0	0 1 1 2 1 0 0 1 1 1 3	5.0 4.5 3.5 3.0 2.5 2.0 2.0 1.5 1.5 1.5 1.0 1.0	- - - - - 1.5-14 - 0.5-2	1.0-1 - 1.5-2 0.5-1 1.0-10 - - 1.5-14	- - - - -	FR-Yds	- - - - 1-32 -	1 1	Blks	- - -
5 Bouthot, P. 20 Tipton, De'shun 15 Chari, Zachary 6 Lokombe, C. 55 Camerlain, O. 11 Barnes, M. 9 Couvertiere, S. 54 Serrano, Eythan 8 Dogui, P. 3 Lawrence, C. 10 Robert, P. 19 Yancey, David 21 Haisten, W. 17 Gentle, Carson 35 Gentle, Cooper	5 4 3 2 2 2 2 1 1 1 0 1 0 0	0 1 1 2 1 0 0 1 1 1 3 0 0 2 1	5.0 4.5 3.5 3.0 2.5 2.0 2.0 1.5 1.5 1.5 1.0 1.0	- - - - - 1.5-14 - 0.5-2	1.0-1 - 1.5-2 0.5-1 1.0-10 - - 1.5-14 - 0.5-2 -	- - - - -	FR-Yds	- - - - 1-32 -	1 1	Blks	- - 1 - - - - - -
5 Bouthot, P. 20 Tipton, De'shun 15 Chari, Zachary 6 Lokombe, C. 55 Camerlain, O. 11 Barnes, M. 9 Couvertiere, S. 54 Serrano, Eythan 8 Dogui, P. 3 Lawrence, C. 10 Robert, P. 19 Yancey, David 21 Haisten, W. 17 Gentle, Carson 35 Gentle, Cooper 2 St. Hilaire, J.	5 4 3 2 2 2 2 1 1 1 0 1	0 1 1 2 1 0 0 1 1 1 1 3 0 0 2	5.0 4.5 3.5 3.0 2.5 2.0 2.0 1.5 1.5 1.5 1.0 1.0 0.5 0.5	- - - - - 1.5-14 - 0.5-2	1.0-1 - 1.5-2 0.5-1 1.0-10 - - 1.5-14 - 0.5-2 -	- - - - -	FR-Yds	- - - - 1-32 -	1 1		- - 1 - - - - - -
5 Bouthot, P. 20 Tipton, De'shun 15 Chari, Zachary 6 Lokombe, C. 55 Camerlain, O. 11 Barnes, M. 9 Couvertiere, S. 54 Serrano, Eythan 8 Dogui, P. 3 Lawrence, C. 10 Robert, P. 19 Yancey, David 21 Haisten, W. 17 Gentle, Carson 35 Gentle, Cooper	5 4 3 2 2 2 2 1 1 1 0 1 0 0	0 1 1 2 1 0 0 1 1 1 3 0 0 2 1	5.0 4.5 3.5 3.0 2.5 2.0 2.0 1.5 1.5 1.5 1.0 1.0	- - - - - 1.5-14 - 0.5-2	1.0-1 - 1.5-2 0.5-1 1.0-10 - - 1.5-14 - 0.5-2 -	- - - - -	FR-Yds	- - - - 1-32 -	1 1		- - 1 - - - - - -



Drive Chart (By Team) (Final) TSSAA Blue Cross Bowl



Baylor vs McCallie (Nov 30, 2023 at Chattanooga, TN)

			Drive St	arted		Drive	Consum	ied	
Team	Qtr	Spot	Time	Obtained	Spot	Time	How lost	PI - Yds	TOP
BAYLOR	1st	B20	12:00	Kickoff	MOO	10:18	*TOUCHDOWN	6 - 80	1:42
BAYLOR		B20	09:07	Kickoff	MOO	07:18	*TOUCHDOWN	4 - 80	1:49
BAYLOR		B20	00:45	Kickoff	B17	11:37	Downs	4 - (3)	1:08
BAYLOR	2nd	B03	06:45	Fumble	B03	06:45	*TOUCHDOWN	0 - 0	0:00
BAYLOR		B23	03:15	Kickoff	B37	01:25	Interception	3 - 14	1:50
BAYLOR		B38	00:08	Kickoff	M43	00:00	End of half	2 - 19	0:08
BAYLOR	3rd	B16	09:57	Punt	B26	07:48	Punt	5 - 10	2:09
BAYLOR		M44	06:39	Kickoff	MO4	03:37	Downs	7 - 40	3:02.
BAYLOR		B06	00:35	Punt	M11	08:47	Downs	13 - 83	3:48.
BAYLOR	4th	B37	06:53	Punt	MOO	06:39	*TOUCHDOWN	1 - 63	0:14
BAYLOR		B08	02:27	Interception	M41	01:08	Downs	8 - 51	1:19

	1st	2nd	3rd	4th	1st	2nd	
Baylor	Qtr	Qtr	Qtr	Qtr	Half	Half	Total
Time of possession	04:16	02:34	05:51	04:46	06:50	10:37	17:27
3rd down conversions	1-1	0-1	1-3	1-3	1-2	2-6	3-8
Average field position	B20	B30	B26	B22	B24	B24	B24
4th down conversions	0-0	0-1	0-1	0-2	0-1	0-3	0-4

	Drive Started					Drive	Consum	ied	
Team	Qtr	Spot	Time	Obtained	Spot	Time	How lost	PI - Yds	TOP
MCCALLI	1st	M50	10:10	Kickoff	B00	09:07	*TOUCHDOWN	4 - 50	1:03 .
MCCALLI		M16	07:12	Kickoff	B00	00:45	*TOUCHDOWN	12 - 84	6:27
MCCALLI	2nd	B17	11:37	Downs	B03	06:45	Fumble	7 - 14	4:52 .
MCCALLI		M20	06:45	Kickoff	B00	03:21	*TOUCHDOWN	9 - 80	3:24
MCCALLI		B35	01:25	Interception	B00	00:15	*TOUCHDOWN	5 - 35	1:10.
MCCALLI	3rd	M11	11:50	Kickoff	M35	09:57	Punt	4 - 24	1:53
MCCALLI		M36	07:48	Punt	B00	06:44	*TOUCHDOWN	3 - 64	1:04 .
MCCALLI		M05	03:37	Downs	M46	00:35	Punt	6 - 41	3:02
MCCALLI	4th	M11	08:47	Downs	M46	06:53	Punt	4 - 35	1:54
MCCALLI		M24	06:34	Kickoff	B37	02:27	Interception	7 - 39	4:07
MCCALLI		M41	01:08	Downs	M24	00:00	End of half	2 - (17)	1:08

	1st	2nd	3rd	4th	1st	2nd	
McCallie	Qtr	Qtr	Qtr	Qtr	Half	Half	Total
Time of possession	07:44	09:26	06:09	07:14	17:10	13:23	30:33
3rd down conversions	3-3	2-3	0-2	1-3	5-6	1-5	6-11
Average field position	M33	B44	M17	M25	M46	M21	M32
4th down conversions	0-0	0-1	0-0	0-1	0-1	0-1	0-2



Drive Chart (By Quarter) (Final) TSSAA Blue Cross Bowl Baylor vs McCallie (Nov 30, 2023 at Chattanooga, TN)



		Drive S	started		Drive	e Ended	Consum	ned
Team Qtr	Spot	Time	Obtained	Spot	Time	How lost	PI - Yds	TOP
BAYLOR 1st	B20	12:00	Kickoff	MOO	10:18	*TOUCHDOWN	6 - 80	1:42
MCCALLI	M50	10:10	Kickoff	B00	09:07	*TOUCHDOWN	4 - 50	1:03.
BAYLOR	B20	09:07	Kickoff	MOO	07:18	*TOUCHDOWN	4 - 80	1:49
MCCALLI	M16	07:12	Kickoff	B00	00:45	*TOUCHDOWN	12 - 84	6:27
BAYLOR	B20	00:45	Kickoff	B17	11:37	Downs	4 - (3)	1:08
MCCALLI 2nd	B17	11:37	Downs	B03	06:45	Fumble	7 - 14	4:52 .
BAYLOR	B03	06: 45	Fumble	B03	06:45	*TOUCHDOWN	0 - 0	0:00
MCCALLI	M20	06: 45	Kickoff	B00	03:21	*TOUCHDOWN	9 - 80	3:24
BAYLOR	B23	03:15	Kickoff	B37	01:25	Interception	3 - 14	1:50
MCCALLI	B35	01:25	Interception	B00	00:15	*TOUCHDOWN	5 - 35	1:10.
BAYLOR	B38	00:08	Kickoff	M43	00:00	End of half	2 - 19	0:08
MCCALLI 3rd	M11	11:50	Kickoff	M35	09:57	Punt	4 - 24	1:53
BAYLOR	B16	09:57	Punt	B26	07:48	Punt	5 - 10	2:09
MCCALLI	M36	07:48	Punt	B00	06:44	*TOUCHDOWN	3 - 64	1:04 .
BAYLOR	M44	06:39	Kickoff	MO4	03:37	Downs	7 - 40	3:02 .
MCCALLI	M05	03:37	Downs	M46	00:35	Punt	6 - 41	3:02
BAYLOR	B06	00:35	Punt	M11	08:47	Downs	13 - 83	3:48 .
MCCALLI 4th	M11	08:47	Downs	M46	06:53	Punt	4 - 35	1:54
BAYLOR	B37	06:53	Punt	MOO	06:39	*TOUCHDOWN	1 - 63	0:14
MCCALLI	M24	06:34	Kickoff	B37	02:27	Interception	7 - 39	4:07
BAYLOR	B08	02:27	Interception	M41	01:08	Downs	8 - 51	1:19
MCCALLI	M41	01:08	Downs	M24	00:00	End of half	2 - (17)	1:08



Play-by-Play Summary (1st quarter) Baylor vs McCallie (Nov 30, 2023 at Chattanooga, TN)



Captains: Baylor, Leblanc, Muschamp, McKnight, Jefferson Captains: McCallie, Gentle Baylor wins toss and will receive; McCallie defends east goal. 1-10 Baylor 40 MCCALLIE ball on MCCALLIE40. Arnold, Elliott kickoff 60 yards to the BAYLORO, touchback. 1-10 Baylor 20 PENALTY BAYLOR delay of game (Muschamp, Whit) 5 yards to the BAYLOR15. 1-15 Baylor 15 Millks-Knight rush for loss of 1 yard to the BAYLOR14 (Chari, Zachary). 2-16 Baylor 14 Muschamp, Whit pass incomplete to Hampton, Joshua. 3-16 Baylor 14 Timeout Baylor, clock 11:26. 3-16 Baylor 14 Muschamp, Whit pass complete to Leblanc, Max for 16 yards to the BAYLOR30, 1ST DOWN Р1 BAYLOR, out-of-bounds (Bouthot, P.). 1-10 Baylor 30 Millks-Knight rush for 6 yards to the BAYLOR36 (Lokombe, C.). Baylor 36 Millks-Knight rush for 23 yards to the MCCALLIE41, 1ST DOWN BAYLOR (Tipton, R2 De'shun; Lokombe, C.). 1-10 Mccallie 41 Muschamp, Whit pass complete to Jefferson, A. for 41 yards to the MCCALLIEO, 1ST DOWN Р3 BAYLOR, TOUCHDOWN, clock 10:18. Penalty after TD, will be enforced on kickoff Mccallie 03 Keown, Cooper kick attempt good Baylor 7, McCallie 0 Baylor 40 PENALTY BAYLOR unsportsmanlike conduct 15 yards to the BAYLOR25. 6 plays, 80 yards, 1:50 Keown, Cooper kickoff 59 yards to the MCCALLIE16, Leclair, E. return 34 yards to the 50 yardline (Fields, Antonio). MCCALLIE drive start at 10:10. 1-10 Mccallie 50 McMahan, Ja'von rush for 11 yards to the BAYLOR39, 1ST DOWN MCCALLIE (Lowenburg, Joel). R1 1-10 Baylor 39 McMahan, Ja'von rush for 8 yards to the BAYLOR31, out-of-bounds (Joyner, Grady). P2 2-2 Baylor 31 St. Hilaire, J. pass complete to Leclair, E. for 29 yards to the BAYLOR2, 1ST DOWN MCCALLIE, out-of-bounds (Hampton, Joshua). Baylor 02 McMahan, Ja'von rush for 2 yards to the BAYLORO, TOUCHDOWN, clock 09:07. 1-G Baylor 03 Arnold, Elliott kick attempt good. 1-G McCallie 7, Baylor 7 4 plays, 50 yards, 1:03 Arnold, Elliott kickoff 60 yards to the BAYLORO, touchback. BAYLOR drive start at 09:07. 1-10 Baylor 20 Muschamp, Whit pass complete to Sparks, Cameron for 9 yards to the BAYLOR29. Millks-Knight rush for 2 yards to the BAYLOR31, 1ST DOWN BAYLOR (Camerlain, O.). 2-1 Baylor 29 R4 1-10 Baylor 31 Muschamp, Whit pass complete to Leblanc, Max for 5 yards to the BAYLOR36 (Bouthot, P.). 2-5 Baylor 36 Millks-Knight rush for 64 yards to the MCCALLIEO, 1ST DOWN BAYLOR, TOUCHDOWN, clock 07:18. R₅ Mccallie 03 Keown, Cooper kick attempt good. 1-G Baylor 14, McCallie 7 4 plays, 80 yards, 1:55 Keown, Cooper kickoff 54 yards to the MCCALLIE6, Leclair, E. return 10 yards to the MCCALLIE16 (White, Domani; Restelli, Zane). MCCALLIE drive start at 07:12 St. Hilaire, J. pass complete to Tabuteau, K. for 12 yards to the MCCALLIE28, 1ST DOWN 1-10 Mccallie 16 Р3 MCCALLIE (Renegar, Chris; Joyner, Grady). 1-10 Mccallie 28 McMahan, Ja'von rush for no gain to the MCCALLIE28 (Amofah, John; Lowenburg, Joel). 2-10 Mccallie 28 St. Hilaire, J. pass complete to Gentle, Carson for 2 yards to the MCCALLIE30 (Lowenburg, Joel; Renegar, Chris). St. Hilaire, J. pass complete to Sergeant, Nolan for 12 yards to the MCCALLIE42, 1ST DOWN P4 3-8 Mccallie 30 MCCALLIE (Lowenburg, Joel; Hampton, Joshua) 1-10 Mccallie 42 McMahan, Ja'von rush for 2 yards to the MCCALLIE44 (McKnight, N.). Mccallie 44 St. Hilaire, J. pass complete to Chari, Zachary for 7 yards to the BAYLOR49, out-of-bounds (Rice, Tyler). Baylor 49 McMahan, Ja'von rush for 2 yards to the BAYLOR47, 1ST DOWN MCCALLIE (Renegar, R5 Chris; Amofah, John) 1-10 Baylor 47 St. Hilaire, J. rush for 9 yards to the BAYLOR38, out-of-bounds. Baylor 38 McMahan, Ja'von rush for 11 yards to the BAYLOR27, 1ST DOWN MCCALLIE (Lowenburg, R₆ Joel; Fields, Antonio). 1-10 Baylor 27 Syam, Keylan rush for 2 yards to the BAYLOR25 (Renegar, Chris). Baylor 25 St. Hilaire, J. pass complete to Tabuteau, K. for loss of 2 yards to the BAYLOR27 (Hampton, Joshua). 3-10 Baylor 27 St. Hilaire, J. pass complete to Leclair, E. for 27 yards to the BAYLORO, 1ST DOWN P7 MCCALLIE, TOUCHDOWN, clock 00:45. Arnold, Elliott kick attempt good. 1-G Baylor 03

McCallie 14, Baylor 14

12 plays, 84 yards, 6:27 Arnold, Elliott kickoff 60 yards to the BAYLORO, touchback.



Play-by-Play Summary (1st quarter) Baylor vs McCallie (Nov 30, 2023 at Chattanooga, TN)



1-10 Baylor 20 Muschamp, Whit sacked for loss of 3 yards to the BAYLOR17 (Robert, P.; Serrano, Eythan).

2-13 Baylor 17 PENALTY BAYLOR false start 5 yards to the BAYLOR12.

END OF 1st QUARTER: McCallie 14, Baylor 1	END OF	1st QUARTER:	McCallie 14.	Baylor 14
---	--------	--------------	--------------	-----------

		Time		1st D	owns	6	Conve	rsions			
Quarter Summary	Score	Poss	R	Р	Χ	Т	3rd	4th	Rushing	Passing	Penalties
Baylor	14	04:30	3	2	0	5	1-1	0-0	6-91	4-5-0-71	3-25
McCallie	14	07:30	3	4	0	7	3-3	0-0	9-47	7-7-0-87	0-0



Quickie Statistics (1st quarter) Baylor vs McCallie (Nov 30, 2023 at Chattanooga, TN)



	BAYLOR	MCCALLIE
Score	14	14
FIRST DOWNS	5	7
RUSHES-YARDS (NET)	6-91	9-47
PASSING YDS (NET)	71	87
Passes Att-Comp-Int	5-4-0	7-7-0
TOTAL OFFENSE PLAYS-YARDS	11-162	16-134
Fumble Returns-Yards	0-0	0-0
Punt Returns-Yards	0-0	0-0
Kickoff Returns-Yards	0-0	2-44
Interception Returns-Yards	0-0	0-0
Punts (Number-Avg)	0-0.0	0-0.0
Fumbles-Lost	0-0	0-0
Penalties-Yards	3-25	0-0
Possession Time	04:30	07:30
Third-Down Conversions	1 of 1	3 of 3
Fourth-Down Conversions	0 of 0	0 of 0

Baylor		McCallie		
Rushing	No. Gain Loss Net TD Lg Avg	Rushing	No. Gain Loss	Net TD Lg Avg
Millks-Knight	5 95 1 94 1 64 18.8	McMahan, Ja'von	7 36 0	36 1 11 5.1
Muschamp, Whit	1 0 3 -3 0 0 -3.0	St. Hilaire, J.	1 9 0	9 0 9 9.0
		Syam, Keylan	1 2 0	2 0 2 2.0
Passing	C-A-I Yds TD Long Sack	Passing	C-A-I Yd	ls TD Long Sack
Muschamp, Whit	4-5-0 71 1 41 1	St. Hilaire, J.		7 1 29 0
Receiving	No. Yards TD Long	Receiving	No. Yards	TD Long
Leblanc, Max	2 21 0 16	Leclair, E.	2 56	1 29
Jefferson, A.	1 41 1 41	Tabuteau, K.	2 10	0 12
Sparks, Cameron	1 9 0 9	Sergeant, Nolan	1 12	0 12
		Chari, Zachary	1 7	0 7
<u>Punting</u>	No. Yds Avg Long In20 TB	<u>Punting</u>	No. Yds Av	g Long In20 TB
Punt Returns	No. Yards TD Long	Punt Returns	No. Yards	ΓD Long
Kick Returns	No. Yards TD Long	Kick Returns	No. Yards 7	ΓD Long
		Leclair, E.	2 44	0 34
Tackles	UA-A Total Sacks TFL	Tackles	UA-A Total	Sacks TFL
Lowenburg, Joel	1-4 3.0 0.0 0.0	Bouthot, P.	2-0 2.0	0.0 0.0
Hampton, Joshua	2-1 2.5 0.0 1.0	Lokombe, C.	1-1 1.5	0.0 0.0
Renegar, Chris	1-3 2.5 0.0 0.0	Camerlain, O.	1-0 1.0	0.0 0.0
Joyner, Grady	1-1 1.5 0.0 0.0	Chari, Zachary	1-0 1.0	0.0 1.0
Qtr Time	Scoring Play			V-H
1st 10:18	BAYLOR - Jefferson, A. 41 yd pass from Muschamp, W	Vhit (Keown, Cooper kick), 6-	80 1:50	7 - 0
09:07	MCCALLIE - McMahan, Ja'von 2 yd run	(Arnold, Elliott kick),	4-50 1:03	7 - 7
07:18		um Caamam kiak) 1 C	00 1 FF	117
00:45	BAYLOR - Millks-Knight 64 yd run (Keov MCCALLIE - Leclair, E. 27 yd pass from St. Hilaire, J. (14 - 7 14 - 14



Play-by-Play Summary (2nd quarter) Baylor vs McCallie (Nov 30, 2023 at Chattanooga, TN)



2-18 Baylor 12 Muscha 3-18 Baylor 12 Muscha De'shu 4-3 Baylor 27 TEAM r Cooper MCCALLIE drive start at 1 1-10 Baylor 17 Mo 2-6 Baylor 13 Mo 3-2 Baylor 09 Sy 1-G Baylor 06 Mo 2-G Baylor 06 St. 3-G Baylor 04 Mo 4-G Baylor 02 Tir 4-G Baylor 02 St. fur	rush for loss of 16 yards to the BAYLOR11, fumble by TEAM recovered by BAYLOR Keown, at BAYLOR11, Keown, Cooper for 6 yards to the BAYLOR17 (Camerlain, O.). 4 plays, minus 3 yards, 1:08	R8
	7 plays, 14 yards, 4:52	
1-G Mccallie 03 Keown	, Cooper kick attempt good. Baylor 21, McCallie 14	
	, Cooper kickoff 60 yards to the MCCALLIEO, touchback.	
MCCALLIE drive start at 00 1-10 Mccallie 20 Mc		
2-5 Mccallie 25 Mc	Mahan, Ja'von rush for 5 yards to the MCCALLIE25, out-of-bounds (White, Quincy). Mahan, Ja'von rush for 10 yards to the MCCALLIE35, 1ST DOWN MCCALLIE (Lowenburg, el; White, Quincy).	R9
1-10 Mccallie 35 St. MC	. Hilaire, J. pass complete to Leclair, E. for 17 yards to the BAYLOR48, 1ST DOWN CCALLIE, out-of-bounds.	P10
	. Hilaire, J. pass incomplete to Tabuteau, K., dropped pass. . Hilaire, J. pass complete to Larrabee, Ryan for 9 yards to the BAYLOR39 (McKnight,	
3-1 Baylor 39 Mo	onani; Wyller, Cj).	R11
1-10 Baylor 35 St. An	. Hilaire, J. pass complete to Tabuteau, K. for no gain to the BAYLOR35 (Fields, atonio).	
	. Hilaire, J. pass complete to McMahan, Ja'von for 14 yards to the BAYLOR21, 1ST DOWN CCALLIE, out-of-bounds (Hampton, Joshua).	P12
1-10 Baylor 21 St.	. Hilaire, J. pass complete to Chari, Zachary for 21 yards to the BAYLORO, 1ST DOWN CCALLIE, TOUCHDOWN, clock 03:21.	P13
1-G Baylor 03 Arı	nold, Elliott kick attempt failed.	
	Baylor 21, McCallie 20 9 plays, 80 yards, 3:30	
BA	nold, Elliott kickoff 57 yards to the BAYLOR3, Jefferson, A. return 20 yards to the IYLOR23 (Yancey, David).	
BAYLOR drive start at 03:1	15. Knight rush for no gain to the BAYLOR23 (Robert, P.;Gentle, Cooper).	
2-10 Baylor 23 Muscha	amp, Whit pass complete to Leblanc, Max for 29 yards to the MCCALLIE48 (Lawrence,	
2-15 Baylor 18 Muscha	NALTY BAYLOR illegal formation 5 yards to the BAYLOR18, NO PLAY. amp, Whit pass complete to Jefferson, A. for 19 yards to the BAYLOR37, 1ST DOWN R (Tipton, De'shun).	Р6
1-10 Baylor 37 Muscha	amp, Whit pass intercepted by Barnes, M. at the MCCALLIE33, Barnes, M. return 32 to the BAYLOR35 (Sparks, Cameron).	
MCCALLIE drive start at 0°	<i>3 plays, 14 yards, 1:50</i> 1·25	
	Hilaire, J. rush for no gain to the BAYLOR35 (Amofah, John).	
2-10 Baylor 35 Mc (H.	Mahan, Ja'von rush for 15 yards to the BAYLOR20, 1ST DOWN MCCALLIE, out-of-bounds lampton, Joshua).	R14
MC	. Hilaire, J. pass complete to Leclair, E. for 12 yards to the BAYLOR8, 1ST DOWN CCALLIE.	P15
	Mahan, Ja'von rush for 1 yard to the BAYLOR7 (White, Domani; Rendessy, B.). meout McCallie, clock 00:23.	
2-G Baylor 07 St.	Hedut McCallie, Clock 00:23. Hilaire, J. pass complete to Gentle, Carson for 7 yards to the BAYLORO, TOUCHDOWN, bock 00:15.	
	nold, Elliott kick attempt good.	
	McCallie 27. Baylor 21	

McCallie 27, Baylor 21

5 plays, 35 yards, 1:17

Arnold, Elliott kickoff 47 yards to the BAYLOR13, Rice, Tyler return 7 yards to the BAYLOR20, Jefferson, A. for 18 yards to the BAYLOR38, out-of-bounds.

BAYLOR drive start at 00:08, BAYLOR ball on BAYLOR38.



Play-by-Play Summary (2nd quarter) Baylor vs McCallie (Nov 30, 2023 at Chattanooga, TN)



1-10 Baylor 38 Timeout Baylor, clock 00:08.

1-10 Baylor 38 Muschamp, Whit pass incomplete to Leblanc, Max (Chari, Zachary).

2-10 Baylor 38 Timeout Baylor, clock 00:03.

2-10 Baylor 38 Muschamp, Whit rush for 19 yards to the MCCALLIE43, 1ST DOWN BAYLOR (Dogui, P.).

End of half, clock 00:00.

2 plays, 19 yards, 0:08

		Time		1st D	owns	5	Conver	sions			
Quarter Summary	Score	Poss	R	Ρ	Χ	Т	3rd	4th	Rushing	Passing	Penalties
Baylor	7	02:21	1	1	0	2	0-1	0-1	3-9	2-5-1-34	1-5
McCallie	13	09:39	4	4	0	8	2-3	0-1	13-49	7-8-0-80	0-0

R7



Quickie Statistics (Halftime) Baylor vs McCallie (Nov 30, 2023 at Chattanooga, TN)



	BAYLOR	MCCALLIE
Score	21	27
FIRST DOWNS	7	15
RUSHES-YARDS (NET)	9-100	22-96
PASSING YDS (NET)	105	167
Passes Att-Comp-Int	10-6-1	15-14-0
TOTAL OFFENSE PLAYS-YARDS	19-205	37-263
Fumble Returns-Yards	1-97	0-0
Punt Returns-Yards	0-0	0-0
Kickoff Returns-Yards	2-45	2-44
Interception Returns-Yards	0-0	1-32
Punts (Number-Avg)	0-0.0	0-0.0
Fumbles-Lost	1-0	1-1
Penalties-Yards	4-30	0-0
Possession Time	06:51	17:09
Third-Down Conversions	1 of 2	5 of 6
Fourth-Down Conversions	0 of 1	0 of 1

Baylor		McCallie		
Rushing Millks-Knight Muschamp, Whit TEAM	No. Gain Loss Net TD Lg Avg 6 95 1 94 1 64 15.7 2 19 3 16 0 19 8.0 1 0 16 -16 0 0-16.0	Rushing McMahan, Ja'von St. Hilaire, J. Syam, Keylan	No. Gain Loss Ne 16 81 0 8 4 11 1 10 2 5 0	1 1 15 5.1
Keown, Cooper	0 6 0 6 0 0 0.0			
Passing Muschamp, Whit	C-A-I Yds TD Long Sack 6-10-1 105 1 41 1	Passing St. Hilaire, J.	C-A-I Yds T 14-15-0 167	TD Long Sack 3 29 0
Receiving Jefferson, A. Leblanc, Max Sparks, Cameron	No. Yards TD Long 3 75 1 41 2 21 0 16 1 9 0 9	Receiving Leclair, E. Tabuteau, K. Chari, Zachary Gentle, Carson	No. Yards TD 4 85 1 3 10 0 2 28 1 2 9 1	Long 29 12 21 7
Punting	No. Yds Avg Long In20 TB	Punting	No. Yds Avg L	ong In20 TB
Punt Returns	No. Yards TD Long	Punt Returns	No. Yards TD	Long
Kick Returns	No. Yards TD Long	Kick Returns	No. Yards TD	Long
Rice, Tyler Jefferson, A.	1 7 0 7 1 38 0 20	Leclair, E.	2 44 0	34
Tackles	UA-A Total Sacks TFL	Tackles	UA-A Total Sac	
Hampton, Joshua	4-1 4.5 0.0 1.0 3-1 3.5 0.0 1.0	Tipton, De'shun Camerlain, O.		0.0
McKnight, N. Amofah, John	2-3 3.5 0.0 0.0	Bouthot, P.		0.0 0.0
Lowenburg, Joel	1-5 3.5 0.0 0.0	Lokombe, C.		0.0 0.0
Qtr Time	Scoring Play			V-H
1st 10:18	BAYLOR - Jefferson, A. 41 yd pass from Muschamp, W			7 - 0
09:07	MCCALLIE - McMahan, Ja'von 2 yd run (7 - 7
07:18	BAYLOR - Millks-Knight 64 yd run (Keow			14 - 7
00: 45 2nd 06: 45	MCCALLIE - Leclair, E. 27 yd pass from St. Hilaire, J. (A BAYLOR - McKnight, N. 97 yd fumble red			14 - 14 21 - 14
2nd 06:45 03:21	MCCALLIE - Chari, Zachary 21 yd pass from St. Hilaire,			21 - 14
00:15	MCCALLIE - Gentle, Carson 7 yd pass from St. Hilaire,			21 - 27



Play-by-Play Summary (3rd quarter) Baylor vs McCallie (Nov 30, 2023 at Chattanooga, TN)



Start of 3rd quarter, clock 12:00.

1-10 Mccallie 43 BAYLOR ball on BAYLOR40.

Keown, Cooper kickoff 54 yards to the MCCALLIE6, Tabuteau, K. return 15 yards to the MCCALLIE21 (Fields, Antonio), PENALTY MCCALLIE illegal block 10 yards to the MCCALLIE11, 1st and 10, MCCALLIE ball on MCCALLIE11.

MCCALLIE drive start at 11:50.

1-10 Mccallie 11	St. Hilaire, J. pass complete to Leclair, E. for 15 yards to the MCCALLIE26, 1ST DOWN	P16
	MCCALLIE, out-of-bounds (Jovner, Grady).	

- 1-10 Mccallie 26 McMahan, Ja'von rush for 3 yards to the MCCALLIE29 (McKnight, N.; Amofah, John).
- 2-7 Mccallie 29 St. Hilaire, J. pass complete to Leclair, E. for 3 yards to the MCCALLIE32, out-of-bounds (Joyner, Grady).
- 3-4 Mccallie 32 St. Hilaire, J. rush for 3 yards to the MCCALLIE35 (White, Domani).
- 4-1 Mccallie 35 Leclair, E. punt 49 yards to the BAYLOR16, downed.

4 plays, 24 yards, 1:53

BAYLOR drive start at 09:57.

- 1-10 Baylor 16 Millks-Knight rush for 2 yards to the BAYLOR18 (Dogui, P.; Robert, P.).
- 2-8 Baylor 18 Muschamp, Whit pass complete to Leblanc, Max for 11 yards to the BAYLOR29, 1ST DOWN P8 BAYLOR (Barnes, M.).
- 1-10 Baylor 29 Muschamp, Whit sacked for loss of 13 yards to the BAYLOR16 (Serrano, Eythan).
- 2-23 Baylor 16 Muschamp, Whit pass incomplete to Leblanc, Max, PENALTY MCCALLIE holding 10 yards to the BAYLOR26, NO PLAY.
- 2-13 Baylor 26 Muschamp, Whit pass incomplete to Millks-Knight, dropped pass.
- 3-13 Baylor 26 Muschamp, Whit pass incomplete to Leblanc, Max.
- 4-13 Baylor 26 Keown, Cooper punt 38 yards to the MCCALLIE36, out-of-bounds.

5 plays, 10 yards, 2:09

MCCALLIE drive start at 07:48.

- 1-10 Mccallie 36 St. Hilaire, J. pass complete to Leclair, E. for 59 yards to the BAYLOR5, 1ST DOWN P17 MCCALLIE, out-of-bounds (Hampton, Joshua).
- 1-G Baylor 05 McMahan, Ja'von rush for no gain to the BAYLOR5 (Rice, Tyler; White, Domani)
- 2-G Baylor 05 St. Hilaire, J. pass complete to Sergeant, Nolan for 5 yards to the BAYLORO, TOUCHDOWN, clock 06:44.
- 1-G Baylor 03 PENALTY BAYLOR personal foul off-setting, PENALTY MCCALLIE unsportsmanlike conduct off-setting.
- 1-G Baylor 03 Arnold, Elliott kick attempt good.

McCallie 34, Baylor 21

1-G Mccallie 40 PENALTY MCCALLIE unsportsmanlike conduct 15 yards to the MCCALLIE25.

3 plays, 64 yards, 1:09

Arnold, Elliott kickoff 38 yards to the BAYLOR37, Rice, Tyler return 19 yards to the MCCALLIE44, out-of-bounds (Haisten, W.).

BAYLOR drive start at 06:39.

- 1-10 Mccallie 44 Millks-Knight rush for 4 yards to the MCCALLIE40 (Chari, Zachary).
- 2-6 Mccallie 40 Millks-Knight rush for 9 yards to the MCCALLIE31, 1ST DOWN BAYLOR (Camerlain, R9 O.; Lawrence, C.).
- 1-10 Mccallie 31 Muschamp, Whit pass complete to Sparks, Cameron for 7 yards to the MCCALLIE24 (Bouthot, P.).
- 2-3 Mccallie 24 Muschamp, Whit pass incomplete to Leblanc, Max (Barnes, M.), PENALTY MCCALLIE pass X10 interference 12 yards to the MCCALLIE12, 1ST DOWN BAYLOR, NO PLAY.
- 1-10 Mccallie 12 PENALTY MCCALLIE unsportsmanlike conduct 6 yards to the MCCALLIE6.
- 1-4 Mccallie 06 1st and 6.
- 1-G Mccallie 06 Millks-Knight rush for loss of 1 yard to the MCCALLIE7 (Bouthot, P.).
- 2-G Mccallie 07 Millks-Knight rush for 3 yards to the MCCALLIE4 (Bouthot, P.).
- 3-G Mccallie 04 Muschamp, Whit pass incomplete to Millks-Knight (Barnes, M.).
- 4-G Mccallie 04 Muschamp, Whit pass incomplete to Sparks, Cameron.

7 plays, 40 yards, 3:02

MCCALLIE drive start at 03:37.

- 1-10 Mccallie 04 MCCALLIE ball on MCCALLIE5.
- 1-10 Mccallie 05 Timeout McCallie, clock 03:37.
- 1-10 Mccallie 05 St. Hilaire, J. pass complete to Leclair, E. for 11 yards to the MCCALLIE16, 1ST DOWN P18 MCCALLIE (Joyner, Grady).
- 1-10 Mccallie 16 McMahan, Ja'von rush for 4 yards to the MCCALLIE20 (Joyner, Grady; White, Domani).
- 2-6 Mccallie 20 Tabuteau, K. rush for 32 yards to the BAYLOR48, 1ST DOWN MCCALLIE (Fields, Antonio). R19
- 1-10 Baylor 48 St. Hilaire, J. pass incomplete to Sergeant, Nolan.
- 2-10 Baylor 48 St. Hilaire, J. rush for 4 yards to the BAYLOR44.
- 3-6 Baylor 44 McMahan, Ja'von rush for 6 yards to the BAYLOR38, out-of-bounds, PENALTY MCCALLIE holding 10 yards to the MCCALLIE46, NO PLAY.
- 3-16 Mccallie 46 St. Hilaire, J. pass incomplete to Leclair, E..
- 4-16 Mccallie 46 Leclair, E. punt 48 yards to the BAYLOR6, downed.

6 plays, 41 yards, 3:02



Play-by-Play Summary (3rd quarter) Baylor vs McCallie (Nov 30, 2023 at Chattanooga, TN)



P11

1-10 Baylor 06 Muschamp, Whit pass incomplete to Jefferson, A...

2-10 Baylor 06 PENALTY BAYLOR false start 3 yards to the BAYLOR3.

2-13 Baylor 03 Muschamp, Whit pass incomplete to Leblanc, Max, QB hurry by Gentle, Carson.

3-13 Baylor 03 Muschamp, Whit pass complete to Jefferson, A. for 19 yards to the BAYLOR22, 1ST DOWN

BAYLOR (Barnes, M.).

END OF 3rd QUARTER: McCallie 34, Baylor 21

		Time		1st D	owns	;	Conver	sions			
Quarter Summary	Score	Poss	R	Р	Χ	Т	3rd	4th	Rushing	Passing	Penalties
Baylor	0	05:46	1	2	1	4	0-2	0-1	6-4	3-9-0-37	1-3
McCallie	7	06:04	1	3	0	4	0-2	0-0	6-46	5-7-0-93	6-63



Quickie Statistics (3rd quarter) Baylor vs McCallie (Nov 30, 2023 at Chattanooga, TN)



	BAYLOR	MCCALLI E
Score	21	34
FIRST DOWNS	11	19
RUSHES-YARDS (NET)	15-104	28-142
PASSING YDS (NET)	142	260
Passes Att-Comp-Int	19-9-1	22-19-0
TOTAL OFFENSE PLAYS-YARDS	34-246	50-402
Fumble Returns-Yards	1-97	0-0
Punt Returns-Yards	0-0	0-0
Kickoff Returns-Yards	3-64	3-59
Interception Returns-Yards	0-0	1-32
Punts (Number-Avg)	1-38.0	2-48.5
Fumbles-Lost	1-0	1-1
Penalties-Yards	5-33	6-63
Possession Time	12:37	23:13
Third-Down Conversions	2 of 5	5 of 8
Fourth-Down Conversions	0 of 2	0 of 1

Baylor Rushing Millks-Knight Muschamp, Whit TEAM Keown, Cooper	No. Gain Loss Net TD Lg Avg 11 113 2 111 1 64 10.1 3 19 16 3 0 19 1.0 1 0 16 -16 0 0-16.0 0 6 0 6 0 0 0.0	McCallie Rushing McMahan, Ja'von Tabuteau, K. St. Hilaire, J. Syam, Keylan	No. Gain Loss 19 88 0 1 32 0 6 18 1 2 5 0	0 88 1 15 4.6 0 32 0 32 32.0 17 0 9 2.8
Passing Muschamp, Whit	C-A-I Yds TD Long Sack 9-19-1 142 1 41 2	Passing St. Hilaire, J.		ds TD Long Sack 60 4 59 0
Receiving Jefferson, A. Leblanc, Max Sparks, Cameron	No. Yards TD Long 4 94 1 41 3 32 0 16 2 16 0 9	Receiving Leclair, E. Tabuteau, K. Chari, Zachary Sergeant, Nolan	No. Yards 8 173 3 10 2 28 2 17	TD Long 1 59 0 12 1 21 1 12
Punting Keown, Cooper	No. Yds Avg Long In20 TB 1 38 38.0 38 0 0	Punting Leclair, E.		vg Long In20 TB 3.5 49 2 0
Punt Returns	No. Yards TD Long	Punt Returns	No. Yards	TD Long
Kick Returns Rice, Tyler Jefferson, A.	No. Yards TD Long 2 26 0 19 1 38 0 20	<u>Kick Returns</u> Leclair, E. Tabuteau, K.	No. Yards 2 44 1 15	TD Long 0 34 0 15
Tackles Joyner, Grady	<u>UA-A Total Sacks TFL</u> 5-2 6.0 0.0 0.0	Tackles Bouthot, P.	UA-A Total 5-0 5.0	Sacks TFL 0.0 1.0
Hampton, Joshua		Tipton, De'shun	2-1 2.5	0.0 1.0
Fields, Antonio	4-1 4.5 0.0 0.0	Camerlain, O.	2-1 2.5	0.0 1.0
McKnight, N.	3-2 4.0 0.0 1.0	Barnes, M.	2-0 2.0	0.0 0.0
Otr Time	Scoring Play			V-H
1st 10:18	BAYLOR - Jefferson, A. 41 yd pass from Muschamp, W			7 - 0
09:07	MCCALLIE - McMahan, Ja'von 2 yd run (7 - 7
07:18	BAYLOR - Millks-Knight 64 yd run (Keow			14 - 7
00:45	MCCALLIE - Leclair, E. 27 yd pass from St. Hilaire, J. (A			14 - 14
2nd 06:45	BAYLOR - McKnight, N. 97 yd fumble red			21 - 14
03:21	MCCALLIE - Chari, Zachary 21 yd pass from St. Hilaire			21 - 20
00:15	MCCALLIE - Gentle, Carson 7 yd pass from St. Hilaire,			21 - 27
3rd 06:44	MCCALLIE - Sergeant, Nolan 5 yd pass from St. Hilaire	, J. (Arnold, Elliott Kick), 3-64	1:09	21 - 34



Play-by-Play Summary (4th quarter) Baylor vs McCallie (Nov 30, 2023 at Chattanooga, TN)



4.40 Declar 20 Chart of Alle sweeten, alcali 40.00	
1-10 Baylor 22 Start of 4th quarter, clock 12:00. 1-10 Baylor 22 Millks-Knight rush for 21 yards to the BAYLOR43, 1ST DOWN BAYLOR (Lokombe, C.). 1-10 Baylor 43 Millks-Knight rush for 16 yards to the MCCALLIE41, 1ST DOWN BAYLOR, out-of-bounds (Couvertiere, S.).	R12 R13
1-10 Mccallie 41 Muschamp, Whit pass incomplete to Leblanc, Max (Lawrence, C.). 2-10 Mccallie 41 Muschamp, Whit rush for 4 yards to the MCCALLIE37 (Chari, Zachary). 3-6 Mccallie 37 Muschamp, Whit pass incomplete to Hampton, Joshua, PENALTY MCCALLIE face mask 15 yards to the MCCALLIE22, 1ST DOWN BAYLOR, NO PLAY.	X14
1-10 Mccallie 22 Muschamp, Whit pass incomplete to Jefferson, A 2-10 Mccallie 22 Millks-Knight rush for 8 yards to the MCCALLIE14 (Lawrence, C.). 3-2 Mccallie 14 PENALTY MCCALLIE encroachment 5 yards to the MCCALLIE9, 1ST DOWN BAYLOR.	X15
1-G Mccallie 09 Muschamp, Whit pass incomplete to Jefferson, A 2-G Mccallie 09 Muschamp, Whit rush for loss of 2 yards to the MCCALLIE11 (Lokombe, C.; Gentle, Carson).	X13
3-G Mccallie 11 Muschamp, Whit pass incomplete to Hampton, Joshua, QB hurry by Gentle, Carson.4-G Mccallie 11 Muschamp, Whit pass incomplete to Hampton, Joshua.	
13 plays, 83 yards, 3:48 MCCALLIE drive start at 08:47.	
1-10 Mccallie 11 McMahan, Ja'von rush for 30 yards to the MCCALLIE41, 1ST DOWN MCCALLIE (White, Quincy) 1-10 Mccallie 41 Tabuteau, K. rush for no gain to the MCCALLIE41 (Joyner, Grady). 2-10 Mccallie 41 St. Hilaire, J. pass incomplete to Sergeant, Nolan.	. R20
3-10 Mccallie 41 St. Hilaire, J. pass complete to Hebert, Mathieu for 5 yards to the MCCALLIE46,	
out-of-bounds. 4-5 Mccallie 46 Leclair, E. punt 17 yards to the BAYLOR37, downed. <i>4 plays, 35 yards, 1:54</i>	
BAYLOR drive start at 06:53.	
1-10 Baylor 37 Muschamp, Whit pass complete to Jefferson, A. for 63 yards to the MCCALLIEO, 1ST DOWN BAYLOR, TOUCHDOWN, clock 06:39.	P16
1-G Mccallie 03 Keown, Cooper kick attempt good. McCallie 34, Baylor 28	
1 play, 63 yards, 0:19	
Keown, Cooper kickoff 47 yards to the MCCALLIE13, Leclair, E. return 11 yards to the MCCALLIE24. MCCALLIE drive start at 06:34.	
 1-10 Mccallie 24 McMahan, Ja'von rush for 2 yards to the MCCALLIE26 (Amofah, John). 2-8 Mccallie 26 Leclair, E. rush for loss of 9 yards to the MCCALLIE17 (McKnight, N.). 3-17 Mccallie 17 St. Hilaire, J. pass complete to McMahan, Ja'von for 48 yards to the BAYLOR35, 1ST DOWN 	P21
MCCALLIE (Lowenburg, Joel). 1-10 Baylor 35 McMahan, Ja'von rush for 2 yards to the BAYLOR33 (White, Domani). 2-8 Baylor 33 St. Hilaire, J. pass incomplete to Tabuteau, K	
3-8 Baylor 33 St. Hilaire, J. pass complete to McMahan, Ja'von for loss of 4 yards to the BAYLOR37 (Renegar, Chris).	
4-12 Baylor 37 St. Hilaire, J. pass intercepted by Fields, Antonio at the BAYLOR1, Fields, Antonio return 15 yards to the BAYLOR16 (St. Hilaire, J.; Watkins, T.), PENALTY BAYLOR holding 8 yards to the BAYLOR8, 1st and 10, BAYLOR ball on BAYLOR8.	
7 plays, 39 yards, 4:07 BAYLOR drive start at 02:27.	
1-10 Baylor 08 Muschamp, Whit pass incomplete to Sparks, Cameron.	
2-10 Baylor 08 Muschamp, Whit pass incomplete to Darnell, Ben, QB hurry by Gentle, Carson. 3-10 Baylor 08 Muschamp, Whit pass complete to Jefferson, A. for 15 yards to the BAYLOR23, 1ST DOWN BAYLOR out of bounds (Tieter Poleburg)	P17
BAYLOR, out-of-bounds (Tipton, De'shun). 1-10 Baylor 23 Muschamp, Whit pass complete to Jefferson, A. for 27 yards to the 50 yardline, 1ST DOWN BAYLOR, out-of-bounds (Couvertiere, S.).	P18
1-10 Baylor 50 Millks-Knight rush for loss of 2 yards to the BAYLOR48 (Chari, Zachary; Gentle, Carson).2-12 Baylor 48 Muschamp, Whit pass incomplete to Jefferson, A. (Lawrence, C.).	
 3-12 Baylor 48 Timeout Baylor, clock 01:22. 3-12 Baylor 48 Muschamp, Whit pass incomplete to Sparks, Cameron, QB hurry by Lokombe, C 4-12 Baylor 48 Timeout Baylor, clock 01:16. 	
 4-12 Baylor 48 Timeout Baylor, clock 01:16. 4-12 Baylor 48 Muschamp, Whit pass complete to Jefferson, A. for 11 yards to the MCCALLIE41 (Tipton, De'shun). 	
8 plays, 51 yards, 1:19	
MCCALLIE drive start at 01:08.	
1-10 Mccallie 41 PENALTY MCCALLIE unsportsmanlike conduct 15 yards to the MCCALLIE26. 1-25 Mccallie 26 1st and 10.	

1-25 Mccallie 26 1st and 10.

1-10 Mccallie 26 TEAM rush for loss of 1 yard to the MCCALLIE25.

2-11 Mccallie 25 TEAM rush for loss of 1 yard to the MCCALLIE24. End of game, clock 00:00.

2 plays, minus 17 yards, 1:08



Play-by-Play Summary (4th quarter) Baylor vs McCallie (Nov 30, 2023 at Chattanooga, TN)



		Time		1st D	owns	3	Convers	ions			
Quarter Summary	Score	Poss	R	Ρ	Χ	Т	3rd	4th	Rushing	Passing	Penalties
Baylor	7	04:51	2	3	2	7	1-3	0-2	6-45	4-13-0-116	1-8
McCallie	0	07:09	1	1	0	2	1-3	0-1	7-23	3-6-1-49	3-35



Quickie Statistics (4th quarter) Baylor vs McCallie (Nov 30, 2023 at Chattanooga, TN)



	BAYLOR	MCCALLIE
Score	28	34
FIRST DOWNS	18	21
RUSHES-YARDS (NET)	21-149	35-165
PASSING YDS (NET)	258	309
Passes Att-Comp-Int	32-13-1	28-22-1
TOTAL OFFENSE PLAYS-YARDS	53-407	63-474
Fumble Returns-Yards	1-97	0-0
Punt Returns-Yards	0-0	0-0
Kickoff Returns-Yards	3-64	4-70
Interception Returns-Yards	1-15	1-32
Punts (Number-Avg)	1-38.0	3-38.0
Fumbles-Lost	1-0	1-1
Penalties-Yards	6-41	9-98
Possession Time	17:28	30:22
Third-Down Conversions	3 of 8	6 of 11
Fourth-Down Conversions	0 of 4	0 of 2

Baylor		McCallie				
Rushing	No. Gain Loss Net TD Lg Avg	Rushing	No. Gain Loss Net TD	Lg Avg		
Millks-Knight	15 158 4 154 1 64 10.3	McMahan, Ja'von	22 122 0 122 1			
Muschamp, Whit	5 23 18 5 0 19 1.0	Tabuteau, K.	2 32 0 32 0	32 16.0		
TEAM	1 0 16 -16 0 0-16.0	St. Hilaire, J.	6 18 1 17 0			
Keown, Cooper	0 6 0 6 0 0 0.0	Syam, Keylan	2 5 0 5 0	3 2.5		
Passing	C-A-I Yds TD Long Sack	Passing	C-A-I Yds TD Lo	ong Sack		
Muschamp, Whit	13-32-1 258 2 63 2	St. Hilaire, J.	22-28-1 309 4	59 0		
Receiving	No. Yards TD Long	Receiving	No. Yards TD Lone	a		
Jefferson, A.	8 210 2 63	Leclair, E.		9		
Leblanc, Max	3 32 0 16	McMahan, Ja'von	3 58 0 4	8		
Sparks, Cameron	2 16 0 9	Tabuteau, K.	3 10 0 1	2		
		Chari, Zachary	2 28 1 2	1		
Punting	No. Yds Avg Long In20 TB	Punting	No. Yds Avg Long	In20 TB		
Keown, Cooper	1 38 38.0 38 0 0	Leclair, E.	3 114 38.0 49	2 0		
Punt Returns	No. Yards TD Long	Punt Returns	No. Yards TD Long	<u>g</u>		
Kick Returns	No. Yards TD Long	Kick Returns	No. Yards TD Long	a		
Rice, Tyler	2 26 0 19	Leclair, E.	3 55 0 34			
Jefferson, A.	1 38 0 20	Tabuteau, K.	1 15 0 1			
Jenerson, 7t.	1 00 0 20	rabateau, K.	1 10 0 10	5		
Tackles	UA-A Total Sacks TFL	Tackles	UA-A Total Sacks	<u>TFL</u>		
Joyner, Grady	6-2 7.0 0.0 0.0	Bouthot, P.	5-0 5.0 0.0	1.0		
Hampton, Joshua		Tipton, De'shun	4-1 4.5 0.0	0.0		
McKnight, N.	4-2 5.0 0.0 2.0	Chari, Zachary	3-1 3.5 0.0	1.5		
Amofah, John	3-4 5.0 0.0 0.0	Lokombe, C.	2-2 3.0 0.0	0.5		
Qtr Time	Scoring Play			V-H		
1st 10:18	BAYLOR - Jefferson, A. 41 yd pass from Muschamp, W	0 1:50	7 - 0			
09:07	MCCALLIE - McMahan, Ja'von 2 yd run ((Arnold, Elliott kick), 4	4-50 1:03	7 - 7		
07:18	BAYLOR - Millks-Knight 64 yd run (Keov			14 - 7		
00:45	MCCALLIE - Leclair, E. 27 yd pass from St. Hilaire, J. (Arnold, Elliott kick), 12-84 6:27					

Qtr	Time	Scoring Play	V-H
1st	10:18	BAYLOR - Jefferson, A. 41 yd pass from Muschamp, Whit (Keown, Cooper kick), 6-80 1:50	7 - 0
	09:07	MCCALLIE - McMahan, Ja'von 2 yd run (Arnold, Elliott kick), 4-50 1:03	7 - 7
	07:18	BAYLOR - Millks-Knight 64 yd run (Keown, Cooper kick), 4-80 1:55	14 - 7
	00:45	MCCALLIE - Leclair, E. 27 yd pass from St. Hilaire, J. (Arnold, Elliott kick), 12-84 6:27	14 - 14
2nd	06:45	BAYLOR - McKnight, N. 97 yd fumble recovery (Keown, Cooper kick)	21 - 14
	03:21	MCCALLIE - Chari, Zachary 21 yd pass from St. Hilaire, J. (Arnold, Elliott kick failed), 9-80 3:30	21 - 20
	00:15	MCCALLIE - Gentle, Carson 7 yd pass from St. Hilaire, J. (Arnold, Elliott kick), 5-35 1:17	21 - 27
3rd	06:44	MCCALLIE - Sergeant, Nolan 5 yd pass from St. Hilaire, J. (Arnold, Elliott kick), 3-64 1:09	21 - 34
4th	06:39	BAYLOR - Jefferson, A. 63 yd pass from Muschamp, Whit (Keown, Cooper kick), 1-63 0:19	28 - 34



00:15

3rd

06: 44 06: 39

Quickie Statistics (Final) Baylor vs McCallie (Nov 30, 2023 at Chattanooga, TN)



21 - 27 21 - 34 28 - 34

	BAYLOR	MCCALLI E
Score	28	34
FIRST DOWNS	18	21
RUSHES-YARDS (NET)	21-149	35-165
PASSING YDS (NET)	258	309
Passes Att-Comp-Int	32-13-1	28-22-1
TOTAL OFFENSE PLAYS-YARDS	53-407	63-474
Fumble Returns-Yards	1-97	0-0
Punt Returns-Yards	0-0	0-0
Kickoff Returns-Yards	3-64	4-70
Interception Returns-Yards	1-15	1-32
Punts (Number-Avg)	1-38.0	3-38.0
Fumbles-Lost	1-0	1-1
Penalties-Yards	6-41	9-98
Possession Time	17:27	30:33
Third-Down Conversions	3 of 8	6 of 11
Fourth-Down Conversions	0 of 4	0 of 2
Red-Zone Scores-Chances	0-2	3-4

Baylor Rushing	No. Gain Loss Net TD Lg Avg	McCallie Rushing	No. Gain Loss Ne	t TD Lg Avg			
Millks-Knight	No. Gain Loss Net TD Lg Avg 15 158	McMahan, Ja'von	22 122 0 122				
Muschamp, Whit	5 23 18 5 0 19 1.0	Tabuteau, K.	2 32 0 32				
TEAM	1 0 16 -16 0 0-16.0	St. Hilaire, J.	6 18 1 1				
Keown, Cooper	0 6 0 6 0 0 0.0	Syam, Keylan		5 0 3 2.5			
RedWii, ddopei	0 0 0 0 0 0.0	Sydini, Keylan	2 0 0 .	0 0 2.0			
Passing	C-A-I Yds TD Long Sack	Passing	C-A-I Yds T	D Long Sack			
Muschamp, Whit	13-32-1 258 2 63 2	St. Hilaire, J.	22-28-1 309	4 59 0			
Receiving	No. Yards TD Long	Receiving	No. Yards TD	Long			
Jefferson, A.	8 210 2 63	Leclair, E.	8 173 1	59			
Leblanc, Max	3 32 0 16	McMahan, Ja'von	3 58 0	48			
Sparks, Cameron	2 16 0 9	Tabuteau, K.	3 10 0	12			
		Chari, Zachary	2 28 1	21			
Punting	No. Yds Avg Long In20 TB	Punting		ong In20 TB			
Keown, Cooper	1 38 38.0 38 0 0	Leclair, E.	3 114 38.0	49 2 0			
Punt Returns	No. Yards TD Long	Punt Returns	No. Yards TD	Long			
Kick Returns	No. Yards TD Long	Kick Returns	No. Yards TD	Long			
Rice, Tyler	2 26 0 19	Leclair, E.	3 55 0	34			
Jefferson, A.	1 38 0 20	Tabuteau, K.	1 15 0	15			
Tackles	UA-A Total Sacks TFL	Tackles	UA-A Total Sac	ks TFL			
Joyner, Grady	6-2 7.0 0.0 0.0	Bouthot, P.		0.0 1.0			
Hampton, Joshua	5-1 5.5 0.0 1.0	Tipton, De'shun	4-1 4.5	0.0			
McKnight, N.	4-2 5.0 0.0 2.0	Chari, Zachary	3-1 3.5	0.0 1.5			
Amofah, John	3-4 5.0 0.0 0.0	Lokombe, C.	2-2 3.0	0.5			
O. T.							
<u> </u>	Scoring Play BAYLOR - Jefferson, A. 41 yd pass from Muschamp, W	thit (Vocum Cooper kick) 4 (00.1.42	V-H 7 - 0			
09:07	MCCALLIE - McMahan, Ja'von 2 yd run			7 - 7			
07:18	BAYLOR - Millks-Knight 64 yd run (Keov			7 - 7 14 - 7			
00:45	MCCALLIE - Leclair, E. 27 yd pass from St. Hilaire, J. (14 - 14			
2nd 06:45							
03:21	MCCALLIE - Chari, Zachary 21 yd pass from St. Hilaire			21 - 14 21 - 20			
00:15	MCCALLE Contlo Carson 7 vd pass from St Hilairo			21 27			

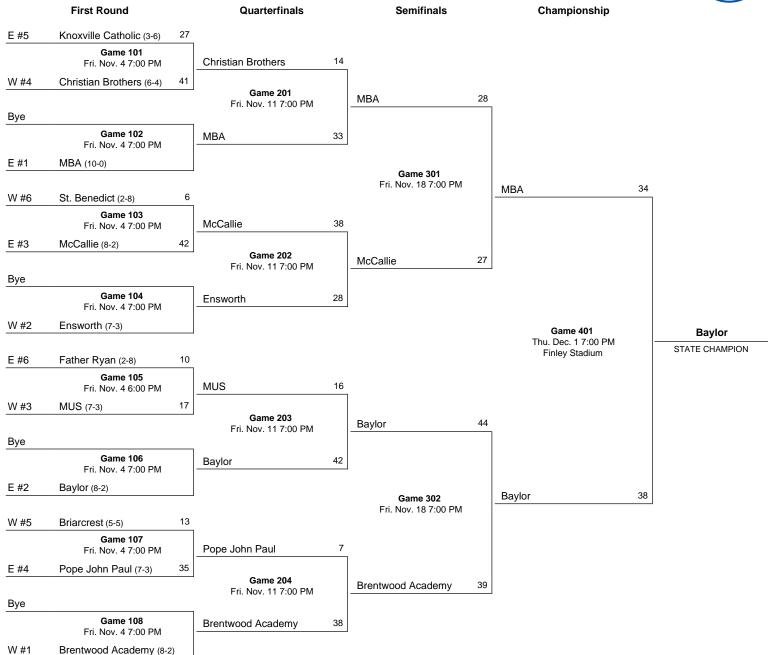
MCCALLIE - Gentle, Carson 7 yd pass from St. Hilaire, J. (Arnold, Elliott kick), 5-35 1:10

MCCALLIE - Sergeant, Nolan 5 yd pass from St. Hilaire, J. (Arnold, Elliott kick), 3-64 1:04 BAYLOR - Jefferson, A. 63 yd pass from Muschamp, Whit (Keown, Cooper kick), 1-63 0:14

2022 Division II Class AAA State Football Playoffs

November 4 - December 1, 2022





Notes:

All times are local time. The bottom of the bracket will host the First Round and Quarterfinal Round. The higher seeded team will host the Semifinal Round. If two schools are the same seed, in even-numbered years the bottom team in each bracket shall be the host team.

2021 Division II Class AAA State Football Playoffs

November 5 - December 2, 2021





Notes:

All times are local time. The bottom of the bracket will host the First Round and Quarterfinal Round. The higher seeded team will host the Semifinal Round. If two schools are the same seed, in odd-numbered years the top team in each bracket shall be the host team.

Scoring Summary (Final) TSSAA Blue Cross Bowl MBA vs MCCALLIE (Dec 02, 2021 at Chattanooga, TN)

MBA (9-4) vs. MCCALLIE (13-0)

Date: Dec 02, 2021 • Site: Chattanooga, TN • Stadium: Finley Stadium

Attendance:

Score by Quarters	1	2	3	4	Total
MBA	0	7	0	0	7
MCCALLIE	7	7	7	7	28

Qtr Time	Scoring Play	V-H
1st 02:50	MCCALLIE - Gaillardetz, X. 46 yd pass from Riddle, William (Jacques, A. kick), 5-60 2:14	0 - 7
2nd 11:55	MCCALLIE - Paul, Kenzy 30 yd pass from Riddle, William (Jacques, A. kick), 3-40 1:04	0 - 14
06:15	MBA - Hayles, Rhett 10 yd run (Jacobs, Wren kick), 2-19 0:43	7 - 14
3rd 04:56	MCCALLIE - Scott, Damian 12 yd run (Jacques, A. kick), 10-58 5:47	7 - 21
4th 07:04	MCCALLIE - Price, Tario 4 yd run (Jacques, A. kick), 5-83 2:46	7 - 28

Kickoff time: 7:07 pm • End of Game: 9:34 • Total elapsed time: 2:27

Officials: Referee: Robert McConkey; Umpire: Josh Lester; Linesman: Joshua Sharp;

Line judge: J.T. Coleman; Back judge: Dave Wallace; Field judge: Jerry Cowan;

Side judge: Jared Mynatt; Center judge: B. McConkey ECO;

Temperature: 66 • Wind: WSW 2 • Weather: Clear Most valuable player, William Riddle, McCallie School

Team Statistics (Final) TSSAA Blue Cross Bowl MBA vs MCCALLIE (Dec 02, 2021 at Chattanooga, TN)

FIRST DOWNS 11 19 Rushing 4 10 Passing 6 7 Penalty 1 2
Passing 6 7
Penalty 1 2
1 Charty
NET YARDS RUSHING 82 187
Rushing Attempts 21 37
Average Per Rush 3.9 5.1
Rushing Touchdowns 1 2
Yards Gained Rushing 113 220
Yards Lost Rushing 31 33
NET YARDS PASSING 133 172
Completions-Attempts-Int 12-23-1 10-15-0
Average Per Attempt 5.8 11.5
Average Per Completion 11.1 17.2
Passing Touchdowns 0 2
TOTAL OFFENSE YARDS 215 359
Total offense plays 44 52
Average Gain Per Play 4.9 6.9
Fumbles: Number-Lost 1-0 2-1
Penalties: Number-Yards 8-68 4-35
PUNTS-YARDS 3-113 1-30
Average Yards Per Punt 37.7 30.0
Net Yards Per Punt 37.7 30.0
Inside 20 0 0
50+ Yards 0 0
Touchbacks 0 0
Fair catch 2 0
KICKOFFS-YARDS 2-112 5-293
Average Yards Per Kickoff 56.0 58.6 Net Yards Per Kickoff 32.0 43.4
Touchbacks 0 3 Fair Catch Yards 0 0
Punt returns: Number-Yards-TD 0-0-0 0-0-0
Average Per Return 0.0 0.0
Kickoff returns: Number-Yds-TD 1-16-0 2-48-0
Average Per Return 16.0 24.0
Interceptions: Number-Yds-TD 0-0-0 1-5-0
Fumble Returns: Number-Yds-TD 0-0-0 0-0-0
Miscellaneous Yards 0 0
Possession Time 20:34 27:26
1st Quarter 3:19 8:41
2nd Quarter 6:58 5:02
3rd Quarter 4:29 7:31
4th Quarter 5:48 6:12
Third-Down Conversions 1 of 7 3 of 10
Fourth-Down Conversions 0 of 3 2 of 2
Red-Zone Scores-Chances 1-1 2-4
Touchdowns 1-1 2-4
Field goals 0-1 0-4
Sacks By: Number-Yards 2-10 1-13
PAT Kicks 1-1 4-4
Field Goals 0-0 0-2
Points off turnovers 7 7

Individual Statistics (Final) TSSAA Blue Cross Bowl MBA vs MCCALLIE (Dec 02, 2021 at Chattanooga, TN)

N 4 D A	MCCALLI E
MBA	Ι//((ΔΙΙΙΕ

Rushing	No. Gain Loss Net TD Lg Avg	Rushing	No. Gain Loss Net TD Lg Avg
Reed, Marcel	9 78 22 56 0 23 6.2	Price, Tario	12 114 0 114 1 62 9.5
Hayles, Rhett	10 26 8 18 1 10 1.8	Scott, Damian	13 54 3 51 1 12 3.9
Richards, C.	1 9 0 9 0 9 9.0	Hammond, Weston	2 12 0 12 0 8 6.0
Moore, J.	1 0 1 -1 0 0 -1.0	Gaillardetz, X.	1 11 0 11 0 11 11.0
Totals	21 113 31 82 1 23 3.9	Paul, Kenzy	1 11 0 11 0 11 11.0
		Riddle, William	6 18 18 0 0 12 0.0
		TEAM	2 0 12 -12 0 0 -6.0
		Totals	37 220 33 187 2 62 5.1
Passing	C-A-I Yds TD Long Sack	Passing	C-A-I Yds TD Long Sack
Reed, Marcel	12-23-1 133 0 20 1	Riddle, William	10-15-0 172 2 46 2
Totals	12-23-1 133 0 20 1	Totals	10-15-0 172 2 46 2
Receiving	No. Yards TD Long	Receiving	No. Yards TD Long
Richards, C.	4 50 0 14	Gaillardetz, X.	5 117 1 46
Zoller, Keen	3 11 0 6	Paul, Kenzy	2 37 1 30
Burd, Ty	2 38 0 20	Gentle, Carson	1 10 0 10
Durrett, Hutton	1 15 0 15	Bellerose, E.	1 5 0 5
Hayles, Rhett	1 11 0 11	Delinois, A.	1 3 0 3
Ragsdale, Blake	1 8 0 8	Totals	10 172 2 46
Totals	12 133 0 20		
Punting	No. Yds Avg Long In20 TB	Punting	No. Yds Avg Long In20 TB
Punting Schmadtke, Ryan	3 113 37.7 39 0 0	Punting Jacques, A.	1 30 30.0 30 0 0
	No. Yds Avg Long In20 TB 3 113 37.7 39 0 0 3 113 37.7 39 0 0		
Schmadtke, Ryan	3 113 37.7 39 0 0	Jacques, A.	1 30 30.0 30 0 0
Schmadtke, Ryan	3 113 37.7 39 0 0 3 113 37.7 39 0 0	Jacques, A.	1 30 30.0 30 0 0 1 30 30.0 30 0 0 Punt Kickoff Intercept
Schmadtke, Ryan Totals	3 113 37.7 39 0 0 3 113 37.7 39 0 0 Punt Kickoff Intercept	Jacques, A. Totals	1 30 30.0 30 0 0 1 30 30.0 30 0 0 Punt Kickoff Intercept
Schmadtke, Ryan Totals Returns	3 113 37.7 39 0 0 3 113 37.7 39 0 0 Punt Kickoff Intercept No Yds Lg No Yds Lg No Yds Lg	Jacques, A. Totals Returns Paul, Kenzy	1 30 30.0 30 0 0 1 30 30.0 30 0 0 Punt Kickoff Intercept No Yds Lg No Yds Lg
Schmadtke, Ryan Totals Returns Hayles, Rhett	3 113 37.7 39 0 0 3 113 37.7 39 0 0 Punt Kickoff Intercept No Yds Lg No Yds Lg No Yds Lg 0 0 0 1 16 0 0 0	Jacques, A. Totals Returns	1 30 30.0 30 0 0 1 30 30.0 30 0 0 Punt Kickoff Intercept No Yds Lg No Yds Lg No Yds Lg 0 0 0 1 18 1 5 5
Schmadtke, Ryan Totals Returns Hayles, Rhett Totals	3 113 37.7 39 0 0 3 113 37.7 39 0 0 Punt Kickoff Intercept No Yds Lg No Yds Lg No Yds Lg 0 0 0 1 16 0 0 0 0 0 0 1 16 16 0 0 0	Jacques, A. Totals Returns Paul, Kenzy Gaillardetz, X. Totals	1 30 30.0 30 0 0 1 30 30.0 30 0 0 Punt Kickoff Intercept No Yds Lg No Yds Lg No Yds Lg 0 0 0 1 18 1 5 5 0 0 0 1 30 30 0 0 0
Schmadtke, Ryan Totals Returns Hayles, Rhett	3 113 37.7 39 0 0 3 113 37.7 39 0 0 Punt Kickoff Intercept No Yds Lg No Yds Lg No Yds Lg 0 0 0 1 16 0 0 0 0 0 0 1 16 16 0 0 0	Jacques, A. Totals Returns Paul, Kenzy Gaillardetz, X. Totals Field goals	1 30 30.0 30 0 0 1 30 30.0 30 0 0 Punt Kickoff Intercept No Yds Lg No Yds Lg 0 0 0 1 18 18 1 5 5 0 0 0 1 30 30 0 0 0 0 0 0 2 48 30 1 5 5 Qtr Time Dist Result
Schmadtke, Ryan Totals Returns Hayles, Rhett Totals	3 113 37.7 39 0 0 3 113 37.7 39 0 0 Punt Kickoff Intercept No Yds Lg No Yds Lg No Yds Lg 0 0 0 1 16 0 0 0 0 0 0 1 16 16 0 0 0	Jacques, A. Totals Returns Paul, Kenzy Gaillardetz, X. Totals	1 30 30.0 30 0 0 1 30 30.0 30 0 0 Punt Kickoff Intercept No Yds Lg No Yds Lg 0 0 0 1 18 1 5 5 0 0 0 1 30 30 0 0 0 0 0 0 2 48 30 1 5 5 Otr Time Dist Result
Schmadtke, Ryan Totals Returns Hayles, Rhett Totals	3 113 37.7 39 0 0 3 113 37.7 39 0 0 Punt Kickoff Intercept No Yds Lg No Yds Lg No Yds Lg 0 0 0 1 16 0 0 0 0 0 0 1 16 16 0 0 0 0 0 0 1 16 16 0 0 0 0 0 0 1 16 16 0 0 0 0 0 0 1 16 16 0 0 0	Jacques, A. Totals Returns Paul, Kenzy Gaillardetz, X. Totals Field goals Boer, Matthew	1 30 30.0 30 0 0 1 30 30.0 30 0 0 Punt Kickoff Intercept No Yds Lg No Yds Lg 0 0 0 1 18 1 5 5 0 0 0 1 30 30 0 0 0 0 0 0 2 48 30 1 5 5 Otr Time Dist Result 1st O6:32 54 yards Missed
Schmadtke, Ryan Totals Returns Hayles, Rhett Totals Field goals	3 113 37.7 39 0 0 3 113 37.7 39 0 0 Punt Kickoff Intercept No Yds Lg No Yds Lg No Yds Lg 0 0 0 1 16 0 0 0 0 0 0 1 16 16 0 0 0 0 0 0 1 16 16 0 0 0 Other Time Dist Result	Jacques, A. Totals Returns Paul, Kenzy Gaillardetz, X. Totals Field goals Boer, Matthew Jacques, A.	1 30 30.0 30 0 0 1 30 30.0 30 0 0 Punt Kickoff Intercept No Yds Lg No Yds Lg 0 0 0 1 18 1 5 5 0 0 0 1 30 30 0 0 0 0 0 0 2 48 30 1 5 5 Otr Time Dist Result 1st 06:32 54 yards Missed 2nd 01:22 30 yards Missed
Schmadtke, Ryan Totals Returns Hayles, Rhett Totals Field goals Kickoffs Schmadtke, Ryan All-purpose	3 113 37.7 39 0 0 3 113 37.7 39 0 0 Punt Kickoff Intercept No Yds Lg No Yds Lg No Yds Lg 0 0 0 1 16 0 0 0 0 0 0 1 16 16 0 0 0 0 0 0 1 16 16 0 0 0 0 0 0 1 16 16 0 0 0 0 0 0 1 16 16 0 0 0	Returns Paul, Kenzy Gaillardetz, X. Totals Field goals Boer, Matthew Jacques, A. Kickoffs Jacques, A. All-purpose	1 30 30.0 30 0 0 1 30 30.0 30 0 0 Punt Kickoff Intercept No Yds Lg No Yds Lg No Yds Lg No Yds Lg No Yards Dist Result 1st O6:32 54 yards Missed No. Yards Avg TB OB
Schmadtke, Ryan Totals Returns Hayles, Rhett Totals Field goals Kickoffs Schmadtke, Ryan	3 113 37.7 39 0 0 3 113 37.7 39 0 0 Punt Kickoff Intercept No Yds Lg No Yds Lg 0 0 0 1 16 0 0 0 Otr Time Dist Result No. Yards Avg TB OB 2 112 56.0 0 0	Returns Paul, Kenzy Gaillardetz, X. Totals Field goals Boer, Matthew Jacques, A. Kickoffs Jacques, A.	1 30 30.0 30 0 0 1 30 30.0 30 0 0 Punt Kickoff Intercept No Yds Lg No Yds Lg No Yds Lg 0 0 0 1 18 1 5 5 0 0 0 1 30 30 0 0 0 0 0 0 1 30 30 0 0 0 0 0 0 2 48 30 1 5 5 Otr Time Dist Result 1st 06:32 54 yards Missed 2nd 01:22 30 yards Missed No. Yards Avg TB OB 5 293 58.6 3 1
Schmadtke, Ryan Totals Returns Hayles, Rhett Totals Field goals Kickoffs Schmadtke, Ryan All-purpose	3 113 37.7 39 0 0 3 113 37.7 39 0 0 Punt Kickoff Intercept No Yds Lg No Yds Lg 0 0 1 16 16 0 0 0 Otr Time Dist Result No. Yards Avg TB OB 2 112 56.0 0 0 Run Rcv KR PR IR Total	Returns Paul, Kenzy Gaillardetz, X. Totals Field goals Boer, Matthew Jacques, A. Kickoffs Jacques, A. All-purpose	1 30 30.0 30 0 0 1 30 30.0 30 0 0 Punt Kickoff Intercept No Yds Lg No Yds Lg No Yds Lg No Yds Lg No Yards Dist Result 1st O6:32 54 yards Missed 2nd O1:22 30 yards Missed No. Yards Avg TB OB 5 293 58.6 3 1 Run Rcv KR PR IR Total
Returns Hayles, Rhett Totals Field goals Kickoffs Schmadtke, Ryan All-purpose Richards, C.	3 113 37.7 39 0 0 3 113 37.7 39 0 0 Punt Kickoff Intercept No Yds Lg No Yds Lg No Yds Lg 0 0 0 1 16 0 0 0 0 0 0 1 16 16 0 0 0 Qtr Time Dist Result No. Yards Avg TB OB 2 112 56.0 0 0 0 Run Rcv KR PR IR Total 9 50 0 0 0 59	Returns Paul, Kenzy Gaillardetz, X. Totals Field goals Boer, Matthew Jacques, A. Kickoffs Jacques, A. All-purpose Gaillardetz, X.	1 30 30.0 30 0 0 1 30 30.0 30 0 0 Punt Kickoff Intercept No Yds Lg No Yds Lg No Yds Lg 0 0 0 1 18 1 5 5 0 0 0 1 30 30 0 0 0 0 0 0 1 30 30 0 0 0 0 0 0 1 30 30 1 5 5 Otr Time Dist Result 1st 06:32 54 yards Missed 2nd 01:22 30 yards Missed No. Yards Avg TB OB 5 293 58.6 3 1 Run Rev KR PR IR Total 11 117 30 0 0 158
Returns Hayles, Rhett Totals Field goals Kickoffs Schmadtke, Ryan All-purpose Richards, C. Reed, Marcel	3 113 37.7 39 0 0 3 113 37.7 39 0 0 Punt Kickoff Intercept No Yds Lg No Yds Lg No Yds Lg 0 0 0 1 16 0 0 0 0 0 0 1 16 16 0 0 0 Qtr Time Dist Result Result No. Yards Avg TB OB 2 112 56.0 0 0 0 Run Rev KR PR IR Total 9 50 0 0 0 56	Returns Paul, Kenzy Gaillardetz, X. Totals Field goals Boer, Matthew Jacques, A. Kickoffs Jacques, A. All-purpose Gaillardetz, X. Price, Tario	1 30 30.0 30 0 0 1 30 30.0 30 0 0 Punt Kickoff Intercept No Yds Lg No Yds Lg No Yds Lg 0 0 0 1 18 1 5 5 0 0 0 1 30 30 0 0 0 0 0 0 0 1 30 30 0 0 0 0 0 0 1 30 30 0 0 0 0 0 0 1 30 30 1 5 5 Otr Time Dist Result Result Nssed Nssed

FUMBLES: MBA-Hayles, Rhett 1-0. MCCALLIE-TEAM 1-0; Riddle, William 1-1.

Defensive Statistics (Final) TSSAA Blue Cross Bowl MBA vs MCCALLIE (Dec 02, 2021 at Chattanooga, TN)

# MBA	Solo	Ast	Total	Sacks-Yds	TFL-Yds	FF	FR-Yds	Int-Yds	BrUp	Blks	QBH
32 Soper, Grayson	4	5	6.5	-	0.5-1	-	1-0	-	-	-	-
2 Daniel, Payne	4	3	5.5	-	-	-	-	-	-	-	-
14 Schmadtke, Ryan	3	5	5.5	-	-	-		-	-	-	-
52 Fisher, Gabe	4	2	5.0	1.0-7	1.0-7	-	-	-	-	-	1
36 Trainer, B.	4	1	4.5	-	-	-	-	-	1	-	-
11 Patikas, Takis	3	0	3.0	-	-	-	-	-	-	-	-
34 Jackson, H.	2	2	3.0	1.0-3	1.5-5	-	-	-	-	-	-
24 Roddey, W.	1	3	2.5	-	-	-	-	-	-	-	-
42 Beavers, Bix	1	2	2.0	-	-	-	-	-	-	-	-
10 George, Eriq	0	3	1.5	-	-	-	-	-	-	-	-
84 Ragsdale, Blake	1	0	1.0	-	-	-	-	-	-	-	-
26 Moore, J.	1	0	1.0	-	-	-	-	-	-	-	-
77 Morgan, Grayson	0	2	1.0	-	-	-	-	-	-	-	-
Totals	28	28	42.0	2.0-10	3.0-13	0	1-0	0-0	1	0	1
# MCCALLIE	Solo	Ast	Total	Sacks-Yds	TFL-Yds	FF	FR-Yds	Int-Yds	BrUp	Blks	QBH
3 Delinois, A.	5	2	6.0	-	=	-	-	-	1	-	1
97 Pilon, Thomas	3	1	3.5	-	2.0-2	1	-	-	-	-	1
99 Gentle, Carson	2	2	3.0	1.0-13	1.0-13	-		-	-	-	-
51 Howard, James	2	2	3.0	-	2.0-9	-	-	-	-	-	-
7 Carter, Oliver	2	1	2.5	-	1.0-3	-	-	-	-	-	-
1 Paul, Kenzy	2	1	2.5	-	-	-	-	1-5	-	-	-
11 Barnes, M.	2	1	2.5	-	-	-	-	-	-	-	-
8 Plunkett, M.	2	0	2.0	-	1.0-4	-	-	-	-	-	-
27 McAdams, J.	0	4	2.0	-	-	-	-	-	-	-	-
17 Crowder, Aaron	1	1	1.5	-	1.0-1	-	-	-	-	-	-
23 Morton, Alex	1	0	1.0	-	-	-	-	-	-	-	-
42 Copeland, Jake	0	1	0.5	-		-		-			_
Totals	22	16	30.0	1.0-13	8.0-32	1	0-0	1-5	1	0	2

Drive Chart (By Team) (Final) TSSAA Blue Cross Bowl MBA vs MCCALLIE (Dec 02, 2021 at Chattanooga, TN)

			Drive S	tarted		Driv	e Ended	Consumed		
Team	Qtr	Spot	Time	Obtained	Spot	Time	How lost	PI - Yds	TOP	
MBA	1st	B20	06:32	Missed FG	B22	05:04	Punt	3 - 2	1:28	
MBA		B20	02:50	Kickoff	B29	00:59	Interception	5 - 9	1:51	
MBA	2nd	B20	11:55	Kickoff	C27	07:02	Downs	9 - 53	4:53	
MBA		C19	06:58	Fumble	C00	06:15	*TOUCHDOWN	2 - 19	0:43.	
MBA		B20	01:22	Missed FG	B21	00:00	End of half	2 - 1	1:22	
MBA	3rd	B20	12:00	Kickoff	B22	10:43	Punt	3 - 2	1:17	
MBA		B17	04:49	Kickoff	B18	02:34	Punt	4 - 1	2:15	
MBA		B31	00:50	Punt	C17	09:50	Downs	8 - 52	3:00	
MBA	4th	B35	07:04	Kickoff	C19	03:26	Downs	8 - 46	3:38	

	1st	2nd	3rd	4th	1st	2nd	
MBA	Qtr	Qtr	Qtr	Qtr	Half	Half	Total
Time of possession	03:19	06:58	04:29	05:48	10:17	10:17	20:34
3rd down conversions	0-1	1-2	0-2	0-2	1-3	0-4	1-7
Average field position	B20	B40	B22	B35	B32	B25	B29
4th down conversions	0-0	0-1	0-0	0-2	0-1	0-2	0-3

	Drive Started					Drive	e Ended	Consumed		
Team	Qtr	Spot	Time	Obtained	Spot	Time	How lost	PI - Yds	TOP	
MCCALLI	1st	C14	12:00	Kickoff	B13	06:32	Missed FG	12 - 73	5:28 .	
MCCALLI		C40	05:04	Punt	B00	02:50	*TOUCHDOWN	5 - 60	2:14	
MCCALLI		B40	00:59	Interception	B00	11:55	*TOUCHDOWN	3 - 40	1:04	
MCCALLI	2nd	C27	07:02	Downs	C19	06:58	Fumble	1 - (8)	0:04	
MCCALLI		C32	06:08	Kickoff	B13	01:22	Missed FG	9 - 55	4:46 .	
MCCALLI	3rd	C42	10:43	Punt	B00	04:56	*TOUCHDOWN	10 - 58	5:47.	
MCCALLI		C43	02:34	Punt	C39	00:50	Punt	3 - (4)	1:44	
MCCALLI	4th	C17	09:50	Downs	B00	07:04	*TOUCHDOWN	5 - 83	2:46.	
MCCALLI		C19	03:26	Downs	C34	00:00	End of half	6 - 15	3:26	

	1st	2nd	3rd	4th	1st	2nd		
MCCALLI E	Qtr	Qtr	Qtr	Qtr	Half	Half	Total	
Time of possession	08:41	05:02	07:31	06:12	13:43	13:43	27:26	
3rd down conversions	1-3	1-2	0-3	1-2	2-5	1-5	3-10	
Average field position	C38	C29	C42	C18	C34	C30	C32	
4th down conversions	1-1	0-0	1-1	0-0	1-1	1-1	2-2	

Drive Chart (By Quarter) (Final) TSSAA Blue Cross Bowl MBA vs MCCALLIE (Dec 02, 2021 at Chattanooga, TN)

		_	Drive S	tarted	_	Drive	e Ended	Consum	ned
Team	Qtr	Spot	Time	Obtained	Spot	Time	How lost	PI - Yds	TOP
MCCALLI	1st	C14	12:00	Kickoff	B13	06:32	Missed FG	12 - 73	5:28 .
MBA		B20	06:32	Missed FG	B22	05:04	Punt	3 - 2	1:28
MCCALLI		C40	05:04	Punt	B00	02:50	*TOUCHDOWN	5 - 60	2:14
MBA		B20	02:50	Kickoff	B29	00:59	Interception	5 - 9	1:51
MCCALLI		B40	00:59	Interception	B00	11:55	*TOUCHDOWN	3 - 40	1:04
MBA	2nd	B20	11:55	Kickoff	C27	07:02	Downs	9 - 53	4:53
MCCALLI		C27	07:02	Downs	C19	06:58	Fumble	1 - (8)	0:04
MBA		C19	06:58	Fumble	C00	06:15	*TOUCHDOWN	2 - 19	0:43.
MCCALLI		C32	06:08	Kickoff	B13	01:22	Missed FG	9 - 55	4:46 .
MBA		B20	01:22	Missed FG	B21	00:00	End of half	2 - 1	1:22
MBA	3rd	B20	12:00	Kickoff	B22	10:43	Punt	3 - 2	1:17
MCCALLI		C42	10:43	Punt	B00	04:56	*TOUCHDOWN	10 - 58	5:47.
MBA		B17	04:49	Kickoff	B18	02:34	Punt	4 - 1	2:15
MCCALLI		C43	02:34	Punt	C39	00:50	Punt	3 - (4)	1:44
MBA		B31	00:50	Punt	C17	09:50	Downs	8 - 52	3:00
MCCALLI	4th	C17	09:50	Downs	B00	07:04	*TOUCHDOWN	5 - 83	2:46 .
MBA		B35	07:04	Kickoff	C19	03:26	Downs	8 - 46	3:38
MCCALLI		C19	03:26	Downs	C34	00:00	End of half	6 - 15	3:26

Play-by-Play Summary (1st quarter) MBA vs MCCALLIE (Dec 02, 2021 at Chattanooga, TN)

Cantaina, MaCallia 7	7	
	7, 27, 14, 17; MBA 12, 14, 24, 77 d receives; MBA to defend east goal	
1-10 MBA 40	MBA ball on MBA40.	
	Schmadtke, Ryan kickoff 54 yards to the MCCALLIE6, Paul, Kenzy return 18 yards to the	
	MCCALLIE24 (Moore, J.), PENALTY MCCALLIE holding (Hammond, Weston) 10 yards to the	
	MCCALLIE14, 1st and 10, MCCALLIE ball on MCCALLIE14.	
1-10 Mccallie	· · · · · · · · · · · · · · · · · · ·	
2-4 Mccallie	, , ,	V1
3-3 Mccallie 1-10 Mccallie	y	X1 R2
1-10 Mccallie		R3
1-10 MBA 40	Riddle, William pass complete to Gaillardetz, X. for 17 yards to the MBA23, 1ST DOWN	P4
	MCCALLIE, out-of-bounds (Patikas, Takis).	
1-10 MBA 23	Price, Tario rush for 4 yards to the MBA19 (Daniel, Payne; Roddey, W.).	
2-6 MBA 19	Price, Tario rush for 2 yards to the MBA17 (Soper, Grayson).	D.E.
3-4 MBA 17	Hammond, Weston rush for 8 yards to the MBA9, 1ST DOWN MCCALLIE (Daniel, Payne; Soper,	R5
1-G MBA 09	Grayson). Scott, Damian rush for 1 yard to the MBA8 (Beavers, Bix; Soper, Grayson).	
2-G MBA 08	Riddle, William pass incomplete to Crowder, Aaron.	
3-G MBA 08	Riddle, William pass incomplete to Breedlove, A	
4-G MBA 08	PENALTY MCCALLIE false start (Thompson, Tre) 5 yards to the MBA13.	
4-G MBA 13	Boer, Matthew field goal attempt from 54 MISSED - wide left, spot at MBA20, clock 06:32.	
NADA III III	12 plays, 73 yards, 5:28	
MBA drive start at (1-10 MBA 20	Reed, Marcel pass incomplete to Hayles, Rhett, QB hurry by Delinois, A., QB hurry by	
1-10 MBA 20	Pilon, Thomas.	
2-10 MBA 20	Hayles, Rhett rush for loss of 1 yard to the MBA19 (Crowder, Aaron).	
3-11 MBA 19	Reed, Marcel pass complete to Zoller, Keen for 3 yards to the MBA22, out-of-bounds.	
4-8 MBA 22	Schmadtke, Ryan punt 38 yards to the MCCALLIE40, downed.	
MCCALLE deixe ete	3 plays, 2 yards, 1:28	
MCCALLIE drive sta 1-10 Mccallie		
1-10 Mccame	Payne).	
2-5 Mccallie		
3-5 Mccallie		
4-2 Mccallie		R6
1-10 MBA 46	Riddle, William pass complete to Gaillardetz, X. for 46 yards to the MBA0, 1ST DOWN MCCALLIE, TOUCHDOWN, clock 02:50.	P7
1-G MBA 03	MCCALLIE ball on MBA3.	
1-G MBA 03	Jacques, A. kick attempt good.	
	MCCALLIE 7, MBA 0	
	5 plays, 60 yards, 2:14	
MPA drive start at (Jacques, A. kickoff 60 yards to the MBAO, touchback.	
MBA drive start at (1-10 MBA 20	Reed, Marcel pass complete to Richards, C. for 13 yards to the MBA33, 1ST DOWN MBA,	P1
1 10 1115/120	out-of-bounds (Barnes, M.).	
1-10 MBA 33	Hayles, Rhett rush for 3 yards to the MBA36 (Gentle, Carson).	
2-7 MBA 36	Reed, Marcel rush for 11 yards to the MBA47, 1ST DOWN MBA (Delinois, A.).	R2
1-10 MBA 47	Reed, Marcel pass complete to Hayles, Rhett for loss of 3 yards to the MBA44 (McAdams,	
1-28 MBA 29	J.; Crowder, Aaron), PENALTY MBA holding (Hagerty, W.) 18 yards to the MBA29, NO PLAY.	
2-28 MBA 29	Reed, Marcel pass incomplete to Zoller, Keen (Delinois, A.). Reed, Marcel pass intercepted by Paul, Kenzy at the MBA45, Paul, Kenzy return 5 yards to	
2-20 IVIDA 27	the MBA40 (Ragsdale, Blake).	
	5 plays, 9 yards, 1:51	
MCCALLIE drive sta		
1-10 MBA 40	Timeout MCCALLIE, clock 00:59.	
1-10 MBA 40	Price, Tario rush for 3 yards to the MBA37 (Beavers, Bix).	DO
2-7 MBA 37	Riddle, William pass complete to Paul, Kenzy for 7 yards to the MBA30, 1ST DOWN MCCALLIE, out-of-bounds (Trainer, B.).	P8
	END OF 1st QUARTER: MCCALLIE 7, MBA 0	

		Time		1st D	owns	5	Conver	sions			
Quarter Summary	Score	Poss	R	Р	Χ	Т	3rd	4th	Rushing	Passing	Penalties
MBA	0	03:19	1	1	0	2	0-1	0-0	3-13	2-5-1-16	2-23
MCCALLIE	7	08:41	4	3	1	8	1-3	1-1	10-65	5-8-0-78	2-15

Quickie Statistics (1st quarter) MBA vs MCCALLIE (Dec 02, 2021 at Chattanooga, TN)

Score

FIRST DOWNS

RUSHES-YARDS (NET)

TOTAL OFFENSE PLAYS-YARDS

PASSING YDS (NET)

Passes Att-Comp-Int

Fumble Returns-Yards

Kickoff Returns-Yards

Punts (Number-Avg)

Fumbles-Lost

Interception Returns-Yards

Punt Returns-Yards

MBA MCCALLIE

7

8

78

0-0

1-5

0-0

1-18

0-0.0

10-65

8-5-0

18-143 0-0

0

2

3-13

5-2-1

8-29

0-0

0-0

0-0

0-0

0-0

1-38.0

16

Possession Time		Penalties-Yards	2-23	2-15	
Third-Down Conversions					
MBA Rushing No. Gain Loss Net TD Lg Avg Rushing No. Gain Loss Net TD Lg Avg Reed, Marcel 1 11 0 11 10 11 11 11		Third-Down Conversions			
Rushing		Fourth-Down Conversions	0 of 0	1 of 1	
Reed, Marcel	MBA		MCCALLIE		
Reed, Marcel	Rushing	No. Gain Loss Net TD Lg Avg	Rushing	No. Gain Loss Net TD Lg	Ava
Hammond, Weston 1 8 0 8 0 8 8 8 0 8 8			Price, Tario		
Passing C-A-I Yds TD Long Sack Reed, Marcel 2-5-1 16 0 13 0 0 Riddle, William 5-8-0 78 1 46 0 0 0 0 0 0 0 0 0	Hayles, Rhett	2 3 1 2 0 3 1.0	Riddle, William	1 12 0 12 0 12	12.0
Passing			Hammond, Weston		8.0
Reed, Marcel 2-5-1 16 0 13 0 Riddle, William 5-8-0 78 1 46 0 Receiving No. Yards TD Long Receiving No. Yards TD Long Richards, C. 1 13 0 13 Gaillardetz, X. 2 63 1 46 Zoller, Keen 1 3 0 3 Paul, Kenzy 1 7 0 7 Bellerose, E. 1 5 0 5 Delinois, A. 1 3 0 3 Punting No. Yds Avg Long In20 TB Punting No. Yds Avg Long In20 TB Schmadtke, Ryan 1 38 38.0 38 0 0 Punt Returns No. Yards TD Long Kick Returns No. Yards TD Long Kick Returns No. Yards TD Long Kick Returns No. Yards TD Long Tackles			Scott, Damian	1 1 0 1 0 1	1.0
Reed, Marcel 2-5-1 16 0 13 0 Riddle, William 5-8-0 78 1 46 0 Receiving No. Yards TD Long Receiving No. Yards TD Long Richards, C. 1 13 0 13 Gaillardetz, X. 2 63 1 46 Zoller, Keen 1 3 0 3 Paul, Kenzy 1 7 0 7 Bellerose, E. 1 5 0 5 Delinois, A. 1 3 0 3 Punting No. Yds Avg Long In20 TB Punting No. Yds Avg Long In20 TB Schmadtke, Ryan 1 38 38.0 38 0 0 Punt Returns No. Yards TD Long Kick Returns No. Yards TD Long Kick Returns No. Yards TD Long Kick Returns No. Yards TD Long Tackles	Dassina	C.A.I. Vdc. TD. Long. Sock	Dassing	CAL Vds TD Long 9	Sack
Receiving No. Yards TD Long Gaillardetz, X. 2 63 1 46				5 9 0 79 1 46	
Richards, C. 1 13 0 13 Gaillardetz, X. 2 63 1 46 Zoller, Keen 1 3 0 3 Paul, Kenzy 1 7 0 7 Bellerose, E. 1 5 0 5 Delinois, A. 1 3 0 3 Punting No. Yds Avg Long In20 TB Punting No. Yards TD Long Punt Returns No. Yards TD Long Rick Returns No. Yards TD Long Rick Returns No. Yards TD Long Paul, Kenzy 1 18 0 18 Tackles UA-A Total Sacks TFL Trainer, B. 3-0 3.0 0.0 0.0 0.0 Delinois, A. 1-0 1.0 0.0 0.0 0.0 Soper, Grayson 2-2 3.0 0.0 0.0 0.0 Barnes, M. 1-0 1.0 0.0 0.0 0.0 Schmadtke, Ryan 2-0 2.0 0.0 0.0 0.0 Gentle, Carson 1-0 1.0 0.0 0.0 0.0 Daniel, Payne 1-2 2.0 0.0 0.0 0.0 Crowder, Aaron 1-0 1.0 0.0 0.0 1.0 Otr Time Scoring Play V-H Tackles UA-A Total Sacks TFL 0.0 0.0 0.0 0.0 Towards Aron 1-0 1.0 0.0 0.0 Towa	Reed, Marcer	2-3-1 10 0 13 0	Madie, William	3-6-0 76 1 40	U
Richards, C. 1 13 0 13 Gaillardetz, X. 2 63 1 46 Zoller, Keen 1 3 0 3 Paul, Kenzy 1 7 0 7 Bellerose, E. 1 5 0 5 Delinois, A. 1 3 0 3 Punting No. Yds Avg Long In20 TB Punting No. Yards TD Long Punt Returns No. Yards TD Long Rick Returns No. Yards TD Long Rick Returns No. Yards TD Long Paul, Kenzy 1 18 0 18 Tackles UA-A Total Sacks TFL Trainer, B. 3-0 3.0 0.0 0.0 0.0 Delinois, A. 1-0 1.0 0.0 0.0 0.0 Soper, Grayson 2-2 3.0 0.0 0.0 0.0 Barnes, M. 1-0 1.0 0.0 0.0 0.0 Schmadtke, Ryan 2-0 2.0 0.0 0.0 0.0 Gentle, Carson 1-0 1.0 0.0 0.0 0.0 Daniel, Payne 1-2 2.0 0.0 0.0 0.0 Crowder, Aaron 1-0 1.0 0.0 0.0 1.0 Otr Time Scoring Play V-H Tackles UA-A Total Sacks TFL 0.0 0.0 0.0 0.0 Towards Aron 1-0 1.0 0.0 0.0 Towa	Receivina	No. Yards TD Long	Receivina	No. Yards TD Long	
Punting No. Yds Avg Long In20 TB Punting No. Yds Avg Long In20 TB Punting No. Yds Avg Long In20 TB Punting No. Yards TD Long Punt Returns No. Yards TD Long TD Long Punt Returns No. Yards TD Long Punt Returns No. Yards TD Long TD TD TD TD TD TD TD T					
Punting No. Yds Avg Long In20 TB Punting No. Yds Avg Long In20 TB Schmadtke, Ryan 1 38 38.0 38 0 0 Punting No. Yds Avg Long In20 TB Punt Returns No. Yards TD Long Punt Returns No. Yards TD Long Kick Returns No. Yards TD Long Kick Returns No. Yards TD Long Faul, Kenzy 1 18 0 18 Tackles UA-A Total Sacks TFL Trainer, B. 3-0 3.0 0.0 0.0 Delinois, A. 1-0 1.0 0.0 0.0 Soper, Grayson 2-2 3.0 0.0 0.0 Barnes, M. 1-0 1.0 0.0 0.0 Schmadtke, Ryan 2-0 2.0 0.0 0.0 Gentle, Carson 1-0 1.0 0.0 0.0	Zoller, Keen	1 3 0 3	Paul, Kenzy	1 7 0 7	
Punting No. Yds Avg Long In20 TB Punting No. Yds Avg Long In20 TB Punt Returns No. Yards TD Long Punt Returns No. Yards TD Long Kick Returns No. Yards TD Long Kick Returns No. Yards TD Long Kick Returns No. Yards TD Long No. Yards TD Long Kick Returns No. Yards TD Long No. Yards TD Long Tackles UA-A Total Sacks TFL Tackles UA-A Total Sacks TFL Trainer, B. 3-0 3.0 0.0 0.0 Delinois, A. 1-0 1.0 0.0 0.0 Soper, Grayson 2-2 3.0 0.0 0.0 Barnes, M. 1-0 1.0 0.0 0.0 Schmadtke, Ryan 2-0 2.0 0.0			Bellerose, E.		
Schmadtke, Ryan 1 38 38.0 38 0 0 Punt Returns No. Yards TD Long Punt Returns No. Yards TD Long Kick Returns No. Yards TD Long Faul, Kenzy 1 18 0 18 Tackles UA-A Total Sacks TFL Tackles UA-A Total Sacks TFL Trainer, B. 3-0 3.0 0.0 0.0 Delinois, A. 1-0 1.0 0.0 0.0 Soper, Grayson 2-2 3.0 0.0 0.0 Barnes, M. 1-0 1.0 0.0 0.0 Schmadtke, Ryan 2-0 2.0 0.0 0.0 Gentle, Carson 1-0 1.0 0.0 0.0 Daniel, Payne 1-2 2.0 0.0 0.0 Crowder, Aaron 1-0 1.0 0.0 1.0			Delinois, A.	1 3 0 3	
Schmadtke, Ryan 1 38 38.0 38 0 0 Punt Returns No. Yards TD Long Punt Returns No. Yards TD Long Kick Returns No. Yards TD Long Faul, Kenzy 1 18 0 18 Tackles UA-A Total Sacks TFL Tackles UA-A Total Sacks TFL Trainer, B. 3-0 3.0 0.0 0.0 Delinois, A. 1-0 1.0 0.0 0.0 Soper, Grayson 2-2 3.0 0.0 0.0 Barnes, M. 1-0 1.0 0.0 0.0 Schmadtke, Ryan 2-0 2.0 0.0 0.0 Gentle, Carson 1-0 1.0 0.0 0.0 Daniel, Payne 1-2 2.0 0.0 0.0 Crowder, Aaron 1-0 1.0 0.0 1.0	Dunting	No. Vds. Avg. Long. In20. TP	Dunting	No. Vds. Ava Long In20) TD
Punt Returns No. Yards TD Long Punt Returns No. Yards TD Long Kick Returns No. Yards TD Long Kick Returns No. Yards TD Long Paul, Kenzy 1 18 0 18 0 18 Tackles UA-A Total Sacks TFL Trainer, B. 3-0 3.0 0.0 0.0 0.0 Delinois, A. 1-0 1.0 0.0 0.0 Soper, Grayson 2-2 3.0 0.0 0.0 Schmadtke, Ryan 2-0 2.0 0.0 0.0 Gentle, Carson 1-0 1.0 0.0 0.0 0.0 Dentle, Carson 1-0 1.0 0.0 0.0 Daniel, Payne 1-2 2.0 0.0 0.0 0.0 Crowder, Aaron 1-0 1.0 0.0 1.0 0.0 1.0 0.0 0.0		1 38 38 0 38 0 0	Punting	NO. TOS AVY LONG THE	<u> </u>
Kick Returns No. Yards TD Long Redul, Kenzy No. Yards TD Long Paul, Kenzy 1 18 0 18 Tackles UA-A Total Sacks TFL Trainer, B. 3-0 3.0 0.0 0.0 Delinois, A. 1-0 1.0 0.0 0.0 0.0 Delinois, A. Soper, Grayson Schmadtke, Ryan 2-0 2.0 0.0 0.0 Schmadtke, Ryan 2-0 2.0 0.0 0.0 Daniel, Payne Outrown Time Scoring Play	John addice, Ryan	1 30 30.0 30 0 0			
Paul, Kenzy 1 18 0 18 Tackles UA-A Total Sacks TFL Tackles UA-A Total Sacks TFL Trainer, B. 3-0 3.0 0.0 0.0 Delinois, A. 1-0 1.0 0.0 0.0 Soper, Grayson 2-2 3.0 0.0 0.0 Barnes, M. 1-0 1.0 0.0 0.0 Schmadtke, Ryan 2-0 2.0 0.0 0.0 Gentle, Carson 1-0 1.0 0.0 0.0 Daniel, Payne 1-2 2.0 0.0 0.0 Crowder, Aaron 1-0 1.0 0.0 1.0	Punt Returns	No. Yards TD Long	Punt Returns	No. Yards TD Long	
Paul, Kenzy 1 18 0 18 Tackles UA-A Total Sacks TFL Tackles UA-A Total Sacks TFL Trainer, B. 3-0 3.0 0.0 0.0 Delinois, A. 1-0 1.0 0.0 0.0 Soper, Grayson 2-2 3.0 0.0 0.0 Barnes, M. 1-0 1.0 0.0 0.0 Schmadtke, Ryan 2-0 2.0 0.0 0.0 Gentle, Carson 1-0 1.0 0.0 0.0 Daniel, Payne 1-2 2.0 0.0 0.0 Crowder, Aaron 1-0 1.0 0.0 1.0					
Tackles UA-A Total Sacks TFL Tackles UA-A Total Sacks TFL Trainer, B. 3-0 3.0 0.0 0.0 Delinois, A. 1-0 1.0 0.0 0.0 Soper, Grayson 2-2 3.0 0.0 0.0 Barnes, M. 1-0 1.0 0.0 0.0 Schmadtke, Ryan 2-0 2.0 0.0 0.0 Gentle, Carson 1-0 1.0 0.0 0.0 Daniel, Payne 1-2 2.0 0.0 0.0 Crowder, Aaron 1-0 1.0 0.0 1.0	Kick Returns	No. Yards TD Long			
Trainer, B. 3-0 3.0 0.0 0.0 Delinois, A. 1-0 1.0 0.0 0.0 Soper, Grayson 2-2 3.0 0.0 0.0 Barnes, M. 1-0 1.0 0.0 0.0 Schmadtke, Ryan 2-0 2.0 0.0 0.0 Gentle, Carson 1-0 1.0 0.0 0.0 Daniel, Payne 1-2 2.0 0.0 0.0 Crowder, Aaron 1-0 1.0 0.0 1.0			Paul, Kenzy	1 18 0 18	
Trainer, B. 3-0 3.0 0.0 0.0 Delinois, A. 1-0 1.0 0.0 0.0 Soper, Grayson 2-2 3.0 0.0 0.0 Barnes, M. 1-0 1.0 0.0 0.0 Schmadtke, Ryan 2-0 2.0 0.0 0.0 Gentle, Carson 1-0 1.0 0.0 0.0 Daniel, Payne 1-2 2.0 0.0 0.0 Crowder, Aaron 1-0 1.0 0.0 1.0	Tackles	UA-A Total Sacks TFL	Tackles	UA-A Total Sacks TF	L
Schmadtke, Ryan 2-0 2.0 0.0 0.0 Gentle, Carson 1-0 1.0 0.0 0.0 Daniel, Payne 1-2 2.0 0.0 0.0 Crowder, Aaron 1-0 1.0 0.0 1.0 Qtr Time Scoring Play V-H					
Schmadtke, Ryan 2-0 2.0 0.0 0.0 Gentle, Carson 1-0 1.0 0.0 0.0 Daniel, Payne 1-2 2.0 0.0 0.0 Crowder, Aaron 1-0 1.0 0.0 1.0 Qtr Time Scoring Play V-H	Soper, Grayson	2-2 3.0 0.0 0.0	Barnes, M.	1-0 1.0 0.0 0.	0
Qtr Time Scoring Play V-H	Schmadtke, Ryan	2-0 2.0 0.0 0.0	Gentle, Carson		
OtrTimeScoring PlayV-H1st02:50MCCALLIE - Gaillardetz, X. 46 yd pass from Riddle, William (Jacques, A. kick), 5-60 2:140 - 7	Daniel, Payne	1-2 2.0 0.0 0.0	Crowder, Aaron	1-0 1.0 0.0 1.	0
1st O2: 50 MCCALLIE - Gaillardetz, X. 46 yd pass from Riddle, William (Jacques, A. kick), 5-60 2:14 O - 7	Otr Time	Scoring Play		V-	Н
		MCCALLIE - Gaillardetz, X. 46 yd pass from Riddle, Wi	lliam (Jacques, A. kick), 5-6		

Play-by-Play Summary (2nd quarter) MBA vs MCCALLIE (Dec 02, 2021 at Chattanooga, TN)

	MBA 30 MBA 30	Start of 2nd quarter, clock 12:00. Riddle, William pass complete to Paul, Kenzy for 30 yards to the MBAO, 1ST DOWN MCCALLIE, TOUCHDOWN, clock 11:55.	P9
1-G	MBA 03	Jacques, A. kick attempt good.	
		MCCALLIE 14, MBA 0	
		<i>3 plays, 40 yards, 1:04</i> Jacques, A. kickoff 60 yards to the MBAO, touchback.	
MBA drive	start at		
1-10 MB		Reed, Marcel rush for 5 yards to the MBA25 (Pilon, Thomas).	
2-5 MB		Hayles, Rhett rush for 2 yards to the MBA27 (McAdams, J.; Gentle, Carson).	
3-3 MB		Reed, Marcel rush for 23 yards to the 50 yardline, 1ST DOWN MBA (Delinois, A.).	R3
1-10 MB	8A 50	Hayles, Rhett rush for no gain to the 50 yardline (Pilon, Thomas; Crowder, Aaron).	
2-10 MB	SA 50	Reed, Marcel pass complete to Richards, C. for 14 yards to the MCCALLIE36, 1ST DOWN MBA (Delinois, A.).	P4
1-10 Mc		Reed, Marcel rush for loss of 4 yards to the MCCALLIE40 (Plunkett, M.).	
2-14 Mc		Reed, Marcel pass complete to Zoller, Keen for 2 yards to the MCCALLIE38 (Carter, Oliver).	
3-12 Mc		Reed, Marcel pass incomplete to Burd, Ty.	
4-12 Mc	callie 38	Reed, Marcel pass complete to Richards, C. for 11 yards to the MCCALLIE27.	
MCCALLIE	drive sta	<i>9 plays, 53 yards, 4:53</i> art at 07:02.	
	Mccallie		
1 10	Wiccamic	recovered by MBA Soper, Grayson at MCCALLIE19.	
		1 play, minus 8 yards, 0:04	
MBA drive	start at	, 3	
1-10 Mc	callie 19	Richards, C. rush for 9 yards to the MCCALLIE10 (Paul, Kenzy).	
2-1 Mc	callie 10	Hayles, Rhett rush for 10 yards to the MCCALLIEO, 1ST DOWN MBA, TOUCHDOWN, clock 06:15.	R5
1-G Mc	callie 03	Jacobs, Wren kick attempt good.	
		MCCALLIE 14, MBA 7	
		2 plays, 19 yards, 0:50 Schmadtke, Ryan kickoff 58 yards to the MCCALLIE2, Gaillardetz, X. return 30 yards to the	
MCCALLIE	drive sta	MCCALLIE32 (Schmadtke, Ryan). art at 06:08.	
		32 Scott, Damian rush for 5 yards to the MCCALLIE37 (Morgan, Grayson; Soper, Grayson).	
2-5	Mccallie		
3-2	Mccallie	40 Timeout MBA, clock 04:35.	
3-2	Mccallie		R10
	Mccallie	MCCALLIE, out-of-bounds.	P11
	MBA 28	Riddle, William pass complete to Gaillardetz, X. for 22 yards to the MBA6, 1ST DOWN MCCALLIE (Daniel, Payne; Schmadtke, Ryan), PENALTY MBA face mask 3 yards to the MBA3.	P12
1-G		1st and 3.	
1-G		Price, Tario rush for no gain to the MBA3 (Fisher, Gabe).	
2-G 3-G	MBA 03 MBA 03	Price, Tario rush for no gain to the MBA3 (Soper, Grayson). TEAM rush for loss of 4 yards to the MBA7, fumble by TEAM recovered by MCCALLIE Riddle, William at MBA13.	
Riddle reco	vered had		
4-G	MBA 13	Clock 01:26.	
4-G	MBA 13	Jacques, A. field goal attempt from 30 MISSED - wide right, spot at MBA20, clock 01:22. 9 plays, 55 yards, 4:46	
MBA drive	start at	, , ,	
1-10 MB		Reed, Marcel rush for loss of 5 yards to the MBA15 (Howard, James).	
2-15 MB	BA 15	Hayles, Rhett rush for 6 yards to the MBA21 (Gentle, Carson; McAdams, J.).	
		End of half, clock 00:00.	
		2 plays, 1 yard, 1:22	
		END OF 2nd QUARTER: MCCALLIE 14, MBA 7	
		Time 1st Downs Conversions	

		Time		1st Downs		5	Conversions				
Quarter Summary	Score	Poss	R	Р	X	Т	3rd	4th	Rushing	Passing	Penalties
MBA	7	07:05	2	1	0	3	1-2	0-1	9-46	3-4-0-27	1-3
MCCALLIE	7	04:55	1	3	0	4	1-2	0-0	6-(-10)	4-4-0-84	0-0

Quickie Statistics (Halftime) MBA vs MCCALLIE (Dec 02, 2021 at Chattanooga, TN)

Score

FIRST DOWNS

RUSHES-YARDS (NET)

TOTAL OFFENSE PLAYS-YARDS

PASSING YDS (NET)

Fumble Returns-Yards

Kickoff Returns-Yards

Punts (Number-Avg)

Fumbles-Lost

Interception Returns-Yards

Punt Returns-Yards

Passes Att-Comp-Int

MBA MCCALLIE

14

12

162

0-0

0-0

1-5

2-1

2-48

0-0.0

16-55

12-9-0

28-217

7

5

43

0-0

0-0

0-0

0-0

0-0

1-38.0

12-59

9-5-1

21-102

	Penalties-Yards	3-26	2-1 2-15
	Possession Time	10:24	13:36
	Third-Down Conversions	1 of 3	2 of 5
	Fourth-Down Conversions	0 of 1	1 of 1
MBA		MCCALLIE	
Rushing	No. Gain Loss Net TD Lg Avg	Rushing	No. Gain Loss Net TD Lg Avg
Reed, Marcel	5 39 9 30 0 23 6.0	Price, Tario	9 44 0 44 0 22 4.9
Hayles, Rhett	6 21 1 20 1 10 3.3	Hammond, Weston	1 8 0 8 0 8 8.0
Richards, C.	1 9 0 9 0 9 9.0	Riddle, William	3 15 8 7 0 12 2.3
		Scott, Damian	2 6 0 6 0 5 3.0
Passing	C-A-I Yds TD Long Sack	Passing	C-A-I Yds TD Long Sack
Reed, Marcel	5-9-1 43 0 14 0	Riddle, William	9-12-0 162 2 46 0
Receiving	No. Yards TD Long	Receiving	No. Yards TD Long
Richards, C.	3 38 0 14	Gaillardetz, X.	5 117 1 46
Zoller, Keen	2 5 0 3	Paul, Kenzy	2 37 1 30
		Bellerose, E.	1 5 0 5
		Delinois, A.	1 3 0 3
Punting	No. Yds Avg Long In20 TB	Punting	No. Yds Avg Long In20 TB
Schmadtke, Ryan	1 38 38.0 38 0 0		3 - 3
Punt Returns	No. Yards TD Long	Punt Returns	No. Yards TD Long
Kick Returns	No. Yards TD Long	Kick Returns	No. Yards TD Long
		Paul, Kenzy	1 18 0 18
		Gaillardetz, X.	1 30 0 30
Tackles	UA-A Total Sacks TFL	Tackles	UA-A Total Sacks TFL
Soper, Grayson	3-3 4.5 0.0 0.0	Delinois, A.	3-0 3.0 0.0 0.0
Schmadtke, Ryan	3-1 3.5 0.0 0.0	Gentle, Carson	1-2 2.0 0.0 0.0
Trainer, B.	3-0 3.0 0.0 0.0	Crowder, Aaron	1-1 1.5 0.0 1.0
Daniel, Payne	1-3 2.5 0.0 0.0	Pilon, Thomas	1-1 1.5 0.0 0.0
	Scoring Play		V-H
	MCCALLIE - Gaillardetz, X. 46 yd pass from Riddle, Wil		
	MCCALLIE - Paul, Kenzy 30 yd pass from Riddle, Willia		
06:15	MBA - Hayles, Rhett 10 yd run (Jacobs,	wien kick), 2-19 0:	50 7 - 14

Play-by-Play Summary (3rd quarter) MBA vs MCCALLIE (Dec 02, 2021 at Chattanooga, TN)

			Start of 3rd quarter, clock 12:00.								
3-9 MBA 21 MCCALLIE ball on MCCALLIE40.											
	Jacques, A. kickoff 60 yards to the MBAO, touchback.										
MBA d	rive s	start at 1	12:00.								
1-10) MBA	A 20	Reed, Marcel rush for 5 yards to the MBA25 (Plunkett, M.).								
2-5	MBA	A 25	Reed, Marcel pass incomplete to Richards, C								
3-5		A 25	Hayles, Rhett rush for loss of 3 yards to the MBA22 (Carter, Oliver).								
4-8	MBA	A 22	Schmadtke, Ryan punt 36 yards to the MCCALLIE42, fair catch by Gaillardetz, X								
			3 plays, 2 yards, 1:17								
MCCAL			art at 10:43.								
		Mccallie									
	2-3	Mccallie									
	3-2	Mccallie		X13							
	4-5	Mccallie	47 Jacques, A. punt 38 yards to the MBA15, downed, PENALTY MBA roughing the kicker (Schmadtke, Ryan) 15 yards to the MBA38, 1ST DOWN MCCALLIE, NO PLAY.	XI3							
	1 10	MBA 38									
	2-6	MBA 34									
	3-9	MBA 37									
	4-9	MBA 37		R14							
	. ,		Ryan).								
	1-10	MBA 26									
	2-6	MBA 22		P15							
			MCCALLIE (Daniel, Payne).								
	1-10	MBA 12	Scott, Damian rush for 12 yards to the MBAO, 1ST DOWN MCCALLIE, TOUCHDOWN, clock 04:56.	R16							
	1-G	MBA 03									
			MCCALLIE 21, MBA 7								
			10 plays, 58 yards, 5:54								
			Jacques, A. kickoff 59 yards to the MBA1, Hayles, Rhett return 16 yards to the MBA17								
N4D A -I			(Morton, Alex).								
		start at (D4							
) MBA		and the state of t	P6							
) MBA MBA		Moore, J. rush for loss of 1 yard to the MBA36 (Pilon, Thomas). Reed, Marcel sacked for loss of 13 yards to the MBA23 (Gentle, Carson).								
	I MBA		Reed, Marcel pass incomplete to Durrett, Hutton.								
	MB/		PENALTY MBA substitution infraction 5 yards to the MBA18.								
) MB		Schmadtke, Ryan punt 39 yards to the MCCALLIE43, fair catch by Gaillardetz, X								
7 2 /	IVIDI	. 10	4 plays, 1 yard, 2:15								
MCCAL	LIE	drive sta	art at 02:34.								
	1-10	Mccallie	43 Riddle, William sacked for loss of 7 yards to the MCCALLIE36 (Fisher, Gabe).								
	2-17	Mccallie	: 36 Riddle, William rush for 3 yards to the MCCALLIE39 (Trainer, B.; Roddey, W.).								
	3-14	Mccallie	39 Riddle, William pass incomplete to Delinois, A. (Trainer, B.).								
	4-14	Mccallie	39 Jacques, A. punt 30 yards to the MBA31, out-of-bounds.								
			3 plays, minus 4 yards, 1:44								
		start at (
) MBA		Hayles, Rhett rush for 4 yards to the MBA35 (Copeland, Jake; McAdams, J.).								
2-6	MBA	4 35	Reed, Marcel rush for 23 yards to the MCCALLIE42, 1ST DOWN MBA (Carter, Oliver; Howard,	R7							

END OF 3rd QUARTER: MCCALLIE 21, MBA 7

		Time	1st Downs		5	Conversions					
Quarter Summary	Score	Poss	R	Р	X	Т	3rd	4th	Rushing	Passing	Penalties
MBA	0	04:22	1	1	0	2	0-2	0-0	6-15	1-3-0-20	2-20
MCCALLIE	7	07:38	2	1	1	4	0-3	1-1	10-29	1-3-0-10	0-0

Quickie Statistics (3rd quarter) MBA vs MCCALLIE (Dec 02, 2021 at Chattanooga, TN)

Score

FIRST DOWNS

RUSHES-YARDS (NET)

TOTAL OFFENSE PLAYS-YARDS

PASSING YDS (NET)

Passes Att-Comp-Int

Fumble Returns-Yards

Kickoff Returns-Yards

Interception Returns-Yards

Punt Returns-Yards

MBA MCCALLIE

7

63

0-0

0-0

1-16

0-0

18-74

12-6-1

30-137

21

16

172

0-0

0-0

2-48

1-5

26-84

15-10-0

41-256

	Punts (Number-Avg)	3-37.7	1-30.0	
	Fumbles-Lost	0-0	2-1	
	Penalties-Yards	5-46	2-15	
	Possession Time	14:46	21:14	
	Third-Down Conversions	1 of 5	2 of 8	
	Fourth-Down Conversions	0 of 1	2 of 2	
MBA		MCCALLIE		
Rushing	No. Gain Loss Net TD Lg Avg	Rushing	No. Gain Loss Net TI	D Lg Avg
Reed, Marcel	8 67 22 45 0 23 5.6	Price, Tario	10 48 0 48	0 22 4.8
Hayles, Rhett	8 25 4 21 1 10 2.6	Scott, Damian		1 12 3.9
Richards, C.	1 9 0 9 0 9 9.0	Paul, Kenzy		0 11 11.0
Moore, J.	1 0 1 -1 0 0 -1.0	Hammond, Weston	1 8 0 8	0 8 8.0
Passing	C-A-I Yds TD Long Sack	Passing	C-A-I Yds TD L	ong Sack
Reed, Marcel	6-12-1 63 0 20 1	Riddle, William	10-15-0 172 2	46 2
Receiving	No. Yards TD Long	Receiving	No. Yards TD Lor	ng
Richards, C.	3 38 0 14	Gaillardetz, X.	5 117 1	46
Zoller, Keen	2 5 0 3	Paul, Kenzy		30
Burd, Ty	1 20 0 20	Gentle, Carson		10
		Bellerose, E.	1 5 0	5
Punting	No. Yds Avg Long In20 TB	Punting	No. Yds Avg Long	
Schmadtke, Ryan	3 113 37.7 39 0 0	Jacques, A.	1 30 30.0 30	0 0
Punt Returns	No. Yards TD Long	Punt Returns	No. Yards TD Lor	<u>ng</u>
Kick Returns	No. Yards TD Long	Kick Returns	No. Yards TD Lor	
Hayles, Rhett	1 16 0 16	Paul, Kenzy		18
		Gaillardetz, X.	1 30 0	30
Tackles	UA-A Total Sacks TFL	Tackles	UA-A Total Sacks	TFL
Soper, Grayson	3-5 5.5 0.0 0.5	Delinois, A.	3-0 3.0 0.0	0.0
Trainer, B.	4-1 4.5 0.0 0.0	Gentle, Carson	2-2 3.0 1.0	1.0
Fisher, Gabe	4-0 4.0 1.0 1.0	Pilon, Thomas	2-1 2.5 0.0	1.0
Schmadtke, Ryan	3-2 4.0 0.0 0.0	Carter, Oliver	2-1 2.5 0.0	1.0
Otr Time	Scoring Play		2011	V-H
1st 02:50	MCCALLIE - Gaillardetz, X. 46 yd pass from Riddle, Wil			0 - 7
2nd 11:55	MCCALLIE - Paul, Kenzy 30 yd pass from Riddle, Willia			0 - 14 7 - 14
06:15 3rd 04:56	MBA - Hayles, Rhett 10 yd run (Jacobs, MCCALLIE - Scott, Damian 12 yd run (Ja			7 - 14 7 - 21
3rd 04 :56	IVICOALLIE - SCOTT, Dalliali 12 yu luli (Ja	acques, A. Kick), 10-	30 3.34	/ - Z I

Play-by-Play Summary (4th quarter) MBA vs MCCALLIE (Dec 02, 2021 at Chattanooga, TN)

	_	
1-10 Mccallie 42 Sta	art of 4th guarter, clock 12:00.	
	yles, Rhett rush for loss of 1 yard to the MCCALLIE43, fumble forced by Pilon, Thomas,	
fun	nble by Hayles, Rhett recovered by MBA Fisher, Gabe at MCCALLIE41.	
	ed, Marcel pass complete to Ragsdale, Blake for 8 yards to the MCCALLIE33 (Paul,	
	nzy; Howard, James).	
	NALTY MBA false start 5 yards to the MCCALLIE38.	
	NALTY MCCALLIE personal foul 15 yards to the MCCALLIE23, 1ST DOWN MBA.	X8
	ed, Marcel pass incomplete to Moore, J	
	ed, Marcel pass incomplete to Richards, C ed, Marcel pass incomplete to Richards, C	
	ed, Marcel pass incomplete to Kichards, C ed, Marcel pass complete to Zoller, Keen for 6 yards to the MCCALLIE17 (Delinois, A.).	
4 TO Micedine 25 Test	8 plays, 52 yards, 3:00	
MCCALLIE drive start a		
1-10 Mccallie 17	Price, Tario rush for 62 yards to the MBA21, 1ST DOWN MCCALLIE (Patikas, Takis).	R17
1-10 MBA 21	Scott, Damian rush for 3 yards to the MBA18 (Soper, Grayson).	
2-7 MBA 18	Gaillardetz, X. rush for 11 yards to the MBA7, 1ST DOWN MCCALLIE (Daniel, Payne).	R18
1-G MBA 07	Scott, Damian rush for 3 yards to the MBA4 (Roddey, W.; Schmadtke, Ryan).	
2-G MBA 04	Price, Tario rush for 4 yards to the MBAO, TOUCHDOWN, clock 07:04.	
1-G MBA 03	Jacques, A. kick attempt good. MCCALLIE 28, MBA 7	
	5 plays, 83 yards, 2:46	
	Jacques, A. kickoff 54 yards to the MBA6, out-of-bounds, MBA ball on MBA35.	
MBA drive start at 07:0		
1-10 MBA 35 Rec	ed, Marcel pass complete to Hayles, Rhett for 11 yards to the MBA46, 1ST DOWN MBA	P9
(Pa	aul, Kenzy).	
	yles, Rhett rush for loss of 4 yards to the MBA42 (Howard, James).	
	ed, Marcel pass complete to Durrett, Hutton for 15 yards to the MCCALLIE43, 1ST DOWN	P10
	A (Delinois, A.).	D11
	ed, Marcel pass complete to Burd, Ty for 18 yards to the MCCALLIE25, 1ST DOWN MBA cAdams, J.; Delinois, A.).	P11
,	ed, Marcel pass incomplete to Ragsdale, Blake, QB hurry by Gentle, Carson, PENALTY MBA	
	Iding (Buntin, Gaits) 12 yards to the MCCALLIE37, NO PLAY.	
	ed, Marcel pass incomplete to Burd, Ty.	
2-22 Mccallie 37 Rec	ed, Marcel pass complete to Richards, C. for 12 yards to the MCCALLIE25 (Delinois,	
	Barnes, M.).	
	NALTY MBA false start (Buntin, Gaits) 5 yards to the MCCALLIE30.	
	ed, Marcel pass incomplete to Burd, Ty.	
	neout MBA, clock 03:45.	
4-15 Mccallie 30 Rec	ed, Marcel rush for 11 yards to the MCCALLIE19 (Barnes, M.). 8 plays, 46 yards, 3:38	
MCCALLIE drive start a		
1-10 Mccallie 19		
2-6 Mccallie 23	Scott, Damian rush for 4 yards to the MCCALLIE27 (Fisher, Gabe; Morgan, Grayson).	
3-2 Mccallie 27		R19
	Eriq).	
1-10 Mccallie 30	PENALTY MCCALLIE delay of game (Riddle, William) 5 yards to the MCCALLIE25.	
1-15 Mccallie 25	, , , , , , , , , , , , , , , , , , , ,	
2-12 Mccallie 28	, , , , , , , , , , , , , , , , , , , ,	
3-4 Mccallie 36	TEAM rush for loss of 2 yards to the MCCALLIE34.	
	End of game, clock 00:00.	
	6 plays, 15 yards, 3:26	

FINAL SCORE: MCCALLIE 28, MBA 7

		rime		IST D	owns	5	Conve	rsions			
Quarter Summary	Score	Poss	R	Р	Χ	Т	3rd	4th	Rushing	Passing	Penalties
MBA	0	05:48	0	3	1	4	0-2	0-2	3-8	6-11-0-70	3-22
MCCALLIE	7	06:12	3	0	0	3	1-2	0-0	11-103	0-0-0-0	2-20

Quickie Statistics (4th quarter) MBA vs MCCALLIE (Dec 02, 2021 at Chattanooga, TN)

Score

FIRST DOWNS

RUSHES-YARDS (NET)

TOTAL OFFENSE PLAYS-YARDS

PASSING YDS (NET)

Fumble Returns-Yards

Kickoff Returns-Yards

Punts (Number-Avg)

Interception Returns-Yards

Punt Returns-Yards

Passes Att-Comp-Int

MBA

21-82

23-12-1

44-215

7

11

133

0-0

0-0

1-16

3-37.7

0-0

MCCALLI E

28

19 37-187

172

0-0

0-0

1-5

2-48

1-30.0

15-10-0

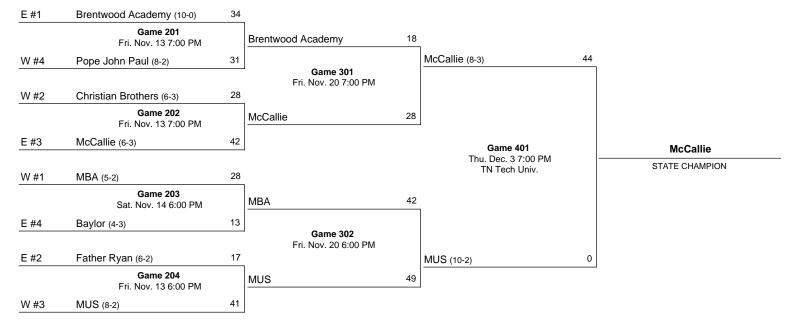
52-359

	Fumbles-Lost	1-0	2-1
	Penalties-Yards	8-68	4-35
	Possession Time	20: 34 1 of 7	27:26
	Third-Down Conversions Fourth-Down Conversions	0 of 3	3 of 10 2 of 2
	Fourth-Down Conversions	0 01 3	2 01 2
MBA		MCCALLIE	
Rushing	No. Gain Loss Net TD Lg Avg	Rushing	No. Gain Loss Net TD Lg Avg
Reed, Marcel	9 78 22 56 0 23 6.2	Price, Tario	12 114 0 114 1 62 9.5
Hayles, Rhett Richards, C.	10 26 8 18 1 10 1.8 1 9 0 9 0 9 9.0	Scott, Damian Hammond, Weston	13 54 3 51 1 12 3.9 2 12 0 12 0 8 6.0
Moore, J.	1 0 1 -1 0 0 -1.0	Paul, Kenzy	1 11 0 11 0 11 11.0
WOOLC, J.	1 0 1 -1 0 0 -1.0	radi, Renzy	1 11 0 11 0 11 11.0
Passing	C-A-I Yds TD Long Sack	Passing	C-A-I Yds TD Long Sack
Reed, Marcel	12-23-1 133 0 20 1	Riddle, William	10-15-0 172 2 46 2
Receiving	No. Yards TD Long	Receiving	No. Yards TD Long
Richards, C.	4 50 0 14	Gaillardetz, X.	5 117 1 46
Zoller, Keen	3 11 0 6	Paul, Kenzy	2 37 1 30
Burd, Ty	2 38 0 20	Gentle, Carson	1 10 0 10
Durrett, Hutton	1 15 0 15	Bellerose, E.	1 5 0 5
Punting	No. Yds Avg Long In20 TB	Punting	No. Yds Avg Long In20 TB
<u>Punting</u> Schmadtke, Ryan	No. Yds Avg Long In20 TB 3 113 37.7 39 0 0	<u>Punting</u> Jacques, A.	No. Yds Avg Long In20 TB 1 30 30.0 30 0 0
Schmadtke, Ryan Punt Returns	3 113 37.7 39 0 0 No. Yards TD Long	Jacques, A. Punt Returns	1 30 30.0 30 0 0 No. Yards TD Long
Schmadtke, Ryan	3 113 37.7 39 0 0	Jacques, A.	1 30 30.0 30 0 0
Schmadtke, Ryan Punt Returns Kick Returns	3 113 37.7 39 0 0 No. Yards TD Long No. Yards TD Long	Jacques, A. Punt Returns Kick Returns	1 30 30.0 30 0 0 No. Yards TD Long No. Yards TD Long
Schmadtke, Ryan Punt Returns Kick Returns Hayles, Rhett Tackles	3 113 37.7 39 0 0 No. Yards TD Long No. Yards TD Long 1 16 0 16 UA-A Total Sacks TFL	Jacques, A. Punt Returns Kick Returns Paul, Kenzy Gaillardetz, X. Tackles	1 30 30.0 30 0 0 No. Yards TD Long No. Yards TD Long 1 18 0 18 1 30 0 30 UA-A Total Sacks TFL
Schmadtke, Ryan Punt Returns Kick Returns Hayles, Rhett Tackles Soper, Grayson	3 113 37.7 39 0 0 No. Yards TD Long No. Yards TD Long 1 16 0 16 UA-A Total Sacks TFL 4-5 6.5 0.0 0.5	Jacques, A. Punt Returns Kick Returns Paul, Kenzy Gaillardetz, X. Tackles Delinois, A.	1 30 30.0 30 0 0 No. Yards TD Long No. Yards TD Long 1 18 0 18 1 30 0 30 UA-A Total Sacks TFL 5-2 6.0 0.0 0.0
Schmadtke, Ryan Punt Returns Kick Returns Hayles, Rhett Tackles Soper, Grayson Daniel, Payne	3 113 37.7 39 0 0 No. Yards TD Long No. Yards TD Long 1 16 0 16 UA-A Total Sacks TFL 4-5 6.5 0.0 0.5 4-3 5.5 0.0 0.0	Jacques, A. Punt Returns Kick Returns Paul, Kenzy Gaillardetz, X. Tackles Delinois, A. Pilon, Thomas	1 30 30.0 30 0 0 No. Yards TD Long No. Yards TD Long 1 18 0 18 1 30 0 30 UA-A Total Sacks TFL 5-2 6.0 0.0 0.0 3-1 3.5 0.0 2.0
Schmadtke, Ryan Punt Returns Kick Returns Hayles, Rhett Tackles Soper, Grayson Daniel, Payne Schmadtke, Ryan	3 113 37.7 39 0 0 No. Yards TD Long No. Yards TD Long 1 16 0 16 UA-A Total Sacks TFL 4-5 6.5 0.0 0.5 4-3 5.5 0.0 0.0 3-5 5.5 0.0 0.0	Jacques, A. Punt Returns Kick Returns Paul, Kenzy Gaillardetz, X. Tackles Delinois, A. Pilon, Thomas Howard, James	1 30 30.0 30 0 0 No. Yards TD Long 1 18 0 18 1 30 0 30 UA-A Total Sacks TFL 5-2 6.0 0.0 0.0 3-1 3.5 0.0 2.0 2-2 3.0 0.0 2.0
Schmadtke, Ryan Punt Returns Kick Returns Hayles, Rhett Tackles Soper, Grayson Daniel, Payne	3 113 37.7 39 0 0 No. Yards TD Long No. Yards TD Long 1 16 0 16 UA-A Total Sacks TFL 4-5 6.5 0.0 0.5 4-3 5.5 0.0 0.0	Jacques, A. Punt Returns Kick Returns Paul, Kenzy Gaillardetz, X. Tackles Delinois, A. Pilon, Thomas	1 30 30.0 30 0 0 No. Yards TD Long No. Yards TD Long 1 18 0 18 1 30 0 30 UA-A Total Sacks TFL 5-2 6.0 0.0 0.0 3-1 3.5 0.0 2.0
Schmadtke, Ryan Punt Returns Kick Returns Hayles, Rhett Tackles Soper, Grayson Daniel, Payne Schmadtke, Ryan Fisher, Gabe Otr Time	3 113 37.7 39 0 0 No. Yards TD Long No. Yards TD Long 1 16 0 16 UA-A Total Sacks TFL 4-5 6.5 0.0 0.5 4-3 5.5 0.0 0.0 3-5 5.5 0.0 0.0 4-2 5.0 1.0 1.0 Scoring Play	Jacques, A. Punt Returns Kick Returns Paul, Kenzy Gaillardetz, X. Tackles Delinois, A. Pilon, Thomas Howard, James Gentle, Carson	No. Yards TD Long No. Yards TD Long 1 18 0 18 1 30 0 30 UA-A Total Sacks TFL 5-2 6.0 0.0 0.0 3-1 3.5 0.0 2.0 2-2 3.0 0.0 2.0 2-2 3.0 1.0 1.0 V-H
Schmadtke, Ryan Punt Returns Kick Returns Hayles, Rhett Tackles Soper, Grayson Daniel, Payne Schmadtke, Ryan Fisher, Gabe Otr Time 1st 02:50	3 113 37.7 39 0 0 No. Yards TD Long No. Yards TD Long 1 16 0 16 UA-A Total Sacks TFL 4-5 6.5 0.0 0.5 4-3 5.5 0.0 0.0 3-5 5.5 0.0 0.0 4-2 5.0 1.0 1.0 Scoring Play MCCALLIE - Gaillardetz, X. 46 yd pass from Riddle, W	Jacques, A. Punt Returns Kick Returns Paul, Kenzy Gaillardetz, X. Tackles Delinois, A. Pilon, Thomas Howard, James Gentle, Carson	1 30 30.0 30 0 0 No. Yards TD Long No. Yards TD Long 1 18 0 18 1 30 0 30 UA-A Total Sacks TFL 5-2 6.0 0.0 0.0 3-1 3.5 0.0 2.0 2-2 3.0 0.0 2.0 2-2 3.0 1.0 1.0 U-H 0 2:14 0 - 7
Schmadtke, Ryan Punt Returns Kick Returns Hayles, Rhett Tackles Soper, Grayson Daniel, Payne Schmadtke, Ryan Fisher, Gabe Otr Time 1st 02:50 2nd 11:55	3 113 37.7 39 0 0 No. Yards TD Long No. Yards TD Long 1 16 0 16 UA-A Total Sacks TFL 4-5 6.5 0.0 0.5 4-3 5.5 0.0 0.0 3-5 5.5 0.0 0.0 4-2 5.0 1.0 1.0 Scoring Play MCCALLIE - Gaillardetz, X. 46 yd pass from Riddle, Will	Jacques, A. Punt Returns Kick Returns Paul, Kenzy Gaillardetz, X. Tackles Delinois, A. Pilon, Thomas Howard, James Gentle, Carson (illiam (Jacques, A. kick), 5-60 iam (Jacques, A. kick), 3-40 1	1 30 30.0 30 0 0 No. Yards TD Long No. Yards TD Long 1 18 0 18 1 30 0 30 UA-A Total Sacks TFL 5-2 6.0 0.0 0.0 3-1 3.5 0.0 2.0 2-2 3.0 0.0 2.0 2-2 3.0 1.0 1.0 V-H 0 2:14 0 - 7 1:04 0 - 14
Schmadtke, Ryan Punt Returns Kick Returns Hayles, Rhett Tackles Soper, Grayson Daniel, Payne Schmadtke, Ryan Fisher, Gabe Otr Time 1st 02:50 2nd 11:55 06:15	3 113 37.7 39 0 0 No. Yards TD Long No. Yards TD Long 1 16 0 16 UA-A Total Sacks TFL 4-5 6.5 0.0 0.5 4-3 5.5 0.0 0.0 3-5 5.5 0.0 0.0 4-2 5.0 1.0 1.0 Scoring Play MCCALLIE - Gaillardetz, X. 46 yd pass from Riddle, Will MBA - Hayles, Rhett 10 yd run (Jacobs	Jacques, A. Punt Returns Kick Returns Paul, Kenzy Gaillardetz, X. Tackles Delinois, A. Pilon, Thomas Howard, James Gentle, Carson (illiam (Jacques, A. kick), 5-60 iam (Jacques, A. kick), 2-19 0:	1 30 30.0 30 0 0 No. Yards TD Long No. Yards TD Long 1 18 0 18 1 30 0 30 UA-A Total Sacks TFL 5-2 6.0 0.0 0.0 3-1 3.5 0.0 2.0 2-2 3.0 0.0 2.0 2-2 3.0 1.0 1.0 V-H 02:14 0 - 7 1:04 0 - 14 50 7 - 14
Schmadtke, Ryan Punt Returns Kick Returns Hayles, Rhett Tackles Soper, Grayson Daniel, Payne Schmadtke, Ryan Fisher, Gabe Otr Time 1st 02:50 2nd 11:55 06:15	3 113 37.7 39 0 0 No. Yards TD Long No. Yards TD Long 1 16 0 16 UA-A Total Sacks TFL 4-5 6.5 0.0 0.5 4-3 5.5 0.0 0.0 3-5 5.5 0.0 0.0 4-2 5.0 1.0 1.0 Scoring Play MCCALLIE - Gaillardetz, X. 46 yd pass from Riddle, Will	Jacques, A. Punt Returns Kick Returns Paul, Kenzy Gaillardetz, X. Tackles Delinois, A. Pilon, Thomas Howard, James Gentle, Carson (illiam (Jacques, A. kick), 5-60 iam (Jacques, A. kick), 3-40 1 ; Wren kick), 2-19 0: Jacques, A. kick), 10-	1 30 30.0 30 0 0 No. Yards TD Long No. Yards TD Long 1 18 0 18 1 30 0 30 UA-A Total Sacks TFL 5-2 6.0 0.0 0.0 3-1 3.5 0.0 2.0 2-2 3.0 0.0 2.0 2-2 3.0 1.0 1.0 V-H 02:14 0 - 7 1:04 0 - 14 50 7 - 14 -58 5:54 7 - 21

2020 Division II Class AAA State Football Playoffs

November 13 - December 3, 2020





Notes:

All times are local time. The top of the bracket will host the Quarterfinal Round. The higher seeded team will host the Semifinal Round. If two schools are the same seed, in even-numbered years the bottom team in the bracket shall be the host team.

Scoring Summary (Final) McCallie vs MUS (Dec 3, 2020 at Cookeville, Tenn.)

McCallie (9-3) vs. MUS (10-3)

Date: Dec 3, 2020 • Site: Cookeville, Tenn. • Stadium: Tucker Stadium

Attendance: 1585

Score by Quarters	1	2	3	4	Total
McCallie	7	14	16	7	44
MUS	0	0	0	0	0

Qtr Time	Scoring Play	V-H
1st 07:16	MCCALLIE - Bellerose, E. 29 yd pass from Rivers, Eric (Conklin, Jack kick), 4-44 0:45	7 - 0
2nd 11:05	MCCALLIE - Rivers, Eric 26 yd run (Conklin, Jack kick), 2-37 0:32	14 - 0
08:50	MCCALLIE - Harris, B.J. 37 yd run (Conklin, Jack kick), 1-37 0:10	21 - 0
3rd 09:54	MCCALLIE - Rivers, Eric 7 yd run (Conklin, Jack kick), 2-23 0:45	28 - 0
09:04	MCCALLIE - TEAM safety	30 - 0
06:10	MCCALLIE - Harris, B.J. 54 yd run (Conklin, Jack kick), 1-56 0:16	37 - 0
4th 09:40	MCCALLIE - Harris, B.J. 5 yd run (Conklin, Jack kick), 10-57 7:32	44 - 0

Kickoff time: 7:07 pm • End of Game: 9:20 pm • Total elapsed time: 2:13

Officials: Referee: Walter Overton; Umpire: Shawn Bullock; Linesman: Jeffrey Walker; Line judge: Jamie Bunch; Back judge: Kelly Woodroof; Field judge: Jaime Martinez;

Side judge: Jeff Schleicher; Center judge: Ward/Humphrey; Temperature: 50 • Wind: SSE7 mph • Weather: Cloudy

Most Outstanding Player: B.J. Harris, McCallie

Team Statistics (Final) McCallie vs MUS (Dec 3, 2020 at Cookeville, Tenn.)

	MCCALLI E	MUS
FIRST DOWNS	23	7
Rushing	13	1
Passing	8	6
Penalty	2	0
NET YARDS RUSHING	234	6
Rushing Attempts	44	20
Average Per Rush	5.3	0.3
Rushing Touchdowns	5	0
Yards Gained Rushing	262	44
Yards Lost Rushing	28	38
NET YARDS PASSING	144	91
Completions-Attempts-Int	9-17-1	7-22-5
Average Per Attempt	8.5	4.1
Average Per Completion	16.0	13.0
Passing Touchdowns	1	0
TOTAL OFFENSE YARDS	378	97
Total offense plays	61	42
Average Gain Per Play	6.2	2.3
Fumbles: Number-Lost	3-0	1-0
Penalties: Number-Yards	2-19	5-40
PUNTS-YARDS	1-64	4-123
Average Yards Per Punt	64.0	30.8
Net Yards Per Punt	64.0	30.2
Inside 20	1	0
50+ Yards	1	0
Touchbacks	0	0
Fair catch	0	1
KICKOFFS-YARDS	7-408	2-93
Average Yards Per Kickoff	58.3	46.5
Net Yards Per Kickoff	41.1	40.5
Touchbacks	41.1	40.5
Fair Catch Yards	0	0
Punt returns: Number-Yards-TD	1-2-0	0-0-0
	2.0	0.0
Average Per Return Kickoff returns: Number-Yds-TD	2-12-0	0.0
	6.0	0.0
Average Per Return		
Interceptions: Number-Yds-TD	5-41-0	1-5-0
Fumble Returns: Number-Yds-TD	0-0-0	0-0-0
Miscellaneous Yards	0	0 16:17
Possession Time	31:43	
1st Quarter	9:09	2:51
2nd Quarter	5:45	6:15
3rd Quarter	7:55	4:05
4th Quarter	8:54	3:06
Third-Down Conversions	6 of 11	2 of 9
Fourth-Down Conversions	2 of 3	0 of 1
Red-Zone Scores-Chances	2-4	0-1
Touchdowns	2-4	0-1
Field goals	0-4	0-1
Sacks By: Number-Yards	3-25	3-13
PAT Kicks	6-6	0-0
Field Goals	0-0	0-0
Points off turnovers	21	0

Individual Statistics (Final) McCallie vs MUS (Dec 3, 2020 at Cookeville, Tenn.)

McCallie	MUS
----------	-----

Rushing Harris, B.J. Rivers, Eric Scott, Damian Breedlove, A. Riddle, William Totals	No. Gain Loss Net TD Lg Avg 24 179 6 173 3 37 7.2 7 54 3 51 2 26 7.3 7 20 0 20 0 5 2.9 2 6 4 2 0 6 1.0 4 3 15 -12 0 2 -3.0 44 262 28 234 5 37 5.3	Rushing Barnes, Hunter Coffman, Alex Goodwin, C. Shy, Edwin Hamsley, George Totals	No. Gain Loss Net TD Lg Avg 10 34 8 26 0 15 2.6 1 4 0 4 0 4 4.0 4 4 1 3 0 3 0.8 1 2 0 2 2 2.0 4 0 29 -29 0 0 -7.2 20 44 38 6 0 15 0.3
Passing Riddle, William Rivers, Eric Totals	C-A-I Yds TD Long Sack 8-15-1 115 0 27 2 1-2-0 29 1 29 1 9-17-1 144 1 29 3	Passing Shy, Edwin Hamsley, George Aitken, Stryker Totals	C-A-I Yds TD Long Sack 7-19-4 91 0 24 0 0-2-0 0 0 0 3 0-1-1 0 0 0 0 7-22-5 91 0 24 3
Receiving Osa, Jose Bellerose, E. Rivers, Eric Harris, B.J. Robinson, Nic Totals	No. Yards TD Long 3 39 0 16 2 56 1 29 2 31 0 19 1 12 0 12 1 6 0 6 9 144 1 29	Receiving Shoaf, Clarkson Burnett, Drew Owen, Mac Totals	No. Yards TD Long 3 44 0 24 2 27 0 14 2 20 0 10 7 91 0 24
Punting Conklin, Jack Totals	No. Yds Avg Long In20 TB 1 64 64.0 64 1 0 1 64 64.0 64 1 0	Punting Nichols, C. Totals	No. Yds Avg Long In20 TB 4 123 30.8 35 0 0 4 123 30.8 35 0 0
Returns Rivers, Eric Harris, B.J. Tessmann, J. Paul, Kenzy May, Michael Totals	Punt Kickoff Intercept No Yds Lg No Yds Lg No Yds Lg 1 2 2 0 0 0 0 0 0 0 0 0 1 4 0 0 0 0 0 0 0 0 0 0 0 1 0	Returns Young, Tylyn Totals	Punt Kickoff Intercept No Yds Lg No Yds Lg No Yds Lg 0 0 0 0 1 5 5 0 0 0 0 0 1 5 5
Field goals	Qtr Time Dist Result	Field goals	Qtr Time Dist Result
Kickoffs Conklin, Jack	No. Yards Avg TB OB 7 408 58.3 6 1	Kickoffs Howard, George	No. Yards Avg TB OB 2 93 46.5 0 0
All-purpose Harris, B.J. Rivers, Eric Bellerose, E. Osa, Jose	Run Rcv KR PR IR Total 173 12 4 0 0 189 51 31 0 2 0 84 0 56 0 0 0 56 0 39 0 0 0 39	All-purpose Shoaf, Clarkson Burnett, Drew Barnes, Hunter Owen, Mac	Run Rcv KR PR IR Total 0 44 0 0 0 44 0 27 0 0 0 27 26 0 0 0 0 26 0 20 0 0 0 20

FUMBLES: McCallie-Harris, B.J. 2-0; Riddle, William 1-0. MUS-Hamsley, George 1-0.

Defensive Statistics (Final) McCallie vs MUS (Dec 3, 2020 at Cookeville, Tenn.)

# McCallie	Solo	Δst	Total	Sacks-Yds	TFL-Yds	FF	FR-Yds	Int-Yds	BrUp	Blks	QBH
19 Plunkett, M.	3	2	4.0	2.0-14	2.0-14		-	-	- Di OP	- -	1
26 Crowder, Aaron	3	2	4.0	-	1.5-1	_	-	_	-	_	-
1 Paul, Kenzy	3	1	3.5	-	-	_	-	1-0	1	_	_
7 Burns, Jackson	2	2	3.0	-	0.5-1	_	-	-	-	-	_
17 Tessmann, J.	1	2	2.0	-	-	-	-	2-19	1	_	_
27 Robinson, Nic	1	1	1.5	-	1.0-7	-	-	-	-	-	_
11 Rivers, Eric	1	1	1.5	-	-	-	-	-	2	-	-
33 Manning, Chase	1	1	1.5	-	-	-	-	-	-	-	-
9 May, Michael	1	0	1.0	-	-	-	-	2-22	1	-	-
80 Osa, Jose	1	0	1.0	-	-	-	-	-	-	-	-
81 Gentle, Carson	0	2	1.0	1.0-11	1.0-11	-	-	-	1	-	-
13 Polen, Adam	0	2	1.0	-	-	-	-	-	-	-	-
41 Williams, Jay	0	1	0.5	-	-	-	-	-	-	-	-
15 McAdams, J.	0	1	0.5	-	-	-	-	-	-	-	-
T TEAM	0	0	0.0	-	-	-	-	-	-	-	
Totals	17	18	26.0	3.0-25	6.0-34	0	0-0	5-41	6	0	1
# MUS	Solo	Ast		Sacks-Yds	TFL-Yds	FF	FR-Yds	Int-Yds	BrUp	Blks	QBH
33 Allen, Elliot	12	3	13.5	1.0-3	2.0-7	-	-	-	-	-	1
10 Perkins, V.	5	2	6.0	-	-	-	-	-	1	-	-
34 Dickinson, M.	3	2	4.0	-	2.0-6	-	-	-	-	-	-
39 Ring, Colby	2	4	4.0	1.0-3	1.0-3	-	-	-	1	-	-
46 Campbell, C.	3	0	3.0	-	-	-	-	-	-	-	-
6 Lewis, Roderic	2	1	2.5	-	-	-	-	-	1	-	-
23 Rogers, Jack	1	3	2.5	-	-	-	-	-	-	-	-
17 Hogan, J.	2	0	2.0	-	-	-	-	-	-	-	-
2 Helton, Jordan	1	1	1.5	1.0-7	1.0-7	1	-	-	-	-	-
14 McDaniel, Will	1	1	1.5	-	-	-	-	-	-	-	-
3 Young, Tylyn	1	0	1.0	-	-	-	-	1-5	-	-	-
1 Burnett, Drew	1	0	1.0	-	-	-	-	-	-	-	-
82 Temme, Rhodes	1	0	1.0	-	-	-	-	-	-	-	-
60 Stutts, Dion	1	0	1.0	-	-	-	-	-	-	-	-
32 Ryan, Jack	1	0	1.0	-	-	-	-	-	-	-	-
13 Owen, Mac	1	0	1.0	-	-	-	-	-	-	-	-
11 Shy, Edwin	1	0	1.0	-	-	-	-	-	-	-	-
25 Stewart, Nash	0	2	1.0	-	-	-	-	-	-	-	-
40 Dowdle, Austin	0	2	1.0	-	-	-	-	-	-	-	1
72 Galler, N.	0	1	0.5	-	-	-	-	-	-	-	-
Totals	39	22	50.0	3.0-13	6.0-23	1	0-0	1-5	3	0	2

Drive Chart (By Team) (Final) McCallie vs MUS (Dec 3, 2020 at Cookeville, Tenn.)

		Drive Started				Drive	e Ended	Consum	ned
Team C	2tr	Spot	Time	Obtained	Spot	Time	How lost	PI - Yds	TOP
MCCALLI 1	st	M16	12:00	Kickoff	M32	08:54	Punt	5 - 16	3:06
MCCALLI		U44	08:01	Punt	U00	07:16	*TOUCHDOWN	4 - 44	0:45
MCCALLI		M49	05:40	Interception	U23	00:22	Interception	11 - 28	5:18.
MCCALLI 2	2nd	U37	11:37	Punt	U00	11:05	*TOUCHDOWN	2 - 37	0:32
MCCALLI		U37	09:00	Interception	U00	08:50	*TOUCHDOWN	1 - 37	0:10
MCCALLI		M24	05:03	Interception	M46	00:00	End of half	11 - 22	5:03
MCCALLI 3	Brd	U23	10:39	Interception	U00	09:54	*TOUCHDOWN	2 - 23	0:45 .
MCCALLI		M43	08:58	Kickoff	U30	07:22	Downs	5 - 27	1:36
MCCALLI		M44	06:26	Punt	U00	06:10	*TOUCHDOWN	1 - 56	0:16
MCCALLI		M43	05:12	Interception	U00	09:40	*TOUCHDOWN	10 - 57	7:32 .
MCCALLI 4	ŀth	M48	06:34	Punt	U15	00:00	End of half	9 - 37	6:34 .

	1st	2nd	3rd	4th	1st	2nd	
McCallie	Qtr	Qtr	Qtr	Qtr	Half	Half	Total
Time of possession	09:09	05:45	07:55	08:54	14:54	16:49	31:43
3rd down conversions	2-4	3-3	0-2	1-2	5-7	1-4	6-11
Average field position	M40	M50	U49	M48	M45	U49	M47
4th down conversions	0-0	0-0	1-2	1-1	0-0	2-3	2-3

Drive Started						Driv	e Ended	Consum	ned
Team	Qtr	Spot	Time	Obtained	Spot	Time	How lost	PI - Yds	TOP
MUS	1st	U04	08:54	Punt	U11	08:01	Punt	3 - 7	0:53
MUS		U20	07:16	Kickoff	U47	05:40	Interception	5 - 27	1:36
MUS		U15	00:22	Interception	U06	11:37	Punt	3 - (9)	0:45
MUS	2nd	U20	11:05	Kickoff	U35	09:00	Interception	5 - 15	2:05
MUS		U35	08:50	Kickoff	MO3	05:03	Interception	10 - 62	3:47 .
MUS	3rd	U20	12:00	Kickoff	U19	10:39	Interception	6 - (1)	1:21
MUS		U20	09:54	Kickoff	U00	09:04	*SAFETY	3 - (20)	0:50
MUS		U30	07:22	Downs	U29	06:26	Punt	3 - (1)	0:56
MUS		U20	06:10	Kickoff	U20	05:12	Interception	1 - 0	0:58
MUS	4th	U20	09:40	Kickoff	U22	06:34	Punt	3 - 2	3:06

	1st	2nd	3rd	4th	1st	2nd	
MUS	Qtr	Qtr	Qtr	Qtr	Half	Half	Total
Time of possession	02:51	06:15	04:05	03:06	09:06	07:11	16:17
3rd down conversions	1-2	1-3	0-3	0-1	2-5	0-4	2-9
Average field position	U13	U27	U22	U20	U18	U22	U20
4th down conversions	0-0	0-1	0-0	0-0	0-1	0-0	0-1

Drive Chart (By Quarter) (Final) McCallie vs MUS (Dec 3, 2020 at Cookeville, Tenn.)

Drive Started					Drive	Consum	ned		
Team	Qtr	Spot	Time	Obtained	Spot	Time	How lost	PI - Yds	TOP
MCCALLI	1st	M16	12:00	Kickoff	M32	08:54	Punt	5 - 16	3:06
MUS		U04	08:54	Punt	U11	08:01	Punt	3 - 7	0:53
MCCALLI		U44	08:01	Punt	UOO	07:16	*TOUCHDOWN	4 - 44	0:45
MUS		U20	07:16	Kickoff	U47	05:40	Interception	5 - 27	1:36
MCCALLI		M49	05:40	Interception	U23	00:22	Interception	11 - 28	5:18 .
MUS		U15	00:22	Interception	U06	11:37	Punt	3 - (9)	0:45
MCCALLI	2nd	U37	11:37	Punt	UOO	11:05	*TOUCHDOWN	2 - 37	0:32
MUS		U20	11:05	Kickoff	U35	09:00	Interception	5 - 15	2:05
MCCALLI		U37	09:00	Interception	UOO	08:50	*TOUCHDOWN	1 - 37	0:10
MUS		U35	08:50	Kickoff	MO3	05:03	Interception	10 - 62	3:47.
MCCALLI		M24	05:03	Interception	M46	00:00	End of half	11 - 22	5:03
MUS	3rd	U20	12:00	Kickoff	U19	10:39	Interception	6 - (1)	1:21
MCCALLI		U23	10:39	Interception	U00	09:54	*TOUCHDOWN	2 - 23	0:45 .
MUS		U20	09:54	Kickoff	U00	09:04	*SAFETY	3 - (20)	0:50
MCCALLI		M43	08:58	Kickoff	U30	07:22	Downs	5 - 27	1:36
MUS		U30	07:22	Downs	U29	06:26	Punt	3 - (1)	0:56
MCCALLI		M44	06:26	Punt	UOO	06:10	*TOUCHDOWN	1 - 56	0:16
MUS		U20	06:10	Kickoff	U20	05:12	Interception	1 - 0	0:58
MCCALLI		M43	05:12	Interception	U00	09:40	*TOUCHDOWN	10 - 57	7:32 .
MUS	4th	U20	09:40	Kickoff	U22	06:34	Punt	3 - 2	3:06
MCCALLI		M48	06:34	Punt	U15	00:00	End of half	9 - 37	6:34 .

Play-by-Play Summary (1st quarter) McCallie vs MUS (Dec 3, 2020 at Cookeville, Tenn.)

Captains: MUS Edwin Shy; McCallie John David Tessmann McCallie wins toss & will receive; McCallie defends south goal 1-10 Mccallie 40 MUS ball on MUS40. Howard, George kickoff 52 yards to the MCCALLIE8, May, Michael return 8 yards to the MCCALLIE16 (Campbell, C.). 1-10 Mccallie 16 Clock 11:52. 1-10 Mccallie 16 Harris, B.J. rush for 8 yards to the MCCALLIE24 (Hogan, J.). Mccallie 24 Harris, B.J. rush for 3 yards to the MCCALLIE27, 1ST DOWN MCCALLIE (Ryan, Jack). R1 2-2 1-10 Mccallie 27 Rivers, Eric rush for 4 yards to the MCCALLIE31 (Allen, Elliot). 2-6 Mccallie 31 Harris, B.J. rush for 1 yard to the MCCALLIE32 (Stewart, Nash; Ring, Colby) Mccallie 32 Harris, B.J. rush for no gain to the MCCALLIE32, fumble by Harris, B.J. recovered by 3-5 MCCALLIE Harris, B.J. at MCCALLIE32. Mccallie 32 4-5 Conklin, Jack punt 64 yards to the MUS4, downed. 5 plays, 16 yards, 3:06 MUS drive start at 08:54. 1-10 MUS 04 Barnes, Hunter rush for 7 yards to the MUS11 (Crowder, Aaron). 2-3 MUS 11 Shy, Edwin pass incomplete to Burnett, Drew (May, Michael). 3-3 MUS 11 Shy, Edwin pass incomplete to Burnett, Drew. MUS 11 4-3 Nichols, C. punt 35 yards to the MUS46, Rivers, Eric return 2 yards to the MUS44 (Perkins, V.). 3 plays, 7 yards, 0:53 MCCALLIE drive start at 08:01. 1-10 MUS 44 Riddle, William rush for 2 yards to the MUS42 (Allen, Elliot; Dickinson, M.). Riddle, William pass incomplete to Rivers, Eric (Ring, Colby). 2-8 MUS 42 Riddle, William pass complete to Osa, Jose for 13 yards to the MUS29, 1ST DOWN MCCALLIE, Р2 MUS 42 3-8 out-of-bounds (Hogan, J.). 1-10 MUS 29 Rivers, Eric pass complete to Bellerose, E. for 29 yards to the MUSO, 1ST DOWN MCCALLIE, Р3 TOUCHDOWN, clock 07:16. Conklin, Jack kick attempt good. MUS 03 McCallie 7, MUS 0 4 plays, 44 yards, 0:45 Conklin, Jack kickoff 60 yards to the MUSO, touchback. MUS drive start at 07:16. 1-10 MUS 20 Barnes, Hunter rush for no gain to the MUS20 (Manning, Chase). 2-10 MUS 20 Shy, Edwin pass incomplete to Owen, Mac. 3-10 MUS 20 Shy, Edwin pass complete to Burnett, Drew for 13 yards to the MUS33, 1ST DOWN MUS (Polen, P1 Adam; Robinson, Nic). 1-10 MUS 33 Shy, Edwin pass complete to Burnett, Drew for 14 yards to the MUS47, 1ST DOWN MUS (Paul, Р2 Kenzy; Polen, Adam). 1-10 MUS 47 Shy, Edwin pass intercepted by Tessmann, J. at the MCCALLIE49, Tessmann, J. return 0 yards to the MCCALLIE49, QB hurry by Plunkett, M. (Gentle, Carson). 5 plays, 27 yards, 1:36 MCCALLIE drive start at 05:40. Riddle, William pass incomplete to Rivers, Eric. 1-10 Mccallie 49 2-10 Mccallie 49 Riddle, William pass complete to Osa, Jose for 10 yards to the MUS41, 1ST DOWN MCCALLIE P4 (Perkins, V.). 1-10 MUS 41 Riddle, William pass incomplete to Rivers, Eric (Lewis, Roderic). 2-10 MUS 41 Harris, B.J. rush for 2 yards to the MUS39 (Allen, Elliot). 3-8 MUS 39 Rivers, Eric rush for 11 yards to the MUS28, 1ST DOWN MCCALLIE (Ring, Colby). R5 1-10 MUS 28 Harris, B.J. rush for 3 yards to the MUS25 (Allen, Elliot). Harris, B.J. rush for 8 yards to the MUS17, 1ST DOWN MCCALLIE (Allen, Elliot). 2-7 MUS 25 R6 1-10 MUS 17 1st and 10. 1-10 MUS 17 Rivers, Eric rush for 4 yards to the MUS13 (Helton, Jordan; Ring, Colby). 2-6 MUS 13 Riddle, William sacked for loss of 7 yards to the MUS20 (Helton, Jordan), fumble by Riddle, William recovered by MCCALLIE Riddle, William at MUS25. 3-18 MUS 25 Timeout McCallie, clock 00:54. 3-18 MUS 25 Riddle, William sacked for loss of 3 yards to the MUS28 (Allen, Elliot), PENALTY MUS face mask 5 yards to the MUS23. 3-16 MUS 23 3rd and 16. 3-16 MUS 23 Riddle, William pass intercepted by Young, Tylyn at the MUS10, Young, Tylyn return 5 yards to the MUS15 (Osa, Jose). 11 plays, 28 yards, 5:18 MUS drive start at 00:22. 1-10 MUS 15 Hamsley, George pass incomplete to Owen, Mac. Hamsley, George sacked for loss of 6 yards to the MUS9 (Plunkett, M.; Gentle, Carson). 2-10 MUS 15

END OF 1st QUARTER: McCallie 7, MUS 0

Play-by-Play Summary (1st quarter) McCallie vs MUS (Dec 3, 2020 at Cookeville, Tenn.)

		Time		1st D	owns	;	Convers	sions			
Quarter Summary	Score	Poss	R	Р	Χ	Т	3rd	4th	Rushing	Passing	Penalties
McCallie	7	09:09	3	3	0	6	2-4	0-0	13-31	3-7-1-52	0-0
MUS	0	02:51	0	2	0	2	1-2	0-0	3-1	2-7-1-27	1-5

Quickie Statistics (1st quarter) McCallie vs MUS (Dec 3, 2020 at Cookeville, Tenn.)

Score

FIRST DOWNS

RUSHES-YARDS (NET)

TOTAL OFFENSE PLAYS-YARDS

PASSING YDS (NET)

Passes Att-Comp-Int

Fumble Returns-Yards

Kickoff Returns-Yards

Punts (Number-Avg)

Interception Returns-Yards

Punt Returns-Yards

MCCALLIE

7

6

52

13-31

7-3-1

20-83

0-0

1-2

1-8

1-0

1-64.0

MUS

0 2

3-1

27 7-2-1

10-28

0-0

0-0

0-0

1-5

7 - 0

1-35.0

	Fumbles-Lost	2-0	0-0	
	Penalties-Yards	0-0	1-5	
	Possession Time	09:09	02:51	
	Third-Down Conversions	2 of 4	1 of 2	
	Fourth-Down Conversions	0 of 0	0 of 0	
	Todi til Bowii conversions	0 01 0	0 01 0	
McCallie		MUS		
Rushing	No. Gain Loss Net TD Lg Avg	Rushing	No. Gain Loss Net TD	Lg Avg
Harris, B.J.	7 25 0 25 0 8 3.6	Barnes, Hunter	2 7 0 7 0	7 3.5
Rivers, Eric	3 19 0 19 0 11 6.3	Hamsley, George	1 0 6 -6 0	0 -6.0
Riddle, William	3 2 15 -13 0 2 -4.3			
Passing	C-A-I Yds TD Long Sack	Passing	C-A-I Yds TD Lo	ng Sack
Riddle, William	2-6-1 23 0 13 2	Shy, Edwin	2-6-1 27 0	14 0
Rivers, Eric	1-1-0 29 1 29 0	Hamsley, George	0-1-0 0 0	0 1
Receiving	No. Yards TD Long	Receiving	No Yards TD Lond	'n
Osa, Jose	No. Yards TD Long 2 23 0 13	Burnett, Drew	No. Yards TD Long 2 27 0 14	<u>1</u> 1
Bellerose, E.	1 29 1 29			
Dtlm.m	No. Wels Assert Lance Lance TD	D the ex	NI-	L-20 TD
Punting Conklin, Jack	No. Yds Avg Long In20 TB 1 64 64.0 64 1 0	<u>Punting</u> Nichols, C.	No. Yds Avg Long 1 35 35.0 35	1n20 TB 0 0
CONKINI, Jack	1 64 64.0 64 1 0	MICHOIS, C.	1 35 35.0 35	0 0
Punt Returns	No. Yards TD Long	Punt Returns	No. Yards TD Long	1
Rivers, Eric	No. Yards TD Long 1 2 0 2		.,	_
Kick Returns	No. Yards TD Long	Kick Returns	No. Yards TD Long	1
May, Michael	1 8 0 8	- THORT HOUSE		<u>L</u>
Tackles	UA-A Total Sacks TFL	Tackles	UA-A Total Sacks	TFL
Crowder, Aaron	UA-A Total Sacks TFL 1-0 1.0 0.0 0.0	Allen, Elliot	UA-A Total Sacks 5-1 5.5 1.0	1.0
Manning, Chase	1-0 1.0 0.0 0.0	Perkins, V.	2-0 2.0 0.0	0.0
Osa, Jose	1-0 1.0 0.0 0.0	Hogan, J.	2-0 2.0 0.0	0.0
Polen, Adam	0-2 1.0 0.0 0.0	Ring, Colby	1-2 2.0 0.0	0.0
a		5 5		
Otr Time	Scoring Play	(0 11 1 11 1) 4 44 0		<u>V-H</u>

MCCALLIE - Bellerose, E. 29 yd pass from Rivers, Eric (Conklin, Jack kick), 4-44 0:45

07:16

Play-by-Play Summary (2nd quarter) McCallie vs MUS (Dec 3, 2020 at Cookeville, Tenn.)

3-16 MUS	S 09 Start of 2nd quarter, clock 12:00.	
3-16 MUS	Hamsley, George sacked for loss of 3 yards to the MUS6 (Plunkett, M.), PENALTY MUS	
	holding declined.	
4-19 MUS	5 06 Nichols, C. punt 31 yards to the MUS37, out-of-bounds. 3 plays, minus 9 yards, 0:45	
MCCALLIE drive		
1-10 MUS 37	, , , , , , , , , , , , , , , , , , , ,	R7 R8
1-10 MUS 26 1-G MUS 03	Rivers, Eric rush for 26 yards to the MUSO, 1ST DOWN MCCALLIE, TOUCHDOWN, clock 11:05. Conklin, Jack kick attempt good.	KÖ
1 6 11166 66	McCallie 14, MUS 0	
	2 plays, 37 yards, 0:32	
MIC duite of out	Conklin, Jack kickoff 60 yards to the MUSO, touchback.	
MUS drive start 1-10 MUS		
2-6 MUS		
3-5 MUS		Р3
	out-of-bounds (Paul, Kenzy).	
1-10 MUS		
2-10 MUS		
	the MUS37 (Owen, Mac) (Paul, Kenzy). 5 plays, 15 yards, 2:05	
MCCALLIE drive		
1-10 MUS 37	Timeout McCallie, clock 09:00.	
1-10 MUS 37	· · · · · · · · · · · · · · · · · · ·	R9
1-G MUS 03	Conklin, Jack kick attempt good. McCallie 21, MUS 0	
	1 play, 37 yards, 0:10	
	Conklin, Jack kickoff 48 yards to the MUS12, out-of-bounds, MUS ball on MUS35.	
MUS drive start		
1-10 MUS		
2-4 MUS		R4
1-10 Mcc 2-10 Mcc		P5
2 10 111001	out-of-bounds (Paul, Kenzy).	
1-10 Mcc		
2-9 Mcc	J,	P6
1 C Man	out-of-bounds.	
	allie 05 Goodwin, C. rush for 3 yards to the MCCALLIE2 (Rivers, Eric; Tessmann, J.). allie 02 Goodwin, C. rush for loss of 1 yard to the MCCALLIE3 (Burns, Jackson; Crowder, Aaron).	
	allie 03 Shy, Edwin pass incomplete to Shoaf, Clarkson.	
	allie 03 Timeout MUS, clock 05:14.	
4-G Mcc	allie 03 Shy, Edwin pass intercepted by Tessmann, J. at the MCCALLIE5, Tessmann, J. return 19	
	yards to the MCCALLIE24 (Shy, Edwin).	
MCCALLIE drive	10 plays, 62 yards, 3:47	
1-10 Mccallie		
2-12 Mccallie		
3-15 Mccallie		P10
4 40 14 11	MCCALLIE, out-of-bounds.	
1-10 Mccallie 2-9 Mccallie		
3-8 Mccallie		P11
o o modamo	MCCALLIE, out-of-bounds (Dickinson, M.).	
1-10 MUS 48	Harris, B.J. rush for loss of 4 yards to the MCCALLIE48 (Allen, Elliot).	
2-14 Mccallie		
3-8 MUS 46	(Allen, Elliot). Harris, B.J. rush for 9 yards to the MUS37, 1ST DOWN MCCALLIE (Rogers, Jack).	R12
1-10 MUS 37	Harris, B.J. rush for no gain to the MUS37 (Dickinson, M.), PENALTY MCCALLIE illegal	K I Z
1 10 11100 07	motion 5 yards to the MUS42, NO PLAY.	
1-15 MUS 42	Riddle, William pass complete to Osa, Jose for 14 yards to the MUS28 (Lewis, Roderic),	
	PENALTY MCCALLIE holding (Gentle, Jack) 14 yards to the MCCALLIE44, NO PLAY.	
1-29 Mccallie		
2-29 Mccallie	44 Harris, B.J. rush for 2 yards to the MCCALLIE46 (Allen, Elliot). End of half, clock 00:00.	
	11 place 22 yards 5-22	

Play-by-Play Summary (2nd quarter) McCallie vs MUS (Dec 3, 2020 at Cookeville, Tenn.)

		Time		1st D	owns	5	Conver	sions			
Quarter Summary	Score	Poss	R	Р	Χ	Т	3rd	4th	Rushing	Passing	Penalties
McCallie	14	05:45	4	2	0	6	3-3	0-0	10-78	3-4-0-37	2-19
MUS	0	06:15	1	3	0	4	1-3	0-1	9-20	4-7-2-54	0-0

Quickie Statistics (Halftime) McCallie vs MUS (Dec 3, 2020 at Cookeville, Tenn.)

	MCCALLI E	MUS
Score	21	0
FIRST DOWNS	12	6
RUSHES-YARDS (NET)	23-109	12-21
PASSING YDS (NET)	89	81
Passes Att-Comp-Int	11-6-1	14-6-3
TOTAL OFFENSE PLAYS-YARDS	34-198	26-102
Fumble Returns-Yards	0-0	0-0
Punt Returns-Yards	1-2	0-0
Kickoff Returns-Yards	1-8	0-0
Interception Returns-Yards	3-30	1-5
Punts (Number-Avg)	1-64.0	2-33.0
Fumbles-Lost	2-0	0-0
Penalties-Yards	2-19	1-5
Possession Time	14:54	09:06
Third-Down Conversions	5 of 7	2 of 5
Fourth-Down Conversions	0 of 0	0 of 1
MU	JS	

McCallie Rushing Harris, B.J. Rivers, Eric Riddle, William	No. Gain Loss Net TD Lg Avg 14 85 6 79 1 37 5.6 5 45 3 42 1 26 8.4 4 3 15 -12 0 2 -3.0	MUS Rushing Barnes, Hunter Goodwin, C. Hamsley, George	No. Gain Loss Net TD 6 27 0 27 0 4 4 1 3 0 2 0 9 -9 0	15 4.5 3 0.8
Passing Riddle, William Rivers, Eric	C-A-I Yds TD Long Sack 5-10-1 60 0 19 2 1-1-0 29 1 29 1	Passing Shy, Edwin Hamsley, George		ong Sack 24 0 0 2
Receiving Osa, Jose Bellerose, E. Rivers, Eric Harris, B.J.	No. Yards TD Long 2 23 0 13 1 29 1 29 1 19 0 19 1 12 0 12	Receiving Shoaf, Clarkson Burnett, Drew Owen, Mac	No. Yards TD Long 3 44 0 24 2 27 0 14 1 10 0 10	4 4
Punting Conklin, Jack	No. Yds Avg Long In20 TB 1 64 64.0 64 1 0	Punting Nichols, C.	No. Yds Avg Long 2 66 33.0 35	In20 TB 0 0
Punt Returns Rivers, Eric	No. Yards TD Long 1 2 0 2	Punt Returns	No. Yards TD Long	1
Kick Returns May, Michael	No. Yards TD Long 1 8 0 8	Kick Returns	No. Yards TD Long	1
Tackles Plunkett, M. Paul, Kenzy Burns, Jackson Crowder, Aaron	UA-A Total Sacks TFL 2-1 2.5 1.5 1.5 2-1 2.5 0.0 0.0 2-1 2.5 0.0 0.5 2-1 2.5 0.0 0.5 2-1 2.5 0.0 0.5	Tackles Allen, Elliot Ring, Colby Dickinson, M. Perkins, V.	UA-A Total Sacks 9-1 9.5 1.0 2-2 3.0 1.0 2-2 3.0 0.0 2-0 2.0 0.0	TFL 2.0 1.0 1.0 0.0
Otr Time 1st 07:16 2nd 11:05 08:50	Scoring Play MCCALLIE - Bellerose, E. 29 yd pass from Rivers, Eric MCCALLIE - Rivers, Eric 26 yd run (Conl MCCALLIE - Harris, B.J. 37 yd run (Conl	klin, Jack kick), 2-37	7 0:32	V-H 7 - 0 14 - 0 21 - 0

Play-by-Play Summary (3rd quarter) McCallie vs MUS (Dec 3, 2020 at Cookeville, Tenn.)

3-27 Mccallie 46 MUS drive start at 7 1-10 MUS 20 2-8 MUS 22 1-10 MUS 32 1-18 MUS 24 1-18 MUS 24 2-18 MUS 24 3-18 MUS 24 3-18 MUS 24 3-23 MUS 19	Shy, Edwin rush for 2 yards to the MUS22 (Tessmann, J.; Crowder, Aaron). Shy, Edwin pass complete to Owen, Mac for 10 yards to the MUS32, 1ST DOWN MUS (Tessmann, J.).	P7
MCCALLIE drive sta	ort at 10:39.	540
1-10 MUS 23 1-G MUS 07	Riddle, William pass complete to Osa, Jose for 16 yards to the MUS7, 1ST DOWN MCCALLIE (Lewis, Roderic). Rivers, Eric rush for 7 yards to the MUS0, TOUCHDOWN, clock 09:54.	P13
1-G MUS 03	Conklin, Jack kick attempt good.	
	McCallie 28, MUS 0 2 plays, 23 yards, 0:45	
	Conklin, Jack kickoff 60 yards to the MUSO, touchback.	
MUS drive start at 0 1-10 MUS 20 2-10 MUS 20 3-14 MUS 16	109:54. Hamsley, George pass incomplete to Burnett, Drew. Hamsley, George rush for loss of 4 yards to the MUS16, fumble by Hamsley, George recovered by MUS Hamsley, George at MUS16.	
	McCallie 30, MUS 0	
	3 plays, minus 20 yards, 0:56 Howard, George kickoff 41 yards to the MCCALLIE39, Harris, B.J. return 0 yards to the MCCALLIE39, fumble by Harris, B.J. recovered by MCCALLIE McAdams, J. at MCCALLIE43. art at 08:58, MCCALLIE ball on MCCALLIE43. Riddle, William pass complete to Bellerose, E. for 27 yards to the MUS30, 1ST DOWN MCCALLIE (Perkins, V.). Riddle, William pass incomplete to Osa, Jose. Harris, B.J. rush for no gain to the MUS30 (Allen, Elliot). Timeout McCallie, clock 07:38. Rivers, Eric pass incomplete to May, Michael (Perkins, V.). Riddle, William pass incomplete to Osa, Jose, QB hurry by Allen, Elliot, QB hurry by Dowdle, Austin.	P14
MUS drive start at (, y y	
1-10 MUS 30 2-11 MUS 29 3-11 MUS 29 4-11 MUS 29	Barnes, Hunter rush for loss of 1 yard to the MUS29 (Crowder, Aaron). Shy, Edwin pass incomplete to Owen, Mac (Rivers, Eric). Shy, Edwin pass incomplete to Barnes, Hunter (Tessmann, J.). Nichols, C. punt 27 yards to the MCCALLIE44, downed. 3 plays, minus 1 yard, 0:56	
MCCALLIE drive sta 1-10 Mccallie 44 1-10 Mccallie 44	Timeout McCallie, clock 06:26. Rivers, Eric rush for 2 yards to the MCCALLIE46, Harris, B.J. for 54 yards to the MUSO, 1ST DOWN MCCALLIE, TOUCHDOWN, clock 06:10.	R15
1-G MUS 03	Conklin, Jack kick attempt good.	
	McCallie 37, MUS 0	
MUS drive start at (1-10 MUS 20	Aitken, Stryker pass intercepted by Paul, Kenzy at the MCCALLIE43, Paul, Kenzy return 0 yards to the MCCALLIE43. 1 play, O yards, 0:58	
MCCALLIE drive sta 1-10 Mccallie 43	Riddle, William pass complete to Rivers, Eric for 12 yards to the MUS45, 1ST DOWN MCCALLIE (Perkins, V.).	P16
1-10 MUS 45 2-4 MUS 39 1-10 MUS 34 2-6 MUS 30	Harris, B.J. rush for 6 yards to the MUS39 (Lewis, Roderic). PENALTY MUS encroachment (Ryan, Jack) 5 yards to the MUS34, 1ST DOWN MCCALLIE. Harris, B.J. rush for 4 yards to the MUS30 (Perkins, V.; Rogers, Jack). Harris, B.J. rush for no gain to the MUS30 (Lewis, Roderic; Ring, Colby).	X17

Play-by-Play Summary (3rd quarter) McCallie vs MUS (Dec 3, 2020 at Cookeville, Tenn.)

Harris, B.J. rush for 4 yards to the MUS26 (Rogers, Jack; Dowdle, Austin). Harris, B.J. rush for 3 yards to the MUS23, 1ST DOWN MCCALLIE (Allen, Elliot). 3-6 MUS 30

MUS 26

R18

END OF 3rd QUARTER:	McCallie 37	MUSO
LIND OF STA COARTER.	Wiccarric 37,	

		Time		1st D	owns	5	Convers	sions			
Quarter Summary	Score	Poss	R	Р	X	Т	3rd	4th	Rushing	Passing	Penalties
McCallie	16	07:49	2	3	1	6	0-1	0-1	8-80	3-6-0-55	0-0
MUS	0	04:11	0	1	0	1	0-3	0-0	5-(-17)	1-8-2-10	3-20

Quickie Statistics (3rd quarter) McCallie vs MUS (Dec 3, 2020 at Cookeville, Tenn.)

Score

FIRST DOWNS

RUSHES-YARDS (NET)

TOTAL OFFENSE PLAYS-YARDS

PASSING YDS (NET)

Fumble Returns-Yards

Kickoff Returns-Yards

Punts (Number-Avg)

Interception Returns-Yards

Punt Returns-Yards

Passes Att-Comp-Int

MCCALLIE

37

18

144

0-0

1-2

2-12

5-41

1-64.0

31-189

17-9-1

48-333

MUS

17-4

22-7-5

39-95

0-0

0-0

0-0 1-5

3-31.0

91

0

7

	Full's (Nulliber-Avg)	1-04.0	3-31.0	
	Fumbles-Lost	3-0	1-0	
	Penalties-Yards	2-19	4-25	
	Possession Time	22:43	13:17	
	Third-Down Conversions	5 of 9	2 of 8	
	Fourth-Down Conversions	1 of 2	0 of 1	
McCallie		MUS		
Rushing	No. Gain Loss Net TD Lg Avg	Rushing	No. Gain Loss Net T	D Lg Avg
Harris, B.J.	20 156 6 150 2 37 7.5	Barnes, Hunter	8 29 1 28	0 15 3.5
Rivers, Eric	7 54 3 51 2 26 7.3	Goodwin, C.	4 4 1 3	0 3 0.8
Riddle, William	4 3 15 -12 0 2 -3.0	Shy, Edwin	1 2 0 2	0 2 2.0
, , , , , , , , , , , , , , , , , , , ,		Hamsley, George	4 0 29 -29	0 0 -7.2
		, ,		
Passing	C-A-I Yds TD Long Sack	Passing		Long Sack
Riddle, William	8-15-1 115 0 27 2	Shy, Edwin	7-19-4 91 0	24 0
Rivers, Eric	1-2-0 29 1 29 1	Hamsley, George	0-2-0 0 0	0 3
Receiving	No. Yards TD Long	Receiving	No. Yards TD Lo	ng
Osa, Jose	3 39 0 16	Shoaf, Clarkson	3 44 0	24
Bellerose, E.	2 56 1 29	Burnett, Drew	2 27 0	14
Rivers, Eric	2 31 0 19	Owen, Mac	2 20 0	10
Harris, B.J.	1 12 0 12	,		
Di vertiler er	No. Web Aver Leave 1220 TD	De continue	NI- V-I- A I	
Punting Conkling look	No. Yds Avg Long In20 TB 1 64 64.0 64 1 0	<u>Punting</u> Nichols, C.	No. Yds Avg Long 3 93 31.0 35	
Conklin, Jack	1 64 64.0 64 1 0	MICHOIS, C.	3 93 31.0 33	5 0 0
Punt Returns	No. Yards TD Long	Punt Returns	No. Yards TD Lo	ng
Rivers, Eric	1 2 0 2			
Kick Returns	No. Yards TD Long	Kick Returns	No. Yards TD Lo	ng
May, Michael	1 8 0 8	KICK KCTUITIS	110: Taras 1D E0	119
Harris, B.J.	1 4 0 0			
Tackles	UA-A Total Sacks TFL	Tackles	UA-A Total Sacks	TFL
Crowder, Aaron	3-2 4.0 0.0 1.5	Allen, Elliot	11-1 11.5 1.0	2.0
Paul, Kenzy	3-1 3.5 0.0 0.0	Perkins, V.	4-1 4.5 0.0	0.0
Plunkett, M.	2-2 3.0 2.0 2.0	Ring, Colby	2-3 3.5 1.0	1.0
Burns, Jackson	2-1 2.5 0.0 0.5	Dickinson, M.	2-2 3.0 0.0	1.0
Qtr Time	Scoring Play			V-H
1st 07:16	MCCALLIE - Bellerose, E. 29 yd pass from Rivers, Eric	(Conklin, Jack kick), 4-44 0:4	5	7 - 0
2nd 11:05	MCCALLIE - Rivers, Eric 26 yd run (Con			14 - 0
08:50	MCCALLIE - Harris, B.J. 37 yd run (Conl			21 - 0
3rd 09:54	MCCALLIE - Rivers, Eric 7 yd run (Conk			28 - 0
09:04		-		
	MCCALLIE - TEAM safety			30 - 0
06:10	MCCALLIE - TEAM safety MCCALLIE - Harris, B.J. 54 yd run (Conl	klin, Jack kick), 1-56	0:16	30 - 0 37 - 0

Play-by-Play Summary (4th quarter) McCallie vs MUS (Dec 3, 2020 at Cookeville, Tenn.)

1-10 MUS 23 Start of 4th quarter, clock 12:00.	
1-10 MUS 23 Harris, B.J. rush for 5 yards to the MUS18 (Perkins, V.; Ring, Colby).	
2-5 MUS 18 Harris, B.J. rush for 7 yards to the MUS11, 1ST DOWN MCCALLIE (Perkins,	V.). R19
1-10 MUS 11 Harris, B.J. rush for 6 yards to the MUS5 (Allen, Elliot; Dowdle, Austin).	
2-4 MUS 05 Harris, B.J. rush for 5 yards to the MUSO, 1ST DOWN MCCALLIE, TOUCHDO	OWN, clock 09:40. R20
1-G MUS 03 Conklin, Jack kick attempt good.	
McCallie 44, MUS 0	
10 plays, 57 yards, 7:32	_
Conklin, Jack kickoff 60 yards to the MUSO, touchback.	
MUS drive start at 09:40.	
1-10 MUS 20 Barnes, Hunter rush for 5 yards to the MUS25 (Plunkett, M.).	
2-5 MUS 25 Barnes, Hunter rush for loss of 7 yards to the MUS18 (Robinson, Nic).	
3-12 MUS 18 Coffman, Alex rush for 4 yards to the MUS22 (Burns, Jackson, McAdam	s, J.).
4-8 MUS 22 Nichols, C. punt 30 yards to the MCCALLIE48, fair catch by May, Micha	
3 plays, 2 yards, 3:06	
MCCALLIE drive start at 06:34.	
1-10 Mccallie 48 Breedlove, A. rush for loss of 4 yards to the MCCALLIE44 (Dickinson, M.).	
2-14 Mccallie 44 Scott, Damian rush for 2 yards to the MCCALLIE46 (Stutts, Dion), PENALTY	MUS personal X21
foul 15 yards to the MUS39, 1ST DOWN MCCALLIE.	•
1-10 MUS 39 1st and 10.	
1-10 MUS 39 Scott, Damian rush for 5 yards to the MUS34 (Campbell, C.).	
2-5 MUS 34 Scott, Damian rush for 4 yards to the MUS30 (McDaniel, Will; Allen, Elliot).	
3-1 MUS 30 Scott, Damian rush for 4 yards to the MUS26, 1ST DOWN MCCALLIE (McDa	ıniel, Will). R22
1-10 MUS 26 Scott, Damian rush for no gain to the MUS26 (Rogers, Jack; Galler, N.).	,
2-10 MUS 26 Scott, Damian rush for 1 yard to the MUS25 (Campbell, C.).	
3-9 MUS 25 Breedlove, A. rush for 6 yards to the MUS19 (Temme, Rhodes).	
4-3 MUS 19 Scott, Damian rush for 4 yards to the MUS15, 1ST DOWN MCCALLIE (Allen	, Elliot). R23
End of game, clock 00:00.	,
9 plays, 37 yards, 6:34	

FINAL SCORE: McCallie 44, MUS 0

		Time		1st Downs		Conver	sions				
Quarter Summary	Score	Poss	R	Р	Χ	Т	3rd	4th	Rushing	Passing	Penalties
McCallie	7	08:54	4	0	1	5	1-2	1-1	13-45	0-0-0-0	0-0
MUS	0	03:06	0	0	0	0	0-1	0-0	3-2	0-0-0-0	1-15

Quickie Statistics (4th quarter) McCallie vs MUS (Dec 3, 2020 at Cookeville, Tenn.)

Score

FIRST DOWNS

RUSHES-YARDS (NET)

TOTAL OFFENSE PLAYS-YARDS

PASSING YDS (NET)

Passes Att-Comp-Int

Fumble Returns-Yards

Kickoff Returns-Yards

Interception Returns-Yards

Punt Returns-Yards

MCCALLIE

44

23

144

0-0 1-2

2-12

5-41

44-234

17-9-1

61-378

MUS

20-6 91

22-7-5

42-97 0-0

0-0

0-0 1-5

0

7

	Punts (Number-Avg)	1-64.0	4-30.8		
	Fumbles-Lost	3-0	1-0		
	Penalties-Yards	2-19 31:37	5-40 16:23		
	Possession Time Third-Down Conversions	6 of 11	2 of 9		
	Fourth-Down Conversions	2 of 3	0 of 1		
	Four th-Down Conversions	2 01 3	0 01 1		
McCallie		MUS			
Rushing	No. Gain Loss Net TD Lg Avg	Rushing		let TD Lg Avg	
Harris, B.J.	24 179 6 173 3 37 7.2	Barnes, Hunter	10 34 8	26 0 15 2.6	
Rivers, Eric Scott, Damian	7 54 3 51 2 26 7.3 7 20 0 20 0 5 2.9	Coffman, Alex Goodwin, C.	1 4 0 4 4 1	4 0 4 4.0 3 0 3 0.8	
Breedlove, A.	2 6 4 2 0 6 1.0	Shy, Edwin	1 2 0	2 0 2 2.0	
Di eediove, A.	2 0 4 2 0 0 1.0	Jily, Lawiii	1 2 0	2 0 2 2.0	
Passing	C-A-I Yds TD Long Sack	Passing	C-A-I Yds	TD Long Sack	
Riddle, William	8-15-1 115 0 27 2	Shy, Edwin	7-19-4 91	0 24 0	
Rivers, Eric	1-2-0 29 1 29 1	Hamsley, George	0-2-0 0	0 0 3	
Dogolying	No Vordo ID Long	Doodying	No. Yards TE	long	
Receiving Osa, Jose	No. Yards TD Long 3 39 0 16	Receiving Shoaf, Clarkson	No. Yards TE		
Bellerose, E.	2 56 1 29	Burnett, Drew	2 27 (
Rivers, Eric	2 31 0 19	Owen, Mac	2 20 0		
Harris, B.J.	1 12 0 12	owen, mae			
Dunting	No. Vds. Ava Long In20 TP	Dunting	No Vdc Ava	long In20 TD	,
Punting Conklin Jack	No. Yds Avg Long In20 TB	Punting Nichols C	No. Yds Avg	Long In20 TB	
Punting Conklin, Jack	No. Yds Avg Long In20 TB 1 64 64.0 64 1 0	Punting Nichols, C.	No. Yds Avg 4 123 30.8	Long In20 TB 35 0 0	
	1 64 64.0 64 1 0	Punting Nichols, C. Punt Returns	No. Yds Avg 4 123 30.8 No. Yards TD	35 0 0	
Conklin, Jack	1 64 64.0 64 1 0	Nichols, C.	4 123 30.8	35 0 0	
Conklin, Jack Punt Returns Rivers, Eric	1 64 64.0 64 1 0 No. Yards TD Long 1 2 0 2	Nichols, C. Punt Returns	4 123 30.8 No. Yards TD	35 0 0 <u>Long</u>	
Conklin, Jack Punt Returns Rivers, Eric Kick Returns	1 64 64.0 64 1 0 No. Yards TD Long 1 2 0 2 No. Yards TD Long	Nichols, C.	4 123 30.8	35 0 0 <u>Long</u>	
Conklin, Jack Punt Returns Rivers, Eric Kick Returns May, Michael	1 64 64.0 64 1 0 No. Yards TD Long 1 2 0 2 No. Yards TD Long 1 8 0 8	Nichols, C. Punt Returns	4 123 30.8 No. Yards TD	35 0 0 <u>Long</u>	
Conklin, Jack Punt Returns Rivers, Eric Kick Returns May, Michael Harris, B.J.	1 64 64.0 64 1 0 No. Yards TD Long 1 2 0 2 No. Yards TD Long 1 8 0 8 1 4 0 0	Nichols, C. Punt Returns Kick Returns	4 123 30.8 No. Yards TD No. Yards TD	35 0 0 0 Long 0 Long	
Conklin, Jack Punt Returns Rivers, Eric Kick Returns May, Michael Harris, B.J. Tackles	1 64 64.0 64 1 0 No. Yards TD Long 1 2 0 2 No. Yards TD Long 1 8 0 8 1 4 0 0 UA-A Total Sacks TFL	Nichols, C. Punt Returns Kick Returns Tackles	4 123 30.8 No. Yards TD No. Yards TD UA-A Total S	35 0 0 1 Long 2 Long acks TFL	
Conklin, Jack Punt Returns Rivers, Eric Kick Returns May, Michael Harris, B.J. Tackles Plunkett, M.	1 64 64.0 64 1 0 No. Yards TD Long 1 2 0 2 No. Yards TD Long 1 8 0 8 1 4 0 0 UA-A Total Sacks TFL 3-2 4.0 2.0 2.0	Nichols, C. Punt Returns Kick Returns Tackles Allen, Elliot	4 123 30.8 No. Yards TD No. Yards TD UA-A Total S 12-3 13.5	35 0 0 1 Long 2 Long acks TFL 1.0 2.0	
Conklin, Jack Punt Returns Rivers, Eric Kick Returns May, Michael Harris, B.J. Tackles Plunkett, M. Crowder, Aaron	1 64 64.0 64 1 0 No. Yards TD Long 1 2 0 2 No. Yards TD Long 1 8 0 8 1 4 0 0 UA-A Total Sacks TFL 3-2 4.0 2.0 2.0 3-2 4.0 0.0 1.5	Nichols, C. Punt Returns Kick Returns Tackles Allen, Elliot Perkins, V.	4 123 30.8 No. Yards TD No. Yards TD UA-A Total S 12-3 13.5 5-2 6.0	35 0 0 1 Long 2 Long acks TFL 1.0 2.0 0.0 0.0	
Conklin, Jack Punt Returns Rivers, Eric Kick Returns May, Michael Harris, B.J. Tackles Plunkett, M. Crowder, Aaron Paul, Kenzy	1 64 64.0 64 1 0 No. Yards TD Long 1 2 0 2 No. Yards TD Long 1 8 0 8 1 4 0 0 UA-A Total Sacks TFL 3-2 4.0 2.0 2.0 3-2 4.0 0.0 1.5 3-1 3.5 0.0 0.0	Nichols, C. Punt Returns Kick Returns Tackles Allen, Elliot Perkins, V. Dickinson, M.	4 123 30.8 No. Yards TD No. Yards TD UA-A Total S 12-3 13.5 5-2 6.0 3-2 4.0	35 0 0 1 Long 2 Long acks TFL 1.0 2.0 0.0 0.0 0.0 2.0	
Conklin, Jack Punt Returns Rivers, Eric Kick Returns May, Michael Harris, B.J. Tackles Plunkett, M. Crowder, Aaron	1 64 64.0 64 1 0 No. Yards TD Long 1 2 0 2 No. Yards TD Long 1 8 0 8 1 4 0 0 UA-A Total Sacks TFL 3-2 4.0 2.0 2.0 3-2 4.0 0.0 1.5	Nichols, C. Punt Returns Kick Returns Tackles Allen, Elliot Perkins, V.	4 123 30.8 No. Yards TD No. Yards TD UA-A Total S 12-3 13.5 5-2 6.0	35 0 0 1 Long 2 Long acks TFL 1.0 2.0 0.0 0.0	
Conklin, Jack Punt Returns Rivers, Eric Kick Returns May, Michael Harris, B.J. Tackles Plunkett, M. Crowder, Aaron Paul, Kenzy	No. Yards TD Long 1 2 0 2 No. Yards TD Long 1 8 0 8 1 4 0 0 UA-A Total Sacks TFL 3-2 4.0 2.0 2.0 3-2 4.0 0.0 1.5 3-1 3.5 0.0 0.0 2-2 3.0 0.0 0.5 Scoring Play	Nichols, C. Punt Returns Kick Returns Tackles Allen, Elliot Perkins, V. Dickinson, M. Ring, Colby	4 123 30.8 No. Yards TD No. Yards TD UA-A Total S 12-3 13.5 5-2 6.0 3-2 4.0 2-4 4.0	35 0 0 1 Long 2 Long acks TFL 1.0 2.0 0.0 0.0 0.0 2.0	
Conklin, Jack Punt Returns Rivers, Eric Kick Returns May, Michael Harris, B.J. Tackles Plunkett, M. Crowder, Aaron Paul, Kenzy Burns, Jackson	No. Yards TD Long 1 2 0 2 No. Yards TD Long 1 8 0 8 1 4 0 0 UA-A Total Sacks TFL 3-2 4.0 2.0 2.0 3-2 4.0 0.0 1.5 3-1 3.5 0.0 0.0 2-2 3.0 0.0 0.5 Scoring Play MCCALLIE - Bellerose, E. 29 yd pass from Rivers, Eric	Nichols, C. Punt Returns Kick Returns Tackles Allen, Elliot Perkins, V. Dickinson, M. Ring, Colby (Conklin, Jack kick), 4-44 0:-	4 123 30.8 No. Yards TD No. Yards TD UA-A Total S 12-3 13.5 5-2 6.0 3-2 4.0 2-4 4.0	35 0 0 Long Long Acks TFL 1.0 2.0 0.0 0.0 0.0 2.0 1.0 1.0 V-H 7 - 0	
Conklin, Jack Punt Returns Rivers, Eric Kick Returns May, Michael Harris, B.J. Tackles Plunkett, M. Crowder, Aaron Paul, Kenzy Burns, Jackson Otr Time 1st 07:16 2nd 11:05	No. Yards TD Long 1 2 0 2 No. Yards TD Long 1 8 0 8 1 4 0 0 UA-A Total Sacks TFL 3-2 4.0 2.0 2.0 3-2 4.0 0.0 1.5 3-1 3.5 0.0 0.0 2-2 3.0 0.0 0.5 Scoring Play MCCALLIE - Bellerose, E. 29 yd pass from Rivers, Eric MCCALLIE - Rivers, Eric 26 yd run (Conl	Nichols, C. Punt Returns Kick Returns Tackles Allen, Elliot Perkins, V. Dickinson, M. Ring, Colby (Conklin, Jack kick), 4-44 0: klin, Jack kick), 2-37	4 123 30.8 No. Yards TD No. Yards TD UA-A Total S 12-3 13.5 5-2 6.0 3-2 4.0 2-4 4.0 45 0:32	35 0 0 Long Long Acks TFL 1.0 2.0 0.0 0.0 0.0 2.0 1.0 1.0 V-H 7 - 0 14 - 0	
Conklin, Jack Punt Returns Rivers, Eric Kick Returns May, Michael Harris, B.J. Tackles Plunkett, M. Crowder, Aaron Paul, Kenzy Burns, Jackson Otr Time 1st 07:16 2nd 11:05 08:50	No. Yards TD Long 1 2 0 2 No. Yards TD Long 1 8 0 8 1 4 0 0 UA-A Total Sacks TFL 3-2 4.0 2.0 2.0 3-2 4.0 0.0 1.5 3-1 3.5 0.0 0.0 2-2 3.0 0.0 0.5 Scoring Play MCCALLIE - Bellerose, E. 29 yd pass from Rivers, Eric MCCALLIE - Rivers, Eric 26 yd run (Conlemental Conlemental Conl	Nichols, C. Punt Returns Kick Returns Tackles Allen, Elliot Perkins, V. Dickinson, M. Ring, Colby (Conklin, Jack kick), 4-44 0: klin, Jack kick), 2-37 klin, Jack kick), 1-37	4 123 30.8 No. Yards TD No. Yards TD UA-A Total S 12-3 13.5 5-2 6.0 3-2 4.0 2-4 4.0 45 0:32 0:10	35 0 0 Long Long Acks TFL 1.0 2.0 0.0 0.0 0.0 2.0 1.0 1.0 V-H 7 - 0 14 - 0 21 - 0	
Conklin, Jack Punt Returns Rivers, Eric Kick Returns May, Michael Harris, B.J. Tackles Plunkett, M. Crowder, Aaron Paul, Kenzy Burns, Jackson Otr Time 1st 07:16 2nd 11:05 08:50 3rd 09:54	No. Yards TD Long 1 2 0 2 No. Yards TD Long 1 8 0 8 1 4 0 0 UA-A Total Sacks TFL 3-2 4.0 2.0 2.0 3-1 3.5 0.0 0.0 2-2 3.0 0.0 0.5 Scoring Play MCCALLIE - Bellerose, E. 29 yd pass from Rivers, Eric MCCALLIE - Rivers, Eric 26 yd run (Conlam MCCALLIE - Harris, B.J. 37 yd run (Conlam MCCALLIE - Rivers, Eric 7 yd run (Conlam	Nichols, C. Punt Returns Kick Returns Tackles Allen, Elliot Perkins, V. Dickinson, M. Ring, Colby (Conklin, Jack kick), 4-44 0: klin, Jack kick), 2-37 klin, Jack kick), 1-37	4 123 30.8 No. Yards TD No. Yards TD UA-A Total S 12-3 13.5 5-2 6.0 3-2 4.0 2-4 4.0 45 0:32 0:10	35 0 0 Long Long Long Acks TFL 1.0 2.0 0.0 0.0 0.0 2.0 1.0 1.0 V-H 7 - 0 14 - 0 21 - 0 28 - 0	
Conklin, Jack Punt Returns Rivers, Eric Kick Returns May, Michael Harris, B.J. Tackles Plunkett, M. Crowder, Aaron Paul, Kenzy Burns, Jackson Otr Time 1st 07:16 2nd 11:05 08:50 3rd 09:54 09:04	No. Yards TD Long 1 2 0 2 No. Yards TD Long 1 8 0 8 1 4 0 0 UA-A Total Sacks TFL 3-2 4.0 2.0 2.0 3-1 3.5 0.0 0.0 2-2 3.0 0.0 0.5 Scoring Play MCCALLIE - Bellerose, E. 29 yd pass from Rivers, Eric MCCALLIE - Rivers, Eric 26 yd run (Conle MCCALLIE - Harris, B.J. 37 yd run (Conle MCCALLIE - Rivers, Eric 7 yd run (Conle) MCCALLIE - TEAM safety	Nichols, C. Punt Returns Kick Returns Tackles Allen, Elliot Perkins, V. Dickinson, M. Ring, Colby (Conklin, Jack kick), 4-44 0: klin, Jack kick), 2-37 klin, Jack kick), 1-37 in, Jack kick), 2-23 (4 123 30.8 No. Yards TD No. Yards TD UA-A Total S 12-3 13.5 5-2 6.0 3-2 4.0 2-4 4.0 45 0:32 0:10 0:45	35 0 0 Long Long Long Acks TFL 1.0 2.0 0.0 0.0 0.0 2.0 1.0 1.0 V-H 7 - 0 14 - 0 21 - 0 28 - 0 30 - 0	
Conklin, Jack Punt Returns Rivers, Eric Kick Returns May, Michael Harris, B.J. Tackles Plunkett, M. Crowder, Aaron Paul, Kenzy Burns, Jackson Otr Time 1st 07:16 2nd 11:05 08:50 3rd 09:54	No. Yards TD Long 1 2 0 2 No. Yards TD Long 1 8 0 8 1 4 0 0 UA-A Total Sacks TFL 3-2 4.0 2.0 2.0 3-1 3.5 0.0 0.0 2-2 3.0 0.0 0.5 Scoring Play MCCALLIE - Bellerose, E. 29 yd pass from Rivers, Eric MCCALLIE - Rivers, Eric 26 yd run (Conlam MCCALLIE - Harris, B.J. 37 yd run (Conlam MCCALLIE - Rivers, Eric 7 yd run (Conlam	Nichols, C. Punt Returns Kick Returns Tackles Allen, Elliot Perkins, V. Dickinson, M. Ring, Colby (Conklin, Jack kick), 4-44 0: klin, Jack kick), 1-37 klin, Jack kick), 2-23 (klin, Jack kick), 1-37 klin, Jack kick), 1-56 klin, Jack kick), 1-56	4 123 30.8 No. Yards TD No. Yards TD UA-A Total S 12-3 13.5 5-2 6.0 3-2 4.0 2-4 4.0 45 0:32 0:10 0:45 0:16	35 0 0 Long Long Long Acks TFL 1.0 2.0 0.0 0.0 0.0 2.0 1.0 1.0 V-H 7 - 0 14 - 0 21 - 0 28 - 0	

Quickie Statistics (Final) McCallie vs MUS (Dec 3, 2020 at Cookeville, Tenn.)

Score

FIRST DOWNS

RUSHES-YARDS (NET)

TOTAL OFFENSE PLAYS-YARDS

PASSING YDS (NET)

Fumble Returns-Yards

Kickoff Returns-Yards
Interception Returns-Yards

Punt Returns-Yards

Passes Att-Comp-Int

MCCALLIE

44

23

144 17-9-1

> 0-0 1-2

2-12

5-41

44-234

61-378

MUS

20-6 91

22-7-5

42-97

0-0

0-0

0-0

1-5

0

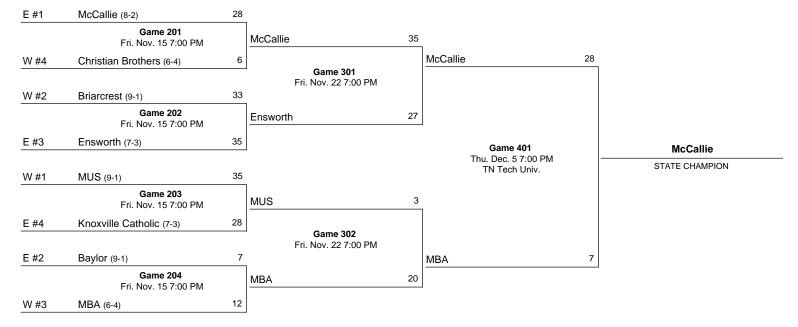
7

	Punts (Number-Avg) Fumbles-Lost Penalties-Yards Possession Time Third-Down Conversions Fourth-Down Conversions Red-Zone Scores-Chances	1-64.0 3-0 2-19 31:43 6 of 11 2 of 3 2-4	4-30.8 1-0 5-40 16:17 2 of 9 0 of 1 0-1	
McCallie Rushing Harris, B.J. Rivers, Eric Scott, Damian Breedlove, A.	No. Gain Loss Net TD Lg Avg 24 179 6 173 3 37 7.2 7 54 3 51 2 26 7.3 7 20 0 20 0 5 2.9 2 6 4 2 0 6 1.0	MUS Rushing Barnes, Hunter Coffman, Alex Goodwin, C. Shy, Edwin	No. Gain Loss Net T 10 34 8 26 1 4 0 4 4 4 1 3 1 2 0 2	TD Lg Avg 0 15 2.6 0 4 4.0 0 3 0.8 0 2 2.0
Passing Riddle, William Rivers, Eric	C-A-I Yds TD Long Sack 8-15-1 115 0 27 2 1-2-0 29 1 29 1	<u>Passing</u> Shy, Edwin Hamsley, George	C-A-I Yds TD 7-19-4 91 0 0-2-0 0 0	Long Sack 24 0 0 3
Receiving Osa, Jose Bellerose, E. Rivers, Eric Harris, B.J.	No. Yards TD Long 3 39 0 16 2 56 1 29 2 31 0 19 1 12 0 12	Receiving Shoaf, Clarkson Burnett, Drew Owen, Mac	No. Yards TD Lo 3 44 0 2 27 0 2 20 0	ong 24 14 10
Punting Conklin, Jack	No. Yds Avg Long In20 TB 1 64 64.0 64 1 0	Punting Nichols, C.	No. Yds Avg Long 4 123 30.8 35	
Punt Returns Rivers, Eric	No. Yards TD Long 1 2 0 2	Punt Returns	No. Yards TD Lo	<u>ng</u>
Kick Returns May, Michael Harris, B.J.	No. Yards TD Long 1 8 0 8 1 4 0 0	Kick Returns	No. Yards TD Lo	<u>ng</u>
Tackles Plunkett, M. Crowder, Aaron Paul, Kenzy Burns, Jackson	UA-A Total Sacks TFL 3-2 4.0 2.0 2.0 3-2 4.0 0.0 1.5 3-1 3.5 0.0 0.0 2-2 3.0 0.0 0.5	Tackles Allen, Elliot Perkins, V. Dickinson, M. Ring, Colby	UA-A Total Sacks 12-3 13.5 1.0 5-2 6.0 0.0 3-2 4.0 0.0 2-4 4.0 1.0	TFL 2.0 0.0 2.0 1.0
Otr Time 1st 07:16 2nd 11:05 08:50 3rd 09:54 09:04 06:10 4th 09:40	Scoring Play MCCALLIE - Bellerose, E. 29 yd pass from Rivers, Eric MCCALLIE - Rivers, Eric 26 yd run (Conk MCCALLIE - Harris, B.J. 37 yd run (Conk MCCALLIE - Rivers, Eric 7 yd run (Conkl MCCALLIE - TEAM safety MCCALLIE - Harris, B.J. 54 yd run (Conkl MCCALLIE - Harris, B.J. 5 yd run (Conkli	klin, Jack kick), 2-37 klin, Jack kick), 1-37 (in, Jack kick), 2-23 0 klin, Jack kick), 1-56 (0: 32 0: 10 :: 45 0: 16	V-H 7 - 0 14 - 0 21 - 0 28 - 0 30 - 0 37 - 0 44 - 0

2019 Division II Class AAA State Football Playoffs

November 15 - December 5, 2019





Notes:

All times are local time. The top of the bracket will host the Quarterfinal Round. The higher seeded team will host the Semifinal Round. If two schools are the same seed, in odd-numbered years the top team in the bracket shall be the host team.

Scoring Summary (Final) MBA vs McCallie (Dec. 5, 2019 at Cookeville, Tenn.)

MBA (8-5) vs. McCallie (11-2)

Date: Dec. 5, 2019 • Site: Cookeville, Tenn. • Stadium: Tucker Stadium

Attendance:

Score by Quarters	1	2	3	4	Total
MBA	0	7	0	0	7
McCallie	7	7	7	7	28

Qtr Time	Scoring Play	V-H
1st 02:31	MCCALLIE - Byrd, Thompson 32 yd interception return (Prescott, A. kick)	0 - 7
2nd $03:23$	MBA - McKennon, Jack 81 yd pass from Reed, Marcel (Bulagarino, A. kick), 1-81 0:12	7 - 7
01:26	MCCALLIE - Rivers, Eric 44 yd run (Prescott, A. kick), 5-73 1:57	7 - 14
3rd 01:54	MCCALLIE - Hardy, DeAngelo 2 yd run (Prescott, A. kick), 13-80 5:39	7 - 21
4th 09:03	MCCALLIE - Hardy, DeAngelo 1 yd run (Prescott, A. kick), 5-49 2:27	7 - 28

Kickoff time: 7:00 PM • End of Game: 9:15 PM • Total elapsed time: 2:15

Officials:

Temperature: • Wind: • Weather:

Game MVP: McCallie QB DeAngelo Hardy

McCallie set a state championship game team record with nine sacks, eclipsing the mark of eight set previously by MBA in

1999.

Team Statistics (Final) MBA vs McCallie (Dec. 5, 2019 at Cookeville, Tenn.)

	MBA M	CCALLIE
FIRST DOWNS	13	14
Rushing	4	9
Passing	8	5
Penalty	1	0
NET YARDS RUSHING	42	273
Rushing Attempts	30	41
Average Per Rush	1.4	6.7
Rushing Touchdowns	0	3
Yards Gained Rushing	99	287
Yards Lost Rushing	57	14
NET YARDS PASSING	198	59
Completions-Attempts-Int	12-19-1	5-7-0
Average Per Attempt	10.4	8.4
Average Per Completion	16.5	11.8
Passing Touchdowns	1	0
TOTAL OFFENSE YARDS	240	332
Total offense plays	49	48
Average Gain Per Play	4.9	6.9
Fumbles: Number-Lost	0-0	2-1
Penalties: Number-Yards	3-24	2-20
PUNTS-YARDS	5-154	3-87
Average Yards Per Punt	30.8	29.0
Net Yards Per Punt	26.8	22.3
Inside 20	1	1
50+ Yards	0	0
Touchbacks	1	1
Fair catch	4	0
KICKOFFS-YARDS	2-98	5-261
Average Yards Per Kickoff	49.0	52.2
Net Yards Per Kickoff	39.5	40.4
Touchbacks	0	1
Fair Catch Yards	0	0
Punt returns: Number-Yards-TD	0-0-0	0-0-0
Average Per Return	0.0	0.0
Kickoff returns: Number-Yds-TD	2-39-0	2-19-0
Average Per Return	19.5	9.5
Interceptions: Number-Yds-TD	0-0-0	1-32-1
Fumble Returns: Number-Yds-TD	1-1-0	0-0-0
Miscellaneous Yards	0	0
Possession Time	24:29 5:10	23:31 6:50
1st Quarter 2nd Quarter		
	3:40	8:20
3rd Quarter	6:21	5:39 2:42
4th Quarter Third-Down Conversions	9:18 4 of 11	5 of 9
Fourth-Down Conversions	1 of 2	1 of 2
Red-Zone Scores-Chances	0-0	2-2
Touchdowns	0-0	2-2
Field goals	0-0	0-2
Sacks By: Number-Yards	2-11	9-53
PAT Kicks	1-1	9-53 4-4
Field Goals	0-0	0-0
Points off turnovers	0	7
	-	-

Individual Statistics (Final) MBA vs McCallie (Dec. 5, 2019 at Cookeville, Tenn.)

MBA	McCallie
-----	----------

Rushing No. Gain Loss Net TD Lg Avg Wilk, Patrick 9 48 1 47 0 16 5.2 McKennon, Jack 2 10 0 10 0 5 5.0 Tyrone, William 6 18 11 7 0 10 1.2 Hayles, Rhett 3 2 3 -1 0 2 -0.3 Reed, Marcel 10 21 42 -21 0 20 -2.1 Totals 30 99 57 42 0 20 1.4	Rushing No. Gain Loss Net TD Lg Avg Hardy, DeAngelo 17 114 11 103 2 33 6.1 Harris, B. 15 91 3 88 0 49 5.9 Rivers, Eric 7 81 0 81 1 44 11.6 Cagle, Gavin 2 1 0 1 0 1 0.5 Totals 41 287 14 273 3 49 6.7
Passing C-A-I Yds TD Long Sack Reed, Marcel 11-17-1 179 1 81 7 Banks, Sam 0-1-0 0 0 0 0 Tyrone, William 1-1-0 19 0 19 2 Totals 12-19-1 198 1 81 9	Passing C-A-I Yds TD Long Sack Hardy, DeAngelo 5-7-0 59 0 15 2 Totals 5-7-0 59 0 15 2
Receiving No. Yards TD Long McKennon, Jack 4 95 1 81 Herbstreit, Zak 4 60 0 21 Mendoza, Noah 3 42 0 19 Wilk, Patrick 1 1 0 1 Totals 12 198 1 81	ReceivingNo. YardsTDLongRivers, Eric448015Byrd, Thompson111011Totals559015
Punting No. Yds Avg Long In20 TB Schmadtke, Ryan 4 119 29.8 35 1 0 Tyrone, William 1 35 35.0 35 0 1 Totals 5 154 30.8 35 1 1	Punting No. Yds Avg Long In20 TB Conklin, Jack 3 87 29.0 47 1 1 Totals 3 87 29.0 47 1 1
Returns No Yds Lg	Returns Punt No Yds Lg No Yds Lg No Yds Lg No Yds No Yds Lg No Y
Field goals	Field goals
KickoffsNo. YardsAvgTBOBSchmadtke, Ryan29849.000	KickoffsNo. YardsAvgTBOBPrescott, A.526152.211
All-purpose Run Rcv KR PR IR Total McKennon, Jack 10 95 39 0 0 144 Herbstreit, Zak 0 60 0 0 0 60 Wilk, Patrick 47 1 0 0 0 48 Mendoza, Noah 0 42 0 0 0 42	All-purpose Run Rcv KR PR IR Total Rivers, Eric 81 48 0 0 0 129 Hardy, DeAngelo 103 0 0 0 0 103 Harris, B. 88 0 0 0 0 88 Byrd, Thompson 0 11 19 0 32 62

FUMBLES: MBA-None. McCallie-Hardy, DeAngelo 1-1; Byrd, Thompson 1-0.

Defensive Statistics (Final) MBA vs McCallie (Dec. 5, 2019 at Cookeville, Tenn.)

// NADA	6 1			6 1 1/1	TEL 1/1		ED)/		Б	DII	0.01.1
# MBA 48 Holzapfel, G.	Solo 4	Ast 5	6.5	Sacks-Yds 0.5-3	<u>TFL-Yds</u> 0.5-3	<u>FF</u> 1	FR-Yds	Int-Yds	BrUp	Blks	QBH
10 Allen, Cole	6	0	6.0	0.5-3	0.5-3	- 1	-	-	- 1	-	-
27 Allocco, D.	4	2	5.0	-	-	1	-	-	I	-	-
7 Stumb, Jake	4	2	5.0	-	-		-	-	-	-	-
23 Turks, Jordan	3	4	5.0	-	-	-	-	-	-	-	-
32 Hayworth, H.	3	2	4.0	0.5-2	0.5-2	_	-	-	-	-	-
51 Gaw, Daniel	3	2	4.0	0.5-2	1.0-3	-	-	-	-	-	-
2 Cook, Nasir	3	0	3.0	-	1.0-3	_	1-1	-	_	_	_
5 Battle, Maxwell	2	1	2.5	-	-	-	1-1	-	-	-	-
50 Endom, John	1	2	2.0	1.0-6	1.0-6	_	-	-	_	_	_
52 Jackson, H.	0	1	0.5	1.0-0	1.0-0	-	-	-	-	-	-
35 Davis, Eli	0	1	0.5								_
28 McGuire, Dan	0	1	0.5	_	_	_	_	_	_	_	_
25 Stevens, Turner	0	1	0.5	_	_			_			_
					-			-			
Lotale	22	1/1	715 (1	7 (1 1 1	.3 (1 .1 /1	,	1 1	() ()			()
Totals	33	24	45.0	2.0-11	3.0-14	2	1-1	0-0	1	0	0
# McCallie	33 Solo		Total	Sacks-Yds	TFL-Yds		FR-Yds	0-0 Int-Yds	·	Blks	QBH
									·	Ü	Ü
# McCallie	Solo	Ast	Total	Sacks-Yds	TFL-Yds				·	Ü	Ü
# McCallie 26 Crowder, Aaron 27 Robinson, N. 50 Mason, T.J.	Solo 7	Ast 1	Total 7.5	Sacks-Yds	TFL-Yds 2.5-8				BrUp -	Ü	Ü
# McCallie 26 Crowder, Aaron 27 Robinson, N.	Solo 7 4	Ast 1 2	Total 7.5 5.0	Sacks-Yds 2.5-8	TFL-Yds 2.5-8				BrUp -	Ü	Ü
# McCallie 26 Crowder, Aaron 27 Robinson, N. 50 Mason, T.J.	Solo 7 4 4	Ast 1 2 1	Total 7.5 5.0 4.5	Sacks-Yds 2.5-8	TFL-Yds 2.5-8			Int-Yds - - -	BrUp - 1	Ü	Ü
# McCallie 26 Crowder, Aaron 27 Robinson, N. 50 Mason, T.J. 1 Byrd, Thompson	Solo 7 4 4 4	Ast 1 2 1 1	Total 7.5 5.0 4.5 4.5	Sacks-Yds 2.5-8	TFL-Yds 2.5-8			Int-Yds - - -	BrUp - 1	Ü	Ü
# McCallie 26 Crowder, Aaron 27 Robinson, N. 50 Mason, T.J. 1 Byrd, Thompson 36 Tessmann, J.	50lo 7 4 4 4 4	Ast 1 2 1 1	7.5 5.0 4.5 4.5 4.5	Sacks-Yds 2.5-8 - 0.5-4 -	TFL-Yds 2.5-8 - 1.5-5 -			Int-Yds - - -	BrUp - 1	Ü	Ü
# McCallie 26 Crowder, Aaron 27 Robinson, N. 50 Mason, T.J. 1 Byrd, Thompson 36 Tessmann, J. 20 Howard, James	Solo 7 4 4 4 4	Ast 1 2 1 1 1	Total 7.5 5.0 4.5 4.5 4.5	Sacks-Yds 2.5-8 - 0.5-4 -	TFL-Yds 2.5-8 - 1.5-5 -			Int-Yds - - -	BrUp - 1	Ü	Ü
# McCallie 26 Crowder, Aaron 27 Robinson, N. 50 Mason, T.J. 1 Byrd, Thompson 36 Tessmann, J. 20 Howard, James 19 May, Michael	Solo 7 4 4 4 4 4 3	Ast 1 2 1 1 1 1 1 1 1	Total 7.5 5.0 4.5 4.5 4.5 3.5	Sacks-Yds 2.5-8 - 0.5-4 - 2.0-14	TFL-Yds 2.5-8 - 1.5-5 - 2.5-15			Int-Yds - - -	BrUp - 1	Ü	Ü
# McCallie 26 Crowder, Aaron 27 Robinson, N. 50 Mason, T.J. 1 Byrd, Thompson 36 Tessmann, J. 20 Howard, James 19 May, Michael 57 Smith, Adam	Solo 7 4 4 4 4 4 3 2	Ast 1 2 1 1 1 1 1 2 2	Total 7.5 5.0 4.5 4.5 4.5 3.5 3.0	Sacks-Yds 2.5-8 - 0.5-4 - 2.0-14 - 2.0-15	TFL-Yds 2.5-8 - 1.5-5 - 2.5-15 - 3.0-16			Int-Yds - - -	BrUp - 1	Ü	Ü
# McCallie 26 Crowder, Aaron 27 Robinson, N. 50 Mason, T.J. 1 Byrd, Thompson 36 Tessmann, J. 20 Howard, James 19 May, Michael 57 Smith, Adam 8 Hardy, Jay	Solo 7 4 4 4 4 4 3 2 2	Ast 1 2 1 1 1 1 1 2 1 1 1 1 1 1 1 1	Total 7.5 5.0 4.5 4.5 4.5 3.5 3.0 2.5 1.5	Sacks-Yds 2.5-8 - 0.5-4 - 2.0-14 - 2.0-15	TFL-Yds 2.5-8 - 1.5-5 - 2.5-15 - 3.0-16			Int-Yds - - -	BrUp - 1	Ü	Ü
# McCallie 26 Crowder, Aaron 27 Robinson, N. 50 Mason, T.J. 1 Byrd, Thompson 36 Tessmann, J. 20 Howard, James 19 May, Michael 57 Smith, Adam 8 Hardy, Jay 11 Rivers, Eric	Solo 7 4 4 4 4 4 3 2 2 1	Ast 1 2 1 1 1 1 1 2 1 1 1 1 1 1 1 1 1 1 1	Total 7.5 5.0 4.5 4.5 4.5 3.5 3.0 2.5 1.5	Sacks-Yds 2.5-8 - 0.5-4 - 2.0-14 - 2.0-15	TFL-Yds 2.5-8 - 1.5-5 - 2.5-15 - 3.0-16			Int-Yds - - -	BrUp - 1	Ü	Ü
# McCallie 26 Crowder, Aaron 27 Robinson, N. 50 Mason, T.J. 1 Byrd, Thompson 36 Tessmann, J. 20 Howard, James 19 May, Michael 57 Smith, Adam 8 Hardy, Jay 11 Rivers, Eric 9 Mitchell, Manny	Solo 7 4 4 4 4 3 2 2 1 1	Ast 1 2 1 1 1 1 1 2 1 1 0	Total 7.5 5.0 4.5 4.5 4.5 3.5 3.0 2.5 1.5	Sacks-Yds 2.5-8 - 0.5-4 - 2.0-14 - 2.0-15	TFL-Yds 2.5-8 - 1.5-5 - 2.5-15 - 3.0-16			Int-Yds - - -	BrUp - 1	Ü	Ü

Participation Report (Final) MBA vs McCallie (Dec. 5, 2019 at Cookeville, Tenn.)

MBA: 2-Cook, Nasir, 4-McKennon, Jack, 5-Battle, Maxwell, 6-Banks, Sam, 7-Stumb, Jake, 10-Allen, Cole, 11-Mendoza, Noah, 12-Reed, Marcel, 15-Tyrone, William, 23-Turks, Jordan, 25-Stevens, Turner, 27-Allocco, D., 28-McGuire, Dan, 32-Hayworth, H., 35-Davis, Eli, 38-Schmadtke, Ryan, 41-Wilk, Patrick, 45-Hayles, Rhett, 48-Holzapfel, G., 50-Endom, John, 51-Gaw, Daniel, 52-Jackson, H., 81-Herbstreit, Zak, 99-Bulagarino, A..

McCallie: 1-Byrd, Thompson, 2-Jones, Caleb, 5-Harris, B., 8-Hardy, Jay, 9-Mitchell, Manny, 11-Rivers, Eric, 17-Hardy, DeAngelo, 19-May, Michael, 20-Howard, James, 26-Crowder, Aaron, 27-Robinson, N., 36-Tessmann, J., 43-Prescott, A., 44-Looper, Chase, 45-Cagle, Gavin, 50-Mason, T.J., 57-Smith, Adam, 97-Conklin, Jack.

Drive Chart (By Team) (Final) MBA vs McCallie (Dec. 5, 2019 at Cookeville, Tenn.)

	Drive Started					Driv	Consum	ned	
Team	Qtr	Spot	Time	Obtained	Spot	Time	How lost	PI - Yds	TOP
MBA	1st	V45	08:05	Downs	H47	05:12	Punt	6 - 8	2:53
MBA		V26	02:45	Punt	V28	02:31	Interception	2 - 2	0:14
MBA		V20	02:31	Kickoff	V27	00:28	Punt	3 - 7	2:03
MBA	2nd	V20	09:27	Punt	V22	07:25	Punt	3 - 2	2:02
MBA		V19	03:35	Punt	H00	03:23	*TOUCHDOWN	1 - 81	0:12
MBA		V26	01:26	Kickoff	V38	00:00	End of half	3 - 12	1:26
MBA	3rd	V19	12:00	Kickoff	H35	07:33	Punt	9 - 46	4:27
MBA		V08	01:54	Kickoff	V23	11:30	Punt	6 - 15	2:24
MBA	4th	V15	09:03	Kickoff	V27	04:24	Downs	8 - 12	4:39
MBA		V05	04:09	Fumble	H37	00:00	End of half	8 - 58	4:09

	1st	2nd	3rd	4th	1st	2nd	
MBA	Qtr	Qtr	Qtr	Qtr	Half	Half	Total
Time of possession	05:10	03:40	06:21	09:18	08:50	15:39	24:29
3rd down conversions	1-3	0-1	1-2	2-5	1-4	3-7	4-11
Average field position	V30	V21	V13	V10	V26	V11	V20
4th down conversions	0-0	0-0	0-0	1-2	0-0	1-2	1-2

			Drive S	tarted		Drive	Consumed		
Team	Qtr	Spot	Time	Obtained	Spot	Time	How lost	PI - Yds	TOP
MCCALLI	1st	H14	12:00	Kickoff	V45	08:05	Downs	7 - 41	3:55
MCCALLI		H18	05:12	Punt	V48	02:45	Punt	6 - 34	2:27
MCCALLI		V00	02:31	Interception	V00	02:31	*TOUCHDOWN	0 - 0	0:00
MCCALLI		H44	00:28	Punt	V47	09:27	Punt	5 - 9	3:01
MCCALLI	2nd	H43	07:25	Punt	V37	03:35	Punt	6 - 20	3:50
MCCALLI		H27	03:23	Kickoff	V00	01:26	*TOUCHDOWN	5 - 73	1:57
MCCALLI	3rd	H20	07:33	Punt	V00	01:54	*TOUCHDOWN	13 - 80	5:39 .
MCCALLI	4th	V49	11:30	Punt	V00	09:03	*TOUCHDOWN	5 - 49	2:27.
MCCALLI		V27	04:24	Downs	V04	04:09	Fumble	1 - 23	0:15

	1st	2nd	3rd	4th	1st	2nd	
<u>McCallie</u>	Qtr	Qtr	Qtr	Qtr	Half	Half	Total
Time of possession	06:50	08:20	05:39	02:42	15:10	08:21	23:31
3rd down conversions	2-3	1-3	2-3	0-0	3-6	2-3	5-9
Average field position	H25	H35	H20	V38	H29	H48	H36
4th down conversions	0-1	0-0	1-1	0-0	0-1	1-1	1-2

Drive Chart (By Quarter) (Final) MBA vs McCallie (Dec. 5, 2019 at Cookeville, Tenn.)

			Drive St	tarted		Drive	Consumed		
Team	Qtr	Spot	Time	Obtained	Spot	Time	How lost	PI - Yds	TOP
MCCALLI	1st	H14	12:00	Kickoff	V45	08:05	Downs	7 - 41	3:55
MBA		V45	08:05	Downs	H47	05:12	Punt	6 - 8	2:53
MCCALLI		H18	05:12	Punt	V48	02:45	Punt	6 - 34	2:27
MBA		V26	02:45	Punt	V28	02:31	Interception	2 - 2	0:14
MCCALLI		V00	02:31	Interception	V00	02:31	*TOUCHDOWN	0 - 0	0:00
MBA		V20	02:31	Kickoff	V27	00:28	Punt	3 - 7	2:03
MCCALLI		H44	00:28	Punt	V47	09:27	Punt	5 - 9	3:01
MBA	2nd	V20	09:27	Punt	V22	07:25	Punt	3 - 2	2:02
MCCALLI		H43	07:25	Punt	V37	03:35	Punt	6 - 20	3:50
MBA		V19	03:35	Punt	H00	03:23	*TOUCHDOWN	1 - 81	0:12
MCCALLI		H27	03:23	Kickoff	V00	01:26	*TOUCHDOWN	5 - 73	1:57
MBA		V26	01:26	Kickoff	V38	00:00	End of half	3 - 12	1:26
MBA	3rd	V19	12:00	Kickoff	H35	07:33	Punt	9 - 46	4:27
MCCALLI		H20	07:33	Punt	V00	01:54	*TOUCHDOWN	13 - 80	5:39.
MBA		80V	01:54	Kickoff	V23	11:30	Punt	6 - 15	2:24
MCCALLI	4th	V49	11:30	Punt	V00	09:03	*TOUCHDOWN	5 - 49	2:27 .
MBA		V15	09:03	Kickoff	V27	04:24	Downs	8 - 12	4:39
MCCALLI		V27	04:24	Downs	V04	04:09	Fumble	1 - 23	0:15
MBA		V05	04:09	Fumble	H37	00:00	End of half	8 - 58	4:09

Play-by-Play Summary (1st quarter) MBA vs McCallie (Dec. 5, 2019 at Cookeville, Tenn.)

McCallie captains: Dougherty, Mitchell, Hardy, Looper MBA captains: Stumb, Mendoza, Turks, Hayworth MBA wins the toss, will defer and defend the south end zone 1-10 MBA 40 MBA ball on MBA40. Schmadtke, Ryan kickoff 50 yards to the MCCALLIE10, Byrd, Thompson return 4 yards to the MCCALLIE14, fumble forced by Holzapfel, G., fumble by Byrd, Thompson recovered by MCCALLIE Byrd, Thompson at MCCALLIE14. 1-10 Mccallie 14 Hardy, DeAngelo pass complete to Rivers, Eric for 15 yards to the MCCALLIE29, 1ST DOWN Р1 MCCALLIE (Turks, Jordan). 1-10 Mccallie 29 Harris, B. rush for 4 yards to the MCCALLIE33 (Gaw, Daniel) Hardy, DeAngelo rush for 14 yards to the MCCALLIE47, 1ST DOWN MCCALLIE (Allocco, D.). R2 2-6 Mccallie 33 Harris, B. rush for 1 yard to the MCCALLIE48 (Stumb, Jake). 1-10 Mccallie 47 2-9 Mccallie 48 Harris, B. rush for 5 yards to the MBA47 (McGuire, Dan; Gaw, Daniel). Harris, B. rush for 2 yards to the MBA45 (Allen, Cole). 3-4 MRA 47 4-2 MBA 45 Harris, B. rush for no gain to the MBA45 (Hayworth, H.). 7 plays, 41 yards, 3:55 MBA drive start at 08:05. 1-10 MBA 45 Wilk, Patrick rush for 2 yards to the MBA47 (May, Michael). 2-8 MBA 47 Reed, Marcel rush for no gain to the MBA47 (Mason, T.J.). 3-8 MBA 47 Reed, Marcel pass complete to Mendoza, Noah for 13 yards to the MCCALLIE40, 1ST DOWN MBA Р1 (Robinson, N.). 1-10 Mccallie 40 Reed, Marcel pass complete to McKennon, Jack for 3 yards to the MCCALLIE37 (Tessmann, J.). Mccallie 37 Wilk, Patrick rush for loss of 1 yard to the MCCALLIE38 (Smith, Adam). 2-7 Reed, Marcel sacked for loss of 9 yards to the MCCALLIE47 (Crowder, Aaron; Smith, Adam). Mccallie 38 4-17 Mccallie 47 Schmadtke, Ryan punt 29 yards to the MCCALLIE18, fair catch by Byrd, Thompson. 6 plays, 8 yards, 2:53 MCCALLIE drive start at 05:12. 1-10 Mccallie 18 Rivers, Eric rush for 9 yards to the MCCALLIE27 (Allen, Cole). 2-1 Mccallie 27 Harris, B. rush for no gain to the MCCALLIE27 (Hayworth, H.). 3-1 Mccallie 27 Hardy, DeAngelo rush for 14 yards to the MCCALLIE41, 1ST DOWN MCCALLIE (Stumb, Jake). R3 1-10 Mccallie 41 Hardy, DeAngelo pass incomplete to Rivers, Eric (Allen, Cole). 2-10 Mccallie 41 Hardy, DeAngelo rush for 3 yards to the MCCALLIE44 (Stumb, Jake; Holzapfel, G.). 3-7 Mccallie 44 Hardy, DeAngelo rush for 8 yards to the MBA48, 1ST DOWN MCCALLIE (Stumb, Jake). R4 Conklin, Jack punt 22 yards to the MBA26, out-of-bounds. 1-10 MBA 48 6 plays, 34 yards, 2:27 MBA drive start at 02:45. Wilk, Patrick rush for 2 yards to the MBA28 (May, Michael). 1-10 MBA 26 2-8 MBA 28 Reed, Marcel pass intercepted by Byrd, Thompson at the MBA32, Byrd, Thompson return 32 yards to the MBAO, TOUCHDOWN, clock 02:31. 2 plays, 2 yards, 0:14 1-G MBA 03 Prescott, A. kick attempt good McCallie 7, MBA 0 Prescott, A. kickoff 60 yards to the MBAO, touchback. MBA drive start at 02:31. Hayles, Rhett rush for loss of 2 yards to the MBA18 (Howard, James; Hardy, Jay). 1-10 MBA 20 2-12 MBA 18 Reed, Marcel pass complete to Herbstreit, Zak for 10 yards to the MBA28 (Byrd, Thompson). **MBA 28** Hayles, Rhett rush for loss of 1 yard to the MBA27 (Mason, T.J.). 3-2 4-3 MBA 27 Schmadtke, Ryan punt 29 yards to the MCCALLIE44, fair catch by Byrd, Thompson. 3 plays, 7 yards, 2:03

MCCALLIE drive start at 00:28.

1-10 Mccallie 44 Harris, B. rush for 6 yards to the 50 yardline (Holzapfel, G.).

END OF 1st QUARTER: McCallie 7, MBA 0

		Time		1st D	owns	6	Conve	rsions			
Quarter Summary	Score	Poss	R	Р	Χ	Т	3rd	4th	Rushing	Passing	Penalties
MBA	0	05:10	0	1	0	1	1-3	0-0	7-(-9)	3-4-1-26	0-0
McCallie	7	06:50	3	1	Ο	4	2-3	0-1	12-66	1-2-0-15	0-0

Quickie Statistics (1st quarter) MBA vs McCallie (Dec. 5, 2019 at Cookeville, Tenn.)

Score

FIRST DOWNS

RUSHES-YARDS (NET)

TOTAL OFFENSE PLAYS-YARDS

PASSING YDS (NET)

Passes Att-Comp-Int

Fumble Returns-Yards

Kickoff Returns-Yards

Punts (Number-Avg)

Fumbles-Lost

02:31

Penalties-Yards

Interception Returns-Yards

Punt Returns-Yards

MBA MCCALLIE

7

4

15

12-66

2-1-0

14-81 0-0

0-0

1-4

1-0

0-0

0 - 7

1-32

1-22.0

0

1

26

7--9

4-3-1

11-17

0-0

0-0

0-0

0-0

0-0

0-0

2-29.0

	Possession Time	05:10	06:50
	Third-Down Conversions	1 of 3	2 of 3
	Fourth-Down Conversions	0 of 0	0 of 1
MBA		McCallie	
Rushing	No. Gain Loss Net TD Lg Avg	Rushing	No. Gain Loss Net TD Lg Avg
Wilk, Patrick	3 4 1 3 0 2 1.0	Hardy, DeAngelo	4 39 0 39 0 14 9.8
Hayles, Rhett	2 0 3 -3 0 0 -1.5	Harris, B.	7 18 0 18 0 6 2.6
Reed, Marcel	2 0 9 -9 0 0 -4.5	Rivers, Eric	1 9 0 9 0 9 9.0
Passing	C-A-I Yds TD Long Sack	Passing	C-A-I Yds TD Long Sack
Reed, Marcel	3-4-1 26 0 13 1	Hardy, DeAngelo	C-A-I Yds TD Long Sack 1-2-0 15 0 15 0
Receiving	No. Yards TD Long	Receiving	No. Yards TD Long
Mendoza, Noah	1 13 0 13	Rivers, Eric	1 15 0 15
Herbstreit, Zak	1 10 0 10	,	
McKennon, Jack	1 3 0 3		
Punting	No. Yds Avg Long In20 TB	Punting	No. Yds Avg Long In20 TB
Schmadtke, Ryan	2 58 29.0 29 1 0	Conklin, Jack	1 22 22.0 22 0 0
Punt Returns	No. Yards TD Long	Punt Returns	No. Yards TD Long
T drit Retains	No. Taras 12 Long	T drit Retains	No. Paras 1D Long
Kick Returns	No. Yards TD Long	Kick Returns	No. Yards TD Long
	_	Byrd, Thompson	1 4 0 4
Tackles	UA-A Total Sacks TFL	Tackles	UA-A Total Sacks TFL
Stumb, Jake	3-1 3.5 0.0 0.0	May, Michael	2-0 2.0 0.0 0.0
Holzapfel, G.	2-1 2.5 0.0 0.0	Mason, T.J.	2-0 2.0 0.0 1.0
Hayworth, H.	2-0 2.0 0.0 0.0	Smith, Adam	1-1 1.5 0.5 1.5
Allen, Cole	2-0 2.0 0.0 0.0	Tessmann, J.	1-0 1.0 0.0 0.0
Otr Time	Scoring Play		V-H

MCCALLIE - Byrd, Thompson 32 yd interception return (Prescott, A. kick)

Play-by-Play Summary (2nd quarter) MBA vs McCallie (Dec. 5, 2019 at Cookeville, Tenn.)

2-4 Mccallie 50	Start of 2nd quarter, clock 12:00.	
	Hardy, DeAngelo pass complete to Rivers, Eric for 6 yards to the MBA44, 1ST DOWN MCCALLIE (Stumb, Jake).	P5
1-10 MBA 44	Harris, B. rush for 1 yard to the MBA43 (Endom, John; Jackson, H.).	
	PENALTY MCCALLIE false start (Phillips, Trey) 5 yards to the MBA48.	
	Rivers, Eric rush for 1 yard to the MBA47 (Turks, Jordan; Endom, John). Timeout McCallie, clock 09:41.	
	Hardy, DeAngelo pass incomplete to Rivers, Eric.	
4-13 MBA 47	Conklin, Jack punt 47 yards to the MBAO, touchback.	
MDA drive start at 00.27	5 plays, 9 yards, 3:01	
MBA drive start at 09:27 1-10 MBA 20 Wilk,	, Patrick rush for 3 yards to the MBA23 (Tessmann, J.).	
	d, Marcel sacked for loss of 1 yard to the MBA22 (Crowder, Aaron).	
	, Patrick rush for no gain to the MBA22 (Howard, James).	
4-8 MBA 22 Schm	nadtke, Ryan punt 35 yards to the MCCALLIE43, fair catch by Byrd, Thompson.	
MCCALLIE drive start at	<i>3 plays, 2 yards, 2:02</i> 07:25	
1-10 Mccallie 43	Harris, B. rush for 3 yards to the MCCALLIE46 (Allocco, D.).	
2-7 Mccallie 46	Cagle, Gavin rush for 1 yard to the MCCALLIE47 (Hayworth, H.).	
	Rivers, Eric rush for 17 yards to the MBA36, 1ST DOWN MCCALLIE (Battle, Maxwell; Holzapfel, G.).	R6
	Cagle, Gavin rush for no gain to the MBA36 (Turks, Jordan; Holzapfel, G.).	
	Hardy, DeAngelo sacked for loss of 6 yards to the MBA42 (Endom, John).	
	Rivers, Eric rush for 5 yards to the MBA37 (Cook, Nasir).	
4-11 MBA 37	Conklin, Jack punt 18 yards to the MBA19, downed.	
MBA drive start at 03:35	<i>6 plays, 20 yards, 3:50</i> 5.	
	d, Marcel pass complete to McKennon, Jack for 81 yards to the MCCALLIEO, 1ST DOWN MBA,	P2
	CHDOWN, clock 03:23.	
1-G Mccallie 03 Bulaç	garino, A. kick attempt good. McCallie 7, MBA 7	
	1 play, 81 yards, 0:12	
	nadtke, Ryan kickoff 48 yards to the MCCALLIE12, Byrd, Thompson return 15 yards to the	
	ALLIE27 (Stevens, Turner; Davis, Eli).	
MCCALLIE drive start at 1-10 Mccallie 27	Hardy, DeAngelo rush for 3 yards to the MCCALLIE30 (Holzapfel, G.).	
	Hardy, DeAngelo pass complete to Byrd, Thompson for 11 yards to the MCCALLIE41, 1ST DOWN	P7
	MCCALLIE (Cook, Nasir).	
1-10 Mccallie 41 H	Hardy, DeAngelo rush for 2 yards to the MCCALLIE43 (Allen, Cole).	DO
	Hardy, DeAngelo pass complete to Rivers, Eric for 13 yards to the MBA44, 1ST DOWN MCCALLIE (Allocco, D.).	P8
	Rivers, Eric rush for 44 yards to the MBAO, 1ST DOWN MCCALLIE, TOUCHDOWN, clock 01:26.	R9
1-G MBA 03 F	Prescott, A. kick attempt good.	
	McCallie 14, MBA 7	
ı	5 plays, 73 yards, 1:57 Prescott, A. kickoff 34 yards to the MBA26, fair catch by Herbstreit, Zak.	
MBA drive start at 01:26	3	
1-10 MBA 26 Reed	d, Marcel rush for 20 yards to the MBA46, 1ST DOWN MBA (Byrd, Thompson).	R3
	d, Marcel pass incomplete to Banks, Sam (Byrd, Thompson).	
	d, Marcel sacked for loss of 8 yards to the MBA38 (Hardy, Jay). of half, clock 00:00.	
Liid	3 plays 12 vards 1:26	

3 plays, 12 yards, 1:26 END OF 2nd QUARTER: McCallie 14, MBA 7

		Time		1st D	owns	5	Conve	rsions			
Quarter Summary	Score	Poss	R	Р	Χ	Т	3rd	4th	Rushing	Passing	Penalties
MBA	7	03:40	1	1	0	2	0-1	0-0	5-14	1-2-0-81	0-0
McCallie	7	08:20	2	3	0	5	1-3	0-0	11-71	3-4-0-30	1-5

Quickie Statistics (Halftime) MBA vs McCallie (Dec. 5, 2019 at Cookeville, Tenn.)

Score

Qtr

Time

2nd 03:23

02:31

01:26

Scoring Play

FIRST DOWNS

RUSHES-YARDS (NET)

TOTAL OFFENSE PLAYS-YARDS

PASSING YDS (NET)

Passes Att-Comp-Int

Fumble Returns-Yards

Kickoff Returns-Yards

Punts (Number-Avg)

Interception Returns-Yards

Punt Returns-Yards

MBA MCCALLIE

14

45

0-0

0-0

2-19

1-32

V-H

0 - 7

7 - 14

7 - 7

3-29.0

23-137

6-4-0

29-182

7

3

12-5

107

0-0

0-0

0-0

0-0

3-31.0

6-4-1

18-112

	Fumbles-Lost	0-0	1-0
	Penalties-Yards	0-0	1-5
	Possession Time	08:50	15:10
	Third-Down Conversions	1 of 4	3 of 6
	Fourth-Down Conversions	0 of 0	0 of 1
MBA		McCallie	
Rushing	No. Gain Loss Net TD Lg Avg	Rushing	No. Gain Loss Net TD Lg Avg
Wilk, Patrick	5 7 1 6 0 3 1.2	Rivers, Eric	5 76 0 76 1 44 15.2
Reed, Marcel	5 20 18 2 0 20 0.4 2 0 3 -3 0 0 -1.5	Hardy, DeAngelo	7 44 6 38 0 14 5.4
Hayles, Rhett	2 0 3 -3 0 0 -1.5	Harris, B.	9 22 0 22 0 6 2.4
		Cagle, Gavin	2 1 0 1 0 1 0.5
Passing	C-A-I Yds TD Long Sack	Passing	C-A-I Yds TD Long Sack
Reed, Marcel	4-6-1 107 1 81 3	Hardy, DeAngelo	4-6-0 45 0 15 1
rtood, maroor	101 107 1 01	riaray, borangolo	
Receiving	No. Yards TD Long	Receiving	No. Yards TD Long
McKennon, Jack	2 84 1 81	Rivers, Eric	3 34 0 15
Mendoza, Noah	1 13 0 13	Byrd, Thompson	1 11 0 11
Herbstreit, Zak	1 10 0 10	·	
D	N VI A I I OO TR	D 11	N VI A I I OO TR
Punting	No. Yds Avg Long In20 TB	Punting	No. Yds Avg Long In20 TB
Schmadtke, Ryan	3 93 31.0 35 1 0	Conklin, Jack	3 87 29.0 47 1 1
Punt Returns	No. Yards TD Long	Punt Returns	No. Yards TD Long
T drit Netarris	No. Taras 1D Long	T drit Retains	No. Taras TD Long
Kick Returns	No. Yards TD Long	Kick Returns	No. Yards TD Long
	· · · · · · · · · · · · · · · · · · ·	Byrd, Thompson	2 19 0 15
		•	
Tackles	UA-A Total Sacks TFL	Tackles	UA-A Total Sacks TFL
Stumb, Jake	4-1 4.5 0.0 0.0	Byrd, Thompson	2-0 2.0 0.0 0.0
Holzapfel, G.	3-3 4.5 0.0 0.0	May, Michael	2-0 2.0 0.0 0.0
Allen, Cole	3-0 3.0 0.0 0.0	Mason, T.J.	2-0 2.0 0.0 1.0
Hayworth, H.	3-0 3.0 0.0 0.0	Tessmann, J.	2-0 2.0 0.0 0.0

MCCALLIE - Byrd, Thompson 32 yd interception return (Prescott, A. kick)

MBA - McKennon, Jack 81 yd pass from Reed, Marcel (Bulagarino, A. kick), 1-81 0:12

MCCALLIE - Rivers, Eric 44 yd run (Prescott, A. kick), 5-73 1:57

Play-by-Play Summary (3rd quarter) MBA vs McCallie (Dec. 5, 2019 at Cookeville, Tenn.)

Start of 3rd quarter, clock 12:00. 3-18 MBA 38 MCCALLIE ball on MCCALLIE40. Prescott, A. kickoff 59 yards to the MBA1, McKennon, Jack return 18 yards to the MBA19 (Crowder, Aaron). MBA drive start at 12:00 1-10 MBA 19 Reed, Marcel pass incomplete to Herbstreit, Zak (Robinson, N.). 2-10 MBA 19 Ρ4 Reed, Marcel pass complete to Herbstreit, Zak for 21 yards to the MBA40, 1ST DOWN MBA (May, Michael; Robinson, N.). 1-10 MBA 40 Reed, Marcel pass incomplete to Mendoza, Noah. Reed, Marcel pass complete to McKennon, Jack for 10 yards to the 50 yardline, 1ST DOWN 2-10 MBA 40 P5 MBA (Byrd, Thompson). 1-10 MBA 50 Reed, Marcel pass complete to Herbstreit, Zak for 13 yards to the MCCALLIE37, 1ST DOWN Р6 MBA (Byrd, Thompson; Tessmann, J.). Wilk, Patrick rush for 15 yards to the MCCALLIE22, 1ST DOWN MBA (Byrd, Thompson). 1-10 Mccallie 37 R7 1-10 Mccallie 22 Reed, Marcel sacked for loss of 6 yards to the MCCALLIE28 (Howard, James) Reed, Marcel pass complete to McKennon, Jack for 1 yard to the MCCALLIE27 (Rivers, 2-16 Mccallie 28 Eric; Robinson, N.). 3-15 Mccallie 27 Reed, Marcel sacked for loss of 8 yards to the MCCALLIE35 (Howard, James). 4-23 Mccallie 35 Tyrone, William punt 35 yards to the MCCALLIEO, touchback. 9 plays, 46 yards, 4:27 MCCALLIE drive start at 07:33. 1-10 Mccallie 20 Rivers, Eric rush for 3 yards to the MCCALLIE23 (Turks, Jordan). Hardy, DeAngelo sacked for loss of 5 yards to the MCCALLIE18 (Holzapfel, G.; Hayworth, H.). Mccallie 23 Hardy, DeAngelo pass complete to Rivers, Eric for 14 yards to the MCCALLIE32, 1ST DOWN P10 3-12 Mccallie 18 MCCALLIE (Allen, Cole). 1-10 Mccallie 32 Hardy, DeAngelo rush for no gain to the MCCALLIE32 (Holzapfel, G.; Gaw, Daniel). Harris, B. rush for 49 yards to the MBA19, 1ST DOWN MCCALLIE (Allen, Cole). 2-10 Mccallie 32 R11 1-10 MBA 19 Harris, B. rush for 5 yards to the MBA14 (Hayworth, H.; Turks, Jordan). 2-5 MBA 14 Hardy, DeAngelo rush for 1 yard to the MBA13 (Allen, Cole). 3-4 MBA 13 Rivers, Eric rush for 2 yards to the MBA11 (Turks, Jordan). 4-2 MBA 11 Harris, B. rush for 7 yards to the MBA4, 1ST DOWN MCCALLIE (Battle, Maxwell). R12 1-G MBA 04 Hardy, DeAngelo rush for no gain to the MBA4 (Stumb, Jake; Allocco, D.), PENALTY MBA face mask 2 yards to the MBA2. 1-G MBA 02 1st and 2. 1-G MBA 02 Harris, B. rush for loss of 3 yards to the MBA5 (Gaw, Daniel). 2-G MBA 05 Hardy, DeAngelo rush for 3 yards to the MBA2 (Holzapfel, G.). 3-G MBA 02 Hardy, DeAngelo rush for 2 yards to the MBAO, TOUCHDOWN, clock 01:54. 1-G MBA 03 Prescott, A. kick attempt good. McCallie 21, MBA 7 13 plays, 80 yards, 5:39 Prescott, A. kickoff 52 yards to the MBA8, out-of-bounds, MBA ball on MBA8. MBA drive start at 01:54. 1-10 MBA 08 Wilk, Patrick rush for 2 yards to the MBA10 (Howard, James). 2-8 MBA 10 Reed, Marcel pass incomplete to Herbstreit, Zak. 3-8 MBA 10 Reed, Marcel pass complete to Herbstreit, Zak for 16 yards to the MBA26, 1ST DOWN MBA P8 (Rivers, Eric). 1-10 MBA 26 Reed, Marcel pass incomplete to Mendoza, Noah. 2-10 MBA 26 Timeout MBA, clock 00:22. 2-10 MBA 26 Reed, Marcel sacked for loss of 8 yards to the MBA18 (Mason, T.J.; Smith, Adam). END OF 3rd QUARTER: McCallie 21, MBA 7

		Time		1st D	owns	;	Conver	sions			
Quarter Summary	Score	Poss	R	Р	Χ	Т	3rd	4th	Rushing	Passing	Penalties
MBA	0	06:21	1	4	0	5	0-1	0-0	5-(-5)	5-9-0-61	1-2
McCallie	7	05:39	2	1	0	3	2-3	1-1	12-64	1-1-0-14	0-0

Quickie Statistics (3rd quarter) MBA vs McCallie (Dec. 5, 2019 at Cookeville, Tenn.)

Score

FIRST DOWNS

RUSHES-YARDS (NET)

TOTAL OFFENSE PLAYS-YARDS

PASSING YDS (NET)

Passes Att-Comp-Int

Fumble Returns-Yards

Kickoff Returns-Yards

Punts (Number-Avg)

Interception Returns-Yards

Punt Returns-Yards

MBA MCCALLIE

21

12

59

0-0

0-0

2-19

1-32

7 - 7

7 - 21

7 - 14

3-29.0

35-201

7-5-0

42-260

7

8

17-0

168

0-0

0-0

0-0

1-18

4-32.0

15-9-1

32-168

	Fumbles-Lost	0-0	1-0
	Penalties-Yards	1-2	1-5
	Possession Time	15:11	20:49
	Third-Down Conversions	2 of 6	5 of 9
	Fourth-Down Conversions	0 of 0	1 of 2
MBA		McCallie	
Rushing	No. Gain Loss Net TD Lg Avg	Rushing	No. Gain Loss Net TD Lg Avg
Wilk, Patrick	7 24 1 23 0 15 3.3	Rivers, Eric	7 81 0 81 1 44 11.6
Hayles, Rhett	2 0 3 -3 0 0 -1.5	Harris, B.	13 83 3 80 0 49 6.2
Reed, Marcel	8 20 40 -20 0 20 -2.5	Hardy, DeAngelo	13 50 11 39 1 14 3.0
		Cagle, Gavin	2 1 0 1 0 1 0.5
Passing	C-A-I Yds TD Long Sack	Passing	C-A-I Yds TD Long Sack
Reed, Marcel	9-15-1 168 1 81 6	Hardy, DeAngelo	5-7-0 59 0 15 2
rtoca, marcor	, 10 1 100 1 01 0	riaray, borangolo	0,000,000
Receiving	No. Yards TD Long	Receiving	No. Yards TD Long
McKennon, Jack	4 95 1 81	Rivers, Eric	4 48 0 15
Herbstreit, Zak	4 60 0 21	Byrd, Thompson	1 11 0 11
Mendoza, Noah	1 13 0 13	,	
Punting	No. Yds Avg Long In20 TB	Punting	No. Yds Avg Long In20 TB
Schmadtke, Ryan	3 93 31.0 35 1 0	Conklin, Jack	3 87 29.0 47 1 1
Tyrone, William	1 35 35.0 35 0 1		
Punt Returns	No. Yards TD Long	Punt Returns	No. Yards TD Long
T drit Retains	TVO. Taras TB Long	T diff (Ctdiff)	No. raras 12 Long
Kick Returns	No. Yards TD Long	Kick Returns	No. Yards TD Long
McKennon, Jack	1 18 0 18	Byrd, Thompson	2 19 0 15
Tackles	UA-A Total Sacks TFL	Tackles	UA-A Total Sacks TFL
Holzapfel, G.	4-5 6.5 0.5 0.5	Byrd, Thompson	4-1 4.5 0.0 0.0
Allen, Cole	6-0 6.0 0.0 0.0	Howard, James	4-1 4.5 2.0 2.5
Stumb, Jake	4-2 5.0 0.0 0.0	Mason, T.J.	2-1 2.5 0.5 1.5
Turks, Jordan	3-3 4.5 0.0 0.0	May, Michael	2-1 2.5 0.0 0.0
Qtr Time	Scoring Play		V-H
Otr Time 1st 02:31	MCCALLIE - Byrd, Thompson 32 yd inte	rception return (Pres	
131 02.01	moonie by an incinpour of your lite	i ooption i otanii (i i o	300 tt, 7 tt 1010)

MBA - McKennon, Jack 81 yd pass from Reed, Marcel (Bulagarino, A. kick), 1-81 0:12

MCCALLIE - Rivers, Eric 44 yd run (Prescott, A. kick), 5-73 1:57

MCCALLIE - Hardy, DeAngelo 2 yd run (Prescott, A. kick), 13-80 5:39

2nd 03:23

01:26 3rd 01:54

Play-by-Play Summary (4th quarter) MBA vs McCallie (Dec. 5, 2019 at Cookeville, Tenn.)

3-18 MBA 18 3-18 MBA 18	Start of 4th quarter, clock 12:00. McKennon, Jack rush for 5 yards to the MBA23 (Looper, Chase).	
4-13 MBA 23	Schmadtke, Ryan punt 26 yards to the MBA49, fair catch by Byrd, Thompson.	
MCCALLIE drive st	6 plays, 15 yards, 2:24 art at 11:30	
1-10 MBA 49		R13
1-10 MBA 16		
2-4 MBA 10	, , , , , , , , , , , , , , , , , , ,	R14
4.0. 1404.00	Jordan).	
1-G MBA 03		
2-G MBA 01 1-G MBA 03	j. j	
I-G IVIDA US	McCallie 28, MBA 7	
	5 plays, 49 yards, 2:27	
	Prescott, A. kickoff 56 yards to the MBA4, McKennon, Jack return 21 yards to the MBA25	
	(Crowder, Aaron), PENALTY MBA illegal block 10 yards to the MBA15, 1st and 10, MBA ball	
	on MBA15.	
MBA drive start at		
1-10 MBA 15	Hayles, Rhett rush for 2 yards to the MBA17 (Robinson, N.).	
2-8 MBA 17	Reed, Marcel pass complete to Banks, Sam for 10 yards to the MBA27 (Robinson, N.), PENALTY MBA holding (Buntin, Gaits) 12 yards to the MBA5, NO PLAY.	
2-20 MBA 05	Wilk, Patrick rush for 16 yards to the MBA21 (Tessmann, J.).	
3-4 MBA 21	Banks, Sam pass incomplete to Mendoza, Noah, QB hurry by Jones, Caleb.	
4-4 MBA 21	Reed, Marcel pass complete to Mendoza, Noah for 10 yards to the MBA31, 1ST DOWN MBA (May,	P9
	Michael).	
1-10 MBA 31	Reed, Marcel rush for 1 yard to the MBA32 (Tessmann, J.).	
2-9 MBA 32	Reed, Marcel sacked for loss of 2 yards to the MBA30 (Crowder, Aaron).	
3-11 MBA 30	Reed, Marcel pass complete to Wilk, Patrick for 1 yard to the MBA31 (Mason, T.J.).	
4-10 MBA 31	Tyrone, William sacked for loss of 4 yards to the MBA27 (Hardy, Jay).	
MCCALLIE drive st	8 plays, 12 yards, 4:39	
1-10 MBA 27		
1-10 WBA 27	Hardy, DeAngelo recovered by MBA Cook, Nasir at MBA4, Cook, Nasir for 1 yard to the MBA5. 1 play, 23 yards, 0:15	
MBA drive start at	04:09, MBA ball on MBA5.	
1-10 MBA 05	Tyrone, William rush for 5 yards to the MBA10 (Robinson, N.).	
2-5 MBA 10	Tyrone, William rush for no gain to the MBA10 (Mason, T.J.).	
3-5 MBA 10	Tyrone, William pass complete to Mendoza, Noah for 19 yards to the MBA29, 1ST DOWN MBA (Mitchell, Manny).	P10
1-10 MBA 29	McKennon, Jack rush for 5 yards to the MBA34 (Robinson, N.).	
2-5 MBA 34	Tyrone, William rush for 3 yards to the MBA37 (Crowder, Aaron).	D11
3-2 MBA 37	Wilk, Patrick rush for 8 yards to the MBA45, 1ST DOWN MBA (Crowder, Aaron).	R11
1-10 MBA 45	Tyrone, William rush for 10 yards to the MCCALLIE45, 1ST DOWN MBA (Crowder, Aaron), PENALTY MCCALLIE personal foul (Crowder, Aaron) 15 yards to the MCCALLIE30, 1ST DOWN MBA.	X13
1-10 Mccallie 30	1st and 10.	
1-10 Mccallie 30	Tyrone, William sacked for loss of 7 yards to the MCCALLIE37 (Smith, Adam).	
	End of game, clock 00:00.	
	8 plays, 58 yards, 4:09	
	FINAL SCORE: McCallie 28, MBA 7	

Time 1st Downs Conversions Quarter Summary Score Rushing Penalties Passing 2 2 0 MBA 0 09:18 2-5 1-2 13-42 3-4-0-30 2-22 McCallie 7 02:42 0 0-0 0-0 6-72 0-0-0-0 1-15

Quickie Statistics (4th quarter) MBA vs McCallie (Dec. 5, 2019 at Cookeville, Tenn.)

Score

MBA Rushing Wilk, Patrick McKennon, Jack Tyrone, William Hayles, Rhett

Passing Reed, Marcel Tyrone, William

Receiving McKennon, Jack Herbstreit, Zak Mendoza, Noah Wilk, Patrick

Punting

Tackles Holzapfel, G. Allen, Cole Allocco, D.

Stumb, Jake

Qtr

1st

2nd

3rd

4th

Time

02:31

03:23

01:26 01:54

09:03

Schmadtke, Ryan Tyrone, William

Punt Returns

Kick Returns McKennon, Jack

4-2

Scoring Play

5.0

0.0

0.0

MBA - McKennon, Jack 81 yd pass from Reed, Marcel (Bulagarino, A. kick), 1-81 0:12

MCCALLIE - Rivers, Eric 44 yd run (Prescott, A. kick), 5-73 1:57

MCCALLIE - Byrd, Thompson 32 yd interception return (Prescott, A. kick)

MCCALLIE - Hardy, DeAngelo 2 yd run (Prescott, A. kick), 13-80 5:39

MCCALLIE - Hardy, DeAngelo 1 yd run (Prescott, A. kick), 5-49 2:27

FIRST DOWNS

RUSHES-YARDS (NET)

PASSING YDS (NET)

Passes Att-Comp-Int

MBA

30-42

19-12-1

198

7

13

MCCALLIE

28

14

59

41-273

7-5-0

1 asses Att-comp-int	17-12-1	7-3-0	
TOTAL OFFENSE PLAYS-YAR	DS 49-240	48-332	
Fumble Returns-Yards	1-1	0-0	
Punt Returns-Yards	0-0	0-0	
Kickoff Returns-Yards	2-39	2-19	
Interception Returns-Yards	0-0	1-32	
Punts (Number-Avg)	5-30.8	3-29.0	
Fumbles-Lost	0-0	2-1	
Penalties-Yards	3-24	2-20	
Possession Time	24:29	23:31	
Third-Down Conversions	4 of 11	5 of 9	
Fourth-Down Conversions	1 of 2	1 of 2	
	McCallie		
No. Gain Loss Net TD Lg Avg	Rushing	No Gain Lo	ss Net TD Lg Avg
9 48 1 47 0 16 5.2	Hardy, DeAngelo		11 103 2 33 6.1
2 10 0 10 0 5 5.0	Harris, B.	15 91	3 88 0 49 5.9
6 18 11 7 0 10 1.2	Rivers, Eric	7 81	0 81 1 44 11.6
3 2 3 -1 0 2 -0.3	Cagle, Gavin	2 1	0 1 0 1 0.5
CAL Vds TD Long Sook	Dassina	C A I	Vda TD Lang Cook
C-A-I Yds TD Long Sack 11-17-1 179 1 81 7	<u>Passing</u> Hardy, DeAngelo	C-A-I 5-7-0	Yds TD Long Sack 59 0 15 2
1-1-0 19 0 19 2	riardy, bearigeto	3-7-0	37 0 13 2
No. Yards TD Long	Receiving	No. Yards	
4 95 1 81	Rivers, Eric	4 48	
4 60 0 21	Byrd, Thompson	1 11	0 11
3 42 0 19 1 1 0 1			
1 1 0 1			
No. Yds Avg Long In20 TB	Punting	No. Yds	Ava Lona In20 TB
4 119 29.8 35 1 0	Conklin, Jack	3 87	Avg Long In20 TB 29.0 47 1 1
1 35 35.0 35 0 1			
No. Yards TD Long	Punt Returns	No. Yards	TD Long
No. Yards TD Long	Kick Returns	No. Yards	TD Long
No. Yards TD Long 2 39 0 21	Byrd, Thompson	No. Yards 2 19	TD Long 0 15
UA-A Total Sacks TFL	Tackles	UA-A Tota	al Sacks TFL
4-5 6.5 0.5 0.5	Crowder, Aaron	7-1 7.	
6-0 6.0 0.0 0.0	Robinson, N.	4-2 5.0	
4-2 5.0 0.0 0.0	Byrd, Thompson	4-1 4.	
		4.4	- 0- 1-

Mason, T.J.

4-1

4.5

0.5

1.5

V-H

0 - 7

7 - 7

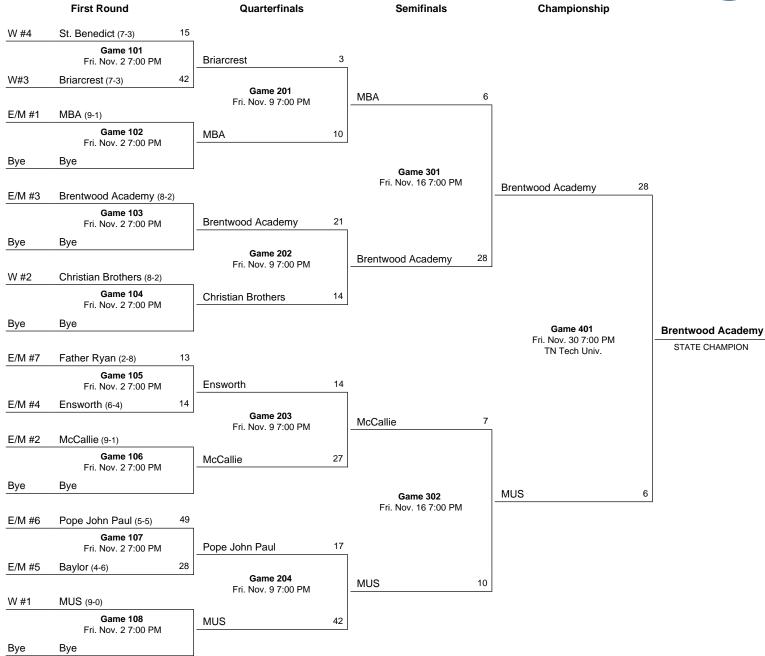
7 - 14

7 - 21

7 - 28

November 2 - November 30, 2018



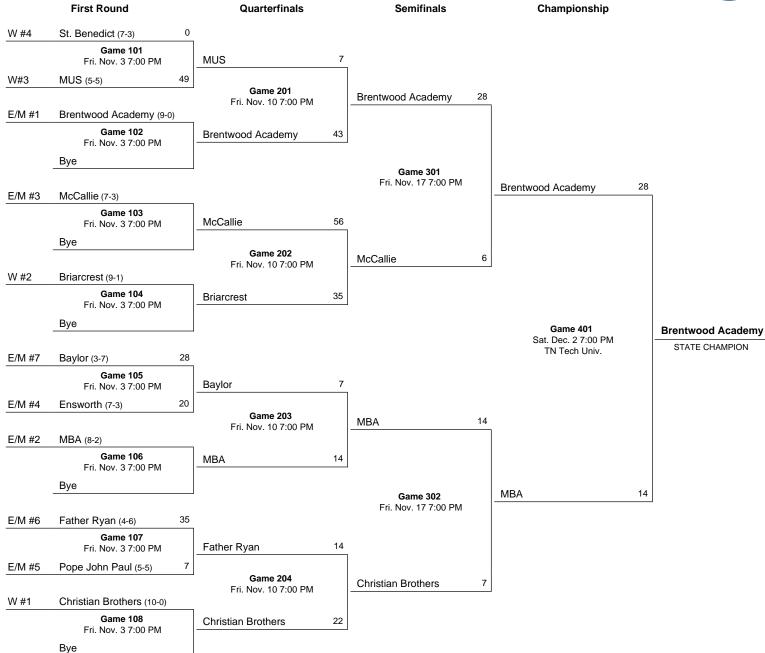


Notes:

All times are local time. The bottom of the bracket will host the First Round and Quarterfinal Round. The higher seeded team will host the Semifinal Round. If two schools are the same seed, in even numbered years the bottom team in each bracket shall be host the team.

November 3 - December 2, 2017



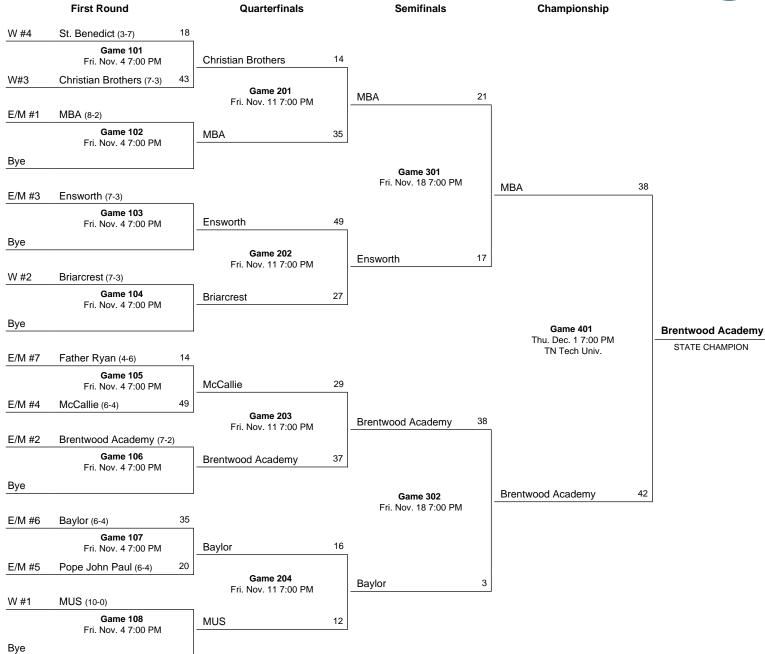


Notes:

All times are local time. The bottom of the bracket will host the First Round and Quarterfinal Round. The higher seeded team will host the Semifinal Round. If two schools are the same seed, in odd numbered years the top team in each bracket shall be host the team.

November 4 - December 3, 2016



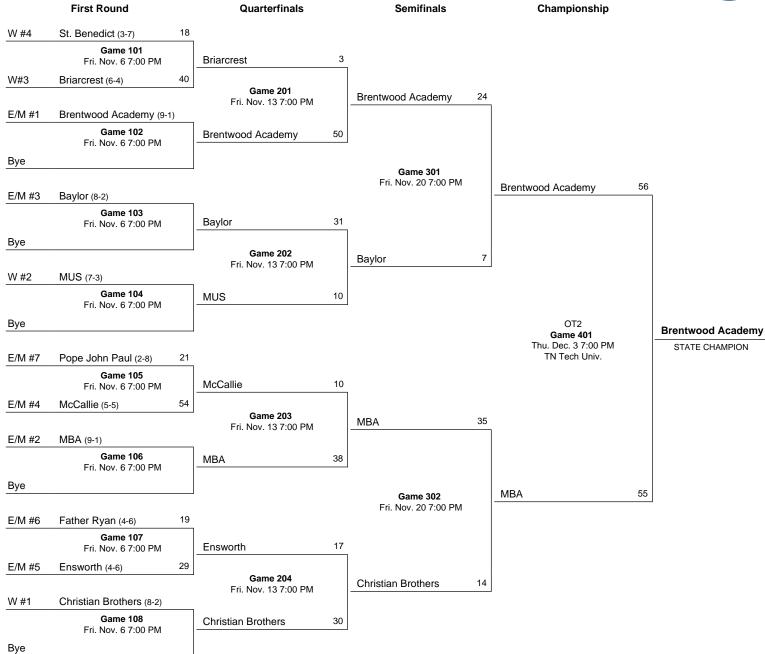


Notes:

All times are local time. The bottom of the bracket will host the First Round and Quarterfinal Round. The higher seeded team will host the Semifinal Round. If two schools are the same seed, in even numbered years the bottom team in each bracket shall be host the team.

November 6 - December 5, 2015





Notes:

All times are local time. The bottom of the bracket will host the First Round and Quarterfinal Round. The higher seeded team will host the Semifinal Round. If two schools are the same seed, in odd numbered years the top team in each bracket shall be host the team.

November 7 - December 4, 2014





November 8 - December 5, 2013





November 2 - November 29, 2012





November 4 - December 1, 2011





November 5 - December 2, 2010





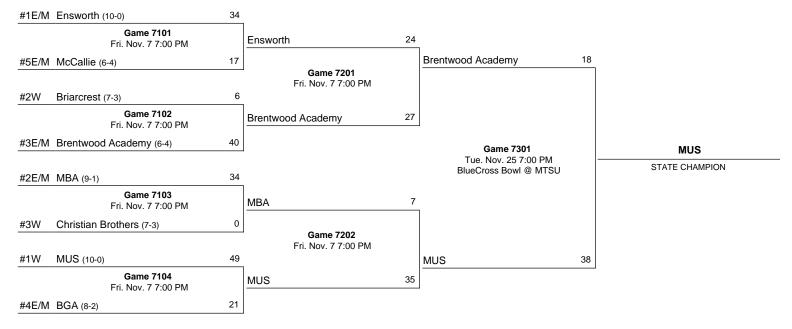
November 6 - December 3, 2009






November 7 - November 25, 2008 -





November 3 - November 18, 2006 -





Scoring Summary

Scoring Summary (Final) 2006 DII Blue Cross Bowl McCallie vs Brentwood Academy (Nov 18, 2006 at Murfreesboro, Tenn.) McCallie (10-2) vs. Brentwood Academy (11-1) Date: Nov 18, 2006 Site: Murfreesboro, Tenn. Stadium: Floyd Stadium Attendance: 2205 1 2 3 4 Score by Quarters Score McCallie..... 0 13 0 21 - 34 Brentwood Academy... 3 14 7 13 - 37 Scoring Summary: 1st 06:34 BAHS - Baker, Tyler 32 yd field goal 11 plays, 50 yards, TOP 5:26, MHS 0 - BAHS 3 2nd 11:51 BAHS - Kottas, Bill 0 yd fumble recovery (Baker, Tyler kick) 6 plays, 67 yards, TOP 3:08, MHS 0 - BAHS 1009:23 MHS - Poindexter, R. 18 yd run (Bradford, Joel kick) 7 plays, 80 yards, TOP 2:28, MHS 7 - BAHS 10 04:01 BAHS - Caffee, Trent 4 yd run (Baker, Tyler kick) 5 plays, 80 yards, TOP 1:09, MHS 7 - BAHS 17 03:17 MHS - Coleman, B.J. 1 yd run (Bradford, Joel kick failed) 3 plays, 82 yards, TOP 0:44, MHS 13 - BAHS 17 3rd 02:46 BAHS - Caffee, Trent 3 yd run (Baker, Tyler kick) 8 plays, 42 yards, TOP 3:48, MHS 13 - BAHS 24 4th 09:15 BAHS - Caffee, Trent 13 yd run (Baker, Tyler kick) 9 plays, 61 yards, TOP 4:19, MHS 13 - BAHS 31 09:04 MHS - Dozier, Walter 63 yd pass from Coleman, B.J. (Bradford, Joel kick) 1 play, 63 yards, TOP 0:11, MHS 20 - BAHS 31 06:47 BAHS - White, Ryan 39 yd run (Baker, Tyler kick failed) 5 plays, 72 yards, TOP 2:17, MHS 20 - BAHS 37 04:32 MHS - Coleman, B.J. 3 yd run (Bradford, Joel kick) 7 plays, 75 yards, TOP 2:15, MHS 27 - BAHS 37 02:34 MHS - Poindexter, R. 1 yd run (Bradford, Joel kick) 9 plays, 47 yards, TOP 1:58, MHS 34 - BAHS 37 End of Game: 9:23 Total elapsed time: 2:23

Kickoff time: 7:00 pm Officials: Referee: Al Pond; Umpire: Tim Webster; Linesman: Hank White; Line judge: Craig Gonsewski; Back judge: Bob Pack; Field judge: ECO:; Side judge: Eugene London; Scorer: Janet Layman; Wind: NNW 10m Weather: Partly Cloudy Temperature: 47

Offensive MVP: Trent Caffee (BHS) Defensive MVP: Jay Fullam (McCallie)

Team Statistics

Team Statistics (Final)
2006 DII Blue Cross Bowl
McCallie vs Brentwood Academy (Nov 18, 2006 at Murfreesboro, Tenn.)

	MHS	BAHS
FIRST DOWNS	19	22
Rushing	8	13
Passing	11	9
Penalty	0	0
NET YARDS RUSHING	122	272
Rushing Attempts	32	42
Average Per Rush	3.8	6.5
Yards Gained Rushing	162	286
Yards Lost Rushing	40	14
NET YARDS PASSING	346	188
Completions-Attempts-Int	17-28-0	14-19-0
Average Per Attempt	12.4	9.9
Average Per Completion	20.4	13.4
TOTAL OFFENSE YARDS	468	460
Total offense plays	_60	_61
Average Gain Per Play	7.8	7.5
Fumbles: Number-Lost	1-0	3-1
Penalties: Number-Yards	1-10	5-34
PUNTS-YARDS	5-179	2-80
Average Yards Per Punt	35.8	40.0
Net Yards Per Punt	29.2	40.0
Inside 20	1	1
50+ Yards	1	0
TouchbacksFair catch	1 0	0 1
	4-212	7-409
KICKOFFS-YARDSAverage Yards Per Kickoff	53.0	58.4
Net Yards Per Kickoff	36.2	45.1
Touchbacks	0	3
Punt returns: Number-Yards-TD.	0-0-0	2-13-0
Average Per Return	0.0	6.5
Kickoff returns: Number-Yds-TD	2-33-0	5-67-0
Average Per Return	16.5	13.4
Interceptions: Number-Yds-TD	0-0-0	0-0-0
Fumble Returns: Number-Yds-TD.	0-0-0	0-0-0
Miscellaneous Yards	0	0
Possession Time	19:58	28:02
1st Quarter	3:35	8:25
2nd Quarter	7:54	4:06
3rd Quarter	4:05	7:55
4th Quarter	4:24	7:36
Third-Down Conversions	5 of 12	6 of 10
Fourth-Down Conversions	1 of 2	0 of 0
Red-Zone Scores-Chances	4-4	5-6
Sacks By: Number-Yards	0 - 0	3-25
PAT Kicks	4-5	4-5
Field Goals	0-0	1-2

Individual Statistics

Individual Statistics (Final)
2006 DII Blue Cross Bowl
McCallie vs Brentwood Academy (Nov 18, 2006 at Murfreesboro, Tenn.)

McCallie									Brentwood A	ca	demy						
Rushing	No C	ain L	oss	Net	TD	Lg	Avg	3	Rushing		Gain	Loss	Net	: TD	Lg	Avç	J
Conney, Anthony	 13	79	0	79	0	23	6.1	- 1	White, Ryan		 149	7	142	2 1	 39	7.5	5
Poindexter, R.	7	43	2	41	2	18	5.9	9	Ford, Tyree	10	99	4	95	5 0	60	9.5	5
Fullam, Jay									Caffee, Trent				26	5 3	13	4.3	3
Coleman, B.J.									Harwood, Brooks								
Dozier, Walter									Garrett, John	2	6	0	e	5 0	5	3.0)
Totals									TEAM	2	0	3	_ 3	s n	n	_1 =	
100015	52	102	10	122	-	23	5.0	5	Totals								
Passing	Att-	-Cmp-I	nt Yd	s TI	Lo	ong	Sacl	ĸ									
Colomon D I									Passing								.
Coleman, B.J. Totals									Caffee, Trent								-)
iocais	20	, 1, 0	51	.0 1	_	05	•	,	Totals		19-14-	0 1	188	1	38	(
Receiving	No.	Yds	TD	Lor	ıg				iocais		17 11			_	30		,
Dundford Tool									Receiving	No	o. Yd	ls 1	rd Lo	ong			
Bradford, Joel Dozier, Walter	2	100	0	8					Garrett, John								
				. 6					·								
Poindexter, R.]	24	0	2	44				Kottas, Bill		3 2	ь	Τ	14			
Newman, Jonny Conney, Anthony]	13	0]	L3				White, Ryan		1 1	9	U	19			
Conney, Anthony]	L 2	0	_	2				White, Ryan Schuyler, Luke Totals		1 1	8	0	17			
Totals	17	346	1	. 8	33				Totals	-	14 18	8	1	38			
Punting	No.	. Yds	Av	g Lo	ong	In2	0	ТВ	Punting								ТВ
Bradford, Joel									Baker, Tyler								
Totals	5	179	35.	8	50		1	1	Totals		2 8	0 40	0.0	42		1	0
	Pι	ınts	Kick	offs	3]	Inte	rce	ot									
All Returns									All Returns	No	.Yds.L	g No.	.Yds.	.Lg	No.Y	ds.I	-g
Conney, Anthony									Garrett, John								
Fullam, Jay									White, Ryan	2	13 1	3 0	0	0	0	0	-
Totals	0	0 0	2	33 1	8	0	0	0	Coley, Johnson								
100010	J	5 0	ے	J J 1		U	J	J									0
Field goal atter	mp+≃								Ford Tyree	0	n	0 2	40	26	n	0	0
	_								TEAM Ford, Tyree Totals	2	13 1	.3 5	67	26	0	0	0
Kickoffs	No.	Yds	тв	ОВ	I	lvg			Field goal atte								
									Dalan Malan								
Bradford, Joel	4	± 212	U	Τ	53	5.0			Baker, Tyler Baker, Tyler		t 06:3 d 07:2		_				
									Kickoffs				-				
									KICKOIIS		o. Yd 				Avg 		
									Baker, Tyler		7 40	9 3	3 1	L 5	8.4		
									- ,								

FUMBLES: McCallie-Poindexter, R. 1-0. Brentwood Academy-White, Ryan 1-0; TEAM 1-1; Schuyler, Luke 1-0.

Drive Chart

Drive Chart (Final)
2006 DII Blue Cross Bowl
McCallie vs Brentwood Academy (Nov 18, 2006 at Murfreesboro, Tenn.)

		1	Drive S	tarted			Drive 1	Ended		Consu	med	
Team	Qtr	Spot	Time	Obtair	ned	Spot	Time	How L	ost	Pl-Yds	TOP	
MHS	1st.	M35	 06:34	Kickot	 f	B32	02:59	Downs		8-33 7-80 6-30	3:35	
MHS	2nd	M20	11:51	Kicko	Ef	в00	09:23	*TOUCH	DOWN	7-80	2:28#	
MHS	2nd	M20	08:04	Punt		M50	05:10	Punt		6-30	2:54	
MHS	2nd	M18	04:01	Kicko	f	B00	03:17	*TOUCH	DOWN	3-82	0:44#	
MHS	2nd		01:58	Punt		B43	00:10	Punt		8-47	1:48	
MHS	3rd	M20	12:00	Kickot	Ef	M19	10:02	Punt		31	1:58	
MHS	3rd		07:29	Misse	d FG	M11	06:34	Punt		35	0:55	
MHS	3rd	M20	02:46	Kickot	Ēf	M32	01:34	Punt		5-12 1-63 7-75	1:12	
MHS	4th	M37	09:15	Kicko	Ēf	B00	09:04	*TOUCH	DOWN	1-63	0:11	
MHS	4th	M25	06:47	Kicko	Ēf	B00	04:32	*TOUCH	DOWN	7-75	2:15#	
MHS	4th	B47	04:32	Kickot	f	В00	02:34	*TOUCH	DOWN	9-47	1:58#	
BAHS		B35	12:00	Kickot						11-50		
BAHS			02:59	Downs		M00	11:51	*TOUCH	DOWN	6-67		
BAHS			09:23	Kicko	Ef	B42	08:04	Punt		4-15	1:19	
BAHS			05:10	Punt		MUU	04:01	*TOUCH	DOWN	5-80	1:09#	
BAHS	2nd	B37	03:17	Kicko	Ef	B48	01:58	Punt		4-11	1:19	
BAHS	2nd	B04	00:10	Punt		B03	00:00	End o	f half	11	0:10	
BAHS	3rd	M46	10:02	Punt		M19	07:29	Misse	d FG	6-27	2:33#	
BAHS	3rd	M42	06:34	Punt		M00	02:46	*TOUCH	DOWN	8-42	3:48#	
BAHS	3rd	B39	01:34	Punt		M00	09:15	*TOUCH	DOWN	9-61	4:19#	
BAHS	4th	B28	09:04	Kickot	Ef	M00	06:47	*TOUCH	DOWN	5-72	2:17	
BAHS	4th	M48	02:34	Kickot	Ef	M31	00:00	End o	f half	11 6-27 8-42 9-61 5-72 4-17	2:34	
MHS				1st	2nd	3rd	4th	1st	2nd			
				Qtr		Qtr	Qtr	Half	Half			
Time of										 19:58		
3rd Down	Conv	zergi.	ons	03/33	3/5	01/03	2/3	3/6	2/6	5/12		
3rd Down Avg Fiel	d Pos	zitio	n	M35	У/ Э М17	M18	M38	M20	M28	M24		
4th Down	Cons	zarci	ona	0/1	0/0	0/0	1 / 1	0/1	1/1	1/2		
4CII DOWII	COII	V CI DI	OIIS	0/1	0/0	0/0	1/1	0/1	1/1	1/2		
BAHS				1st	2nd	3rd			2nd			
				Qtr				Half				
Time of	 ezzog							12:31				
Time of 3rd Down	Conv	zersi	ons	3/4	0/2	1/2	2/2	3/6	3/4	6/10		
Avg Fiel	d Pos	sitio	n	B34	B22	B50	B40	B26	B46	B35		
4th Down												
ICII DOWI			0110	5 / 0	0,0	5 / 0	5, 0	3,0	5 / 0	0,0		

Drive Chart (By Quarter)

		Drive S	started	1	Drive 1	≅nded	Consu	med
Team	Qtr Spot	Time	Obtained	Spot	Time	How Lost	Pl-Yds	TOP
BAHS	1st B35	12:00	Kickoff	M15	06:34	*FIELD GOAL	11-50	5:26#
MHS	1st M35	06:34	Kickoff	B32	02:59	Downs	8-33	3:35
BAHS	1st B33	02:59	Downs	M00	11:51	*TOUCHDOWN	6-67	3:08#
MHS	2nd M20	11:51	Kickoff	в00	09:23	*TOUCHDOWN	7-80	2:28#
BAHS	2nd B27	09:23	Kickoff	B42	08:04	Punt	4-15	1:19
MHS	2nd M20	08:04	Punt	M50	05:10	Punt	6-30	2:54
BAHS	2nd B20	05:10	Punt	M00	04:01	*TOUCHDOWN	5-80	1:09#
MHS	2nd M18	04:01	Kickoff	B00	03:17	*TOUCHDOWN	3-82	0:44#
BAHS	2nd B37	03:17	Kickoff	B48	01:58	Punt	4-11	1:19
MHS	2nd M10	01:58	Punt	B43	00:10	Punt	8-47	1:48
BAHS	2nd B04	00:10	Punt	В03	00:00	End of half	11	0:10
MHS	3rd M20	12:00	Kickoff	M19	10:02	Punt	31	1:58
BAHS	3rd M46	10:02	Punt	M19	07:29	Missed FG	6-27	2:33#
MHS	3rd M16	07:29	Missed FG	M11	06:34	Punt	35	0:55
BAHS	3rd M42	06:34	Punt	M00	02:46	*TOUCHDOWN	8-42	3:48#
MHS	3rd M20	02:46	Kickoff	M32	01:34	Punt	5-12	1:12
BAHS	3rd B39	01:34	Punt	M00	09:15	*TOUCHDOWN	9-61	4:19#
MHS	4th M37	09:15	Kickoff	в00	09:04	*TOUCHDOWN	1-63	0:11
BAHS	4th B28	09:04	Kickoff	M00	06:47	*TOUCHDOWN	5-72	2:17
MHS	4th M25	06:47	Kickoff	B00	04:32	*TOUCHDOWN	7-75	2:15#
MHS	4th B47	04:32	Kickoff	B00	02:34	*TOUCHDOWN	9-47	1:58#
BAHS	4th M48	02:34	Kickoff	M31	00:00	End of half	4-17	2:34

Defensive Statistics

Defensive Statistics (Final) 2006 DII Blue Cross Bowl McCallie vs Brentwood Academy (Nov 18, 2006 at Murfreesboro, Tenn.)

McCallie ## Player	Solo	Ast	Tot	TFL/Yds	FF	FR-Yd	Intc	BrUp	Blkd	Sack/Yds	QН	
33 Fullam, Jay	6	5	11	1.5/6								
11 Bible, Will	6	4	10							•		
25 Higgins, Guerin	7		7					1				
1 Dozier, Walter	4	2	6		1							
51 Green, Thomas	3	3	6	1.0/1						•		
6 Myres, Rivers	3	3	6	•			•	1		•		
45 Goss, Zach	1	4	5									
4 Adeniji, Jameel	1	3	4									
82 Green, Jeremy	1	2	3	•						•		
32 Conney, Anthony		3	3	0.5/2						•		
53 Myatt, Keith	2		2	•				1		•		
61 Bain, Josh	1	1	2	•						•		
8 Wells, John	1	•	1	•			•			•	•	
7 Newman, Jonny	1	•	1		•		•		•	•	•	
9 Bradford, Joel		1	1	•			•			•	•	
50 Rodes, Will	•	1	1				•		•	•	•	
Brentwood Academy												
Brentwood Academy ## Player	Solo	Ast	Tot	TFL/Yds	FF	FR-Yd	Intc	BrUp	Blkd	Sack/Yds	QН	
## Player	Solo 6	Ast 	Tot 	TFL/Yds 2.0/4	FF	FR-Yd	Intc	BrUp	Blkd 	Sack/Yds 	QН 	
-					FF	FR-Yd 	Intc	BrUp 	Blkd 	Sack/Yds 	QH	
## Player 85 Kottas, Bill	 6		8		FF	FR-Yd 	Intc	BrUp	Blkd 	Sack/Yds 	QH 	
## Player 85 Kottas, Bill 43 Graham, Mason	 6 7	2	8 7		FF	FR-Yd 	Intc	· · ·	Blkd 	Sack/Yds 	QH	
## Player 85 Kottas, Bill 43 Graham, Mason 40 Schuyler, Luke	 6 7 5	2 2	8 7 7	2.0/4	FF	FR-Yd 	Intc	· · · · · · · · · · · · · · · · · · ·	Blkd 	· · ·	QH	
## Player 85 Kottas, Bill 43 Graham, Mason 40 Schuyler, Luke 93 Greene, A.J.	6 7 5 4	2 2 2 1	8 7 7 5	2.0/4	FF	FR-Yd	Intc	· · · · · · · · · · · · · · · · · · ·	Blkd 	1/5	QH	
## Player 85 Kottas, Bill 43 Graham, Mason 40 Schuyler, Luke 93 Greene, A.J. 15 Martin, Jeremy	6 7 5 4	2 2 1 1	8 7 7 5 5	2.0/4 2.5/14	FF	FR-Yd 	Intc	· · · · · · · · · · · · · · · · · · ·	Blkd	1/5	QH	
## Player 85 Kottas, Bill 43 Graham, Mason 40 Schuyler, Luke 93 Greene, A.J. 15 Martin, Jeremy 42 Searcy, Dillon	6 7 5 4 4 3	2 2 1 1	8 7 7 5 5	2.0/4 2.5/14	FF	FR-Yd 	Intc	1 1	Blkd	1/5	QH	
## Player 85 Kottas, Bill 43 Graham, Mason 40 Schuyler, Luke 93 Greene, A.J. 15 Martin, Jeremy 42 Searcy, Dillon 5 Ford, Tyree	6 7 5 4 4 3 3	2 2 1 1	8 7 7 5 5 4 3	2.0/4 2.5/14 1.5/9	FF	FR-Yd	Intc	1 1	Blkd 	1/5 1/7	QH	
## Player 85 Kottas, Bill 43 Graham, Mason 40 Schuyler, Luke 93 Greene, A.J. 15 Martin, Jeremy 42 Searcy, Dillon 5 Ford, Tyree 98 Tuani, Jabaree	6 7 5 4 4 3 3	2 2 1 1	 8 7 7 5 5 4 3 3	2.0/4 2.5/14 1.5/9 1.0/13	FF	FR-Yd	Intc	1 1	Blkd 	1/5 1/7	QH	
## Player 85 Kottas, Bill 43 Graham, Mason 40 Schuyler, Luke 93 Greene, A.J. 15 Martin, Jeremy 42 Searcy, Dillon 5 Ford, Tyree 98 Tuani, Jabaree 4 Rutledge, Jess	6 7 5 4 4 3 3 3 2	2 2 1 1	8 7 7 5 5 4 3 3	2.0/4 2.5/14 1.5/9 	FF	FR-Yd	Intc	1 1	Blkd 	1/5 1/7	QH 	
## Player 85 Kottas, Bill 43 Graham, Mason 40 Schuyler, Luke 93 Greene, A.J. 15 Martin, Jeremy 42 Searcy, Dillon 5 Ford, Tyree 98 Tuani, Jabaree 4 Rutledge, Jess 22 Coley, Johnson	6 7 5 4 4 3 3 3 2	2 2 1 1	8 7 7 5 5 4 3 3 2 2	2.0/4 2.5/14 1.5/9 1.0/13	FF	FR-Yd	Intc	1 1	Blkd 	1/5 1/7	QH 	
## Player 85 Kottas, Bill 43 Graham, Mason 40 Schuyler, Luke 93 Greene, A.J. 15 Martin, Jeremy 42 Searcy, Dillon 5 Ford, Tyree 98 Tuani, Jabaree 4 Rutledge, Jess 22 Coley, Johnson 66 Dabney, Barry	6 7 5 4 4 3 3 3 2	2 2 1 1	8 7 7 5 5 4 3 3 2 2	2.0/4 2.5/14 1.5/9 1.0/13	FF	FR-Yd	Intc	1 1	Blkd	1/5 1/7	QH 	

Play-by-Play Summary (1st Quarter)

```
Bradford, Joel kickoff 59 yards to the BAHS1, out-of-bounds, BAHS ball on
              BAHS35.
     B 1-10 B35
                  Ford, Tyree rush for no gain to the BAHS35 (Fullam, Jay; Goss, Zach).
     B 2-10 B35
                  Ford, Tyree rush for 3 yards to the BAHS38 (Myres, Rivers).
     В 3-7 В38
                  Caffee, Trent pass complete to Kottas, Bill for 10 yards to the BAHS48,
                  1ST DOWN BAHS.
     B 1-10 B48
                  White, Ryan rush for 26 yards to the MHS26, 1ST DOWN BAHS
                  (Higgins, Guerin).
                  Caffee, Trent pass complete to Garrett, John for 6 yards to the MHS20
     B 1-10 M26
                  (Myres, Rivers).
     B 2-4 M20
                  White, Ryan rush for 2 yards to the MHS18 (Adeniji, Jameel; Goss, Zach).
                  Caffee, Trent rush for 3 yards to the MHS15, {\tt 1ST\ DOWN\ BAHS}
     B 3-2 M18
                  (Bible, Will).
     B 1-10 M15
                  Ford, Tyree rush for 4 yards to the MHS11 (Fullam, Jay).
     B 2-6 M11
                  Ford, Tyree rush for loss of 4 yards to the MHS15 (Fullam, Jay).
     B 3-10 M15
                  Timeout Brentwood Academy, clock 06:43.
     B 3-10 M15
                  Caffee, Trent pass incomplete to Garrett, John (Myres, Rivers).
     B 4-10 M15
                  Baker, Tyler field goal attempt from 32 GOOD, clock 06:34.
                               MCCALLIE 0, BRENTWOOD ACADEMY 3
                              ----- 11 plays, 50 yards, TOP 05:26 ------
                  Baker, Tyler kickoff 59 yards to the MHS1, out-of-bounds, MHS ball on
 M 1-10 M35
             MCCALLIE drive start at 06:34 (1st).
 M 1-10 M35
             Coleman, B.J. pass complete to Bradford, Joel for 13 yards to the MHS48,
              1ST DOWN MHS (Rutledge, Jess).
 M 1-10 M48
             Coleman, B.J. rush for no gain to the MHS48 (Searcy, Dillon).
 M 2-10 M48
             Coleman, B.J. pass complete to Newman, Jonny for 13 yards to the BAHS39,
              1ST DOWN MHS (Graham, Mason).
 M 1-10 B39
             Poindexter, R. rush for 9 yards to the BAHS30 (Martin, Jeremy), PENALTY
             MHS holding 10 yards to the BAHS40.
 M 1-11 B40
             1st and 11.
 M 1-11 B40
             Coleman, B.J. rush for loss of 2 yards to the BAHS42 (Dabney, Barry).
 M 2-13 B42
             Coleman, B.J. pass complete to Dozier, Walter for 10 yards to the BAHS32
              (Schuyler, Luke).
 M 3-3 B32
             Conney, Anthony rush for no gain to the BAHS32 (Graham, Mason).
 M 4-3 B32 Coleman, B.J. pass incomplete to Conney, Anthony (Schuyler, Luke).
----- 8 plays, 33 yards, TOP 03:35 ------
     B 1-10 B32
                  BRENTWOOD ACADEMY drive start at 02:59 (1st).
     B 1-10 B32
                  BAHS ball on BAHS33.
     B 1-10 B33
                  White, Ryan rush to the BAHS30, fumble by White, Ryan recovered by BAHS
                  White, Ryan at BAHS30, White, Ryan for 2 yards to the BAHS32 (Green,
                  Thomas).
     B 2-11 B32
                  Caffee, Trent pass complete to Garrett, John for 7 yards to the BAHS39
                  (Myres, Rivers; Adeniji, Jameel).
     B 3-4 B39
                  Ford, Tyree rush for 7 yards to the BAHS46, 1ST DOWN BAHS
                  (Fullam, Jay).
     B 1-10 B46
                  Caffee, Trent pass complete to Garrett, John for 38 yards to the MHS16,
                  1ST DOWN BAHS (Myres, Rivers).
     B 1-10 M16
                  Caffee, Trent rush for 2 yards to the MHS14 (Myatt, Keith).
     B 2-8 M14
                 PENALTY BAHS false start 4 yards to the MHS18.
                              =====END OF 1st QUARTER=====
                              MCCALLIE 0, BRENTWOOD ACADEMY 3
```

Play-by-Play Summary (2nd quarter)

```
B 2-12 M18 Start of 2nd quarter, clock 12:00.
```

B 2-12 M18 Caffee, Trent pass complete to Schuyler, Luke to the MHS1, fumble forced by Dozier, Walter, fumble by Schuyler, Luke recovered by BAHS Kottas, Bill at MHS0, 1ST DOWN BAHS, TOUCHDOWN, clock 11:51.

Baker, Tyler kick attempt good.

MCCALLIE 0, BRENTWOOD ACADEMY 10

----- 6 plays, 67 yards, TOP 03:08 -----

Baker, Tyler kickoff 60 yards to the MHSO, touchback.

- M 1-10 M20 MCCALLIE drive start at 11:51 (2nd).
- M 1-10 M20 Coleman, B.J. rush for 11 yards to the MHS31, **1ST DOWN MHS** (Tuani, Jabaree).
- M 1-10 M31 Conney, Anthony rush for 23 yards to the BAHS46, ${\tt 1ST~DOWN~MHS}$ (Martin, Jeremy).
- M 1-10 B46 Coleman, B.J. rush for 16 yards to the BAHS30, **1ST DOWN MHS** (Kottas, Bill).
- M 1-10 B30 Conney, Anthony rush for 2 yards to the BAHS28 (Greene, A.J.).
- M 2-8 B28 Coleman, B.J. pass complete to Dozier, Walter for 7 yards to the BAHS21.
- M 3-1 B21 Conney, Anthony rush for 3 yards to the BAHS18, **1ST DOWN MHS** (Graham, Mason).
- M 1-10 B18 Poindexter, R. rush for 18 yards to the BAHSO, 1ST DOWN MHS, TOUCHDOWN, clock 09:23.

 Bradford, Joel kick attempt good.

MCCALLIE 7, BRENTWOOD ACADEMY 10

----- 7 plays, 80 yards, TOP 02:28 ------

Bradford, Joel kickoff 47 yards to the BAHS13, Ford, Tyree return 14 yards to the BAHS27 (Higgins, Guerin).

- B 1-10 B27 BRENTWOOD ACADEMY drive start at 09:23 (2nd).
- B 1-10 B27 Ford, Tyree rush for 12 yards to the BAHS39, 1ST DOWN BAHS

(Dozier, Walter).

- B 1-10 B39 Caffee, Trent pass incomplete to Kottas, Bill (Higgins, Guerin).
- B 2-10 B39 Caffee, Trent pass complete to Garrett, John for 2 yards to the BAHS41 (Higgins, Guerin).
- B 3-8 B41 Caffee, Trent rush for 1 yard to the BAHS42 (Goss, Zach; Bible, Will).
- B 4-7 B42 Baker, Tyler punt 38 yards to the MHS20, out-of-bounds.

----- 4 plays, 15 yards, TOP 01:19 -----

- M 1-10 M20 $\,$ MCCALLIE drive start at 08:04 (2nd).
- M 1-10 M20 Conney, Anthony rush for 2 yards to the MHS22 (Kottas, Bill).
- M 2-8 M22 Coleman, B.J. pass complete to Bradford, Joel for loss of 1 yard to the MHS21 (Kottas, Bill).
- M 3-9 M21 Coleman, B.J. pass complete to Bradford, Joel for 23 yards to the MHS44, 1ST DOWN MHS (Graham, Mason).
- M 1-10 M44 Coleman, B.J. pass complete to Conney, Anthony for 2 yards to the MHS46 (Ford, Tyree).
- M 2-8 M46 Conney, Anthony rush for 4 yards to the 50 yardline (Searcy, Dillon).
- M 3-4 M50 Coleman, B.J. pass incomplete to Bradford, Joel.
- M 4-4 M50 Bradford, Joel punt 50 yards to the BAHSO, touchback.

----- 6 plays, 30 yards, TOP 02:54 -----

- B 1-10 B20 BRENTWOOD ACADEMY drive start at 05:10 (2nd).
- B 1-10 B20 White, Ryan rush for 5 yards to the BAHS25 (Rodes, Will; Green, Jeremy).
- B 2-5 B25 Caffee, Trent pass complete to Garrett, John for 8 yards to the BAHS33, 1ST DOWN BAHS (Fullam, Jay).
- B 1-10 B33 Ford, Tyree rush for 60 yards to the MHS7, **1ST DOWN BAHS** (Fullam, Jay).
- B 1-G M07 White, Ryan rush for 3 yards to the MHS4 (Bible, Will).
- B 2-G M04 Caffee, Trent rush for 4 yards to the MHS0, TOUCHDOWN, clock 04:01.

MCCALLIE 7, BRENTWOOD ACADEMY 17

----- 5 plays, 80 yards, TOP 01:09 -----

Baker, Tyler kickoff 57 yards to the MHS3, Conney, Anthony return 15 yards to the MHS18 (Rutledge, Jess).

- M 1-10 M18 MCCALLIE drive start at 04:01 (2nd).
- M 1-10 M18 Poindexter, R. rush to the MHS16, fumble by Poindexter, R. recovered by MHS Poindexter, R. at MHS16, Poindexter, R. for no gain to the MHS16 (Coley, Johnson).
- M 2-12 M16 Coleman, B.J. pass complete to Bradford, Joel for 83 yards to the BAHS1, 1ST DOWN MHS (Schuyler, Luke).
- M 1-G B01 Coleman, B.J. rush for 1 yard to the BAHSO, TOUCHDOWN, clock 03:17. Bradford, Joel kick attempt failed.

MCCALLIE 13, BRENTWOOD ACADEMY 17

----- 3 plays, 82 yards, TOP 00:44 -----

Bradford, Joel kickoff 48 yards to the BAHS12, Garrett, John return 25 yards to the BAHS37 (Higgins, Guerin).

- B 1-10 B37 BRENTWOOD ACADEMY drive start at 03:17 (2nd).
- B 1-10 B37 Caffee, Trent pass complete to Garrett, John for 15 yards to the MHS48, 1ST DOWN BAHS (Myres, Rivers; Dozier, Walter).
- B 1-10 M48 White, Ryan rush for 1 yard to the MHS47 (Bible, Will; Bain, Josh).
- B 2-9 M47 Caffee, Trent pass incomplete, PENALTY BAHS ineligible downfield on pass declined.
- B 3-9 M47 Caffee, Trent pass incomplete to Garrett, John (Myatt, Keith).
- B 4-9 M47 PENALTY BAHS false start 5 yards to the BAHS48.
- B 4-14 B48 Baker, Tyler punt 42 yards to the MHS10, fair catch by Bradford, Joel.

----- 4 plays, 11 yards, TOP 01:19 ------

- M 1-10 M10 MCCALLIE drive start at 01:58 (2nd).
- M 1-10 M10 Coleman, B.J. pass incomplete to Dozier, Walter (Greene, A.J.).
- M 2-10 M10 Coleman, B.J. pass incomplete to Bradford, Joel.
- M 3-10 M10 Coleman, B.J. pass complete to Dozier, Walter for 17 yards to the MHS27, 1ST DOWN MHS (Martin, Jeremy).
- M 1-10 M27 Coleman, B.J. pass incomplete to Newman, Jonny.
- M 2-10 M27 Conney, Anthony rush for 21 yards to the MHS48, **1ST DOWN MHS** (Martin, Jeremy).
- M 1-10 M48 Conney, Anthony rush for no gain to the MHS48 (Greene, A.J.).
- M 2-10 M48 Timeout McCallie, clock 01:11.
- M 2-10 M48 Coleman, B.J. sacked for loss of 5 yards to the MHS43 (Greene, A.J.).
- M 3-15 M43 Coleman, B.J. pass complete to Bradford, Joel for 14 yards to the BAHS43.
- M 4-1 B43 Bradford, Joel punt 39 yards to the BAHS4, downed.

----- 8 plays, 47 yards, TOP 01:48 -----

- B 1-10 B04 BRENTWOOD ACADEMY drive start at 00:10 (2nd).
- B 1-10 B04 TEAM rush for loss of 1 yard to the BAHS3.

B 2-11 B03 End of half, clock 00:00.

=====END OF 2nd QUARTER===== MCCALLIE 13, BRENTWOOD ACADEMY 17

Play-by-Play Summary (3rd quarter)

```
Start of 3rd quarter, clock 12:00.
     B 2-11 B03
----- 1 plays, minus 1 yards, TOP 00:10 -----
                 Baker, Tyler kickoff 97 yards to the MHSO, touchback.
             MCCALLIE drive start at 12:00 (3rd).
 M 1-10 M20
            Coleman, B.J. sacked for loss of 7 yards to the MHS13 (Searcy, Dillon).
 M 1-10 M20
 M 2-17 M13 Coleman, B.J. pass complete to Bradford, Joel for loss of 3 yards to the
             MHS10 (Kottas, Bill).
 M 3-20 M10 Fullam, Jay rush for 9 yards to the MHS19 (Graham, Mason).
 M 4-11 M19 Bradford, Joel punt 27 yards to the MHS46, downed.
 ----- 3 plays, minus 1 yards, TOP 01:58 ------
     B 1-10 M46 BRENTWOOD ACADEMY drive start at 10:02 (3rd).
                 Ford, Tyree rush for 12 yards to the MHS34, {\tt 1ST} DOWN BAHS (Bible, Will).
     B 1-10 M46
     B 1-10 M34
                 White, Ryan rush for 13 yards to the MHS21, 1ST DOWN BAHS
                 (Fullam, Jay; Adeniji, Jameel).
     B 1-10 M21
                 Harwood, Brooks rush for 2 yards to the MHS19 (Conney, Anthony; Green, Thomas).
     B 2-8 M19
                 Ford, Tyree rush for no gain to the MHS19 (Bible, Will).
     B 3-8 M19
                 Caffee, Trent pass incomplete to McHaney, Thad.
     B 4-8 M19
                 Baker, Tyler field goal attempt from 36 MISSED - wide right, spot at
                 MHS16, clock 07:29.
----- 6 plays, 27 yards, TOP 03:28 ------
 M 1-10 M16 Poindexter, R. rush for 8 yards to the MHS24 (Kottas, Bill).
            Coleman, B.J. pass incomplete to Dozier, Walter.
 M 2-2 M24
 M 3-2 M24 Coleman, B.J. sacked for loss of 13 yards to the MHS11 (Tuani, Jabaree).
 M 4-15 M11 Bradford, Joel punt 34 yards to the MHS45, White, Ryan return 13 yards to
             the MHS32 (Wells, John), PENALTY BAHS illegal block 10 yards to the
             MHS42, 1st and 10, BAHS ball on MHS42.
----- 3 plays, minus 5 yards, TOP 00:00 -----
     B 1-10 M42
                 BRENTWOOD ACADEMY drive start at 06:34 (3rd).
                 Garrett, John rush for 1 yard to the MHS41 (Goss, Zach).
     B 1-10 M42
     B 2-9 M41
                 White, Ryan rush for 3 yards to the MHS38 (Bible, Will; Green, Jeremy).
     B 3-6 M38
                 Caffee, Trent pass complete to Garrett, John for 16 yards to the MHS22,
                 1ST DOWN BAHS (Higgins, Guerin).
     B 1-10 M22
                 White, Ryan rush for 5 yards to the MHS17 (Dozier, Walter), PENALTY
                 BAHS holding 10 yards to the MHS27.
     B 1-15 M27
                 1st and 15.
                 Caffee, Trent pass complete to Garrett, John for 6 yards to the MHS21
     B 1-15 M27
                 (Adeniji, Jameel).
     B 2-9 M21
                 Caffee, Trent pass complete to Kottas, Bill for 14 yards to the MHS7,
                 1ST DOWN BAHS (Bradford, Joel; Fullam, Jay).
     B 1-G M07
                 White, Ryan rush for 4 yards to the MHS3 (Higgins, Guerin).
     B 2-G M03
                 Caffee, Trent rush for 3 yards to the MHSO, TOUCHDOWN, clock 02:46.
                 Baker, Tyler kick attempt good.
                             _____
                             MCCALLIE 13, BRENTWOOD ACADEMY 24
                             _____
----- 8 plays, 42 yards, TOP 03:48 -----
                 Baker, Tyler kickoff 60 yards to the MHSO, touchback.
 M 1-10 M20
             MCCALLIE drive start at 02:46 (3rd).
 M 1-10 M20
             Conney, Anthony rush for 8 yards to the MHS28 (Graham, Mason).
 M 2-2 M28
             Poindexter, R. rush for 4 yards to the MHS32, 1ST DOWN MHS (Schuyler,
             Luke; Kottas, Bill).
 M 1-10 M32
             Coleman, B.J. pass incomplete to Dozier, Walter (Ford, Tyree).
 M 2-10 M32
             Coleman, B.J. pass incomplete to Bradford, Joel.
 M 3-10 M32
             Coleman, B.J. pass incomplete to Bradford, Joel.
 M4-10M32
            Bradford, Joel punt 29 yards to the BAHS39, White, Ryan return 0 yards to
             the BAHS39.
----- 5 plays, 12 yards, TOP 01:12 ------
     B 1-10 B39
                 BRENTWOOD ACADEMY drive start at 01:34 (3rd).
     B 1-10 B39
                 White, Ryan rush for 8 yards to the BAHS47 (Myatt, Keith).
                 White, Ryan rush for 6 yards to the MHS47, {\tt 1ST\ DOWN\ BAHS} (Green, Thomas).
     B 2-2 B47
                 Garrett, John rush for 5 yards to the MHS42 (Bible, Will).
     B 1-10 M47
                 White, Ryan rush for 6 yards to the MHS36, 1ST DOWN BAHS (Green,
     B 2-5 M42
                 Thomas; Myres, Rivers).
```

=====END OF 3rd QUARTER====== MCCALLIE 13, BRENTWOOD ACADEMY 24

Play-by-Play Summary (4th guarter)

- B 1-10 M36 Start of 4th quarter, clock 12:00.
- B 1-10 M36 Timeout Brentwood Academy, clock 12:00.
- B 1-10 M36 Caffee, Trent pass complete to Kottas, Bill for 2 yards to the MHS34 (Higgins, Guerin).
- B 2-8 M34 Ford, Tyree rush for 1 yard to the MHS33 (Green, Jeremy).
- B 3-7 M33 Caffee, Trent pass complete to White, Ryan for 19 yards to the MHS14, 1ST DOWN BAHS (Green, Thomas).
- B 1-10 M14 White, Ryan rush for 1 yard to the MHS13 (Green, Thomas; Goss, Zach).
- B 2-9 M13 Caffee, Trent rush for 13 yards to the MHS0, **1ST DOWN BAHS**, TOUCHDOWN, clock 09:15.

Baker, Tyler kick attempt good.

MCCALLIE 13, BRENTWOOD ACADEMY 31

----- 9 plays, 61 yards, TOP 04:19 -----

Baker, Tyler kickoff 23 yards to the MHS37, fair catch by Rodes, Will.

- M 1-10 M37 MCCALLIE drive start at 09:15 (4th).
- M 1-10 M37 Coleman, B.J. pass complete to Dozier, Walter for 63 yards to the BAHSO, 1ST DOWN MHS, TOUCHDOWN, clock 09:04.

 Bradford, Joel kick attempt good.

MCCALLIE 20, BRENTWOOD ACADEMY 31

----- 1 plays, 63 yards, TOP 00:11 -----

Bradford, Joel kickoff 58 yards to the BAHS2, Ford, Tyree return 26 yards to the BAHS28 (Newman, Jonny).

- B 1-10 B28 BRENTWOOD ACADEMY drive start at 09:04 (4th).
- B 1-10 B28 White, Ryan rush for loss of 4 yards to the BAHS24 (Fullam, Jay; Conney, Anthony).
- B 2-14 B24 Caffee, Trent pass complete to Garrett, John for 27 yards to the MHS49, 1ST DOWN BAHS (Dozier, Walter).
- B 1-10 M49 White, Ryan rush for 8 yards to the MHS41 (Bible, Will; Fullam, Jay).
- B 2-2 M41 Harwood, Brooks rush for 2 yards to the MHS39, **1ST DOWN BAHS** (Bain, Josh).
- B 1-10 M39 White, Ryan rush for 39 yards to the MHS0, **1ST DOWN BAHS**, TOUCHDOWN, clock 06:47.

 Baker, Tyler kick attempt failed.

MCCALLIE 20, BRENTWOOD ACADEMY 37

----- 5 plays, 72 yards, TOP 02:17 ------

Baker, Tyler kickoff 53 yards to the MHS7, Fullam, Jay return 18 yards to the MHS25 (Harwood, Brooks; Martin, Jeremy).

- M 1-10 M25 MCCALLIE drive start at 06:47 (4th).
- M 1-10 M25 Coleman, B.J. pass complete to Bradford, Joel for 32 yards to the BAHS43, 1ST DOWN MHS (Ford, Tyree).
- M 1-10 B43 Coleman, B.J. pass complete to Poindexter, R. for 24 yards to the BAHS19, 1ST DOWN MHS (Ford, Tyree).
- M 1-10 B19 Poindexter, R. rush for 3 yards to the BAHS16 (Schuyler, Luke).
- M 2-7 B16 Coleman, B.J. rush for loss of 3 yards to the BAHS19 (Searcy, Dillon; Greene, A.J.).
- M 3-10 B19 Timeout McCallie, clock 05:32.
- M 3-10 B19 Dozier, Walter rush for loss of 8 yards to the BAHS27 (Greene, A.J.).
- M 4-18 B27 Coleman, B.J. pass complete to Bradford, Joel for 24 yards to the BAHS3, 1ST DOWN MHS (Kottas, Bill).
- M 1-G B03 Coleman, B.J. rush for 3 yards to the BAHSO, TOUCHDOWN, clock 04:32. Bradford, Joel kick attempt good.

_____ MCCALLIE 27, BRENTWOOD ACADEMY 37

----- 7 plays, 75 yards, TOP 02:15 ------Bradford, Joel kickoff 11 yards to the BAHS49, on-side kick (touch by receiving team), recovered by MHS on BAHS47. M 1-10 B47 MCCALLIE drive start at 04:32 (4th). M 1-10 B47 Conney, Anthony rush for 3 yards to the BAHS44 (Schuyler, Luke). M 2-7 B44 Coleman, B.J. pass complete to Dozier, Walter for 10 yards to the BAHS34, 1ST DOWN MHS (Schuyler, Luke), PENALTY BAHS face mask 5 yards to the BAHS29. 1st and 10. M 1-5 B29 M 1-10 B29 Coleman, B.J. pass incomplete to Newman, Jonny. M 2-10 B29 Coleman, B.J. pass incomplete to Newman, Jonny (Garrett, John). M 3-10 B29 Coleman, B.J. pass complete to Dozier, Walter for 15 yards to the BAHS14, 1ST DOWN MHS (Kottas, Bill; Coley, Johnson). M 1-10 B14 Conney, Anthony rush for 13 yards to the BAHS1, 1ST DOWN MHS (Graham, Mason). M 1-G B01 Conney, Anthony rush for no gain to the BAHS1 (Tuani, Jabaree). M 2-G B01 Timeout McCallie, clock 02:59. M 2-G B01 Conney, Anthony rush for no gain to the BAHS1 (Huie, Jason; Schuyler, Luke). M 3-G B01 Poindexter, R. rush for 1 yard to the BAHSO, TOUCHDOWN. Bradford, Joel kick attempt good. _____ MCCALLIE 34, BRENTWOOD ACADEMY 37 ----- 9 plays, 47 yards, TOP 01:58 -----Bradford, Joel kickoff 10 yards to the 50 yardline, on-side kick, recovered by BAHS on 50 yardline, Coley, Johnson return 2 yards to the MHS48. BRENTWOOD ACADEMY drive start at 02:34 (4th). B 1-10 M48 White, Ryan rush for 1 yard to the MHS47 (Fullam, Jay). B 1-10 M48

- B 2-9 M47 Harwood, Brooks rush for 2 yards to the MHS45 (Conney, Anthony; Dozier, Walter).
- B 3-7 M45 White, Ryan rush for 16 yards to the MHS29, 1ST DOWN BAHS (Bible, Will).
- B 1-10 M29 TEAM rush for loss of 2 yards to the MHS31.
- B 2-12 M31 End of game, clock 00:00.

----- 4 plays, 17 yards, TOP 02:34 -----

=======FINAL SCORE======= MCCALLIE 34, BRENTWOOD ACADEMY 37 _____

Play Breakdown Summary

Play Breakdown Summary (Final) 2006 DII Blue Cross Bowl

McCallie vs Brentwood Academy (Nov 18, 2006 at Murfreesboro, Tenn.)

McCallie				Brentwood Academy				
Down	RUN P	ASS	Total	Down	RUN	PASS	Total	
OVERALL	29	31	60	OVERALL	42	19	61	
1ST DOWN	19	10	29	1ST DOWN	25	6	31	
2ND DOWN-SHORT	2	1	3	2ND DOWN-SHORT	3	0	3	
2ND DOWN-MIDDLE	0	0	0	2ND DOWN-MIDDLE	4	1	5	
2ND DOWN-LONG	3	11	14	2ND DOWN-LONG	6	6	12	
3RD DOWN-SHORT	2	1	3	3RD DOWN-SHORT	1	0	1	
3RD DOWN-MIDDLE	1	1	2	3RD DOWN-MIDDLE	1	0	1	
3RD DOWN-LONG	2	5	7	3RD DOWN-LONG	2	6	8	
4TH DOWN	0	2	2	4TH DOWN	0	0	0	
McCallie				Brentwood Academy				
Formation R	UN PAS	S To	otal	Formation R	UN PA	SS T	otal	
	29 3	1	60		42	19	61	

Play Breakdown

Play Breakdown (Final) 2006 DII Blue Cross Bowl

McCallie vs Brentwood Academy (Nov 18, 2006 at Murfreesboro, Tenn.)

McCallie (Sorted by Play type)

```
1ST DOWN RUN (19 RUN, 10 PASS)
                                                              1ST DOWN PASS
1-10 M20 #16 11 [ ]
                                                              1-10 M10 #16 to #1
                                                                                    - [
                                                                                 - [
63 [
1-3 B03 #16
             3 [
                                                              1-10 M37 #16 to #1
                     1
             ] 0
1-10 M48 #16
                                                              1-10 M32 #16 to #1
1-11 B40 #16
             -2 [
                                                              1-10 M44 #16 to #32
                                                                                          ]
                                                                                 24 [
1-10 B46 #16 16 [
                                                              1-10 B43 #16 to #5
1-1 B01 #16
                                                              1-10 M27 #16 to #7
             1 [
                                                                                    - [
                                                                                    - [
1-10 M20 #32
             2 [
                                                              1-10 B29 #16 to #7
                                                                                            1
1-10 M20 #32
            8 [
                                                              1-10 M35 #16 to #9
                                                                                   13 [
                                                                                           1
1-10 M31 #32 23 [
                                                              1-10 M25 #16 to #9
                                                                                   32 [
                                                                                           1
1-10 B30 #32 2 [
                                                              1-10 M20 #16 to # SACK [
1-10 B14 #32 13 [
1-10 M48 #32 0 [
1-1 B01 #32 0 [
1-10 B47 #32 3 [
                    - 1
1-10 B19 #5 3 [
                    - 1
1-10 B39 #5
             9 [
                    - 1
            -2 [
1-10 M18 #5
                    -1
1-10 M16 #5
             8 [
           18 [
1-10 B18 #5
2ND-SHORT RUN (2 RUN, 1 PASS)
                                                              2ND-SHORT PASS
2-1 B01 #32 0 [ ]
                                                              2-2 M24 #16 to #1 - [ ]
2-2 M28 #5
             4 [
                    ]
2ND-MIDDLE RUN (0 RUN, 0 PASS)
                                                              2ND-MIDDLE PASS
2ND-LONG RUN (3 RUN, 11 PASS)
                                                              2ND-LONG PASS
                                                              2-13 B42 #16 to #1 10 [
2-8 B28 #16 to #1 7 [
2-7 B16 #16 -3 [ ]
                                                                                        j
1
2-8 M46 #32 4 [
                    -1
2-10 M27 #32 21 [
                                                              2-7 B44 #16 to #1
                                                                                  10 [
                    1
                                                              2-10 B29 #16 to #7
                                                                                    - [
                                                                                           - 1
                                                              2-10 M48 #16 to #7
                                                                                    13 [
                                                                                           ]
                                                              2-8 M22 #16 to #9
                                                                                    -1 [
                                                              2-17 M13 #16 to #9
                                                                                    -3 [
                                                              2-12 M16 #16 to #9
                                                                                   83 [
                                                              2-10 M10 #16 to #9
                                                                                    - [
                                                                                            ]
                                                              2-10 M32 #16 to #9
                                                                                    - [
                                                                                            1
                                                              2-10 M48 #16 to #
                                                                                  SACK [
                                                                                           1
```

3RD-SHORT RUN (2 RUN, 1 PASS) 3-1 B21 #32 3 [] 3-1 B01 #5 1 []	3RD-SHORT PASS 3-2 M24 #16 to # SACK []
3RD-MIDDLE RUN (1 RUN, 1 PASS)	3RD-MIDDLE PASS
3-3 B32 #32 0 []	3-4 M50 #16 to #9 - []
3RD-LONG RUN (2 RUN, 5 PASS)	3RD-LONG PASS
3-10 B19 #1 -8 []	3-10 M10 #16 to #1 17 []
3-20 M10 #33 9 []	3-10 B29 #16 to #1 15 []
	3-9 M21 #16 to #9 23 []
	3-15 M43 #16 to #9 14 []
	3-10 M32 #16 to #9 - []
4TH DOWN RUN (0 RUN, 2 PASS)	4TH DOWN PASS
	4-3 B32 #16 to #32 - []
	4-18 B27 #16 to #9 24 []

Play Breakdown

Play Breakdown (Final) 2006 DII Blue Cross Bowl

McCallie vs Brentwood Academy (Nov 18, 2006 at Murfreesboro, Tenn.)

	Brentwood Academy (Sorted by Pla	ay type)
1ST DOWN RUN (25 RUN, 6 PASS) 1-10 M16 #11 2 [] 1-10 M47 #12 5 [] 1-10 M42 #12 1 [] 1-10 B48 #3 26 [] 1-10 M34 #3 13 [] 1-10 B20 #3 5 [] 1-10 M14 #3 1 [] 1-10 B28 #3 -4 [] 1-10 M49 #3 8 [] 1-10 M22 #3 5 [] 1-10 M49 #3 8 [] 1-10 M22 #3 5 [] 1-10 M48 #3 1 [] 1-10 B39 #3 39 [] 1-10 B39 #3 1 [] 1-10 B39 #3 1 [] 1-10 B39 #3 8 [] 1-10 B33 #3 -3 [] 1-10 B33 #3 -3 [] 1-10 B33 #5 60 [] 1-10 M46 #5 12 [] 1-10 B27 #5 12 [] 1-10 B35 #5 0 [] 1-10 B35 #5 0 [] 1-10 M29 #TM -2 []		1ST DOWN PASS 1-10 B37 #11 to #12
1-10 B04 #TM -1 [] 2ND-SHORT RUN (3 RUN, 0 PASS) 2-3 M03 #11 3 [] 2-2 B47 #3 6 [] 2-2 M41 #46 2 []		2ND-SHORT PASS
2ND-MIDDLE RUN (4 RUN, 1 PASS) 2-4 M04 #11 4 [] 2-4 M20 #3 2 [] 2-5 M42 #3 6 [] 2-6 M11 #5 -4 []		2ND-MIDDLE PASS 2-5 B25 #11 to #12 8 []
2ND-LONG RUN (6 RUN, 6 PASS) 2-9 M13 #11 13 [] 2-9 M41 #3 3 [] 2-9 M47 #46 2 [] 2-8 M34 #5 1 [] 2-8 M19 #5 0 [] 2-10 B35 #5 3 []		2ND-LONG PASS 2-11 B32 #11 to #12

3RD-SHORT RUN (1 RUN, 0 PASS) 3-2 M18 #11 3 []	3RD-SHORT PASS
3RD-MIDDLE RUN (1 RUN, 0 PASS) 3-4 B39 #5 7 []	3RD-MIDDLE PASS
3RD-LONG RUN (2 RUN, 6 PASS) 3-8 B41 #11 1 [] 3-7 M45 #3 16 []	3RD-LONG PASS 3-10 M15 #11 to #12 - [] 3-9 M47 #11 to #12 - [] 3-6 M38 #11 to #12 16 [] 3-7 M33 #11 to #3 19 [] 3-7 B38 #11 to #85 10 [] 3-8 M19 #11 to #99 - []
4TH DOWN RUN (0 RUN, 0 PASS)	4TH DOWN PASS

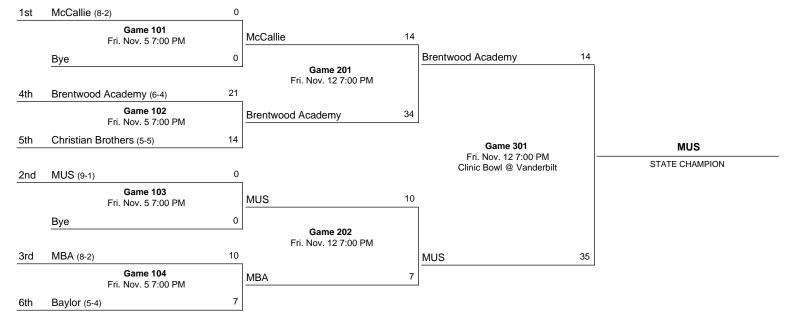
November 4 - November 19, 2005 -






November 5 - November 23, 2004 -





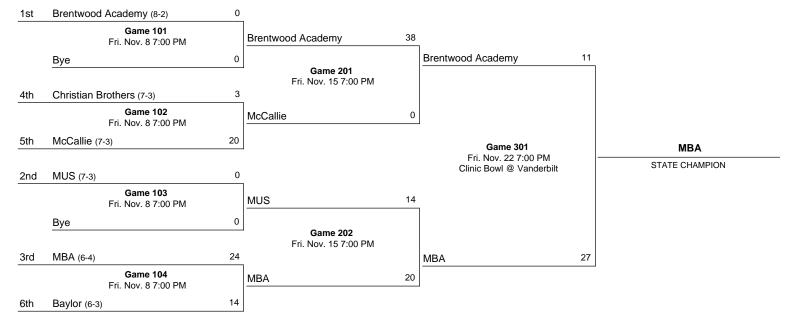
November 7 - November 22, 2003 -






November 8 - November 22, 2002 -





November 2 - November 17, 2001 -





Box Score

Box Score (Final)
Brentwood Academy vs McCallie (Nov 17, 2001 at Nashville,TN)

Scoring Summary:

	BA	MCC
FIRST DOWNS	11	15
RUSHES-YARDS (NET)	41-113	41-191
PASSING YDS (NET)	87	71
Passes Att-Comp-Int	18-6-2	18-6-0
TOTAL OFFENSE PLAYS-YARDS	59-200	59-262
Fumble Returns-Yards	0 - 0	1-18
Punt Returns-Yards	1-4	2-5
Kickoff Returns-Yards	3-49	0-0
Interception Returns-Yards	0 - 0	2-10
Punts (Number-Avg)	4-48.8	8-35.1
Fumbles-Lost	1-1	2-2
Penalties-Yards	4-46	5-70
Possession Time	26:18	21:42
Sacks By: Number-Yards	2-15	1-4

RUSHING: Brentwood Academy-TOWNSEND, Theo 19-77; ADCOCK, Jefferso 8-31; HOLBERT, David 7-16; McCullough, Tyle 6-5; BA 1-minus 16. McCallie-FullAMM, Wayne 11-90; MOORE, Ryan 17-53; THOMAS, Campbell

9-37; JOHNSON, Chris 4-11.

PASSING: Brentwood Academy-ADCOCK, Jefferso 6-18-2-87. McCallie-MOORE, Ryan 6-18-0-71.

RECEIVING: Brentwood Academy-GRIFFIN, Tyler 4-36; FUSON, Chad 2-51. McCallie-HALL, Jason 2-17; KIRK, Haddon 1-21; BECHTOL, Claten 1-17; CLARK, Trey 1-11; FULLAMM, Wayne 1-5.

INTERCEPTIONS: Brentwood Academy-None. McCallie-BAUCOM, Keppy 1-5; SHANKS, John 1-5.

FUMBLES: Brentwood Academy-BA 1-1. McCallie-MOORE, Ryan 1-1; BAUCOM, Keppy 1-1.

```
Stadium: Vanderbilt Stadium Attendance: 3400

Kickoff time: 5:30p End of Game: 7:50p Total elapsed time: 2:20

Officials: Referee: Mike Winbush; Umpire: Mike Barnes; Linesman: Charles Garrett;

Line judge: Fred Garrett; Back judge: Aaron Lewis; Scorer: CMC Enterprises;

Temperature: 70 Wind: s5-7 Weather: partly cloudy
```

#6 John Vaughn-Brentwood Academy-offensive MVP #17 Keppy Baucom-McCallie-defensive MVP

Brentwood Academy vs McCallie (Nov 17, 2001 at Nashville, TN)

SACKS (UA-A): Brentwood Academy-SMITH, Tyler 0-1; GALBIERZ, Andrew 0-1; MUSTIN, Darren 1-0. McCallie-HALL, Jason 1-0.

TACKLES (UA-A): Brentwood Academy-WILLIS, Kyle 6-4; LAWSON, Josh 5-2; McCULLOUGH, Tyle 5-0; MARTIN, Adam 4-1; GALBIERZ, Andrew 4-1; SMITH, Tyler 3-2; MUSTIN, Darren 3-1; McTORRY, Chase 2-2; HESSON, R.L. 2-1; HOLBERT, David 2-0; BROWN, Russ 2-0; SANDERS, Joshua 1-1; BUCK, Chris 1-0; SECKMAN, Preston 0-1. McCallie-BAUCOM, Keppy 4-4; ROEBUCK, Jed 6-1; SHANKS, John 4-2; FOLEY, Ryan 4-2;

CLARK, Trey 3-3; HALL, Jason 3-2; MANNING, Dustin 2-3; BROCK, Ramsey 3-1; BECHTOL, Claten 2-2; PENNINGTON, Davi 2-2; KREIS, Matt 1-1; WILDER, Kirk 0-1.

Game Starters:

Brentwo	od Academy	McCallie				
QB 3 FB 23 TB 1 FL 12	OFFENSE ADCOCK, Jefferso HOLBERT, David TOWNSEND, Theo FUSON, Chad	POS QB FB RB	12 47 33 11	OFFENSE MOORE,Ryan THOMAS,Campbell FULLAMM,Wayne BECHTOL,Claten		
	HESSON,R.L. TAYLOR,Cliff	WR WR	4 6	CLARK,Trey KIRK,Haddon		
LT 79 LG 61 C 77 RG 65	DUNLAP, King GALBIERZ, Andrew NELSON, Adam SMITH, Tyler BURGEOIS, Austin	TE OL OL OL	80 66 70 57	HALL, Jason PENNINGTON, Davi BELL, Chris THORNTON, Eamon ROEBUCK, Jed		
POS ##	DEFENSE	POS	##	DEFENSE		
DE 40	LAWSON, Josh	DL	66	PENNINGTON, Davi		
LT 65	SMITH, Tyler	DL	80	HALL,Jason		
LG 94	SANDERS, Joshua	DL	51	ROEBUCK, Jed		
	GALBIERZ, Andrew	LB	17	BAUCOM, Keppy		
	TAYLOR, Cliff	LB	50	, 1		
	HESSON, R.L.	LB		MANNING, Dustin		
	MUSTIN, Darren	LB		SHANKS, John		
	MARTIN, Adam	DB	4	CLARK, Trey		
CB 5	McTORRY, Chase	DB		MURPHY, Ryan		
	WILLIS, Kyle	DB 		BECHTOL, Claten		
FS 11	McCULLOUGH, Tyle	DB	⊥4	KREIS,Matt		

Player participation:

Brentwood Academy: 2-GRIFFIN, Tyler, 6-VAUGHN, John, 18-BLISS, Kody, 19-SECKMAN, Preston, 56-BROWN, Russ, 80-BUCK, Chris.

McCallie: 1-WILDER, Kirk, 16-MEYER, Trey, 21-BROCK, Ramsey, 34-JOHNSON, Chris.

Scoring Summary

Scoring Summary (Final)
Brentwood Academy vs McCallie (Nov 17, 2001 at Nashville,TN)

Brentwood Academy (10-3) vs. McCallie (12-0)

Date: Nov 17, 2001 Site: Nashville, TN Stadium: Vanderbilt Stadium

Attendance: 3400

 Score by Quarters
 1
 2
 3
 4
 Score

 ---- - - - - -

 Brentwood Academy...
 7
 3
 0
 6
 16

 McCallie.......
 0
 0
 7
 10
 17

Scoring Summary:

1st 01:13 BA - TOWNSEND, Theo 2 yd run (VAUGHN, John kick)
7 plays, 44 yards, TOP 2:47, BA 7 - MCC 0
2nd 10:46 BA - VAUGHN, John 36 yd field goal
4 plays, -1 yard, TOP 1:49, BA 10 - MCC 0
3rd 04:59 MCC - FULLAMM, Wayne 25 yd run (MEYER, Trey kick)
9 plays, 80 yards, TOP 3:26, BA 10 - MCC 7
4th 11:53 MCC - ROEBUCK, Jed 18 yd fumble recovery (MEYER, Trey kick)
BA 10 - MCC 14
09:15 BA - VAUGHN, John 45 yd field goal
4 plays, -8 yards, TOP 1:06, BA 13 - MCC 14
03:38 BA - VAUGHN, John 35 yd field goal
6 plays, 65 yards, TOP 2:27, BA 16 - MCC 14
00:11 MCC - MEYER, Trey 22 yd field goal
16 plays, 76 yards, TOP 3:27, BA 16 - MCC 17

Kickoff time: 5:30p End of Game: 7:50p Total elapsed time: 2:20 Officials: Referee: Mike Winbush; Umpire: Mike Barnes; Linesman: Charles Garrett; Line judge: Fred Garrett; Back judge: Aaron Lewis; Scorer: CMC Enterprises; Temperature: 70 Wind: s5-7 Weather: partly cloudy

#6 John Vaughn-Brentwood Academy-offensive MVP #17 Keppy Baucom-McCallie-defensive MVP

Team Statistics

Team Statistics (Final) Brentwood Academy vs McCallie (Nov 17, 2001 at Nashville,TN)

	BA	MCC
FIRST DOWNS	11	15
Rushing	6	10
Passing	4	3
Penalty	1	2
Rushing Attempts	41	41
Yards Gained Rushing	150	215
Yards Lost Rushing	37	24
NET YARDS RUSHING	113	191
NET YARDS PASSING	87	71
Passes Attempted	18	18
Passes Completed	6	6
Had Intercepted	2	0
TOTAL OFFENSIVE PLAYS	59	59
TOTAL NET YARDS	200	262
Average Gain Per Play	3.4	4.4
Fumbles: Number-Lost	1-1	2-2
Penalties: Number-Yards	4-46	5-70
Number of Punts-Yards	4-195	8-281
Average Per Punt	48.8	35.1
Punt Returns: Number-Yards	1-4	2-5
Kickoff Returns: Number-Yards.	3-49	0-0
Interceptions: Number-Yards	0-0	2-10
Fumble Returns: Number-Yards	0-0	1-18
Miscellaneous Yards	0	0
Possession Time	26:18	21:42
Third-Down Conversions	3 of 14	3 of 12
Fourth-Down Conversions	0 of 1	1 of 1
Sacks By: Number-Yards	2-15	1-4

Individual Statistics

Individual Statistics (Final)
Brentwood Academy vs McCallie (Nov 17, 2001 at Nashville,TN)

McCallie

Brentwood Academy

-		Gain					_		g	Rushing		Gain				_		_
TOWNSEND, Theo	 19	 84		7			15		1	FULLAMM,Wayne	 11					 1 25		
ADCOCK, Jefferso	8	37		6	31	0	13	3.	9	MOORE,Ryan	17	75	2	2 !	53	0 11	3.	. 1
HOLBERT, David	7	16		0	16	0	6	2.	3	THOMAS, Campbell	9	37		0 3	37	0 12	4.	. 1
McCULLOUGH, Tyle	6	13		8	5	0	6	0.	8	JOHNSON, Chris	4	12		1 :	L1	0 6	2.	. 8
BA	1	0		16	-16	0	0	-16	.0	Totals	41	215	2	4 19	91	1 25	4.	. 7
Totals	41	150		37	113	1	15	2.	8									
Passing	Atıt	Cmp	-In	t. Y	ds T	D L	ona	Sck		Passing		-Cmp	-Int	Yds	TD	Long	Sck	C
		_								MOORE, Ryan		L8-6-	0	71	0	21	. 2	2
ADCOCK, Jefferso	1	L8-6-			87		50	1		Totals	-	L8-6-	0	71	0	21	. 2	2
Totals	1	L8-6-	2		87	0	50	1		Receiving	No). Y	ds	TD 1	Long			
Receiving					D Lo	_												
CDIEDIN Malas										HALL, Jason			17	0	13			
GRIFFIN,Tyler FUSON,Chad		2				18 50				KIRK, Haddon		1 :	21	0	21 17			
Totals		∠ 6				50 50				BECHTOL,Claten CLARK,Trey		1 :		0	11			
10tais		U	0 /		U	30				FULLAMM, Wayne			5		5			
Punting	No	. Y	ds	A·	vg L	ong	In	20		Totals			71	0	21			
BLISS, Kody						 52		2		Punting	No	. v	đe	Avg	Lon	a Tr	20	
Totals		4 1						2										
100015			, ,	10		22		-		MOORE, Ryan		8 2	81	35.1	4	3	2	
	I	unts		Kic	koff	s	Inte	erce	pt	Totals		8 2		35.1	4		2	
All Returns	No.	Yds.	Lg	No.	Yds.	Lg	No.	ĭds.	- Lg									
											I	unts	K	icko	Efs	Int	erce	ept
GRIFFIN, Tyler	0	0	0	1	15	15	0	0	0	All Returns	No.	Yds.	Lg N	o.Yd	s.Lg	No.	Yds.	.Lg
TOWNSEND, Theo	0	0			34		0	0	0									
ADCOCK, Jefferso					0		0	0	0	SHANKS, John			0		0 0	_	5	5
Totals	1	4	4	3	49	19	0	0	0	BAUCOM, Keppy		5	8	0 (0 0		5	
										Totals	2	5	8	0 (0 0	2	10	5
Field goal atte	_							_		Field goal atter	mpts	3						
VAUGHN, John	2nc	10:	46	36	yds	_	Good	f			_						_	
VAUGHN, John					_					MEYER, Trey	4tl	n 00:	11	22 y	ds -	Goo	d	
VAUGHN, John					_					• -				-				
VAUGHN, John	4tł	n 03:	38	35	yds	-	Good	f										

FUMBLES: Brentwood Academy-BA 1-1. McCallie-MOORE, Ryan 1-1; BAUCOM, Keppy 1-1.

Drive Chart

Drive Chart (Final)
Brentwood Academy vs McCallie (Nov 17, 2001 at Nashville,TN)

]	Drive S	tarted			Drive 1	Ended		Cons	umed	
Team	Qtr		Time		ned		Time	How L	ost	Pl-Yds	TOP	
BA	1st	в06	10:10	Punt			05:15			9-42	04:55	
BA	1st	M44	04:00	Punt		M00	01:13	*TOUCH	DOWN	7-44	02:47#	
BA	1st	M18	00:35	Fumble	2	M19	10:46	*FIELD	GOAL	41	01:49#	
BA	2nd	B42	09:03	Punt		B42	08:10	Punt		3-0	00:53	
BA	2nd	B45	06:25	Punt		M22	04:27	Inter	ception	n 5-33	01:58	
BA	2nd	B45	02:47	Punt		В46	01:56	Inter	ception	n 3-1	00:51	
BA	2nd	B20	00:57	Punt		B28	12:00	End o	f half	3-8	00:57	
BA	3rd	В36	12:00	Kickot	Εf	M33	08:25	Misse	d FG	7-31	03:35	
BA		B20	04:59	Kickot	Ef	B23	03:15	Punt		3-3	01:44	
BA		B35	01:26	Punt		B18			е		01:33	
BA		B20	11:53	Kicko	Ef	B29				3-9	01:32	
BA		M20	10:21	Fumble		M28		*FIELD	GOAL			
BA		B10	06:05	Punt		M25		*FIELD				
BA		B39	00:11		Ef				f half		00:11	
MCC	1st	M20	12:00	Kickoi	Ef	M45	10:10	Punt		4-25	01:50	
MCC		M01	05:15	Punt	_	M07				3-6	01:15	
MCC		M20	01:13	Kickot	FF	M18	00:35		e	22	00:38	
MCC		M20	10:46	Kicko		M23			C	5-3	01:43	
MCC		M14	08:10	Punt		M12		Punt		32	01:45	
MCC		M18	04:27		ception			Punt		3-8	01:40	
MCC		M50	01:56		ception			Punt		5-7	00:59	
MCC		M20	08:25	Misse	_	B00		*TOUCH	DOMN	9-80	03:26	
MCC		M33	03:15	Punt	ı r.G	M42		Punt	DOWIN	3-9	03:20	
					_				DOME	0-0		
MCC		B18	11:53	Fumble	3	B18		*TOUCH			00:00	
MCC		M23	00:00	Punt	- -	M20			е	03		
MCC		M20	09:15	Kickot		B43		Punt	G077	7-37		
MCC	4tn	M20	03:38	Kickot	LI	В04	00:11	*FIELD	GOAL	16-76	03:27#	
BA				1st Qtr	2nd Qtr	3rd Qtr	4th Qtr	1st Half	2nd Half	Total		
Time of	noss	essio	 n	08:17	 05:53	06:45	05:23	 14:10	12:08	 26:18		
3rd Dow				3/4	0/4	0/3	0/3	3/8	0/6	3/14		
Avg Fie				B48	B38	B30	B37	B42	B34	B38		
4th Dov			ong	0/0		0/0	0/1	0/0	0/1	0/1		
TCII DOV	vii COII	VELBI	0115	0/0	070	0 / 0	0/1	0 / 0	0/1	0/1		
MCC				1st Qtr	2nd Qtr	3rd Qtr	4th Qtr	1st Half	2nd Half	Total		
Time of	poss	essio	 n	03:43	06:07	05:15	06:37	 09:50	11:52	21:42		
3rd Dow	vn Con	versi	ons	0/2	0/4	1/2	2/4	0/6	3/6	3/12		
Avg Fie	eld Po	sitio	n	M13	M25	M26	M20	M20	M23	M21		
4th Dow				0/0	0/0	0/0	1/1	0/0	1/1	1/1		
				- / -	- · ·	=	. –	-, -	, =	• =		

Drive Chart (By Quarter)

		I	Orive S	tarted	I	Orive D	Ended How Lost	Cons	umed
Team				Obtained	Spot	Time	How Lost	Pl-Yds	TOP
			12:00	Kickoff	M45	10:10	Punt.	4-25	01:50
	1st		10:10	Punt	B48	05:15	Punt	9-42	04:55
MCC	1st	M01	05:15	Punt	M07	04:00	Punt Punt *TOUCHDOWN Fumble	3-6	01:15
BA	1st	M44	04:00	Punt	M00	01:13	*TOUCHDOWN	7-44	02:47#
MCC	1st	M20	01:13	Kickoff	M18	00:35	Fumble	22	00:38
BA	1st	M18	00:35	Fumble	M19	10:46	*FIELD GOAL	41	01:49#
MCC	2nd	M20	10:46	Kickoff	M23	09:03	Punt	5-3	01:43
BA	2nd	B42	09:03	Punt	B42	08:10	Punt	3-0	00:53
MCC	2nd	M14	08:10	Punt		06:25	Punt		
BA	2nd	B45	06:25	Punt				5-33	01:58
MCC	2nd	M18	04:27	Interception	M26	02:47	Punt	3-8	01:40
BA	2nd	B45	02:47	Punt				3-1	00:51
MCC	2nd	M50		Interception					
BA	2nd	B20	00:57	Punt	B28	12:00	End of half	3-8	00:57
ВА				Kickoff	M33	08:25	Missed FG	7-31	03:35
MCC	-		08:25				*TOUCHDOWN	9-80	03:26
BA	3rd	B20	04:59	Kickoff	B23	03:15	Punt	3-3	01:44
MCC	3rd	M33	03:15	Punt	M42	01:26	Punt Fumble	3-9	01:49
BA	3rd	B35	01:26	Punt	B18	11:53	Fumble	417	01:33
MCC	4th	B18	11:53	Fumble			*TOUCHDOWN		00:00
	4th		11:53	Kickoff	B29	10:21	Punt	3-9	01:32
	4th		00:00	Punt	M20	10:21	Fumble *FIELD GOAL	03	00:00
	4th		10:21	Fumble	M28	09:15	*FIELD GOAL	48	01:06#
MCC	4th	M20	09:15	Kickoff	В43	06:05	Punt	7-37	03:10
BA			06:05	Punt	M25	03:38	*FIELD GOAL	6-65	02:27
MCC			03:38	Kickoff	B04	00:11	*FIELD GOAL End of half	16-76	03:27#
BA	4th	B39	00:11	Kickoff	B39	00:00	End of half	2-0	00:11

Defensive Statistics

Defensive Statistics (Final)
Brentwood Academy vs McCallie (Nov 17, 2001 at Nashville,TN)

Brentwood Academy ## Player	Solo	Ast	Tot	TFL/Yds	FF	FR-Yd	Intc	PD	Blkd	Sack/Yds	QН
10 WILLIS, Kyle	6	4	10	•		•	•	4	•	/	
40 LAWSON, Josh	5	2	7	•	1	1-0				/	•
11 McCULLOUGH, Tyle	5		5	•						/	•
61 GALBIERZ, Andrew	4	1	5	2/4				•		1/3	•
54 MARTIN, Adam	4	1	5					•	•	/	•
65 SMITH, Tyler	3	2	5	2/5				•	•	1/4	•
29 MUSTIN,Darren	3	1	4	1/8				1	•	1/8	•
5 McTORRY,Chase	2	2	4	•		1-0			•	/	•
45 HESSON, R.L.	2	1	3	•				1	•	/	•
56 BROWN, Russ	2	•	2	•		•		•	•	/	•
23 HOLBERT, David	2	•	2	1/1	•	•	•	•	•	/	•
94 SANDERS, Joshua	1	1	2	•	•	•		•	•	/	•
80 BUCK, Chris	1	•	1	•	•	•	•	•	•	/	•
19 SECKMAN, Preston		1	1	•	•	•	•	•	•	/	•
McCallie											
McCallie ## Player	Solo	Ast	Tot	TFL/Yds	FF	FR-Yd	Intc	PD	Blkd	Sack/Yds	ОН
McCallie ## Player	Solo	Ast 	Tot	TFL/Yds	FF	FR-Yd	Intc	PD	Blkd	Sack/Yds	Q Н
	solo 4	As t 4	Tot 8	TFL/Yds 	FF	FR-Yd	Intc 1-5	PD	Blkd	Sack/Yds	Qн
## Player				TFL/Yds 1/1	FF 	FR-Yd 1-18			Blkd 	Sack/Yds / /	QH
## Player 17 BAUCOM, Keppy 51 ROEBUCK, Jed 43 SHANKS, John	4	4	8	·	FF 	•	1-5		Blkd 	Sack/Yds / / / /	QH
## Player 17 BAUCOM, Keppy 51 ROEBUCK, Jed 43 SHANKS, John 50 FOLEY, Ryan	4 6 4 4	4 1 2 2	8 7 6 6	1/1	FF 	•	1-5 •	1	Blkd 	Sack/Yds 	QH
## Player 17 BAUCOM, Keppy 51 ROEBUCK, Jed 43 SHANKS, John	4 6 4 4 3	4 1 2 2 3	8 7 6 6	·	FF 	•	1-5 •	1	Blkd 	Sack/Yds / / / / /	QH
## Player 17 BAUCOM, Keppy 51 ROEBUCK, Jed 43 SHANKS, John 50 FOLEY, Ryan	4 6 4 4 3 3	4 1 2 2 3 2	8 7 6 6	1/1	FF 	•	1-5 •	1	Blkd 	Sack/Yds / / / / / / / / / / / / / / / / / / /	QH
## Player 17 BAUCOM, Keppy 51 ROEBUCK, Jed 43 SHANKS, John 50 FOLEY, Ryan 4 CLARK, Trey 80 HALL, Jason 30 MANNING, Dustin	4 6 4 4 3 3 2	4 1 2 2 3	8 7 6 6		FF 	•	1-5 •	1 1	Blkd	/ / / /	QH
## Player 17 BAUCOM, Keppy 51 ROEBUCK, Jed 43 SHANKS, John 50 FOLEY, Ryan 4 CLARK, Trey 80 HALL, Jason 30 MANNING, Dustin 21 BROCK, Ramsey	4 6 4 4 3 3 2 3	4 1 2 2 3 2	8 7 6 6 6 5		FF 	•	1-5 •	1 1	Blkd 	/ / / /	QH
## Player 17 BAUCOM, Keppy 51 ROEBUCK, Jed 43 SHANKS, John 50 FOLEY, Ryan 4 CLARK, Trey 80 HALL, Jason 30 MANNING, Dustin 21 BROCK, Ramsey 11 BECHTOL, Claten	4 6 4 4 3 3 2 3 2	4 1 2 2 3 2 3 1 2	 8 7 6 6 6 5	1/1 1/6 1/4	FF 	•	1-5 •	1 1	Blkd 	/ / / /	QH
## Player 17 BAUCOM, Keppy 51 ROEBUCK, Jed 43 SHANKS, John 50 FOLEY, Ryan 4 CLARK, Trey 80 HALL, Jason 30 MANNING, Dustin 21 BROCK, Ramsey 11 BECHTOL, Claten 66 PENNINGTON, Davi	4 6 4 4 3 3 2 3 2 2	4 1 2 2 3 2 3 1 2 2	 8 7 6 6 5 5	1/1 1/6 1/4	FF 	•	1-5 •	1 1 1	Blkd 	/ / / /	QH
## Player 17 BAUCOM, Keppy 51 ROEBUCK, Jed 43 SHANKS, John 50 FOLEY, Ryan 4 CLARK, Trey 80 HALL, Jason 30 MANNING, Dustin 21 BROCK, Ramsey 11 BECHTOL, Claten 66 PENNINGTON, Davi 14 KREIS, Matt	4 6 4 4 3 3 2 3 2	4 1 2 2 3 2 3 1 2 2	8 7 6 6 6 5 5 4 4 4 2	1/1 1/6 1/4	FF 	•	1-5 •	1 1 1	Blkd 	/ / / /	QH
## Player 17 BAUCOM, Keppy 51 ROEBUCK, Jed 43 SHANKS, John 50 FOLEY, Ryan 4 CLARK, Trey 80 HALL, Jason 30 MANNING, Dustin 21 BROCK, Ramsey 11 BECHTOL, Claten 66 PENNINGTON, Davi	4 6 4 4 3 3 2 3 2 2	4 1 2 2 3 2 3 1 2 2	8 7 6 6 6 5 5 4 4	1/1 1/6 1/4	FF	•	1-5 •	1 1 1	Blkd	/ / / /	QH

Quickie Statistics

Quickie Statistics (Final)
Brentwood Academy vs McCallie (Nov 17, 2001 at Nashville,TN)

BA

MCC

				BA MCC				
Score				16 17				
FIRST DOWNS				11 15				
RUSHES-YARDS (N	ET)		41-3	L13 41-191				
PASSING YDS (NE	г)			87 71				
Passes Att-Comp				5-2 18-6-0				
TOTAL OFFENSE PI				200 59-262				
Fumble Returns-				0-0 1-18				
Punt Returns-Ya				L-4 2-5				
Kickoff Returns				-49 0-0				
Interception Ref)-0 2-10				
-								
Punts (Number-A	J /							
Fumbles-Lost				L-1 2-2				
Penalties-Yards				-46 5-70				
Possession Time		• • • • •	26	:18 21:42				
Brent	wood A	cademy	?]	McCal:	lie		
Rushing	No Y	ds TD	Lg Avg	Rushing	No '	Yds TD	Tıa A	vg
TOWNSEND, Theo	19		15 4.1	FULLAMM, Wayne	11	90 1		. 2
ADCOCK, Jefferso	8		13 3.9	MOORE, Ryan	17			.1
HOLBERT, David	7	16 0	6 2.3	THOMAS, Campbell		37 0		.1
McCULLOUGH, Tyle	6	5 0	6 0.8	JOHNSON, Chris	4	11 0		. 8
MCCOLLOUGH, Tyre	U	5 0	0 0.0	OOIINSON, CIII IS	-1	11 0	0 2	. 0
Passing	AttCm	pInt Y	Yds TD Lng	Passing	AttCı	mpInt ?	Yds TD	Lng
Passing ADCOCK,Jefferso	AttCm	-	ds TD Lng 87 0 50	Passing MOORE,Ryan	AttCi	mpInt :	Yds TD 71 0	Lng 21
9		-		Passing MOORE,Ryan		-		_
ADCOCK,Jefferso	18-6	-2	87 0 50	MOORE, Ryan	18-	6-0	71 0	21
ADCOCK, Jefferso Receiving	18-6	-2 Yds	87 0 50 TD Long	MOORE,Ryan Receiving	18-	6-0 Yds	71 0	21 ong
ADCOCK, Jefferso Receiving GRIFFIN, Tyler	No. 4	-2 Yds 36	87 0 50 TD Long 0 18	MOORE, Ryan Receiving HALL, Jason	No. 2	Yds 17	71 0 TD L	21 ong 13
ADCOCK, Jefferso Receiving	18-6	-2 Yds	87 0 50 TD Long	MOORE,Ryan Receiving HALL,Jason KIRK,Haddon	No. 2	Yds 17 21	71 0 TD L 0 0	21 ong 13 21
ADCOCK, Jefferso Receiving GRIFFIN, Tyler	No. 4	-2 Yds 36	87 0 50 TD Long 0 18	MOORE, Ryan Receiving HALL, Jason KIRK, Haddon BECHTOL, Claten	No. 2 1 1	Yds 17 21 17	71 0 TD L 0 0 0	21 ong 13 21 17
ADCOCK, Jefferso Receiving GRIFFIN, Tyler	No. 4	-2 Yds 36	87 0 50 TD Long 0 18	MOORE,Ryan Receiving HALL,Jason KIRK,Haddon	No. 2	Yds 17 21	71 0 TD L 0 0	21 ong 13 21
ADCOCK, Jefferso Receiving GRIFFIN, Tyler FUSON, Chad	No. 4 2	-2 Yds 36 51	TD Long 0 18 0 50	MOORE, Ryan Receiving HALL, Jason KIRK, Haddon BECHTOL, Claten CLARK, Trey	No. 2 1 1 1	Yds 17 21 17 11	71 0 TD L 0 0 0 0	21 ong 13 21 17 11
ADCOCK, Jefferso Receiving GRIFFIN, Tyler FUSON, Chad Punting	No. 4 2	-2 Yds 36 51	87 0 50 TD Long 0 18 0 50 Long I20	MOORE, Ryan Receiving HALL, Jason KIRK, Haddon BECHTOL, Claten CLARK, Trey Punting	No. 2 1 1 1 No.	Yds 17 21 17 11 Avg	71 0 TD L 0 0 0 0 Long	21 ong 13 21 17 11
ADCOCK, Jefferso Receiving GRIFFIN, Tyler FUSON, Chad	No. 4 2	-2 Yds 36 51	TD Long 0 18 0 50	MOORE, Ryan Receiving HALL, Jason KIRK, Haddon BECHTOL, Claten CLARK, Trey	No. 2 1 1 1	Yds 17 21 17 11	71 0 TD L 0 0 0 0	21 ong 13 21 17 11
ADCOCK, Jefferso Receiving GRIFFIN, Tyler FUSON, Chad Punting	No. 4 2	-2 Yds 36 51	87 0 50 TD Long 0 18 0 50 Long I20	MOORE, Ryan Receiving HALL, Jason KIRK, Haddon BECHTOL, Claten CLARK, Trey Punting	No. 2 1 1 1 No.	Yds 17 21 17 11 Avg	71 0 TD L 0 0 0 0 Long 43	21 ong 13 21 17 11 120 2
ADCOCK, Jefferso Receiving GRIFFIN, Tyler FUSON, Chad Punting BLISS, Kody Punt returns	No. 4 2 No. 4	-2 Yds 36 51	87 0 50 TD Long 0 18 0 50 Long I20	MOORE, Ryan Receiving HALL, Jason KIRK, Haddon BECHTOL, Claten CLARK, Trey Punting	No. 2 1 1 1 No.	Yds 17 21 17 11 Avg	71 0 TD L 0 0 0 0 Long	21 ong 13 21 17 11 120 2
ADCOCK, Jefferso Receiving GRIFFIN, Tyler FUSON, Chad Punting BLISS, Kody	No. 4 2 No. 4	Yds 36 51 Avg 48.8	TD Long 0 18 0 50 Long I20 52 2	MOORE, Ryan Receiving HALL, Jason KIRK, Haddon BECHTOL, Claten CLARK, Trey Punting MOORE, Ryan	No. 2 1 1 1 No. 8	Yds 17 21 17 11 Avg 35.1	71 0 TD L 0 0 0 0 Long 43	21 ong 13 21 17 11 120 2
ADCOCK, Jefferso Receiving GRIFFIN, Tyler FUSON, Chad Punting BLISS, Kody Punt returns	No. 4 2 No. 4	Yds 36 51 Avg 48.8	TD Long 0 18 0 50 Long 120 52 2 TD Long	MOORE, Ryan Receiving HALL, Jason KIRK, Haddon BECHTOL, Claten CLARK, Trey Punting MOORE, Ryan Punt returns	No. 2 1 1 1 No. 8	Yds 17 21 17 11 Avg 35.1	71 0 TD L 0 0 0 0 Long 43	21 ong 13 21 17 11 I20 2
ADCOCK, Jefferso Receiving GRIFFIN, Tyler FUSON, Chad Punting BLISS, Kody Punt returns ADCOCK, Jefferso	No. 4 2 No. 4 No. 1	Yds 36 51 Avg 48.8 Yds 4	TD Long 0 18 0 50 Long I20 52 2 TD Long 0 4	MOORE, Ryan Receiving HALL, Jason KIRK, Haddon BECHTOL, Claten CLARK, Trey Punting MOORE, Ryan Punt returns BAUCOM, Keppy	No. 2 1 1 1 1 No. 8 No. 2	Yds 17 21 17 11 Avg 35.1 Yds 5	TD L 0 0 0 0 Long 43 TD L 0	21 ong 13 21 17 11 120 2 ong 8
ADCOCK, Jefferso Receiving GRIFFIN, Tyler FUSON, Chad Punting BLISS, Kody Punt returns ADCOCK, Jefferso Kick returns	No. 4 No. 1 No. 1	-2 Yds 36 51 Avg 48.8 Yds 4	87 0 50 TD Long 0 18 0 50 Long 120 52 2 TD Long 0 4	MOORE, Ryan Receiving HALL, Jason KIRK, Haddon BECHTOL, Claten CLARK, Trey Punting MOORE, Ryan Punt returns	No. 2 1 1 1 No. 8	Yds 17 21 17 11 Avg 35.1	71 0 TD L 0 0 0 0 Long 43	21 ong 13 21 17 11 120 2 ong 8
ADCOCK, Jefferso Receiving GRIFFIN, Tyler FUSON, Chad Punting BLISS, Kody Punt returns ADCOCK, Jefferso Kick returns TOWNSEND, Theo	No. 4 2 No. 4 No. 1	Yds 36 51 Avg 48.8 Yds 4	87 0 50 TD Long 0 18 0 50 Long 120 52 2 TD Long 0 4 TD Long 0 19	MOORE, Ryan Receiving HALL, Jason KIRK, Haddon BECHTOL, Claten CLARK, Trey Punting MOORE, Ryan Punt returns BAUCOM, Keppy	No. 2 1 1 1 1 No. 8 No. 2	Yds 17 21 17 11 Avg 35.1 Yds 5	TD L 0 0 0 0 Long 43 TD L 0	21 ong 13 21 17 11 120 2 ong 8
ADCOCK, Jefferso Receiving GRIFFIN, Tyler FUSON, Chad Punting BLISS, Kody Punt returns ADCOCK, Jefferso Kick returns	No. 4 No. 1 No. 1	-2 Yds 36 51 Avg 48.8 Yds 4	87 0 50 TD Long 0 18 0 50 Long 120 52 2 TD Long 0 4	MOORE, Ryan Receiving HALL, Jason KIRK, Haddon BECHTOL, Claten CLARK, Trey Punting MOORE, Ryan Punt returns BAUCOM, Keppy	No. 2 1 1 1 1 No. 8 No. 2	Yds 17 21 17 11 Avg 35.1 Yds 5	TD L 0 0 0 0 Long 43 TD L 0	21 ong 13 21 17 11 120 2 ong 8

Team	Qtr Time	Scoring play	Conversion	Plays-Yards	TOP	BA - MCC
BA	1st 01:13	TOWNSEND, Theo 2 yd run	VAUGHN, John kick	7-44	2:47	7 - 0
BA	2nd 10:46	VAUGHN,John 36 yd field goal		41	1:49	10 - 0
MCC	3rd 04:59	FULLAMM, Wayne 25 yd run	MEYER, Trey kick	9-80	3:26	10 - 7
MCC	4th 11:53	ROEBUCK, Jed 18 yd fumble recovery	MEYER, Trey kick			10 - 14
BA	4th 09:15	VAUGHN,John 45 yd field goal		48	1:06	13 - 14
BA	4th 03:38	VAUGHN,John 35 yd field goal		6-65	2:27	16 - 14
MCC	4th 00:11	MEYER Trev 22 vd field goal		16-76	3:27	16 - 17

Participation Report

Participation Report (Final)
Brentwood Academy vs McCallie (Nov 17, 2001 at Nashville,TN)

Brentwo	ood Academy	McCallie			
QB 3 FB 23 TB 1 FL 12 SE 45 TE 26 LT 79 LG 61 C 77	HESSON,R.L. TAYLOR,Cliff DUNLAP,King GALBIERZ,Andrew NELSON,Adam	POS QB FB RB RB WR TE OL	12 47 33 11 4 6 80 66	OFFENSE MOORE,Ryan THOMAS,Campbell FULLAMM,Wayne BECHTOL,Claten CLARK,Trey KIRK,Haddon HALL,Jason PENNINGTON,Davi BELL,Chris	
	S SMITH, Tyler B BURGEOIS, Austin	OL OL		THORNTON, Eamon ROEBUCK, Jed	
DE 40 LT 65 LG 94 RG 61 RT 26 DE 45 LB 29 LB 54 CB 5	SMITH, Tyler SANDERS, Joshua GALBIERZ, Andrew TAYLOR, Cliff HESSON, R.L. MUSTIN, Darren MARTIN, Adam McTORRY, Chase WILLIS, Kyle	POS DL DL LB LB LB LB DB DB DB	66 80 51 17 50 30 43 4 25	DEFENSE PENNINGTON, Davi HALL, Jason ROEBUCK, Jed BAUCOM, Keppy FOLEY, Ryan MANNING, Dustin SHANKS, John CLARK, Trey MURPHY, Ryan BECHTOL, Claten KREIS, Matt	

Brentwood Academy: 2-GRIFFIN, Tyler, 6-VAUGHN, John, 18-BLISS, Kody, 19-SECKMAN, Preston, 56-BROWN, Russ, 80-BUCK, Chris.

McCallie: 1-WILDER, Kirk, 16-MEYER, Trey, 21-BROCK, Ramsey, 34-JOHNSON, Chris.

Play-by-Play Summary (1st Quarter)

```
Brentwood Academy wins toss, defers to second half. McCallie will recei
 B 1-10 B40
              BA ball on BA40.
              BLISS, Kody kickoff 60 yards to the MCCO, touchback.
                  MOORE, Ryan pass complete to BECHTOL, Claten for 17 yards to the MCC37,
     M 1-10 M20
                  1ST DOWN MCC (McCULLOUGH, Tyle).
     M 1-10 M37
                  MOORE, Ryan rush for 2 yards to the MCC39 (GALBIERZ, Andrew).
     M 2-8 M39 THOMAS, Campbell rush for 6 yards to the MCC45 (SANDERS, Joshua).
     M 3-2 M45 THOMAS, Campbell rush for no gain to the MCC45 (SANDERS, Joshua; SMITH, Tyler).
     M 4-2 M45
                  MOORE, Ryan punt 38 yards to the BA17, ADCOCK, Jefferso return 4 yards to
                  the BA21 (BAUCOM, Keppy), PENALTY BA clipping 15 yards to the BA6, 1st
                  and 10, BA ball on BA6.
----- 4 plays, 25 yards, TOP 01:50 ------
              BRENTWOOD ACADEMY drive start at 10:10 (1st).
 В 1-10 В06
 В 1-10 В06
              TOWNSEND, Theo rush for 6 yards to the BA12 (FOLEY, Ryan; CLARK, Trey).
 B 2-4 B12
              TOWNSEND, Theo rush for 3 yards to the BA15 (BAUCOM, Keppy; FOLEY, Ryan).
 B 3-1 B15
              McCULLOUGH, Tyle rush for 6 yards to the BA21, 1ST DOWN BA
              (KREIS, Matt).
 B 1-10 B21
              HOLBERT, David rush for 3 yards to the BA24 (BAUCOM, Keppy).
 B 2-7 B24
              ADCOCK, Jefferso pass complete to GRIFFIN, Tyler for 8 yards to the BA32,
              1ST DOWN BA.
 B 1-10 B32
             TOWNSEND, Theo rush for 12 yards to the BA44, 1ST DOWN BA (BAUCOM, Keppy).
 B 1-10 B44
              ADCOCK, Jefferso sacked for loss of 4 yards to the BA40 (HALL, Jason).
 B 2-14 B40
              ADCOCK, Jefferso pass incomplete to GRIFFIN, Tyler.
 B 3-14 B40
              TOWNSEND, Theo rush for 8 yards to the BA48 (BROCK, Ramsey).
 B 4-6 B48 BLISS, Kody punt 51 yards to the MCC1, downed.
----- 9 plays, 42 yards, TOP 04:55 ------
     M 1-10 M01 MCCALLIE drive start at 05:15 (1st).
     M 1-10 M01 THOMAS, Campbell rush for 1 yard to the MCC2 (MARTIN, Adam).
     M 2-9 M02 MOORE, Ryan pass incomplete to CLARK, Trey.
     M 3-9 MO2 MOORE, Ryan rush for 5 yards to the MCC7 (HOLBERT, David).
     M 4-4 M07 MOORE, Ryan punt 37 yards to the MCC44, fair catch by ADCOCK, Jefferso.
----- 3 plays, 6 yards, TOP 01:15 ------
 B 1-10 M44
              BRENTWOOD ACADEMY drive start at 04:00 (1st).
 B 1-10 M44
              ADCOCK, Jefferso rush for 13 yards to the MCC31, 1ST DOWN BA
              (MANNING, Dustin), PENALTY MCC face mask 15 yards to the MCC16, 1ST DOWN BA.
 B 1-10 M16
             1st and 10.
 B 1-10 M16 ADCOCK, Jefferso rush for 4 yards to the MCC12 (BAUCOM, Keppy; CLARK, Trey).
 B 2-6 M12 HOLBERT, David rush for 1 yard to the MCC11 (ROEBUCK, Jed).
 B 3-5 M11
              TOWNSEND, Theo rush for 5 yards to the MCC6, 1ST DOWN BA (FOLEY, Ryan).
 B 1-G M06
             HOLBERT, David rush for 2 yards to the MCC4 (BROCK, Ramsey).
 B 2-G M04
              HOLBERT, David rush for 2 yards to the MCC2 (FOLEY, Ryan).
 B 3-G M02
              TOWNSEND, Theo rush for 2 yards to the MCCO, TOUCHDOWN, clock 01:13.
              VAUGHN, John kick attempt good.
                               _____
                               BRENTWOOD ACADEMY 7, MCCALLIE 0
                               _____
----- 7 plays, 44 yards, TOP 02:47 ------
              BLISS, Kody kickoff 60 yards to the MCCO, touchback.
     M 1-10 M20
                MCCALLIE drive start at 01:13 (1st).
     M 1-10 M20
                FULLAMM, Wayne rush for 4 yards to the MCC24 (WILLIS, Kyle).
                MOORE, Ryan rush to the MCC20, fumble forced by LAWSON, Josh, fumble by
     M 2-6 M24
                  MOORE, Ryan recovered by BA LAWSON, Josh at MCC18.
----- 2 plays, minus 2 yards, TOP 00:38 ------
 B 1-10 M18
            BRENTWOOD ACADEMY drive start at 00:35 (1st).
             HOLBERT, David rush for 1 yard to the MCC17 (FOLEY, Ryan).
 B 1-10 M18
                               =====END OF 1st QUARTER=====
                              BRENTWOOD ACADEMY 7, MCCALLIE 0
```

Play-by-Play Summary (2nd quarter)

```
Start of 2nd quarter, clock 12:00.
 B 2-9 M17
 B 2-9 M17
              ADCOCK, Jefferso rush for 4 yards to the MCC13 (BAUCOM, Keppy).
 B 3-5 M13 Timeout Brentwood Academy, clock 11:28.
 B 3-5 M13 TOWNSEND, Theo rush for loss of 6 yards to the MCC19 (CLARK, Trey).
 B 4-11 M19 VAUGHN, John field goal attempt from 36 GOOD, clock 10:46.
                               _____
                               BRENTWOOD ACADEMY 10, MCCALLIE 0
                               ----- 4 plays, minus 1 yards, TOP 01:49 ------
              BLISS, Kody kickoff 60 yards to the MCCO, touchback.
     M 1-10 M20
                MCCALLIE drive start at 10:46 (2nd).
     M 1-10 M20 JOHNSON, Chris rush for 6 yards to the MCC26 (WILLIS, Kyle).
     M 2-4 M26 FULLAMM, Wayne rush for 12 yards to the MCC38, 1ST DOWN MCC
                 (HESSON, R.L.).
     M 1-10 M38 MOORE, Ryan pass incomplete to KIRK, Haddon.
     M 2-10 M38 PENALTY MCC clipping 15 yards to the MCC23.
     M 2-25 M23 MOORE, Ryan pass incomplete to HALL, Jason.
     M 3-25 M23 MOORE, Ryan pass incomplete to KIRK, Haddon (WILLIS, Kyle).
     M 4-25 M23 MOORE, Ryan punt 35 yards to the BA42, fair catch by ADCOCK, Jefferso.
----- 5 plays, 3 yards, TOP 01:43 ------
 B 1-10 B42 BRENTWOOD ACADEMY drive start at 09:03 (2nd).
 B 1-10 B42 ADCOCK, Jefferso pass incomplete to FUSON, Chad (HALL, Jason).
 B 2-10 B42 TOWNSEND, Theo rush for no gain to the BA42 (MANNING, Dustin).
 B 3-10 B42 Timeout Brentwood Academy, clock 08:24.
B 3-10 B42 ADCOCK, Jefferso pass incomplete to GRIFFIN, Tyler.
 B 4-10 B42 BLISS, Kody punt 44 yards to the MCC14, fair catch by BAUCOM, Keppy.
----- 3 plays, 0 yards, TOP 00:53 ------
     M 1-10 M14 MCCALLIE drive start at 08:10 (2nd).
     M 1-10 M14 FULLAMM, Wayne rush for 6 yards to the MCC20 (LAWSON, Josh).
     M 2-4 M20 JOHNSON, Chris rush for loss of 1 yard to the MCC19 (HOLBERT, David). M 3-5 M19 MOORE, Ryan sacked for loss of 7 yards to the MCC12
                  (SMITH, Tyler; GALBIERZ, Andrew).
    M 4-12 M12 MOORE, Ryan punt 43 yards to the BA45, fair catch by GRIFFIN, Tyler.
----- 3 plays, minus 2 yards, TOP 01:45 ------
 B 1-10 B45
              BRENTWOOD ACADEMY drive start at 06:25 (2nd).
 B 1-10 B45
              McCULLOUGH, Tyle rush for no gain to the BA45 (MANNING, Dustin; BAUCOM, Keppy).
 B 2-10 B45 ADCOCK, Jefferso pass complete to GRIFFIN, Tyler for 18 yards to the MCC37,
              1ST DOWN BA (CLARK, Trey).
 B 1-10 M37
             ADCOCK, Jefferso pass incomplete to FUSON, Chad (MURPHY, Ryan).
 B 2-10 M37 TOWNSEND, Theo rush for 15 yards to the MCC22, 1ST DOWN BA
              (BROCK, Ramsey).
 B 1-10 M22 ADCOCK, Jefferso pass intercepted by BAUCOM, Keppy at the MCC13, BAUCOM, Keppy
             return 5 yards to the MCC18 (McTORRY, Chase).
----- 5 plays, 33 yards, TOP 01:58 ------
     M 1-10 M18 MCCALLIE drive start at 04:27 (2nd).
     M 1-10 M18 THOMAS, Campbell rush for 7 yards to the MCC25 (BROWN, Russ).
     M 2-3 M25 MOORE, Ryan rush for 1 yard to the MCC26 (GALBIERZ, Andrew).
     M 3-2 M26 THOMAS, Campbell rush for no gain to the MCC26 (MUSTIN, Darren).
     M 4-2 M26 MOORE, Ryan punt 29 yards to the BA45, downed.
----- 3 plays, 8 yards, TOP 01:40 ------
 B 1-10 B45 BRENTWOOD ACADEMY drive start at 02:47 (2nd).
 B 1-10 B45 ADCOCK, Jefferso pass incomplete to HESSON, R.L. (BROCK, Ramsey).
 B 2-10 B45 ADCOCK, Jefferso rush for 1 yard to the BA46 (ROEBUCK, Jed).
```

```
B 3-9 B46 ADCOCK, Jefferso pass intercepted by SHANKS, John at the MCC45, SHANKS, John
             return 5 yards to the 50 yardline.
----- 3 plays, 1 yards, TOP 00:51 -----
     M 1-10 M50
                 MCCALLIE drive start at 01:56 (2nd).
     M 1-10 M50 MOORE, Ryan sacked for loss of 8 yards to the MCC42 (MUSTIN, Darren).
     M 2-18 M42 Timeout McCallie, clock 01:45.
     M 2-18 M42 MOORE, Ryan pass complete to FULLAMM, Wayne for 5 yards to the MCC47
                 (MUSTIN, Darren), PENALTY BA roughing passer 10 yards to the BA43, 1ST
                 DOWN MCC.
     M 1-10 B43
                 1st and 10.
     M 1-10 B43 MOORE, Ryan pass incomplete to CLARK, Trey (WILLIS, Kyle).
     M 2-10 B43 MOORE, Ryan pass incomplete to FULLAMM, Wayne.
     M 3-10 B43 MOORE, Ryan pass incomplete to HALL, Jason (HESSON, R.L.).
     M 4-10 B43 MOORE, Ryan punt 43 yards to the BAO, touchback.
----- 5 plays, 7 yards, TOP 00:59 ------
 B 1-10 B20
              BRENTWOOD ACADEMY drive start at 00:57 (2nd).
 B 1-10 B20
              TOWNSEND, Theo rush for 2 yards to the BA22 (BECHTOL, Claten).
 B 2-8 B22 HOLBERT, David rush for 1 yard to the BA23 (PENNINGTON, Davi; HALL, Jason).
 B 3-7 B23 PENALTY BA delay of game 5 yards to the BA18.
 B 3-12 B18 TOWNSEND, Theo rush for 10 yards to the BA28 (MANNING, Dustin; KREIS, Matt).
 B 4-2 B28 End of 1st half, clock 00:00.
```

=====END OF 2nd QUARTER====== BRENTWOOD ACADEMY 10, MCCALLIE 0

Play-by-Play Summary (3rd quarter)

```
Start of 3rd quarter, clock 12:00, MCC ball on MCC40.
----- 3 plays, 8 yards, TOP 00:57 ------
                 MEYER, Trey kickoff 39 yards to the BA21, GRIFFIN, Tyler return 15 yards
                  to the BA36 (HALL, Jason).
 B 1-10 B36
              BRENTWOOD ACADEMY drive start at 11:56 (3rd).
 В 1-10 В36
             ADCOCK, Jefferso rush for 11 yards to the BA47, 1ST DOWN BA
              (WILDER, Kirk; BECHTOL, Claten).
 B 1-10 B47
              McCULLOUGH, Tyle rush for 2 yards to the BA49 (FOLEY, Ryan).
              ADCOCK, Jefferso pass complete to GRIFFIN, Tyler for 9 yards to the MCC42,
 B 2-8 B49
              1ST DOWN BA (SHANKS, John).
 B 1-10 M42
              TOWNSEND, Theo rush for 3 yards to the MCC39 (ROEBUCK, Jed).
 B 2-7 M39
             McCULLOUGH, Tyle rush for 2 yards to the MCC37 (HALL, Jason).
 B 3-5 M37
             ADCOCK, Jefferso rush for 4 yards to the MCC33 (BAUCOM, Keppy; SHANKS, John).
 B 4-1 M33
              Timeout Brentwood Academy, clock 08:30.
 B 4-1 M33
             VAUGHN, John field goal attempt from 50 MISSED - wide left, spot at MCC20,
             clock 08:25.
----- 7 plays, 31 yards, TOP 03:31 -----
                MOORE, Ryan rush for 9 yards to the MCC29 (LAWSON, Josh).
     M 1-10 M20
     M 2-1 M29 MOORE, Ryan rush for 10 yards to the MCC39, 1ST DOWN MCC (WILLIS, Kyle).
     M 1-10 M39 FULLAMM, Wayne rush for 3 yards to the MCC42 (MUSTIN, Darren; WILLIS, Kyle).
     M 2-7 M42 FULLAMM, Wayne rush for 12 yards to the BA46, 1ST DOWN MCC (McTORRY, Chase).
     M 1-10 B46 THOMAS, Campbell rush for 6 yards to the BA40 (HESSON, R.L.).
     M 2-4 B40 MOORE, Ryan rush for 7 yards to the BA33, 1ST DOWN MCC
                 (WILLIS, Kyle; MARTIN, Adam).
     M 1-10 B33
                MOORE, Ryan rush for 3 yards to the BA30 (MARTIN, Adam).
                 JOHNSON, Chris rush for 5 yards to the BA25 (MARTIN, Adam).
     M 2-7 B30
     M 3-2 B25
                 FULLAMM, Wayne rush for 25 yards to the BAO, 1ST DOWN MCC,
                 TOUCHDOWN, clock 04:59.
                 MEYER, Trey kick attempt good.
                              BRENTWOOD ACADEMY 10, MCCALLIE 7
                              ----- 9 plays, 80 yards, TOP 03:26 ------
                  KIRK, Haddon kickoff 59 yards to the BA1, TOWNSEND, Theo return 19 yards
                  to the BA20 (SHANKS, John).
 B 1-10 B20
             BRENTWOOD ACADEMY drive start at 04:54 (3rd).
 B 1-10 B20
             TOWNSEND, Theo rush for 2 yards to the BA22 (BECHTOL, Claten; ROEBUCK, Jed).
 B 2-8 B22 ADCOCK, Jefferso pass complete to FUSON, Chad for 1 yard to the BA23
             (PENNINGTON, Davi).
 B 3-7 B23
            ADCOCK, Jefferso pass incomplete.
 в 4-7 в23
             BLISS, Kody punt 52 yards to the MCC25, BAUCOM, Keppy return 8 yards to the
             MCC33 (BUCK, Chris).
----- 3 plays, 3 yards, TOP 01:39 -----
     M 1-10 M33 MCCALLIE drive start at 03:15 (3rd).
     M 1-10 M33 THOMAS, Campbell rush for 2 yards to the MCC35 (BROWN, Russ).
     M 2-8 M35 FULLAMM, Wayne rush for 6 yards to the MCC41 (McCULLOUGH, Tyle).
     M 3-2 M41 JOHNSON, Chris rush for 1 yard to the MCC42 (LAWSON, Josh).
     M 4-1 M42
                MOORE, Ryan punt 23 yards to the BA35, out-of-bounds.
    ----- 3 plays, 9 yards, TOP 01:49 -----
 B 1-10 B35
            BRENTWOOD ACADEMY drive start at 01:26 (3rd).
 B 1-10 B35 ADCOCK, Jefferso pass complete to GRIFFIN, Tyler for 1 yard to the BA36
             (SHANKS, John).
 B 2-9 B36 TOWNSEND, Theo rush for no gain to the BA36 (SHANKS, John).
 B 3-9 B36 ADCOCK, Jefferso rush for loss of 2 yards to the BA34 (PENNINGTON, Davi).
                              =====END OF 3rd QUARTER=====
```

BRENTWOOD ACADEMY 10, MCCALLIE 7

Play-by-Play Summary (4th quarter)

```
Start of 4th quarter, clock 12:00.
 B 4-11 B34
 B 4-11 B34
             BA rush to the BA22, fumble by BA recovered by MCC ROEBUCK, Jed at BA18,
             ROEBUCK, Jed for 18 yards to the BAO, TOUCHDOWN, clock 11:53.
----- 4 plays, minus 17 yards, TOP 01:33 ------
                 MEYER, Trey kick attempt good.
                            BRENTWOOD ACADEMY 10, MCCALLIE 14
                            KIRK, Haddon kickoff 60 yards to the BAO, touchback.
 B 1-10 B20
             BRENTWOOD ACADEMY drive start at 11:53 (4th).
 B 1-10 B20
             HOLBERT, David rush for 6 yards to the BA26 (HALL, Jason; SHANKS, John).
 B 2-4 B26
             ADCOCK, Jefferso pass incomplete to FUSON, Chad.
 B 3-4 B26
             McCULLOUGH, Tyle rush for 3 yards to the BA29 (MANNING, Dustin; CLARK, Trey).
 B 4-1 B29
             BLISS, Kody punt 48 yards to the MCC23, BAUCOM, Keppy return 0 yards to the
             MCC23, fumble by BAUCOM, Keppy recovered by BA McTORRY, Chase at MCC20.
----- 3 plays, 9 yards, TOP 01:32 -----
             BRENTWOOD ACADEMY drive start at 10:21 (4th).
 B 1-10 M20
 B 1-10 M20
             McCULLOUGH, Tyle rush for loss of 8 yards to the MCC28 (BECHTOL, Claten).
 B 2-18 M28
             TOWNSEND, Theo rush for no gain to the MCC28 (ROEBUCK, Jed).
 B 3-18 M28
             Timeout Brentwood Academy, clock 09:28.
 B 3-18 M28 ADCOCK, Jefferso pass incomplete to FUSON, Chad (BECHTOL, Claten).
 B 4-18 M28 VAUGHN, John field goal attempt from 45 GOOD, clock 09:15.
                            BRENTWOOD ACADEMY 13, MCCALLIE 14
                            ----- 4 plays, minus 8 yards, TOP 01:06 -----
             BLISS, Kody kickoff 60 yards to the MCCO, touchback.
     M 1-10 M20 MCCALLIE drive start at 09:15 (4th).
     M 1-10 M20
                 MOORE, Ryan rush for loss of 1 yard to the MCC19 (GALBIERZ, Andrew).
                MOORE, Ryan rush for 11 yards to the MCC30, 1ST DOWN MCC
     M 2-11 M19
                 (WILLIS, Kyle).
     M 1-10 M30 FULLAMM, Wayne rush for 1 yard to the MCC31
                (WILLIS, Kyle; SECKMAN, Preston).
     M 2-9 M31 FULLAMM, Wayne rush for 20 yards to the BA49, 1ST DOWN MCC
                 (McCULLOUGH, Tyle).
     M 1-10 B49 MOORE, Ryan rush for 7 yards to the BA42 (MARTIN, Adam).
     M 2-3 B42 MOORE, Ryan pass incomplete to CLARK, Trey.
     M 3-3 B42 FULLAMM, Wayne rush for loss of 1 yard to the BA43 (SMITH, Tyler).
     M 4-4 B43
                MOORE, Ryan punt 33 yards to the BA10, fair catch by ADCOCK, Jefferso.
----- 7 plays, 37 yards, TOP 03:10 -------
 B 1-10 B10
             BRENTWOOD ACADEMY drive start at 06:05 (4th).
 B 1-10 B10
             TOWNSEND, Theo rush for 7 yards to the BA17, out-of-bounds.
 B 2-3 B17
             ADCOCK, Jefferso pass complete to FUSON, Chad for 50 yards to the MCC33,
             1ST DOWN BA (CLARK, Trey).
 B 1-10 M33
             TOWNSEND, Theo rush for 3 yards to the MCC30 (BROCK, Ramsey; PENNINGTON, Davi).
 B 2-7 M30
             TOWNSEND, Theo rush for loss of 1 yard to the MCC31 (ROEBUCK, Jed).
 B 3-8 M31
             TOWNSEND, Theo rush for 6 yards to the MCC25 (ROEBUCK, Jed).
 B 4-2 M25
             VAUGHN, John field goal attempt from 35 GOOD, clock 03:38.
                            BRENTWOOD ACADEMY 16, MCCALLIE 14
```

----- 6 plays, 65 yards, TOP 02:27 -----

```
BLISS, Kody kickoff 60 yards to the MCCO, touchback.
                  MCCALLIE drive start at 03:38 (4th).
     M 1-10 M20
                  MOORE, Ryan pass incomplete to BECHTOL, Claten.
     M 1-10 M20
     M 2-10 M20 MOORE, Ryan rush for 7 yards to the MCC27 (LAWSON, Josh).
     M 3-3 M27 MOORE,Ryan rush for 5 yards to the MCC32, 1ST DOWN MCC
                  (LAWSON, Josh; WILLIS, Kyle).
     M 1-10 M32
                  MOORE, Ryan pass complete to HALL, Jason for 13 yards to the MCC45
                  (WILLIS, Kyle), PENALTY MCC holding 16 yards to the MCC29.
     M 1-13 M29
                  1st and 13.
     M 1-13 M29
                  PENALTY BA pass interference 16 yards to the MCC45, 1ST DOWN
                  MCC.
     M 1-10 M45
                 MOORE, Ryan pass incomplete to CLARK, Trey (WILLIS, Kyle).
     M 2-10 M45
                 MOORE, Ryan pass incomplete to BECHTOL, Claten (WILLIS, Kyle).
     M 3-10 M45
                  MOORE, Ryan pass complete to CLARK, Trey for 11 yards to the BA44, 1ST
                  DOWN MCC (McCULLOUGH, Tyle).
     M 1-10 B44
                  THOMAS, Campbell rush for 12 yards to the BA32, 1ST DOWN MCC
                  (McCULLOUGH, Tyle).
     M 1-10 B32
                 MOORE, Ryan rush for no gain to the BA32 (GALBIERZ, Andrew).
     M 2-10 B32 Timeout McCallie, clock 01:36.
     M 2-10 B32 PENALTY MCC holding 10 yards to the BA42.
     M 2-20 B42 MOORE, Ryan pass incomplete to KIRK, Haddon (MUSTIN, Darren).
     M 3-20 B42 MOORE, Ryan pass complete to HALL, Jason for 4 yards to the BA38
                  (LAWSON, Josh; McTORRY, Chase).
     M 4-16 B38
                  Timeout McCallie, clock 01:11.
     M 4-16 B38
                  MOORE, Ryan pass complete to KIRK, Haddon for 21 yards to the BA17, 1ST
                  DOWN MCC (McTORRY, Chase; HESSON, R.L.).
     M 1-10 B17
                  MOORE, Ryan rush for 8 yards to the BA9 (WILLIS, Kyle).
                  Timeout Brentwood Academy, clock 00:31.
     M 2-2 B09
     M 2-2 B09
                  FULLAMM, Wayne rush for 2 yards to the BA7, 1ST DOWN MCC
                  (SMITH, Tyler).
     M 1-G B07
                  THOMAS, Campbell rush for 3 yards to the BA4 (SMITH, Tyler).
     M 2-G B04
                 Timeout McCallie, clock 00:14.
     M 2-G B04 MEYER, Trey field goal attempt from 22 GOOD, clock 00:11.
                             _____
                             BRENTWOOD ACADEMY 16, MCCALLIE 17
                             ----- 16 plays, 76 yards, TOP 03:27 ------
                  KIRK, Haddon kickoff 50 yards to the BA10, TOWNSEND, Theo return 15 yards
                  to the BA25, out-of-bounds, PENALTY MCC personal foul 14 yards to the
                  BA39, 1st and 10, BA ball on BA39.
              BRENTWOOD ACADEMY drive start at 00:07 (4th).
 B 1-10 B39
 B 1-10 B39 ADCOCK, Jefferso pass incomplete to FUSON, Chad.
 B 2-10 B39 ADCOCK, Jefferso pass incomplete.
 B 3-10 B39 End of 2nd half, clock 00:00.
----- 2 plays, 0 yards, TOP 00:07 ------
```

BRENTWOOD ACADEMY 16, MCCALLIE 17

Play Breakdown Summary (1st Quarter)

Play Breakdown Summary (Final)
Brentwood Academy vs McCallie (Nov 17, 2001 at Nashville, TN)

Brentwood Academy				McCallie			
Down	RIIN	PASS	Total	Down	RIIN	PASS	Total
OVERALL	40	19	59	OVERALL	39	20	59
1ST DOWN	17	7	24	1ST DOWN	18	7	25
2ND DOWN-SHORT	0	1	1	2ND DOWN-SHORT	3	1	4
2ND DOWN-MIDDLE	3	1	4	2ND DOWN-MIDDLE	4	0	4
2ND DOWN-LONG	9	6	15	2ND DOWN-LONG	7	6	13
3RD DOWN-SHORT	2	0	2	3RD DOWN-SHORT	4	0	4
3RD DOWN-MIDDLE	1	0	1	3RD DOWN-MIDDLE	2	0	2
3RD DOWN-LONG	7	4	11	3RD DOWN-LONG	1	5	6
4TH DOWN	1	0	1	4TH DOWN	0	1	1
Brentwood Academy				McCallie			
Formation R	UN PA	ASS I	otal	Formation F	RUN PA	ASS 7	「otal
	40	19	59		39	20	59

Play Breakdown

Play Breakdown (Final)
Brentwood Academy vs McCallie (Nov 17, 2001 at Nashville,TN)

Brentwood Academy (Sorted by Play type)

1ST DOWN RUN (17 RUN, 7 PASS) 1-10 B20 #1 2 [] 1-10 B32 #1 12 [] 1-10 B06 #1 6 [] 1-10 M42 #1 3 [] 1-10 B10 #1 7 [] 1-10 B20 #1 2 [] 1-10 B20 #1 3 [] 1-10 B33 #1 3 [] 1-10 B45 #11 0 [] 1-10 B45 #11 0 [] 1-10 B47 #11 2 [] 1-10 B47 #11 2 [] 1-10 B48 #23 1 [] 1-10 B20 #23 6 [] 1-10 B20 #23 3 [] 1-10 B21 #23 3 [] 1-10 B36 #3 11 [] 1-10 M16 #3 4 [] 1-10 M44 #3 13 []	1ST DOWN PASS 1-10 B39 #12 - [] 1-10 B42 #12 - [] 1-10 M37 #12 - [] 1-10 M22 # INT [] 1-10 B35 #2 1 [] 1-10 B45 #45 - [] 1-10 B44 # SACK []
2ND-SHORT RUN (0 RUN, 1 PASS)	2ND-SHORT PASS 2-3 B17 #12 50 []
2ND-MIDDLE RUN (3 RUN, 1 PASS) 2-4 B12 #1 3 [] 2-6 M12 #23 1 [] 2-4 M04 #23 2 []	2ND-MIDDLE PASS 2-4 B26 #12 - []
2ND-LONG RUN (9 RUN, 6 PASS) 2-10 M37 #1 15 [] 2-9 B36 #1 0 [] 2-7 M30 #1 -1 [] 2-10 B42 #1 0 [] 2-18 M28 #1 0 [] 2-7 M39 #11 2 []	2ND-LONG PASS 2-8 B22 #12 1 [] 2-14 B40 #2 - [] 2-8 B49 #2 9 [] 2-10 B45 #2 18 [] 2-7 B24 #2 8 [] 2-10 B39 # - []

```
2-8 B22 #23 1 [
2-9 M17 #3 4 [
2-10 B45 #3 1 [
3RD-SHORT RUN (2 RUN, 0 PASS)
                                                              3RD-SHORT PASS
3-2 M02 #1 2 [ ]
3-1 B15 #11 6 [
3RD-MIDDLE RUN (1 RUN, 0 PASS)
                                                             3RD-MIDDLE PASS
3-4 B26 #11 3 [ ]
3RD-LONG RUN (7 RUN, 4 PASS)
                                                             3RD-LONG PASS
                                                             3-18 M28 #12 - [
3-10 B42 #2 - [
3-8 M31 #1 6 [ ]
                   ]
3-5 M13 #1 -6 [
                                                             3-9 B46 # INT [
3-7 B23 # - [
3-5 M11 #1 5 [
            8 [
3-14 B40 #1
                   ]
           10 [
3-12 B18 #1
3-5 M37 #3
           4 [
3-9 B36 #3
           -2 [
                    ]
4TH DOWN RUN (1 RUN, 0 PASS)
                                                             4TH DOWN PASS
4-11 B34 #TM -12 [
```

Play Breakdown

Play Breakdown (Final)
Brentwood Academy vs McCallie (Nov 17, 2001 at Nashville,TN)

McCallie (Sorted by Play type)

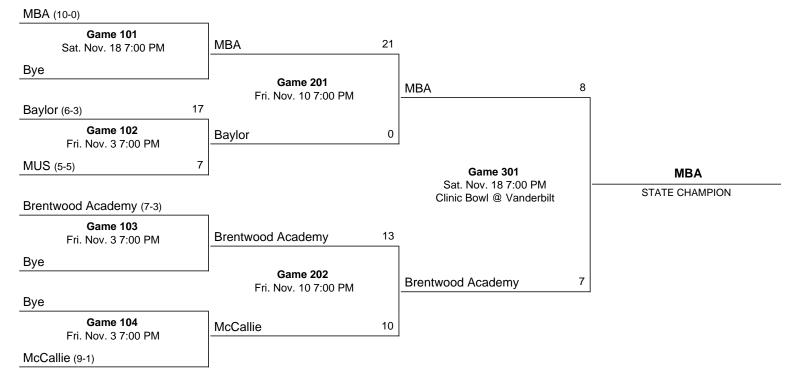
```
1ST DOWN RUN (18 RUN, 7 PASS)
                                                           1ST DOWN PASS
                                                           1-10 M20 #11 - [ ]
1-10 M20 #11 17 [ ]
            3 [ ]
1-10 B33 #12
                  ]
1-10 B32 #12 0 [
1-10 B49 #12 7 [
                                                           1-10 M45 #4
                                                                         - [
1-10 B17 #12 8 [
                                                                          - [
                                                           1-10 B43 #4
                                                           1-10 M38 #6
                                                                         - [
1-10 M20 #12
           9 [
                                                           1-10 M20 #12 -1 [
                                                           1-10 M50 # SACK [
            2 [
1-10 M37 #12
1-10 M30 #33
             1 [
1-10 M39 #33 3 [
1-10 M14 #33 6 [
1-10 M20 #33 4 [
1-10 M20 #34 6 [
1-10 B44 #47 12 [
1-7 B07 #47
            3 [
                  ]
1-10 M18 #47
            7 [
                  ]
1-10 M33 #47
           2 [
1-10 M01 #47
           1 [
1-10 B46 #47
           6 [
2ND-SHORT RUN (3 RUN, 1 PASS)
                                                            2ND-SHORT PASS
2-3 M25 #12 1 [ ]
                                                            2-3 B42 #4 - [
2-1 M29 #12 10 [
2-2 B09 #33
            2 [
                  1
2ND-MIDDLE RUN (4 RUN, 0 PASS)
                                                            2ND-MIDDLE PASS
2-4 B40 #12
            7 [ ]
2-6 M24 #12
           -4 [
                   ]
2-4 M26 #33 12 [
2-4 M20 #34 -1 [
2ND-LONG RUN (7 RUN, 6 PASS)
                                                           2ND-LONG PASS
                                                           2-10 M45 #11 - [
2-10 B43 #33 - [
2-10 M20 #12
            7 [
2-11 M19 #12 11 [
```

2-9 M31 #33 20 [] 2-8 M35 #33 6 [] 2-7 M42 #33 12 [] 2-7 B30 #34 5 [] 2-8 M39 #47 6 []	2-18 M42 #33 5 [] 2-9 M02 #4 - [] 2-20 B42 #6 - [] 2-25 M23 #80 - []
3RD-SHORT RUN (4 RUN, 0 PASS) 3-2 B25 #33 25 [] 3-2 M41 #34 1 [] 3-2 M45 #47 0 [] 3-2 M26 #47 0 []	3RD-SHORT PASS
3RD-MIDDLE RUN (2 RUN, 0 PASS) 3-3 M27 #12 5 [] 3-3 B42 #33 -1 []	3RD-MIDDLE PASS
3RD-LONG RUN (1 RUN, 5 PASS) 3-9 M02 #12 5 []	3RD-LONG PASS 3-10 M45 #4 11 [] 3-25 M23 #6 - [] 3-10 B43 #80 - [] 3-20 B42 #80 4 [] 3-5 M19 # SACK []
4TH DOWN RUN (0 RUN, 1 PASS)	4TH DOWN PASS 4-16 B38 #6 21 []

2000 Division II Class AA Football Playoffs

November 3 - November 18, 2000 -

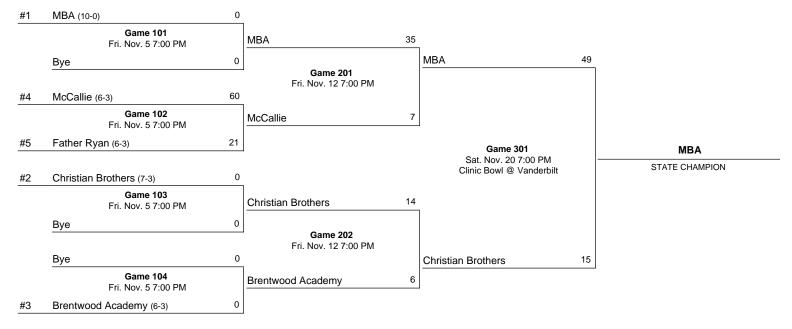




1999 Division II Class AA Football Playoffs

November 5 - November 20, 1999 -





Notes:

1998 Division II Class AA Football Playoffs

November 6 - November 22, 1998 -

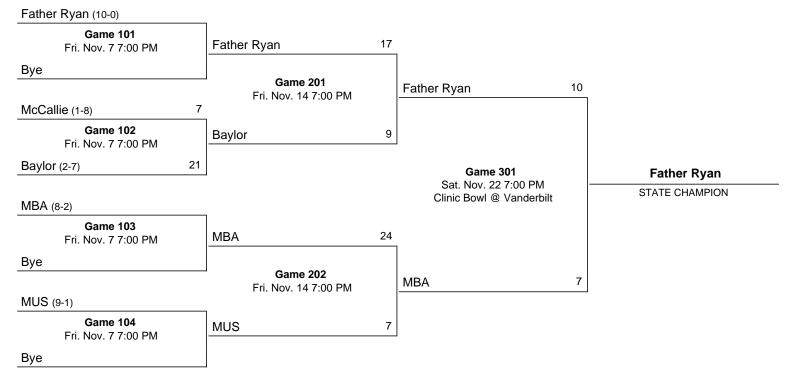


Brentwood Academy (10-0)	27	_		
Game 201 Fri. Nov. 13 7:00 PM		Brentwood Academy	19	
McCallie (6-3)	18	Game 301		MBA
MBA (8-2)	19	Sun. Nov. 22 7:00 PM Clinic Bowl @ Vanderbilt	-	STATE CHAMPION
Game 202 Fri. Nov. 13 7:00 PM		МВА	21	
Father Ryan (8-2)	3			

1997 Division II Large Class Football Playoffs

November 7 - November 22, 1997 -





November 8 - December 7, 1996





November 12 - December 11, 1993





November 10 - December 9, 1989





November 4 - December 3, 1988





November 6 - December 5, 1987





November 7 - December 6, 1986





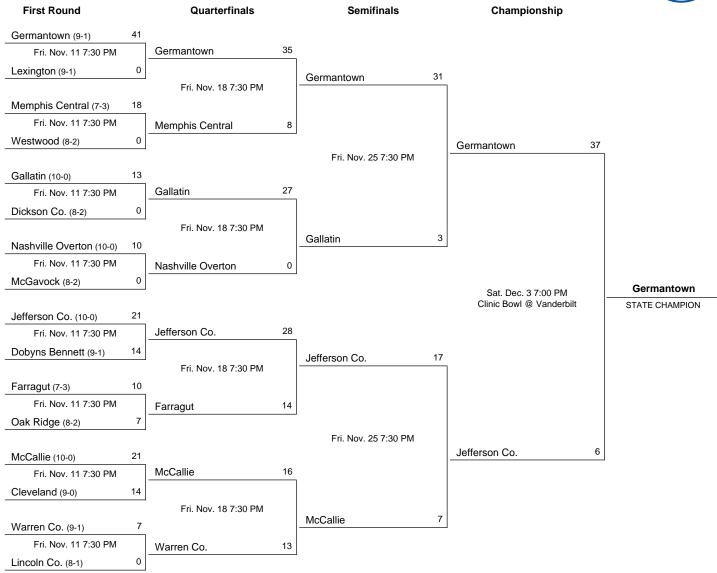
November 8 - December 7, 1985





November 11 - December 3, 1983

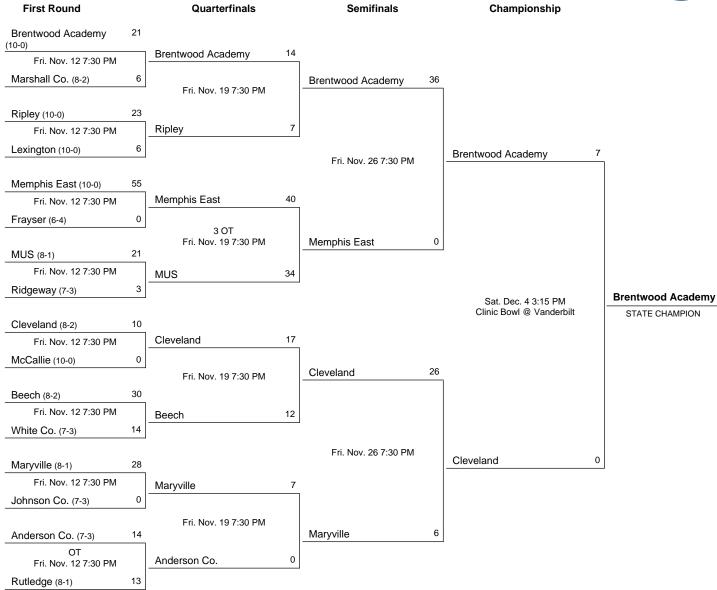




Notes:

November 12 - December 4, 1982





Notes:

November 22 - December 6, 1974 -



