

Alcoa High School Football Alcoa, TN



POSTSEASON HISTORY REPORT GENERATED APRIL 26, 2025

Summary

Championship Record: 140-15

Appearances (38): 2024, 2023, 2022, 2021, 2020, 2019, 2018, 2017, 2016, 2015, 2014, 2013, 2012, 2011, 2010, 2009, 2008, 2007, 2006, 2005, 2004, 2003, 2001, 2000, 1999, 1998, 1997, 1996, 1995, 1993, 1992, 1991, 1990, 1989, 1988, 1979, 1978, 1977

Finals Appearances/Runners-up (25): 1977, 1978, 1979, 1988, 1989, 2000, 2004, 2005, 2006, 2007, 2008, 2009, 2010, 2013, 2014, 2015, 2016, 2017, 2018, 2019, 2020, 2021, 2022, 2023, 2024

Championships (23): 2024, 2023, 2022, 2021, 2020, 2019, 2018, 2017, 2016, 2015, 2013, 2010, 2009, 2008, 2007, 2006, 2005, 2004, 2000, 1989, 1979, 1978, 1977

Finals Appearances

Year	Class	Award	Detail
1977	Class A	Team Champions	
1978	Class A	Team Champions	
1979	Class A	Team Champions	
1988	Class AA	Team Runner-Up	
1989	Class AA	Team Champions	
2000	Class 2A	Team Champions	(15-0)
2004	Class 2A	Team Champions	(14-1)
2005	Class 2A	Team Champions	(14-1)
2006	Class 2A	Team Champions	(13-2)
2007	Class 2A	Team Champions	(14-1)
2008	Class 2A	Team Champions	(14-1)
2009	Class 3A	Team Champions	(15-0)
2010	Class 3A	Team Champions	(15-0)
2013	Class 3A	Team Champions	(14-1)
2014	Class 3A	Team Runner-Up	(13-2)
2015	Class 3A	Team Champions	(14-1)
2016	Class 3A	Team Champions	(14-1)
2017	Class 3A	Team Champions	(13-2)
2018	Class 3A	Team Champions	(15-0)
2019	Class 3A	Team Champions	(14-1)
2020	Class 3A	Team Champions	(14-1)
2021	Class 3A	Team Champions	(13-1)
2022	Class 3A	Team Champions	(14-1)
2023	Class 3A	Team Champions	(13-1)
2024	Class 3A	Team Champions	(13-1)

Awards

Year	Award	Name	Class
1985 American General M	r. Football	Willie Lundy	Class 2A
2001 American General M	r. Football Back of the Year	Michael George	Class 2A
2005 American General M Year	r. Football Lineman of the	Brandon Warren	Class 2A
2006 American General M	r. Football Back of the Year	Chris Shiverdecker	Class 2A
2007 Tennessee Titans M	r. Football Back of the Year	Randall Cobb	Class 2A
2008 Tennessee Titans M Year	r. Football Lineman of the	Tyler Robinson	Class 2A
2010 Tennessee Titans M Year	r. Football Lineman of the	Darrell Warren	Class AA
2015 Tennessee Titans M Year	r. Football Lineman of the	Jonathan Decker	Class 3A
2016 Tennessee Titans M	r. Football Back of the Year	Tykee Kellogg	Class 3A
2018 Tennessee Titans M	r. Football	Walker Russell	Class 3A
2019 Tennessee Titans M	r. Football Kicker of the Year	Zeke Rankin	
2020 Tennessee Titans M	r. Football	Grey Carroll	Class 3A
2021 Tennessee Titans M	r. Football	Caden Buckles	Class 3A
2022 Tennessee Titans M	r. Football	Lance Williams	Class 3A

2024 Class 3A State Football Playoffs

December 6 - December 6, 2024





Notes:

All times are local time. In the first and second rounds the higher seeded team hosts. In the third round and semifinals in even-numbered years the bottom team hosts. If two teams from the same region meet in the third round, the team seeded higher in the region standings shall host.



Scoring Summary (Final) The Automated ScoreBook Alcoa vs Westview (Dec 6, 2024 at Chattanooga, TN)



Alcoa (13-1) vs. Westview (14-1) Date: Dec 6, 2024 • Site: Chattanooga, TN • Stadium: Finley Stadium Attendance:

Score by Quarters	1	2	3	4	Total
Alcoa	13	14	0	13	40
Westview	0	7	7	7	21

Qtr T	ime	Scoring Play	V-H
1st 0)5:59	ALCOA - Jones, Micah 7 yd run (Tyson, Kyrin kick), 8-68 3:39	7 - 0
0)2:19	ALCOA - Jones, Micah 5 yd run (TEAM kick failed), 5-44 2:33	13 - 0
2nd 0)6:19	ALCOA - Graf, Eli 2 yd run (Tyson, Kyrin kick), 11-40 6:08	20 - 0
0	03:02	WESTVIEW - Barnes, Asa 4 yd run (Cook, Jayce kick), 9-71 3:07	20 - 7
0	0:20	ALCOA - Jones, Micah 4 yd run (Tyson, Kyrin kick), 7-57 2:35	27 - 7
3rd O)5:01	WESTVIEW - Barnes, Asa 1 yd run (Cook, Jayce kick), 12-77 3:39	27 - 14
4th O)2:07	ALCOA - Owens, Eli 6 yd pass from Graf, Eli (Tyson, Kyrin kick), 7-24 3:31	34 - 14
0)1:28	WESTVIEW - Brown, Miles 64 yd pass from Simpson, Graham (Cook, Jayce kick), 2-81 0:28	34 - 21
0)1:17	ALCOA - Graf, Eli 49 yd run (Graf, Eli rush failed), 1-49 0:11	40 - 21

Kickoff time: 11:07am • End of Game: 1:38pm • Total elapsed time: 2:31 Officials: Referee: Todd Dunaway; Umpire: Michael Hughes; Linesman: Zach Shearin; Line judge: John Williams; Back judge: Duane Carter; Field judge: Rick Logan; Side judge: David Wootton; Temperature: 32 • Wind: NNE7 • Weather: Sunny

Most Outstanding Player: Eli Graf (Alcoa)



Team Statistics (Final) The Automated ScoreBook Alcoa vs Westview (Dec 6, 2024 at Chattanooga, TN)



	ALCOA	WESTVIE
FIRST DOWNS	23	13
Rushing	19	3
Passing	0	10
Penalty	4	0
NET YARDS RUSHING	345	51
Rushing Attempts	51	25
Average Per Rush	6.8	2.0
Rushing Touchdowns	5	2
Yards Gained Rushing	350	85
Yards Lost Rushing	5	34
NET YARDS PASSING	39	265
Completions-Attempts-Int	6-10-0	18-24-0
Average Per Attempt	3.9	11.0
Average Per Completion	6.5	14.7
Passing Touchdowns	1	1
TOTAL OFFENSE YARDS	384	316
Total offense plays	61	49
Average Gain Per Play	6.3	6.4
Fumbles: Number-Lost	2-0	2-1
Penalties: Number-Yards	4-20	10-66
PUNTS-YARDS	0-0	2-38
Average Yards Per Punt	0.0	19.0
Net Yards Per Punt	0.0	19.0
Inside 20	0	0
50+ Yards	0	0
Touchbacks	0	0
Fair catch	0	0
KICKOFFS-YARDS	7-372	3-130
Average Yards Per Kickoff	53.1	43.3
Net Yards Per Kickoff	39.3	23.0
Touchbacks	1	0
Fair Catch Yards	0	0
Punt returns: Number-Yards-TD	0-0-0	0-0-0
Average Per Return	0.0	0.0
Kickoff returns: Number-Yds-TD	3-61-0	5-77-0
Average Per Return	20.3	15.4
Interceptions: Number-Yds-TD	0-0-0	0-0-0
Fumble Returns: Number-Yds-TD	0-0-0	0-0-0
Miscellaneous Yards	0	0
Possession Time	30:00	18:00
1st Quarter	6:39	5:21
2nd Quarter	8:23	3:37
3rd Quarter	8:21	3:39
4th Quarter	6:37	5:23
Third-Down Conversions	5 of 9	3 of 10
Fourth-Down Conversions	1 of 3	3 of 4
Red-Zone Scores-Chances	5-7	2-2
Touchdowns	5-7	2-2
Field goals	0-7	0-2
Sacks By: Number-Yards	6-34	0-0
PAT Kicks	4-5	3-3
Field Goals	0-0	0-0
Points off turnovers	7	0



Individual Statistics (Final) The Automated ScoreBook Alcoa vs Westview (Dec 6, 2024 at Chattanooga, TN)



Alcoa

Westview

RushingNo. Gain LossNetTDLgAvgGraf, Eli21226122524910.7Jones, Micah21804763123.6Bishop, Jermon632032095.3Lindsey, Justin312012074.0Totals5135053455496.8	RushingNo. Gain LossNetTDLgAvgBarnes, Asa12571562114.7Meeks, Cody513013082.6Simpson, Graham81533-1808-2.2Totals258534512112.0
PassingC-A-IYdsTDLongSackGraf, Eli6-10-0391180Totals6-10-0391180	PassingC-A-IYdsTDLongSackSimpson, Graham18-24-02651646Totals18-24-02651646
ReceivingNo.YardsTDLongDean, Jamir31306Owens, Eli224118Dubose, Demauri1202Totals639118	ReceivingNo.YardsTDLongBrown, Miles7153164Joy, Donteze570028Spaulding, Co.226016Barnes, Asa2-600Belew, Tyler115015Smith, Malik1707Totals18265164
PuntingNo.YdsAvgLongIn20TBTotals000.0000	PuntingNo.YdsAvgLongIn20TBAllen, J.23819.03000Totals23819.03000
Punt Kickoff Intercept Returns No Yds Lg No Yds Lg No Yds Lg Cherry, Condis 0 0 2 39 24 0 0 0 Graf, Eli 0 0 0 3 61 24 0 0 0	PuntKickoffInterceptReturnsNo YdsLgNo YdsLgJoy, Donteze005772300Totals0005772300
Field goals Qtr Time Dist Result	Field goals Qtr Time Dist Result
<u>Kickoffs No. Yards Avg TB OB</u> Tyson, Kyrin 7 372 53.1 1 1	KickoffsNo. YardsAvgTBOBEvans, Alex313043.300
All-purposeRunRcvKRPRIRTotalGraf, Eli22502200247Jones, Micah7600076Cherry, Condis00390039Bishop, Jermon3200032	All-purposeRunRcvKRPRIRTotalBrown, Miles0153000153Joy, Donteze0707700147Barnes, Asa56-600050Spaulding, Co.02600026

FUMBLES: Alcoa-Jones, Micah 1-0; Graf, Eli 1-0. Westview-Joy, Donteze 1-0; Simpson, Graham 1-1.



Defensive Statistics (Final) The Automated ScoreBook Alcoa vs Westview (Dec 6, 2024 at Chattanooga, TN)



# Alcoa	Solo	Ast	Total	Sacks-Yds	TFL-Yds	FF	FR-Yds	Int-Yds	BrUp	Blks	QBH
34 Henry, J.	5	3	6.5	-	1.0-3	1	-	-	-	-	-
44 Owens, Eli	4	4	6.0	0.5-2	2.5-6	-	-	-	1	-	1
42 Sudderth, D.	4	4	6.0	1.0-5	1.0-5	1	-	-	-	-	-
9 Jones, Micah	2	4	4.0	-	-	-	-	-	1	-	-
24 Stinnett, Cade	3	1	3.5	1.0-4	1.0-4	-	-	-	-	-	2
18 Manu, Thomas	2	3	3.5	-	-	-	-	-	-	-	-
52 Turner, Jamir	1	3	2.5	2.0-13	2.0-13	-	-	-	-	-	1
0 Dean, Jamir	2	0	2.0	-	-	-	-	-	-	-	-
30 Cowart, Carter	2	0	2.0	1.0-8	1.0-8	-	1-0	-	-	-	1
25 Goodsen, Blair	1	1	1.5	-	-	-	-	-	-	-	-
3 Dubose, Demauri	1	1	1.5	-	-	-	-	-	-	-	-
8 Cooper, JaColby	1	0	1.0	-	-	-	-	-	-	-	-
12 Graf, Eli	1	0	1.0	-	1.0-3	-	-	-	-	-	-
6 Cherry, Condis	0	1	0.5	-	-	-	-	-	-	-	-
<u>48 Harris, Kenny</u>	0	1	0.5	0.5-2	0.5-2	-	-	-	-	-	_
Tatala	29	26	42.0	6.0-34	10.0-44	2	1-0	0-0	2	0	5
Totals	29	20	42.0	0.0-34	10.0-44	2	1-0	0-0	2	0	5
										Ū	-
# Westview	Solo	Ast	Total	Sacks-Yds	TFL-Yds	FF		Int-Yds		Ū	-
# Westview2 Meeks, Cody	Solo 6	Ast 4	<u>Total</u> 8.0							Ū	-
# Westview2 Meeks, Cody7 Damron, C.	Solo 6 5	<u>Ast</u> 4 5	<u>Total</u> 8.0 7.5		TFL-Yds 1.0-1 -	FF				Ū	-
 # Westview 2 Meeks, Cody 7 Damron, C. 32 Pritchett, N. 	<u>Solo</u> 6 5 4	Ast 4 5 6	<u>Total</u> 8.0 7.5 7.0		TFL-Yds 1.0-1 - 0.5-1	FF 1 -				Ū	-
 # Westview 2 Meeks, Cody 7 Damron, C. 32 Pritchett, N. 20 Spaulding, Co. 	Solo 6 5 4 5	Ast 4 5 6 1	Total 8.0 7.5 7.0 5.5		TFL-Yds 1.0-1 - 0.5-1 1.0-1	FF				Ū	-
 # Westview 2 Meeks, Cody 7 Damron, C. 32 Pritchett, N. 20 Spaulding, Co. 5 Barnes, Asa 	Solo 6 5 4 5 4	Ast 4 5 6 1 3	Total 8.0 7.5 7.0 5.5 5.5		TFL-Yds 1.0-1 - 0.5-1	FF 1 -				Ū	-
 # Westview 2 Meeks, Cody 7 Damron, C. 32 Pritchett, N. 20 Spaulding, Co. 5 Barnes, Asa 35 Snider, Finn 	Solo 6 5 4 5 4 5 4 3	Ast 4 5 6 1 3 2	Total 8.0 7.5 7.0 5.5 5.5 4.0		TFL-Yds 1.0-1 - 0.5-1 1.0-1	FF 1 -			BrUp - - - - - - -	Ū	-
 # Westview 2 Meeks, Cody 7 Damron, C. 32 Pritchett, N. 20 Spaulding, Co. 5 Barnes, Asa 35 Snider, Finn 3 Brown, Miles 	Solo 6 5 4 5 4 3 3 3	Ast 4 5 6 1 3 2 1	Total 8.0 7.5 7.0 5.5 5.5 4.0 3.5		TFL-Yds 1.0-1 - 0.5-1 1.0-1	FF 1 -				Ū	-
 # Westview 2 Meeks, Cody 7 Damron, C. 32 Pritchett, N. 20 Spaulding, Co. 5 Barnes, Asa 35 Snider, Finn 3 Brown, Miles 19 Cupples, Jaxon 	Solo 6 5 4 5 4 3 3 3 2	Ast 4 5 6 1 3 2 1 3	Total 8.0 7.5 7.0 5.5 5.5 4.0 3.5 3.5		TFL-Yds 1.0-1 - 0.5-1 1.0-1	FF 1 -			BrUp - - - - - - -	Ū	-
 # Westview 2 Meeks, Cody 7 Damron, C. 32 Pritchett, N. 20 Spaulding, Co. 5 Barnes, Asa 35 Snider, Finn 3 Brown, Miles 19 Cupples, Jaxon 8 Smith, Malik 	Solo 6 5 4 5 4 3 3 3 2 2 2	Ast 4 5 6 1 3 2 1 3 1 3	Total 8.0 7.5 7.0 5.5 5.5 4.0 3.5 3.5 2.5		TFL-Yds 1.0-1 - 0.5-1 1.0-1	FF 1 -			BrUp - - - - - - -	Ū	-
 # Westview 2 Meeks, Cody 7 Damron, C. 32 Pritchett, N. 20 Spaulding, Co. 5 Barnes, Asa 35 Snider, Finn 3 Brown, Miles 19 Cupples, Jaxon 8 Smith, Malik 55 Scott, Tylan 	Solo 6 5 4 3 3 3 2 2 2 1	Ast 4 5 6 1 3 2 1 3 1 3 1 2	Total 8.0 7.5 5.5 5.5 4.0 3.5 3.5 2.5 2.0		TFL-Yds 1.0-1 - 0.5-1 1.0-1	FF 1 -			BrUp - - - - - - -	Ū	-
 # Westview 2 Meeks, Cody 7 Damron, C. 32 Pritchett, N. 20 Spaulding, Co. 5 Barnes, Asa 35 Snider, Finn 3 Brown, Miles 19 Cupples, Jaxon 8 Smith, Malik 55 Scott, Tylan 58 Hickman, Drake 	Solo 6 5 4 3 3 3 2 2 2 1 1	Ast 4 5 6 1 3 2 1 3 1 2 1 2 1	Total 8.0 7.5 5.5 5.5 4.0 3.5 3.5 2.5 2.0 1.5		TFL-Yds 1.0-1 - 0.5-1 1.0-1	FF 1 -			BrUp - - - - - - - - - - - - - - - - - - -	Ū	-
 # Westview 2 Meeks, Cody 7 Damron, C. 32 Pritchett, N. 20 Spaulding, Co. 5 Barnes, Asa 35 Snider, Finn 3 Brown, Miles 19 Cupples, Jaxon 8 Smith, Malik 55 Scott, Tylan 58 Hickman, Drake 22 Ward, Messiah 	Solo 6 5 4 3 3 2 2 2 1 1 1 1	Ast 4 5 6 1 3 2 1 3 1 2 1 2 1 0	Total 8.0 7.5 5.5 5.5 4.0 3.5 3.5 2.5 2.0 1.5 1.0		TFL-Yds 1.0-1 - 0.5-1 1.0-1	FF 1 -			BrUp - - - - - - -	Ū	-
 # Westview 2 Meeks, Cody 7 Damron, C. 32 Pritchett, N. 20 Spaulding, Co. 5 Barnes, Asa 35 Snider, Finn 3 Brown, Miles 19 Cupples, Jaxon 8 Smith, Malik 55 Scott, Tylan 58 Hickman, Drake 	Solo 6 5 4 3 3 3 2 2 2 1 1	Ast 4 5 6 1 3 2 1 3 1 2 1 2 1	Total 8.0 7.5 5.5 5.5 4.0 3.5 3.5 2.5 2.0 1.5		TFL-Yds 1.0-1 - 0.5-1 1.0-1	FF 1 -			BrUp - - - - - - - - - - - - - - - - - - -	Ū	-



Drive Chart (By Team) (Final) The Automated ScoreBook Alcoa vs Westview (Dec 6, 2024 at Chattanooga, TN)



		Drive Started				Driv	Consumed		
Team	Qtr	Spot	Time	Obtained	Spot	Time	How lost	PI - Yds	TOP
ALCOA	1st	A32	09:38	Punt	W00	05:59	*TOUCHDOWN	8 - 68	3:39.
ALCOA		W44	04:52	Downs	W00	02:19	*TOUCHDOWN	5 - 44	2:33.
ALCOA		W40	00:27	Punt	W00	06:19	*TOUCHDOWN	11 - 40	6:08.
ALCOA	2nd	A43	02:55	Kickoff	W00	00:20	*TOUCHDOWN	7 - 57	2:35.
ALCOA	3rd	A39	11:51	Kickoff	W23	08:40	Downs	8 - 38	3:11.
ALCOA		A34	04:53	Kickoff	W01	09:05	Downs	14 - 65	7:48.
ALCOA	4th	W24	05:38	Fumble	W00	02:07	*TOUCHDOWN	7 - 24	3:31 .
ALCOA		W49	01:28	Kickoff	W00	01:17	*TOUCHDOWN	1 - 49	0:11

	1st	2nd	3rd	4th	1st	2nd	
Alcoa	Qtr	Qtr	Qtr	Qtr	Half	Half	Total
Time of possession	06:39	08:23	08:21	06:37	15:02	14:58	30:00
3rd down conversions	1-1	3-4	0-1	1-3	4-5	1-4	5-9
Average field position	A49	A43	A36	W37	A47	A50	A48
4th down conversions	0-0	1-1	0-1	0-1	1-1	0-2	1-3

	Drive Started					Driv	Consumed		
Team	Qtr	Spot	Time	Obtained	Spot	Time	How lost	PI - Yds	TOP
WESTVI	1st	W20	12:00	Kickoff	W38	09:38	Punt	5 - 18	2:22
WESTVI		W35	05:59	Kickoff	W44	04:52	Downs	4 - 9	1:07
WESTVI		W28	02:07	Kickoff	W32	00:27	Punt	4 - 4	1:40
WESTVI	2nd	W29	06:09	Kickoff	A00	03:02	*TOUCHDOWN	9 - 71	3:07.
WESTVI		W33	00:11	Kickoff	W40	00:00	End of half	1 - 7	0:11
WESTVI	3rd	W23	08:40	Downs	A00	05:01	*TOUCHDOWN	12 - 77	3:39.
WESTVI	4th	W01	09:05	Downs	W24	05:38	Fumble	9 - 23	3:27
WESTVI		W19	01:56	Kickoff	A00	01:28	*TOUCHDOWN	2 - 81	0:28
WESTVI		W20	01:10	Kickoff	W21	00:00	End of half	3 - 1	1:10

	1st	2nd	3rd	4th	1st	2nd	
Westview	Qtr	Qtr	Qtr	Qtr	Half	Half	Total
Time of possession	05:21	03:37	03:39	05:23	08:58	09:02	18:00
3rd down conversions	0-3	1-2	1-2	1-3	1-5	2-5	3-10
Average field position	W27	W31	W23	W13	W29	W15	W23
4th down conversions	0-1	1-1	1-1	1-1	1-2	2-2	3-4



Drive Chart (By Quarter) (Final) The Automated ScoreBook Alcoa vs Westview (Dec 6, 2024 at Chattanooga, TN)



			Drive St	tarted		Drive	Consum	ned	
Team	Qtr	Spot	Time	Obtained	Spot	Time	How lost	PI - Yds	TOP
WESTVI	1st	W20	12:00	Kickoff	W38	09:38	Punt	5 - 18	2:22
ALCOA		A32	09:38	Punt	W00	05:59	*TOUCHDOWN	8 - 68	3:39.
WESTVI		W35	05:59	Kickoff	W44	04:52	Downs	4 - 9	1:07
ALCOA		W44	04:52	Downs	W00	02:19	*TOUCHDOWN	5 - 44	2:33.
WESTVI		W28	02:07	Kickoff	W32	00:27	Punt	4 - 4	1:40
ALCOA		W40	00:27	Punt	W00	06:19	*TOUCHDOWN	11 - 40	6:08.
WESTVI	2nd	W29	06:09	Kickoff	A00	03:02	*TOUCHDOWN	9 - 71	3:07.
ALCOA		A43	02:55	Kickoff	W00	00:20	*TOUCHDOWN	7 - 57	2:35.
WESTVI		W33	00:11	Kickoff	W40	00:00	End of half	1 - 7	0:11
ALCOA	3rd	A39	11:51	Kickoff	W23	08:40	Downs	8 - 38	3:11.
WESTVI		W23	08:40	Downs	A00	05:01	*TOUCHDOWN	12 - 77	3:39.
ALCOA		A34	04:53	Kickoff	W01	09:05	Downs	14 - 65	7:48.
WESTVI	4th	W01	09:05	Downs	W24	05:38	Fumble	9 - 23	3:27
ALCOA		W24	05:38	Fumble	W00	02:07	*TOUCHDOWN	7 - 24	3:31.
WESTVI		W19	01:56	Kickoff	A00	01:28	*TOUCHDOWN	2 - 81	0:28
ALCOA		W49	01:28	Kickoff	W00	01:17	*TOUCHDOWN	1 - 49	0:11
WESTVI		W20	01:10	Kickoff	W21	00:00	End of half	3 - 1	1:10



Westview

0 05:09 1

1

0 2

0-3

0-1

6-15

4-7-0-16

Play-by-Play Summary (1st quarter) Alcoa vs Westview (Dec 6, 2024 at Chattanooga, TN)



1-10

	V
Mastrian wine toos and will presive. Along defende sect and some	
Westview wins toss and will receive; Alcoa defends east end zone Tyson, Kyrin kickoff 60 yards to the WESTVIEW0, touchback.	
1-10 Westview 20 Simpson, Graham pass incomplete to Joy, Donteze.	
2-10 Westview 20 Barnes, Asa rush for 11 yards to the WESTVIEW31, 1ST DOWN WESTVIEW (Jones, Micah; Good Blair).	sen, R1
1-10 Westview 31 Simpson, Graham pass complete to Barnes, Asa for loss of 3 yards to the WESTVIEW28	
(Owens, Eli). 2-13 Westview 28 Simpson, Graham pass complete to Joy, Donteze for 11 yards to the WESTVIEW39 (Cherry,	
Condis; Henry, J.). 3-2 Westview 39 Barnes, Asa rush for loss of 1 yard to the WESTVIEW38 (Owens, Eli).	
4-3 Westview 38 Allen, J. punt 30 yards to the ALCOA32, downed. 5 plays, 18 yards, 2:22	
ALCOA drive start at 09:38.	
1-10 Alcoa 32 Graf, Eli rush for 10 yards to the ALCOA42, 1ST DOWN ALCOA (Damron, C.).	R1
1-10 Alcoa 42 Jones, Micah rush for 7 yards to the ALCOA49 (Barnes, Asa; Damron, C.).	
2-3 Alcoa 49 Graf, Eli rush for 17 yards to the WESTVIEW34, 1ST DOWN ALCOA (Barnes, Asa).	R2
1-10 Westview 34 Jones, Micah rush for 12 yards to the WESTVIEW22, 1ST DOWN ALCOA, out-of-bounds	R3
(Pritchett, N.).	
1-10 Westview 22 Graf, Eli rush for 3 yards to the WESTVIEW19, out-of-bounds (Meeks, Cody).	
2-7 Westview 19 Jones, Micah rush for 4 yards to the WESTVIEW15 (Hickman, Drake).	
3-3 Westview 15 Graf, Eli rush for 8 yards to the WESTVIEW7, 1ST DOWN ALCOA (Damron, C.; Snider, Finn).	R4
1-G Westview 07 Jones, Micah rush for 7 yards to the WESTVIEW0, TOUCHDOWN, clock 05:59.	
1-G Westview 03 Tyson, Kyrin kick attempt good.	
Alcoa 7, Westview 0	
8 plays, 68 yards, 3:39	
Tyson, Kyrin kickoff 59 yards to the WESTVIEW1, out-of-bounds, WESTVIEW ball on	
WESTVIEW35.	
WESTVIEW drive start at 05:59.	
1-10 Westview 35 Simpson, Graham pass incomplete to Brown, Miles, QB hurry by Owens, Eli.	
2-10 Westview 35 Meeks, Cody rush for 8 yards to the WESTVIEW43 (Henry, J.).	
3-2 Westview 43 Meeks, Cody rush for 1 yard to the WESTVIEW44 (Sudderth, D.).	
4-1 Westview 44 Meeks, Cody rush for no gain to the WESTVIEW44 (Sudderth, D.; Henry, J.).	
<i>4 plays, 9 yards, 1:07</i>	
ALCOA drive start at 04:52.	
1-10 Westview 44 Bishop, Jermon rush for 7 yards to the WESTVIEW37 (Damron, C.).	R5
 2-3 Westview 37 Bishop, Jermon rush for 5 yards to the WESTVIEW32, 1ST DOWN ALCOA (Pritchett, N.). 1-10 Westview 32 Bishop, Jermon rush for 9 yards to the WESTVIEW23 (Meeks, Cody). 	RD
2-1 Westview 23 Graf, Eli pass incomplete to Owens, Eli, QB hurry by Meeks, Cody, PENALTY WESTVIEW	Х6
holding 10 yards to the WESTVIEW13, 1ST DOWN ALCOA, NO PLAY.	ΛŬ
1-10 Westview 13 Graf, Eli rush for 8 yards to the WESTVIEW 5, 131 DOWN ALCOA, NO PLAT.	
2-2 Westview 05 Jones, Micah rush for 5 yards to the WESTVIEWO, 1ST DOWN ALCOA, TOUCHDOWN, clock 02:19.	R7
1-G Westview 03 TEAM kick attempt failed.	K7
Alcoa 13, Westview 0	
5 plays, 44 yards, 2:45	
Tyson, Kyrin kickoff 52 yards to the WESTVIEW8, Joy, Donteze return 20 yards to the	
WESTVIEW28 (Stinnett, Cade).	
WESTVIEW drive start at 02:07.	
1-10 Westview 28 Simpson, Graham pass complete to Joy, Donteze for 7 yards to the WESTVIEW35, fumble	P2
forced by Henry, J., fumble by Joy, Donteze recovered by WESTVIEW Spaulding, Co. at	
WESTVIEW39, 1ST DOWN WESTVIEW.	
1-10 Westview 39 Simpson, Graham sacked for loss of 4 yards to the WESTVIEW35 (Owens, Eli; Turner, Jamir).	
2-14 Westview 35 Simpson, Graham pass complete to Barnes, Asa for loss of 3 yards to the WESTVIEW32	
(Henry, J.).	
3-17 Westview 32 Simpson, Graham pass incomplete to Damron, C	
4-17 Westview 32 Allen, J. punt 8 yards to the WESTVIEW40, out-of-bounds.	
4 plays, 4 yards, 1:40	
ALCOA drive start at 00:27.	
1-10 Westview 40 Graf, Eli pass complete to Dubose, Demauri for 2 yards to the WESTVIEW38 (Barnes, Asa).	
END OF 1st QUARTER: Alcoa 13, Westview 0	
Time 1st Downs Conversions	
Quarter Summary Score Poss R P X T 3rd 4th Rushing Passing Penalties	-
Alcoa 13 06:51 6 0 1 7 1-1 0-0 13-102 1-1-0-2 0-0	
Westview 0.05.09 1 1 0 2 0-3 0-1 6-15 $4-7-0-16$ 1-10	



Quickie Statistics (1st quarter) Alcoa vs Westview (Dec 6, 2024 at Chattanooga, TN)



		ALCOA W	'ESTVI EW
	Score	13	0
	FIRST DOWNS	7	2
	RUSHES-YARDS (NET)	13-102	6-15
	PASSING YDS (NET)	2	16
	Passes Att-Comp-Int	1-1-0	7-4-0
	TOTAL OFFENSE PLAYS-YAR		13-31
	Fumble Returns-Yards	0-0	0-0
	Punt Returns-Yards	0-0	0-0
	Kickoff Returns-Yards	0-0	1-20
	Interception Returns-Yards	0-0	0-0
	Punts (Number-Avg)	0-0.0	2-19.0
	Fumbles-Lost	0-0	1-0
	Penalties-Yards	0-0	1-10
	Possession Time	06:51	05:09
	Third-Down Conversions	1 of 1	0 of 3
	Fourth-Down Conversions	0 of 0	0 of 1
Alcoa		Westview	
Rushing	No. Gain Loss Net TD Lg Avg	Rushing	No. Gain Loss Net TD Lg Avg
Graf, Eli	5 46 0 46 0 17 9.2	Barnes, Asa	2 11 1 10 0 11 5.0
Jones, Micah	5 35 0 35 2 12 7.0	Meeks, Cody	3 9 0 9 0 8 3.0
Bishop, Jermon	3 21 0 21 0 9 7.0	Simpson, Graham	1 0 4 -4 0 0 -4.0
Passing	C-A-I Yds TD Long Sack	Passing	C-A-I Yds TD Long Sack
Graf, Eli	1-1-0 2 0 2 0	Simpson, Graham	4-7-0 16 0 11 1
Receiving	No. Yards TD Long	Receiving	No. Yards TD Long
Dubose, Demauri	No. Yards TD Long	Joy, Donteze	$\begin{array}{c ccccccccccccccccccccccccccccccccccc$
Dubuse, Demaun		Barnes, Asa	2 -6 0 0
Duratia			
Punting	No. Yds Avg Long In20 TB	<u>Punting</u> Allen, J.	No. Yds Avg Long In20 TB 2 38 19.0 30 0 0
		Allen, J.	2 38 19:0 30 0 0
Punt Returns	No. Yards TD Long	Punt Returns	No. Yards TD Long
Kick Returns	No. Yards TD Long	Kick Returns	No. Yards TD Long
	<u> </u>	Joy, Donteze	1 20 0 20
Tackles	UA-A Total Sacks TFL	Tackles	UA-A Total Sacks TFL
Henry, J. Owens, Eli	3-24.00.01.02-12.50.52.5	Damron, C. Barnes, Asa	2-2 3.0 0.0 0.0 2-1 2.5 0.0 0.0
Sudderth, D.	1-1 1.5 0.0 0.0	Pritchett, N.	2-1 2.5 0.0 0.0 2-0 2.0 0.0 0.0
Stinnett, Cade	1-0 1.0 0.0 0.0	Meeks, Cody	2-0 2.0 0.0 0.0
	10 1.0 0.0 0.0	MCCKS, COUY	2 0 2.0 0.0 0.0
Qtr Time	Scoring Play		V-H
1st 05:59	ALCOA - Jones, Micah 7 yd run (Tyson,		
02:19	ALCOA - Jones, Micah 5 yd run (TEAM k	ICK Tailed), 5-44 2:45	5 13 - 0



Play-by-Play Summary (2nd quarter) Alcoa vs Westview (Dec 6, 2024 at Chattanooga, TN)



	11 11 11
2-8 Westview 38 Start of 2nd quarter, clock 12:00.	
2-8 Westview 38 Jones, Micah rush for 3 yards to the WESTVIEW35 (Damron, C.).	DO
3-5 Westview 35 Graf, Eli rush for 5 yards to the WESTVIEW30, 1ST DOWN ALCOA (Spaulding, Co.).	R8
 1-10 Westview 30 Jones, Micah rush for 1 yard to the WESTVIEW29 (Pritchett, N.; Cupples, Jaxon). 2-9 Westview 29 Graf, Eli rush for 10 yards to the WESTVIEW19, 1ST DOWN ALCOA (Damron, C.; Pritchett, N.). 	R9
1-10 Westview 19 Jones, Micah rush for 1 yard to the WESTVIEW19, 131 Down Alcoar (Damion, C., Hitchett, N.).	17.7
2-9 Westview 18 Graf, Eli pass incomplete to Owens, Eli, PENALTY ALCOA ineligible downfield on pass 5	
yards to the WESTVIEW23, NO PLAY.	
2-14 Westview 23 Graf, Eli pass incomplete to Abuhania, J. (Damron, C.), PENALTY ALCOA ineligible	
downfield on pass 5 yards to the WESTVIEW28, NO PLAY.	
2-19 Westview 28 Graf, Eli pass complete to Owens, Eli for 18 yards to the WESTVIEW10 (Damron, C.).	
3-1 Westview 10 Timeout Alcoa, clock 08:06.	
3-1 Westview 10 Jones, Micah rush for 5 yards to the WESTVIEW5, 1ST DOWN ALCOA (Cupples, Jaxon).	R10
1-G Westview 05 Jones, Micah rush for 4 yards to the WESTVIEW1 (Pritchett, N.).	
2-G Westview 01 Jones, Micah rush for loss of 1 yard to the WESTVIEW2, fumble forced by Meeks, Cody,	
fumble by Jones, Micah recovered by ALCOA Cooper, JaColby at WESTVIEW2.	
3-G Westview 02 Graf, Eli rush for 2 yards to the WESTVIEW0, TOUCHDOWN, clock 06:19.	
1-G Westview 03 Tyson, Kyrin kick attempt good. Alcoa 20, Westview 0	
11 plays, 40 yards, 6:18	
Tyson, Kyrin kickoff 54 yards to the WESTVIEW6, Joy, Donteze return 23 yards to the	
WESTVIEW29 (Sudderth, D.; Henry, J.).	
WESTVIEW drive start at 06:09.	
1-10 Westview 29 Simpson, Graham pass complete to Joy, Donteze for 28 yards to the ALCOA43, 1ST DOWN	P3
WESTVIEW (Jones, Micah; Manu, Thomas).	
1-10 Alcoa 43 Meeks, Cody rush for 2 yards to the ALCOA41 (Dubose, Demauri; Owens, Eli).	
2-8 Alcoa 41 Meeks, Cody rush for 2 yards to the ALCOA39 (Owens, Eli; Turner, Jamir).	
3-6 Alcoa 39 Simpson, Graham pass incomplete to Joy, Donteze (Owens, Eli).	
4-6 Alcoa 39 Timeout Westview, clock 04:57.	54
4-6 Alcoa 39 Simpson, Graham pass complete to Brown, Miles for 21 yards to the ALCOA18, 1ST DOWN	P4
WESTVIEW (Henry, J.). 1-10 Alcoa 18 Simpson, Graham pass complete to Brown, Miles for 3 yards to the ALCOA15 (Cowart,	
1-10 Alcoa 18 Simpson, Graham pass complete to Brown, Miles for 3 yards to the ALCOA15 (Cowart, Carter), QB hurry by Stinnett, Cade.	
2-7 Alcoa 15 Barnes, Asa rush for 3 yards to the ALCOA12 (Owens, Eli; Sudderth, D.).	
3-4 Alcoa 12 Simpson, Graham pass complete to Brown, Miles for 8 yards to the ALCOA4, 1ST DOWN	P5
WESTVIEW (Manu, Thomas).	
1-G Alcoa 04 Barnes, Asa rush for 4 yards to the ALCOAO, TOUCHDOWN, clock 03:02.	
1-G Alcoa 03 Cook, Jayce kick attempt good.	
Alcoa 20, Westview 7	
Evans, Alex kickoff 28 yards to the ALCOA32, out-of-bounds, PENALTY WESTVIEW illegal	
procedure 5 yards to the WESTVIEW35, NO PLAY.	
9 plays, 71 yards, 3:14	
Evans, Alex kickoff 37 yards to the ALCOA28, Cherry, Condis return 15 yards to the	
ALCOA43 (Barnes, Asa).	
ALCOA drive start at 02:55.	
1-10 Alcoa 43 PENALTY WESTVIEW encroachment 5 yards to the ALCOA48. 1-5 Alcoa 48 Bishop, Jermon rush for 8 yards to the WESTVIEW44, 1ST DOWN ALCOA (Damron, C.; Pritchett,	R11
N.).	KII
1-10 Westview 44 Bishop, Jermon rush for no gain to the WESTVIEW44 (Smith, Malik).	
2-10 Westview 44 Bishop, Jermon rush for 3 yards to the WESTVIEW41 (Cupples, Jaxon; Snider, Finn).	
3-7 Westview 41 Graf, Eli pass incomplete to Dean, Jamir (Brown, Miles).	
4-7 Westview 41 Graf, Eli rush for 32 yards to the WESTVIEW9, 1ST DOWN ALCOA, out-of-bounds (Damron, C.).	R12
1-G Westview 09 Jones, Micah rush for 5 yards to the WESTVIEW4 (Cupples, Jaxon).	
2-G Westview 04 Jones, Micah rush for 4 yards to the WESTVIEW0, TOUCHDOWN, clock 00:20.	
1-G Westview 03 Tyson, Kyrin kick attempt good.	
Alcoa 27, Westview 7	
1-G Alcoa 40 PENALTY ALCOA encroachment 5 yards to the ALCOA35.	
7 plays, 57 yards, 2:44	
Tyson, Kyrin kickoff 54 yards to the WESTVIEW11, Joy, Donteze return 22 yards to the	
WESTVIEW33, out-of-bounds (Cooper, JaColby).	
WESTVIEW drive start at 00:11.	
1-10 Westview 33 Barnes, Asa rush for 7 yards to the WESTVIEW40 (Henry, J.). End of half, clock 00:00.	
End of Hair, clock 00:00. 1 play, 7 yards, 0:11	
END OF 2nd QUARTER: Alcoa 27, Westview 7	



Play-by-Play Summary (2nd quarter) Alcoa vs Westview (Dec 6, 2024 at Chattanooga, TN)



		Time		1st Downs		Conversions					
Quarter Summary	Score	Poss	R	Р	Х	Т	3rd	4th	Rushing	Passing	Penalties
Alcoa	14	08:35	5	0	0	5	3-4	1-1	15-82	1-2-0-18	3-15
Westview	7	03:25	0	3	0	3	1-2	1-1	5-18	4-5-0-60	2-10



Quickie Statistics (Halftime) Alcoa vs Westview (Dec 6, 2024 at Chattanooga, TN)



		ALCOA W	/ESTVIEW_
	Score	27	7
	FIRST DOWNS	12	5
	RUSHES-YARDS (NET)	28-184	11-33
	PASSING YDS (NET)	20	76
	Passes Att-Comp-Int	3-2-0	12-8-0
	TOTAL OFFENSE PLAYS-YAR	DS 31-204	23-109
	Fumble Returns-Yards	0-0	0-0
	Punt Returns-Yards	0-0	0-0
	Kickoff Returns-Yards	1-15	3-65
	Interception Returns-Yards	0-0	0-0
	Punts (Number-Avg)	0-0.0	2-19.0
	Fumbles-Lost	1-0	1-0
	Penalties-Yards	3-15	3-20
	Possession Time	15:26	08:34
	Third-Down Conversions	4 of 5	1 of 5
	Fourth-Down Conversions	1 of 1	1 of 2
Alcoa		Westview	
Rushing	No. Gain Loss Net TD Lg Avg	Rushing	No. Gain Loss Net TD Lg Avg
Graf, Eli	No. Gain Loss Net TD Lg Avg 9 95 0 95 1 32 10.6	Barnes, Asa	5 25 1 24 1 11 4.8
Jones, Micah	13 58 1 57 3 12 4.4	Meeks, Cody	5 13 0 13 0 8 2.6
Bishop, Jermon	6 32 0 32 0 9 5.3	Simpson, Graham	1 0 4 -4 0 0 -4.0
		·	
Passing	<u>C-A-I Yds TD Long Sack</u> 2-3-0 20 0 18 0	Passing	C-A-I Yds TD Long Sack
Graf, Eli	2-3-0 20 0 18 0	Simpson, Graham	8-12-0 76 0 28 1
Receiving	No. Yards TD Long	Receiving	No. Yards TD Long
Owens, Eli	1 18 0 18	Joy, Donteze	3 50 0 28
Dubose, Demauri	1 2 0 2	Brown, Miles	3 32 0 21
Daboso, Domaan		Barnes, Asa	2 -6 0 0
		, ,	
Punting	No. Yds Avg Long In20 TB	Punting	No. Yds Avg Long In20 TB 2 38 19.0 30 0 0
		Allen, J.	2 38 19.0 30 0 0
Punt Returns	No. Yards TD Long	Punt Returns	No. Yards TD Long
Kick Doturns	No. Yards TD Long	Kick Doturns	No. Yards TD Long
Kick Returns Cherry, Condis	<u>No. Yards TD Long</u> 1 15 0 15	Kick Returns Joy, Donteze	No. Yards TD Long 3 65 0 23
cherry, condis	1 13 0 13	Joy, Donteze	3 03 0 23
Tackles	UA-A Total Sacks TFL	Tackles	UA-A Total Sacks TFL
Henry, J.	5-3 6.5 0.0 1.0	Damron, C.	5-4 7.0 0.0 0.0
Owens, Eli	2-4 4.0 0.5 2.5	Pritchett, N.	3-3 4.5 0.0 0.0
Sudderth, D.	1-3 2.5 0.0 0.0	Barnes, Asa	3-1 3.5 0.0 0.0
Manu, Thomas	1-1 1.5 0.0 0.0	Meeks, Cody	3-0 3.0 0.0 1.0
<u>Qtr Time</u>	Scoring Play		V-H
1st 05:59	ALCOA - Jones, Micah 7 yd run (Tyson,		
02:19	ALCOA - Jones, Micah 5 yd run (TEAM k		
2nd 06:19	ALCOA - Graf, Eli 2 yd run (Tyson, Kyrir		20 - 0
03:02	WESTVIEW - Barnes, Asa 4 yd run (Coo		
00:20	ALCOA - Jones, Micah 4 yd run (Tyson,	KYIII KICK), 1-51 2:4	4 27 - 7



Play-by-Play Summary (3rd quarter) Alcoa vs Westview (Dec 6, 2024 at Chattanooga, TN)



X20

			Start of 3rd quarter, clock 12:00, WESTVIEW ball on WESTVIEW40. Evans, Alex kickoff 45 yards to the ALCOA15, Cherry, Condis return 24 yards to the	
	منامل		ALCOA39 (Spaulding, Co.; McDaniel, Mixon).	
		e start at 11		
1-10			f, Eli pass complete to Dean, Jamir for 5 yards to the ALCOA44 (Spaulding, Co.).	D10
2-5	AICO		es, Micah rush for 6 yards to the 50 yardline, 1ST DOWN ALCOA (Meeks, Cody;Pritchett,	R13
1 10	A I	N.).		D14
1-10			f, Eli rush for 17 yards to the WESTVIEW33, 1ST DOWN ALCOA (Brown, Miles).	R14
			f, Eli rush for 11 yards to the WESTVIEW22, 1ST DOWN ALCOA (Meeks, Cody).	R15
1-10	Wes		f, Eli pass complete to Dean, Jamir for 2 yards to the WESTVIEW20, out-of-bounds	
2.0		```	own, Miles).	
			es, Micah rush for loss of 3 yards to the WESTVIEW23 (Barnes, Asa; Pritchett, N.).	
			f, Eli pass incomplete to Abuhania, J. (Ward, Messiah).	
			eout Westview, clock 08:46.	
4-11	Wes	tview 23 Graf	f, Eli pass incomplete to Cooper, JaColby.	
			8 plays, 38 yards, 3:11	
		drive start a		
1-	-10	Westview 23	Simpson, Graham pass complete to Smith, Malik for 7 yards to the WESTVIEW30, out-of-bounds (Owens, Eli).	
2-	-3	Westview 30	Simpson, Graham pass complete to Joy, Donteze for loss of 3 yards to the WESTVIEW27 (Graf, Eli).	
3-	-6	Westview 27	Simpson, Graham pass complete to Spaulding, Co. for 16 yards to the WESTVIEW43, 1ST DOWN WESTVIEW (Jones, Micah; Manu, Thomas).	P6
1-	-10	Westview 43	Simpson, Graham rush for 8 yards to the ALCOA49, out-of-bounds.	
		Alcoa 49	Barnes, Asa rush for 9 yards to the ALCOA40, 1ST DOWN WESTVIEW (Dean, Jamir).	R7
		Alcoa 40	Simpson, Graham pass complete to Damron, C. for 40 yards to the ALCOA0, clock 07:04,	
•		nood ro	PENALTY WESTVIEW ineligible downfield on pass 5 yards to the ALCOA45, NO PLAY.	
1-	15	Alcoa 45	Simpson, Graham pass complete to Brown, Miles for 6 yards to the ALCOA39, out-of-bounds.	
		Alcoa 39	Simpson, Graham sacked for loss of 4 yards to the ALCOA43 (Harris, Kenny; Turner, Jamir).	
		Alcoa 43	Simpson, Graham pass complete to Spaulding, Co. for 10 yards to the ALCOA33 (Jones,	
0	10		Micah).	
4-	-3	Alcoa 33	Simpson, Graham rush for 7 yards to the ALCOA26, 1ST DOWN WESTVIEW (Sudderth, D.).	R8
		Alcoa 26	Simpson, Graham pass complete to Joy, Donteze for 23 yards to the ALCOA3, 1ST DOWN	P9
	10		WESTVIEW, out-of-bounds.	. ,
1-	G	Alcoa 03	Barnes, Asa rush for 2 yards to the ALCOA1 (Stinnett, Cade).	
		Alcoa 01	Barnes, Asa rush for 1 yard to the ALCOAO, TOUCHDOWN, clock 05:01.	
		Alcoa 03	PENALTY ALCOA encroachment declined.	
		Alcoa 03	Cook, Jayce kick attempt good.	
	<u> </u>		Alcoa 27, Westview 14	
			12 plays, 77 yards, 3:47	
			Evans, Alex kickoff 48 yards to the ALCOA12, Graf, Eli return 22 yards to the ALCOA34	
			(Ward, Messiah).	
	drive	e start at 04		
1-10			f, Eli rush for 7 yards to the ALCOA41 (Snider, Finn).	
2-3			f, Eli rush for 9 yards to the 50 yardline, 1ST DOWN ALCOA (Meeks, Cody).	R16
1-10			Isey, Justin rush for 3 yards to the WESTVIEW47 (Smith, Malik; Pritchett, N.).	
			f, Eli rush for 9 yards to the WESTVIEW38, 1ST DOWN ALCOA (Spaulding, Co.).	R17
			Isey, Justin rush for 7 yards to the WESTVIEW33 (Meeks, Cody; Hickman, Drake).	
			f, Eli rush for 11 yards to the WESTVIEW20, out-of-bounds, PENALTY WESTVIEW holding 10	X18
20			ds to the WESTVIEW30, 1ST DOWN ALCOA.	

1-10 Westview 30 2nd and 2.

 2-2
 Westview 30 Lindsey, Justin rush for 2 yards to the WESTVIEW28, 1ST DOWN ALCOA (Meeks, Cody).
 R19

 1-10
 Westview 28 Jones, Micah rush for 5 yards to the WESTVIEW23 (Cupples, Jaxon; Scott, Tylan).
 R19

2-5 Westview 23 PENALTY WESTVIEW encroachment 5 yards to the WESTVIEW18, 1ST DOWN ALCOA.

END OF 3rd QUARTER: Alcoa 27, Westview 14

		Time		1st D	owns	5	Conve	rsions			
Quarter Summary	Score	Poss	R	Ρ	Х	Т	3rd	4th	Rushing	Passing	Penalties
Alcoa Westview	0 7	08:04 03:47	6 2	0 2	2 0	8 4	0-1 1-2	0-1 1-1	12-84 6-23	2-4-0-7 6-6-0-59	0-0 3-20



Quickie Statistics (3rd quarter) Alcoa vs Westview (Dec 6, 2024 at Chattanooga, TN)



	ALCOA WESTVIEW	
Score	27 14	
FIRST DOWNS	20 9	
RUSHES-YARDS (NET)	40-268 17-56	
PASSING YDS (NET)	27 135	
Passes Att-Comp-Int	7-4-0 18-14-0	
TOTAL OFFENSE PLAYS-YAR		
Fumble Returns-Yards	0-0 0-0	
Punt Returns-Yards	0-0 0-0	
Kickoff Returns-Yards	3-61 3-65	
Interception Returns-Yards	0-0 0-0	
Punts (Number-Avg)	0-0.0 2-19.0	
Fumbles-Lost	1-0 1-0	
Penalties-Yards	3-15 6-40	
Possession Time	23:30 12:21	
Third-Down Conversions	4 of 6 2 of 7	
Fourth-Down Conversions	1 of 2 2 of 3	
Alcoa	Westview	
Rushing No. Gain Loss Net TD Lg Avg	Rushing No. Gain Loss Net	TD Lg Avg
Graf, Eli 15 159 0 159 1 32 10.6	Barnes, Asa 8 37 1 36	2 11 4.5
Jones, Micah 16 69 4 65 3 12 4.1	Meeks, Cody 5 13 0 13	0 8 2.6
Bishop, Jermon 6 32 0 32 0 9 5.3	Simpson, Graham 4 15 8 7	0 8 1.8
Lindsey, Justin 3 12 0 12 0 7 4.0		
Passing C-A-I Yds TD Long Sack	Passing C-A-I Yds TD	Long Sack
Graf, Eli 4-7-0 27 0 18 0	Simpson, Graham 14-18-0 135 0	28 2
Receiving No. Yards TD Long	Receiving No. Yards TD L	ong
Dean, Jamir 2 7 0 5	Joy, Donteze 5 70 0	28
Owens, Eli 1 18 0 18	Brown, Miles 4 38 0	21
Dubose, Demauri 1 2 0 2	Spaulding, Co. 2 26 0	16
	Barnes, Asa 2 -6 0	0
Punting No. Yds Avg Long In20 TB	Punting No. Yds Avg Lor	a la20 TB
Funding No. Tus Avg Long 1120 TB		<u>ig In20 IB</u> 30 0 0
Punt Returns No. Yards TD Long	Punt Returns No. Yards TD Lo	ong
Kick Returns No. Yards TD Long	Kick Returns No. Yards TD Lo	ong
Cherry, Condis 2 39 0 24	Joy, Donteze 3 65 0	23
Graf, Eli 1 22 0 22		
Tackles UA-A Total Sacks TFL	Tackles UA-A Total Sacks	TFL
Henry, J. 5-3 6.5 0.0 1.0	Meeks, Cody 6-2 7.0 0.0	
Owens, Eli 3-4 5.0 0.5 2.5	Damron, C. 5-4 7.0 0.0	
Sudderth, D. 2-3 3.5 0.0 0.0	Pritchett, N. 3-6 6.0 0.0	
Jones, Micah 1-3 2.5 0.0 0.0	Barnes, Asa 3-2 4.0 0.0	
Qtr Time Scoring Play		<u>V-H</u>
1st 05:59 ALCOA - Jones, Micah 7 yd run (Tyson, 02:19 ALCOA - Jones, Micah 5 yd run (TEAM k		7 - 0 13 - 0
2nd 06:19 ALCOA - Graf, Eli 2 yd run (Tzawi K		20 - 0
03:02 WESTVIEW - Barnes, Asa 4 yd run (Coo		20 - 7
00:20 ALCOA - Jones, Micah 4 yd run (Tyson,		27 - 7
3rd 05:01 WESTVIEW - Barnes, Asa 1 yd run (Coo		27 - 14



Play-by-Play Summary (4th quarter) Alcoa vs Westview (Dec 6, 2024 at Chattanooga, TN)



R21

X22

- 1-10 Westview 18 Start of 4th quarter, clock 12:00.
- 1-10 Westview 18 Graf, Eli pass complete to Dean, Jamir for 6 yards to the WESTVIEW12, out-of-bounds (Spaulding, Co.).
- Westview 12 Graf, Eli rush for 5 yards to the WESTVIEW7, 1ST DOWN ALCOA (Barnes, Asa). 2-4
- Westview 07 Jones, Micah rush for 5 yards to the WESTVIEW2 (Brown, Miles; Damron, C.). 1-G
- 2-G Westview 02 Graf, Eli rush for loss of 1 yard to the WESTVIEW3, fumble forced by Spaulding, Co.,
- fumble by Graf, Eli recovered by ALCOA TEAM at WESTVIEW3, out-of-bounds.
- Westview 03 Graf, Eli rush for 1 yard to the WESTVIEW2 (Pritchett, N.). 3-G
- 4-G Westview 02 PENALTY WESTVIEW encroachment 1 yards to the WESTVIEW1.
- 4-G Westview 01 Jones, Micah rush for no gain to the WESTVIEW1 (Meeks, Cody; Scott, Tylan).

14 plays, 65 yards, 7:48

WESTVIEW drive start at 09:05.

- 1-10 Westview 01 Barnes, Asa rush for 4 yards to the WESTVIEW5 (Goodsen, Blair).
- 2-6 Westview 05 Barnes, Asa rush for no gain to the WESTVIEW5 (Owens, Eli).
- 3-6 Westview 05 Simpson, Graham pass incomplete to Barnes, Asa (Jones, Micah).
- 4-6 Westview 05 Simpson, Graham pass complete to Brown, Miles for 19 yards to the WESTVIEW24, 1ST DOWN P10 WESTVIEW (Manu, Thomas).
- 1-10 Westview 24 Simpson, Graham sacked for loss of 9 yards to the WESTVIEW15 (Turner, Jamir).
- 2-19 Westview 15 Barnes, Asa rush for 6 yards to the WESTVIEW21 (Sudderth, D.).
- 3-13 Westview 21 Simpson, Graham pass complete to Belew, Tyler for 15 yards to the WESTVIEW36, 1ST DOWN P11 WESTVIEW (Jones, Micah; Manu, Thomas).
- 1-10 Westview 36 Simpson, Graham sacked for loss of 8 yards to the WESTVIEW28 (Cowart, Carter).
- 2-18 Westview 28 Timeout Alcoa, clock 05:47.
- 2-18 Westview 28 Simpson, Graham sacked for loss of 5 yards to the WESTVIEW23 (Sudderth, D.), fumble by
 - Simpson, Graham recovered by ALCOA Cowart, Carter at WESTVIEW24.

9 plays, 23 yards, 3:27

ALCOA drive start at 05:38.

1-10 Westview 24 Timeout Alcoa, clock 05:37.

- 1-10 Westview 24 Jones, Micah rush for 4 yards to the WESTVIEW20 (Snider, Finn).
- 2-6 Westview 20 Graf, Eli rush for 4 yards to the WESTVIEW16 (Brown, Miles).
- 3-2 Westview 16 Jones, Micah rush for 1 yard to the WESTVIEW15 (Meeks, Cody; Barnes, Asa).
- 4-1 Westview 15 PENALTY WESTVIEW encroachment 5 yards to the WESTVIEW10, 1ST DOWN ALCOA.
- 1-G Westview 10 Graf, Eli rush for 8 yards to the WESTVIEW2, clock 03:09, PENALTY ALCOA assisting the runner 5 yards to the WESTVIEW7.
- 1-G Westview 07 1st and 7.

- Westview 07 Graf, Eli pass incomplete to Dean, Jamir. 1-G
- 2-G Westview 07 Jones, Micah rush for 1 yard to the WESTVIEW6 (Snider, Finn).
- 3-G Westview 06 Timeout Alcoa, clock 02:15.
- 3-G Westview 06 Graf, Eli pass complete to Owens, Eli for 6 yards to the WESTVIEWO, TOUCHDOWN, clock 02:07

Westview 03 Tyson, Kyrin kick attempt good. 1-G

Alcoa 34, Westview 14	
7 plays, 24 yards, 3:42	
Tyson, Kyrin kickoff 47 yards to the WESTVIEW13, Joy, Donteze return 6 yards to the	
WESTVIEW19 (Stinnett, Cade; Sudderth, D.).	
WESTVIEW drive start at 01:56.	
1-10 Westview 19 Simpson, Graham pass complete to Brown, Miles for 32 yards to the ALCOA49, 1ST DOWN	P12
WESTVIEW (Dean, Jamir), PENALTY WESTVIEW illegal block 15 yards to the WESTVIEW36.	
1-25 Westview 36 1st and 10.	
1-10 Westview 36 Simpson, Graham pass complete to Brown, Miles for 64 yards to the ALCOAO, 1ST DOWN	P13
WESTVIEW, TOUCHDOWN, clock 01:28.	
1-G Alcoa 03 Cook, Jayce kick attempt good.	
Alcoa 34, Westview 21	
2 plays, 81 yards, 0:28	
Cook, Jayce kickoff 9 yards to the WESTVIEW49, on-side kick, recovered by ALCOA Graf, Eli	
on WESTVIEW49.	
ALCOA drive start at 01:28.	
1-10 Westview 49 Graf, Eli rush for 49 yards to the WESTVIEWO, 1ST DOWN ALCOA, TOUCHDOWN, clock 01:17.	R23
1-G Westview 03 Graf, Eli rush attempt failed.	
Alcoa 40, Westview 21	
1 play, 49 yards, 0:18	
Tyson, Kyrin kickoff 46 yards to the WESTVIEW14, Joy, Donteze return 6 yards to the	
WESTVIEW20 (Dubose, Demauri).	
WESTVIEW drive start at 01:10.	
1-10 Westview 20 Simpson, Graham sacked for loss of 4 yards to the WESTVIEW16 (Stinnett, Cade), QB hurry	
by Cowart, Carter.	
2-14 Westview 16 Simpson, Graham pass incomplete to Barnes, Asa, QB hurry by Stinnett, Cade, QB hurry by	
Turner, Jamir.	

3-14 Westview 16 PENALTY WESTVIEW false start 5 yards to the WESTVIEW11.



Play-by-Play Summary (4th quarter) Alcoa vs Westview (Dec 6, 2024 at Chattanooga, TN)



3-19 Westview 11 Barnes, Asa rush for 10 yards to the WESTVIEW21 (Jones, Micah). End of game, clock 00:00.

u ui yam	IE, LIUCK	00.0	0.							
				3 pi	lays,	1 yard,	1:10			
	FI	NAL	SCC	RE:	Alco	a 40, V	Vestvie	ew 21		
Time 1st Downs Conversions										
Score	Poss	R	Р	Х	Т	3rd	4th	Rushing	Passing	Penalties
13	06:55	2	0	1	3	1-3	0-1	11-77	2-3-0-12	1-5
7	05:05	0	4	0	4	1-3	1-1	8-(-5)	4-6-0-130	4-26
	Score	FI Time Score Poss 13 06:55	FINAL Time Score Poss R 13 06:55 2	FINAL SCC Time 1st D Score Poss R P 13 06:55 2 0	<i>3 p.</i> FINAL SCORE: Time 1st Downs Score Poss R P X 13 06:55 2 0 1	FINAL SCORE: Alco Time 1st Downs Score Poss R P X T 13 06:55 2 0 1 3	<i>3 plays, 1 yard,</i> FINAL SCORE: Alcoa 40, V Time 1st Downs Conve Score Poss R P X T 3rd 13 06:55 2 0 1 3 1-3	3 plays, 1 yard, 1:10FINAL SCORE: Alcoa 40, WestvieTime 1st Downs ConversionsScore Poss R P X T 3rd 4th1306:5520131-30-1	3 plays, 1 yard, 1:10FINAL SCORE: Alcoa 40, Westview 21Time 1st Downs ConversionsScore Poss R P X T 3rd 4th Rushing13 06:5520131-30-111-77	3 plays, 1 yard, 1:10FINAL SCORE: Alcoa 40, Westview 21Time 1st Downs ConversionsScore Poss R P X T 3rd 4th Rushing Passing13 06:5520131-30-111-772-3-0-12



Quickie Statistics (4th quarter) Alcoa vs Westview (Dec 6, 2024 at Chattanooga, TN)



		/ESTVI EW	
Score	40	21	
FIRST DOWNS	23	13	
RUSHES-YARDS (NET)	51-345	25-51	
PASSING YDS (NET)	39	265	
Passes Att-Comp-Int	10-6-0	24-18-0	
TOTAL OFFENSE PLAYS-YARI		49-316	
Fumble Returns-Yards	0-0	0-0	
Punt Returns-Yards	0-0	0-0	
Kickoff Returns-Yards	3-61	5-77	
Interception Returns-Yards	0-0	0-0	
Punts (Number-Avg)	0-0.0	2-19.0	
Fumbles-Lost	2-0	2-1	
Penalties-Yards	4-20	10-66	
Possession Time	30:25	17:26	
Third-Down Conversions	5 of 9	3 of 10	
Fourth-Down Conversions	1 of 3	3 of 4	
	1010	0011	
Alcoa	Westview		
Rushing No. Gain Loss Net TD Lg Avg	Rushing	No. Gain Loss Net	TD Lg Avg
Graf, Eli 21 226 1 225 2 49 10.7	Barnes, Asa	12 57 1 56	2 11 4.7
Jones, Micah 21 80 4 76 3 12 3.6	Meeks, Cody	5 13 0 13	0 8 2.6
Bishop, Jermon 6 32 0 32 0 9 5.3	Simpson, Graham	8 15 33 -18	0 8 -2.2
Lindsey, Justin 3 12 0 12 0 7 4.0			
Passing C-A-I Yds TD Long Sack	Passing	C-A-I Yds TE	D Long Sack
Graf, Eli 6-10-0 39 1 18 0	Simpson, Graham	18-24-0 265	1 64 6
		10 2 1 0 200	
Receiving No. Yards TD Long	Receiving		Long
Dean, Jamir 3 13 0 6	Brown, Miles	7 153 1	64
Owens, Eli 2 24 1 18	Joy, Donteze	5 70 0	28
Dubose, Demauri 1 2 0 2	Spaulding, Co.	2 26 0	16
	Barnes, Asa	2 -6 0	0
Punting No. Yds Avg Long In20 TB	Punting	No. Yds Avg Lo	ng In20 TB
	Allen, J.	2 38 19.0	30 0 0
	- , -		
Punt Returns No. Yards TD Long	Punt Returns	No. Yards TD I	ong
Kick Returns No. Yards TD Long	Kick Returns	No. Yards TD I	Long
Cherry, Condis 2 39 0 24	Joy, Donteze	5 77 0	23
Graf, Eli 1 22 0 22			
	Tables		
Tackles UA-A Total Sacks TFL	Tackles	UA-A Total Sack	
Henry, J.5-36.50.01.0Owens, Eli4-46.00.52.5	Meeks, Cody Damron, C.	6-4 8.0 0. 5-5 7.5 0.	.0 1.0 .0 0.0
Sudderth, D. 4-4 6.0 1.0 1.0	Pritchett, N.	4-6 7.0 0.	
Jones, Micah 2-4 4.0 0.0 0.0	Spaulding, Co.	5-1 5.5 0.	
	opadiang, oo.	01 0.0 0.	1.0
Qtr Time Scoring Play			V-H
1st 05:59 ALCOA - Jones, Micah 7 yd run (Tyson,	Kyrin kick), 8-68 3:3	9	7 - 0
02:19 ALCOA - Jones, Micah 5 yd run (TEAM k		5	13 - 0
2nd 06:19 ALCOA - Graf, Eli 2 yd run (Tyson, Kyrin			20 - 0
03:02 WESTVIEW - Barnes, Asa 4 yd run (Coo			20 - 7
00:20 ALCOA - Jones, Micah 4 yd run (Tyson,			27 - 7
3rd 05:01 WESTVIEW - Barnes, Asa 1 yd run (Coo			27 - 14
4th 02:07 ALCOA - Owens, Eli 6 yd pass from Graf			34 - 14
01:28 WESTVIEW - Brown, Miles 64 yd pass from Simpson, 0 01:17 ALCOA - Graf, Eli 49 yd run (Graf, Eli ru			34 - 21 40 - 21
UT. TZ ALOOA - GIAI, EII 49 YU TUTI (GIAI, EII TU	si ialieu), 1-49 U: 18		40 - 21



Quickie Statistics (Final) Alcoa vs Westview (Dec 6, 2024 at Chattanooga, TN)



Score	ALCOA WE 40		
		21	
FIRST DOWNS	23	13	
RUSHES-YARDS (NET)	51-345	25-51	
PASSING YDS (NET)	39	265	
Passes Att-Comp-Int TOTAL OFFENSE PLAYS-YAR	10-6-0	24-18-0	
		49-316	
Fumble Returns-Yards	0-0	0-0	
Punt Returns-Yards	0-0	0-0	
Kickoff Returns-Yards	3-61 0-0	5-77 0-0	
Interception Returns-Yards Punts (Number-Avg)	0-0.0	2-19.0	
Fumbles-Lost	2-0	2-19.0	
Penalties-Yards	4-20	10-66	
Possession Time	30:00	18:00	
Third-Down Conversions	5 of 9	3 of 10	
Fourth-Down Conversions	1 of 3	3 of 4	
Red-Zone Scores-Chances	5-7	2-2	
	57		
Alcoa	Westview		
Rushing No. Gain Loss Net TD Lg Avg	Rushing	No. Gain Loss Net TI	D Lg Avg
Graf, Eli 21 226 1 225 2 49 10.7	Barnes, Asa		2 11 4.7
Jones, Micah 21 80 4 76 3 12 3.6	Meeks, Cody	5 13 0 13	0 8 2.6
Bishop, Jermon 6 32 0 32 0 9 5.3	Simpson, Graham	8 15 33 -18	0 8 -2.2
Lindsey, Justin 3 12 0 12 0 7 4.0			
	Dessin		
Passing C-A-I Yds TD Long Sack Graf, Eli 6-10-0 39 1 18 0	Passing	<u>C-A-I Yds TD L</u> 18-24-0 265 1	ong Sack
Graf, Eli 6-10-0 39 1 18 0	Simpson, Graham	18-24-0 205 1	64 6
Receiving No. Yards TD Long	Receiving	No. Yards TD Lor	าต
Dean, Jamir 3 13 0 6	Brown, Miles		<u>54</u>
Owens, Eli 2 24 1 18	Joy, Donteze		28
Dubose, Demauri 1 2 0 2	Spaulding, Co.		16
	Barnes, Asa	2 -6 0	0
Punting No. Yds Avg Long In20 TB	Punting	No. Yds Avg Long	In20 TB
Funting No. Tus Avg Long Theo Tb	Allen, J.	2 38 19.0 30	
		2 00 17.0 00	0 0
Punt Returns No. Yards TD Long	Punt Returns	No. Yards TD Lor	ng
Kick Returns No. Yards TD Long	Kick Returns	No. Yards TD Lor	
Cherry, Condis 2 39 0 24	Joy, Donteze	5 77 0 2	23
Graf, Eli 1 22 0 22			
Tackles UA-A Total Sacks TFL	Tackles	UA-A Total Sacks	TFL
Henry, J. 5-3 6.5 0.0 1.0	Meeks, Cody	6-4 8.0 0.0	1.0
Owens, Eli 4-4 6.0 0.5 2.5	Damron, C.	5-5 7.5 0.0	0.0
Sudderth, D. 4-4 6.0 1.0 1.0	Pritchett, N.	4-6 7.0 0.0	0.5
Jones, Micah 2-4 4.0 0.0 0.0	Spaulding, Co.	5-1 5.5 0.0	1.0
Otr Time Scoring Play			V-H
1st 05:59 ALCOA - Jones, Micah 7 yd run (Tyson,			7 - 0
02:19 ALCOA - Jones, Micah 5 yd run (TEAM k			13 - 0
2nd 06:19 ALCOA - Graf, Eli 2 yd run (Tyson, Kyrir		07	20 - 0
03:02 WESTVIEW - Barnes, Asa 4 yd run (Coo			20 - 7
00:20 ALCOA - Jones, Micah 4 yd run (Tyson, 3rd 05:01 WESTVIEW - Barnes, Asa 1 yd run (Coo			27 - 7
			27 - 14 34 - 14
4th 02:07 ALCOA - Owens, Eli 6 yd pass from Graf 01:28 WESTVIEW - Brown, Miles 64 yd pass from Simpson, 0			34 - 14
, , , , , , , , , , , , , , , , , , ,		1 0.20	
01:17 ALCOA - Graf, Eli 49 yd run (Graf, Eli ru	ish failed) 1-49 0.11		40 - 21

2023 Class 3A State Football Playoffs

November 3 - December 1, 2023





Notes:

All times are local time. In the first and second rounds the higher seeded team shall be the host school. In the third round and semifinals in odd-numbered years the top team in each bracket shall be the host team. If two teams from the same region meet in the third round, the team seeded higher in the region standings shall host.



Scoring Summary (Final) TSSAA Blue Cross Bowl East Nashville vs Alcoa (Dec 1, 2023 at Chattanooga, TN)



East Nashville (12-3) vs. Alcoa (13-1) Date: Dec 1, 2023 • Site: Chattanooga, TN • Stadium: Finley Stadium Attendance:

Score by Quarters	1	2	3	4	Total
East Nashville	7	0	0	13	20
Alcoa	14	21	7	0	42

Qtr T	Гime	Scoring Play	V-H
1st C	08:50	ALCOA - Jones, Micah 43 yd interception return (Lauderback, B. kick)	0 - 7
C	03:54	ALCOA - Winton Jr., B. 4 yd pass from Graf, Eli (Lauderback, B. kick), 7-35 2:27	0 - 14
C	02:28	ENASH - Anderson, Kelan 4 yd run (Kapoor-Aguilar kick), 5-80 1:26	7 - 14
2nd 1	11:45	ALCOA - Cannon, Elijah 50 yd pass from Graf, Eli (Lauderback, B. kick), 5-66 2:36	7 - 21
C	06:41	ALCOA - Blankenship, B. 12 yd pass from Graf, Eli (Lauderback, B. kick), 10-51 3:40	7 - 28
C	02:27	ALCOA - Graf, Eli 4 yd run (Lauderback, B. kick), 5-20 2:45	7 - 35
3rd C	08:29	ALCOA - Scales, Juwelz 2 yd run (Lauderback, B. kick), 3-20 0:55	7 - 42
4th 1	11:53	ENASH - Lanier, D. 11 yd pass from Covington, D (Kapoor-Aguilar kick), 13-80 8:36	14 - 42
C	03:16	ENASH - Anderson, Kelan 99 yd run (Kapoor-Aguilar kick failed), 1-99 0:16	20 - 42

Kickoff time: 11:08 am • End of Game: 1:26 pm • Total elapsed time: 2:18 Officials: Referee: Mike Hollowell; Umpire: Charles Grooms; Linesman: Alan Lindsey; Line judge: Wade Denney; Back judge: Tony Mowell; Field judge: Richard Michael; Side judge: James Wiseman; Center judge: Shane StroudECO; Temperature: 50 • Wind: s 8 mph • Weather: Cloudy Most valuable player: Eli Graf, Alcoa Kelan Anderson (East) 99-yard TD run new state title record



Team Statistics (Final) TSSAA Blue Cross Bowl East Nashville vs Alcoa (Dec 1, 2023 at Chattanooga, TN)



	ENASH	ALCOA
FIRST DOWNS	14	10
Rushing	13	5
Passing	1	4
Penalty	0	1
NET YARDS RUSHING	314	91
Rushing Attempts	43	29
Average Per Rush	7.3	3.1
Rushing Touchdowns	2	2
Yards Gained Rushing	332	104
Yards Lost Rushing	18	13
NET YARDS PASSING	16	151
Completions-Attempts-Int	3-11-2	10-17-1
Average Per Attempt	1.5	8.9
Average Per Completion	5.3	15.1
Passing Touchdowns	1	3
TOTAL OFFENSE YARDS	330	242
Total offense plays	54	46
Average Gain Per Play	6.1	5.3
Fumbles: Number-Lost	2-1	0-0
Penalties: Number-Yards	6-45	5-40
PUNTS-YARDS	2-54	3-86
Average Yards Per Punt	27.0	28.7
Net Yards Per Punt	27.0	24.3
Inside 20	0	1
50+ Yards	0	0
Touchbacks	0	0
Fair catch	0	0
KICKOFFS-YARDS	3-135	7-370
Average Yards Per Kickoff	45.0	52.9
Net Yards Per Kickoff	39.7	32.9
Touchbacks	0	5
Fair Catch Yards	0	0
Punt returns: Number-Yards-TD	1-13-0	0-0-0
Average Per Return	13.0	0.0
Kickoff returns: Number-Yds-TD	2-40-0	3-16-0
Average Per Return	20.0	5.3
Interceptions: Number-Yds-TD	1-0-0	2-82-1
Fumble Returns: Number-Yds-TD	0-0-0	1-30-0
Miscellaneous Yards	0	0
Possession Time	22:28	25:32
1st Quarter	5:14	6:46
2nd Quarter	2:53	9:07
3rd Quarter	11:05	0:55
4th Quarter	3:16	8:44
Third-Down Conversions	3 of 10	5 of 12
Fourth-Down Conversions	2 of 4	2 of 2
Red-Zone Scores-Chances	2-2	4-4
Touchdowns	2-2	4-4
Field goals	0-2	0-4
Sacks By: Number-Yards	1-1	2-12
PAT Kicks	2-3	6-6
Field Goals	0-0	0-0
Points off turnovers	0-0	21
	0	21



Individual Statistics (Final) TSSAA Blue Cross Bowl East Nashville vs Alcoa (Dec 1, 2023 at Chattanooga, TN)

Alcoa



East Nashville

Rushing Anderson, Kelan Fuller Jr., K. Johnson, Keith Lamb, Martez Usher, Elijah Houston, Jordan <u>Covington, D</u> Totals	No. Gain LossNetTDLgAvg25260225829910.34300300107.53220220177.3514410052.03633051.0101-100-1.0208-800-4.043332183142997.3	RushingNo. Gain LossNetTDLgAvCannon, Elijah1544935082.Scales, Juwelz7350351155.Graf, Eli6244201113.Duggan, Brennen1101011.Totals2910413912153.	.3 .0 .3 .0
Passing	C-A-I Yds TD Long Sack	Passing C-A-I Yds TD Long Sac	: <u>k</u>
Lamb, Martez	2-10-2 5 0 7 1	Graf, Eli 10-17-1 151 3 50	1
Covington, D	<u>1-1-0 11 1 11 1</u>	Totals 10-17-1 151 3 50	1
Totals	3-11-2 16 1 11 2		
Receiving	No. Yards TD Long	Receiving No. Yards TD Long	
Lanier, D.	2 9 1 11	Owens, Eli 4 51 0 24	
Houston, Jordan	1 7 0 7	Winton Jr., B. 2 11 1 7	
Totals	3 16 1 11	Cannon, Elijah 1 50 1 50	
		Duggan, Brennen 1 17 0 17	
		Blankenship, B. 1 12 1 12	
		Scales, Juwelz 1 10 0 10	
		Totals 10 151 3 50	
Punting	No. Yds Avg Long In20 TB		ТB
Kapoor-Aguilar	2 54 27.0 32 0 0	Graf, Eli 3 86 28.7 40 1	0
Totals	2 54 27.0 32 0 0	Totals 3 86 28.7 40 1	0
	Punt Kickoff Intercept	Punt Kickoff Intercep	ot
Returns	No Yds Lg No Yds Lg No Yds Lg	Returns No Yds Lg No Yds Lg No Yds	Lg
Usher, Elijah	1 13 13 0 0 0 0 0 0	Winton Jr., B. 0 0 0 1 10 10 0 0	0
Morton, Antoni	0 0 0 0 0 0 1 0 0	Cannon, Elijah 0 0 0 1 5 5 0 0	0
Fuller Jr., K.	0 0 0 1 27 27 0 0 0	Blankenship, B. 0 0 0 1 1 1 0 0	0
Anderson, Kelan	0 0 0 1 13 13 0 0 0		39
Totals	1 13 13 2 40 27 1 0 0		43
		Totals 0 0 0 3 16 10 2 82 4	43
Field goals	Qtr Time Dist Result	Field goals Qtr Time Dist Result	
Kickoffs	No. Yards Avg TB OB	Kickoffs No. Yards Avg TB OB	
Johnson, Keith	1 53 53.0 0 0	Lauderback, B. 7 370 52.9 5 0	
Komisar, J.	2 82 41.0 0 0		
All-purpose	Run Rcv KR PR IR Total	All-purpose Run Rcv KR PR IR Tota	
Anderson, Kelan	258 0 13 0 0 271		90
Fuller Jr., K.	30 0 27 0 0 57		51
Johnson, Keith	22 0 0 0 0 22		15
Usher, Elijah	3 0 0 13 0 16	Jones, Micah 0 0 0 43 4	13

FUMBLES: East Nashville-Lamb, Martez 1-1; Anderson, Kelan 1-0. Alcoa-None.



Defensive Statistics (Final) TSSAA Blue Cross Bowl East Nashville vs Alcoa (Dec 1, 2023 at Chattanooga, TN)



# East Nashville	Solo	Ast	Total	Sacks-Yds	TFL-Yds	FF	FR-Yds	Int-Yds	BrUp	Blks	QBH
51 Bolling, Malik	2	6	5.0	0.5-0	0.5-0	-	-	-	-	-	-
1 Houston, Jordan	3	1	3.5	-	-	-	-	-	-	-	-
32 Caruthers, I.	2	3	3.5	-	-	-	-	-	-	-	-
40 McGlothen, L.	2	3	3.5	-	1.5-4	-	-	-	-	-	-
26 Anderson, D.	1	5	3.5	-	-	-	-	-	-	-	-
77 Lawson, Ty'rik	1	4	3.0	-	-	-	-	-	-	-	-
10 Curry, Tion	1	3	2.5	0.5-1	1.5-4	-	-	-	-	-	-
53 Boyce, Raeshawn	1	2	2.0	-	0.5-1	-	-	-	-	-	-
9 Bell, Lance	1	2	2.0	-	1.0-4	-	-	-	-	-	-
7 Usher, Elijah	1	1	1.5	-	-	-	-	-	-	-	-
5 Morton, Antoni	1	1	1.5	-	-	-	-	1-0	1	-	-
6 Anderson, Kelan	1	1	1.5	-	-	-	-	-	-	-	-
8 Lamb, Martez	1	0	1.0	-	-	-	-	-	-	-	-
49 Anthony, C.	1	0	1.0	-	-	-	-	-	-	-	-
12 Trotter, D.	1	0	1.0	-	-	-	-	-	2	-	-
4 Ceasar, Andrew	0	1	0.5	-	-	-	-	-	-	-	-
44 Williams, Keyon	0	1	0.5	-	-	-	-	-	-	-	-
22 Komisar, J.	0	1	0.5	-	-	-	-	-	-	-	-
57 Alexander, C.	0	1	0.5	-	-	-	-	-	-	-	-
Totals	20	36	38.0	1.0-1	5.0-13	0	0-0	1-0	3	0	0
# Alcoa	Solo	Ast	Total	Sacks-Yds	TFL-Yds	FF	FR-Yds	Int-Yds	BrUp	Blks	QBH
10 McClure, Wyatt	7	5	9.5	-	0.5-1	-	-	-	-	-	-
11 Blankenship, B.	3	6	6.0	-	-	-	-	-	-	-	-
18 Duggan, Brennen	3	2	4.0	1.0-4	1.0-4	1	-	-	-	-	-
9 Jones, Micah	3	2	4.0	-	-	-	-	1-43	-	-	-
44 Owens, Eli	2	4	4.0	-	1.0-2	-	-	-	-	-	-
5 Scales, Juwelz	2	2	3.0	-	-	-	-	-	-	-	-
7 Cannon, Elijah	2	2	3.0	-	-	-	-	-	-	-	-
0 Winton Jr., B.	2	2	3.0	-	-	1	-	-	-	-	-
56 Cornett, B.	0	5	2.5	-	-	-	-	-	1	-	-
45 McCord, Joe	2	0	2.0	1.0-8	2.0-11	-	1-30	-	-	-	-
1 Bogan, Kaden	1	2	2.0	-	-	-	-	-	-	-	-
29 Dubose, Demauri	1	1	1.5	-	1.0-2	-	-	1-39	1	-	-
58 McCourt, Rhyin	1	0	1.0	-	-	-	-	-	-	-	-
52 Turner, Jamir	0	1	0.5	-	0.5-0	-	-	-	-	-	-
Totals	29	34	46.0	2.0-12	6.0-20	2	1-30	2-82	2	0	0



Drive Chart (By Team) (Final) TSSAA Blue Cross Bowl East Nashville vs Alcoa (Dec 1, 2023 at Chattanooga, TN)



			Drive	Started	l		Drive Ended					ed
Team	Qtr	Spot	Time	Obtai	ined	Spot	Time	How lost		PI -	Yds	TOP
ENASH	1st	E41	10:09	Punt		E39	08:50	Intercept	ion	3 -	(2)	1:19
ENASH		E41	08:43	Kicko	off	A33	06:21	Intercept		8 -	26	2:22
ENASH		E20	03:54	Kickc	off	A00	02:28	*TOUCHD			80	1:26.
ENASH	2nd	E20	11:45	Kickoff		E19	10:21	Punt		3 -	(1)	1:24
ENASH		E10	06:41	Kicko	off	E13	05:12	Punt			3	1:29
ENASH	3rd	E20	12:00	Kicko	off	E50	09:24	Fumble		6 -	30	2:36
ENASH		E20	08:29	Kicko	off	A00	11:53	*TOUCHD	OWN	13 -	80	8:36.
ENASH	4th	E45	10:15	Inter	ception	E47	08:19	Downs		4 -	2	1:56
ENASH		E01	03:32	Punt	•	A00	03:16	*TOUCHD	OWN	1 -	99	0:16
ENASH		A31	00:57	Punt		A32	00:00	End of ha	alf	2 -	(1)	0:57
											. ,	
				1st	2nd	3rd	4t	h 1st	2n	d		
East	t Nash	ville		Qtr	Qtr	Qtr	Qt	tr Half	На	lf	Total	_
Time	e of pos	ssessio	n (05:14	02:53	11:0	5 03:	16 08:07	14:2	21	22:28	
3rd (down c	onvers	ions	1-3	0-3	2-3	0-	1 1-6	2-4	4	3-10	
Aver	age fie	eld posi	tion	E34			E3	8 E26	E3	1	E28	
4th d	down c	onvers	ions	0-1	1-1	1-1	0-	1 1-2	1-2	2	2-4	
	Drive Started			Driv	/e Ended		Co	onsum	ed			
Team	Qtr	Spot	Time	Obtai		Spot	Time	How lost			Yds	TOP
ALCOA	1st	A17	12:00	Kickc	off	A39	10:09	Punt			22	1:51
ALCOA		E00	08:50		ception	E00	08:50	*TOUCHD	*TOUCHDOWN		0	0:00
ALCOA		E35	06:21		ception	E00	03:54	*TOUCHD	OWN		35	2:27 .
ALCOA		A34	02:21	Kickc	off	E00	11:45	*TOUCHD	OWN	5 -	66	2:36
ALCOA	2nd	A49	10:21	Punt		E00	06:41	*TOUCHD	OWN	10 -	51	3:40.
ALCOA		E20	05:12	Punt		E00	02:27	*TOUCHD	OWN		20	2:45.
ALCOA		A40	02:17	Kickc	off	A40	00:00	End of ha		6 -		2:17
ALCOA	3rd	E20	09:24	Fumb	ble	E00	08:29	*TOUCHD	OWN		20	0:55.
ALCOA	4th	A40	11:50	Kickc	off	A44	10:15	Intercept	ion		4	1:35
ALCOA		E47	08:19	Dowr	าร	E41	03:32	Punt		6 -	6	4:47
ALCOA		A10	03:09	Kickc	off	A18	00:57	Punt		3 -	8	2:12
				1st	2nd	3rd	4t	h 1st	2n	d		
Alco	ba			Qtr	Qtr	Qtr	Qt	tr Half	На	lf	Total	
Time	e of pos	ssessio	n (06:46	09:07	00:5	5 08:	44 15:53	09:3	39	25:32	
3rd o	down c	onvers	ions	2-3			0-	4 5-8	0-4	4	5-12	
Average field position												
4th down conversior		eld posi	tion	A38	E44	E20	A3	84 A47	A4	5	A46	



Drive Chart (By Quarter) (Final) TSSAA Blue Cross Bowl East Nashville vs Alcoa (Dec 1, 2023 at Chattanooga, TN)



			Drive St	tarted		Drive	e Ended	Consumed		
Team	Qtr	Spot	Time	Obtained	Spot	Time	How lost	PI - Yds	TOP	
ALCOA	1st	A17	12:00	Kickoff	A39	10:09	Punt	4 - 22	1:51	
ENASH		E41	10:09	Punt	E39	08:50	Interception	3 - (2)	1:19	
ALCOA		E00	08:50	Interception	E00	08:50	*TOUCHDOWN	0 - 0	0:00	
ENASH		E41	08:43	Kickoff	A33	06:21	Interception	8 - 26	2:22	
ALCOA		E35	06:21	Interception	E00	03:54	*TOUCHDOWN	7 - 35	2:27 .	
ENASH		E20	03:54	Kickoff	A00	02:28	*TOUCHDOWN	5 - 80	1:26.	
ALCOA		A34	02:21	Kickoff	EOO	11:45	*TOUCHDOWN	5 - 66	2:36	
ENASH	2nd	E20	11:45	Kickoff	E19	10:21	Punt	3 - (1)	1:24	
ALCOA		A49	10:21	Punt	EOO	06:41	*TOUCHDOWN	10 - 51	3:40.	
ENASH		E10	06:41	Kickoff	E13	05:12	Punt	3 - 3	1:29	
ALCOA		E20	05:12	Punt	EOO	02:27	*TOUCHDOWN	5 - 20	2:45.	
ALCOA		A40	02:17	Kickoff	A40	00:00	End of half	6 - 0	2:17	
ENASH	3rd	E20	12:00	Kickoff	E50	09:24	Fumble	6 - 30	2:36	
ALCOA		E20	09:24	Fumble	E00	08:29	*TOUCHDOWN	3 - 20	0:55.	
ENASH		E20	08:29	Kickoff	A00	11:53	*TOUCHDOWN	13 - 80	8:36.	
ALCOA	4th	A40	11:50	Kickoff	A44	10:15	Interception	3 - 4	1:35	
ENASH		E45	10:15	Interception	E47	08:19	Downs	4 - 2	1:56	
ALCOA		E47	08:19	Downs	E41	03:32	Punt	6 - 6	4:47	
ENASH		E01	03:32	Punt	A00	03:16	*TOUCHDOWN	1 - 99	0:16	
ALCOA		A10	03:09	Kickoff	A18	00:57	Punt	3 - 8	2:12	
ENASH		A31	00:57	Punt	A32	00:00	End of half	2 - (1)	0:57	



Play-by-Play Summary (1st quarter) East Nashville vs Alcoa (Dec 1, 2023 at Chattanooga, TN)



 Capatinis: Alexa, Winton, Cannon, McCard Capatinis: Alexa, Winton, Cannon, McCard Lash Nashville wins tass and delivers chains, Alexa deliverus and goal. 1-10 Enash 40 ENASH ball on ENASH40. P1 Cardina Card, Elip assi complete to Owens, Eli for 15 yards to the ALCOA32, 1ST DOWN ALCOA P1 Nakos 21 Card, Elip assi complete to Winton Jr., B. (Tottler, D.). 2-10 Alexa 32 Card, Elip assi incomplete to Winton Jr., B. (Tottler, D.). 2-10 Alexa 32 Card, Elip assi incomplete to Winton Jr., B. (Tottler, D.). 2-10 Alexa 32 Card, Elip assi incomplete to Winton Jr., B. (Tottler, D.). 2-10 Alexa 32 Card, Elip assi incomplete to Winton Jr., B. (Tottler, D.). 2-10 Alexa 32 Gard, Elip and to the SNASH40. Alexa 34 Cardina 34 C		
 East Nashville wins toss and defins: choice, Alcaa defination as and goal 1-10 Enash 40 ENASH ball on ENASH40. Johnson, Keith tickoff 53 yards to the ALCOA7. Winton Jr., B. return 10 yards to the ALCOA17 (Anthony, C). 1-10 Alcoa 12 Graf, Eli pass complete to Owens, Eli for 15 yards to the ALCOA32, 1ST DOWN ALCOA (Morton, Anton). 1-10 Alcoa 22 Graf, Eli pass incomplete to Winton Jr., B. (Trotter, D.). 2-10 Alcoa 32 Graf, Eli pass incomplete to Winton Jr., B. (Trotter, D.). 2-10 Alcoa 32 Graf, Eli pass and the ALCOA35 (Bolling, Malik, Alexander, C.). 3-6 Alcoa 36 Graf, Eli pass and yards to the ENASH41, Out-of-bounds. 4-70 Algos, Z. Jards, T. J. (Strotter, D.). 2-14 Enash 37 Johnson, Keith rush for 2 yards to the ENASH437 (Duggan, Brennen). 2-14 Enash 37 Johnson, Keith rush for 2 yards to the ENASH437 (Duggan, Brennen). 2-14 Enash 37 Johnson, Keith rush for 2 yards to the ENASH437 (Duggan, Brennen). 2-14 Enash 31 Lauderback, B. kick attempt good. 2-10 Alcoa 7, East Nashville 0 Lauderback, B. kickoff 32 yards to the ALCOA32 (Bards, Jones, Micah return 43 yards to the ENASH431 (Cannon, Elijah, Blankenship, B.). EAST NASHVILLE drive start at 08:43. 1-10 Enash 41 Johnson, Keith rush for 1 yards to the ALCOA32, IST DOWN ENASH (Blankenship, B.). R1 10 Alcoa 42 Johnson, Keith rush for 1 yards to the ALCOA32 (Gagan, Kader: McClure, Wyatt). 2-7 Alcoa 39 Lamb, Martez pass incomplete to lingbe. Victor, dropped pass. 3-7 Alcoa 39 Lamb, Martez pass incomplete to Usher, Elijah. 1-10 Enash 35 Graf, Eli pass incomplete to Usher, Elijah. 1-10 Enash 35 Graf, Eli pass incomplete to Usher, Elijah. 1-10 Enash 35 Graf, Eli pass incomplete to Usher, Elijah. 1-10 Enash 35 Graf, Eli pass incomplete to Usher, Elijah. 1-10 Enash 35 G	Captains: E. Nashville, Houston, Bolling, Usher, Curry Captains: Alcoa, Winton, Cannon, McCord	
Johnson, Keith kickoff 53 yards to the ALCOA7, Winton Jr., B. return 10 yards to the ALCOA17 (Anthony, C). 1-10 Alcoa 12 Graf, Eli pass complete to Ovens, Eli for 15 yards to the ALCOA32, 1ST DOWN ALCOA (Motron, Anton)). 1-10 Alcoa 32 Graf, Eli pass incomplete to Winton Jr., B. (Trotter, D.). 2-10 Alcoa 32 Graf, Eli pass incomplete to Winton Jr., B. (Trotter, D.). 3-6 Alcoa 30 Graf, Eli pass incomplete to Winton Jr., B. (Trotter, D.). 3-6 Alcoa 30 Graf, Eli pass incomplete to Winton Jr., B. (Trotter, D.). 4-7 Alcoa 39 Graf, Eli pant 20 yards to the FLACOA39 (Anderson, Kelan: Bolling, Malik). 4-3 Alcoa 39 Graf, Eli pant 20 yards to the TAKOA36 (Bolling, Malik: Alexander, C.). 3-6 Alcoa 39 Graf, Eli pant 20 yards to the TAKOA36 (Bolling, Malik: Alexander, C.). 1-10 Enash 41 Lamb, Martez assi interpanded to those, Micha et the ENASH437 (Ducgan, Brennen). 3-12 Enash 39 Lauderback, B. kick attempt good. 1-10 Enash 41 Lamb, Martez assi interpanded by Jones, Micha et the ENASH43, Jones, Micah return 43 yards to the ENASH0, TOUCHDOWW, clock 08:50. 2 <i>Jongrammes 2 yards</i> , 1:19 1-2 Enash 30 Lauderback, B. kick attempt good. 1-10 Enash 41 Johnson, Keith rush for 17 yards to the ALCOA32, 1ST DOWN ENASH (Blankenship, B.). R1 10 Alcoa 42 Johnson, Keith rush for 1 yards to the ALCOA32, 1ST DOWN ENASH (Blankenship, B.). 1-10 Alcoa 42 Johnson, Keith rush for 1 yards to the ALCOA31 (Scales, Juwelz). 2-7 Alcoa 39 Lamb, Martez pass incomplete to Indoped pass. 3-7 Alcoa 39 Lamb, Martez pass incomplete to Usher, Elijah. 3-9 Alcoa 31 Lamb, Martez pass incomplete to Usher, Elijah. 3-9 Alcoa 31 Lamb, Martez pass incomplete to Usher, Elijah. 3-9 Alcoa 31 Lamb, Martez pass incomplete to Usher, Elijah. 3-9 Alcoa 31 Lamb, Martez pass incomplete to Usher, Elijah. 3-9 Alcoa 31 Lamb, Martez pass incomplete to Usher, Elijah. 3-9 Alcoa 31 Lamb, Martez pass incomplete to Usher, Elijah. 3-10 Enash 35 Graf, Eli pass incomplete to Usher, Elijah. 3-10 Enash 35 Graf, Eli pass incomplete to Owens, Eli. 1-10 Alcoa 42 Johnson		
ALCOA17 (Anthony, C.). 1-10 Alcoa 17 Graf, Elip ass incomplete to Winton Jr., B. (frotter, D.). 2-10 Alcoa 32 Granon, Elijah rush for 4 yards to the ALCOA32 (Matrixon, Kelain, Bolling, Malik), 4-3 Alcoa 39 Graf, Eli puint 20 yards to the ALCOA36 (Bolling, Malik, Alexander, C.). 3-6 Alcoa 30 Graf, Eli puint 20 yards to the ENASH41, out-of-bounds. <i>4 plays, 22 yards, 1:51</i> EAST NASHVI LLE drive start at 10:09. 1-10 Enash 37 Johnson, Keih rush for 2 yards to the ENASH47 (Duggan, Brennen). 2-14 Enash 37 Johnson, Keih rush for 2 yards to the ENASH47 (Duggan, Brennen). 2-14 Enash 37 Johnson, Keih rush for 2 yards to the ENASH47 (Duggan, Brennen). 2-14 Enash 37 Johnson, Keih rush for 2 yards to the ENASH47 (Duggan, Brennen). 2-14 Enash 37 Johnson, Keih rush for 2 yards to the ENASH47 (Jougan, Brennen). 2-14 Enash 37 Johnson, Keih rush for 2 yards to the ENASH48, Jones, Micah return 43 yards to the ENASH40, TOUCHDOWN, clock 06:50. 3-10 Enash 03 Lauderback, B. kick attempt good Lauderback, B. kick attempt good, Stark, Stark, B. (Cause, Juwelz), B. (Lauderback, B. kick attempt good, Stark, Stark, B. (Lauderback, B. kick attempt good, Stark, Stark, B. (Kause, Juwelz), B. (Lauderback, B. kick attempt good, Stark, Stark, B. (Kause, Juwelz), B. (Lauderback, B. kick attempt good, S		
 1-10 Alcoa 12 Graf. Eli pass complete to Winton Jr., B. (Trotter, D.). 1-10 Alcoa 32 Graf. Eli pass incomplete to Winton Jr., B. (Trotter, D.). 2-10 Alcoa 32 Graf. Eli pass incomplete to Winton Jr., B. (Trotter, D.). 2-10 Alcoa 33 Granon, Elijah rush for 3 yards to the ALCOA39 (Rolling, Malik: Alexander, C.). 3-6 Alcoa 36 Graf. Eli put 20 yards to the ENASH41, out-of-bounds. 4-7 Alcoa 39 Graf. Eli put 20 yards to the ENASH37 (OLugan, Brennen). 2-14 Enash 41 Lamb, Martez sacked for loss of 4 yards to the ENASH37 (OLugan, Brennen). 2-14 Enash 73 Johnson, Keith rush for 2 yards to the ENASH39 (McClure, Wyatt). 3-12 Enash 37 Johnson, Keith rush for 2 yards to the ENASH39 (McClure, Wyatt). 3-12 Enash 30 Lauderback, B. kick attempt qod. 2 Jadps: minus 2 yards 1: 19 1-6 Enash 03 Lauderback, B. kick attempt qod. Alcoa 7, East NashVille 0 Lauderback, B. kickoff 32 yards to the ALCOA39 (Bogan, Kaden return 13 yards to the ENASH41 (Cannon, Elijah: Blankenship, B.). R1 10 Alcoa 32 Anderson, Keith rush for 17 yards to the ALCOA39 (Bogan, Kaden: McClure, Wyatt). 2-7 Alcoa 39 Anderson, Keith rush for 7 yards to the ALCOA33 (Cales, Juwelz). 2-9 Alcoa 31 Anderson, Kelan rush for 1 yards to the ALCOA33 (Cales, Juwelz). 2-9 Alcoa 31 Anderson, Kelan rush for 1 yards to the ALCOA33 (Cales, Juwelz). 2-9 Alcoa 31 Anderson, Kelan rush for loss of 2 yards to the ALCOA33 (Ovens, Ell) 4-11 Alcoa 32 Anderson, Kelan rush for loss of 2 yards to the ALCOA33 (Cales, Juwelz). 2-9 Alcoa 31 Anderson, Kelan rush for loss of 2 yards to the ALCOA33 (Ovens, Ell) 4-10 Alcoa 32 Anderson, Kelan rush for loss of 2 yards to the ENASH41 (Curr, Tion: Anderson, D.). 3-6 Enash 09 FORAL PLASHAB (Ancons, Eli, Alards Alards) 4-10 Alcoa 32 Anderson, Kelan		
 1-10 Alcoa 32 Graf, Eli pass incomplete to Winton Jr., B. (Trotter, D.). 2-10 Alcoa 33 Granon, Elijah rush for 4 yards to the ALCOA39 (Bolling, Malik:Alexander, C.). 3-6 Alcoa 36 Granon, Elijah rush for 4 yards to the ALCOA39 (Anderson, Kelan, Bolling, Malik). 4-3 Alcoa 39 Graf, Eli put 20 yards to the ENASH41, out-of-bounds. <i>Aplays, 22 yards, 1:31</i> EAST NASHVILLE drive start at 10:09. 1-10 Enash 41 Lamb, Martez sacked for loss of 4 yards to the ENASH37 (McClure, Wyatt). 3-12 Enash 39 Lamb, Natrez sacked for loss of 4 yards to the ENASH34 (McClure, Wyatt). 3-12 Enash 39 Lamb, Martez pass intercepted by Jones, Micah at the ENASH43, Jones, Micah return 43 yards to the ENASH40 (McClure, Wyatt). 3-12 Enash 03 Lauderback, B. kick attempt qod. 2 Grays, <i>Thinus 2 yards, 1: 19</i> 1-G Enash 03 Lauderback, B. kick attempt qod. Lauderback, B. kickoff 32 yards to the ALCOA39 (Bogan, Kaden return 13 yards to the ENASH41 (Cannon, Elijah: Blankenship, B.). R1 To Enash 41 Johnson, Keith rush for 17 yards to the ALCOA39 (Bogan, Kaden: McClure, Wyatt). 2-7 Alcoa 39 Anderson, Kelan rush for 1 yards to the ALCOA39 (Bogan, Kaden: McClure, Wyatt). 2-7 Alcoa 31 Anderson, Kelan rush for 1 yards to the ALCOA31 (Scales, Juwelz). 2-9 Alcoa 31 Anderson, Kelan rush for 1 yards to the ALCOA33 (Owens, Eli). 3-10 Alcoa 32 Anderson, Kelan rush for 1 yards to the ALCOA39 (Jowes, Eli). 3-10 Alcoa 31 Anderson, Kelan rush for 1 yards to the ALCOA31 (Scales, Juwelz). 2-9 Alcoa 31 Anderson, Kelan rush for 1 yards to the ALCOA31 (Scales, Juwelz). 3-9 Alcoa 31 Anderson, Kelan rush for 1 yards to the ALCOA31 (Carry, Tion: Anderson, D.). 3-10 Enash 35 Graf, Eli gass incomplete to Uwens, Eli ALCOA33 (Owens, Eli). 4-11 Alcoa 31 Anderson, Kelan rush for 1 yards to	1-10 Alcoa 17 Graf, Eli pass complete to Owens, Eli for 15 yards to the ALCOA32, 1ST DOWN ALCOA	P1
 3-6 Alcoa 36 Cannon, Elijah rush for 3 ýards to the ALCOA39 (Anderson, Kelan, Bolling, Malik). 4-3 Alcoa 39 Graf, Eli punt 20 yards to the ENASH41, out-of-bounds. 4 plays, 22 yards, 7:57 EAST NASHVILLE drive start at 10:09. 1-10 Enash 41 Lamb, Martez sacked for loss of 4 yards to the ENASH37 (Duggan, Brennen). 2-14 Enash 37 Johnson, Keith rush for 2 yards to the ENASH43 (McCure, Wyart). 3-12 Enash 37 Lamb, Martez pass intercepted by Jones, Micah at the ENASH43, Jones, Micah return 43 yards to the ENASH0 (DUCHDOWN, clock 08:50. 2 Fast NashVILLE drive start at 08:43. 1-0 Enash 03 Lauderback, B. kick attempt and 2 Alcoa 7, East NashVILE 0 Lauderback, B. kick attempt and 2 Johnson, Kelth rush for 1 yards to the ALCOA22, 1ST DOWN ENASH (Blankenship, B.). R1 1-0 Alcoa 32 Johnson, Kelth rush for 1 yards to the ALCOA39 (Bogan, Kadeni McClure, Wyatt). 2-7 Alcoa 39 Lamb, Martez pass incomplete to friggle, Victor, dropped pass. 3-7 Alcoa 39 Lamb, Martez pass incomplete to longe, Victor, dropped pass. 3-7 Alcoa 39 Lamb, Martez pass incomplete to longe, Victor, dropped pass. 3-7 Alcoa 31 Lamb, Martez pass incomplete to loss of 2 yards to the ALCOA33 (Govens, Ell). 1-10 Alcoa 31 Lamb, Martez pass incomplete to Usher, Elljah. 3-9 Alcoa 31 Lamb, Martez pass incomplete to Usher, Elljah. 3-9 Alcoa 31 Lamb, Martez pass incomplete to Usher, Elljah. 3-9 Alcoa 31 Lamb, Martez pass incomplete to Usher, Elljah. 3-9 Alcoa 31 Lamb, Martez pass incomplete to Usher, Elljah. 3-9 Alcoa 31 Lamb, Martez pass incomplete to Usher, Elljah. 3-9 Alcoa 31 Lamb, Martez pass incomplete to Usher, Elljah. 3-9 Alcoa 35 Graf, El pass incomplete to Owens, Ell. 1-10 Enash 35 Graf, El pass incomplete to Owens, El		
 4.3 Alcoa 39 Graf, El punt 20 yards to the ENASH41, out-of-bounds. <i>4 plays. 22 yards</i>, <i>1:51</i> EAST NASHVILLE drive start at 10:09. <i>4 plays. 22 yards</i>, <i>1:51</i> EAST NASHVILLE drive start at 10:09. <i>1:0</i> Enash 41 Lamb. Martez zaskintercepted by Jones, Micah at the ENASH43, Jones, Micah return 43 yards to the ENASH0, TOUCHDOWN, clock 08:50. <i>1:6</i> Enash 03 Lauderback, B. kick attempt good <i>1:6</i> Enash 04 Lauderback, B. kick attempt good <i>1:6</i> Enash 05 Lauderback, B. kick attempt good <i>1:6</i> Enash 04 Lauderback, B. kick attempt good <i>1:6</i> Alcoa 42 Johnson, Keihr tursh for 1 yards to the ALCOA42, 1ST DOWN ENASH (Blankenship, B.). R1 10 Alcoa 39 Anderson, Keihr nush for 7 yards to the ALCOA39 (Bogan, Kaden: McClure, Wyatt). <i>2:7</i> Alcoa 39 Anderson, Keihr nush for 7 yards to the ALCOA31 (Scales, Juwelz). <i>2:9</i> Alcoa 31 Anderson, Keihr nush for 1 yard to the ALCOA31 (Scales, Juwelz). <i>2:9</i> Alcoa 31 Anderson, Keihr nush for 1 yards to the ALCOA33 (Owens, Eli). <i>1:10</i> Enash 35 Graf, Eli pass incomplete to Usher, Eli (1) <i>1:10</i> Enash 35 Graf, Eli pass incomplete to Owens, Eli (1) <i>1:10</i> Enash 35 Graf, Eli pass incomplete to Owens, Eli (1) <i>1:10</i> Enash 35 Graf, Eli pass incomplete to Owens, Eli (1) <i>1:10</i> Enash 35 Graf, Eli pass incomplete to Owens, Eli (1) <i>1:10</i> Enash 35 Graf, Eli pass incomplete to Owens, Eli (1) <i>1:10</i> Enash 35 Graf, Eli pass incomplete to Owens, Eli (2) <i>1:10</i> Enash 35 Graf, El		
 <i>A plays. 22 yards, 1:51</i> EAST NASHVILLE drive start at 10:09. 1:0 Enash 41 Lamb, Martez sacked for loss of 4 yards to the ENASH37 (Duggan, Brennen). 2:14 Enash 37 Johnson, Keith rush for 2 yards to the ENASH49 (McClure, Wyatt). 3:12 Enash 39 Lamb, Martez pass intercepted by Jones, Micah at the ENASH43, Jones, Micah return 43 yards to the ENASH6, DIOLCHDOWN, clock 08:50. <i>3 plays, mitus 2 yards, 1:19</i> 1:G Enash 03 Lauderback, B. kick attempt qood. Laderback, B. kickoff 32 yards to the ENASH28, Anderson, Kellan return 13 yards to the ENASH43. 1:D Enash 41 Johnson, Kelith rush for 1 yards to the ALCOA2, 1ST DOWN ENASH (Blankenship, B.). R1 1:D Enash 41 Johnson, Kelith rush for 1 yards to the ALCOA3 (Bogan, Kaden: McClure, Wyatt). 2:A kicaa 39 Lamb, Martez pass incomplete to triggle, Victor (Aropped pass. 3:A naces 39 Lamb, Martez pass incomplete to logate, Victor (Aropped pass. 3:A naces 31 Lamb, Martez pass incomplete to Usher, Elijah. 3:A naces 31 Lamb, Martez pass incomplete to Usher, Elijah. 3:A naces 31 Lamb, Martez pass incomplete to Usher, Elijah. 3:A naces 31 Lamb, Martez pass incomplete to Usher, Elijah. 3:A naces 31 Lamb, Martez pass incomplete to Usher, Elijah. 3:A naces 35 Grant, Elijah rush for 4 yards to the ENASH31 (Curry, Tion: Anderson, D.). 4:A naces 35 Grant, Elijah rush for 4 yards to the ENASH43. (David, Carouters, I.). 4:A naces 35 Grant, Elijah rush for 4 yards to the ENASH43. (Saces, Juwelz). 4:A cash 35 Grant, Elijah rush for 4 yards to the ENASH43. (Carouters, I.). 4:A naces 35 Grant, Elijah rush for 4 yards to the ENASH43. (Carouters, I.). 4:A naces 35 Grant, Elijah rush for 4 yards to the ENASH4. (Caruthers, I.). 5:A cash 40 Graf, Eli pass incomplete to Owens, Eli<td></td><td></td>		
EAST NASHVILLE drive start at 10:09. 1:10 Enash 41 Lamb, Martez acst intercepted by Jones, McClure, Wyatt). 3:12 Enash 33 Lamb, Martez acst intercepted by Jones, McClure, Wyatt). 3:12 Enash 33 Lamb, Martez pass intercepted by Jones, McClure, Wyatt). 3:12 Enash 33 Lauderback, B. kick attempt good. 1:10 Enash 10 Lauderback, B. kick attempt good. 1:10 Enash 10 Lauderback, B. kick attempt good. 1:10 Enash 11 Lamb, Martez pass intercepted by Jones, McClure, Wyatt). 2:10 Enash 12 Lauderback, B. kick attempt good. 1:10 Enash 13 Lauderback, B. kick attempt good. 1:10 Alcoa 42 Johnson, Keith rush for 17 yards to the ALCOA39 (Bogan, Kaden; McClure, Wyatt). 2:7 Alcoa 39 Anderson, Keitan rush for 17 yards to the ALCOA39 (Bogan, Kaden; McClure, Wyatt). 2:7 Alcoa 39 Anderson, Keitan rush for 1 yards to the ALCOA31 (Scales, Juwelz). 2:9 Alcoa 31 Anderson, Keitan rush for 1 yard to the ALCOA31 (Scales, Juwelz). 4:11 Alcoa 31 Anderson, Keitan rush for 1 yards to the ALCOA33 (Soues, Eli). 4:11 Alcoa 31 Anderson, Keitan rush for 1 yards to the ALCOA33 (Owens, Eli). 4:11 Alcoa 31 Anderson, Keitan rush for 1 yards to the ALCOA33 (Owens, Eli). 4:11 Alcoa 31 Anderson, Keitan rush for 1 yards to the ALCOA33 (Owens, Eli). 4:10 Alcoa 31 Anderson, Keitan rush for 1 yards to the ALCOA33 (Owens, Eli). 4:10 Alcoa 31 Anderson, Keitan rush for 1 yards to the ALCOA33 (Owens, Eli). 4:10 Enash 35 Graf, Eli pass incomplete to Quens, Eli for 11 yards to the ENASH31 (Curry, Tion; Anderson, D.). 3:6 Enash 31 Graf, Eli pass incomplete to Quens, Eli for 11 yards to the ENASH31 (Caruthers, I.). 3:6 Enash 09 Eraf, Eli pass incomplete to Quens, Eli for 11 yards to the ENASH31 (Caruthers, I.). 3:6 Enash 09 Eraf, Eli pass incomplete to Quens, Eli for 11 yards to the ENASH4, 15 Yards to the ENASH4,		
 2-14 Enash 37 Johnson, Keith rush for 2 yards to the ENASH39 (McClure, Wyait). 3-12 Enash 39 Lamb, Martze pass intercepted by Jones, Mich at the ENASH43, Jones, Mich return 43 yards to the ENASH0, TOUCHDOWN, clock 08:50. Alcoa 7, East Nashville 0 Lauderback, B. kick attempt good. EAST NASHVILLE drive start at 08:43. 1-10 Enash 41 Johnson, Keith rush for 17 yards to the ALCOA42, 1ST DOWN ENASH (Blankenship, B.). R1 1-10 Alcoa 42 Johnson, Keith rush for 3 yards to the ALCOA43 (Bogn, Kaden: McClure, Wyatt). 2-7 Alcoa 39 Anderson, Kelan rush for 3 yards to the ALCOA31 (Scales, Juwelz). 2-7 Alcoa 39 Anderson, Kelan rush for 1 yards to the ALCOA31 (Scales, Juwelz). 2-9 Alcoa 31 Lamb, Martze pass incomplete to Usher, Elijah. 3-9 Alcoa 31 Lamb, Martze pass incomplete to Usher, Elijah. 3-9 Alcoa 31 Lamb, Martze pass intercepted by Dubose, Demauri at the ALCOA26, Dubose, Demauri return 39 yards to the ENASH43 (Curry, Tion: Anderson, D.). 4-11 Alcoa 31 Lamb, Martze pass intercepted by Dubose, Demauri at the ALCOA26, Dubose, Demauri return 39 yards to the ENASH33 (Anderson, Kelan). 8/ Anderson, Elijah rush for 4 yards to the ALCOA31 (Curry, Tion: Anderson, D.). 8/ Arderson, Elijah rush for 4 yards to the ENASH31 (Curry, Tion: Anderson, D.). 8/ Cannon, Elijah rush for 4 yards to the ENASH31 (Curry, Tion: Anderson, D.). 8/ Cannon, Elijah rush for 4 yards to the ENASH31 (Curry, Tion: Anderson, D.). 9/ Enash 35 Cannon, Elijah rush for 4 yards to the ENASH31 (Curry, Tion: Anderson, D.). 9/ Enash 35 Cannon, Elijah rush for 4 yards to the ENASH31 (Curry, Tion: Anderson, D.). 9/ Enash 90 Graf, Eli pass incomplete to Owens, Eli for 11 yards to the ENASH4. 9/ Enash 91 Graf, Eli pass incomplete to Cannon, Luke. 9/ Enash 92 Graf, Eli pass in		
 3-12 Enash 39 Lamb, Martez pass intercepted by Jones, Micah at the ENASH43, Jones, Micah return 43 yards to the ENASH4 (Carnon, Elijah, Blankenship, B.). 1-G Enash 03 Lauderback, B. kick attermpt qood. 2 Lauderback, B. kick off 32 yards to the ENASH4 (Carnon, Elijah, Blankenship, B.). EAST NASHVI LE drive start at 08:43. 1-10 Enash 41 Johnson, Keilth rush for 17 yards to the ALCOA39 (Bogan, Kader: McCure, Wyatt). 2-7 Alcoa 39 Lamb, Martez pass incomplete to lriogbe. Victor, dropped pass. 3-7 Alcoa 31 Lamb, Martez pass incomplete to Usher, Elijah. 3-9 Alcoa 31 Lamb, Martez pass incomplete to Usher, Elijah. 3-9 Alcoa 31 Lamb, Martez pass incomplete to Usher, Elijah. 3-9 Alcoa 31 Lamb, Martez pass incomplete to Usher, Elijah. 3-9 Alcoa 31 Lamb, Martez pass incomplete to Usher, Elijah. 3-9 Alcoa 31 Lamb, Martez pass incomplete to Usher, Elijah. 3-9 Alcoa 31 Lamb, Martez pass incomplete to Usher, Elijah. 3-9 Alcoa 31 Lamb, Martez pass incomplete to Usher, Elijah. 3-9 Alcoa 31 Lamb, Martez pass incomplete to Owens, Eli Curry, Tion: Anderson, D.). 3-6 Enash 35 Granf, Eli pass incomplete to Owens, Eli Curry, Tion: Anderson, D.). 3-6 Enash 31 Graf, Eli pass incomplete to Cannon, Luke. 3-6 Enash 04 Graf, Eli pass incomplete to Cannon, Luke. 3-6 Enash 04 Graf, Eli pass incomplete to Cannon, Luke. 3-6 Enash 04 Graf, Eli pass incomplete to Cannon, Luke. 3-6 Enash 04 Graf, Eli pass incomplete to Cannon, Luke. 3-6 Enash 04 Graf, Eli pass incomplete to Cannon, Luke. 3-6 Enash 04 Graf, Eli pass incomplete to Cannon, Luke. 3-6 Enash 04 Graf, Eli pass incomplete to Warks, Eli Alcona, 2-27 3-74 Eli pass complete to Warks, Eli Alcona, 2-27 1-10 Enash 03 Lauderback, B. kick attempt qood. 		
yards to the ENASHO, TOUCHDOWN, clock 08:50. 3 <i>plays</i> , <i>minus 2 yards</i> , <i>1:19</i> 1-G Enash 03 Lauderback, B. kick attempt good. Lauderback, B. kickoff 32 yards to the ENASH28, Anderson, Kelan return 13 yards to the ENASH41 (Cannon, Elijah, Biankenship, B.). EAST NASHVILLE drive start at 08:43. 1-10 Enash 41 Johnson, Keith rush for 17 yards to the ALCOA32, IST DOWN ENASH (Blankenship, B.). R1 10 Alcoa 22 Johnson, Keith rush for 17 yards to the ALCOA32, Ordpace pass. 3-7 Alcoa 39 Anderson, Kelan rush for 7 yards to the ALCOA31 (Scales, Juwelz). 2-7 Alcoa 39 Anderson, Kelan rush for 1 yards to the ALCOA31 (Scales, Juwelz). 2-9 Alcoa 31 Lamb, Martez pass incomplete to Usber, Elijah. 3-9 Alcoa 31 Lamb, Martez pass intercepted by Dubose, Demauri at the ALCOA32, Outpass, Eli). 4-11 Alcoa 33 Lamb, Martez pass intercepted by Dubose, Demauri at the ALCOA32, Dubose, Demauri return 35 yards to the ENASH35 (Anderson, Kelan. 4-11 Alcoa 33 Lamb, Martez pass incomplete to Owens, Eli. 4-10 Enash 35 Graft, Eli pass incomplete to Owens, Eli. 4-10 Enash 35 Graft, Eli pass incomplete to Owens, Eli. 4-10 Enash 35 Graft, Eli pass incomplete to Owens, Eli. 4-10 Enash 35 Graft, Eli pass incomplete to Owens, Eli. 4-10 Enash 35 Graft, Eli pass incomplete to Owens, Eli. 4-10 Enash 35 Graft, Eli pass incomplete to Owens, Eli Cortun, Filon: Anderson, D.). 3-6 Enash 04 Graft, Eli rush for 1 yards to the ENASH420, IST DOWN ALCOA (Caruthers, L:Anderson, D.). 3-6 Enash 04 Graft, Eli rush for no gain to the ENASH420, IST DOWN ALCOA (Caruthers, L:Anderson, D.). 3-6 Enash 04 Graft, Eli pass incomplete to Owens, Eli for 11 yards to the ENASH4. 2-6 Enash 09 Graft, Eli pass incomplete to Owens, Tyrik 5 yards to the ENASH4. 3-6 Enash 04 Graft, Eli rush for no gain to the ENASH4 (Caruthers, 1.). 3-6 Enash 04 Graft, Eli rush for no gain to the ENASH4 (Caruthers, 1.). 3-6 Enash 04 Graft, Eli rush for no gain to the ENASH4 (Caruthers, 1.). 3-7 Enash 04 Graft, Eli rush for 5 yards to the ENASH4 (Caruthers, 1.). 3-6 Enash 04 Graf		
3 plays, minus 2 yards, 1:19 1-G Enash 03 Lauderback, B. kick attempt good. Alcoa 7, East Nashville 0 Lauderback, B. kick off 32 yards to the ENASH41 (Cannon, Elijah Biankenship, B.). EAST NASHVILLE drive start at 08:43. 1-10 Enash 11 Johnson, Keith rush for 1 yards to the ALCOA32, IST DOWN ENASH (Blankenship, B.). R1 1-10 Enash 12 Johnson, Keith rush for 1 yards to the ALCOA32, IST DOWN ENASH (Blankenship, B.). R1 1-10 Alcoa 39 Anderson, Kelan rush for 1 yards to the ALCOA32, IST DOWN ENASH (Scales, Juwelz; Cornett, B.). 1-10 Alcoa 32 Anderson, Kelan rush for 1 yards to the ALCOA33 (Owens, Eli). 1-10 Alcoa 32 Anderson, Kelan rush for 1 sor 0 2 yards to the ALCOA33 (Owens, Eli). -110 Alcoa 33 Anderson, Kelan rush for 10s of 2 yards to the ALCOA33 (Owens, Eli). -110 Alcoa 31 Anderson, Kelan rush for 10s of 2 yards to the ALCOA34 (Owens, Eli). -110 Alcoa 31 Anderson, Kelan rush for 10s of 2 yards to the ENASH3 (Carny, Tion: Anderson, D.). -20 -21 <t< td=""><td></td><td></td></t<>		
Alcoa 7, East Nashville 0 Lauderback, B. kickoff 22 yards to the ENASH28, Anderson, Kelan return 13 yards to the ENASH41 (Cannon, Elijah: Blankenship, B.). EAST NASHVI LLE drive start at 08:43. 1-10 Enash 41 Johnson, Keith rush for 7 yards to the ALCOA42, 1ST DOWN ENASH (Blankenship, B.). R1 Anderson, Keith rush for 7 yards to the ALCOA39 (Bogan, Kaden: McClure, Wyatt). 2">7 Anderson, Keith rush for 7 yards to the ALCOA32 (Bogan, Kaden: McClure, Wyatt). 2">8 2">1-10 Enash 41 Johnson, Keith rush for 7 yards to the ALCOA33 (Bogan, Kaden: McClure, Wyatt). 2">2 Anderson, Kelan rush for 1 yard to the ALCOA31 (Scales, Juwelz). 2 2">2 Anderson, Kelan rush for 1 sord 2 yards to the ALCOA33 (Owens, Ell). 3 Anderson, Kelan rush for 1 sord 2 yards to the ALCOA31 (Course, Zuzeka). 2 Anderson, Kelan rush for 1 sord 2 yards to the ALCOA33 (Owens, Ell). 4 Anderson, Kelan rush for 1 sord 2 yards to the ALCOA31 (Course, Ell). 3 </td <td></td> <td></td>		
Lauderback, B. kickoff 32 yards to the ENASH32, Anderson, Kelan return 13 yards to the ENASH41 (Cannon, Elijah: Blankenship, B.). EAST NASHVILLE drive start at 08:43. 1-10 Enash 41 Johnson, Kelith rush for 17 yards to the ALCOA32 (Bogan, Kaden:McClure, Wyatt). 2-7 Alcoa 39 Anderson, Kelan rush for 7 yards to the ALCOA32 (Bogan, Kaden:McClure, Wyatt). 2-7 Alcoa 39 Anderson, Kelan rush for 7 yards to the ALCOA33 (Bogan, Kaden:McClure, Wyatt). 2-7 Alcoa 39 Anderson, Kelan rush for 1 yards to the ALCOA33 (Scales, Juwelz). 2-9 Alcoa 31 Lamb, Martez pass incomplete to Usher, Elijah. 3-9 Alcoa 31 Anderson, Kelan rush for 1 yard to the ALCOA33 (Owens, Eli). 4-11 Alcoa 32 Anderson, Kelan rush for 1 yards to the ALCOA33 (Owens, Eli). 4-11 Alcoa 31 Lamb, Martez pass intercepted by Dubose, Demauri at the ALCOA26, Dubose, Demauri return 39 yards to the ENASH35 (Anderson, Kelan). <i>8 plays. 26 yards, 2:22</i> ALCOA drive start at 06:21. 1-10 Enash 35 Graf, Eli pass incomplete to Owens, Eli 2-10 Enash 35 Graf, Eli pass incomplete to Owens, Eli 2-10 Enash 35 Graf, Eli pass incomplete to Owens, Eli 2-10 Enash 36 Graf, Eli pass incomplete to Owens, Eli 2-10 Enash 37 Graf, Eli pass complete to Owens, Eli 2-10 Enash 38 Graf, Eli pass complete to Owens, Eli 2-10 Enash 30 Graf, Eli pass incomplete to Canon, Luke. 2-G Enash 09 PENALTY ENASH encroachment (Lawson, Ty'rik) 5 yards to the ENASH4. 2-G Enash 04 Graf, Eli pass complete to Winton Jr., B. for 4 yards to the ENASH4. 2-G Enash 04 Graf, Eli pass complete to Winton Jr., B. for 4 yards to the ENASH4. 2-G Enash 04 Graf, Eli pass complete to Winton Jr., B. for 4 yards to the ENASH4. 2-G Enash 04 Graf, Eli pass complete to Winton Jr., B. for 4 yards to the ENASH4. 2-G Enash 04 Graf, Eli pass complete to Winton Jr., B. for 4 yards to the ENASH4. 2-G Enash 04 Graf, Eli pass complete to Winton Jr., B. for 4 yards to the ENASH4. 2-G Enash 04 Graf, Eli pass complete to Winton Jr., B. for 4 yards to the ENASH4. 2-G Enash 04 Graf, Eli pasc complete to Winton Jr., B. for 4 yards to the ENASH4. 2		
ENASH41 (Cannon, Elijah: Blankenship, B.). EAST NASHVILLE drive start at 08:43. 1-10 Enash 41 Johnson, Keith rush for 17 yards to the ALCOA42, 1ST DOWN ENASH (Blankenship, B.). 1-10 Alcoa 42 Johnson, Keith rush for 3 yards to the ALCOA39 (Bogan, Kaden: McClure, Wyatt). 2-7 Alcoa 39 Lamb, Martez pass incomplete to Irolge, Victor, dropped pass. 3-7 Alcoa 32 Anderson, Kelan rush for 7 yards to the ALCOA31 (Scales, Juwelz). 2-9 Alcoa 31 Lamb, Martez pass incomplete to Usher, Elijah. 3-9 Alcoa 31 Anderson, Kelan rush for 10 yards to the ALCOA33 (Owens, Eli). 4-11 Alcoa 31 Lamb, Martez pass incomplete to Usher, Elijah. 3-9 Alcoa 31 Lamb, Martez pass incomplete to Owens, Eli. 4-11 Alcoa 32 Anderson, Kelan rush for 10 sos 0 2 yards to the ALCOA33 (Owens, Eli). 4-11 Alcoa 31 Lamb, Martez pass intercepted by Dubose, Demauri at the ALCOA26, Dubose, Demauri return 39 yards to the ENASH35 (Anderson, Kelan). <i>B plays, 26 yards, 2:22</i> ALCOA drive start at 06:21. 1-10 Enash 35 Cannon, Elijah rush for 4 yards to the ENASH31 (Curry, Tion; Anderson, D.). 3-6 Enash 31 Cart, Eli pass incomplete to Owens, Eli 1-10 Enash 35 Cart, Eli pass complete to Owens, Eli for 11 yards to the ENASH49, 1ST DOWN ALCOA (Bell, Lance: Caruthers, I.). 1-G Enash 09 FPIALTY ENASH encroachment (Lawson, Tyrik) 5 yards to the ENASH4. 2-G Enash 04 Graf, Eli pass complete to Winton Jr., B. for 4 yards to the ENASH4. 2-G Enash 04 Graf, Eli pass complete to Winton Jr., B. for 4 yards to the ENASH4. 2-G Enash 04 Graf, Eli pass complete to Winton Jr., B. for 4 yards to the ENASH4. 2-G Enash 04 Graf, Eli pass complete to Winton Jr., B. for 4 yards to the ENASH4. 2-G Enash 04 Graf, Eli pass complete to Winton Jr., B. for 4 yards to the ENASH4. 2-G Enash 04 Graf, Eli pass complete to Winton Jr., B. for 4 yards to the ENASH4. 2-G Enash 04 Graf, Eli pass complete to Winton Jr., B. for 4 yards to the ENASH4. 2-G Enash 04 EAST NASHVILLE drive start at 03:54. 1-10 Enash 03 Lauderback, B. kick attempt good. 2-20 2-20		
EAST NASHVILLE drive start at 08:43.		
1-10 Alcoa 42 Johnson, Keilh rush for 3 yards to the ALCOA39 (Bogan, Kaden; McClure, Wyatt). 2-7 Alcoa 39 Lamb, Martez pass incomplete to Iriogbe, Victor, dropped pass. 3-7 Alcoa 39 Anderson, Kelan rush for 7 yards to the ALCOA32, 1ST DOWN ENASH (Scales, Juwelz; Cornett, B.). R2 1-10 Alcoa 31 Lamb, Martez pass incomplete to Usher, Elijah. R3 3-9 Alcoa 31 Lamb, Martez pass incomplete to Usher, Elijah. R4 4-11 Alcoa 31 Lamb, Martez pass incomplete to Usher, Elijah. R4 4-11 Alcoa 31 Lamb, Martez pass incomplete to Ushes, Elin. R5 4-11 Alcoa 35 Cannon, Kelan rush for 1 yards to the ENASH31 (Curry, Tion; Anderson, D.). R2 ALCOA drive start at 06:21. Balays, 26 yards, 2:22 ALCOA drive start at 06:21. R1-10 Enash 35 Cannon, Lijah rush for 1 yards to the ENASH31 (Curry, Tion; Anderson, D.). R2 3-6 Enash 30 Graf, Eli pass incomplete to Owens, Eli for 11 yards to the ENASH42, 1ST DOWN ALCOA (Caruthers, L; Anderson, D.). R2 1-10 Enash 09 Graf, Eli pass incomplete to Cannon, Luke. R3 R3 Lance: Caruthers, I.). 1-6 Enash 04 Graf, Eli pass incomplete to Winton Jr., B. f		
 2-7 Alcoa 39 Lamb, Martez pass incomplete to Iriogbe, Victor, dropped pass. 3-7 Alcoa 39 Anderson, Kelan rush for 1 yards to the ALCOA32, 1ST DOWN ENASH (Scales, Juwelz; Cornett, B.). 1-10 Alcoa 32 Anderson, Kelan rush for 1 yard to the ALCOA31 (Scales, Juwelz). 2-9 Alcoa 31 Lamb, Martez pass incomplete to Usher, Elijah. 3-9 Alcoa 31 Anderson, Kelan rush for loss of 2 yards to the ALCOA33 (Owens, Eli). 4-11 Alcoa 33 Lamb, Martez pass intercepted by Dubose, Demauri at the ALCOA26, Dubose, Demauri return 39 yards to the ENASH3 (Anderson, Kelan). <i>B plays, 26 yards, 2:22</i> ALCOA drive start at 06:21. 1-10 Enash 35 Graf, Eli pass incomplete to Owens, Eli. 2-10 Enash 35 Graf, Eli pass incomplete to Owens, Eli OWN ALCOA (Caruthers, L: Anderson, D.). 3-6 Enash 31 Graf, Eli pass incomplete to Owens, Eli for 11 yards to the ENASH31 (Curry, Tion: Anderson, D.). 1-10 Enash 20 Graf, Eli pass incomplete to Cannon, Luke. 2-G Enash 09 Graf, Eli pass incomplete to Cannon, Luke. 2-G Enash 04 Graf, Eli pass incomplete to Winton Jr., B. for 4 yards to the ENASH4. 2-G Enash 04 Graf, Eli pass complete to Winton Jr., B. for 4 yards to the ENASH4. 2-G Enash 04 Graf, Eli pass complete to Winton Jr., B. for 4 yards to the ENASH4. 2-G Enash 04 Graf, Eli pass complete to Winton Jr., B. for 4 yards to the ENASH4. 2-G Enash 04 Graf, Eli pass to the ENASH25 (McClure, Wyatt). 2-5 Enash 05 Lauderback, B. kick attempt good. 2-10 Enash 20 Usher, Elijah rush for 5 yards to the ENASH25 (McClure, Wyatt). 2-5 Enash 25 Anderson, Kelan rush for 48 yards to the ALCOA27, fumble forced by Winton Jr., B., fumble by Anderson, Kelan rush for 49 yards to the ALCOA27, fumble forced by Winton Jr., B., fumble by Anderson, Kelan rush for 49 yards to the ALCOA27, IST DOWN ENASH, out-of-bounds.<!--</td--><td></td><td>R1</td>		R1
3-7 Alcoa 39 Anderson, Kelan rush for 7 yards to the ALCOA32, 1ST DOWN ENASH (Scales, Juwelz; Cornett, B.). R2 1-10 Alcoa 32 Anderson, Kelan rush for 1 yard to the ALCOA31 (Scales, Juwelz). 2-9 2-9 Alcoa 31 Lamb, Martez pass incomplete to Usher, Elijah. 3-9 3-9 Alcoa 31 Lamb, Martez pass intercepted by Dubose, Demauri at the ALCOA33 (Owens, Eli). 4-11 4-11 Alcoa 33 Lamb, Martez pass intercepted by Dubose, Demauri at the ALCOA26, Dubose, Demauri return 39 yards to the ENASH35 (Anderson, Kelan). ####################################		
 B.). 1-10 Alcoa 32 Anderson, Kelan rush for 1 yard to the ALCOA31 (Scales, Juwelz). 2-9 Alcoa 31 Lamb, Martez pass incomplete to Usher, Elijah. 3-9 Alcoa 31 Anderson, Kelan rush for loss of 2 yards to the ALCOA33 (Owens, Eli). 4-11 Alcoa 31 Anderson, Kelan rush for loss of 2 yards to the ALCOA33 (Owens, Eli). 4-11 Alcoa 31 Lamb, Martez pass intercepted by Dubose, Demauri at the ALCOA26, Dubose, Demauri return 39 yards to the ENASH35 (Anderson, Kelan). <i>B plays. 26 yards, 2:22</i> ALCOA drive start at 06:21. 1-10 Enash 35 Graf, Eli pass incomplete to Owens, Eli. 2-10 Enash 35 Graf, Eli pass incomplete to Owens, Eli for 11 yards to the ENASH31 (Curry, Tion:Anderson, D.). 3-6 Enash 11 Graf, Eli pass complete to Owens, Eli for 11 yards to the ENASH9, 1ST DOWN ALCOA (Bell, P3 Lance:Caruthers, I.). 1-6 Enash 09 Graf, Eli pass incomplete to Cannon, Luke. 2-6 Enash 09 PENALTY ENASH encroachment (Lawson, Tyrik) 5 yards to the ENASH4. 2-6 Enash 04 Graf, Eli pass complete to Winton Jr., B. for 4 yards to the ENASH4. 2-6 Enash 04 Graf, Eli pass complete to Winton Jr., B. for 4 yards to the ENASH4. 2-6 Enash 04 Graf, Eli pass complete to Winton Jr., B. for 4 yards to the ENASH4. 2-7 Lauderback, B. kick attempt good. EXECUTE Execution Execution		R2
 2-9 Alcoa 31 Lamb, Martez pass incomplete to Usher, Elijah. 3-9 Alcoa 31 Anderson, Kelan rush for loss of 2 yards to the ALCOA33 (Owens, Eli). 4-11 Alcoa 33 Lamb, Martez pass intercepted by Dubose, Demauri at the ALCOA26, Dubose, Demauri return 39 yards to the ENASH35 (Anderson, Kelan). <i>B plays, 26 yards, 2:22</i> ALCOA drive start at 06:21. 1-10 Enash 35 Graf, Eli pass incomplete to Owens, Eli. 2-10 Enash 31 Graf, Eli rush for 11 yards to the ENASH31 (Curry, Tion: Anderson, D.). 3-6 Enash 31 Graf, Eli rush for 11 yards to the ENASH31 (Curry, Tion: Anderson, D.). 1-10 Enash 20 Graf, Eli pass incomplete to Owens, Eli for 11 yards to the ENASH9, 1ST DOWN ALCOA (Bell, P3 Lance: Caruthers, I.). 1-6 Enash 09 Graf, Eli pass incomplete to Cannon, Luke. 2-6 Enash 09 PENALTY ENASH encroachment (Lawson, Tyrik) 5 yards to the ENASH4. 2-6 Enash 04 Graf, Eli rush for no gain to the ENASH4 (Caruthers, I.). 3-6 Enash 04 Graf, Eli pass complete to Winton Jr., B. for 4 yards to the ENASH0, TOUCHDOWN, clock 03:54. 1-6 Enash 03 Lauderback, B. kick attempt good. 2-5 Enash 20 Usher, Elijah rush for 5 yards to the ENASH25 (McClure, Wyatt). 2-5 Enash 20 Usher, Elijah rush for 5 yards to the ALCOA27, fumble forced by Winton Jr., B., fumble R3 by Anderson, Kelan rush for 4 yards to the ALCOA27, fumble forced by Winton Jr., B., fumble R3 hy Anderson, Kelan rush for 7 yards to the ALCOA27, fumble RASH, out-of-bounds. 1-10 Alcoa 12 Fuller Jr., K. rush for 8 yards to the ALCOA2, IST DOWN ENASH, out-of-bounds. 1-10 Alcoa 12 Fuller Jr., K. rush for 8 yards to the ALCOA2, fumble forced by Winton Jr., B.). 2-2 Alcoa 04 Anderson, Kelan rush for 4 yards to the ALCOA2, IST DOWN ENASH, out-of-bounds. 2-2 Alcoa 04 Anderson, Kelan rush for 4 yards to the ALCOA2, ST DOWN ENASH, OUCHDOWN, clock 02:		
 3-9 Alcoa 31 Anderson, Kelan rush for loss of 2 yards to the ALCOA33 (Owens, Eli). 4-11 Alcoa 33 Lamb, Martez pass intercepted by Dubose, Demauri at the ALCOA26, Dubose, Demauri return 39 yards to the ENASH35 (Anderson, Kelan). 8 plays, 26 yards, 2:22 ALCOA drive start at 06:21. 1-10 Enash 35 Graf, Eli pass incomplete to Owens, Eli. 2-10 Enash 35 Cannon, Elijah rush for 4 yards to the ENASH31 (Curry, Tion: Anderson, D.). 3-6 Enash 31 Graf, Eli rush for 11 yards to the ENASH31 (Curry, Tion: Anderson, D.). 1-10 Enash 09 Graf, Eli pass incomplete to Owens, Eli for 11 yards to the ENASH40, IST DOWN ALCOA (Caruthers, I.): Anderson, D.). 1-6 Enash 09 Graf, Eli pass complete to Cannon, Luke. 2-6 Enash 04 Graf, Eli pass incomplete to Cannon, Luke. 2-6 Enash 04 Graf, Eli pass complete to Winton Jr., B. for 4 yards to the ENASH4. 2-6 Enash 04 Graf, Eli pass complete to Winton Jr., B. for 4 yards to the ENASH4. 2-6 Enash 03 Lauderback, B. kick attempt good. Alcoa 14, East Nashville 0 7plays, 35 yards, 2:27 Lauderback, B. kickoff 60 yards to the ENASH0, touchback. EAST NASHVILLE drive start at 03:54. 1-10 Enash 20 Usher, Elijah rush for 5 yards to the ENASH0, touchback. EAST NASHVILLE drive start at 03:54. 1-10 Enash 20 Usher, Elijah rush for 5 yards to the ENASH25 (McClure, Wyatt). 2-5 Enash 25 Anderson, Kelan rush for 48 yards to the ALCOA27, fumble forced by Winton Jr., B., fumble By Anderson, Kelan rush for 8 yards to the ALCOA12, 1ST DOWN ENASH, out-of-bounds. 1-10 Alcoa 22 Fuller Jr., K. rush for 8 yards to the ALCOA12, 1ST DOWN ENASH, out-of-bounds. 1-10 Alcoa 21 Fuller Jr., K. rush for 8 yards to the ALCOA42, McClure, Wyatt). 2-2 Alcoa 04 Anderson, Kelan rush for 4 yards to the ALCOA42, MCClure, Wyatt, Blanke		
 4-11 Alcoa 33 Lamb, Martez pass intercepted by Dubose, Demauri at the ALCOA26, Dubose, Demauri return 39 yards to the ENASH35 (Anderson, Kelan). <i>B plays, 26 yards, 2:22</i> ALCOA drive start at 06:21. 1-10 Enash 35 Graf, Eli pass incomplete to Owens, Eli. 2-10 Enash 31 Graf, Eli rush for 1 yards to the ENASH31 (Curry, Tion: Anderson, D.). 3-6 Enash 31 Graf, Eli pass incomplete to Owens, Eli for 11 yards to the ENASH9, 1ST DOWN ALCOA (Bell, P3 Lance: Caruthers, I.). 1-6 Enash 09 Graf, Eli pass incomplete to Cannon, Luke. 2-6 Enash 09 PENALTY ENASH encroachment (Lawson, Ty'rik) 5 yards to the ENASH4. 2-6 Enash 04 Graf, Eli rush for no gain to the ENASH4 (Caruthers, I.). 3-6 Enash 04 Graf, Eli pass complete to Winton Jr., B. for 4 yards to the ENASH0, TOUCHDOWN, clock 03:54. 1-6 Enash 03 Lauderback, B. kick attempt good. <i>Tolays, 35 yards, 2:27</i> Lauderback, B. kickoff 60 yards to the ENASH20, touchback. EAST NASHVILLE drive start at 03:54. 1-10 Enash 20 Usher, Elijah rush for 5 yards to the ENASH2, for Clure, Wyatt). 2-5 Enash 25 Anderson, Kelan rush for 48 yards to the ALCOA27, fumble forced by Winton Jr., B., fumble by Anderson, Kelan rush for 48 yards to the ALCOA21, ST DOWN ENASH, Out-of-bounds. 1-10 Alcoa 12 Fuller Jr., K. rush for 8 yards to the ALCOA21, ST DOWN ENASH, Out-of-bounds. 1-10 Alcoa 12 Fuller Jr., K. rush for 8 yards to the ALCOA4 (McClure, Wyatt; Blankenship, B.). 2-2 Alcoa 04 Anderson, Kelan rush for 4 yards to the ALCOA0, IST DOWN ENASH, OUCHDOWN, clock 02:28. R5 1-10 Alcoa 12 Fuller Jr., K. rush for 8 yards to the ALCOA4 (McClure, Wyatt; Blankenship, B.). 2-2 Alcoa 04 Anderson, Kelan rush for 4 yards to the ALCOA4, IST DOWN ENASH, OUCHDOWN, clock 02:28. R5 1-10 Alcoa 12 Fuller Jr., K. rush for 8 yards to the ALCOA4 (McClure, Wyatt; Blankenship, B.). 2-2 Alcoa 04 An		
39 yards to the ENASH35 (Anderson, Kelan). <i>B plays, 26 yards, 2:22</i> ALCOA drive start at 06:21. 1-10 Enash 35 Graf, Eli pass incomplete to Owens, Eli. 2-10 Enash 35 Graf, Eli pass incomplete to Owens, Eli. 2-10 Enash 35 Graf, Eli vash for 11 yards to the ENASH31 (Curry, Tion; Anderson, D.). 3-6 Enash 1 Graf, Eli vash for 11 yards to the ENASH20, 1ST DOWN ALCOA (Caruthers, I.; Anderson, D.). 1-0 Enash 20 Graf, Eli pass complete to Owens, Eli for 11 yards to the ENASH9, 1ST DOWN ALCOA (Bell, P3 Lance; Caruthers, I.). 1-6 Enash 09 Graf, Eli pass incomplete to Cannon, Luke. 2-6 Enash 09 PENALTY ENASH encroachment (Lawson, Ty'rik) 5 yards to the ENASH4. 2-6 Enash 04 Graf, Eli rush for no gain to the ENASH4 (Caruthers, I.). 3-6 Enash 04 Graf, Eli pass complete to Winton Jr., B. for 4 yards to the ENASH0, TOUCHDOWN, clock 03:54. 1-6 Enash 03 Lauderback, B. kick attempt good. <i>I clays, 35 yards, 2:27</i> Lauderback, B. kickoff 60 yards to the ENASH0, touchback. EAST NASHVI LLE drive start at 03:54. 1-10 Enash 20 Usher, Elijah rush for 5 yards to the ENASH25 (McClure, Wyatt). 2-5 Enash 25 Anderson, Kelan rush for 48 yards to the ALCOA27, fumble forced by Winton Jr., B., fumble R3 by Anderson, Kelan rush for 10 yards to the ALCOA27, 1ST DOWN ENASH, out-of-bounds. 1-10 Alcoa 12 Fuller Jr., K. rush for 10 yards to the ALCOA4 (McClure, Wyatt) Blankenship, B.). 2-2 Alcoa 04 Anderson, Kelan rush for 4 yards to the ALCOA4, IST DOWN ENASH, OUCHDOWN, clock 02:28. R5 1-10 Alcoa 12 Fuller Jr., K. rush for 4 yards to the ALCOA4, IST DOWN ENASH, TOUCHDOWN, clock 02:28. R5 1-10 Alcoa 12 Fuller Jr., K. rush for 4 yards to the ALCOA4, IST DOWN ENASH, TOUCHDOWN, clock 02:28. R5 1-6 Alcoa 03 Kapoor-Aguilar kick attempt good.		
ALCOA drive start at 06:21. 1-10 Enash 35 Graf, Eli pass incomplete to Owens, Eli. 2-10 Enash 35 Cannon, Elijah rush for 4 yards to the ENASH31 (Curry, Tion; Anderson, D.). 3-6 Enash 31 Graf, Eli rush for 11 yards to the ENASH20, 1ST DOWN ALCOA (Caruthers, I.; Anderson, D.). 1-10 Enash 20 Graf, Eli pass complete to Owens, Eli for 11 yards to the ENASH9, 1ST DOWN ALCOA (Bell, Lance; Caruthers, I.). 1-G Enash 09 Graf, Eli pass incomplete to Cannon, Luke. 2-G Enash 09 PENALTY ENASH encroachment (Lawson, Ty'rik) 5 yards to the ENASH4. 2-G Enash 04 Graf, Eli pass complete to Winton Jr., B. for 4 yards to the ENASH0, TOUCHDOWN, clock 03:54. 1-G Enash 03 Lauderback, B. kick attempt good.		
1-10 Enash 35 Graf, Eli pass incomplete to Owens, Eli. 2-10 Enash 35 Cannon, Elijah rush for 4 yards to the ENASH31 (Curry, Tion; Anderson, D.). R2 3-6 Enash 31 Graf, Eli rush for 11 yards to the ENASH20, 1ST DOWN ALCOA (Caruthers, I.; Anderson, D.). R2 1-10 Enash 02 Graf, Eli pass complete to Owens, Eli for 11 yards to the ENASH9, 1ST DOWN ALCOA (Bell, P3 Lance; Caruthers, I.). 1-6 Enash 09 Graf, Eli pass incomplete to Cannon, Luke. PENALTY ENASH encroachment (Lawson, Ty'rik) 5 yards to the ENASH4. 2-6 Enash 04 Graf, Eli rush for no gain to the ENASH4 (Caruthers, I.). 3-6 Enash 04 Graf, Eli pass complete to Winton Jr., B. for 4 yards to the ENASH0, TOUCHDOWN, clock 03:54. 1-6 Enash 03 Lauderback, B. kick attempt good. Palays, 35 yards, 2:27 Lauderback, B. kickoff 60 yards to the ENASH0, touchback. EAST NASHVILLE drive start at 03:54. 1-10 Enash 25 Anderson, Kelan rush for 48 yards to the ALCOA27, fumble forced by Winton Jr., B., fumble py Anderson, Kelan rush for 48 yards to the ALCOA27, fumble forced by Winton Jr., B.). R3 1-10 Alcoa 12 Fuller Jr., K. rush for 10 yards to the ALCOA27, IST DOWN ENASH, Winton Jr., B.). R4 1-10 Anderson, Kelan rush for 48 yards to		
2-10 Enash 35 Cannon, Elijah rush for 4 yards to the ENASH31 (Curry, Tion; Anderson, D.). 3-6 Enash 31 Graf, Eli rush for 11 yards to the ENASH20, 1ST DOWN ALCOA (Caruthers, I.; Anderson, D.). R2 1-10 Enash 20 Graf, Eli pass complete to Owens, Eli for 11 yards to the ENASH9, 1ST DOWN ALCOA (Bell, Lance; Caruthers, I.). P3 1-6 Enash 09 Graf, Eli pass incomplete to Cannon, Luke. P3 2-6 Enash 09 PENALTY ENASH encroachment (Lawson, Ty'rik) 5 yards to the ENASH4. P3 2-6 Enash 04 Graf, Eli pass complete to Vinton Jr., B. for 4 yards to the ENASH0, TOUCHDOWN, clock 03:54. P3 1-6 Enash 03 Lauderback, B. kick attempt good. Palays, 35 yards, 2:27 Lauderback, B. kick off 60 yards to the ENASH25 (McClure, Wyatt). 2-5 Enash 25 Anderson, Kelan rush for 4 yards to the ALCOA27, fumble forced by Winton Jr., B., fumble by Anderson, Kelan rush for 48 yards to the ALCOA27, fumble forced by Winton Jr., B., fumble by Anderson, Kelan rush for 10 yards to the ALCOA12, 1ST DOWN ENASH, out-of-bounds. R4 1-10 Alcoa 12 Fuller Jr., K. rush for 10 yards to the ALCOA12, 1ST DOWN ENASH, out-of-bounds. R4 1-10 Alcoa 12 Fuller Jr., K. rush for 10 yards to the ALCOA12, 1ST DOWN ENASH, OUCHDOWN, clock 02:28. R5 1-10 <t< td=""><td></td><td></td></t<>		
3-6 Enash 31 Graf, Eli rush for 11 yards to the ENASH20, 1ST DOWN ALCOA (Caruthers, I.; Anderson, D.). R2 1-10 Enash 20 Graf, Eli pass complete to Owens, Eli for 11 yards to the ENASH9, 1ST DOWN ALCOA (Bell, Lance; Caruthers, I.). P3 1-G Enash 09 Graf, Eli pass incomplete to Cannon, Luke. P3 2-G Enash 09 PENALTY ENASH encroachment (Lawson, Ty'rik) 5 yards to the ENASH4. P3 2-G Enash 04 Graf, Eli rush for no gain to the ENASH4 (Caruthers, I.). 3-G 3-G Enash 04 Graf, Eli rush for no gain to the ENASH4 (Caruthers, I.). 3-G 3-G Enash 04 Graf, Eli pass complete to Winton Jr., B. for 4 yards to the ENASH0, TOUCHDOWN, clock 03:54. 1-G Enash 03 Lauderback, B. kick attempt good. <i>Talages 35 yards, 2:27</i> Lauderback, B. kickoff 60 yards to the ENASH25 (McClure, Wyatt). 2-5 Enash 20 Usher, Elijah rush for 5 yards to the ALCOA27, fumble forced by Winton Jr., B., fumble by Anderson, Kelan rush for 10 yards to the ALCOA12, 1ST DOWN ENASH (Winton Jr., B.). R4 1-10 Alcoa 12 Fuller Jr., K. rush for 10 yards to the ALCOA12, 1ST DOWN ENASH (Winton Jr., B.). R4 1-10 Alcoa 12 Fuller Jr., K. rush for 10 yards to the ALCOA12, 1ST DOWN ENASH, Winton Jr		
Lance; Caruthers, 1.). 1-G Enash 09 Graf, Eli pass incomplete to Cannon, Luke. 2-G Enash 09 PENALTY ENASH encroachment (Lawson, Ty'rik) 5 yards to the ENASH4. 2-G Enash 04 Graf, Eli rush for no gain to the ENASH4 (Caruthers, I.). 3-G Enash 04 Graf, Eli pass complete to Winton Jr., B. for 4 yards to the ENASH0, TOUCHDOWN, clock 03:54. 1-G Enash 03 Lauderback, B. kick attempt qood.	3-6 Enash 31 Graf, Eli rush for 11 yards to the ENASH20, 1ST DOWN ALCOA (Caruthers, I.; Anderson, D.).	
1-G Enash 09 Graf, Eli pass incomplete to Cannon, Luke. 2-G Enash 09 PENALTY ENASH encroachment (Lawson, Ty'rik) 5 yards to the ENASH4. 2-G Enash 04 Graf, Eli rush for no gain to the ENASH4 (Caruthers, I.). 3-G Enash 04 Graf, Eli pass complete to Winton Jr., B. for 4 yards to the ENASH0, TOUCHDOWN, clock 03:54. 1-G Enash 03 Lauderback, B. kick attempt good. Lauderback, B. kick attempt good. Lauderback, B. kickoff 60 yards to the ENASH0, touchback. EAST NASHVILLE drive start at 03:54. 1-10 Enash 20 Usher, Elijah rush for 5 yards to the ENASH25 (McClure, Wyatt). 2-5 Enash 25 Anderson, Kelan rush for 48 yards to the ALCOA27, fumble forced by Winton Jr., B., fumble R3 by Anderson, Kelan recovered by ENASH TEAM at ALCOA22, 1ST DOWN ENASH, out-of-bounds. R4 1-10 Alcoa 12 Fuller Jr., K. rush for 8 yards to the ALCOA12, 1ST DOWN ENASH (Winton Jr., B.). R4 1-10 Alcoa 20 Fuller Jr., K. rush for 8 yards to the ALCOA0, 1ST DOWN ENASH, TOUCHDOWN, clock 02:28. R5 1-G Alcoa 03 Kapoor-Aguilar kick attempt good. R5		P3
2-G Enash 09 PENALTY ENASH encroachment (Lawson, Ty'rik) 5 yards to the ENASH4. 2-G Enash 04 Graf, Eli rush for no gain to the ENASH4 (Caruthers, I.). 3-G Enash 04 Graf, Eli pass complete to Winton Jr., B. for 4 yards to the ENASH0, TOUCHDOWN, clock 03:54. 1-G Enash 03 Lauderback, B. kick attempt good. Alcoa 14, East Nashville 0 7 plays, 35 yards, 2:27 Lauderback, B. kickoff 60 yards to the ENASH0, touchback. EAST NASHVILLE drive start at 03:54. 1-10 Enash 20 Usher, Elijah rush for 5 yards to the ENASH25 (McClure, Wyatt). 2-5 Enash 25 Anderson, Kelan rush for 48 yards to the ALCOA27, fumble forced by Winton Jr., B., fumble R3 by Anderson, Kelan rush for 10 yards to the ALCOA12, 1ST DOWN ENASH (Winton Jr., B.). R4 1-10 Alcoa 12 Fuller Jr., K. rush for 10 yards to the ALCOA12, NDWN ENASH, OUCHDOWN, clock 02:28. R5 1-6 Alcoa 03 Kapoor-Aguilar kick attempt good. R5		
3-G Enash 04 Graf, Eli pass complete to Winton Jr., B. for 4 yards to the ENASHO, TOUCHDOWN, clock 03:54. 1-G Enash 03 Lauderback, B. kick attempt good. <i>Alcoa</i> 14, East Nashville 0 <i>T plays, 35 yards, 2:27</i> Lauderback, B. kickoff 60 yards to the ENASH0, touchback. EAST NASHVILLE drive start at 03:54. 1-10 Enash 20 Usher, Elijah rush for 5 yards to the ENASH25 (McClure, Wyatt). 2-5 Enash 25 Anderson, Kelan rush for 48 yards to the ALCOA27, fumble forced by Winton Jr., B., fumble by Anderson, Kelan recovered by ENASH TEAM at ALCOA22, 1ST DOWN ENASH, out-of-bounds. R3 1-10 Alcoa 12 Fuller Jr., K. rush for 10 yards to the ALCOA12, 1ST DOWN ENASH (Winton Jr., B.). R4 1-10 Alcoa 12 Fuller Jr., K. rush for 4 yards to the ALCOA4 (McClure, Wyatt; Blankenship, B.). R4 1-10 Alcoa 03 Kapoor-Aguilar kick attempt good. R5		
03:54. 1-G Enash 03 Lauderback, B. kick attempt good. Alcoa 14, East Nashville 0 <i>7 plays, 35 yards, 2:27</i> Lauderback, B. kickoff 60 yards to the ENASH0, touchback. EAST NASHVILLE drive start at 03:54. 1-10 Enash 20 Usher, Elijah rush for 5 yards to the ENASH25 (McClure, Wyatt). 2-5 Enash 25 Anderson, Kelan rush for 48 yards to the ALCOA27, fumble forced by Winton Jr., B., fumble R3 by Anderson, Kelan rush for 10 yards to the ALCOA12, 1ST DOWN ENASH, out-of-bounds. 1-10 Alcoa 22 Fuller Jr., K. rush for 10 yards to the ALCOA4 (McClure, Wyatt; Blankenship, B.). 2-2 Alcoa 04 Anderson, Kelan rush for 4 yards to the ALCOA0, 1ST DOWN ENASH, TOUCHDOWN, clock 02:28. R5 1-G Alcoa 03 Kapoor-Aguilar kick attempt good. Alcoa 14, East Nashville 7		
1-G Enash 03 Lauderback, B. kick attempt good. Alcoa 14, East Nashville 0 7 plays, 35 yards, 2:27 Lauderback, B. kickoff 60 yards to the ENASH0, touchback. EAST NASHVILLE drive start at 03:54. 1-10 Enash 20 Usher, Elijah rush for 5 yards to the ENASH25 (McClure, Wyatt). 2-5 Enash 25 Anderson, Kelan rush for 48 yards to the ALCOA27, fumble forced by Winton Jr., B., fumble R3 by Anderson, Kelan recovered by ENASH TEAM at ALCOA22, 1ST DOWN ENASH, out-of-bounds. R4 1-10 Alcoa 12 Fuller Jr., K. rush for 10 yards to the ALCOA12, 1ST DOWN ENASH (Winton Jr., B.). R4 1-10 Alcoa 12 Fuller Jr., K. rush for 8 yards to the ALCOA0, 1ST DOWN ENASH, TOUCHDOWN, clock 02:28. R5 1-G Alcoa 03 Kapoor-Aguilar kick attempt good. R14, East Nashville 7		
Alcoa 14, East Nashville 0 7 plays, 35 yards, 2:27 Lauderback, B. kickoff 60 yards to the ENASH0, touchback. EAST NASHVILLE drive start at 03:54. 1-10 Enash 20 Usher, Elijah rush for 5 yards to the ENASH25 (McClure, Wyatt). 2-5 Enash 25 Anderson, Kelan rush for 48 yards to the ALCOA27, fumble forced by Winton Jr., B., fumble R3 by Anderson, Kelan recovered by ENASH TEAM at ALCOA22, 1ST DOWN ENASH, out-of-bounds. 1-10 Alcoa 12 Fuller Jr., K. rush for 10 yards to the ALCOA12, 1ST DOWN ENASH (Winton Jr., B.). R4 1-10 Alcoa 12 Fuller Jr., K. rush for 8 yards to the ALCOA4 (McClure, Wyatt; Blankenship, B.). R4 2-2 Alcoa 04 Anderson, Kelan rush for 4 yards to the ALCOA0, 1ST DOWN ENASH, TOUCHDOWN, clock 02: 28. R5 1-G Alcoa 03 Kapoor-Aguilar kick attempt good. Alcoa 14, East Nashville 7		
Lauderback, B. kickoff 60 yards to the ENASH0, touchback. EAST NASHVILLE drive start at 03:54. 1-10 Enash 20 Usher, Elijah rush for 5 yards to the ENASH25 (McClure, Wyatt). 2-5 Enash 25 Anderson, Kelan rush for 48 yards to the ALCOA27, fumble forced by Winton Jr., B., fumble R3 by Anderson, Kelan recovered by ENASH TEAM at ALCOA22, 1ST DOWN ENASH, out-of-bounds. 1-10 Alcoa 22 Fuller Jr., K. rush for 10 yards to the ALCOA12, 1ST DOWN ENASH (Winton Jr., B.). R4 1-10 Alcoa 12 Fuller Jr., K. rush for 8 yards to the ALCOA4 (McClure, Wyatt; Blankenship, B.). 2-2 Alcoa 04 Anderson, Kelan rush for 4 yards to the ALCOA0, 1ST DOWN ENASH, TOUCHDOWN, clock 02:28. R5 1-G Alcoa 03 Kapoor-Aguilar kick attempt good. Alcoa 14, East Nashville 7		
EAST NASHVILLE drive start at 03:54. 1-10 Enash 20 2-5 Enash 25 Anderson, Kelan rush for 48 yards to the ALCOA27, fumble forced by Winton Jr., B., fumble Prilier Jr., K. rush for 10 yards to the ALCOA12, 1ST DOWN ENASH (Winton Jr., B.). Prilier Jr., K. rush for 10 yards to the ALCOA4 (McClure, Wyatt; Blankenship, B.). Prilier Jr., K. rush for 4 yards to the ALCOA0, 1ST DOWN ENASH, TOUCHDOWN, clock 02:28. Prilier Jr., K. rush for 4 yards to the ALCOA0, 1ST DOWN ENASH, TOUCHDOWN, clock 02:28. Prilier Jr., K. rush for 4 yards to the ALCOA0, 1ST DOWN ENASH, TOUCHDOWN, clock 02:28.		-
1-10Enash 20Usher, Elijah rush for 5 yards to the ENASH25 (McClure, Wyatt).R32-5Enash 25Anderson, Kelan rush for 48 yards to the ALCOA27, fumble forced by Winton Jr., B., fumbleR3by Anderson, Kelan recovered by ENASH TEAM at ALCOA22, 1ST DOWN ENASH, out-of-bounds.R41-10Alcoa 22Fuller Jr., K. rush for 10 yards to the ALCOA12, 1ST DOWN ENASH (Winton Jr., B.).R41-10Alcoa 12Fuller Jr., K. rush for 8 yards to the ALCOA4 (McClure, Wyatt; Blankenship, B.).R42-2Alcoa 04Anderson, Kelan rush for 4 yards to the ALCOA0, 1ST DOWN ENASH, TOUCHDOWN, clock 02: 28.R51-GAlcoa 03Kapoor-Aguilar kick attempt good.Alcoa 14, East Nashville 7		
2-5Enash 25Anderson, Kelan rush for 48 yards to the ALCOA27, fumble forced by Winton Jr., B., fumbleR3 by Anderson, Kelan recovered by ENASH TEAM at ALCOA22, 1ST DOWN ENASH, out-of-bounds.1-10Alcoa 22Fuller Jr., K. rush for 10 yards to the ALCOA12, 1ST DOWN ENASH (Winton Jr., B.).R41-10Alcoa 12Fuller Jr., K. rush for 8 yards to the ALCOA4 (McClure, Wyatt; Blankenship, B.).R42-2Alcoa 04Anderson, Kelan rush for 4 yards to the ALCOA0, 1ST DOWN ENASH, TOUCHDOWN, clock 02: 28.R51-GAlcoa 03Kapoor-Aguilar kick attempt good.Alcoa 14, East Nashville 7		
1-10 Alcoa 22 Fuller Jr., K. rush for 10 yards to the ALCOA12, 1ST DOWN ENASH (Winton Jr., B.). R4 1-10 Alcoa 12 Fuller Jr., K. rush for 8 yards to the ALCOA4 (McClure, Wyatt; Blankenship, B.). R4 2-2 Alcoa 04 Anderson, Kelan rush for 4 yards to the ALCOA0, 1ST DOWN ENASH, TOUCHDOWN, clock 02:28. R5 1-G Alcoa 03 Kapoor-Aguilar kick attempt good. Alcoa 14, East Nashville 7	2-5 Enash 25 Anderson, Kelan rush for 48 yards to the ALCOA27, fumble forced by Winton Jr., B., fumble	R3
1-10 Alcoa 12 Fuller Jr., K. rush for 8 yards to the ALCOA4 (McClure, Wyatt; Blankenship, B.). 2-2 Alcoa 04 Anderson, Kelan rush for 4 yards to the ALCOA0, 1ST DOWN ENASH, TOUCHDOWN, clock 02:28. R5 1-G Alcoa 03 Kapoor-Aguilar kick attempt good. R5 Alcoa 14, East Nashville 7	5	5.4
2-2 Alcoa 04 Anderson, Kelan rush for 4 yards to the ALCOA0, 1ST DOWN ENASH, TOUCHDOWN, clock 02:28. R5 1-G Alcoa 03 Kapoor-Aguilar kick attempt good. R5 Alcoa 14, East Nashville 7		R4
1-G Alcoa 03 Kapoor-Aguilar kick attempt good. Alcoa 14, East Nashville 7		R5
	1-G Alcoa 03 Kapoor-Aguilar kick attempt good.	
Komisar, J. kickoff 27 yards to the ALCOA33, Blankenship, B. return 1 yards to the	<i>5 plays, 80 yards, 1:33</i> Komisar, 1. kickoff 27 yards to the ALCOA33, Blankenshin, B. return 1 yards to the	
ALCOA34 (Ceasar, Andrew; Anderson, D.).		
ALCOA drive start at 02:21.	ALCOA drive start at 02:21.	
1-10 Alcoa 34 Timeout East Nashville, clock 02:21.		
1-10 Alcoa 34 Scales, Juwelz rush for 4 yards to the ALCOA38 (Houston, Jordan). 2-6 Alcoa 38 Cannon, Elijah rush for 8 yards to the ALCOA46, 1ST DOWN ALCOA (Trotter, D.). R4		D1
1-10 Alcoa 46 Cannon, Elijah rush for 5 yards to the ENASH49 (Curry, Tion; Boyce, Raeshawn).		Κ4
2-5 Enash 49 Graf, Eli sacked for loss of 1 yard to the 50 yardline (Curry, Tion; Bolling, Malik).	2-5 Enash 49 Graf, Eli sacked for loss of 1 yard to the 50 yardline (Curry, Tion; Bolling, Malik).	
END OF 1st QUARTER: Alcoa 14, East Nashville 7	END OF 1st QUARTER: Alcoa 14, East Nashville 7	



Play-by-Play Summary (1st quarter) East Nashville vs Alcoa (Dec 1, 2023 at Chattanooga, TN)



		Time		1st Downs		Conversions					
Quarter Summary	Score	Poss	R	Р	Х	Т	3rd	4th	Rushing	Passing	Penalties
East Nashville	7	05:14	5	0	Ŭ	-	10	0-1	12-104	0-4-2-0	1-5
Alcoa	14	06:39	2	2	0	4	2-3	0-0	9-38	3-6-0-30	0-0



Quickie Statistics (1st quarter) East Nashville vs Alcoa (Dec 1, 2023 at Chattanooga, TN)



		ENASH	ALCOA
	Score	7	14
	FIRST DOWNS	5	4
	RUSHES-YARDS (NET)	12-104	9-38
	PASSING YDS (NET)	0	30
	Passes Att-Comp-Int	4-0-2	6-3-0
	TOTAL OFFENSE PLAYS-YAR	DS 16-104	15-68
	Fumble Returns-Yards	0-0	0-0
	Punt Returns-Yards	0-0	0-0
	Kickoff Returns-Yards	1-13	2-11
	Interception Returns-Yards	0-0	2-82
	Punts (Number-Avg)	0-0.0	1-20.0
	Fumbles-Lost	1-0	0-0
	Penalties-Yards	1-5	0-0
	Possession Time	05:14	06:39
	Third-Down Conversions	1 of 3	2 of 3
	Fourth-Down Conversions	0 of 1	0 of 0
East Nashville		Alcoa	
Rushing	No. Gain Loss Net TD Lg Avg	Rushing	No. Gain Loss Net TD Lg Avg
Anderson, Kelan	5 65 2 63 1 48 12.6	Cannon, Elijah	5 24 0 24 0 8 4.8
Johnson, Keith	3 22 0 22 0 17 7.3	Graf, Eli	3 11 1 10 0 11 3.3
Fuller Jr., K.	2 18 0 18 0 10 9.0 1 5 0 5 0 5 5.0	Scales, Juwelz	1 4 0 4 0 4 4.0
Usher, Elijah	1 5 0 5 0 5 5.0		
Passing	C-A-I Yds TD Long Sack	Passing	C-A-I Yds TD Long Sack
Lamb, Martez	0-4-2 0 0 0 1	Graf, Eli	3-6-0 30 1 15 1
Receiving	No. Yards TD Long	Receiving	No. Yards TD Long
		Owens, Eli	2 26 0 15
		Winton Jr., B.	1 4 1 4
Punting	No. Yds Avg Long In20 TB	Punting	No. Yds Avg Long In20 TB
		Graf, Eli	1 20 20.0 20 0 0
Punt Returns	No. Yards TD Long	Punt Returns	No. Yards TD Long
	No. Taras ib Long		No. Taras Tb Long
Kick Returns	No. Yards TD Long	Kick Returns	No. Yards TD Long
Anderson, Kelan	1 13 0 13	Blankenship, B.	1 1 0 1
		Winton Jr., B.	1 10 0 10
Tackles	UA-A Total Sacks TFL	Tackles	UA-A Total Sacks TFL
Caruthers, I.	1-2 2.0 0.0 0.0	McClure, Wyatt	2-2 3.0 0.0 0.0
Anderson, Kelan	1-1 1.5 0.0 0.0	Winton Jr., B.	2-0 2.0 0.0 0.0
Bolling, Malik	0-3 1.5 0.5 0.5	Blankenship, B.	1-2 2.0 0.0 0.0
Anderson, D.	0-3 1.5 0.0 0.0	Scales, Juwelz	1-1 1.5 0.0 0.0
	Secring Diav		N7 11
Otr Time	Scoring Play ALCOA - Jones, Micah 43 yd interception	n raturn (Laudarhaa	V-H
1st 08:50 03:54	ALCOA - Jones, Mican 43 yo Interception ALCOA - Winton Jr., B. 4 yo pass from (
03:34	ENASH - Anderson, Kelan 4 yd run (Kap		
02.20	LINASTI - ANUEISUN, KEIAN 4 YU TUN (KAL	Juui - Ayullal Kick), J	-00 1.35 / - 14



Play-by-Play Summary (2nd quarter) East Nashville vs Alcoa (Dec 1, 2023 at Chattanooga, TN)



	art of 2nd quarter, clock 12:00. af, Eli pass complete to Cannon, Elijah for 50 yards to the ENASH0, 1ST DOWN ALCOA,	P5
	UCHDOWN, clock 11:45.	15
	uderback, B. kick attempt good.	
	Alcoa 21, East Nashville 7	
	<i>5 plays, 66 yards, 2:36</i> uderback, B. kickoff 60 yards to the ENASH0, touchback.	
EAST NASHVILLE drive sta		
	Martez pass incomplete to Woodard, E	
2-10 Enash 20 Anderse	on, Kelan rush for 2 yards to the ENASH22 (Blankenship, B.; Cornett, B.).	
	TY ENASH false start 5 yards to the ENASH17.	
	on, Kelan rush for 2 yards to the ENASH19 (Scales, Juwelz; Owens, Eli). -Aguilar punt 32 yards to the ALCOA49, downed.	
4-11 LIIASII 19 Kapuul	-Agunar punt 32 yards to the ALCOA49, downed. 3 plays, minus 1 yard, 1:24	
ALCOA drive start at 10:21	, 5	
	nnon, Elijah rush for 3 yards to the ENASH48 (Houston, Jordan).	
	nnon, Elijah rush for 3 yards to the ENASH45 (Caruthers, I.; Bolling, Malik).	
	af, Eli pass complete to Owens, Eli for 1 yard to the ENASH44, out-of-bounds (Anderson,	
D.) 4-3 Enash 44 Gra). af, Eli pass complete to Owens, Eli for 24 yards to the ENASH20, 1ST DOWN ALCOA	P6
	orton, Antoni; Anderson, D.).	10
•	af, Eli pass incomplete to Winton Jr., B	
	nnon, Elijah rush for 4 yards to the ENASH16 (Caruthers, I.).	
	af, Eli rush for 9 yards to the ENASH7, 1ST DOWN ALCOA (Boyce, Raeshawn).	R7
	nnon, Elijah rush for loss of 2 yards to the ENASH9 (McGlothen, L.).	
	af, Eli rush for loss of 3 yards to the ENASH12 (McGlothen, L.;Boyce, Raeshawn). af, Eli pass complete to Blankenship, B. for 12 yards to the ENASH0, TOUCHDOWN, clock	
	NALTY ENASH encroachment declined.	
1-G Enash 03 Lau	uderback, B. kick attempt good.	
	Alcoa 28, East Nashville 7	
	<i>10 plays, 51 yards, 3:40</i> uderback, B. kickoff 60 yards to the ENASH0, touchback, PENALTY ENASH illegal block 10	
	rds to the ENASH10, 1st and 10, ENASH ball on ENASH10.	
EAST NASHVILLE drive sta		
1-10 Enash 10 Anderso	on, Kelan rush for 3 yards to the ENASH13 (Bogan, Kaden; Cornett, B.).	
	Martez pass incomplete to Woodard, E. (Cornett, B.).	
	on, Kelan rush for no gain to the ENASH13 (Winton Jr., B.; Owens, Eli).	
	-Aguilar punt 22 yards to the ENASH35, downed, PENALTY ENASH personal foul 15 yards ENASH20, 1st and 10, ALCOA ball on ENASH20.	
to the L	<i>3 plays, 3 yards, 1:29</i>	
ALCOA drive start at 05:12	, 5 5	
1-10 Enash 20 Gra	af, Eli pass complete to Winton Jr., B. for 7 yards to the ENASH13 (Bolling, Malik).	
	af, Eli pass complete to Owens, Eli for 6 yards to the ENASH7 (Trotter, D.; Caruthers,	
	, PENALTY ALCOA illegal motion 5 yards to the ENASH18, NO PLAY.	
	af, Eli pass incomplete to Winton Jr., B. (Morton, Antoni). neout Alcoa, clock 04:27.	
	af, Eli rush for 11 yards to the ENASH7 (Trotter, D.), PENALTY ALCOA holding 10 yards	
	the ENASH28, NO PLAY.	
3-18 Enash 28 Gra	af, Eli pass complete to Duggan, Brennen for 17 yards to the ENASH11.	
	nnon, Elijah rush for 2 yards to the ENASH9, 1ST DOWN ALCOA (Bolling, Malik; Lawson,	R8
	'rik). NALTY ENACH energeskreget (Heusten, Jerden) E verde te the ENACH4	
	NALTY ENASH encroachment (Houston, Jordan) 5 yards to the ENASH4. af, Eli rush for 4 yards to the ENASH0, TOUCHDOWN, clock 02:27.	
	uderback, B. kick attempt good.	
	Alcoa 35, East Nashville 7	
	5 plays, 20 yards, 2:55	
	uderback, B. kickoff 58 yards to the ENASH2, Fuller Jr., K. return 27 yards to the	
	ASH29 (Winton Jr., B.; Dubose, Demauri).	
EAST NASHVILLE drive sta		
	on, Kelan rush for 5 yards to the ENASH34 (Jones, Micah). Martez pass incomplete to Fuller Jr., K	
	on, Kelan rush for 4 yards to the ENASH38 (McClure, Wyatt).	
	it East Nashville, clock 00:57.	
4-1 Enash 38 Lamb, I	Martez rush for 3 yards to the ENASH41, 1ST DOWN ENASH (McClure, Wyatt; Owens, Eli).	R6
	Martez pass incomplete to Woodard, E. (Dubose, Demauri).	
	Elijah rush for loss of 3 yards to the ENASH38 (McCord, Joe).	
End of	half, clock 00:00.	



Play-by-Play Summary (2nd quarter) East Nashville vs Alcoa (Dec 1, 2023 at Chattanooga, TN)



END OF 2nd QUARTER: Alcoa 35, East Nashville 7												
Quarter Summary	Score	Time Poss	R	1st D P	owns X	с Т	Conve 3rd	rsions 4th	Rushing	Passing	Penalties	_
East Nashville Alcoa	0 21	05:10 06:50	1 2	0 2	0 0	1 4	0-3 3-5	1-1 2-2	8-16 8-20	0-4-0-0 6-8-0-111	4-35 2-15	-



Quickie Statistics (Halftime) East Nashville vs Alcoa (Dec 1, 2023 at Chattanooga, TN)



	ENASH	ALCOA						
Score	7	35						
FIRST DOWNS	6	8						
RUSHES-YARDS (NET)	20-120	17-58						
PASSING YDS (NET)	0	141						
Passes Att-Comp-Int	8-0-2	14-9-0						
TOTAL OFFENSE PLAYS-YAR	DS 28-120	31-199						
Fumble Returns-Yards	0-0	0-0						
Punt Returns-Yards	0-0	0-0						
Kickoff Returns-Yards	2-40	2-11						
Interception Returns-Yards	0-0	2-82						
Punts (Number-Avg)	2-27.0	1-20.0						
Fumbles-Lost	1-0	0-0						
Penalties-Yards	5-40	2-15						
Possession Time	10:24	13:29						
Third-Down Conversions	1 of 6	5 of 8						
Fourth-Down Conversions	1 of 2	2 of 2						
East Nashville	Alcoa							
Rushing No. Gain Loss Net TD Lg Avg	Rushing	No. Gain Loss Net TD Lg Avg						
Anderson, Kelan 11 81 2 79 1 48 7.2	Cannon, Elijah	10 36 2 34 0 8 3.4						
Johnson, Keith 3 22 0 22 0 17 7.3	Graf, Eli	6 24 4 20 1 11 3.3						
Fuller Jr., K. 2 18 0 18 0 10 9.0	Scales, Juwelz	1 4 0 4 0 4 4.0						
Usher, Elijah 2 5 3 2 0 5 1.0								
Passing C-A-I Yds TD Long Sack	Passing	C-A-I Yds TD Long Sack						
PassingC-A-IYdsTDLongSackLamb, Martez0-8-2001	Graf, Eli	9-14-0 141 3 50 1						
Receiving No. Yards TD Long	Receiving	No. Yards TD Long						
Receiving No. Talus TD Long	Owens, Eli	4 51 0 24						
	Winton Jr., B.	2 11 1 7						
	Cannon, Elijah	1 50 1 50						
	Duggan, Brennen	1 17 0 17						
Punting No. Yds Avg Long In20 TB	Dupting	No. Vdc Ava Long Lo20 TR						
Punting No. Yds Avg Long In20 TB Kapoor-Aguilar 2 54 27.0 32 0 0	<u>Punting</u> Graf, Eli	No. Yds Avg Long In20 TB 1 20 20.0 20 0 0						
Punt Returns No. Yards TD Long	Punt Returns	No. Yards TD Long						
Kick Returns No. Yards TD Long	Kick Returns	No. Yards TD Long						
Fuller Jr., K. 1 27 0 27	Blankenship, B.	1 1 0 1						
Anderson, Kelan 1 13 0 13	Winton Jr., B.	1 10 0 10						
Tackles UA-A Total Sacks TFL	Tackles	UA-A Total Sacks TFL						
Caruthers, I. 2-3 3.5 0.0 0.0	McClure, Wyatt	3-3 4.5 0.0 0.0						
Bolling, Malik 1-5 3.5 0.5 0.5	Winton Jr., B.	2-2 3.0 0.0 0.0						
Anderson, D. 1-4 3.0 0.0 0.0	Blankenship, B.	1-3 2.5 0.0 0.0						
Houston, Jordan 2-0 2.0 0.0 0.0	Owens, Eli	1-3 2.5 0.0 1.0						
		V-H						
	Scoring Play							
	ALCOA - Jones, Micah 43 yd interception return (Lauderback, B. kick) 0 ALCOA - Winton Jr., B. 4 yd pass from Graf, Eli (Lauderback, B. kick), 7-35 2:27 0							
	ENASH - Anderson, Kelan 4 yd run (Kapoor-Aguilar kick), 5-80 1:33 ALCOA - Cannon, Elijah 50 yd pass from Graf, Eli (Lauderback, B. kick), 5-66 2:36							
	ALCOA - Blankenship, B. 12 yd pass from Graf, Eli (Lauderback, B. kick), 10-51 3:40							
02:27 ALCOA - Graf, Eli 4 yd run (Lauderback,) 7 - 28 7 - 35						



Play-by-Play Summary (3rd quarter) East Nashville vs Alcoa (Dec 1, 2023 at Chattanooga, TN)



Start of 3rd quarter, clock 12:00. 3-13 Enash 38 ALCOA ball on ALCOA40. 3-13 Alcoa 40 ALCOA ball on ALCOA40.					
	Lauderback, B. kickoff 40 yards to the ENASH20, touchback.				
	drive start at 12:00.				
1-10 Enash 20 2-10 Enash 20	Anderson, Kelan rush for no gain to the ENASH20 (Owens, Eli;Cornett, B.). Lamb, Martez pass complete to Houston, Jordan for 7 yards to the ENASH27 (Blankenship, B.).				
3-3 Enash 27 1-10 Enash 32	Anderson, Kelan rush for 5 yards to the ENASH32, 1ST DOWN ENASH (McClure, Wyatt). Anderson, Kelan rush for 8 yards to the ENASH40 (McClure, Wyatt).	R7			
2-2 Enash 40	Anderson, Kelan rush for 5 yards to the ENASH45, 1ST DOWN ENASH (McClure, Wyatt).	R8			
1-10 Enash 45					
	fumble by Lamb, Martez recovered by ALCOA McCord, Joe at 50 yardline, McCord, Joe for 30				
	yards to the ENASH20 (Lamb, Martez).				
	6 plays, 30 yards, 2:36				
	at 09:24, ALCOA ball on ENASH20.	50			
1-10 Enash		R9			
1-G Enash 2-G Enash					
1-G Enash					
	Alcoa 42, East Nashville 7				
3 plays, 20 yards, 0:55					
	Lauderback, B. kickoff 60 yards to the ENASH0, touchback.				
EAST NASHVILLE	drive start at 08:29.				
1-10 Enash 20	Anderson, Kelan rush for 7 yards to the ENASH27 (Jones, Micah;Duggan, Brennen).				
2-3 Enash 27	Anderson, Kelan rush for 5 yards to the ENASH32, 1ST DOWN ENASH (Bogan, Kaden).	R9			
1-10 Enash 32	Lamb, Martez rush for 5 yards to the ENASH37 (Scales, Juwelz).				
2-5 Enash 37	Fuller Jr., K. rush for 6 yards to the ENASH43, 1ST DOWN ENASH (Jones, Micah; Duggan, Brennen).	R10			
1-10 Enash 43	Lamb, Martez rush for 1 yard to the ENASH44 (Cannon, Elijah;Blankenship, B.).				
2-9 Enash 44	Anderson, Kelan rush for 6 yards to the 50 yardline (Cannon, Elijah).				
3-3 Enash 50	Anderson, Kelan rush for 16 yards to the ALCOA34, 1ST DOWN ENASH (Jones, Micah).	R11			
1-10 Alcoa 34	Anderson, Kelan rush for 1 yard to the ALCOA33 (Cannon, Elijah).				
2-9 Alcoa 33	Lamb, Martez pass complete to Lanier, D. for loss of 2 yards to the ALCOA35 (Dubose, Demauri).				
3-11 Alcoa 35	Fuller Jr., K. rush for 6 yards to the ALCOA29 (Jones, Micah).				
4-5 Alcoa 29	Fuller Jr., K. rush for loss of 7 yards to the ALCOA36 (Cannon, Elijah), PENALTY ENASH face mask, NO PLAY.				
4-5 Alcoa 29	Anderson, Kelan rush for 18 yards to the ALCOA11, 1ST DOWN ENASH (Blankenship, B.).	R12			
1-10 Alcoa 11	Covington, D rush for no gain to the ALCOA11 (Duggan, Brennen).				
	END OF 3rd QUARTER: Alcoa 42, East Nashville 7				

		Time		1st D	owns	5	Conver	sions			
Quarter Summary	Score	Poss	R	Р	Х	Т	3rd	4th	Rushing	Passing	Penalties
East Nashville	0	11:05	6	0	0	6	1-1	0-0	16-94	2-2-0-5	0-0
Alcoa	7	00:55	1	0	0	1	0-0	0-0	3-20	0-0-0-0	0-0



Quickie Statistics (3rd quarter) East Nashville vs Alcoa (Dec 1, 2023 at Chattanooga, TN)



		ENASH	ALCOA
	Score	1	42
	FIRST DOWNS	12	9
	RUSHES-YARDS (NET)	36-214	20-78
	PASSING YDS (NET)	5	141
	Passes Att-Comp-Int	10-2-2	14-9-0
	TOTAL OFFENSE PLAYS-YAR		34-219
	Fumble Returns-Yards	0-0	1-30
	Punt Returns-Yards	0-0	0-0
	Kickoff Returns-Yards	2-40	2-11
	Interception Returns-Yards	0-0	2-82
	Punts (Number-Avg)	2-27.0	1-20.0
	Fumbles-Lost	2-1	0-0
	Penalties-Yards	5-40	2-15
	Possession Time	19:12	16:41
	Third-Down Conversions	3 of 9	5 of 8
	Fourth-Down Conversions	2 of 3	2 of 2
East Nashville		Alcoa	
Rushing	No. Gain Loss Net TD Lg Avg	Rushing	No. Gain Loss Net TD Lg Avg
Anderson, Kelan	21 152 2 150 1 48 7.1	Cannon, Elijah	10 36 2 34 0 8 3.4
Fuller Jr., K.	4 30 0 30 0 10 7.5	Scales, Juwelz	4 24 0 24 1 15 6.0
Johnson, Keith	3 22 0 22 0 17 7.3 5 14 4 10 0 5 2.0	Graf, Eli	6 24 4 20 1 11 3.3
Lamb, Martez	5 14 4 10 0 5 2.0		
Passing	C-A-I Yds TD Long Sack	Passing	C-A-I Yds TD Long Sack
Lamb, Martez	2-10-2 5 0 7 1	Graf, Eli	9-14-0 141 3 50 1
Dessiving	No Varda TD Larg	Dessiving	No Vordo TD Lorg
<u>Receiving</u> Houston, Jordan	<u>No. Yards TD Long</u> 1 7 0 7	<u>Receiving</u> Owens, Eli	No. Yards TD Long 4 51 0 24
Lanier, D.	1 -2 0 0	Winton Jr., B.	4 51 0 24 2 11 1 7
Edition, D.		Cannon, Elijah	1 50 1 50
		Duggan, Brennen	1 17 0 17
		33	
Punting	No. Yds Avg Long In20 TB	Punting	No. Yds Avg Long In20 TB
Kapoor-Aguilar	2 54 27.0 32 0 0	Graf, Eli	1 20 20.0 20 0 0
Punt Returns	No. Yards TD Long	Punt Returns	No. Yards TD Long
Funt Returns	No. Tarus TD Long	Funt Keturns	No: Tarus TD Long
Kick Returns	No. Yards TD Long	Kick Returns	No. Yards TD Long
Fuller Jr., K.	1 27 0 27	Blankenship, B.	1 1 0 1
Anderson, Kelan	1 13 0 13	Winton Jr., B.	1 10 0 10
Taaklaa	LIA A Total Socks TEL	Tookloo	LIA A Total Socka TEL
Tackles Caruthers, I.	UA-A Total Sacks TFL 2-3 3.5 0.0 0.0	<u>Tackles</u> McClure, Wyatt	UA-A Total Sacks TFL 6-3 7.5 0.0 0.0
Bolling, Malik	1-5 3.5 0.5 0.5	Blankenship, B.	3-4 5.0 0.0 0.0
Anderson, D.	1-4 3.0 0.0 0.0	Duggan, Brennen	3-2 4.0 1.0 1.0
Houston, Jordan	2-0 2.0 0.0 0.0	Jones, Micah	3-2 4.0 0.0 0.0
Qtr Time	Scoring Play		V-H
1st 08:50	ALCOA - Jones, Micah 43 yd interceptio		
03:54	ALCOA - Winton Jr., B. 4 yd pass from (
02:28	ENASH - Anderson, Kelan 4 yd run (Kap		
2nd 11:45 06:41	ALCOA - Cannon, Elijah 50 yd pass from Graf, Eli (Lau ALCOA - Blankenship, B. 12 yd pass from Graf, Eli (La		.0 7 - 21 0 7 - 28
02:27	ALCOA - Biankenship, B. 12 yu pass holin Giai, Eli (La ALCOA - Graf, Eli 4 yd run (Lauderback		
3rd 08:29	ALCOA - Scales, Juwelz 2 yd run (Lauderback		
			· · · · · · · · · · · · · · · · · · ·



Play-by-Play Summary (4th quarter) East Nashville vs Alcoa (Dec 1, 2023 at Chattanooga, TN)



2-10 Alcoa 11 Start of 4th quarter, clock 12:00. 2-10 Alcoa 11 Covington, D pass complete to Lanier, D. for 11 yards to the ALCOA0, 1ST DOWN ENASH, TOUCHDOWN, clock 11:53. 1-G Alcoa 03 Kapoor-Aquilar kick attempt good. Alcoa 42, East Nashville 14 <i>13 plays, 80 yards, 8:39</i> Komisar, J. kickoff 20 yards to the ALCOA40, on-side kick, recovered by ALCOA Gossett, Reed on ALCOA40.	P13
2-10 Alcoa 11 Covington, D pass complete to Lanier, D. for 11 yards to the ALCOA0, 1ST DOWN ENASH, TOUCHDOWN, clock 11:53. 1-G Alcoa 03 Kapoor-Aquilar kick attempt good. Alcoa 42, East Nashville 14 <i>13 plays, 80 yards, 8:39</i> Komisar, J. kickoff 20 yards to the ALCOA40, on-side kick, recovered by ALCOA Gossett,	P13
TOUCHDOWN, clock 11:53. 1-G Alcoa 03 Kapoor-Aquilar kick attempt good. Alcoa 42, East Nashville 14 <i>13 plays, 80 yards, 8:39</i> Komisar, J. kickoff 20 yards to the ALCOA40, on-side kick, recovered by ALCOA Gossett,	
1-G Alcoa 03 Kapoor-Aguilar kick attempt good. Alcoa 42, East Nashville 14 13 plays, 80 yards, 8:39 Komisar, J. kickoff 20 yards to the ALCOA40, on-side kick, recovered by ALCOA Gossett,	
Alcoa 42, East Nashville 14 <i>13 plays, 80 yards, 8:39</i> Komisar, J. kickoff 20 yards to the ALCOA40, on-side kick, recovered by ALCOA Gossett,	
<i>13 plays, 80 yards, 8:39</i> Komisar, J. kickoff 20 yards to the ALCOA40, on-side kick, recovered by ALCOA Gossett,	
Reed on ALCOA40	
ALCOA drive start at 11:50.	
1-10 Alcoa 40 Duggan, Brennen rush for 1 yard to the ALCOA41 (Houston, Jordan; Usher, Elijah).	
2-9 Alcoa 41 Scales, Juwelz rush for 3 yards to the ALCOA44 (Bolling, Malik; Lawson, Ty'rik).	
3-6 Alcoa 44 Graf, Eli pass intercepted by Morton, Antoni at the ENASH30, Morton, Antoni return 0	
yards to the ENASH30, PENALTY ALCOA personal foul 15 yards to the ENASH45, 1st and 10,	
ENASH ball on ENASH45.	
<i>3 plays, 4 yards, 1:35</i>	
EAST NASHVILLE drive start at 10:15. 1-10 Enash 45 Usher, Elijah rush for 1 yard to the ENASH46 (Owens, Eli).	
2-9 Enash 46 Anderson, Kelan rush for no gain to the ENASH46 (McClure, Wyatt).	
3-9 Enash 46 Anderson, Kelan rush for 2 yards to the ENASH48 (Blankenship, B.; Cornett, B.).	
4-7 Enash 48 Houston, Jordan rush for loss of 1 yard to the ENASH47 (McClure, Wyatt; Turner, Jamir).	
4 plays, 2 yards, 1:56	
ALCOA drive start at 08:19.	
1-10 Enash 47 Cannon, Elijah rush for loss of 4 yards to the ALCOA49 (Bell, Lance).	
2-14 Alcoa 49 Scales, Juwelz rush for 5 yards to the ENASH46 (McGlothen, L.).	
3-9 Enash 46 PENALTY ALCOA false start 5 yards to the ALCOA49.	
3-14 Alcoa 49 Graf, Eli pass complete to Scales, Juwelz for 10 yards to the ENASH41 (Lawson, Ty'rik).	
4-4 Enash 41 PENALTY ENASH encroachment (Houston, Jordan) 5 yards to the ENASH36, 1ST DOWN ALCOA.	X10
1-10 Enash 36 Scales, Juwelz rush for 3 yards to the ENASH33 (Houston, Jordan).	
2-7 Enash 33 Cannon, Elijah rush for loss of 3 yards to the ENASH36 (Curry, Tion).	
3-10 Enash 36 PENALTY ALCOA false start 5 yards to the ENASH41.	
3-15 Enash 41 Graf, Eli pass incomplete to Owens, Eli (Trotter, D.).	
4-15 Enash 41 Graf, Eli punt 40 yards to the ENASH1, downed.	
<i>6 plays, 6 yards, 4:47</i> EAST NASHVILLE drive start at 03:32.	
1-10 Enash 01 Anderson, Kelan rush for 99 yards to the ALCOAO, 1ST DOWN ENASH, TOUCHDOWN, clock 03:16.	R14
1-G Alcoa 03 Kapoor-Aquilar kick attempt failed.	1114
Alcoa 42, East Nashville 20	
1 play, 99 yards, 0:23	
Komisar, J. kickoff 55 yards to the ALCOA5, Cannon, Elijah return 5 yards to the ALCOA10	
Komisar, J. kickoff 55 yards to the ALCOA5, Cannon, Elijah return 5 yards to the ALCOA10 (Komisar, J.; Williams, Keyon).	
Komisar, J. kickoff 55 yards to the ALCOA5, Cannon, Elijah return 5 yards to the ALCOA10 (Komisar, J.; Williams, Keyon). ALCOA drive start at 03:09.	
(Komisar, J.; Williams, Keyon).	
(Komisar, J.; Williams, Keyon). ALCOA drive start at 03:09. 1-10 Alcoa 10 Cannon, Elijah rush for 4 yards to the ALCOA14 (Bolling, Malik). 2-6 Alcoa 14 Cannon, Elijah rush for 4 yards to the ALCOA18 (McGlothen, L.; Lawson, Ty'rik).	
(Komisar, J.; Williams, Keyon). ALCOA drive start at 03:09. 1-10 Alcoa 10 Cannon, Elijah rush for 4 yards to the ALCOA14 (Bolling, Malik).	
(Komisar, J.; Williams, Keyon). ALCOA drive start at 03:09. 1-10 Alcoa 10 Cannon, Elijah rush for 4 yards to the ALCOA14 (Bolling, Malik). 2-6 Alcoa 14 Cannon, Elijah rush for 4 yards to the ALCOA18 (McGlothen, L.; Lawson, Ty'rik). 3-2 Alcoa 18 Cannon, Elijah rush for no gain to the ALCOA18 (McGlothen, L.; Anderson, D.). 4-2 Alcoa 18 Timeout East Nashville, clock 01:10.	
(Komisar, J.; Williams, Keyon). ALCOA drive start at 03:09. 1-10 Alcoa 10 Cannon, Elijah rush for 4 yards to the ALCOA14 (Bolling, Malik). 2-6 Alcoa 14 Cannon, Elijah rush for 4 yards to the ALCOA18 (McGlothen, L.; Lawson, Ty'rik). 3-2 Alcoa 18 Cannon, Elijah rush for no gain to the ALCOA18 (McGlothen, L.; Anderson, D.). 4-2 Alcoa 18 Timeout East Nashville, clock 01:10. 4-2 Alcoa 18 Graf, Eli punt 26 yards to the ALCOA44, Usher, Elijah return 13 yards to the ALCOA31	
(Komisar, J.; Williams, Keyon). ALCOA drive start at 03:09. 1-10 Alcoa 10 Cannon, Elijah rush for 4 yards to the ALCOA14 (Bolling, Malik). 2-6 Alcoa 14 Cannon, Elijah rush for 4 yards to the ALCOA18 (McGlothen, L.; Lawson, Ty'rik). 3-2 Alcoa 18 Cannon, Elijah rush for no gain to the ALCOA18 (McGlothen, L.; Anderson, D.). 4-2 Alcoa 18 Timeout East Nashville, clock 01:10. 4-2 Alcoa 18 Graf, Eli punt 26 yards to the ALCOA44, Usher, Elijah return 13 yards to the ALCOA31 (McCourt, Rhyin).	
(Komisar, J.; Williams, Keyon). ALCOA drive start at 03:09. 1-10 Alcoa 10 Cannon, Elijah rush for 4 yards to the ALCOA14 (Bolling, Malik). 2-6 Alcoa 14 Cannon, Elijah rush for 4 yards to the ALCOA18 (McGlothen, L.; Lawson, Ty'rik). 3-2 Alcoa 18 Cannon, Elijah rush for no gain to the ALCOA18 (McGlothen, L.; Anderson, D.). 4-2 Alcoa 18 Timeout East Nashville, clock 01:10. 4-2 Alcoa 18 Graf, Eli punt 26 yards to the ALCOA44, Usher, Elijah return 13 yards to the ALCOA31 (McCourt, Rhyin). <i>3 plays, 8 yards, 2:12</i>	
(Komisar, J.; Williams, Keyon). ALCOA drive start at 03:09. 1-10 Alcoa 10 Cannon, Elijah rush for 4 yards to the ALCOA14 (Bolling, Malik). 2-6 Alcoa 14 Cannon, Elijah rush for 4 yards to the ALCOA18 (McGlothen, L.; Lawson, Ty'rik). 3-2 Alcoa 18 Cannon, Elijah rush for no gain to the ALCOA18 (McGlothen, L.; Anderson, D.). 4-2 Alcoa 18 Timeout East Nashville, clock 01:10. 4-2 Alcoa 18 Graf, Eli punt 26 yards to the ALCOA44, Usher, Elijah return 13 yards to the ALCOA31 (McCourt, Rhyin). <i>3 plays, 8 yards, 2:12</i> EAST NASHVI LLE drive start at 00:57.	
(Komisar, J.; Williams, Keyon). ALCOA drive start at 03:09. 1-10 Alcoa 10 Cannon, Elijah rush for 4 yards to the ALCOA14 (Bolling, Malik). 2-6 Alcoa 14 Cannon, Elijah rush for 4 yards to the ALCOA18 (McGlothen, L.; Lawson, Ty'rik). 3-2 Alcoa 18 Cannon, Elijah rush for no gain to the ALCOA18 (McGlothen, L.; Anderson, D.). 4-2 Alcoa 18 Timeout East Nashville, clock 01:10. 4-2 Alcoa 18 Graf, Eli punt 26 yards to the ALCOA44, Usher, Elijah return 13 yards to the ALCOA31 (McCourt, Rhyin). 3 plays, 8 yards, 2:12 EAST NASHVILLE drive start at 00:57. 1-10 Alcoa 31 Covington, D sacked for loss of 8 yards to the ALCOA39 (McCord, Joe).	
(Komisar, J.; Williams, Keyon). ALCOA drive start at 03:09. 1-10 Alcoa 10 Cannon, Elijah rush for 4 yards to the ALCOA14 (Bolling, Malik). 2-6 Alcoa 14 Cannon, Elijah rush for 4 yards to the ALCOA18 (McGlothen, L.; Lawson, Ty'rik). 3-2 Alcoa 18 Cannon, Elijah rush for no gain to the ALCOA18 (McGlothen, L.; Anderson, D.). 4-2 Alcoa 18 Timeout East Nashville, clock 01:10. 4-2 Alcoa 18 Graf, Eli punt 26 yards to the ALCOA44, Usher, Elijah return 13 yards to the ALCOA31 (McCourt, Rhyin). 3 plays, 8 yards, 2:12 EAST NASHVILLE drive start at 00:57. 1-10 Alcoa 31 Covington, D sacked for loss of 8 yards to the ALCOA39 (McCord, Joe). 2-18 Alcoa 39 Anderson, Kelan rush for 7 yards to the ALCOA32 (McClure, Wyatt; Blankenship, B.).	
(Komisar, J.; Williams, Keyon). ALCOA drive start at 03:09. 1-10 Alcoa 10 Cannon, Elijah rush for 4 yards to the ALCOA14 (Bolling, Malik). 2-6 Alcoa 14 Cannon, Elijah rush for 4 yards to the ALCOA18 (McGlothen, L.; Lawson, Ty'rik). 3-2 Alcoa 18 Cannon, Elijah rush for no gain to the ALCOA18 (McGlothen, L.; Anderson, D.). 4-2 Alcoa 18 Timeout East Nashville, clock 01:10. 4-2 Alcoa 18 Graf, Eli punt 26 yards to the ALCOA44, Usher, Elijah return 13 yards to the ALCOA31 (McCourt, Rhyin). <i>3 plays, 8 yards, 2:12</i> EAST NASHVILLE drive start at 00:57. 1-10 Alcoa 31 Covington, D sacked for loss of 8 yards to the ALCOA39 (McCord, Joe). 2-18 Alcoa 39 Anderson, Kelan rush for 7 yards to the ALCOA32 (McClure, Wyatt; Blankenship, B.). End of game, clock 00:00.	
(Komisar, J.; Williams, Keyon). ALCOA drive start at 03:09. 1-10 Alcoa 10 Cannon, Elijah rush for 4 yards to the ALCOA14 (Bolling, Malik). 2-6 Alcoa 14 Cannon, Elijah rush for 4 yards to the ALCOA18 (McGlothen, L.; Lawson, Ty'rik). 3-2 Alcoa 18 Cannon, Elijah rush for no gain to the ALCOA18 (McGlothen, L.; Anderson, D.). 4-2 Alcoa 18 Timeout East Nashville, clock 01:10. 4-2 Alcoa 18 Graf, Eli punt 26 yards to the ALCOA44, Usher, Elijah return 13 yards to the ALCOA31 (McCourt, Rhyin). <i>3 plays, 8 yards, 2:12</i> EAST NASHVILLE drive start at 00:57. 1-10 Alcoa 31 Covington, D sacked for loss of 8 yards to the ALCOA39 (McCord, Joe). 2-18 Alcoa 39 Anderson, Kelan rush for 7 yards to the ALCOA32 (McClure, Wyatt; Blankenship, B.). End of game, clock 00:00. <i>2 plays, minus 1 yard, 0:57</i>	
(Komisar, J.; Williams, Keyon). ALCOA drive start at 03:09. 1-10 Alcoa 10 Cannon, Elijah rush for 4 yards to the ALCOA14 (Bolling, Malik). 2-6 Alcoa 14 Cannon, Elijah rush for 4 yards to the ALCOA18 (McGlothen, L.; Lawson, Ty'rik). 3-2 Alcoa 18 Cannon, Elijah rush for no gain to the ALCOA18 (McGlothen, L.; Anderson, D.). 4-2 Alcoa 18 Timeout East Nashville, clock 01:10. 4-2 Alcoa 18 Graf, Eli punt 26 yards to the ALCOA44, Usher, Elijah return 13 yards to the ALCOA31 (McCourt, Rhyin). 3 plays, 8 yards, 2:12 EAST NASHVILLE drive start at 00:57. 1-10 Alcoa 31 Covington, D sacked for loss of 8 yards to the ALCOA39 (McCord, Joe). 2-18 Alcoa 39 Anderson, Kelan rush for 7 yards to the ALCOA32 (McClure, Wyatt; Blankenship, B.). End of game, clock 00:00.	
(Komisar, J.; Williams, Keyon). ALCOA drive start at 03:09. 1-10 Alcoa 10 Cannon, Elijah rush for 4 yards to the ALCOA14 (Bolling, Malik). 2-6 Alcoa 14 Cannon, Elijah rush for 4 yards to the ALCOA18 (McGlothen, L.; Lawson, Ty'rik). 3-2 Alcoa 18 Cannon, Elijah rush for no gain to the ALCOA18 (McGlothen, L.; Anderson, D.). 4-2 Alcoa 18 Timeout East Nashville, clock 01:10. 4-2 Alcoa 18 Graf, Eli punt 26 yards to the ALCOA44, Usher, Elijah return 13 yards to the ALCOA31 (McCourt, Rhyin). 2-18 Alcoa 31 Covington, D sacked for loss of 8 yards to the ALCOA32 (McClure, Wyatt; Blankenship, B.). End of game, clock 00:00. 2-18 Alcoa 42, East Nashville 20 Time 1st Downs Conversions	
(Komisar, J.; Williams, Keyon). ALCOA drive start at 03:09. 1-10 Alcoa 10 Cannon, Elijah rush for 4 yards to the ALCOA14 (Bolling, Malik). 2-6 Alcoa 14 Cannon, Elijah rush for 4 yards to the ALCOA18 (McGlothen, L.; Lawson, Ty'rik). 3-2 Alcoa 18 Cannon, Elijah rush for no gain to the ALCOA18 (McGlothen, L.; Anderson, D.). 4-2 Alcoa 18 Timeout East Nashville, clock 01:10. 4-2 Alcoa 18 Graf, Eli punt 26 yards to the ALCOA44, Usher, Elijah return 13 yards to the ALCOA31 (McCourt, Rhyin). 2-18 Alcoa 31 Covington, D sacked for loss of 8 yards to the ALCOA39 (McCord, Joe). 2-18 Alcoa 39 Anderson, Kelan rush for 7 yards to the ALCOA32 (McClure, Wyatt; Blankenship, B.). End of game, clock 00:00. 2 plays, minus 1 yard, 0:57 FINAL SCORE: Alcoa 42, East Nashville 20 Time 1st Downs Conversions Quarter Summary Score Poss R P X T 3rd 4th Rushing Passing Penalties	
(Komisar, J.; Williams, Keyon). ALCOA drive start at 03:09. 1-10 Alcoa 10 Cannon, Elijah rush for 4 yards to the ALCOA14 (Bolling, Malik). 2-6 Alcoa 14 Cannon, Elijah rush for 4 yards to the ALCOA18 (McGlothen, L.; Lawson, Ty'rik). 3-2 Alcoa 18 Cannon, Elijah rush for no gain to the ALCOA18 (McGlothen, L.; Anderson, D.). 4-2 Alcoa 18 Timeout East Nashville, clock 01:10. 4-2 Alcoa 18 Graf, Eli punt 26 yards to the ALCOA44, Usher, Elijah return 13 yards to the ALCOA31 (McCourt, Rhyin). 2-18 Alcoa 31 Covington, D sacked for loss of 8 yards to the ALCOA32 (McClure, Wyatt; Blankenship, B.). End of game, clock 00:00. 2-18 Alcoa 42, East Nashville 20 Time 1st Downs Conversions	



03:16

Quickie Statistics (4th quarter) East Nashville vs Alcoa (Dec 1, 2023 at Chattanooga, TN)



20 - 42

	ENASH ALCOA
Score	20 42
FIRST DOWNS	14 10
RUSHES-YARDS (NET)	43-314 29-91
PASSING YDS (NET)	16 151
Passes Att-Comp-Int	11-3-2 17-10-1
TOTAL OFFENSE PLAYS-YA	RDS 54-330 46-242
Fumble Returns-Yards	0-0 1-30
Punt Returns-Yards	1-13 0-0
Kickoff Returns-Yards	2-40 3-16
Interception Returns-Yards	1-0 2-82
Punts (Number-Avg)	2-27.0 3-28.7
Fumbles-Lost	2-1 0-0
Penalties-Yards	6-45 5-40
Possession Time	22:38 25:15
Third-Down Conversions	3 of 10 5 of 12
Fourth-Down Conversions	2 of 4 2 of 2
East Nashville	Alcoa
Rushing No. Gain Loss Net TD Lg Avg	Rushing No. Gain Loss Net TD Lg Avg
Anderson, Kelan 25 260 2 258 2 99 10.3	Scales, Juwelz 7 35 0 35 1 15 5.0
Fuller Jr., K. 4 30 0 30 0 10 7.5	Cannon, Elijah 15 44 9 35 0 8 2.3
Johnson, Keith 3 22 0 22 0 17 7.3	Graf, Eli 6 24 4 20 1 11 3.3
Lamb, Martez 5 14 4 10 0 5 2.0	Duggan, Brennen 1 1 0 1 0 1 1.0
Passing C-A-I Yds TD Long Sack	Passing C-A-I Yds TD Long Sack
Lamb, Martez 2-10-2 5 0 7 1	Graf, Eli 10-17-1 151 3 50 1
Covington, D 1-1-0 11 1 11 1	
Dessiving No Vards TD Long	Dessiving No Vards TD Long
Receiving No. Yards TD Long Lanier, D. 2 9 1 11	Receiving No. Yards TD Long Owens, Eli 4 51 0 24
Houston, Jordan 1 7 0 7	Winton Jr., B. 2 11 1 7
	Cannon, Elijah 1 50 1 50
	Duggan, Brennen 1 17 0 17
Punting No. Yds Avg Long In20 TB	Punting No. Yds Avg Long In20 TB
Kapoor-Aguilar 2 54 27.0 32 0 0	Graf, Eli 3 86 28.7 40 1 0
Punt Returns No. Yards TD Long	Punt Returns No. Yards TD Long
Usher, Elijah 1 13 0 13	
Kick Poturns No. Vards TD Long	Kick Returns No. Yards TD Long
<u>Kick Returns No. Yards TD Long</u> Anderson, Kelan 1 13 0 13	
Fuller Jr., K. 1 27 0 27	Blankenship, B. 1 1 0 1 Cannon, Elijah 1 5 0 5
121021	
Tackles UA-A Total Sacks TFL	Tackles UA-A Total Sacks TFL
Bolling, Malik 2-6 5.0 0.5 0.5	McClure, Wyatt 7-5 9.5 0.0 0.5
Houston, Jordan 3-1 3.5 0.0 0.0	Blankenship, B. 3-6 6.0 0.0 0.0
Caruthers, I. 2-3 3.5 0.0 0.0	Jones, Micah 3-2 4.0 0.0 0.0
McGlothen, L. 2-3 3.5 0.0 1.5	Duggan, Brennen 3-2 4.0 1.0 1.0
Otr Time Scoring Play	V-H
1st 08:50 ALCOA - Jones, Micah 43 yd intercepti	
	Graf, Eli (Lauderback, B. kick), 7-35 2:27 0 - 14
02:28 ENASH - Anderson, Kelan 4 yd run (Ka	
2nd 11:45 ALCOA - Cannon, Elijah 50 yd pass from Graf, Eli (La	
06: 41 ALCOA - Blankenship, B. 12 yd pass from Graf, Eli (L	
02:27 ALCOA - Graf, Eli 4 yd run (Lauderbac	
3rd 08:29 ALCOA - Scales, Juwelz 2 yd run (Lauc	
4th 11:53 ENASH - Lanier, D. 11 yd pass from Covington, D (Ka	

ENASH - Anderson, Kelan 99 yd run (Kapoor-Aguilar kick failed), 1-99 0:23



Quickie Statistics (Final) East Nashville vs Alcoa (Dec 1, 2023 at Chattanooga, TN)



	Score	ENASH 20	ALCOA 42
	FIRST DOWNS	14	10
	RUSHES-YARDS (NET)	43-314	29-91
	PASSING YDS (NET)	16	151
	Passes Att-Comp-Int	11-3-2	17-10-1
	TOTAL OFFENSE PLAYS-YARI	DS 54-330	46-242
	Fumble Returns-Yards	0-0	1-30
	Punt Returns-Yards	1-13	0-0
	Kickoff Returns-Yards	2-40	3-16
	Interception Returns-Yards	1-0 2-27.0	2-82 3-28.7
	Punts (Number-Avg) Fumbles-Lost	2-27.0	0-0
	Penalties-Yards	6-45	5-40
	Possession Time	22:28	25:32
	Third-Down Conversions	3 of 10	5 of 12
	Fourth-Down Conversions	2 of 4	2 of 2
	Red-Zone Scores-Chances	2-2	4-4
East Nashville		Alcoa	
Rushing	No. Gain Loss Net TD Lg Avg 25 260 2 258 2 99 10.3	Rushing	No. Gain Loss Net TD Lg Avg 7 35 0 35 1 15 5.0
Anderson, Kelan Fuller Jr., K.	25 260 2 258 2 99 10.3 4 30 0 30 0 10 7.5	Scales, Juwelz Cannon, Elijah	7 35 0 35 1 15 5.0 15 44 9 35 0 8 2.3
Johnson, Keith	3 22 0 22 0 17 7.3	Graf, Eli	6 24 4 20 1 11 3.3
Lamb, Martez	5 14 4 10 0 5 2.0	Duggan, Brennen	1 1 0 1 0 1 1.0
<u>Passing</u> Lamb, Martez	<u>C-A-I Yds TD Long Sack</u> 2-10-2 5 0 7 1	<u>Passing</u> Graf, Eli	<u>C-A-I Yds TD Long Sack</u> 10-17-1 151 3 50 1
Covington, D	1-1-0 11 1 11 1	Gial, Ell	10-17-1 151 3 50 1
eeringten, e			
Receiving	No. Yards TD Long	Receiving	No. Yards TD Long
Lanier, D.	2 9 1 11	Owens, Eli	4 51 0 24
Houston, Jordan	1 7 0 7	Winton Jr., B. Cannon, Elijah	2 11 1 7 1 50 1 50
		Duggan, Brennen	1 17 0 17
		Duggan, Dronnon	
Punting	No. Yds Avg Long In20 TB	Punting	No. Yds Avg Long In20 TB
Kapoor-Aguilar	2 54 27.0 32 0 0	Graf, Eli	3 86 28.7 40 1 0
Dunt Doturne	No Varda TD Long	Dunt Doturne	No Varda TD Lang
<u>Punt Returns</u> Usher, Elijah	No. Yards TD Long 1 13 0 13	Punt Returns	No. Yards TD Long
Usher, Enjan	1 13 0 13		
Kick Returns	No. Yards TD Long	Kick Returns	No. Yards TD Long
Anderson, Kelan	1 13 0 13	Blankenship, B.	1 1 0 1
Fuller Jr., K.	1 27 0 27	Cannon, Elijah	1 5 0 5
Tackles	UA-A Total Sacks TFL	Tackles	UA-A Total Sacks TFL
Bolling, Malik	2-6 5.0 0.5 0.5	McClure, Wyatt	7-5 9.5 0.0 0.5
Houston, Jordan	3-1 3.5 0.0 0.0	Blankenship, B.	3-6 6.0 0.0 0.0
Caruthers, I.	2-3 3.5 0.0 0.0	Jones, Micah	3-2 4.0 0.0 0.0
McGlothen, L.	2-3 3.5 0.0 1.5	Duggan, Brennen	3-2 4.0 1.0 1.0
Otr Time	Scoring Play		V-H
1st 08:50	ALCOA - Jones, Micah 43 yd interceptior	n return (Lauderback	(, B. kick) 0 - 7
03:54	ALCOA - Winton Jr., B. 4 yd pass from G	Graf, Eli (Lauderback,	, B. kick), 7-35 2:27 0 - 14
02:28 I	ENASH - Anderson, Kelan 4 yd run (Kap	oor-Aguilar kick), 5-	80 1:26 7 - 14
	ALCOA - Cannon, Elijah 50 yd pass from Graf, Eli (Lauc		7 - 21
	ALCOA - Blankenship, B. 12 yd pass from Graf, Eli (Lau		
	ALCOA - Graf, Eli 4 yd run (Lauderback, ALCOA - Scales, Juwelz 2 yd run (Laude		7 - 35 0:55 7 - 42
	ENASH - Lanier, D. 11 yd pass from Covington, D (Kap		
	ENASH - Anderson, Kelan 99 yd run (Ka		

2022 Class 3A State Football Playoffs

November 4 - December 2, 2022





Notes:

All times are local time. In the first and second rounds the higher seeded team shall be the host school. In the third round and semifinals in even-numbered years the bottom team in each bracket shall be the host team. If two teams from the same region meet in the third round, the team seeded higher in the region standings shall host.



Scoring Summary (Final) TSSAA Blue Cross Bowl Alcoa High School vs East Nashville (Dec. 2, 2022 at Chattanooga, Tenn.)



Alcoa High School (14-1) vs. East Nashville (12-3) Date: Dec. 2, 2022 • Site: Chattanooga, Tenn. • Stadium: Finley Stadium Attendance:

Score by Quarters	1	2	3	4	Total
Alcoa High School	7	24	0	14	45
East Nashville	6	14	6	0	26

Qtr	Time	Scoring Play	V-H
1st	08:34	ENASH - Waters, T. 24 yd run (Lassiter, Tony kick blockd), 7-82 3:26	0 - 6
	01:30	ALCOA - Cannon, Luke 18 yd pass from Lunsford, Zach (Lauderback, B. kick), 4-46 1:30	7 - 6
2nd	07:38	ENASH - Beard, Z. 3 yd run (Beard, Z. rush), 15-80 5:42	7 - 14
	05:43	ALCOA - Harris, Jordan 3 yd run (Lauderback, B. kick), 5-49 1:47	14 - 14
	04:50	ALCOA - Cornett, B. 27 yd interception return (Lauderback, B. kick)	21 - 14
	00:31	ENASH - Beard, Z. 1 yd run (Lassiter, Tony kick blockd), 11-67 4:12	21 - 20
	00:08	ALCOA - Cannon, Luke 11 yd pass from Lunsford, Zach (Lauderback, B. kick), 2-51 0:28	28 - 20
	00:00	ALCOA - Lauderback, B. 23 yd field goal, 1-0 0:03	31 - 20
3rd	03:45	ENASH - Joyner, Bobby 5 yd pass from Beard, Z. (Beard, Z. rush failed), 8-42 3:32	31 - 26
4th	11:32	ALCOA - Cannon, Luke 44 yd pass from Lunsford, Zach (Lauderback, B. kick), 2-44 0:15	38 - 26
	07:36	ALCOA - Harris, Jordan 12 yd run (Lauderback, B. kick), 5-44 2:05	45 - 26

Kickoff time: 11:08 am • End of Game: 1:45 pm • Total elapsed time: 2:37 Officials: Referee: David Long; Umpire: Grady Andrews; Linesman: Jeff Murphy; Line judge: T. Faulkner; Back judge: Ricky Wade; Field judge: Jessie Ashley; Side judge: Kyle Pearson; Center judge: Barry Capps ECO; Temperature: 52 • Wind: W 4 mph • Weather: Cloudy Most outstanding player: Zach Lunsford, Alcoa



Team Statistics (Final) TSSAA Blue Cross Bowl



Alcoa High School vs East Nashville (Dec. 2, 2022 at Chattanooga, Tenn.)

	ALCOA	ENASH
FIRST DOWNS	15	19
Rushing	9	9
Passing	6	7
Penalty	0	3
NET YARDS RUSHING	137	158
Rushing Attempts	27	46
Average Per Rush	5.1	3.4
Rushing Touchdowns	2	3
Yards Gained Rushing	144	193
Yards Lost Rushing	7	35
NET YARDS PASSING	163	154
Completions-Attempts-Int	8-13-0	11-18-1
Average Per Attempt	12.5	8.6
Average Per Completion	20.4	14.0
Passing Touchdowns	3	1
TOTAL OFFENSE YARDS	300	312
Total offense plays	40	64
Average Gain Per Play	7.5	4.9
Fumbles: Number-Lost	1-0	1-1
Penalties: Number-Yards	6-52	5-46
PUNTS-YARDS	4-106	3-57
Average Yards Per Punt	26.5	19.0
Net Yards Per Punt	18.5	19.0
Inside 20	1	0
50+ Yards	0	0
Touchbacks	0	0
Fair catch	0	1
KICKOFFS-YARDS	7-365	5-181
Average Yards Per Kickoff	52.1	36.2
Net Yards Per Kickoff	38.7	25.6
Touchbacks	0	0
Fair Catch Yards	0	0
Punt returns: Number-Yards-TD	0-0-0	1-32-0
Average Per Return	0.0	32.0
Kickoff returns: Number-Yds-TD	5-53-0	7-94-0
Average Per Return	10.6	13.4
Interceptions: Number-Yds-TD	1-27-1	0-0-0
Fumble Returns: Number-Yds-TD	0-0-0	0-0-0
Miscellaneous Yards	0	0
Possession Time	19:25	28:35
1st Quarter	4:55	7:05
2nd Quarter	2:26	9:34
3rd Quarter	7:12	4:48
4th Quarter	4:52	7:08
Third-Down Conversions	2 of 6	4 of 11
Fourth-Down Conversions	0 of 0	2 of 3
Red-Zone Scores-Chances	5-5	3-4
Touchdowns	4-5	3-4
Field goals	1-5	0-4
Sacks By: Number-Yards	4-28	0-0
PAT Kicks	6-6	0-2
Field Goals	1-1	0-0
Points off turnovers	10	0



Individual Statistics (Final) TSSAA Blue Cross Bowl Alcoa High School vs East Nashville (Dec. 2, 2022 at Chattanooga, Tenn.)



Alcoa High School

East Nashville

RushingNo. Gain LossNetTDLgAvgCannon, Elijah13875820226.3Harris, Jordan7440442126.3Barrett, Colby2909064.5Graf, Eli2303031.5Lunsford, Zach312-101-0.3Totals2714471372225.1	RushingNo. Gain LossNetTDLgAvgWaters, T.2012011191305.9Beard, Z.15523492103.3Winstead, Purez5155100102.0Johnson, Keith1404044.0Gordon, IV, F.1202022.0TEAM101-100-1.0Lamb, Martez3025-2500-8.3Totals46193351583303.4
Passing C-A-I Yds TD Long Sack Lunsford, Zach 8-13-0 163 3 44 0 Totals 8-13-0 163 3 44 0	PassingC-A-IYdsTDLongSackBeard, Z.10-17-11081341Lamb, Martez1-1-0460463Totals11-18-11541464
ReceivingNo.YardsTDLongCannon, Luke373344Owens, Eli323011Harris, Jordan140040Cannon, Elijah127027Totals8163344	ReceivingNo. YardsTDLongGordon, IV, F.679034Joyner, Bobby349146Lanier, D.226015Totals11154146
PuntingNo.YdsAvgLongIn20TBHarris, Jordan39632.04210TEAM11010.01000Totals410626.54210	PuntingNo.YdsAvgLongIn20TBLassiter, Tony35719.03500Totals35719.03500
PuntKickoffInterceptReturnsNoYdsLgNoYdsLgStephens, G.0001000Duggan, Brennen0003372500Cornett, B.00001161600Graf, Eli00055325127	PuntKickoffInterceptReturnsNo YdsLgNo YdsLgNo YdsLgBraxton, Jr.132322221600Joyner, Bobby0011313000Robinson, Zhian0001161600Gordon, IV, F.001161600Totals132327942700
Field goals Otr Time Dist Result Lauderback, B. 2nd 00:00 23 yards Good	Field goals Qtr Time Dist Result
<u>Kickoffs</u> <u>No. Yards Avg TB OB</u> Ruiz-Gapillas 7 365 52.1 0 0	<u>Kickoffs No. Yards Avg TB OB</u> Lassiter, Tony 5 181 36.2 0 0
All-purposeRunRcvKRPRIRTotalCannon, Elijah8227000109Harris, Jordan444000084Cannon, Luke07300073Duggan, Brennen00370037	All-purposeRunRcvKRPRIRTotalWaters, T.1190000119Gordon, IV, F.279160097Joyner, Bobby04913062Braxton, Jr.002232054

FUMBLES: Alcoa High School-Owens, Eli 1-0. East Nashville-Robinson, Zhian 1-1.



Defensive Statistics (Final) TSSAA Blue Cross Bowl Alcoa High School vs East Nashville (Dec. 2, 2022 at Chattanooga, Tenn.)



# Alcoa High Schoo	ol Solo	Ast	Total	Sacks-Yds	TFL-Yds	FF	FR-Yds	Int-Yds	BrUp	Blks	QBH
2 Davis, Aaron	6	4	8.0	1.0-3	2.0-5	-	-	-	-	-	-
8 Barrett, Colby	4	7	7.5	-	-	-	-	-	1	-	-
45 McCord, Joe	5	4	7.0	2.0-16	2.0-16	-	-	-	-	-	1
9 Harris, Jordan	6	1	6.5	-	-	-	-	-	2	-	-
18 Duggan, Brennen	3	4	5.0	-	1.0-1	-	-	-	-	-	-
12 Graf, Eli	3	2	4.0	-	0.5-1	-	-	-	2	-	-
1 Bogan, Kaden	2	3	3.5	-	-	-	-	-	-	1	-
5 Scales, Juwelz	1	5	3.5	-	-	-	-	-	-	-	-
54 Long, Riley	1	4	3.0	-	-	-	-	-	-	-	-
33 Shereef, Samir	1	3	2.5	1.0-9	1.5-10	-	-	-	-	-	1
7 Cannon, Elijah	2	0	2.0	-	-	-	-	-	-	-	-
79 Williams, Lance	1	1	1.5	-	-	-	-	-	-	-	-
97 Ruiz-Gapillas	1	0	1.0	-	-	-	-	-	-	-	-
58 McCourt, Rhyin	1	0	1.0	-	-	-	-	-	-	-	-
56 Cornett, B.	1	0	1.0	-	1.0-3	-	-	1-27	-	-	-
82 Hayes, Bryce	0	2	1.0	-	-	-	-	-	-	-	-
16 Stephens, G.	0	0	0.0	-	-	-	1-0	-	-	-	-
44 Owens, Eli	0	0	0.0	-	-	-	-	-	-	1	-
Totals	38	40	58.0	4.0-28	8.0-36	0	1-0	1-27	5	2	2
# East Nashville	Solo	Ast	Total	4.0-28 Sacks-Yds	8.0-36 TFL-Yds		1-0 FR-Yds	1-27 Int-Yds	5 BrUp	2 Blks	2 QBH
<u># East Nashville</u>26 Anderson, Kelan	Solo 3	Ast 6	Total 6.0		TFL-Yds -						QBH -
 <u># East Nashville</u> 26 Anderson, Kelan 22 Ofoegbu, W. 	Solo 3 3	Ast 6 2	<u>Total</u> 6.0 4.0		TFL-Yds	FF - -		Int-Yds		Blks - -	
 <u># East Nashville</u> 26 Anderson, Kelan 22 Ofoegbu, W. 1 Robinson, Zhian 	Solo 3 3 3	Ast 6 2 1	Total 6.0 4.0 3.5	Sacks-Yds -	TFL-Yds -	FF -		Int-Yds			QBH -
 <u># East Nashville</u> 26 Anderson, Kelan 22 Ofoegbu, W. 1 Robinson, Zhian 44 Pointer, Jr. 	Solo 3 3 3 1	Ast 6 2 1 5	Total 6.0 4.0 3.5 3.5	Sacks-Yds -	TFL-Yds - 3.0-4 -	FF - -		Int-Yds	BrUp - - -	Blks - -	QBH -
 # East Nashville 26 Anderson, Kelan 22 Ofoegbu, W. 1 Robinson, Zhian 44 Pointer, Jr. 35 Houston, Jordan 	Solo 3 3 3 1 0	Ast 6 2 1 5 6	Total 6.0 4.0 3.5 3.5 3.0	Sacks-Yds -	TFL-Yds -	FF - -		Int-Yds		Blks - -	QBH -
 # East Nashville 26 Anderson, Kelan 22 Ofoegbu, W. 1 Robinson, Zhian 44 Pointer, Jr. 35 Houston, Jordan 5 Morton, Antoni 	Solo 3 3 1 0 2	Ast 6 2 1 5 6 1	Total 6.0 4.0 3.5 3.5 3.0 2.5	Sacks-Yds -	TFL-Yds - 3.0-4 -	FF - -		Int-Yds	BrUp - - -	Blks - -	QBH -
 # East Nashville 26 Anderson, Kelan 22 Ofoegbu, W. 1 Robinson, Zhian 44 Pointer, Jr. 35 Houston, Jordan 5 Morton, Antoni 7 Usher, Elijah 	Solo 3 3 1 0 2 2	Ast 6 2 1 5 6 1 0	Total 6.0 4.0 3.5 3.5 3.0 2.5 2.0	Sacks-Yds -	TFL-Yds - 3.0-4 -	FF - -		Int-Yds	BrUp - - -	Blks - -	QBH -
 # East Nashville 26 Anderson, Kelan 22 Ofoegbu, W. 1 Robinson, Zhian 44 Pointer, Jr. 35 Houston, Jordan 5 Morton, Antoni 7 Usher, Elijah 15 Greer, L. 	Solo 3 3 1 0 2	Ast 6 2 1 5 6 1	Total 6.0 4.0 3.5 3.5 3.0 2.5 2.0 2.0	Sacks-Yds -	TFL-Yds - 3.0-4 -	FF - -		Int-Yds	BrUp - - -	Blks - -	QBH -
 # East Nashville 26 Anderson, Kelan 22 Ofoegbu, W. 1 Robinson, Zhian 44 Pointer, Jr. 35 Houston, Jordan 5 Morton, Antoni 7 Usher, Elijah 15 Greer, L. 58 Curry, Tion 	Solo 3 3 1 0 2 2	Ast 6 2 1 5 6 1 0	Total 6.0 4.0 3.5 3.5 3.0 2.5 2.0	Sacks-Yds -	TFL-Yds - 3.0-4 -	FF - -		Int-Yds	BrUp - - -	Blks - -	QBH -
 # East Nashville 26 Anderson, Kelan 22 Ofoegbu, W. 1 Robinson, Zhian 44 Pointer, Jr. 35 Houston, Jordan 5 Morton, Antoni 7 Usher, Elijah 15 Greer, L. 58 Curry, Tion 51 Bolling, Malik 	Solo 3 3 1 0 2 2 2 1	Ast 6 2 1 5 6 1 0 2	Total 6.0 4.0 3.5 3.5 3.0 2.5 2.0 2.0	Sacks-Yds -	TFL-Yds - 3.0-4 -	FF - -		Int-Yds	BrUp - - -	Blks - -	QBH -
 # East Nashville 26 Anderson, Kelan 22 Ofoegbu, W. 1 Robinson, Zhian 44 Pointer, Jr. 35 Houston, Jordan 5 Morton, Antoni 7 Usher, Elijah 15 Greer, L. 58 Curry, Tion 	Solo 3 3 1 0 2 2 2 1 1	Ast 6 2 1 5 6 1 0 2 1	Total 6.0 4.0 3.5 3.5 3.0 2.5 2.0 2.0 2.0 1.5	Sacks-Yds -	TFL-Yds - 3.0-4 -	FF - -		Int-Yds	BrUp - - -	Blks - -	QBH -
 # East Nashville 26 Anderson, Kelan 22 Ofoegbu, W. 1 Robinson, Zhian 44 Pointer, Jr. 35 Houston, Jordan 5 Morton, Antoni 7 Usher, Elijah 15 Greer, L. 58 Curry, Tion 51 Bolling, Malik 	Solo 3 3 1 0 2 2 2 1 1 1 0	Ast 6 2 1 5 6 1 0 2 1 3	Total 6.0 4.0 3.5 3.5 3.0 2.5 2.0 2.0 1.5 1.5	Sacks-Yds - - - - - - - - - - - - - - - - - - -	TFL-Yds - 3.0-4 -	FF - -		Int-Yds	BrUp - - -	Blks - -	QBH -
 # East Nashville 26 Anderson, Kelan 22 Ofoegbu, W. 1 Robinson, Zhian 44 Pointer, Jr. 35 Houston, Jordan 5 Morton, Antoni 7 Usher, Elijah 15 Greer, L. 58 Curry, Tion 51 Bolling, Malik 50 Arnold, Anthony 	Solo 3 3 1 0 2 2 2 1 1 1 0 0 0	Ast 6 2 1 5 6 1 0 2 1 3 2	Total 6.0 4.0 3.5 3.5 3.0 2.5 2.0 2.0 1.5 1.5 1.0	Sacks-Yds - - - - - - - - - - - - - - - - - - -	TFL-Yds - 3.0-4 -	FF - -		Int-Yds	BrUp - - -	Blks - -	QBH -
 # East Nashville 26 Anderson, Kelan 22 Ofoegbu, W. 1 Robinson, Zhian 44 Pointer, Jr. 35 Houston, Jordan 5 Morton, Antoni 7 Usher, Elijah 15 Greer, L. 58 Curry, Tion 51 Bolling, Malik 50 Arnold, Anthony 16 Mayes, Frank 20 Burgess, C. 12 Trotter, D. 	Solo 3 3 1 0 2 2 2 2 1 1 1 0 0 0 0	Ast 6 2 1 5 6 1 0 2 1 3 2 2 2	Total 6.0 4.0 3.5 3.0 2.5 2.0 2.0 1.5 1.5 1.0 1.0	Sacks-Yds - - - - - - - - - - - - - - - - - - -	TFL-Yds - 3.0-4 - 1.0-3 - - - - - - - - - - - - - - -	FF - -		Int-Yds	BrUp - - -	Blks - -	QBH -
 # East Nashville 26 Anderson, Kelan 22 Ofoegbu, W. 1 Robinson, Zhian 44 Pointer, Jr. 35 Houston, Jordan 5 Morton, Antoni 7 Usher, Elijah 15 Greer, L. 58 Curry, Tion 51 Bolling, Malik 50 Arnold, Anthony 16 Mayes, Frank 20 Burgess, C. 	Solo 3 3 1 0 2 2 2 1 1 1 0 0 0 0 0 0	Ast 6 2 1 5 6 1 0 2 1 3 2 2 1	Total 6.0 4.0 3.5 3.5 2.0 2.0 2.0 1.5 1.5 1.0 1.0 0.5	Sacks-Yds - - - - - - - - - - - - - - - - - - -	TFL-Yds - 3.0-4 - 1.0-3 - - - - - - - - - - - - - - -	FF - -		Int-Yds	BrUp - - -	Blks - -	QBH -



Drive Chart (By Team) (Final) TSSAA Blue Cross Bowl



Alcoa High School vs East Nashville	(Dec. 2, 2022 at	Chattanooga, Tenn.)
-------------------------------------	------------------	---------------------

			Drive	Started			Drive	e Ended		Consum	ned
Team	Qtr	Spot	Time	Obtai	ined	Spot	Time	How lost		PI - Yds	TOP
ALCOA	1st	A36	08:27	Kicko	off	A48	05:09	Punt		6 - 12	3:18
ALCOA		E46	03:00	Punt		E00	01:30	*TOUCHDOW	/N	4 - 46	1:30.
ALCOA	2nd	E49	07:30	Kicko	off	E00	05:43	*TOUCHDOW	/N	5 - 49	1:47.
ALCOA		E00	04:50	Inter	ception	EOO	04:50	*TOUCHDOW	/N	0 - 0	0:00
ALCOA		A49	00:31	Kicko	off	EOO	00:03	*TOUCHDOW	/N	2 - 51	0:28.
ALCOA		E06	00:03	Fumb	ble	E06	12:00	*FIELD GOAL	-	1 - 0	0:03.
ALCOA	3rd	A03	11:58	Kicko	off	A32	07:17	Punt		8 - 29	4:41
ALCOA		A33	03:37	Kicko	off	A46	01:16	Punt		5 - 13	2:21
ALCOA	4th	E44	11:47	Punt		E00	11:32	*TOUCHDOW	/N	2 - 44	0:15
ALCOA		E44	09:41	Punt		E00	07:36	*TOUCHDOW	/N	5 - 44	2:05.
ALCOA		A33	02:36	Dowr	าร	A30	00:04	Punt		3 - (3)	2:32
				1st	2nd	3rd	l 4th	n 1st	2n	d	
Alco	a Higł	n Scho	ol	Qtr	Qtr	Qtr	. Qtr	- Half	На	lf Total	
Time	e of pos	ssessio	n (04:55	02:26	07:1	2 04:5	62 07:21	12:0	04 19:25	
3rd o	down c	onvers	ions	1-2	0-0	1-3	0-1	1-2	1-4	4 2-6	
Aver	age fie	eld posi	tion	A45	E36	A18	8 A48	B E44	A3	6 A46	
4th d	down c	onvers	ions	0-0	0-0	0-0	0-0	0-0	0-0	0-0	
			Drive	Started			Drive	e Ended		Consum	ned
Team	Qtr	Spot	Time	Obtai	ined	Spot	Time	How lost		PI - Yds	TOP
ENASH	1st	E18	12:00	Kicko	off	A00	08:34	*TOUCHDOW	/N	7 - 82	3:26
ENASH		E15	05:09	Punt		E11	03:00	Punt		4 - (4)	2:09
ENASH		E20	01:20	Kicko	off	A00	07:38	*TOUCHDOW	/N	15 - 80	5:42.
ENASH	2nd	E21	05:37	Kicko	off	E20	04:50	Interception		3 - (1)	0:47
ENASH		E33	04:43	Kicko	off	A00	00:31	*TOUCHDOW	/N	11 - 67	4:12 .
ENASH		E06	00:08	Kicko	off	E06	00:03	Fumble		0 - 0	0:05
ENASH	3rd	A42	07:17	Punt		A00	03:45	*TOUCHDOW	/N	8 - 42	3:32.
ENASH		E44	01:16	Punt		E43	11:47	Punt		3 - (1)	1:29
ENASH	4th	E22	11:24	Kicko	off	E23	09:41	Punt		3 - 1	1:43
ENASH		E29	07:31	Kicko	off	A33	02:36	Downs		9 - 38	4:55.
ENASH		A47	00:04	Punt		A48	00:00	End of half		1 - (1)	0:04
						•					
				1st	2nd	3rd	l 4th	n 1st	2n	d	

	TSt	2nd	3rd	4th	TSt	2nd		
East Nashville	Qtr	Qtr	Qtr	Qtr	Half	Half	Total	
Time of possession	07:05	09:34	04:48	07:08	16:39	11:56	28:35	
3rd down conversions	0-1	2-5	1-1	1-4	2-6	2-5	4-11	
Average field position	E17	E27	A49	E34	E21	E41	E31	
4th down conversions	0-0	2-2	0-0	0-1	2-2	0-1	2-3	



Drive Chart (By Quarter) (Final) TSSAA Blue Cross Bowl Alcoa High School vs East Nashville (Dec. 2, 2022 at Chattanooga, Tenn.)



			Drive St	arted		Drive	e Ended	Consum	ned
Team	Qtr	Spot	Time	Obtained	Spot	Time	How lost	PI - Yds	TOP
ENASH	1st	E18	12:00	Kickoff	A00	08:34	*TOUCHDOWN	7 - 82	3:26
ALCOA		A36	08:27	Kickoff	A48	05:09	Punt	6 - 12	3:18
ENASH		E15	05:09	Punt	E11	03:00	Punt	4 - (4)	2:09
ALCOA		E46	03:00	Punt	E00	01:30	*TOUCHDOWN	4 - 46	1:30.
ENASH		E20	01:20	Kickoff	A00	07:38	*TOUCHDOWN	15 - 80	5:42 .
ALCOA	2nd	E49	07:30	Kickoff	E00	05:43	*TOUCHDOWN	5 - 49	1:47.
ENASH		E21	05:37	Kickoff	E20	04:50	Interception	3 - (1)	0:47
ALCOA		EOO	04:50	Interception	E00	04:50	*TOUCHDOWN	0 - 0	0:00
ENASH		E33	04:43	Kickoff	A00	00:31	*TOUCHDOWN	11 - 67	4:12 .
ALCOA		A49	00:31	Kickoff	E00	00:03	*TOUCHDOWN	2 - 51	0:28.
ENASH		E06	00:08	Kickoff	E06	00:03	Fumble	0 - 0	0:05
ALCOA		E06	00:03	Fumble	E06	12:00	*FIELD GOAL	1 - 0	0:03.
ALCOA	3rd	A03	11:58	Kickoff	A32	07:17	Punt	8 - 29	4:41
ENASH		A42	07:17	Punt	A00	03:45	*TOUCHDOWN	8 - 42	3:32.
ALCOA		A33	03:37	Kickoff	A46	01:16	Punt	5 - 13	2:21
ENASH		E44	01:16	Punt	E43	11:47	Punt	3 - (1)	1:29
ALCOA	4th	E44	11:47	Punt	E00	11:32	*TOUCHDOWN	2 - 44	0:15
ENASH		E22	11:24	Kickoff	E23	09:41	Punt	3 - 1	1:43
ALCOA		E44	09:41	Punt	E00	07:36	*TOUCHDOWN	5 - 44	2:05 .
ENASH		E29	07:31	Kickoff	A33	02:36	Downs	9 - 38	4:55.
ALCOA		A33	02:36	Downs	A30	00:04	Punt	3 - (3)	2:32
ENASH		A47	00:04	Punt	A48	00:00	End of half	1 - (1)	0:04





Captains: E. Nashville, Beard, Gordon, Joyner, Ellis Captains: Alcoa, Davis, Harris, Jeffries, Williams	
E. Nashville wins toss & receives; Alcoa defends east goal Ruiz-Gapillas kickoff 48 yards to the ENASH12, Braxton, Jr. return 6 yards to the ENASH18 (Davis, Aaron Porrott, Calby)	
(Davis, Aaron; Barrett, Colby). 1-10 Enash 18 Beard, Z. pass complete to Gordon, IV, F. for 14 yards to the ENASH32, 1ST DOWN ENASH (Harris, Jordan).	P1
1-10 Enash 32 Waters, T. rush for 2 yards to the ENASH34 (McCourt, Rhyin). 2-8 Enash 34 Waters, T. rush for 8 yards to the ENASH42, 1ST DOWN ENASH (McCord, Joe).	R2
 1-10 Enash 42 Waters, T. rush for loss of 1 yard to the ENASH41 (Duggan, Brennen). 2-11 Enash 41 Beard, Z. pass complete to Gordon, IV, F. for 34 yards to the ALCOA25, 1ST DOWN ENASH, 	P3
out-of-bounds (Harris, Jordan). 1-10 Alcoa 25 Beard, Z. rush for 1 yard to the ALCOA24 (McCord, Joe). 2-9 Alcoa 24 Waters, T. rush for 24 yards to the ALCOA0, 1ST DOWN ENASH, TOUCHDOWN, clock 08:34.	R4
2-9 Alcoa 24 Waters, T. rush for 24 yards to the ALCOA0, 1ST DOWN ENASH, TOUCHDOWN, clock 08:34. 1-G Alcoa 03 Lassiter, Tony kick attempt failed (blocked) (blocked by Owens, Eli). East Nashville 6, Alcoa High School 0	К4
7 plays, 82 yards, 3:33	
Lassiter, Tony kickoff 40 yards to the ALCOA20, Graf, Eli return 16 yards to the ALCOA36	
(Trotter, D.; Mayes, Frank).	
ALCOA HIGH SCHOOL drive start at 08:27.	
1-10 Alcoa 36 Cannon, Elijah rush for loss of 3 yards to the ALCOA33 (Houston, Jordan; Ofoegbu, W.).	
2-13 Alcoa 33 Cannon, Elijah rush for 4 yards to the ALCOA37 (Pointer, Jr.).	D1
3-9 Alcoa 37 Lunsford, Zach pass complete to Owens, Eli for 11 yards to the ALCOA48, 1ST DOWN ALCOA (Houston, Jordan; Anderson, Kelan).	P1
1-10 Alcoa 48 Lunsford, Zach rush for no gain to the ALCOA48 (Houston, Jordan; Anderson, Kelan).	
2-10 Alcoa 48 Cannon, Elijah rush for no gain to the ALCOA48 (Anderson, Kelan).	
3-10 Alcoa 48 Lunsford, Zach pass incomplete to Duggan, Brennen (Houston, Jordan).	
4-10 Alcoa 48 Harris, Jordan punt 37 yards to the ENASH15, out-of-bounds.	
6 plays, 12 yards, 3:18	
EAST NASHVILLE drive start at 05:09.	
1-10 Enash 15 Waters, T. rush for 5 yards to the ENASH20 (Harris, Jordan), PENALTY ENASH holding 10 yards to the ENASH10.	
1-15 Enash 10 1st and 15.	
1-15 Enash 10 Beard, Z. sacked for loss of 3 yards to the ENASH7 (Davis, Aaron).	
2-18 Enash 07 Waters, T. rush for 4 yards to the ENASH11 (McCord, Joe; Bogan, Kaden).	
3-14 Enash 11 Timeout East Nashville, clock 03:14.	
3-14 Enash 11 Beard, Z. pass incomplete to Morton, Antoni (Graf, Eli).	
4-14 Enash 11 Lassiter, Tony punt 35 yards to the ENASH46, fair catch by Graf, Eli. <i>4 plays, minus 4 yards, 2:09</i>	
ALCOA HIGH SCHOOL drive start at 03:00.	
1-10 Enash 46 Barrett, Colby rush for 6 yards to the ENASH40 (Bolling, Malik; Arnold, Anthony).	
2-4 Enash 40 Cannon, Elijah rush for 19 yards to the ENASH21, 1ST DOWN ALCOA (Greer, L.).	R2
1-10 Enash 21 Cannon, Elijah rush for 3 yards to the ENASH18 (Ofoegbu, W.).	
2-7 Enash 18 Lunsford, Zach pass complete to Cannon, Luke for 18 yards to the ENASHO, 1ST DOWN ALCOA,	P3
TOUCHDOWN, clock 01:30. 1-G Enash 03 Lauderback, B. kick attempt good.	
Alcoa High School 7, East Nashville 6	
4 plays, 46 yards, 1:40	
Ruiz-Gapillas kickoff 56 yards to the ENASH4, Braxton, Jr. return 16 yards to the ENASH20	
(Shereef, Samir; Barrett, Colby).	
EAST NASHVILLE drive start at 01:20. 1-10 Enash 20 Waters, T. rush for 5 yards to the ENASH25 (Davis, Aaron; Scales, Juwelz).	
 1-10 Enash 20 Waters, T. rush for 5 yards to the ENASH25 (Davis, Aaron; Scales, Juwelz). 2-5 Enash 25 Beard, Z. pass incomplete to Gordon, IV, F., PENALTY ALCOA pass interference 15 yards to 	X5
the ENASH40, 1ST DOWN ENASH, NO PLAY.	7.5
1-10 Enash 40 Beard, Z. rush for 8 yards to the ENASH48 (Hayes, Bryce; Scales, Juwelz).	
END OF 1st QUARTER: Alcoa High School 7, East Nashville 6	
Time 1st Downs Conversions	
Time 1st Downs Conversions Quarter Summary Score Poss R P X T 3rd 4th Rushing Passing Penalties	
Alcoa High School 7 04:58 1 2 0 3 1-2 0-0 7-29 2-3-0-29 1-15	•
East Nashville 6 07:02 2 2 1 5 0-1 0-0 10-53 2-3-0-48 1-10	



Quickie Statistics (1st quarter) Alcoa High School vs East Nashville (Dec. 2, 2022 at Chattanooga, Tenn.)



		ALCOA	ENASH	
	Score	7	6	
	FIRST DOWNS	3	5	
	RUSHES-YARDS (NET)	7-29	10-53	
	PASSING YDS (NET)	29	48	
	Passes Att-Comp-Int	3-2-0	3-2-0	
	TOTAL OFFENSE PLAYS-YAR	2DS 10-58	13-101	
	Fumble Returns-Yards	0-0	0-0	
	Punt Returns-Yards	0-0	0-0	
	Kickoff Returns-Yards	1-16	2-22	
	Interception Returns-Yards	0-0	0-0	
	Punts (Number-Avg)	1-37.0	1-35.0	
	Fumbles-Lost	0-0	0-0	
	Penalties-Yards	1-15	1-10	
	Possession Time	04:58	07:02	
	Third-Down Conversions	1 of 2	0 of 1	
	Fourth-Down Conversions	0 of 0	0 of 0	
Alcoa High Sch	001	East Nashville		
Rushing	No. Gain Loss Net TD Lg Avg	Rushing	No. Gain L	oss Net TD Lg Avg
Cannon, Elijah	5 26 3 23 0 19 4.6	Waters, T.	7 48	1 47 1 24 6.7
Barrett, Colby	1 6 0 6 0 6 6.0	Beard, Z.	39	3 6 0 8 2.0
Lunsford, Zach	1 0 0 0 0 0.0			
Passing	C-A-I Yds TD Long Sack	Passing	C-A-I	Yds TD Long Sack
Lunsford, Zach	2-3-0 29 1 18 0	Beard, Ž.	2-3-0	48 0 34 1
Receiving	No. Yards TD Long	Receiving	No. Yard	ls TD Long

Cannon, Luke	1 18 1 18	Gordon, IV, F. 2 48 0	34
Owens, Eli	1 11 0 11		
Punting	No. Yds Avg Long In20 TB	Punting No. Yds Avg Long	JIN20 TB
Harris, Jordan	1 37 37.0 37 1 0	Lassiter, Tony 1 35 35.0 35	5 0 0
		-	
Punt Returns	No. Yards TD Long	Punt Returns No. Yards TD Lor	ng
Kick Returns	No. Yards TD Long	Kick Returns No. Yards TD Lor	ng
Graf, Eli	1 16 0 16	Braxton, Jr. 2 22 0	16
Tackles	UA-A Total Sacks TFL	Tackles UA-A Total Sacks	TFL
Harris, Jordan	3-0 3.0 0.0 0.0	Anderson, Kelan 1-2 2.0 0.0	0.0
McCord, Joe	2-1 2.5 0.0 0.0	Ofoegbu, W. 1-1 1.5 0.0	0.5
Davis, Aaron	1-2 2.0 1.0 1.0	Houston, Jordan 0-3 1.5 0.0	0.5
McCourt, Rhyin	1-0 1.0 0.0 0.0	Greer, L. 1-0 1.0 0.0	0.0
Qtr Time	Scoring Play		V-H
1st 08:34	ENASH - Waters, T. 24 yd run (Lassiter	r, Tony kick blockd), 7-82 3:33	0 - 6
01:30	ALCOA - Cannon, Luke 18 yd pass from Lunsford, Za	ch (Lauderback, B. kick), 4-46 1:40	7 - 6



Play-by-Play Summary (2nd quarter) Alcoa High School vs East Nashville (Dec. 2, 2022 at Chattanooga, Tenn.)



2-2	Enash 48	Start of 2nd quarter, clock 12:00.	
2-2 3-2	Enash 48 Enash 48	Beard, Z. pass incomplete to Gordon, IV, F Timeout Alcoa High School, clock 11:53.	
3-2	Enash 48	Waters, T. rush for 3 yards to the ALCOA49, 1ST DOWN ENASH (Long, Riley; Davis, Aaron).	R6
	Alcoa 49	Waters, T. rush for 9 yards to the ALCOA40 (McCord, Joe), PENALTY ALCOA face mask 5 yards	X7
		to the ALCOA35, 1ST DOWN ENASH.	
	Alcoa 35		
	Alcoa 35 Alcoa 34	Waters, T. rush for 1 yard to the ALCOA34 (Williams, Lance).	
3-7	Alcoa 32	Gordon, IV, F. rush for 2 yards to the ALCOA32, out-of-bounds (Barrett, Colby). Beard, Z. pass complete to Joyner, Bobby for loss of 2 yards to the ALCOA34 (Graf,	
57	/1000 02	Eli; Shereef, Samir).	
4-9	Alcoa 34	Timeout East Nashville, clock 09:33.	
4-9	Alcoa 34	Beard, Z. pass complete to Lanier, D. for 15 yards to the ALCOA19, 1ST DOWN ENASH.	P8
	Alcoa 19	Waters, T. rush for 6 yards to the ALCOA13, out-of-bounds (Davis, Aaron).	
2-4 3-3	Alcoa 13 Alcoa 12	Beard, Z. rush for 1 yard to the ALCOA12 (Scales, Juwelz;Long, Riley). Beard, Z. pass incomplete to Joyner, Bobby (Harris, Jordan).	
4-3	Alcoa 12 Alcoa 12	Beard, Z. rush for 9 yards to the ALCOA3, 1ST DOWN ENASH (Barrett, Colby), PENALTY ALCOA	R9
+ 5	/1000 12	personal foul 2 yards to the ALCOA1.	K7
1-G	Alcoa 01	1st and 1.	
1-G	Alcoa 01	PENALTY ENASH false start 5 yards to the ALCOA6.	
	Alcoa 06	Beard, Z. rush for 3 yards to the ALCOA3 (Barrett, Colby).	
	Alcoa 03	Beard, Z. rush for 3 yards to the ALCOAO, TOUCHDOWN, clock 07:38.	
	Alcoa 03	Timeout Alcoa High School, clock 07:38.	
1-G	Alcoa 03	Beard, Z. rush attempt good. East Nashville 14, Alcoa High School 7	
		15 plays, 80 yards, 5:50	
		Lassiter, Tony kickoff 34 yards to the ALCOA26, Duggan, Brennen return 25 yards to the	
		ENASH49 (Morton, Antoni).	
		drive start at 07:30.	5.4
1-10 Ena		nnon, Elijah rush for 10 yards to the ENASH39, 1ST DOWN ALCOA (Greer, L.; Anderson,	R4
1-10 Ena		lan). nnon, Elijah rush for loss of 1 yard to the ENASH40 (Ofoegbu, W.).	
2-11 Ena		nsford, Zach pass complete to Cannon, Elijah for 27 yards to the ENASH13, 1ST DOWN	P5
2		COA, out-of-bounds (Robinson, Zhian).	
1-10 Ena		rris, Jordan rush for 10 yards to the ENASH3, 1ST DOWN ALCOA (Pointer, Jr.; Robinson,	R6
		ian).	
		rris, Jordan rush for 3 yards to the ENASHO, TOUCHDOWN, clock 05:43.	
T-G Ella	asii US Lau	uderback, B. kick attempt good. East Nashville 14, Alcoa High School 14	
		5 plays, 49 yards, 1:53	
		iz-Gapillas kickoff 55 yards to the ENASH5, Robinson, Zhian return 16 yards to the	
		ASH21 (McCord, Joe; Shereef, Samir).	
		e start at 05:37.	
	Enash 21 Enash 24	Beard, Z. rush for 3 yards to the ENASH24 (Bogan, Kaden).	
2-1	Ellasii 24	Beard, Z. pass complete to Gordon, IV, F. for 1 yard to the ENASH25, out-of-bounds (Graf, Eli).	
3-6	Enash 25	PENALTY ENASH false start 5 yards to the ENASH20.	
	Enash 20	Beard, Z. pass intercepted by Cornett, B. at the ENASH27, Cornett, B. return 27 yards to	
		the ENASHO, TOUCHDOWN, clock 04:50.	
		3 plays, minus 1 yard, 0:47	
1-G Ena	ash 03 Lau	uderback, B. kick attempt good. Alcoa High School 21, East Nashville 14	
	Rui	iz-Gapillas kickoff 54 yards to the ENASH6, Robinson, Zhian return 27 yards to the	
		ASH33 (Ruiz-Gapillas).	
EAST NASH		e start at 04:43.	
1-10	Enash 33	Waters, T. rush for 7 yards to the ENASH40, out-of-bounds (Duggan, Brennen).	
2-3	Enash 40	Waters, T. rush for 7 yards to the ENASH47, 1ST DOWN ENASH (Davis, Aaron).	R10
	Enash 47	Waters, T. rush for 1 yard to the ENASH48 (Hayes, Bryce; Duggan, Brennen).	
2-9 3-9	Enash 48 Enash 48	Beard, Z. pass incomplete to Joyner, Bobby (Barrett, Colby), QB hurry by Shereef, Samir. Beard, Z. pass complete to Gordon, IV, F. for 18 yards to the ALCOA34, 1ST DOWN ENASH	P11
5-9	LH0311 40	(Barrett, Colby; Duggan, Brennen).	1 1 1
1-10	Alcoa 34	Waters, T. rush for 3 yards to the ALCOA31 (Davis, Aaron; Duggan, Brennen).	
2-7	Alcoa 31	Waters, T. rush for 14 yards to the ALCOA17, out-of-bounds (Davis, Aaron), PENALTY ENASH	
		holding 11 yards to the ALCOA42, NO PLAY.	
	Alcoa 42	Waters, T. rush for no gain to the ALCOA42 (Bogan, Kaden).	
3-18	Alcoa 42	Beard, Z. rush for 5 yards to the ALCOA37 (McCord, Joe; Long, Riley), PENALTY ALCOA	X12
1 10	Alcoa 22	unsportsmanlike conduct (Long, Riley) 15 yards to the ALCOA22, 1ST DOWN ENASH. 1st and 10.	
	Alcoa 22 Alcoa 22	Beard, Z. pass complete to Gordon, IV, F. for 10 yards to the ALCOA12, 1ST DOWN ENASH	P13
. 10			

Play-by-Play Summary (2nd quarter) Alcoa High School vs East Nashville (Dec. 2, 2022 at Chattanooga, Tenn.)



Alcoa High School East Nashville

24 02:19

14 09:34



3-22

3-21

3-3-0-78

6-10-1-53

	(Barrett, Colby; Duggan, Brennen).	
1-10 Alcoa 1	2 Beard, Z. pass complete to Lanier, D. for 11 yards to the ALCOA1, 1ST DOWN ENASH (Graf,	P14
	Eli, Scales, Juwelz).	
1-G Alcoa 0	1 Beard, Z. rush for 1 yard to the ALCOA0, TOUCHDOWN, clock 00:31.	
1-G Alcoa 0	3 Lassiter, Tony kick attempt failed (blocked) (blocked by Bogan, Kaden).	
	Alcoa High School 21, East Nashville 20	
	11 plays, 67 yards, 4:12	
	Lassiter, Tony kickoff 11 yards to the ALCOA49, Stephens, G. return 0 yards to the	
	ALCOA49.	
ALCOA HIGH SCHO	OCL drive start at 00:31.	
1-10 Alcoa 49	Lunsford, Zach pass complete to Harris, Jordan for 40 yards to the ENASH11, 1ST DOWN	Ρ7
	ALCOA, out-of-bounds (Morton, Antoni).	
1-10 Enash 11	Lunsford, Zach pass complete to Cannon, Luke for 11 yards to the ENASH0, 1ST DOWN ALCOA,	P8
	TOUCHDOWN, clock 00:08.	
1-G Enash 03	Lauderback, B. kick attempt good.	
	Alcoa High School 28, East Nashville 20	
	2 plays, 51 yards, 0:23	
	Ruiz-Gapillas kickoff 54 yards to the ENASH6, Robinson, Zhian return 0 yards to the	
	ENASH6, fumble by Robinson, Zhian recovered by ALCOA Stephens, G. at ENASH6.	
	OOL drive start at 00:03.	
1-G Enash 06	Timeout Alcoa High School, clock 00:03.	
<u> </u>	Lauderback, B. field goal attempt from 23 GOOD, clock 00:00.	
	Alcoa High School 31, East Nashville 20	
	End of half, clock 00:00.	
	1 play, 0 yards, 0:05	
	END OF 2nd QUARTER: Alcoa High School 31, East Nashville 20	
	Time 1st Downs Conversions	
Quarter Sur	nmary Score Poss R P X T 3rd 4th Rushing Passing Penalties	

0-0

2-5

0-0

2-2

4-22

17-64

2 3 0 5 3 4 2 9



Quickie Statistics (Halftime) Alcoa High School vs East Nashville (Dec. 2, 2022 at Chattanooga, Tenn.)



	ALCOA	ENASH
Score	31	20
FIRST DOWNS	8	14
RUSHES-YARDS (NET)	11-51	27-117
PASSING YDS (NET)	107	101
Passes Att-Comp-Int	6-5-0	13-8-1
TOTAL OFFENSE PLAYS-YARDS	17-158	40-218
Fumble Returns-Yards	0-0	0-0
Punt Returns-Yards	0-0	0-0
Kickoff Returns-Yards	3-41	5-65
Interception Returns-Yards	1-27	0-0
Punts (Number-Avg)	1-37.0	1-35.0
Fumbles-Lost	0-0	1-1
Penalties-Yards	4-37	4-31
Possession Time	07:17	16:36
Third-Down Conversions	1 of 2	2 of 6
Fourth-Down Conversions	0 of 0	2 of 2

Alcoa High School

East Nashville

Rushing Cannon, Elijah Harris, Jordan Barrett, Colby Lunsford, Zach	No. Gain LossNetTDLgAvg7364320194.62130131106.5160606.0100000.0	Rushing Waters, T. Beard, Z. Gordon, IV, F.		is Net TD Lg Avg 1 84 1 24 5.2 3 31 2 9 3.1 0 2 0 2 2.0
Passing Lunsford, Zach	C-A-IYdsTDLongSack5-6-01072400	Passing Beard, Z.		Y <u>ds TD Long Sack</u> 101 0 34 1
<u>Receiving</u> Cannon, Luke Harris, Jordan Cannon, Elijah Owens, Eli	No. YardsTDLong229218140040127027111011	<u>Receiving</u> Gordon, IV, F. Lanier, D. Joyner, Bobby	No. Yards 5 77 2 26 1 -2	TD Long 0 34 0 15 0 0
<u>Punting</u> Harris, Jordan	No. Yds Avg Long In20 TB 1 37 37.0 37 1 0	Punting Lassiter, Tony		Avg Long In20 TB 35.0 35 0 0
Punt Returns	No. Yards TD Long	Punt Returns	No. Yards	TD Long
Kick Returns Stephens, G. Graf, Eli	<u>No. Yards TD Long</u> 1 0 0 0 1 16 0 16	<u>Kick Returns</u> Robinson, Zhian Braxton, Jr.	No.Yards343222	TD Long 0 27 0 16
Tackles	UA-A Total Sacks TFL		UA-A Total	
Barrett, Colby	3-4 5.0 0.0 0.0	Ofoegbu, W.	2-1 2.5	
Davis, Aaron	3-4 5.0 1.0 1.0	Anderson, Kelan	1-3 2.5	
McCord, Joe Duggan, Brennen	3-34.50.00.02-44.00.01.0	Morton, Antoni Greer, L.	2-0 2.0 1-1 1.5	
<u>Qtr</u> Time	Scoring Play			V-H
1st 08:34	ENASH - Waters, T. 24 yd run (Lassiter,			0 - 6
01:30	ALCOA - Cannon, Luke 18 yd pass from Lunsford, Zach		:40	7 - 6
2nd 07:38	ENASH - Beard, Z. 3 yd run (Beard, Z. r			7 - 14
05:43	ALCOA - Harris, Jordan 3 yd run (Laudel			14 - 14
04:50 00:31	ALCOA - Cornett, B. 27 yd interception i			21 - 14
00:31	ENASH - Beard, Z. 1 yd run (Lassiter, To ALCOA - Cannon, Luke 11 yd pass from Lunsford, Zach			21 - 20 28 - 20
00:08	ALCOA - Lauderback, B. 23 yd field goal		.23	31 - 20
00.00				0. 20



Play-by-Play Summary (3rd quarter) Alcoa High School vs East Nashville (Dec. 2, 2022 at Chattanooga, Tenn.)



1-G A			
I-G A	Ales - 10	Start of 3rd quarter, clock 12:00.	
	Alcoa 40	ENASH ball on ENASH40. Lassiter, Tony kickoff 53 yards to the ALCOA7, Duggan, Brennen return -4 yards to the	
		ALCOA3.	
ALCOA H	II GH SCHC	OL drive start at 11:58.	
	Alcoa 03	Harris, Jordan rush for 1 yard to the ALCOA4 (Houston, Jordan; Bolling, Malik).	
	Alcoa 04	Harris, Jordan rush for 5 yards to the ALCOA9 (Anderson, Kelan; Pointer, Jr.).	
3-4 A	Alcoa 09	Harris, Jordan rush for 5 yards to the ALCOA14, 1ST DOWN ALCOA (Pointer, Jr.; Bolling,	R9
		Malik).	
1-10 A	Alcoa 14	Lunsford, Zach pass complete to Owens, Eli for 9 yards to the ALCOA23, fumble forced by	
0.1		Robinson, Zhian, fumble by Owens, Eli recovered by ALCOA Owens, Eli at ALCOA23.	540
	Alcoa 23	Harris, Jordan rush for 8 yards to the ALCOA31, 1ST DOWN ALCOA (Anderson, Kelan).	R10
	Alcoa 31 Alcoa 34	Lunsford, Zach pass complete to Owens, Eli for 3 yards to the ALCOA34 (Robinson, Zhian). Lunsford, Zach rush for loss of 2 yards to the ALCOA32 (Houston, Jordan; Ofoegbu, W.).	
	Alcoa 32	Lunsford, Zach rush for loss of 2 yards to the ALCOAS2 (houston, soldan, ordegbu, w.).	
	Alcoa 32	TEAM punt 10 yards to the ALCOA42, downed (blocked by Robinson, Zhian).	
		8 plays, 29 yards, 4:41	
EAST NA	SHVILLE o	drive start at 07:17.	
1-	10 Alcoa 4	2 Waters, T. rush for 30 yards to the ALCOA12, 1ST DOWN ENASH, out-of-bounds (Harris,	R15
		Jordan), PENALTY ENASH unsportsmanlike conduct (Waters, T.) 15 yards to the ALCOA27.	
	25 Alcoa 2		
	10 Alcoa 2		D1/
	9 Alcoa 2		R16
	10 Alcoa 1 7 Alcoa 1		
3-3			R17
	G Alcoa 0		
	G Alcoa 0	5	
		03:45.	
1-0	G Alcoa O		
		Alcoa High School 31, East Nashville 26	
		8 plays, 42 yards, 3:40	
		<i>8 plays, 42 yards, 3:40</i> Lassiter, Tony kickoff 43 yards to the ALCOA17, Duggan, Brennen return 16 yards to the	
		<i>8 plays, 42 yards, 3:40</i> Lassiter, Tony kickoff 43 yards to the ALCOA17, Duggan, Brennen return 16 yards to the ALCOA33 (Lanier, D.;Burgess, C.).	
		<i>8 plays, 42 yards, 3:40</i> Lassiter, Tony kickoff 43 yards to the ALCOA17, Duggan, Brennen return 16 yards to the ALCOA33 (Lanier, D.;Burgess, C.). OL drive start at 03:37.	
1-10 A	Alcoa 33	<i>8 plays, 42 yards, 3:40</i> Lassiter, Tony kickoff 43 yards to the ALCOA17, Duggan, Brennen return 16 yards to the ALCOA33 (Lanier, D.;Burgess, C.). OCL drive start at 03:37. Barrett, Colby rush for 3 yards to the ALCOA36 (Curry, Tion).	R11
1-10 A		<i>8 plays, 42 yards, 3:40</i> Lassiter, Tony kickoff 43 yards to the ALCOA17, Duggan, Brennen return 16 yards to the ALCOA33 (Lanier, D.; Burgess, C.). OOL drive start at 03:37. Barrett, Colby rush for 3 yards to the ALCOA36 (Curry, Tion). Cannon, Elijah rush for 8 yards to the ALCOA44, 1ST DOWN ALCOA (Pointer, Jr.; Anderson,	R11
1-10 A 2-7 A	Alcoa 33	<i>8 plays, 42 yards, 3:40</i> Lassiter, Tony kickoff 43 yards to the ALCOA17, Duggan, Brennen return 16 yards to the ALCOA33 (Lanier, D.; Burgess, C.). OOL drive start at 03:37. Barrett, Colby rush for 3 yards to the ALCOA36 (Curry, Tion). Cannon, Elijah rush for 8 yards to the ALCOA44, 1ST DOWN ALCOA (Pointer, Jr.; Anderson, Kelan).	R11
1-10 A 2-7 A 1-10 A	Alcoa 33 Alcoa 36	<i>8 plays, 42 yards, 3:40</i> Lassiter, Tony kickoff 43 yards to the ALCOA17, Duggan, Brennen return 16 yards to the ALCOA33 (Lanier, D.; Burgess, C.). OOL drive start at 03:37. Barrett, Colby rush for 3 yards to the ALCOA36 (Curry, Tion). Cannon, Elijah rush for 8 yards to the ALCOA44, 1ST DOWN ALCOA (Pointer, Jr.; Anderson,	R11
1-10 # 2-7 # 1-10 # 2-10 # 3-8 #	Alcoa 33 Alcoa 36 Alcoa 44 Alcoa 44 Alcoa 46	<i>B plays, 42 yards, 3:40</i> Lassiter, Tony kickoff 43 yards to the ALCOA17, Duggan, Brennen return 16 yards to the ALCOA33 (Lanier, D.; Burgess, C.). OOL drive start at 03:37. Barrett, Colby rush for 3 yards to the ALCOA36 (Curry, Tion). Cannon, Elijah rush for 8 yards to the ALCOA44, 1ST DOWN ALCOA (Pointer, Jr.; Anderson, Kelan). Lunsford, Zach pass incomplete to Cannon, Luke, QB hurry by Ofoegbu, W Cannon, Elijah rush for 2 yards to the ALCOA46 (Greer, L.; Houston, Jordan). Lunsford, Zach pass incomplete to Cannon, Luke, PENALTY ALCOA holding declined.	R11
1-10 # 2-7 # 1-10 # 2-10 # 3-8 #	Alcoa 33 Alcoa 36 Alcoa 44 Alcoa 44	<i>B plays, 42 yards, 3:40</i> Lassiter, Tony kickoff 43 yards to the ALCOA17, Duggan, Brennen return 16 yards to the ALCOA33 (Lanier, D.; Burgess, C.). OOL drive start at 03:37. Barrett, Colby rush for 3 yards to the ALCOA36 (Curry, Tion). Cannon, Elijah rush for 8 yards to the ALCOA44, 1ST DOWN ALCOA (Pointer, Jr.; Anderson, Kelan). Lunsford, Zach pass incomplete to Cannon, Luke, QB hurry by Ofoegbu, W Cannon, Elijah rush for 2 yards to the ALCOA46 (Greer, L.; Houston, Jordan). Lunsford, Zach pass incomplete to Cannon, Luke, PENALTY ALCOA holding declined. Harris, Jordan punt 42 yards to the ENASH12, Braxton, Jr. return 32 yards to the ENASH44	R11
1-10 4 2-7 4 1-10 4 2-10 4 3-8 4	Alcoa 33 Alcoa 36 Alcoa 44 Alcoa 44 Alcoa 46	<i>B plays, 42 yards, 3:40</i> Lassiter, Tony kickoff 43 yards to the ALCOA17, Duggan, Brennen return 16 yards to the ALCOA33 (Lanier, D.; Burgess, C.). OOL drive start at 03:37. Barrett, Colby rush for 3 yards to the ALCOA36 (Curry, Tion). Cannon, Elijah rush for 8 yards to the ALCOA46 (Curry, Tion). Cannon, Elijah rush for 8 yards to the ALCOA44, 1ST DOWN ALCOA (Pointer, Jr.; Anderson, Kelan). Lunsford, Zach pass incomplete to Cannon, Luke, QB hurry by Ofoegbu, W Cannon, Elijah rush for 2 yards to the ALCOA46 (Greer, L.; Houston, Jordan). Lunsford, Zach pass incomplete to Cannon, Luke, PENALTY ALCOA holding declined. Harris, Jordan punt 42 yards to the ENASH12, Braxton, Jr. return 32 yards to the ENASH44 (Harris, Jordan).	R11
1-10 / 2-7 / 2-10 / 2-10 / 3-8 / 4-8 /	Alcoa 33 Alcoa 36 Alcoa 44 Alcoa 44 Alcoa 46 Alcoa 46	<i>B plays, 42 yards, 3:40</i> Lassiter, Tony kickoff 43 yards to the ALCOA17, Duggan, Brennen return 16 yards to the ALCOA33 (Lanier, D.; Burgess, C.). OOL drive start at 03:37. Barrett, Colby rush for 3 yards to the ALCOA36 (Curry, Tion). Cannon, Elijah rush for 8 yards to the ALCOA46 (Curry, Tion). Cannon, Elijah rush for 8 yards to the ALCOA44, 1ST DOWN ALCOA (Pointer, Jr.; Anderson, Kelan). Lunsford, Zach pass incomplete to Cannon, Luke, QB hurry by Ofoegbu, W Cannon, Elijah rush for 2 yards to the ALCOA46 (Greer, L.; Houston, Jordan). Lunsford, Zach pass incomplete to Cannon, Luke, PENALTY ALCOA holding declined. Harris, Jordan punt 42 yards to the ENASH12, Braxton, Jr. return 32 yards to the ENASH44 (Harris, Jordan). <i>5 plays, 13 yards, 2:21</i>	R11
1-10 / 2-7 / 2-7 / 2-10 / 3-8 / 4-8 /	Alcoa 33 Alcoa 36 Alcoa 44 Alcoa 44 Alcoa 46 Alcoa 46 SHVI LLE c	<i>B plays, 42 yards, 3:40</i> Lassiter, Tony kickoff 43 yards to the ALCOA17, Duggan, Brennen return 16 yards to the ALCOA33 (Lanier, D.; Burgess, C.). OOL drive start at 03:37. Barrett, Colby rush for 3 yards to the ALCOA36 (Curry, Tion). Cannon, Elijah rush for 8 yards to the ALCOA46, 1ST DOWN ALCOA (Pointer, Jr.; Anderson, Kelan). Lunsford, Zach pass incomplete to Cannon, Luke, QB hurry by Ofoegbu, W Cannon, Elijah rush for 2 yards to the ALCOA46 (Greer, L.; Houston, Jordan). Lunsford, Zach pass incomplete to Cannon, Luke, PENALTY ALCOA holding declined. Harris, Jordan punt 42 yards to the ENASH12, Braxton, Jr. return 32 yards to the ENASH44 (Harris, Jordan). <i>5 plays, 13 yards, 2:21</i>	R11
1-10 / 2-7 / 2-7 / 2-10 / 3-8 / 4-8 / EAST NA	Alcoa 33 Alcoa 36 Alcoa 44 Alcoa 44 Alcoa 46 Alcoa 46 SHVILLE c 10 Enash 4	 <i>B plays, 42 yards, 3:40</i> Lassiter, Tony kickoff 43 yards to the ALCOA17, Duggan, Brennen return 16 yards to the ALCOA33 (Lanier, D.; Burgess, C.). DOL drive start at 03:37. Barrett, Colby rush for 3 yards to the ALCOA36 (Curry, Tion). Cannon, Elijah rush for 8 yards to the ALCOA46 (Curry, Tion). Cannon, Elijah rush for 8 yards to the ALCOA44, 1ST DOWN ALCOA (Pointer, Jr.; Anderson, Kelan). Lunsford, Zach pass incomplete to Cannon, Luke, QB hurry by Ofoegbu, W Cannon, Elijah rush for 2 yards to the ALCOA46 (Greer, L.; Houston, Jordan). Lunsford, Zach pass incomplete to Cannon, Luke, PENALTY ALCOA holding declined. Harris, Jordan punt 42 yards to the ENASH12, Braxton, Jr. return 32 yards to the ENASH44 (Harris, Jordan). <i>5 plays, 13 yards, 2:21</i> drive start at 01:16. Beard, Z. pass complete to Gordon, IV, F. for 2 yards to the ENASH46 (Scales, Juwelz). 	R11
1-10 / 2-7 / 2-7 / 2-10 / 3-8 / 4-8 /	Alcoa 33 Alcoa 36 Alcoa 44 Alcoa 44 Alcoa 46 Alcoa 46 SHVILLE c 10 Enash 4	<i>B plays, 42 yards, 3:40</i> Lassiter, Tony kickoff 43 yards to the ALCOA17, Duggan, Brennen return 16 yards to the ALCOA33 (Lanier, D.; Burgess, C.). OOL drive start at 03:37. Barrett, Colby rush for 3 yards to the ALCOA36 (Curry, Tion). Cannon, Elijah rush for 8 yards to the ALCOA46 (Curry, Tion). Cannon, Elijah rush for 8 yards to the ALCOA46, 1ST DOWN ALCOA (Pointer, Jr.; Anderson, Kelan). Lunsford, Zach pass incomplete to Cannon, Luke, QB hurry by Ofoegbu, W Cannon, Elijah rush for 2 yards to the ALCOA46 (Greer, L.; Houston, Jordan). Lunsford, Zach pass incomplete to Cannon, Luke, PENALTY ALCOA holding declined. Harris, Jordan punt 42 yards to the ENASH12, Braxton, Jr. return 32 yards to the ENASH44 (Harris, Jordan). <i>5 plays, 13 yards, 2:21</i> drive start at 01:16. Marter at 01:16. Marter at 01:16.	R11
1-10 / 2-7 / 2-7 / 2-10 / 3-8 / 4-8 / EAST NA	Alcoa 33 Alcoa 36 Alcoa 44 Alcoa 44 Alcoa 46 Alcoa 46 SHVILLE c 10 Enash 4	 <i>B plays, 42 yards, 3:40</i> Lassiter, Tony kickoff 43 yards to the ALCOA17, Duggan, Brennen return 16 yards to the ALCOA33 (Lanier, D.; Burgess, C.). DOL drive start at 03:37. Barrett, Colby rush for 3 yards to the ALCOA36 (Curry, Tion). Cannon, Elijah rush for 8 yards to the ALCOA46 (Curry, Tion). Cannon, Elijah rush for 8 yards to the ALCOA44, 1ST DOWN ALCOA (Pointer, Jr.; Anderson, Kelan). Lunsford, Zach pass incomplete to Cannon, Luke, QB hurry by Ofoegbu, W Cannon, Elijah rush for 2 yards to the ALCOA46 (Greer, L.; Houston, Jordan). Lunsford, Zach pass incomplete to Cannon, Luke, PENALTY ALCOA holding declined. Harris, Jordan punt 42 yards to the ENASH12, Braxton, Jr. return 32 yards to the ENASH44 (Harris, Jordan). <i>5 plays, 13 yards, 2:21</i> drive start at 01:16. Beard, Z. pass complete to Gordon, IV, F. for 2 yards to the ENASH46 (Scales, Juwelz). 	R11
1-10 / 2-7 / 2-10 / 3-8 / 4-8 / EAST NA 1- 2-1	Alcoa 33 Alcoa 36 Alcoa 44 Alcoa 44 Alcoa 46 Alcoa 46 Alcoa 46 SHVILLE c 10 Enash 4 8 Enash 4	& plays, 42 yards, 3:40 Lassiter, Tony kickoff 43 yards to the ALCOA17, Duggan, Brennen return 16 yards to the ALCOA33 (Lanier, D.; Burgess, C.). DOL drive start at 03:37. Barrett, Colby rush for 3 yards to the ALCOA36 (Curry, Tion). Cannon, Elijah rush for 8 yards to the ALCOA44, 1ST DOWN ALCOA (Pointer, Jr.; Anderson, Kelan). Lunsford, Zach pass incomplete to Cannon, Luke, QB hurry by Ofoegbu, W Cannon, Elijah rush for 2 yards to the ALCOA46 (Greer, L.; Houston, Jordan). Lunsford, Zach pass incomplete to Cannon, Luke, PENALTY ALCOA holding declined. Harris, Jordan punt 42 yards to the ENASH12, Braxton, Jr. return 32 yards to the ENASH44 (Harris, Jordan). <i>Splays, 13 yards, 2:21</i> trive start at 01:16. 14 Beard, Z. pass complete to Gordon, IV, F. for 2 yards to the ENASH46 (Scales, Juwelz). 15 Winstead, Purez rush for loss of 3 yards to the ENASH43 (Cornett, B.). END OF 3rd QUARTER: Alcoa High School 31, East Nashville 26 Time 1st Downs	R11
1-10 / 2-7 / 2-10 / 3-8 / 4-8 / EAST NA 1- 2-1	Alcoa 33 Alcoa 36 Alcoa 44 Alcoa 44 Alcoa 46 Alcoa 46 SHVI LLE c 10 Enash 4 8 Enash 4 Quarter Sun	8 plays, 42 yards, 3:40 Lassiter, Tony kickoff 43 yards to the ALCOA17, Duggan, Brennen return 16 yards to the ALCOA33 (Lanier, D.; Burgess, C.). DOL drive start at 03:37. Barrett, Colby rush for 3 yards to the ALCOA36 (Curry, Tion). Cannon, Elijah rush for 8 yards to the ALCOA44, 1ST DOWN ALCOA (Pointer, Jr.; Anderson, Kelan). Lunsford, Zach pass incomplete to Cannon, Luke, QB hurry by Ofoegbu, W Cannon, Elijah rush for 2 yards to the ALCOA46 (Greer, L.; Houston, Jordan). Lunsford, Zach pass incomplete to Cannon, Luke, PENALTY ALCOA holding declined. Harris, Jordan punt 42 yards to the ENASH12, Braxton, Jr. return 32 yards to the ENASH44 (Harris, Jordan). Itrive start at 01:16. Market Beard, Z. pass complete to Gordon, IV, F. for 2 yards to the ENASH46 (Scales, Juwelz). Minstead, Purez rush for loss of 3 yards to the ENASH43 (Cornett, B.). END OF 3rd QUARTER: Alcoa High School 31, East Nashville 26 Time 1st Downs Conversions nmary Score Poss R Score N Y Y Y Lunsford, Zach passing Penalties	R11
1-10 / 2-7 / 2-10 / 3-8 / 4-8 / EAST NA 1- 2-1	Alcoa 33 Alcoa 36 Alcoa 44 Alcoa 44 Alcoa 46 Alcoa 46 Alcoa 46 SHVILLE c 10 Enash 4 8 Enash 4	B plays, 42 yards, 3:40 Lassiter, Tony kickoff 43 yards to the ALCOA17, Duggan, Brennen return 16 yards to the ALCOA33 (Lanier, D.; Burgess, C.). OUL drive start at 03:37. Barrett, Colby rush for 3 yards to the ALCOA36 (Curry, Tion). Cannon, Elijah rush for 8 yards to the ALCOA44, 1ST DOWN ALCOA (Pointer, Jr.; Anderson, Kelan). Lunsford, Zach pass incomplete to Cannon, Luke, QB hurry by Ofoegbu, W Cannon, Elijah rush for 2 yards to the ALCOA46 (Greer, L.; Houston, Jordan). Lunsford, Zach pass incomplete to Cannon, Luke, PENALTY ALCOA holding declined. Harris, Jordan punt 42 yards to the ENASH12, Braxton, Jr. return 32 yards to the ENASH44 (Harris, Jordan). Vinstead, Purez rush for loss of 3 yards to the ENASH43 (Cornett, B.). END OF 3rd QUARTER: Alcoa High School 31, East Nashville 26 Time 1st Downs Conversions nmary Score Poss R P X School 0 0 0 0 3 1 3 2 2-5-0-12 0 0 3 0 3 0 3 0 3 0 3 0 <td>R11</td>	R11



Quickie Statistics (3rd quarter) Alcoa High School vs East Nashville (Dec. 2, 2022 at Chattanooga, Tenn.)



	ALCOA	ENASH
Score	31	26
FIRST DOWNS	11	17
RUSHES-YARDS (NET)	19-81	35-166
PASSING YDS (NET)	119	108
Passes Att-Comp-Int	11-7-0	15-10-1
TOTAL OFFENSE PLAYS-YARDS	30-200	50-274
Fumble Returns-Yards	0-0	0-0
Punt Returns-Yards	0-0	1-32
Kickoff Returns-Yards	5-53	5-65
Interception Returns-Yards	1-27	0-0
Punts (Number-Avg)	3-29.7	1-35.0
Fumbles-Lost	1-0	1-1
Penalties-Yards	4-37	5-46
Possession Time	14:21	21:32
Third-Down Conversions	2 of 5	3 of 7
Fourth-Down Conversions	0 of 0	2 of 2

Alcoa High School

East Nashville

Rushing Cannon, Elijah Harris, Jordan Barrett, Colby Lunsford, Zach	No. Gain LossNetTDLgAvg9464420194.76320321105.32909064.5202-2000-1.0	<u>Rushing</u> Waters, T. Beard, Z. Gordon, IV, F. Winstead, Purez	1 2 0 2	D Lg Avg 1 30 6.2 2 10 3.5 0 2 2.0 0 0 -3.0
Passing Lunsford, Zach	C-A-I Yds TD Long Sack 7-11-0 119 2 40 0	Passing Beard, Z.	C-A-IYdsTD I10-15-11081	Long Sack 34 1
<u>Receiving</u> Owens, Eli Cannon, Luke Harris, Jordan Cannon, Elijah	No.YardsTDLong323011229218140040127027	<u>Receiving</u> Gordon, IV, F. Lanier, D. Joyner, Bobby		ng 34 15 5
<u>Punting</u> Harris, Jordan TEAM	No.YdsAvgLongIn20TB27939.5421011010.01000	<u>Punting</u> Lassiter, Tony	No. Yds Avg Long 1 35 35.0 35	
Punt Returns	No. Yards TD Long	Punt Returns Braxton, Jr.	No. Yards TD Lor 1 32 0	ng 32
<u>Kick Returns</u> Duggan, Brennen Stephens, G.	No. Yards TD Long 3 37 0 25 1 0 0 0	Kick Returns Robinson, Zhian Braxton, Jr.		ng 27 16
Tackles	UA-A Total Sacks TFL	Tackles	UA-A Total Sacks	TFL
Barrett, Colby	3-7 6.5 0.0 0.0	Anderson, Kelan	2-5 4.5 0.0	0.0
Harris, Jordan Davis, Aaron	5-0 5.0 0.0 0.0 3-4 5.0 1.0 1.0	Robinson, Zhian Ofoegbu, W.	3-13.50.02-23.00.0	0.0 2.0
McCord, Joe	3-4 5.0 0.0 0.0	Pointer, Jr.	1-4 3.0 0.0	0.0
<u>Qtr</u> Time	Scoring Play			V-H
1st 08:34	ENASH - Waters, T. 24 yd run (Lassiter,			0 - 6
01:30 2nd 07:38	ALCOA - Cannon, Luke 18 yd pass from Lunsford, Zach ENASH - Beard, Z. 3 yd run (Beard, Z. r		1:40	7 - 6 7 - 14
2nd 07:38 05:43	ALCOA - Harris, Jordan 3 yd run (Laude		1.53	14 - 14
04:50	ALCOA - Cornett, B. 27 yd interception	return (Lauderback,	B. kick)	21 - 14
00:31	ENASH - Beard, Z. 1 yd run (Lassiter, Te	ony kick blockd), 11-	67 4:12	21 - 20
00:08	ALCOA - Cannon, Luke 11 yd pass from Lunsford, Zach		0:23	28 - 20
00:00	ALCOA - Lauderback, B. 23 yd field goal			31 - 20
3rd 03:45	ENASH - Joyner, Bobby 5 yd pass from Beard, Z. (Bear	rd, Z. rush falled), 8-42 3:40		31 - 26



Play-by-Play Summary (4th quarter) Alcoa High School vs East Nashville (Dec. 2, 2022 at Chattanooga, Tenn.)



 3-11 Enash 43 Start of 4th quarter, clock 12:00. 3-11 Enash 43 Beard, Z. pass incomplete to Joyner, Bobby (Harris, Jordan). 	
4-11 Enash 43 Lassiter, Tony punt 1 yards to the ENASH44, out-of-bounds. 3 plays, minus 1 yard, 1:29	
ALCOA HIGH SCHOOL drive start at 11:47.	
1-10 Enash 44 Lunsford, Zach pass incomplete to Harris, Jordan.	D10
2-10 Enash 44 Lunsford, Zach pass complete to Cannon, Luke for 44 yards to the ENASHO, 1ST DOWN ALCOA, TOUCHDOWN, clock 11:32.	P12
1-G Enash 03 Lauderback, B. kick attempt good.	
Alcoa High School 38, East Nashville 26	
<i>2 plays, 44 yards, 0:23</i> Ruiz-Gapillas kickoff 54 yards to the ENASH6, Gordon, IV, F. return 16 yards to the	
ENASH22 (Graf, Eli).	
EAST NASHVILLE drive start at 11:24.	
1-10 Enash 22 Waters, T. rush for 1 yard to the ENASH23 (Long, Riley; Scales, Juwelz). 2-9 Enash 23 Beard, Z. rush for no gain to the ENASH23 (Davis, Aaron).	
3-9 Enash 23 Timeout East Nashville, clock 09:55.	
3-9 Enash 23 Beard, Z. pass incomplete to Joyner, Bobby (Graf, Eli), QB hurry by McCord, Joe, PENALTY	
ENASH illegal procedure declined. 4-9 Enash 23 Lassiter, Tony punt 21 yards to the ENASH44, downed. <i>3 plays, 1 yard, 1:43</i>	
ALCOA HIGH SCHOOL drive start at 09:41.	
1-10 Enash 44 Cannon, Elijah rush for 10 yards to the ENASH34, 1ST DOWN ALCOA (Anderson, Kelan; Curry, Tion).	R13
1-10 Enash 34 Cannon, Elijah rush for 22 yards to the ENASH12, 1ST DOWN ALCOA (Usher, Elijah).	R14
1-10 Enash 12 Cannon, Elijah rush for 9 yards to the ENASH3 (Pointer, Jr.; Morton, Antoni). 2-1 Enash 03 Lunsford, Zach rush for 1 yard to the ENASH2 (Usher, Elijah), PENALTY ALCOA illegal block	
10 yards to the ENASH12.	
2-10 Enash 12 2nd and 10.	
2-10 Enash 12 Harris, Jordan rush for 12 yards to the ENASH0, 1ST DOWN ALCOA, TOUCHDOWN, clock 07:36. <u>1-G</u> Enash 03 Lauderback, B. kick attempt good.	R15
1-G Enash 03 Lauderback, B. kick attempt good. Alcoa High School 45, East Nashville 26	
5 plays, 44 yards, 2:10	
Ruiz-Gapillas kickoff 44 yards to the ENASH16, Joyner, Bobby return 13 yards to the ENASH29 (Graf, Eli).	
EAST NASHVILLE drive start at 07:31.	
1-10 Enash 29 Winstead, Purez rush for 4 yards to the ENASH33 (Barrett, Colby).	
2-6 Enash 33 Winstead, Purez rush for 10 yards to the ENASH43, 1ST DOWN ENASH (Harris, Jordan; Bogan, Kaden).	R18
1-10 Enash 43 Johnson, Keith rush for 4 yards to the ENASH47 (Long, Riley). 2-6 Enash 47 Lamb, Martez sacked for loss of 7 yards to the ENASH40 (McCord, Joe).	
3-13 Enash 40 Lamb, Martez pass complete to Joyner, Bobby for 46 yards to the ALCOA14, 1ST DOWN ENASH	P19
(Harris, Jordan). 1-10 Alcoa 14 Winstead, Purez rush for 1 yard to the ALCOA13 (Davis, Aaron).	
2-9 Alcoa 13 Winstead, Purez rush for loss of 2 yards to the ALCOA15 (Davis, Aaron).	
3-11 Alcoa 15 Lamb, Martez sacked for loss of 9 yards to the ALCOA24 (McCord, Joe).	
 4-20 Alcoa 24 Timeout East Nashville, clock 02:37. 4-20 Alcoa 24 Lamb, Martez sacked for loss of 9 yards to the ALCOA33 (Shereef, Samir). 	
9 plays, 38 yards, 4:55	
ALCOA HIGH SCHOOL drive start at 02:36.	
 1-10 Alcoa 33 Cannon, Elijah rush for loss of 1 yard to the ALCOA32 (Ofoegbu, W.). 2-11 Alcoa 32 Graf, Eli rush for 3 yards to the ALCOA35 (Anderson, Kelan). 	
3-8 Alcoa 35 Graf, Eli rush for no gain to the ALCOA35 (Mayes, Frank; Arnold, Anthony).	
4-8 Alcoa 35 PENALTY ALCOA delay of game 5 yards to the ALCOA30.	
4-13 Alcoa 30 Harris, Jordan punt 17 yards to the ALCOA47, downed.	
<i>3 plays, minus 3 yards, 2:32</i> EAST NASHVILLE drive start at 00:04.	
1-10 Alcoa 47 TEAM rush for loss of 1 yard to the ALCOA48.	
End of game, clock 00:00. <i>1 play, minus 1 yard, 0:04</i>	
FINAL SCORE: Alcoa High School 45, East Nashville 26	
Time 1st Downs Conversions	
Quarter Summary Score Poss R P X T 3rd 4th Rushing Passing Penalties	
Alcoa High School 14 05:05 3 1 0 4 0-1 0-0 8-56 1-2-0-44 2-15 East Nashville 0 06:55 1 1 0 2 1-4 0-1 11-(-8) 1-3-0-46 0-0	
East Nashville 0 06:55 1 1 0 2 1-4 0-1 11-(-8) 1-3-0-46 0-0	



Quickie Statistics (4th quarter) Alcoa High School vs East Nashville (Dec. 2, 2022 at Chattanooga, Tenn.)



	ALCOA	ENASH
Score	45	26
FIRST DOWNS	15	19
RUSHES-YARDS (NET)	27-137	46-158
PASSING YDS (NET)	163	154
Passes Att-Comp-Int	13-8-0	18-11-1
TOTAL OFFENSE PLAYS-YARDS	40-300	64-312
Fumble Returns-Yards	0-0	0-0
Punt Returns-Yards	0-0	1-32
Kickoff Returns-Yards	5-53	7-94
Interception Returns-Yards	1-27	0-0
Punts (Number-Avg)	4-26.5	3-19.0
Fumbles-Lost	1-0	1-1
Penalties-Yards	6-52	5-46
Possession Time	19:26	28:27
Third-Down Conversions	2 of 6	4 of 11
Fourth-Down Conversions	0 of 0	2 of 3

Alcoa High School

East Nashville

/ lieba ringri bei	1001	East Nashville		
Rushing	No. Gain Loss Net TD Lg Avg		No. Gain Loss Net TD	
Cannon, Elijah	13 87 5 82 0 22 6.3	Waters, T.	20 120 1 119 1	
Harris, Jordan	7 44 0 44 2 12 6.3	Beard, Z.	15 52 3 49 2	
Barrett, Colby	2 9 0 9 0 6 4.5	Winstead, Purez	5 15 5 10 C	
Graf, Eli	2 3 0 3 0 3 1.5	Johnson, Keith	1 4 0 4 C	0 4 4.0
Passing	C-A-I Yds TD Long Sack	Passing		ong Sack
Lunsford, Zach	8-13-0 163 3 44 0	Beard, Z.	10-17-1 108 1	34 1
		Lamb, Martez	1-1-0 46 0	46 3
Receiving	No. Yards TD Long	Receiving	No. Yards TD Lon	
Cannon, Luke	3 73 3 44	Gordon, IV, F.		4
Owens, Eli	3 23 0 11	Joyner, Bobby		6
Harris, Jordan	1 40 0 40	Lanier, D.	2 26 0 1	5
Cannon, Elijah	1 27 0 27			
Punting	No. Yds Avg Long In20 TB		No. Yds Avg Long	
Harris, Jordan	3 96 32.0 42 1 0	Lassiter, Tony	3 57 19.0 35	0 0
TEAM	1 10 10.0 10 0 0			
Punt Returns	No. Yards TD Long	Punt Returns	No. Yards TD Long	a
		Braxton, Jr.	1 32 0 3	
Kick Returns	No. Yards TD Long	Kick Returns	No. Yards TD Long	a
Duggan, Brenner		Robinson, Zhian	3 43 0 2	
Graf, Eli	1 16 0 16	Braxton, Jr.	2 22 0 1	6
Tackles	UA-A Total Sacks TFL		UA-A Total Sacks	TFL
Davis, Aaron	6-4 8.0 1.0 2.0	Anderson, Kelan	3-6 6.0 0.0	0.0
Barrett, Colby	4-7 7.5 0.0 0.0	Ofoegbu, W.	3-2 4.0 0.0	3.0
McCord, Joe	5-4 7.0 2.0 2.0	Robinson, Zhian	3-1 3.5 0.0	0.0
<u>Qtr</u> Time	Scoring Play			V-H
1st 08:34	ENASH - Waters, T. 24 yd run (Lassiter,			0 - 6
01:30	ALCOA - Cannon, Luke 18 yd pass from Lunsford, Zach		:40	7 - 6
2nd 07:38	ENASH - Beard, Z. 3 yd run (Beard, Z. r			7 - 14
05:43	ALCOA - Harris, Jordan 3 yd run (Laude			14 - 14
04:50	ALCOA - Cornett, B. 27 yd interception			21 - 14
00:31	ENASH - Beard, Z. 1 yd run (Lassiter, T			21 - 20
00:08	ALCOA - Cannon, Luke 11 yd pass from Lunsford, Zach			28 - 20
00:00	ALCOA - Lauderback, B. 23 yd field goal			31 - 20
3rd 03:45 4th 11:32	ENASH - Joyner, Bobby 5 yd pass from Beard, Z. (Bear			31 - 26
4th 11:32				
07:36	ALCOA - Cannon, Luke 44 yd pass from Lunsford, Zach ALCOA - Harris, Jordan 12 yd run (Laud			38 - 26 45 - 26

2021 Class 3A State Football Playoffs

November 5 - December 3, 2021





Notes:

All times are local time. In the first and second rounds the higher seeded team shall be the host school. In the third round and semifinals in odd-numbered years the top team in each bracket shall be the host team. If two teams from the same region meet in the third round, the team seeded higher in the region standings shall host.

Scoring Summary (Final) TSSAA Blue Cross Bowl EAST NASHVILLE vs ALCOA (Dec 03, 2021 at Chattanooga, TN)

EAST NASHVILLE (10-5) vs. ALCOA (13-1) Date: Dec 03, 2021 • Site: Chattanooga, TN • Stadium: Finley Stadium Attendance:

Score by Quarters	1	2	3	4	Total
EAST NASHVILLE	0	7	7	0	14
ALCOA	7	21	3	14	45

Qtr Time	Scoring Play	V-H
1st 01:26	ALCOA - Bryant, Isaiah 47 yd pass from Buckles, Caden (Lauderback, B. kick), 1-47 0:09	0 - 7
2nd 09:30	ALCOA - Buckles, Caden 1 yd run (Lauderback, B. kick), 3-20 1:34	0 - 14
06:17	ALCOA - Buckles, Caden 6 yd run (Lauderback, B. kick), 3-6 1:08	0 - 21
04:51	ALCOA - Harris, Jordan 1 yd run (Lauderback, B. kick), 4-25 1:16	0 - 28
01:25	ENASH - Beard, Z. 3 yd run (Lainez-Polanco kick), 9-64 3:17	7 - 28
3rd 07:19	ENASH - Gordon, IV, F. 12 yd pass from Beard, Z. (Lainez-Polanco kick), 13-54 4:33	14 - 28
02:14	ALCOA - Lauderback, B. 20 yd field goal, 13-61 4:59	14 - 31
4th 10:56	ALCOA - Salter, Itty 24 yd run (Lauderback, B. kick), 4-43 1:46	14 - 38
06:23	ALCOA - Buckles, Caden 2 yd run (Lauderback, B. kick), 7-36 3:03	14 - 45

Kickoff time: 11:07 am • End of Game: 1:31 pm • Total elapsed time: 2:24 Officials: Referee: David Harris; Umpire: Paul Hare; Linesman: Floyd Flippin; Line judge: Kelvin Reddick; Back judge: Bill Milam; Field judge: Shane Cox; Side judge: Brandon Moore; Center judge: M. Clements ECO; Temperature: 66 • Wind: WNW 2 • Weather: Sunny Most valuable player: Caden Buckles, Alcoa

Team Statistics (Final) TSSAA Blue Cross Bowl EAST NASHVILLE vs ALCOA (Dec 03, 2021 at Chattanooga, TN)

	ENASH	ALCOA
FIRST DOWNS	11	16
Rushing	7	11
Passing	3	5
Penalty	1	0
NET YARDS RUSHING	59	216
Rushing Attempts	42	36
Average Per Rush	1.4	6.0
Rushing Touchdowns	1	5
Yards Gained Rushing	146	216
Yards Lost Rushing	87	0
NET YARDS PASSING	65	117
Completions-Attempts-Int	9-16-0	12-17-1
Average Per Attempt	4.1	6.9
Average Per Completion	7.2	9.8
Passing Touchdowns	1	1
TOTAL OFFENSE YARDS	124	333
Total offense plays	58	53
Average Gain Per Play	2.1	6.3
Fumbles: Number-Lost	3-2	1-1
Penalties: Number-Yards	3-15	7-45
PUNTS-YARDS	4-22 5.5	2-54 27.0
Average Yards Per Punt Net Yards Per Punt	2.0	27.0
Inside 20	2.0	27.0
50+ Yards	0	0
Touchbacks	0	0
Fair catch	0	0
KICKOFFS-YARDS	3-103	8-343
Average Yards Per Kickoff	34.3	42.9
Net Yards Per Kickoff	31.3	27.4
Touchbacks	0	0
Fair Catch Yards	0	0
Punt returns: Number-Yards-TD	1-0-0	1-14-0
Average Per Return	0.0	14.0
Kickoff returns: Number-Yds-TD	8-124-0	3-9-0
Average Per Return	15.5	3.0
Interceptions: Number-Yds-TD	1-23-0	0-0-0
Fumble Returns: Number-Yds-TD	0-0-0	0-0-0
Miscellaneous Yards	0	0
Possession Time	26:09	21:51
1st Quarter	7:43	4:17
2nd Quarter	6:52	5:08
3rd Quarter	6:13	5:47
4th Quarter	5:21	6:39
Third-Down Conversions	3 of 13	3 of 8
Fourth-Down Conversions	3 of 5	2 of 2
Red-Zone Scores-Chances	2-3	5-6
Touchdowns	2-3	4-6
Field goals	0-3	1-6
Sacks By: Number-Yards	0-0	4-36
PAT Kicks	2-2	6-6
Field Goals	0-0	1-1
Points off turnovers	0	7

Individual Statistics (Final) TSSAA Blue Cross Bowl EAST NASHVILLE vs ALCOA (Dec 03, 2021 at Chattanooga, TN)

EAST NASHVILLE

ALCOA

RushingNo. Gain LossNetTDLgAvgFord, Amarion29114121020283.5Wilson, Willie2160160108.0Gordon, IV, F.1808088.0Trotter, D.2012-1200-6.0TEAM2027-2700-13.5Beard, Z.6836-2815-4.7Totals4214687591281.4	RushingNo. Gain LossNetTDLgAvgHarris, Jordan7690691279.9Buckles, Caden14520523103.7Salter, Itty6450451247.5Cannon, Elijah5360360157.2Foster, D.J.2909054.5Salter, Shannon2505052.5Totals3621602165276.0
PassingC-A-IYdsTDLongSackBeard, Z.9-16-0651234Totals9-16-0651234	PassingC-A-IYdsTDLongSackBuckles, Caden12-17-11171470Totals12-17-11171470
ReceivingNo. YardsTDLongGordon, IV, F.661123Wilson, Willie3405Totals965123	ReceivingNo.YardsTDLongHarris, Jordan543017Newman, Major3707Bryant, Isaiah252147Salter, Itty110010Foster, D.J.1505Totals12117147
PuntingNo.YdsAvgLongIn20TBLainez-Polanco2126.0180Wilson, Willie11010.0100TEAM100.000Totals4225.5180	PuntingNo.YdsAvgLongIn20TBBledsoe, Colby25427.03100Totals25427.03100
PuntKickoffInterceptReturnsNo YdsLgNo YdsLgNo YdsLgWilson, Willie10023924000Lanier, D.00012020000Gordon, IV, F.00081242412323Totals10081242412323	PuntKickoffInterceptReturnsNo YdsLg No YdsLg No YdsLgNewman, Major11200000Bryant, Isaiah00010000Williams, M.02200000Williams, Jamal00029900Totals114239900
Field goals Qtr Time Dist Result	Field goalsQtrTimeDistResultLauderback, B.3rd02:1420 yardsGood
<u>Kickoffs</u> <u>No. Yards Avg TB OB</u> Lainez-Polanco 3 103 34.3 0 0	KickoffsNo.YardsAvgTBOBLauderback, B.834342.900
All-purposeRunRcvKRPRIRTotalGordon, IV, F.86165023157Ford, Amarion102000102Wilson, Willie164390059Lanier, D.00200020	All-purposeRunRcvKRPRIRTotalHarris, Jordan6943000112Salter, Itty451000055Buckles, Caden5200052Bryant, Isaiah05200052

FUMBLES: EAST NASHVILLE-TEAM 1-1; Gordon, IV, F. 1-1; Trotter, D. 1-0. ALCOA-Buckles, Caden 1-1.

Defensive Statistics (Final) TSSAA Blue Cross Bowl EAST NASHVILLE vs ALCOA (Dec 03, 2021 at Chattanooga, TN)

# EAST NASHVILLE	Solo	Ast	Total	Sacks-Yds	TFL-Yds	FF	FR-Yds	Int-Yds	BrUp	Blks	QBH
20 Archibald, K.	7	1	7.5	-	-	-	-	-	1	-	-
44 Pointer, Jr.	3	4	5.0	-	-	-	-	-	-	-	-
8 Campbell, Jerry	2	5	4.5	-	-	-	-	-	-	-	-
55 Shute, La'monte	2	3	3.5	-	-	1	-	-	-	-	-
10 Braxton, Jr.	2	2	3.0	-	1.0-5	-	-	-	-	-	-
30 Adkins, Chazell	1	4	3.0	-	-	-	-	-	-	-	-
7 Trotter, D.	2	1	2.5	-	-	-	-	-	-	-	-
42 Sanderfer, S.	2	1	2.5	-	-	-	-	-	-	-	-
5 Wilson, Willie	2	0	2.0	-	-	-	-	-	-	-	-
35 Houston, Jordan	1	2	2.0	-	-	-	1-0	-	-	-	-
4 Brown, Elijah	1	1	1.5	-	-	-	-	-	-	-	-
49 Ofoegbu, W.	1	1	1.5	-	-	-	-	-	-	-	-
52 Hyde, Emarrius	1	1	1.5	-	-	-	-	-	-	-	-
22 Usher, Elijah	1	0	1.0	-	-	-	-	-	-	-	-
15 Greer, L.	1	0	1.0	-	-	-	-	-	-	-	-
3 Gordon, IV, F.	1	0	1.0	-	-	-	-	1-23	-	-	-
Totals	30	26	43.0	0.0-0	1.0-5	1	1-0	1-23	1	0	0
# ALCOA	Solo			Sacks-Yds	TFL-Yds	FF	FR-Yds	Int-Yds	BrUp	Blks	QBH
2 Davis, Aaron	5	7	8.5	1.0-10	2.0-13	-	-	-	-	-	-
3 Newman, Major	6	4	8.0	-	1.0-4	1	-	-	2	1	-
56 Cornett, B.	4	3	5.5	-	-	-	-	-	-	-	-
4 Williams, Jamal	4	1	4.5	1.0-10	1.0-10	-	-	-	2	-	-
1 Williams, M.	3	3	4.5	0.5-5	1.5-11	-	-	-	-	-	-
21 Scales, Juwelz	1	5	3.5	-	-	-	-	-	-	-	-
18 Duggan, Brennen	2	2	3.0	-	-	-	-	-	-	-	-
45 McCord, Joe	2	2	3.0	1.0-8	3.0-10	-	-	-	-	-	1
9 Harris, Jordan	2	2	3.0	-	-	-	-	-	-	-	-
54 Long, Riley	1	3	2.5	0.5-3	1.5-4	-	-	-	-	-	-
12 Graf, Eli	1	2	2.0	-	0.5-1	-	-	-	-	-	-
50 Bogan, Kaden	1	1	1.5	-	-	-	-	-	-	-	-
7 Cannon, Elijah	1	0	1.0	-	-	-	-	-	-	-	-
10 Buckles, Caden	1	0	1.0	-	-	-	-	-	-	-	-
44 Owens, Eli	1	0	1.0	-	-	-	-	-	-	-	-
77 Hodge, Max	1	0	1.0	-	-	-	-	-	-	-	-
51 Burchfield, K.	0	1	0.5	-	-	-	-	-	-	-	-
8 Bryant, Isaiah	0	1	0.5	-	-	-	1-0	-	-	-	-
16 Stephens, G.	0	1	0.5	-	0.5-0	-	-	-	-	-	-
5 Bledsoe, Colby	0	0	0.0	-	-	-	1-0	-	-	-	-
Totals	36	38	55.0	4.0-36	11.0-53	1	2-0	0-0	4	1	1

Drive Chart (By Team) (Final) TSSAA Blue Cross Bowl EAST NASHVILLE vs ALCOA (Dec 03, 2021 at Chattanooga, TN)

			Drive S	tarted		Drive	e Ended	Consum	ied
Team	Qtr	Spot	Time	Obtained	Spot	Time	How lost	PI - Yds	TOP
ENASH	1st	E42	10:40	Punt	A43	07:03	Fumble	9 - 15	3:37.
ENASH		E13	04:15	Fumble	E29	01:35	Punt	5 - 16	2:40
ENASH		E26	01:21	Kickoff	E34	11:04	Punt	4 - 8	2:17
ENASH	2nd	E27	09:23	Kickoff	E12	07:15	Punt	3 - (15)	2:08
ENASH		E25	06:17	Kickoff	E25	06:07	Fumble	0 - 0	0:10
ENASH		E36	04:42	Kickoff	A00	01:25	*TOUCHDOWN	9 - 64	3:17.
ENASH		E42	00:15	Interception	E40	00:00	End of half	1 - (2)	0:15
ENASH	3rd	E46	11:52	Kickoff	A00	07:19	*TOUCHDOWN	13 - 54	4:33.
ENASH		E34	02:06	Kickoff	E33	00:42	Punt	3 - (1)	1:24
ENASH	4th	E31	10:49	Kickoff	E36	09:26	Downs	4 - 5	1:23
ENASH		E36	05:57	Kickoff	E42	04:45	Downs	4 - 6	1:12
ENASH		E20	02:13	Punt	E09	00:00	End of half	3 - (11)	2:13

	1st	2nd	3rd	4th	1st	2nd	
EAST NASHVILLE	Qtr	Qtr	Qtr	Qtr	Half	Half	Total
Time of possession	07:43	06:52	06:13	05:21	14:35	11:34	26:09
3rd down conversions	1-3	1-3	1-4	0-3	2-6	1-7	3-13
Average field position	E27	E35	E40	E29	E31	E33	E32
4th down conversions	1-1	0-0	2-2	0-2	1-1	2-4	3-5

			Drive S	tarted		Driv	e Ended	Consum	ned
Team	Qtr	Spot	Time	Obtained	Spot	Time	How lost	PI - Yds	TOP
ALCOA	1st	A22	12:00	Kickoff	A27	10:40	Punt	3 - 5	1:20
ALCOA		A43	07:03	Fumble	E13	04:15	Fumble	6 - 44	2:48.
ALCOA		E47	01:35	Punt	E00	01:26	*TOUCHDOWN	1 - 47	0:09
ALCOA	2nd	E20	11:04	Punt	E00	09:30	*TOUCHDOWN	3 - 20	1:34.
ALCOA		E06	07:15	Punt	E00	06:07	*TOUCHDOWN	3 - 6	1:08.
ALCOA		E25	06:07	Fumble	E00	04:51	*TOUCHDOWN	4 - 25	1:16.
ALCOA		A28	01:23	Kickoff	E40	00:15	Interception	7 - 32	1:08
ALCOA	3rd	A36	07:13	Kickoff	E03	02:14	*FIELD GOAL	13 - 61	4:59.
ALCOA		E43	00:42	Punt	E00	10:56	*TOUCHDOWN	4 - 43	1:46
ALCOA	4th	E36	09:26	Downs	E00	06:23	*TOUCHDOWN	7 - 36	3:03.
ALCOA		E42	04:45	Downs	E43	02:13	Punt	3 - (1)	2:32

	1st	2nd	3rd	4th	1st	2nd	
ALCOA	Qtr	Qtr	Qtr	Qtr	Half	Half	Total
Time of possession	04:17	05:08	05:47	06:39	09:25	12:26	21:51
3rd down conversions	0-1	1-2	2-3	0-2	1-3	2-5	3-8
Average field position	A39	E31	A46	E39	E44	E47	E45
4th down conversions	0-0	1-1	0-0	1-1	1-1	1-1	2-2

Drive Chart (By Quarter) (Final) TSSAA Blue Cross Bowl EAST NASHVILLE vs ALCOA (Dec 03, 2021 at Chattanooga, TN)

			Drive St	tarted		Drive	e Ended	Consum	ned
Team	Qtr	Spot	Time	Obtained	Spot	Time	How lost	PI - Yds	TOP
ALCOA	1st	A22	12:00	Kickoff	A27	10:40	Punt	3 - 5	1:20
ENASH		E42	10:40	Punt	A43	07:03	Fumble	9 - 15	3:37.
ALCOA		A43	07:03	Fumble	E13	04:15	Fumble	6 - 44	2:48.
ENASH		E13	04:15	Fumble	E29	01:35	Punt	5 - 16	2:40
ALCOA		E47	01:35	Punt	E00	01:26	*TOUCHDOWN	1 - 47	0:09
ENASH		E26	01:21	Kickoff	E34	11:04	Punt	4 - 8	2:17
ALCOA	2nd	E20	11:04	Punt	EOO	09:30	*TOUCHDOWN	3 - 20	1:34 .
ENASH		E27	09:23	Kickoff	E12	07:15	Punt	3 - (15)	2:08
ALCOA		E06	07:15	Punt	E00	06:07	*TOUCHDOWN	3 - 6	1:08.
ENASH		E25	06:17	Kickoff	E25	06:07	Fumble	0 - 0	0:10
ALCOA		E25	06:07	Fumble	E00	04:51	*TOUCHDOWN	4 - 25	1:16.
ENASH		E36	04:42	Kickoff	A00	01:25	*TOUCHDOWN	9 - 64	3:17.
ALCOA		A28	01:23	Kickoff	E40	00:15	Interception	7 - 32	1:08
ENASH		E42	00:15	Interception	E40	00:00	End of half	1 - (2)	0:15
ENASH	3rd	E46	11:52	Kickoff	A00	07:19	*TOUCHDOWN	13 - 54	4:33 .
ALCOA		A36	07:13	Kickoff	E03	02:14	*FIELD GOAL	13 - 61	4:59.
ENASH		E34	02:06	Kickoff	E33	00:42	Punt	3 - (1)	1:24
ALCOA		E43	00:42	Punt	E00	10:56	*TOUCHDOWN	4 - 43	1:46
ENASH	4th	E31	10:49	Kickoff	E36	09:26	Downs	4 - 5	1:23
ALCOA		E36	09:26	Downs	E00	06:23	*TOUCHDOWN	7 - 36	3:03.
ENASH		E36	05:57	Kickoff	E42	04:45	Downs	4 - 6	1:12
ALCOA		E42	04:45	Downs	E43	02:13	Punt	3 - (1)	2:32
ENASH		E20	02:13	Punt	E09	00:00	End of half	3 - (11)	2:13

Play-by-Play Summary (1st quarter) EAST NASHVILLE vs ALCOA (Dec 03, 2021 at Chattanooga, TN)

 Alcoa wins toss and will receive: East Nashville defend west goal 1-10 Enash 40 ENASH ball on ENASH40. Lainez-Polanco kickoff 38 yards to the ALCOA22, Williams, Jamal return 0 yards to the ALCOA22, out-of-bounds. 1-10 Alcoa 22 Buckles, Caden pass complete to Newman, Major for no gain to the ALCOA22 (Houston, Jordan; Archibald, K.). 2-10 Alcoa 22 Buckles, Caden pass incomplete to Harris, Jordan. 4-5 Alcoa 27 Buckles, Caden pass incomplete to Harris, Jordan. 4-5 Alcoa 27 Buckles, Caden pass incomplete to Harris, Jordan. 4-5 Alcoa 27 Buckles, Caden pass incomplete to Harris, Jordan. 4-5 Alcoa 27 Buckles, Caden pass incomplete to Harris, Jordan. 4-5 Alcoa 27 Bledsoe, Colby punt 31 yards to the ENASH42, Wilson, Willie return 0 yards to the ENASH42. <i>3 plays, 5 yards, 1:20</i> EAST NASHVI LLE drive start at 10:40. 1-10 Enash 42 Ford, Amarion rush for 12 yards to the ALCOA46, 1ST DOWN ENASH (Newman, Major; Harris, Jordan). 1-10 Alcoa 46 Ford, Amarion rush for 12 yards to the ALCOA45 (Scales, Juwelz; Newman, Major). 3-9 Alcoa 45 Beard, Z. pass complete to Gordon, IV, F. for 7 yards to the ALCOA38 (Newman, Major). 4-2 Alcoa 38 Beard, Z. rush for 5 yards to the ALCOA28 (Scales, Juwelz; Navena, Major). 4-2 Alcoa 38 Ford, Amarion rush for 5 yards to the ALCOA28 (Scales, Juwelz; Navena, Major). 2-5 Alcoa 28 Ford, Amarion rush for 5 yards to the ALCOA28 (Scales, Juwelz; Navena, Major; Davis, Aaron). 3-2 Alcoa 25 Ford, Amarion rush for 7 yards to the ALCOA28 (Scales, Juwelz; Navena). 1-10 Alcoa 18 Timeout ALCOA, clock 07:12. 1-10 Alcoa 1
Lainez-Polanco kickoff 38 yards to the ALCOA22, Williams, Jamal return 0 yards to the ALCOA22, out-of-bounds. 1-10 Alcoa 22 Buckles, Caden pass complete to Newman, Major for no gain to the ALCOA22 (Houston, Jordan; Archibald, K.). 2-10 Alcoa 22 Buckles, Caden rush for 5 yards to the ALCOA27 (Pointer, Jr.). 3-5 Alcoa 27 Buckles, Caden pass incomplete to Harris, Jordan. 4-5 Alcoa 27 Bledsoe, Colby punt 31 yards to the ENASH42, Wilson, Willie return 0 yards to the ENASH42. <i>3 plays, 5 yards, 1:20</i> EAST NASHVILLE drive start at 10:40. 1-10 Enash 42 Ford, Amarion rush for 12 yards to the ALCOA46, 1ST DOWN ENASH (Newman, Major; Harris, Jordan). 1-10 Alcoa 46 Ford, Amarion rush for 12 yards to the ALCOA46, IST DOWN ENASH (Newman, Major; Harris, Jordan). 2-11 Alcoa 47 Ford, Amarion rush for 2 yards to the ALCOA45 (Scales, Juwelz; Newman, Major). 3-9 Alcoa 45 Beard, Z. pass complete to Gordon, IV, F. for 7 yards to the ALCOA38 (Newman, Major). 4-2 Alcoa 38 Beard, Z. rush for 5 yards to the ALCOA28 (Scales, Juwelz; Long, Riley). 2-5 Alcoa 28 Ford, Amarion rush for 5 yards to the ALCOA28 (Scales, Juwelz; Long, Riley). 2-5 Alcoa 28 Ford, Amarion rush for 7 yards to the ALCOA28 (Scales, Juwelz; Long, Riley). 3-2 Alcoa 18 Timeout ALCOA, clock 07: 12. 1-10 Alcoa 18 Timeout ALCOA, clock 07: 12.
 1-10 Alcoa 22 Buckles, Caden pass complete to Newman, Major for no gain to the ALCOA22 (Houston, Jordan; Archibald, K.). 2-10 Alcoa 22 Buckles, Caden rush for 5 yards to the ALCOA27 (Pointer, Jr.). 3-5 Alcoa 27 Buckles, Caden pass incomplete to Harris, Jordan. 4-5 Alcoa 27 Bledsoe, Colby punt 31 yards to the ENASH42, Wilson, Willie return 0 yards to the ENASH42. <i>3 plays, 5 yards, 1:20</i> EAST NASHVILLE drive start at 10:40. 1-10 Enash 42 Ford, Amarion rush for 12 yards to the ALCOA46, 1ST DOWN ENASH (Newman, Major; Harris, Jordan). 1-10 Alcoa 46 Ford, Amarion rush for loss of 1 yard to the ALCOA47 (Long, Riley). 2-11 Alcoa 47 Ford, Amarion rush for 2 yards to the ALCOA45 (Scales, Juwelz; Newman, Major). 3-9 Alcoa 45 Beard, Z. pass complete to Gordon, IV, F. for 7 yards to the ALCOA38 (Newman, Major). 4-2 Alcoa 38 Beard, Z. rush for 5 yards to the ALCOA28 (Scales, Juwelz; Long, Riley). 2-5 Alcoa 28 Ford, Amarion rush for 3 yards to the ALCOA28 (Scales, Juwelz; Long, Riley). 2-5 Alcoa 28 Ford, Amarion rush for 7 yards to the ALCOA18, IST DOWN ENASH (Newman, Major; Davis, Aaron). 3-2 Alcoa 18 Timeout ALCOA, clock 07:12. 1-10 Alcoa 18 Timeout ALCOA, clock 07:12. 1-10 Alcoa 18 Timeout ALCOA, clock 07:12.
 2-10 Alcoa 22 Buckles, Caden rush for 5 yards to the ALCOA27 (Pointer, Jr.). 3-5 Alcoa 27 Buckles, Caden pass incomplete to Harris, Jordan. 4-5 Alcoa 27 Bledsoe, Colby punt 31 yards to the ENASH42, Wilson, Willie return 0 yards to the ENASH42. <i>3 plays, 5 yards, 1:20</i> EAST NASHVILLE drive start at 10:40. 1-10 Enash 42 Ford, Amarion rush for 12 yards to the ALCOA46, 1ST DOWN ENASH (Newman, Major; Harris, Jordan). 1-10 Alcoa 46 Ford, Amarion rush for loss of 1 yard to the ALCOA47 (Long, Riley). 2-11 Alcoa 47 Ford, Amarion rush for 2 yards to the ALCOA45 (Scales, Juwelz; Newman, Major). 3-9 Alcoa 45 Beard, Z. rush for 5 yards to the ALCOA28 (Scales, Juwelz; Newman, Major). 4-2 Alcoa 38 Beard, Z. rush for 5 yards to the ALCOA28 (Scales, Juwelz; Long, Riley). 2-5 Alcoa 28 Ford, Amarion rush for 3 yards to the ALCOA28 (Scales, Juwelz; Davis, Aaron). 3-2 Alcoa 25 Ford, Amarion rush for 7 yards to the ALCOA18, 1ST DOWN ENASH (Newman, Major; Davis, Aaron). 1-10 Alcoa 18 Timeout ALCOA, clock 07:12. 1-10 Alcoa 18 Timeout ALCOA, clock 07:12.
 4-5 Alcoa 27 Bledsoe, Colby punt 31 yards to the ENASH42, Wilson, Willie return 0 yards to the ENASH42. <i>3 plays, 5 yards, 1:20</i> EAST NASHVILLE drive start at 10:40. 1-10 Enash 42 Ford, Amarion rush for 12 yards to the ALCOA46, 1ST DOWN ENASH (Newman, Major; Harris, Jordan). 1-10 Alcoa 46 Ford, Amarion rush for loss of 1 yard to the ALCOA47 (Long, Riley). 2-11 Alcoa 47 Ford, Amarion rush for 2 yards to the ALCOA45 (Scales, Juwelz; Newman, Major). 3-9 Alcoa 45 Beard, Z. pass complete to Gordon, IV, F. for 7 yards to the ALCOA38 (Newman, Major). 4-2 Alcoa 38 Ford, Amarion rush for 5 yards to the ALCOA33, 1ST DOWN ENASH (Davis, Aaron; Scales, Juwelz). R2 1-10 Alcoa 43 Ford, Amarion rush for 3 yards to the ALCOA25 (Scales, Juwelz; Long, Riley). 2-5 Alcoa 28 Ford, Amarion rush for 7 yards to the ALCOA18, 1ST DOWN ENASH (Newman, Major; Davis, Aaron). 1-10 Alcoa 18 Timeout ALCOA, clock 07:12. 1-10 Alcoa 18 TEAM rush for no gain to the ALCOA18, fumble by TEAM recovered by ALCOA Bryant, Isaiah at ALCOA43.
3 plays, 5 yards, 1:20EAST NASHVILLE drive start at 10:40.1-10 Enash 42Ford, Amarion rush for 12 yards to the ALCOA46, 1ST DOWN ENASH (Newman, Major; Harris, Jordan).1-10 Alcoa 46Ford, Amarion rush for loss of 1 yard to the ALCOA47 (Long, Riley).2-11 Alcoa 47Ford, Amarion rush for 2 yards to the ALCOA45 (Scales, Juwelz; Newman, Major).3-9 Alcoa 45Beard, Z. pass complete to Gordon, IV, F. for 7 yards to the ALCOA38 (Newman, Major).4-2 Alcoa 38Beard, Z. rush for 5 yards to the ALCOA33, 1ST DOWN ENASH (Davis, Aaron; Scales, Juwelz).2-5 Alcoa 28Ford, Amarion rush for 3 yards to the ALCOA28 (Scales, Juwelz; Long, Riley).2-5 Alcoa 25Ford, Amarion rush for 7 yards to the ALCOA25 (Scales, Juwelz; Davis, Aaron).3-2 Alcoa 25Ford, Amarion rush for 7 yards to the ALCOA18, 1ST DOWN ENASH (Newman, Major; Davis, Aaron).1-10 Alcoa 18Timeout ALCOA, clock 07:12.1-10 Alcoa 18TEAM rush for no gain to the ALCOA18, fumble by TEAM recovered by ALCOA Bryant, Isaiah at ALCOA43.
 1-10 Enash 42 Ford, Amarion rush for 12 yards to the ALCOA46, 1ST DOWN ENASH (Newman, Major; Harris, Jordan). 1-10 Alcoa 46 Ford, Amarion rush for loss of 1 yard to the ALCOA47 (Long, Riley). 2-11 Alcoa 47 Ford, Amarion rush for 2 yards to the ALCOA45 (Scales, Juwelz; Newman, Major). 3-9 Alcoa 45 Beard, Z. pass complete to Gordon, IV, F. for 7 yards to the ALCOA38 (Newman, Major). 4-2 Alcoa 38 Beard, Z. rush for 5 yards to the ALCOA28 (Scales, Juwelz; Long, Riley). 1-10 Alcoa 33 Ford, Amarion rush for 5 yards to the ALCOA28 (Scales, Juwelz; Long, Riley). 2-5 Alcoa 28 Ford, Amarion rush for 7 yards to the ALCOA18, 1ST DOWN ENASH (Newman, Major; Davis, Aaron). 1-10 Alcoa 18 Timeout ALCOA, clock 07:12. 1-10 Alcoa 18 TEAM rush for no gain to the ALCOA18, fumble by TEAM recovered by ALCOA Bryant, Isaiah at ALCOA43.
Jordan). 1-10 Alcoa 46 Ford, Amarion rush for loss of 1 yard to the ALCOA47 (Long, Riley). 2-11 Alcoa 47 Ford, Amarion rush for 2 yards to the ALCOA45 (Scales, Juwelz; Newman, Major). 3-9 Alcoa 45 Beard, Z. pass complete to Gordon, IV, F. for 7 yards to the ALCOA38 (Newman, Major). 4-2 Alcoa 38 Beard, Z. rush for 5 yards to the ALCOA33, 1ST DOWN ENASH (Davis, Aaron; Scales, Juwelz). R2 1-10 Alcoa 33 Ford, Amarion rush for 5 yards to the ALCOA28 (Scales, Juwelz; Long, Riley). 2-5 Alcoa 28 Ford, Amarion rush for 3 yards to the ALCOA25 (Scales, Juwelz; Davis, Aaron). 3-2 Alcoa 25 Ford, Amarion rush for 7 yards to the ALCOA18, 1ST DOWN ENASH (Newman, Major; Davis, Aaron). 1-10 Alcoa 18 Timeout ALCOA, clock 07:12. 1-10 Alcoa 18 TEAM rush for no gain to the ALCOA18, fumble by TEAM recovered by ALCOA Bryant, Isaiah at ALCOA43.
 2-11 Alcoa 47 Ford, Amarion rush for 2 yards to the ALCOA45 (Scales, Juwelz; Newman, Major). 3-9 Alcoa 45 Beard, Z. pass complete to Gordon, IV, F. for 7 yards to the ALCOA38 (Newman, Major). 4-2 Alcoa 38 Beard, Z. rush for 5 yards to the ALCOA33, 1ST DOWN ENASH (Davis, Aaron; Scales, Juwelz). 1-10 Alcoa 33 Ford, Amarion rush for 5 yards to the ALCOA28 (Scales, Juwelz; Long, Riley). 2-5 Alcoa 28 Ford, Amarion rush for 3 yards to the ALCOA25 (Scales, Juwelz; Davis, Aaron). 3-2 Alcoa 25 Ford, Amarion rush for 7 yards to the ALCOA18, 1ST DOWN ENASH (Newman, Major; Davis, Aaron). 1-10 Alcoa 18 Timeout ALCOA, clock 07:12. 1-10 Alcoa 18 TEAM rush for no gain to the ALCOA18, fumble by TEAM recovered by ALCOA Bryant, Isaiah at ALCOA43.
 3-9 Alcoa 45 Beard, Z. pass complete to Gordon, IV, F. for 7 yards to the ALCOA38 (Newman, Major). 4-2 Alcoa 38 Beard, Z. rush for 5 yards to the ALCOA33, 1ST DOWN ENASH (Davis, Aaron; Scales, Juwelz). 1-10 Alcoa 33 Ford, Amarion rush for 5 yards to the ALCOA28 (Scales, Juwelz;Long, Riley). 2-5 Alcoa 28 Ford, Amarion rush for 3 yards to the ALCOA25 (Scales, Juwelz;Davis, Aaron). 3-2 Alcoa 25 Ford, Amarion rush for 7 yards to the ALCOA18, 1ST DOWN ENASH (Newman, Major;Davis, Aaron). 1-10 Alcoa 18 Timeout ALCOA, clock 07:12. 1-10 Alcoa 18 TEAM rush for no gain to the ALCOA18, fumble by TEAM recovered by ALCOA Bryant, Isaiah at ALCOA43.
 4-2 Alcoa 38 Beard, Z. rush for 5 yards to the ALCOA33, 1ST DOWN ENASH (Davis, Aaron; Scales, Juwelz). R2 1-10 Alcoa 33 Ford, Amarion rush for 5 yards to the ALCOA28 (Scales, Juwelz;Long, Riley). 2-5 Alcoa 28 Ford, Amarion rush for 3 yards to the ALCOA25 (Scales, Juwelz;Davis, Aaron). 3-2 Alcoa 25 Ford, Amarion rush for 7 yards to the ALCOA18, 1ST DOWN ENASH (Newman, Major; Davis, Aaron). 1-10 Alcoa 18 Timeout ALCOA, clock 07:12. 1-10 Alcoa 18 TEAM rush for no gain to the ALCOA18, fumble by TEAM recovered by ALCOA Bryant, Isaiah at ALCOA43.
 1-10 Alcoa 33 Ford, Amarion rush for 5 yards to the ALCOA28 (Scales, Juwelz; Long, Riley). 2-5 Alcoa 28 Ford, Amarion rush for 3 yards to the ALCOA25 (Scales, Juwelz; Davis, Aaron). 3-2 Alcoa 25 Ford, Amarion rush for 7 yards to the ALCOA18, 1ST DOWN ENASH (Newman, Major; Davis, Aaron). 1-10 Alcoa 18 Timeout ALCOA, clock 07:12. 1-10 Alcoa 18 TEAM rush for no gain to the ALCOA18, fumble by TEAM recovered by ALCOA Bryant, Isaiah at ALCOA43.
 2-5 Alcoa 28 Ford, Amarion rush for 3 yards to the ALCOA25 (Scales, Juwelz; Davis, Aaron). 3-2 Alcoa 25 Ford, Amarion rush for 7 yards to the ALCOA18, 1ST DOWN ENASH (Newman, Major; Davis, Aaron). 1-10 Alcoa 18 Timeout ALCOA, clock 07:12. 1-10 Alcoa 18 TEAM rush for no gain to the ALCOA18, fumble by TEAM recovered by ALCOA Bryant, Isaiah at ALCOA43.
Aaron). 1-10 Alcoa 18 Timeout ALCOA, clock 07:12. 1-10 Alcoa 18 TEAM rush for no gain to the ALCOA18, fumble by TEAM recovered by ALCOA Bryant, Isaiah at ALCOA43.
 1-10 Alcoa 18 Timeout ALCOA, clock 07:12. 1-10 Alcoa 18 TEAM rush for no gain to the ALCOA18, fumble by TEAM recovered by ALCOA Bryant, Isaiah at ALCOA43.
ALCOA43.
9 plays, 15 yards, 3:37
ALCOA drive start at 07:03.
<i>Bad snap from center on previous play</i> 1-10 Alcoa 43 Buckles, Caden pass complete to Salter, Itty for 10 yards to the ENASH47, 1ST DOWN ALCOA P1
(Braxton, Jr.; Brown, Elijah).
1-10 Enash 47 Buckles, Caden rush for 10 yards to the ENASH37, 1ST DOWN ALCOA (Archibald, K.). R2
1-10 Enash 37 Cannon, Elijah rush for 4 yards to the ENASH33 (Pointer, Jr.).
2-6Enash 33Cannon, Elijah rush for 8 yards to the ENASH25, 1ST DOWN ALCOA (Brown, Elijah).R31-10Enash 25Buckles, Caden pass complete to Bryant, Isaiah for 5 yards to the ENASH20 (Archibald, K.).R3
2-5 Enash 20 Buckles, Caden rush for 3 yards to the ENASH17, fumble forced by Shute, La'monte, fumble
by Buckles, Caden recovered by ENASH Houston, Jordan at ENASH13.
6 plays, 44 yards, 2:48
EAST NASHVILLE drive start at 04:15. 1-10 Enash 13 PENALTY ENASH delay of game 5 yards to the ENASH8.
1-15 Enash 08 Beard, Z. pass complete to Gordon, IV, F. for 2 yards to the ENASH10 (Duggan,
Brennen; Bryant, Isaiah).
2-13 Enash 10 Ford, Amarion rush for 28 yards to the ENASH38, 1ST DOWN ENASH (Davis, Aaron). R4
1-10 Enash 38 Ford, Amarion rush for 3 yards to the ENASH41 (Cornett, B.; Davis, Aaron).
 2-7 Enash 41 Ford, Amarion rush for 3 yards to the ENASH44 (Davis, Aaron). 3-4 Enash 44 PENALTY ENASH false start 5 yards to the ENASH39.
3-9 Enash 39 Beard, Z. sacked for loss of 10 yards to the ENASH29 (Williams, Jamal).
4-19 Enash 29 Lainez-Polanco punt 18 yards to the ENASH47, downed.
5 plays, 16 yards, 2:40
ALCOA drive start at 01:35.
1-10 Enash 47 Buckles, Caden pass complete to Bryant, Isaiah for 47 yards to the ENASH0, 1ST DOWN P4 ALCOA, TOUCHDOWN, clock 01:26.
1-G Enash 03 Lauderback, B. kick attempt good.
ALCOA 7, EAST NASHVILLE 0 1 play, 47 yards, 0:14
Lauderback, B. kickoff 39 yards to the ENASH21, Gordon, IV, F. return 5 yards to the
ENASH26 (Williams, Jamal).
EAST NASHVILLE drive start at 01:21.
1-10 Enash 26 Beard, Z. pass complete to Wilson, Willie for loss of 4 yards to the ENASH22 (Newman, Major).
2-14 Enash 22 Ford, Amarion rush for 4 yards to the ENASH26 (Williams, M.; Davis, Aaron), PENALTY ALCOA
face mask (Williams, M.) 5 yards to the ENASH31.
2-5 Enash 31 Ford, Amarion rush for 3 yards to the ENASH34 (Cornett, B.). 3-2 Enash 34 3rd and 2.
END OF 1st QUARTER: ALCOA 7, EAST NASHVILLE 0

Play-by-Play Summary (1st quarter) EAST NASHVILLE vs ALCOA (Dec 03, 2021 at Chattanooga, TN)

		Time		1st D	owns	5	Convers	sions			
Quarter Summary	Score	Poss	R	Р	Х	Т	3rd	4th	Rushing	Passing	Penalties
EAST NASHVILLE	0	07:38	4	0	0		1-3	1-1	14-39 5-34	3-3-0-5	2-10
ALCOA	/	04:22	2	2	0	4	0-1	0-0	5-34	4-5-0-62	1-5

Quickie Statistics (1st quarter) EAST NASHVILLE vs ALCOA (Dec 03, 2021 at Chattanooga, TN)

	ENASH	ALCOA
Score	0	7
FIRST DOWNS	4	4
RUSHES-YARDS (NET)	14-39	5-34
PASSING YDS (NET)	5	62
Passes Att-Comp-Int	3-3-0	5-4-0
TOTAL OFFENSE PLAYS-YARDS	17-44	10-96
Fumble Returns-Yards	0-0	0-0
Punt Returns-Yards	1-0	0-0
Kickoff Returns-Yards	1-5	1-0
Interception Returns-Yards	0-0	0-0
Punts (Number-Avg)	1-18.0	1-31.0
Fumbles-Lost	1-1	1-1
Penalties-Yards	2-10	1-5
Possession Time	07:38	04:22
Third-Down Conversions	1 of 3	0 of 1
Fourth-Down Conversions	1 of 1	0 of 0

EAST NASHVILLE

<u>Rushing</u> Ford, Amarion Beard, Z. TEAM	No. Gain LossNetTDLgAvg11701690286.32510-505-2.51025-2500-25.0	<u>Rushing</u> Buckles, Caden Cannon, Elijah	No. Gain LossNetTDLgAvg3220220107.3212012086.0
<u>Passing</u> Beard, Z.	C-A-I Yds TD Long Sack 3-3-0 5 0 7 1	Passing Buckles, Caden	C-A-IYdsTDLongSack4-5-0621470
<u>Receiving</u> Gordon, IV, F. Wilson, Willie	No. Yards TD Long 2 9 0 7 1 -4 0 0	<u>Receiving</u> Bryant, Isaiah Salter, Itty Newman, Major	No.YardsTDLong2521471100101000
<u>Punting</u> Lainez-Polanco	No. Yds Avg Long In20 TB 1 18 18.0 18 0 0	Punting Bledsoe, Colby	No. Yds Avg Long In20 TB 1 31 31.0 31 0 0
<u>Punt Returns</u> Wilson, Willie	No. Yards TD Long 1 0 0 0	Punt Returns	No. Yards TD Long
Kick Returns Gordon, IV, F.	No. Yards TD Long 1 5 0 5	<u>Kick Returns</u> Williams, Jamal	No. Yards TD Long 1 0 0 0
<u>Tackles</u> Archibald, K. Pointer, Jr. Brown, Elijah Shute, La'monte	UA-ATotalSacksTFL2-12.50.00.02-02.00.00.01-11.50.00.01-01.00.00.0	Tackles Davis, Aaron Newman, Major Williams, Jamal Scales, Juwelz	UA-ATotalSacksTFL2-54.50.00.02-33.50.01.02-02.01.01.00-42.00.00.0
Otr Time 1st 01:26	Scoring Play ALCOA - Bryant, Isaiah 47 yd pass from Buckles, Cade	en (Lauderback, B. kick), 1-47	7 0:14 V-H O - 7

Play-by-Play Summary (2nd quarter) EAST NASHVILLE vs ALCOA (Dec 03, 2021 at Chattanooga, TN)

 3-2 Enash 34 Start of 2nd quarter, clock 12:00. 3-2 Enash 34 Ford, Amarion rush for no gain to the ENASH34 (Cornett, B.; Williams, M.). 4-2 Enash 34 Timeout EAST NASHVILLE, clock 11:15. 4-2 Enash 34 TEAM punt BLOCKED, recovered by ALCOA Williams, M. at ENASH22 (blocked by Newman, Major), Williams, M. for 2 yards to the ENASH20 (Greer, L.). 	
<i>4 plays, 8 yards, 2:17</i> ALCOA drive start at 11:04, ALCOA ball on ENASH20. 1-10 Enash 20 Harris, Jordan rush for 18 yards to the ENASH2, 1ST DOWN ALCOA (Campbell, Jerry;Braxton,	R5
Jr.). 1-G Enash 02 Cannon, Elijah rush for 1 yard to the ENASH1 (Pointer, Jr.;Campbell, Jerry). 2-G Enash 01 Timeout ALCOA, clock 09:36. 2-G Enash 01 Buckles, Caden rush for 1 yard to the ENASH0, TOUCHDOWN, clock 09:30. 1-G Enash 03 PENALTY ENASH encroachment declined. 1-G Enash 03 Lauderback, B. kick attempt good.	
ALCOA 14, EAST NASHVILLE 0	
<i>3 plays, 20 yards, 1:41</i> Lauderback, B. kickoff 43 yards to the ENASH17, Gordon, IV, F. return 10 yards to the ENASH27 (Buckles, Caden). EAST NASHVILLE drive start at 09:23. 1-10 Enash 27 2-16 Enash 21 3-15 Enash 22 4-25 Enash 12 Lainez-Polanco punt -6 yards to the ENASH2 (McCord, Joe;Long, Riley). Lainez-Polanco punt -6 yards to the ENASH12 (Williams, M.;McCord, Joe). <i>3 plays, minus 15 yards, 2:08</i>	
ALCOA drive start at 07:15. 1-G Enash 06 Buckles, Caden pass incomplete to Williams, Jamal. 2-G Enash 06 Buckles, Caden rush for no gain to the ENASH6 (Campbell, Jerry; Adkins, Chazell). 3-G Enash 06 Buckles, Caden rush for 6 yards to the ENASH0, TOUCHDOWN, clock 06:17. 1-G Enash 03 Lauderback, B. kick attempt good. ALCOA 21, EAST NASHVILLE 0	
<i>3 plays, 6 yards, 0:58</i> Lauderback, B. kickoff 49 yards to the ENASH11, Gordon, IV, F. return 14 yards to the ENASH25, fumble forced by Newman, Major, fumble by Gordon, IV, F. recovered by ALCOA Bledsoe, Colby at ENASH25. ALCOA drive start at 06:07. 1-10 Enash 25 2-9 Enash 24 1-6 Enash 09 2-6 Enash 01 1-6 Enash 03 2-9 Enash 24 1-6 Enash 03 2-9 Enash 24 2-9 Enash 25 2-9 Enash 24 2-9 Enash 24 2-9 Enash 24 2-9 Enash 25 2-9 Enash 24 2-9 Enash 24 2-9 Enash 25 2-9 Enash 24 2-9 Enash 24 2-9 Enash 25 2-9 Enash 24 2-9 Enash 25 2-9 Enash 24 2-9 Enash 24 2-9 Enash 25 2-9 Enash 24 2-9 Enash 24	R6
ALCOA 28, EAST NASHVILLE 0	
<i>4 plays, 25 yards, 1:25</i> Lauderback, B. kickoff 45 yards to the ENASH15, Gordon, IV, F. return 21 yards to the ENASH36 (Graf, Eli; Davis, Aaron). EAST NASHVILLE drive start at 04:42. 1-10 Enash 36 Ford, Amarion rush for 4 yards to the ENASH40 (Davis, Aaron).	
 2-6 Enash 40 Beard, Z. pass complete to Wilson, Willie for 5 yards to the ENASH45 (Newman, Major; Williams, Jamal), PENALTY ALCOA face mask (Williams, Jamal) 15 yards to the ALCOA40, 1ST DOWN ENASH. 1-10 Alcoa 40 1st and 10. 	X5
 1-10 Alcoa 40 Ford, Amarion rush for 1 yard to the ALCOA39 (Cornett, B.). 2-9 Alcoa 39 Ford, Amarion rush for 14 yards to the ALCOA25, 1ST DOWN ENASH (Harris, Jordan). 1-10 Alcoa 25 Ford, Amarion rush for 2 yards to the ALCOA23 (Scales, Juwelz; Harris, Jordan). 2-8 Alcoa 23 PENALTY ALCOA illegal procedure 5 yards to the ALCOA18. 	R6
 2-3 Alcoa 18 Wilson, Willie rush for 10 yards to the ALCOA8, 1ST DOWN ENASH (Newman, Major). 1-G Alcoa 08 Ford, Amarion rush for loss of 1 yard to the ALCOA9 (McCord, Joe). 2-G Alcoa 09 Wilson, Willie rush for 6 yards to the ALCOA3 (Cornett, B.). 3-G Alcoa 03 Timeout ALCOA, clock 01:31. 3-G Alcoa 03 Beard, Z. rush for 3 yards to the ALCOA0, TOUCHDOWN, clock 01:25. 1-G Alcoa 03 Lainez-Polanco kick attempt good. 	R7
9 plays, 64 yards, 3:19	
Lainez-Polanco kickoff 32 yards to the ALCOA28, Bryant, Isaiah return 0 yards to the ALCOA28. ALCOA drive start at 01:23. 1-10 Alcoa 28 Buckles, Caden pass complete to Harris, Jordan for 14 yards to the ALCOA42, 1ST DOWN ALCOA, out-of-bounds (Wilson, Willie). 1-10 Alcoa 42 Buckles, Caden pass complete to Harris, Jordan for 6 yards to the ALCOA48, out-of-bounds	P7
(Archibald, K.).	

Play-by-Play Summary (2nd quarter) EAST NASHVILLE vs ALCOA (Dec 03, 2021 at Chattanooga, TN)

2-4	Alcoa 48	Buckles, Caden pass complete to Harris, Jordan for loss of 5 yards to the ALCOA43	
		(Braxton, Jr.).	
3-9	Alcoa 43	Buckles, Caden pass complete to Newman, Major for 7 yards to the 50 yardline, out-of-bounds.	
4-2	Alcoa 50	Buckles, Caden rush for 5 yards to the ENASH45, 1ST DOWN ALCOA (Campbell, Jerry).	R8
1-10	Enash 45	Timeout EAST NASHVILLE, clock 00:33.	
1-10	Enash 45	Buckles, Caden pass complete to Foster, D.J. for 5 yards to the ENASH40, out-of-bounds (Campbell, Jerry).	
2-5	Enash 40	Buckles, Caden pass intercepted by Gordon, IV, F. at the ENASH19, Gordon, IV, F. return	
		23 yards to the ENASH42 (Hodge, Max).	
		7 plays, 32 yards, 1:08	

EAST NASHVILLE drive start at 00:15.

1-10 Enash 42 TEAM rush for loss of 2 yards to the ENASH40.

End of half, clock 00:00.

1 play, minus 2 yards, 0:15									
END OF 2nd QUARTER: ALCOA 28, EAST NASHVILLE 7									
_									

Quickie Statistics (Halftime) EAST NASHVILLE vs ALCOA (Dec 03, 2021 at Chattanooga, TN)

	ENASH	ALCOA
Score	7	28
FIRST DOWNS	7	8
RUSHES-YARDS (NET)	27-61	15-90
PASSING YDS (NET)	10	89
Passes Att-Comp-Int	4-4-0	12-9-1
TOTAL OFFENSE PLAYS-YARDS	31-71	27-179
Fumble Returns-Yards	0-0	0-0
Punt Returns-Yards	1-0	1-14
Kickoff Returns-Yards	4-50	2-0
Interception Returns-Yards	1-23	0-0
Punts (Number-Avg)	3-4.0	1-31.0
Fumbles-Lost	2-2	1-1
Penalties-Yards	2-10	3-25
Possession Time	14:26	09:34
Third-Down Conversions	2 of 6	1 of 3
Fourth-Down Conversions	1 of 1	1 of 1

ALCOA

EAST NASHVILLE

Rushing Ford, Amarion Wilson, Willie Beard, Z. TEAM	No. Gain Loss Net TD Lg Avg 18 92 2 90 0 28 5.0 2 16 0 16 0 10 8.0 5 8 26 -18 1 5 -3.6 2 0 27 -27 0 0-13.5	<u>Rushing</u> Cannon, Elijah Buckles, Caden Harris, Jordan	No. Gain LossNetTDLgAvg5360360157.28350352104.42190191189.5
Passing Beard, Z.	C-A-I Yds TD Long Sack 4-4-0 10 0 7 3	Passing Buckles, Caden	C-A-I Yds TD Long Sack 9-12-1 89 1 47 0
<u>Receiving</u> Gordon, IV, F. Wilson, Willie	No. Yards TD Long 2 9 0 7 2 1 0 5	<u>Receiving</u> Harris, Jordan Bryant, Isaiah Newman, Major Salter, Itty	No. Yards TD Long 3 15 0 14 2 52 1 47 2 7 0 7 1 10 0 10
Punting Lainez-Polanco TEAM	No.YdsAvgLongIn20TB2126.0180100.000	<u>Punting</u> Bledsoe, Colby	No. Yds Avg Long In20 TB 1 31 31.0 31 0 0
Punt Returns Wilson, Willie	No. Yards TD Long 1 0 0 0	<u>Punt Returns</u> Newman, Major Williams, M.	No. Yards TD Long 1 12 0 0 0 2 0 2
Kick Returns Gordon, IV, F.	No. Yards TD Long 4 50 0 21	Kick Returns Williams, Jamal	No. Yards TD Long

Tackles	UA-A Tot	al Sacks	TFL	Tackles	UA-A	Total	Sacks	TFL
Archibald, K.	4-1 4	.5 0.0	0.0	Newman, Major	4-4	6.0	0.0	1.0
Campbell, Jerry	2-3 3	.5 0.0	0.0	Davis, Aaron	3-6	6.0	0.0	0.0
Pointer, Jr.	2-1 2	.5 0.0	0.0	Cornett, B.	3-2	4.0	0.0	0.0
Braxton, Jr.	1-2 2	.0 0.0	1.0	Williams, Jamal	2-1	2.5	1.0	1.0
<u>Otr</u> Time	Scoring Play	Scoring Play						
1st 01:26	ALCOA - Bryant,	ALCOA - Bryant, Isaiah 47 yd pass from Buckles, Caden (Lauderback, B. kick), 1-47 0:14						0 - 7
2nd 09:30	ALCOA - Buckles, Caden 1 yd run (Lauderback, B. kick), 3-20 1:41						0 - 14	
06:17	ALCOA - Buckles, Caden 6 yd run (Lauderback, B. kick), 3-6 0:58 0						0 - 21	
04:51	ALCOA - Har	ALCOA - Harris, Jordan 1 yd run (Lauderback, B. kick), 4-25 1:25 0						
01:25								7 - 28

Bryant, Isaiah

Play-by-Play Summary (3rd quarter) EAST NASHVILLE vs ALCOA (Dec 03, 2021 at Chattanooga, TN)

	Start of 3rd qua	arter, clock	12:00.								
2-12 Enash 40	ALCOA ball on A		⁻ 38 va	rds to	the FI	NASH22) Wilso	on Willie retu	ırn 24 yards to	the	
	ENASH46 ((Owens, Eli)	5			NASH22	., 11130		ini 24 yarus it		
EAST NASHVILLE d			and to	+b ~ []				dop			
1-10 Enash 46 2-9 Enash 47	Ford, Amarion r Beard, Z. pass										
3-9 Enash 47	Beard, Z. pass Beard, Z. pass								1ST DOWN F	NASH	P8
	(Duggan, Brenr		00140	,,	, 1 . 101	12 Jui	05 10				10
1-10 Alcoa 41	Ford, Amarion r		s of 6 y	/ards t	to the	ALCOA	47 (Wi	illiams, M.).			
2-16 Alcoa 47	Gordon, IV, F. r	rush for 8 y	ards to	the A	ALCOA	.39 (Har	ris, Jo	rdan).			
3-8 Alcoa 39	Beard, Z. pass										
4-5 Alcoa 36	Beard, Z. pass			on, IV,	, F. for	r 5 yard	s to th	ne ALCOA31,	1ST DOWN EN	ASH,	P9
1 10 1000 21	out-of-bounds (+ h a A		20 (14/31	lomo				
1-10 Alcoa 31 2-7 Alcoa 28	Ford, Amarion r Beard, Z. pass										
3-7 Alcoa 28	PENALTY ALCO							л <i>)</i> .			
3-2 Alcoa 23	Beard, Z. pass					0712007	120.				
4-2 Alcoa 23	Ford, Amarion r					.16, 1ST	DOW	N ENASH (Co	rnett, B.; Dugo	jan,	R10
	Brennen).	5						,		, .	
1-10 Alcoa 16	Ford, Amarion r										
2-6 Alcoa 12	Beard, Z. pass			on, IV,	, F. for	r 12 yar	ds to t	the ALCOA0,	1ST DOWN EN	ASH,	P11
1 0 41 02	TOUCHDOWN,										
1-G Alcoa 03	Lainez-Polanco	KICK attemp		ו. סס ב	ACTN	VASHVI		1			
		P				4 yards,					
	Lainez-Polanco	kickoff 33 v	vards to	o the A	ALCOA	427. Wil	liams.	Jamal return	9 vards to the	ġ	
	ALCOA36 (Ushe								J		
ALCOA drive start a	at 07:13.	-									
1-10 Alcoa 36								e, La'monte).			
2-4 Alcoa 42		rush for 4	yards t	to the	ALCO	A46, 1S	T DOV	VN ALCOA (H	ouston, Jordar	n; Hyde,	R9
1 10 11 1	Emarrius).	l			41 A1		(-)	
1-10 Alcoa 46								ins, Chazell; S	hute, La'mont	e).	
2-10 Alcoa 46 3-10 Alcoa 46								vards to the	ENASH43, 1S		P10
3-10 Alcoa 40	ALCOA (Ho				101113,	Joruan		yarus to the	ENASI145, 15	I DOWN	110
1-10 Enash 4	•		,	to the	ENASI	H41 (Pc	inter,	Jr.; Adkins, Cl	hazell).		
2-8 Enash 4									,		
3-4 Enash 3	7 Buckles, Ca	aden rush f	or 5 ya	rds to	the E	NASH32	2, 1ST	DOWN ALCO	A (Shute, La'n	nonte; Campbell,	R11
	Jerry).										
1-10 Enash 3									(Archibald, K).	R12
1-G Enash 0 2-G Enash 0								r.;Ofoegbu, V			
3-G Enash 0								e, La'monte;T rchibald, K.).	rotter, D.).		
4-G Enash 0											
	<u>e Eudderbaer</u>	<u>с, в. пош д</u>	LCOA	31, E	AST N	VASHV	LLE 1	4			
						1 yards,					
			[°] 41 ya	rds to	the El	NASH19	, Gorc	don, IV, F. ret	urn 15 yards f	to the	
	ENASH34 (
EAST NASHVILLE d								•••			
1-10 Enash 34	Ford, Amarion r										
2-10 Enash 34 3-11 Enash 33	Ford, Amarion r Beard, Z. pass										
4-11 Enash 33	Timeout ALCOA			uon, i	V, I.,		ybyi				
4-11 Enash 33	Wilson, Willie p			e ENA	SH43	, out-of	-bound	ds.			
	,					is 1 yard					
ALCOA drive start a	at 00:42.					2					
1-10 Enash 4		rush for 5							_		
	EN	ID OF 3rd (QUART	IER: A	ALCOA	ч 31, Ел	AST N	ASHVILLE 1	4		
		Time	1c+ [Downs	(Convers	ions				
Quarter Sum	nmary Score		R P	X			4th	Rushing	Passing	Penalties	
EAST NASH			1 3	0			2-2	8-16	4-8-0-32	0-0	
ALCOA	3		3 1	0			0-0	10-55	1-3-0-11	1-5	

Quickie Statistics (3rd quarter) EAST NASHVILLE vs ALCOA (Dec 03, 2021 at Chattanooga, TN)

	ENASH	ALCOA
Score	14	31
FIRST DOWNS	11	12
RUSHES-YARDS (NET)	35-77	25-145
PASSING YDS (NET)	42	100
Passes Att-Comp-Int	12-8-0	15-10-1
TOTAL OFFENSE PLAYS-YARDS	47-119	40-245
Fumble Returns-Yards	0-0	0-0
Punt Returns-Yards	1-0	1-14
Kickoff Returns-Yards	6-89	3-9
Interception Returns-Yards	1-23	0-0
Punts (Number-Avg)	4-5.5	1-31.0
Fumbles-Lost	2-2	1-1
Penalties-Yards	2-10	4-30
Possession Time	20:29	15:23
Third-Down Conversions	3 of 10	3 of 6
Fourth-Down Conversions	3 of 3	1 of 1

EAST NASHVILLE

ALCOA

EASTINASHVIL		ALCOA						
Rushing	No. Gain Loss Net TD Lg Avg	Rushing No. Gain	Loss Net TD Lg	Avg				
Ford, Amarion	25 107 9 98 0 28 3.9	Harris, Jordan 5 56	0 56 1 27	11.2				
Wilson, Willie	2 16 0 16 0 10 8.0	Buckles, Caden 11 40		3.6				
Gordon, IV, F.	1 8 0 8 0 8 8.0	Cannon, Elijah 5 36	0 36 0 15	7.2				
Beard, Z.	5 8 26 -18 1 5 -3.6	Salter, Itty 4 13	0 13 0 5	3.2				
Passing	C-A-I Yds TD Long Sack	Passing C-A-I	Yds TD Long S	<u>ack</u>				
Beard, Z.	8-12-0 42 1 12 3	Buckles, Caden 10-15-1	100 1 47	0				
Dessiving	No Varda TD Larg		ndo TD Lanar					
Receiving	<u>No. Yards TD Long</u> 5 38 1 12	Receiving No. Ya						
Gordon, IV, F.		Harris, Jordan 4	26 0 14					
Wilson, Willie	3 4 0 5	Bryant, Isaiah 2 Newman, Major 2	52 1 47 7 0 7					
		Salter, Itty 1	10 0 10					
Punting	No. Yds Avg Long In20 TB	Punting No. Yd	s Avg Long In20	ΤВ				
Lainez-Polanco	2 12 6.0 18 0 0	Bledsoe, Colby 1 3		0				
Wilson, Willie	1 10 10.0 10 0 0			-				
·								
Punt Returns	No. Yards TD Long	Punt Returns No. Ya						
Wilson, Willie	1 0 0 0	Newman, Major 1	12 0 0					
		Williams, M. 0	2 0 2					
Kick Returns	No. Yards TD Long	Kick Returns No. Ya	rds TD Long					
Gordon, IV, F.	5 65 0 21	Williams, Jamal 2	9 0 9					
Wilson, Willie	1 24 0 24	Bryant, Isaiah 1	0 0 0					
Wilson, Willie		Digant, Isalan i	0 0 0					
Tackles	UA-A Total Sacks TFL	Tackles UA-A T	otal Sacks TFL					
Archibald, K.	5-1 5.5 0.0 0.0	Newman, Major 4-4	6.0 0.0 1.0)				
Campbell, Jerry	2-4 4.0 0.0 0.0	Davis, Aaron 3-6	6.0 0.0 0.0)				
Shute, La'monte	2-3 3.5 0.0 0.0	Cornett, B. 4-3	5.5 0.0 0.0					
Pointer, Jr.	2-3 3.5 0.0 0.0	Williams, M. 3-3	4.5 0.5 1.5	5				
Otr Time	Secring Diay		V-H					
<u>Qtr Time</u> 1st 01:26	Scoring Play ALCOA - Bryant, Isaiah 47 yd pass from Buckles, Caden (Lauderback, B. kick), 1-47 0:14							
2nd 09:30	ALCOA - Bryani, isaian 47 ya pass from Buckles, Caden (Lauderback, B. kick), 1-47 0:14 ALCOA - Buckles, Caden 1 yd run (Lauderback, B. kick), 3-20 1:41							
06:17			0 - 1 0 - 2					
04:51	ALCOA - Buckles, Caden 6 yd run (Lauderback, B. kick), 3-6 0:58 ALCOA - Harris, Jordan 1 yd run (Lauderback, B. kick), 4-25 1:25							
01:25	ENASH - Beard, Z. 3 yd run (Lainez-Pola		0 - 2 7 - 2					
3rd 07:19	ENASH - Gordon, IV, F. 12 yd pass from Beard, Z. (Lai		14 -					
02:14	ALCOA - Lauderback, B. 20 yd field goa		14 -					
02.14	RECORT LAUGE DACK, D. 20 yu Helu yua	1, 10 01 0.07	14 -	51				

Play-by-Play Summary (4th quarter) EAST NASHVILLE vs ALCOA (Dec 03, 2021 at Chattanooga, TN)

2-5 Enash 38 Start of 4th quarter, clock 12:00.	D10
 2-5 Enash 38 Salter, Itty rush for 8 yards to the ENASH30, 1ST DOWN ALCOA (Gordon, IV, F.). 1-10 Enash 30 Buckles, Caden rush for 6 yards to the ENASH24 (Wilson, Willie). 	R13
2-4 Enash 24 Salter, Itty rush for 24 yards to the ENASH0, 1ST DOWN ALCOA, TOUCHDOWN, clock 10:56. <u>1-G</u> Enash 03 Lauderback, B. kick attempt good.	R14
ALCOA 38, EAST NASHVILLE 14	
<i>4 plays, 43 yards, 1:53</i> Laudarback, P., kickoff 44 words to the ENASH16, William Williamsture 15 words to the	
Lauderback, B. kickoff 44 yards to the ENASH16, Wilson, Willie return 15 yards to the ENASH31 (Duggan, Brennen).	
EAST NASHVILLE drive start at 10:49.	
1-10 Enash 31 Ford, Amarion rush for loss of 3 yards to the ENASH28 (Davis, Aaron).	
2-13 Enash 28 Beard, Z. sacked for loss of 10 yards to the ENASH18 (Davis, Aaron), PENALTY ENASH	
intentional grounding (Beard, Z.) 5 yards to the ENASH13.	
3-28 Enash 13 3rd and 28. 3-28 Enash 13 Beard, Z. pass complete to Gordon, IV, F. for 23 yards to the ENASH36 (Williams, Jamal).	
 3-28 Enash 13 Beard, Z. pass complete to Gordon, IV, F. for 23 yards to the ENASH36 (Williams, Jamal). 4-5 Enash 36 Beard, Z. pass incomplete to Wilson, Willie (Williams, Jamal). 	
4 plays, 5 yards, 1:23	
ALCOA drive start at 09:26.	
1-10 Enash 36 Foster, D.J. rush for 5 yards to the ENASH31 (Pointer, Jr.).	
2-5 Enash 31 Buckles, Caden pass complete to Newman, Major for no gain to the ENASH31 (Archibald, K.).	
3-5 Enash 31 Foster, D.J. rush for 4 yards to the ENASH27 (Pointer, Jr.; Adkins, Chazell).	
4-1 Enash 27 PENALTY ALCOA false start (McCord, Joe) 5 yards to the ENASH32.	
 4-6 Enash 32 Timeout ALCOA, clock 07:27. 4-6 Enash 32 Buckles, Caden pass complete to Harris, Jordan for 17 yards to the ENASH15, 1ST DOWN 	P15
ALCOA (Archibald, K.).	FIJ
1-10 Enash 15 Harris, Jordan rush for 9 yards to the ENASH6 (Trotter, D.).	
2-1 Enash 06 Harris, Jordan rush for 4 yards to the ENASH2, 1ST DOWN ALCOA (Sanderfer, S.).	R16
1-G Enash 02 Buckles, Caden rush for 2 yards to the ENASH0, TOUCHDOWN, clock 06:23.	
1-G Enash 03 Lauderback, B. kick attempt good.	
ALCOA 45, EAST NASHVILLE 14	
<i>7 plays, 36 yards, 3:29</i> Lauderback, B. kickoff 44 yards to the ENASH16, Lanier, D. return 20 yards to the ENASH36	
(Newman, Major).	
EAST NASHVILLE drive start at 05:57.	
1-10 Enash 36 Ford, Amarion rush for 3 yards to the ENASH39 (Newman, Major).	
2-7 Enash 39 Ford, Amarion rush for 3 yards to the ENASH42 (Davis, Aaron; Burchfield, K.).	
3-4 Enash 42 Beard, Z. pass incomplete to Wilson, Willie (Newman, Major).	
4-4 Enash 42 Beard, Z. pass incomplete to Gordon, IV, F <i>4 plays, 6 yards, 1:12</i>	
ALCOA drive start at 04:45.	
1-10 Enash 42 Timeout ALCOA, clock 04:45.	
1-10 Enash 42 Buckles, Caden rush for 4 yards to the ENASH38 (Sanderfer, S.).	
2-6 Enash 38 PENALTY ALCOA delay of game 5 yards to the ENASH43.	
2-11 Enash 43 Salter, Shannon rush for no gain to the ENASH43 (Hyde, Emarrius).	
3-11 Enash 43 Salter, Shannon rush for 5 yards to the ENASH38 (Sanderfer, S.; Campbell, Jerry).	
4-6 Enash 38 PENALTY ALCOA delay of game 5 yards to the ENASH43.	
4-11 Enash 43 Bledsoe, Colby punt 23 yards to the ENASH20, downed. <i>3 plays, minus 1 yard, 2:32</i>	
EAST NASHVILLE drive start at 02:13.	
1-10 Enash 20 Ford, Amarion rush for 1 yard to the ENASH21 (Scales, Juwelz).	
2-9 Enash 21 Timeout EAST NASHVILLE, clock 01:23.	
2-9 Enash 21 Trotter, D. rush for loss of 1 yard to the ENASH20 (Graf, Eli; Stephens, G.).	
3-10 Enash 20 Trotter, D. rush for loss of 5 yards to the ENASH15, fumble by Trotter, D. recovered by	
ENASH Trotter, D. at ENASH9.	
End of game, clock 00:00. <i>3 plays, minus 11 yards, 2:13</i>	
FINAL SCORE: ALCOA 45, EAST NASHVILLE 14	
Time 1st Downs Conversions Quarter Summary Score Poss R P X T 3rd 4th Rushing Passing Penalties	

		Time		1st D	owns	5	Conve	rsions			
Quarter Summary	Score	Poss	R	Ρ	Х	Т	3rd	4th	Rushing	Passing	Penalties
EAST NASHVILLE	0	04:48	0	0	0	0	0-3	0-2	7-(-18)	1-4-0-23	1-5
ALCOA	14	07:12	3	1	0	4	0-2	1-1	11-71	2-2-0-17	3-15

Quickie Statistics (4th quarter) EAST NASHVILLE vs ALCOA (Dec 03, 2021 at Chattanooga, TN)

	ENASH	ALCOA
Score	14	45
FIRST DOWNS	11	16
RUSHES-YARDS (NET)	42-59	36-216
PASSING YDS (NET)	65	117
Passes Att-Comp-Int	16-9-0	17-12-1
TOTAL OFFENSE PLAYS-YARDS	58-124	53-333
Fumble Returns-Yards	0-0	0-0
Punt Returns-Yards	1-0	1-14
Kickoff Returns-Yards	8-124	3-9
Interception Returns-Yards	1-23	0-0
Punts (Number-Avg)	4-5.5	2-27.0
Fumbles-Lost	3-2	1-1
Penalties-Yards	3-15	7-45
Possession Time	25:17	22:35
Third-Down Conversions	3 of 13	3 of 8
Fourth-Down Conversions	3 of 5	2 of 2

EAST NASHVILLE

ALCOA

EASTINASHVIL	-LC	ALCOA		
Rushing	No. Gain Loss Net TD Lg Avg	Rushing N	lo. Gain Loss Net TI	D La Ava
Ford, Amarion	29 114 12 102 0 28 3.5	Harris, Jordan	7 69 0 69	1 27 9.9
Wilson, Willie	2 16 0 16 0 10 8.0			3 10 3.7
Gordon, IV, F.	1 8 0 8 0 8 8.0	Salter, Itty		1 24 7.5
Trotter, D.	2 0 12 -12 0 0 -6.0	Cannon, Elijah		0 15 7.2
		. 5		
Passing	C-A-I Yds TD Long Sack	Passing	C-A-I Yds TD L	ong Sack
Beard, Z.	9-16-0 65 1 23 4	Buckles, Caden	12-17-1 117 1	47 0
Receiving	No. Yards TD Long		No. Yards TD Lor	ng
Gordon, IV, F.	6 61 1 23	Harris, Jordan	5 43 0	17
Wilson, Willie	3 4 0 5	Newman, Major	3 7 0	7
		Bryant, Isaiah	2 52 1 4	47
		Salter, Itty	1 10 0 ⁻	10
Punting	<u>No. Yds Avg Long In20 TB</u>		<u>lo. Yds Avg Long</u>	In20 TB
Lainez-Polanco	2 12 6.0 18 0 0	Bledsoe, Colby	2 54 27.0 31	0 0
Wilson, Willie	1 10 10.0 10 0 0			
Punt Returns	No. Yards TD Long		<u>No. Yards TD Lon</u>	
Wilson, Willie	1 0 0 0	Newman, Major	1 12 0	0
		Williams, M.	0 2 0	2
Kiele Determe				
Kick Returns	No. Yards TD Long	Kick Returns N	<u>No. Yards TD Lon</u> 2 9 0	
Gordon, IV, F.	5 65 0 21	Williams, Jamal	- , ,	9
Wilson, Willie	2 39 0 24	Bryant, Isaiah	1 0 0	0
Tackles	UA-A Total Sacks TFL	Tackles U	JA-A Total Sacks	TFL
Archibald, K.	7-1 7.5 0.0 0.0		5-7 8.5 1.0	2.0
Pointer, Jr.	3-4 5.0 0.0 0.0	Newman, Major	6-4 8.0 0.0	1.0
Campbell, Jerry	2-5 4.5 0.0 0.0		4-3 5.5 0.0	0.0
Shute, La'monte	2-3 3.5 0.0 0.0	Williams, Jamal	4-1 4.5 1.0	1.0
<u>Qtr Time</u>	Scoring Play			<u>V-H</u>
1st 01:26	ALCOA - Bryant, Isaiah 47 yd pass from Buckles, Cade			0 - 7
2nd 09:30	ALCOA - Buckles, Caden 1 yd run (Laud			0 - 14
06:17	ALCOA - Buckles, Caden 6 yd run (Laud			0 - 21
04:51	ALCOA - Harris, Jordan 1 yd run (Laude		25	0 - 28
01:25	ENASH - Beard, Z. 3 yd run (Lainez-Pol			7 - 28
3rd 07:19	ENASH - Gordon, IV, F. 12 yd pass from Beard, Z. (Lai			14 - 28
02:14	ALCOA - Lauderback, B. 20 yd field goa			14 - 31
4th 10:56	ALCOA - Salter, Itty 24 yd run (Lauderb			14 - 38
06:23	ALCOA - Buckles, Caden 2 yd run (Laud	еграск, В. КІСК), 7-36 З	5:29	14 - 45

2020 Class 3A State Football Playoffs

November 6 - December 4, 2020





Notes:

All times are local time. In the first and second rounds the higher seeded team shall be the host school. In the third round and semifinals in even-numbered years the bottom team in each bracket shall be the host team. If

two teams from the same region meet in the third round, the team seeded higher in the region standings shall host.

Scoring Summary (Final) Alcoa vs Milan (Dec 4, 2020 at Cookeville, Tenn.)

Alcoa (14-1) vs. Milan (11-2) Date: Dec 4, 2020 • Site: Cookeville, Tenn. • Stadium: Tucker Stadium Attendance: 2178

Score by Quarters	1	2	3	4	Total
Alcoa	13	7	7	8	35
Milan	0	0	0	0	0

Otr Time	Scoring Play	V-H
1st 06:41	ALCOA - Sankey, Ahmauud 2 yd run (Foley, Jett kick failed), 10-78 5:19	6 - 0
02:27	ALCOA - Sankey, Ahmauud 1 yd run (Foley, Jett kick), 6-55 2:18	13 - 0
2nd 11:53	ALCOA - Sudderth, T. 41 yd pass from Buckles, Caden (Foley, Jett kick), 3-59 0:22	20 - 0
3rd 00:52	ALCOA - Anderson, B. 19 yd pass from Buckles, Caden (Foley, Jett kick), 13-76 6:25	27 - 0
	ALCOA - Burden, Camden 31 yd run (Buckles, Caden rush), 8-69 4:28	35 - 0

Kickoff time: 11:13 am • End of Game: 1:32 • Total elapsed time: 2:29 Officials: Referee: Rick Woods; Umpire: Trevor Glover; Linesman: Aaron Taylor; Line judge: Michael White; Back judge: Nathan Davis; Field judge: Mike Wheeler; Side judge: DeVante Ray; Center judge: Pryor/Swanson; Temperature: 46 • Wind: S 6 mph • Weather: Showers Most Outstanding Player: Caden Buckles, Alcoa

Team Statistics (Final) Alcoa vs Milan (Dec 4, 2020 at Cookeville, Tenn.)

	ALCOA	MILAN
FIRST DOWNS	21	4
Rushing	10	3
Passing	10	1
Penalty	1	0
NET YARDS RUSHING	178	52
Rushing Attempts	42	28
Average Per Rush	4.2	1.9
Rushing Touchdowns	3	0
Yards Gained Rushing	194	83
Yards Lost Rushing	16	31
NET YARDS PASSING	288	33
Completions-Attempts-Int	19-26-0	1-8-2
Average Per Attempt	11.1	4.1
Average Per Completion	15.2	33.0
Passing Touchdowns	2	0
TOTAL OFFENSE YARDS	466	85
Total offense plays	68	36
Average Gain Per Play	6.9	2.4
Fumbles: Number-Lost	2-1	1-1
Penalties: Number-Yards	5-50	2-19
PUNTS-YARDS	3-111	6-213
Average Yards Per Punt	37.0	35.5
Net Yards Per Punt	23.7	35.5
Inside 20	1	0
50+ Yards	0	0
Touchbacks	2	0
Fair catch	1	2
KICKOFFS-YARDS	6-259	1-53
Average Yards Per Kickoff	43.2	53.0
Net Yards Per Kickoff	34.8	38.0
Touchbacks	0	0
Fair Catch Yards	0	0
Punt returns: Number-Yards-TD	0-0-0	0-0-0
Average Per Return	0.0	0.0
Kickoff returns: Number-Yds-TD	1-15-0	5-50-0
Average Per Return	15.0	10.0
Interceptions: Number-Yds-TD	2-0-0	0-0-0
Fumble Returns: Number-Yds-TD Miscellaneous Yards	0-0-0	0-0-0
Possession Time	0 29:20	0 18:33
1st Quarter	7:52	4:08
2nd Quarter	6:44	5:16
3rd Quarter	8:01	3:52
4th Quarter	6:43	5:17
Third-Down Conversions	8 of 13	1 of 10
Fourth-Down Conversions	2 of 2	0 of 1
Red-Zone Scores-Chances	3-4	0-0
Touchdowns	3-4	0-0
Field goals	0-4	0-0
Sacks By: Number-Yards	2-11	0-0
PAT Kicks	3-4	0-0
Field Goals	0-0	0-0
Points off turnovers	7	0-0
	/	U

Individual Statistics (Final) Alcoa vs Milan (Dec 4, 2020 at Cookeville, Tenn.)

Alcoa

Milan

RushingNo. Gain LossNetTDLgAvgSankey, Ahmauud22802782123.5Buckles, Caden13664620154.8Burden, Camden23203213116.0Jackson, Ronald11001001310.0Harris, Jordan2606063.0Cannon, Elijah102-200-2.0Bonham, Zane108-802-8.0Totals42194161783314.2	RushingNo. Gain LossNetTDLgAvgEasley, G.114810380163.5Brown, Anthony6245190143.2Williamson, O.1101011.0Sullivan, H.101016-604-0.6Totals288331520161.9
PassingC-A-IYdsTDLongSackBuckles, Caden19-24-02882410Burden, Camden0-1-00000TEAM0-1-00000Totals19-26-02882410	PassingC-A-IYdsTDLongSackSullivan, H.1-8-2330331Brown, Anthony0-0-0001Totals1-8-2330332
ReceivingNo.YardsTDLongAnderson, B.7138138Sudderth, T.353141Ford, Landon31606Sankey, Ahmauud231022Jackson, Ronald225022Burden, Camden225017Totals19288241	ReceivingNo.YardsTDLongPearson, Isaiah133033Totals133033
PuntingNo.YdsAvgLongIn20TBAnderson, B.311137.04112Totals311137.04112	PuntingNo.YdsAvgLongIn20TBWestbrooks, A.621335.54400Totals621335.54400
PuntKickoffInterceptReturnsNo YdsLg No YdsLg No YdsLg No YdsAnderson, B.000010Jackson, Ronald0001151510Totals00011515200	Punt Kickoff Intercept Returns No Yds Lg No Yds Lg No Yds Lg No Yds Lg Williamson, O. 0 0 1 23 20 0 0 Townsend, Jace 0 0 4 27 14 0 0 Totals 0 0 0 5 50 20 0 0
Field goals Qtr Time Dist Result	Field goals Qtr Time Dist Result
KickoffsNo. YardsAvgTBOBFoley, Jett625943.200	KickoffsNo. YardsAvgTBOBWestbrooks, A.15353.000
All-purposeRunRcvKRPRIRTotalAnderson, B.0138000138Sankey, Ahmauud7831000109Buckles, Caden6200062Burden, Camden322500057	All-purposeRunRcvKRPRIRTotalEasley, G.3800038Pearson, Isaiah03300033Townsend, Jace00270027Williamson, O.10230024

FUMBLES: Alcoa-Jackson, Ronald 1-0; Bonham, Zane 1-1. Milan-Williamson, O. 1-1.

Defensive Statistics (Final) Alcoa vs Milan (Dec 4, 2020 at Cookeville, Tenn.)

# Alcoa	Solo	Ast	Total S	Sacks-Yds	TFL-Yds	FF	FR-Yds	Int-Yds	BrUp	Blks	QBH
8 Burden, Camden	6	2	7.0	2.0-11	3.0-15	-	-	-	-	-	1
9 Harris, Jordan	5	1	5.5	-	1.0-3	-	-	-	-	-	-
18 Newman, Major	4	0	4.0	-	1.0-2	-	1-0	-	-	-	2
2 Tyson, Solomon	3	2	4.0	-	1.0-1	1	-	-	-	-	-
1 Carroll, Grey	3	1	3.5	-	-	-	-	-	-	-	-
50 Bogan, Kaden	2	1	2.5	-	2.5-6	-	-	-	-	-	-
45 Bauman, Braxton	2	0	2.0	-	-	-	-	-	-	-	2
99 Anderson, B.	1	1	1.5	-	-	-	-	1-0	-	-	-
44 Sudderth, T.	1	1	1.5	-	1.0-3	-	-	-	-	-	-
7 Cannon, Elijah	0	1	0.5	-	-	-	-	-	-	-	-
56 Cornett, B.	0	1	0.5	-	-	-	-	-	-	-	-
23 Summerall, Luke	0	1	0.5	-	0.5-1	-	-	-	-	-	-
13 Jackson, Ronald	0	0	0.0	-	-	-	-	1-0	-	-	_
Totals	27	12	33.0	2.0-11	10.0-31	1	1-0	2-0	0	0	5
# Milan	Solo			Sacks-Yds	TFL-Yds	FF	FR-Yds	Int-Yds	BrUp	Blks	QBH
1 Brown, Anthony	8	3	9.5	Sacks-Yds -	TFL-Yds -	FF 1	FR-Yds -	Int-Yds -	BrUp 1	Blks -	<u>QBH</u>
 Brown, Anthony Barham, A.J. 	8 4	3 5	9.5 6.5	Sacks-Yds - -	-	FF 1 1	FR-Yds - -	Int-Yds - -	BrUp 1 -	BIks -	<u>QBH</u> - -
 Brown, Anthony Barham, A.J. Smith, DJ 	8	3 5 2	9.5 6.5 6.0	Sacks-Yds - - -	- - 0.5-1	FF 1 1 -	FR-Yds - - -	Int-Yds - - -	BrUp 1 -	Blks - -	<u>QBH</u> - -
 Brown, Anthony Barham, A.J. Smith, DJ Lockhart, T. 	8 4	3 5 2 4	9.5 6.5 6.0 6.0	Sacks-Yds - - - -	-	FF 1 1 -	FR-Yds - - - -	Int-Yds - - - -	BrUp 1 - -	BIks - - -	<u>OBH</u> - - 1
 Brown, Anthony Barham, A.J. Smith, DJ Lockhart, T. Roberson, Seth 	8 4 5 4 4	3 5 2 4 3	9.5 6.5 6.0 6.0 5.5	Sacks-Yds - - - - -	- - 0.5-1	FF 1 - -	FR-Yds - - - - -	<u>Int-Yds</u> - - - - -	BrUp 1 - - 1	Blks - - - -	<u>OBH</u> - - 1
 Brown, Anthony Barham, A.J. Smith, DJ Lockhart, T. Roberson, Seth Williamson, O. 	8 4 5 4 4 4	3 5 2 4 3 2	9.5 6.5 6.0 6.0 5.5 5.0	Sacks-Yds - - - - - - -	- 0.5-1 2.0-4 - -	FF 1 - - -	- - - -	<u>Int-Yds</u> - - - - - -	1 - -	BIks - - - - - -	<u>QBH</u> - - 1 - -
 Brown, Anthony Barham, A.J. Smith, DJ Lockhart, T. Roberson, Seth Williamson, O. Spinks, Trey 	8 4 5 4 4 4 3	3 5 2 4 3 2 3	9.5 6.5 6.0 5.5 5.0 4.5	Sacks-Yds - - - - - - - -	- 0.5-1 2.0-4 - - 0.5-1	FF 1 - - - -	FR-Yds - - - - - - 1-0	<u>Int-Yds</u> - - - - - - -	1 - -	Blks - - - - - - -	<u>QBH</u> - - 1 - -
 Brown, Anthony Barham, A.J. Smith, DJ Lockhart, T. Roberson, Seth Williamson, O. Spinks, Trey Walker, Jaylen 	8 4 5 4 4 4	3 5 2 4 3 2 3 3	9.5 6.5 6.0 6.0 5.5 5.0 4.5 3.5	Sacks-Yds - - - - - - - - - - - -	- 0.5-1 2.0-4 - -	FF 1 - - - - - -	- - - -	<u>Int-Yds</u> - - - - - - - - -	1 - -	Blks 	QBH - - 1 - - - -
 Brown, Anthony Barham, A.J. Smith, DJ Lockhart, T. Roberson, Seth Williamson, O. Spinks, Trey Walker, Jaylen Cunningham, J. 	8 4 5 4 4 4 3 2 1	3 5 2 4 3 2 3 3 3 3	9.5 6.5 6.0 5.5 5.0 4.5 3.5 2.5	Sacks-Yds - - - - - - - - - - - - - - -	- 0.5-1 2.0-4 - - 0.5-1	FF 1 - - - - - - - -	- - - -	<u>Int-Yds</u> - - - - - - - - - - - - - -	1 - -	Blks 	<u>OBH</u> - - 1 - - - - 1
 Brown, Anthony Barham, A.J. Smith, DJ Lockhart, T. Roberson, Seth Williamson, O. Spinks, Trey Walker, Jaylen Cunningham, J. Ballard, Steven 	8 4 5 4 4 3 2 1 2	3 5 2 4 3 2 3 3 3 3 0	9.5 6.5 6.0 5.5 5.0 4.5 3.5 2.5 2.0	Sacks-Yds - - - - - - - - - - - - - - - - - - -	- 0.5-1 2.0-4 - - 0.5-1	FF 1 - - - - - - - - - - -	- - - -	Int-Yds - - - - - - - - - - - - - - - - - - -	1 - -	Blks 	OBH - - 1 - - - - 1 - 1 -
 Brown, Anthony Barham, A.J. Smith, DJ Lockhart, T. Roberson, Seth Williamson, O. Spinks, Trey Walker, Jaylen Cunningham, J. Ballard, Steven White, Canaan 	8 4 5 4 4 3 2 1 2 1	3 5 2 4 3 2 3 3 3 3	9.5 6.0 6.0 5.5 5.0 4.5 3.5 2.5 2.0 1.5	Sacks-Yds - - - - - - - - - - - - - - - - - - -	- 0.5-1 2.0-4 - - 0.5-1	FF 1 - - - - - - - - - - - - - - - -	- - - -	Int-Yds - - - - - - - - - - - - - - - - - - -	1 - -	Blks - - - - - - - - - - - - - - -	<u>OBH</u> - - 1 - - - 1 - 1 - - - - - - - - - -
 Brown, Anthony Barham, A.J. Smith, DJ Lockhart, T. Roberson, Seth Williamson, O. Spinks, Trey Walker, Jaylen Cunningham, J. Ballard, Steven White, Canaan Rodgers, Isaac 	8 4 5 4 4 4 3 2 1 2 1 2 1 1	3 5 2 4 3 2 3 3 3 3 0	9.5 6.0 6.0 5.5 5.0 4.5 3.5 2.5 2.0 1.5 1.0	Sacks-Yds	- 0.5-1 2.0-4 - - 0.5-1 1.5-2 - - - -	FF 1 - - - - - - - - - - - - - - - - - -	- - - -	Int-Yds - - - - - - - - - - - - - - - - - - -	1 - -	Blks 	OBH - - - - - - - - - - - - - - - - - - -
 Brown, Anthony Barham, A.J. Smith, DJ Lockhart, T. Roberson, Seth Williamson, O. Spinks, Trey Walker, Jaylen Cunningham, J. Ballard, Steven White, Canaan 	8 4 5 4 4 3 2 1 2 1	3 5 2 4 3 2 3 3 3 3 0 1	9.5 6.0 6.0 5.5 5.0 4.5 3.5 2.5 2.0 1.5	Sacks-Yds - - - - - - - - - - - - - - - - - - -	- 0.5-1 2.0-4 - - 0.5-1	FF 1 - - - - - - - - - - - - - - - - - -	- - - -	Int-Yds - - - - - - - - - - - - - - - - - - -	1 - -	Blks - - - - - - - - - - - - - - - - - - -	<u>OBH</u> - - 1 - - - - 1 - - - - - - - - - - -

Drive Chart (By Team) (Final) Alcoa vs Milan (Dec 4, 2020 at Cookeville, Tenn.)

			Drive	Started	ł		Driv	e Ended		Consur	ned
Team	Qtr	Spot	Time	Obta	ined	Spot	Time	How lost		PI - Yds	TOP
ALCOA	1st	A22	12:00	Kicko	off	M00	06:41	*TOUCHDC)WN	10 - 78	5:19.
ALCOA		A45	04:45	Punt		MOO	02:27	*TOUCHDC)WN	6 - 55	2:18.
ALCOA		A41	00:15	Punt	Punt		11:53	*TOUCHDC)WN	3 - 59	0:22
ALCOA	2nd	A39	10:31	Punt		A31	10:22	Fumble		1 - (8)	0:09
ALCOA		A03	08:58	Inter	ception	M41	03:17	Punt		13 - 56	5:41
ALCOA		M43	00:47	Dow	าร	M04	00:00	End of hal	f	8 - 39	0:47.
ALCOA	3rd	M40	11:53	Fuml	ole	M37	10:17	Punt		3 - 3	1:36
ALCOA		A24	07:17	Inter	ception	M00	00:52	*TOUCHDC)WN	13 - 76	6:25.
ALCOA	4th	A45	12:00	Punt		A48	09:45	Punt		3 - 3	2:15
ALCOA		A31	07:20	Punt		MOO	02:52	*TOUCHDC)WN	8 - 69	4:28
ALCOA		A41	00:00	Punt		A41	00:00	End of hal	f	0 - 0	0:00
				1st	2nd	3rd			2no		
Alco				Qtr	Qtr	Qtr			Ha		
		ssessio		07:52	06:44	08:0			14:4		
		onvers		3-3	2-5	2-3			3-5		
	0	eld posi		A36	A33	A42			A40		
4th c	down c	onvers	ions	0-0	2-2	0-0	0-0) 2-2	0-0) 2-2	
			Delive	Ctantaa			Data	e. Eve el e el		0	l
Taama	Otr	lc		Startec		Cnat		e Ended		Consur PI - Yds	
Team	<u>Qtr</u>	Spot	<u>Time</u> 06:36	<u>Obta</u>		Spot	Time	How lost		<u> 71 - 705</u> 3 - 9	<u>TOP</u> 1:51
MILAN MILAN	1st	M08 M25	02:21	Kicko Kicko		M17 M26	04:45 00:15	Punt Punt		3 - 9	2:06
	Jind	M33	11:53			M35		Punt		3 - 1 3 - 2	1:22
MILAN	2nd			Kicko			10:31		~ ~		
MILAN		A31	10:22	Fum	bie	A32	08:58	Interceptio	חכ	3 - (1)	1:24
MILAN	Jund	M20	03:17	Punt		M43	00:47	Downs		6 - 23	2:30
MILAN	3rd	M37	12:00	Kicko		M40	11:53	Fumble		0 - 3	0:07
MILAN		M20	10:17	Punt		A37	07:17	Interceptio	n	7 - 43	3:00
MILAN	4.15	M24	00:45	Kicko	DIL	M18	00:00	Punt		3 - (6)	0:45
MILAN	4th	M19	09:45	Punt		M34	07:20	Punt		5 - 15	2:25
MILAN		M21	02:44	Kicko	off	M15	00:00	Punt		3 - (6)	2:44
				1.0+	and	254	1+6	1 t	20	4	
Mile	-			1st	2nd	3rd			2no		
Mila				<u>Otr</u>	Otr OT 1/	Otr			Ha		
		ssessio		04:08	05:16	03:5			09:0		
3rd (0.001.0075	1000	0 0	0 2	1 0	0 1		1 -	- 1 10	
۸		onvers		0-2	0-3	1-3			1-5		
	age fie	onvers eld posi onvers	tion	0-2 M16 0-0	0-3 M40 0-1	1-3 M22 0-0	2 M2	0 M31	1-5 M2 0-0	1 M26	

Drive Chart (By Quarter) (Final) Alcoa vs Milan (Dec 4, 2020 at Cookeville, Tenn.)

			Drive St	arted		Driv	Consumed			
Team	Qtr	Spot	Time	Obtained	Spot	Time	How lost	PI - Yds	TOP	
ALCOA	1st	A22	12:00	Kickoff	M00	06:41	*TOUCHDOWN	10 - 78	5:19.	
MILAN		M08	06:36	Kickoff	M17	04:45	Punt	3 - 9	1:51	
ALCOA		A45	04:45	Punt	MOO	02:27	*TOUCHDOWN	6 - 55	2:18.	
MILAN		M25	02:21	Kickoff	M26	00:15	Punt	3 - 1	2:06	
ALCOA		A41	00:15	Punt	MOO	11:53	*TOUCHDOWN	3 - 59	0:22	
MILAN	2nd	M33	11:53	Kickoff	M35	10:31	Punt	3 - 2	1:22	
ALCOA		A39	10:31	Punt	A31	10:22	Fumble	1 - (8)	0:09	
MILAN		A31	10:22	Fumble	A32	08:58	Interception	3 - (1)	1:24	
ALCOA		A03	08:58	Interception	M41	03:17	Punt	13 - 56	5:41	
MILAN		M20	03:17	Punt	M43	00:47	Downs	6 - 23	2:30	
ALCOA		M43	00:47	Downs	MO4	00:00	End of half	8 - 39	0:47.	
MILAN	3rd	M37	12:00	Kickoff	M40	11:53	Fumble	0 - 3	0:07	
ALCOA		M40	11:53	Fumble	M37	10:17	Punt	3 - 3	1:36	
MILAN		M20	10:17	Punt	A37	07:17	Interception	7 - 43	3:00	
ALCOA		A24	07:17	Interception	MOO	00:52	*TOUCHDOWN	13 - 76	6:25.	
MILAN		M24	00:45	Kickoff	M18	00:00	Punt	3 - (6)	0:45	
ALCOA	4th	A45	12:00	Punt	A48	09:45	Punt	3 - 3	2:15	
MILAN		M19	09:45	Punt	M34	07:20	Punt	5 - 15	2:25	
ALCOA		A31	07:20	Punt	MOO	02:52	*TOUCHDOWN	8 - 69	4:28	
MILAN		M21	02:44	Kickoff	M15	00:00	Punt	3 - (6)	2:44	
ALCOA		A41	00:00	Punt	A41	00:00	End of half	0 - 0	0:00	

Play-by-Play Summary (1st quarter) Alcoa vs Milan (Dec 4, 2020 at Cookeville, Tenn.)

Cantain	s: Milan, Se	oth Rohers	on Alco	a Isaiah	Cox									
	ins toss & a					defei	nd no	orth G	oal					
	Alcoa 40		ball on M					0						
		AL	COA22 (Spinks, 1	rey)							eturn 15 yards	to the	
	Alcoa 22 Alcoa 23	Sankey PENAL	r, Ahmau FY ALCOA	ud rush A false st	for 1 art 5	yard vard	to th Is to t	ne AL the A	COA23	(Lockha 8.	art, T.).			
	Alcoa 18										ham, J.).			
3-9	Alcoa 23		s, Caden , out-of-k						hmauu	d for 22	2 yards to the	e ALCOA45, 1S	T DOWN	P1
	Alcoa 45	DJ; Rob	erson, S	eth).	-					-		A47 (Smith,		
	Alcoa 47 Alcoa 49										n, Anthony). VN ALCOA (\	Villiamson, O.;	Barham,	R2
1-10	Milan 43	,	s. Caden	rush for	4 va	rds to	o the	MILA	N39 ()	Walker.	Jaylen; Robe	rson, Seth)		
2-6	Milan 39		s, Caden									AN6, 1ST DOW	N ALCOA	P3
1-G	Milan 06										bounds (Sm			
	Milan 02						s to t	he M	ILANO	TOUCH	IDOWN, cloc	k 06:41.		
1-G	Milan 03	Foley, .	Jett kick	attempt	failed		A 100	0.6	Milon	0				
									Milan 78 varo	0 1s, 5:24				
		Foley,	Jett kicko	off 52 ya	rds to							ards to the MIL	AN8.	
MILAN	drive star	t at 06:36	5.	-							-			
	-10 Milan	08 Br	own, Ant	hony rus	h for	4 ya	rds to	o the	MILAN	I12 (Bur	den, Camde	n).		
	2-6 Milan										Camden).			
	8-5 Milan I-1 Milan		sley, G. r estbrooks											
4	-i wiiian	17 VV6	SIDIOOKS	s, A. pun	138				9 <i>yards</i>		eu.			
ALCOA	drive star	t at 04:45	5.				5 pia	<i>iys, ,</i>	y yaras	, 1.01				
	Alcoa 45			ud rush	for 1	yard	to th	ne AL	COA46	(Robers	son, Seth;Lo	ckhart, T.).		
2-9	Alcoa 46	Buckles (Williar	s, Caden nson, O.)	pass cor).	nplet							IILAN46, out-of	-bounds	
3-1	Milan 46		it Alcoa,											
3-1	Milan 46											Lockhart, T.;Ba	rham, A.J.).	R4
	Milan 45	Sankey	, Ahmau	ud rush	for 6	yard	s to t	he M	IILAN3	(Robei	rson, Seth).			DE
2-4	Milan 39				npiet	eto	Ander	rson,	B. for	38 yard	is to the MIL	AN1, 1ST DOW	N ALCOA	P5
1-G	Milan 01		, Anthon		for 1	vard	to th			тонснг	DOWN, clock	02.27		
1-G	Milan 03		Jett kick				10 11		LANO,	100011		02.27.		
	initian oo	1010] [attompt	9000		Alcoa	a 13,	Milan	0				
										s, 2:24				
					rds to	o the	MILA	N20,	, Towns	send, Ja	ce return 5 y	yards to the MI	LAN25	
			, Jordan)											
	drive star			u vola for	1	ا ما ام	han M			mala m				
	-10 Milan 2-9 Milan										arnoen; ryso arris, Jordan	n, Solomon).		
	3-12 Milan											son, Solomon).		
	-9 Milan										atch by Bryar			
				, 1		,			1 yard,		j.	.,		
ALCOA	drive star							5	2					
1-10	Alcoa 41											arham, A.J., fu		R6
1 10		5	,			,						ALCOA, out-c		
1-10	Milan 49	Sankey	r, Anmau									own, Anthony)		
				EIN	U UF	151	UUA	RIEF	X. AICC	a 13, N				
				Time		1st D	owns		Conve	rsions				
	Quarter Su	ummary	Score	Poss	R	Ρ	Х	Т	3rd	4th	Rushing	Passing	Penalties	_
	Alcoa		13	08:03	3	3	0	6	3-3	0-0	13-53	5-5-0-103	1-5	
	Milan		0	03:57	0	0	0	0	0-2	0-0	6-10	0-0-0-0	0-0	

Quickie Statistics (1st quarter) Alcoa vs Milan (Dec 4, 2020 at Cookeville, Tenn.)

	ALCOA	MILAN	
Score	13	0	
FIRST DOWNS	6	0	
RUSHES-YARDS (NET)	13-53	6-10	
PASSING YDS (NET)	103	0	
Passes Att-Comp-Int	5-5-0	0-0-0	
TOTAL OFFENSE PLAYS-YAF		6-10	
Fumble Returns-Yards	0-0	0-0	
Punt Returns-Yards	0-0	0-0	
Kickoff Returns-Yards	1-15	2-5	
Interception Returns-Yards	0-0	0-0	
Punts (Number-Avg)	0-0.0	2-35.5	
Fumbles-Lost	1-0	0-0	
Penalties-Yards	1-5	0-0	
Possession Time	08:03	03:57	
Third-Down Conversions	3 of 3	0 of 2	
Fourth-Down Conversions	0 of 0	0 of 0	
Four the Down Conversions	0010	0 01 0	
Alcoa	Milan		
Rushing No. Gain Loss Net TD Lg Avg	Rushing	No. Gain Loss Net TD	Lg Avg
Sankey, Ahmauud 8 25 0 25 2 8 3.1	Sullivan, H.	2 4 0 4 0	3 2.0
Buckles, Caden 3 17 0 17 0 8 5.7	Brown, Anthony	1 4 0 4 0	4 4.0
Jackson, Ronald 1 10 0 10 0 13 10.0	Easley, G.	3 5 3 2 0	4 0.7
Burden, Camden 1 1 0 1 0 1 1.0	5		
Passing C-A-I Yds TD Long Sack Buckles, Caden 5-5-0 103 0 38 0	Passing	C-A-I Yds TD Lo	ng Sack
Buckles, Caden 5-5-0 103 0 38 0			
Receiving No. Yards TD Long	Receiving	No. Yards TD Long	r
Anderson, B. 3 73 0 38	Receiving		1
Sankey, Ahmauud 1 22 0 22			
Burden, Camden 1 8 0 8			
Punting No. Yds Avg Long In20 TB	Punting	No. Yds Avg Long	In20 TB
	Westbrooks, A.	2 71 35.5 38	0 0
Punt Returns No. Yards TD Long	Punt Returns	No. Yards TD Long	1
Kick Returns No. Yards TD Long	Kick Returns	No. Yards TD Long	
Jackson, Ronald 1 15 0 15	Townsend, Jace	2 5 0 5	Ď
Tackles UA-A Total Sacks TFL	Tackles	UA-A Total Sacks	TFL_
Burden, Camden 2-2 3.0 0.0 0.0	Brown, Anthony	2-1 2.5 0.0	0.0
Harris, Jordan 2-0 2.0 0.0 1.0	Smith, DJ	2-1 2.5 0.0	0.0
Newman, Major 1-0 1.0 0.0 0.0	Williamson, O.	2-1 2.5 0.0	0.0
Tyson, Solomon 0-2 1.0 0.0 0.0	Roberson, Seth	1-3 2.5 0.0	0.0
	·		
<u>Qtr Time Scoring Play</u> 1st 06:41 ALCOA - Sankey, Ahmauud 2 yd run (F	olov latt kick failed)	10 78 5:24	<u>V-H</u> 6 - 0
1st 06:41 ALCOA - Sankey, Ahmauud 2 yd run (F 02:27 ALCOA - Sankey, Ahmauud 1 yd run (F			6 - 0 13 - 0
02.27 ALCOA - Jankey, Annauuu TyuTun (r	oley, Jett Kick), 0-00 2	27	13 - 0

Play-by-Play Summary (2nd quarter) Alcoa vs Milan (Dec 4, 2020 at Cookeville, Tenn.)

2-2 2-2	Milan 41 Milan 41	Start of 2nd quarter, clock 12:00. Buckles, Caden pass complete to Sudderth, T. for 41 yards to the MILANO, 1ST DOWN ALCOA, TOUCHDOWN, clock 11:53.	P7
1-G	Milan 03	Foley, Jett kick attempt good.	
		Alcoa 20, Milan 0	
		<i>3 plays, 59 yards, 0:22</i> Foley, Jett kickoff 27 yards to the MILAN33, fair catch by Jones, Fisher.	
MILAN	drive start a		
	1-10 Milan 33		
	2-10 Milan 33		
	3-8 Milan 35		
4	4-8 Milan 35	5 Westbrooks, A. punt 26 yards to the ALCOA39, fair catch by Bryant, Isiah. 3 plays, 2 yards, 1:22	
ALCOA	drive start a		
	Alcoa 39	Bonham, Zane rush for 2 yards to the ALCOA41, fumble forced by Brown, Anthony, fumble by	
		Bonham, Zane recovered by MILAN Spinks, Trey at ALCOA31.	
		1 play, minus 8 yards, 0:09	
	drive start a 1-10 Alcoa 3		
	2-12 Alcoa 3		
	3-11 Alcoa 32		
		to the ALCOA3.	
		3 plays, minus 1 yard, 1:24	
	drive start a Alcoa 03	at 08:58. Sankey, Ahmauud rush for 2 yards to the ALCOA5 (White, Canaan).	
	Alcoa 05	Sankey, Ahmauud rush for 7 yards to the ALCOA12 (Lockhart, T.).	
3-1		Sankey, Ahmauud rush for 1 yard to the ALCOA13, 1ST DOWN ALCOA (Cunningham, J.; Walker,	R8
		Jaylen).	
1-10	Alcoa 13	Buckles, Caden pass complete to Burden, Camden for 17 yards to the ALCOA30, 1ST DOWN	P9
1 10	Alcoa 30	ALCOA, out-of-bounds (Smith, DJ). Buckles, Caden rush for loss of 2 yards to the ALCOA28 (Smith, DJ; Spinks, Malachi).	
	Alcoa 28	Sankey, Ahmauud rush for 2 yards to the ALCOA30 (Barham, A.J.; Cunningham, J.).	
	Alcoa 30	Buckles, Caden pass incomplete to Ford, Landon (Smith, DJ), PENALTY MILAN pass	X10
		interference (Smith, DJ) 14 yards to the ALCOA44, 1ST DOWN ALCOA, NO PLAY.	
	Alcoa 44	Sankey, Ahmauud rush for 2 yards to the ALCOA46, out-of-bounds (Brown, Anthony).	
2-8	Alcoa 46	Buckles, Caden pass complete to Ford, Landon for 6 yards to the MILAN48, out-of-bounds (Smith, DJ).	
3-2	Milan 48	Buckles, Caden rush for 1 yard to the MILAN47 (Brown, Anthony).	
4-1	Milan 47	Timeout Milan, clock 04:17.	
4-1	Milan 47	Buckles, Caden rush for 3 yards to the MILAN44, 1ST DOWN ALCOA (Walker, Jaylen).	R11
1-10	Milan 44	Buckles, Caden pass incomplete to Anderson, B. (Brown, Anthony), QB hurry by Cunningham,	
2 10	Milan 44	J., QB hurry by Lockhart, T Sankey, Ahmauud rush for 3 yards to the MILAN41, out-of-bounds (Barham, A.J.).	
3-7	Milan 41	Buckles, Caden pass incomplete to Sankey, Ahmauud (Roberson, Seth).	
4-7	Milan 41	Anderson, B. punt 41 yards to the MILANO, touchback.	
		13 plays, 56 yards, 5:41	
	drive start a		
	1-10 Milan 20 1-15 Milan 15	5	
	2-9 Milan 21		R1
		B.).	
	1-10 Milan 35		
	2-15 Milan 30 3-6 Milan 39		
	4-2 Milan 43		
		6 plays, 23 yards, 2:30	
	drive start a		
1-10	Milan 43	Buckles, Caden pass complete to Anderson, B. for 12 yards to the MILAN31, 1ST DOWN ALCOA,	P12
1-10	Milan 31	out-of-bounds (Spinks, Trey). Buckles, Caden pass complete to Sankey, Ahmauud for 9 yards to the MILAN22 (Spinks,	
0		Trey; Barham, A.J.).	
2-1	Milan 22	Timeout Alcoa, clock 00:31.	
2-1	Milan 22	Buckles, Caden pass incomplete to Sankey, Ahmauud.	
3-1 4 1	Milan 22 Milan 22	Buckles, Caden pass incomplete to Sankey, Ahmauud.	R13
4-1 1-10	Milan 22 Milan 19	Buckles, Caden rush for 3 yards to the MILAN19, 1ST DOWN ALCOA (Barham, A.J.). TEAM pass incomplete.	rt I 3
	Milan 19	Buckles, Caden pass incomplete to Sudderth, T	
	Milan 19	Buckles, Caden rush for 15 yards to the MILAN4, 1ST DOWN ALCOA (Smith, DJ).	R14
		End of half, clock 00:00.	

Play-by-Play Summary (2nd quarter) Alcoa vs Milan (Dec 4, 2020 at Cookeville, Tenn.)

	8 plays, 39 yards, 0:47										
	END OF 2nd QUARTER: Alcoa 20, Milan 0										
Time 1st Downs Conversions											
Quarter Summary	Score	Poss	R	Ρ	Х	Т	3rd	4th	Rushing	Passing	Penalties
Alcoa Milan	7	06:44 05:16	4	3	1	8	2-5 0-3	2-2 0-1	12-29 10-29	5-11-0-85 0-2-1-0	0-0 2-19

Quickie Statistics (Halftime) Alcoa vs Milan (Dec 4, 2020 at Cookeville, Tenn.)

	ALCOA	MILAN
Score	20	0
FIRST DOWNS	14	1
RUSHES-YARDS (NET)	25-82	16-39
PASSING YDS (NET)	188	0
Passes Att-Comp-Int	16-10-0	2-0-1
TOTAL OFFENSE PLAYS-YARDS	41-270	18-39
Fumble Returns-Yards	0-0	0-0
Punt Returns-Yards	0-0	0-0
Kickoff Returns-Yards	1-15	2-5
Interception Returns-Yards	1-0	0-0
Punts (Number-Avg)	1-41.0	3-32.3
Fumbles-Lost	2-1	0-0
Penalties-Yards	1-5	2-19
Possession Time	14:47	09:13
Third-Down Conversions	5 of 8	0 of 5
Fourth-Down Conversions	2 of 2	0 of 1

Milan

Alcoa

<u>Rushing</u> Sankey, Ahmauud Buckles, Caden Jackson, Ronald Burden, Camden	No. Gain LossNetTDLgAvg1442042283.08392370154.611001001310.01101011.0	Brown, Anthony 5 24 5 19 Sullivan, H. 5 10 0 10	D Lg Avg 0 14 3.8 0 4 2.0 0 9 1.8 0 1 1.0
Passing	C-A-I Yds TD Long Sack		Long Sack
Buckles, Caden TEAM	10-15-0 188 1 41 0 0-1-0 0 0 0 0	Sullivan, H.0-2-100Brown, Anthony0-0-000	0 0 0 1
Receiving	No. Yards TD Long	Receiving No. Yards TD Lo	ng
Anderson, B. Sankey, Ahmauud	4 85 0 38 2 31 0 22		
Burden, Camden	2 25 0 17		
Sudderth, T.	1 41 1 41		
Dunting	No. Yds Avg Long In20 TB	Dupting No Vdc Ava Long	
Punting Anderson, B.	No. Yds Avg Long In20 TB 1 41 41.0 41 0 1	Punting No. Yds Avg Long Westbrooks, A. 3 97 32.3 38	
Punt Returns	No. Yards TD Long	Punt Returns No. Yards TD Lo	ng
Kick Returns	No. Yards TD Long	Kick Returns No. Yards TD Lo	na
Jackson, Ronald	1 15 0 15	Townsend, Jace 2 5 0	5
Tackles Burden, Camden	UA-A Total Sacks TFL 4-2 5.0 1.0 1.0	TacklesUA-A TotalSacksSmith, DJ5-26.00.0	
Newman, Major	4-2 3.0 1.0 1.0 4-0 4.0 0.0 1.0	Brown, Anthony 5-1 5.5 0.0	0.0
Harris, Jordan	3-1 3.5 0.0 1.0	Barham, A.J. 3-4 5.0 0.0	0.0
Carroll, Grey	2-0 2.0 0.0 0.0	Lockhart, T. 2-2 3.0 0.0	0.0
	Scoring Play ALCOA - Sankey, Ahmauud 2 yd run (Fe	oley lett kick failed) 10-78 5:24	<u>V-H</u> 6 - 0
	ALCOA - Sankey, Ahmauud 1 yd run (Fo		13 - 0
	ALCOA - Sudderth, T. 41 yd pass from Buckles, Cader		20 - 0

Play-by-Play Summary (3rd quarter) Alcoa vs Milan (Dec 4, 2020 at Cookeville, Tenn.)

1-G Milan 04	Start of 3rd quarter, clock 12:00. ALCOA ball on ALCOA40.					
	Foley, Jett kickoff 43 yards to the MILAN17, Williamson, O. return 20 yards to the MILAN37, fumble forced by Tyson, Solomon, fumble by Williamson, O. recovered by ALCOA Newman, Major at MILAN40.					
ALCOA drive start						
1-10 Milan 40	Burden, Camden pass incomplete to Anderson, B					
2-10 Milan 40	Buckles, Caden rush for 5 yards to the MILAN35 (Rodgers, Isaac).					
3-5 Milan 35	Sankey, Ahmauud rush for loss of 2 yards to the MILAN37 (Walker, Jaylen).					
4-7 Milan 37	Anderson, B. punt 37 yards to the MILANO, touchback. <i>3 plays, 3 yards, 1:36</i>					
MILAN drive start						
1-10 Milan 2		R2				
1-10 Milan 3						
2-13 Milan 3		DO				
3-14 Milan 3		P3				
1-10 Alcoa 3	(Harris, Jordan).7 Sullivan, H. pass incomplete to Caldwell, A					
2-10 Alcoa 3						
3-10 Alcoa 3						
	yards to the ALCOA24, out-of-bounds, QB hurry by Newman, Major.					
	7 plays, 43 yards, 3:00					
ALCOA drive start 1-10 Alcoa 24	at 07:17. Buckles, Caden pass complete to Ford, Landon for 4 yards to the ALCOA28 (Brown,					
1-10 AICUA 24	Anthony; Spinks, Trey).					
2-6 Alcoa 28	Sankey, Ahmauud rush for 3 yards to the ALCOA31 (Roberson, Seth).					
3-3 Alcoa 31	Buckles, Caden pass complete to Ford, Landon for 6 yards to the ALCOA37, out-of-bounds					
	(Spinks, Trey), PENALTY ALCOA unsportsmanlike conduct (Ford, Landon) 15 yards to the					
3-12 Alcoa 22	ALCOA22. 1st and 10.					
1-10 Alcoa 22	Buckles, Caden pass complete to Jackson, Ronald for 3 yards to the ALCOA25 (Ballard,					
1 10 71000 22	Steven).					
2-7 Alcoa 25	Buckles, Caden rush for 3 yards to the ALCOA28.					
3-4 Alcoa 28	Buckles, Caden pass complete to Sudderth, T. for 10 yards to the ALCOA38, 1ST DOWN ALCOA	P15				
1 10 1000 20	(Brown, Anthony; Barham, A.J.).					
1-10 Alcoa 38 2-7 Alcoa 41	Sankey, Ahmauud rush for 3 yards to the ALCOA41 (Roberson, Seth). Buckles, Caden pass complete to Jackson, Ronald for 22 yards to the MILAN37, 1ST DOWN	P16				
	ALCOA (Williamson, O.).	110				
1-10 Milan 37	Sankey, Ahmauud rush for 7 yards to the MILAN30 (Ballard, Steven).					
2-3 Milan 30	Buckles, Caden rush for 11 yards to the MILAN19, 1ST DOWN ALCOA (Williamson, O.).	R17				
1-10 Milan 19	Buckles, Caden pass complete to Anderson, B. for loss of 1 yard to the MILAN20 (Spinks,					
2-11 Milan 20	Trey;Walker, Jaylen). Sankey, Ahmauud rush for 1 yard to the MILAN19, out-of-bounds (Brown, Anthony).					
3-10 Milan 19	Buckles, Caden pass complete to Anderson, B. for 19 yards to the MILANO, 1ST DOWN ALCOA,	P18				
o to mildit ty	TOUCHDOWN, clock 00:52.	110				
1-G Milan 03	Foley, Jett kick attempt good.					
	Alcoa 27, Milan O					
	13 plays, 76 yards, 6:32					
	Foley, Jett kickoff 44 yards to the MILAN16, Townsend, Jace return 8 yards to the MILAN24 (Bauman, Braxton).					
MILAN drive start						
1-10 Milan 2						
2-10 Milan 2						
3-10 Milan 2						
4-16 Milan 1	8 Westbrooks, A. punt 37 yards to the ALCOA45, downed. <i>3 plays, minus 6 yards, 0:45</i>					
ALCOA drive start						
END OF 3rd QUARTER: Alcoa 27, Milan 0						
Quarter Sur	Time 1st Downs Conversions nmary Score Poss R P X T 3rd 4th Rushing Passing Penalties					
Qualiter Sul	innary score ross it i A i stu 4tti Rushing rassing Pellatites					

		Time		1st D	owns	6	Conve	rsions			
Quarter Summary	Score	Poss	R	Ρ	Х	Т	3rd	4th	Rushing	Passing	Penalties
Alcoa	7	08:08	1	3	0	4	2-3	0-0	8-31	7-8-0-63	1-15
Milan	0	03:52	1	1	0	2	1-3	0-0	5-4	1-5-1-33	0-0

Quickie Statistics (3rd quarter) Alcoa vs Milan (Dec 4, 2020 at Cookeville, Tenn.)

	ALCOA	MILAN
Score	27	0
FIRST DOWNS	18	3
RUSHES-YARDS (NET)	33-113	21-43
PASSING YDS (NET)	251	33
Passes Att-Comp-Int	24-17-0	7-1-2
TOTAL OFFENSE PLAYS-YARDS	57-364	28-76
Fumble Returns-Yards	0-0	0-0
Punt Returns-Yards	0-0	0-0
Kickoff Returns-Yards	1-15	4-36
Interception Returns-Yards	2-0	0-0
Punts (Number-Avg)	2-39.0	4-33.5
Fumbles-Lost	2-1	1-1
Penalties-Yards	2-20	2-19
Possession Time	22:55	13:05
Third-Down Conversions	7 of 11	1 of 8
Fourth-Down Conversions	2 of 2	0 of 1

Milan

Alcoa

Rushing	No. Gain Loss Net TD Lg Avg	Rushing No. Gain L	
Buckles, Caden	11 58 2 56 0 15 5.1	Easley, G. 6 28	5 23 0 14 3.8
Sankey, Ahmauud	19 56 2 54 2 8 2.8	Brown, Anthony 6 24	5 19 0 14 3.2
Jackson, Ronald	1 10 0 10 0 13 10.0	Williamson, O. 1 1	0 1 0 1 1.0
Burden, Camden	1 1 0 1 0 1 1.0	Sullivan, H. 8 10	10 0 0 4 0.0
Passing	C-A-I Yds TD Long Sack	Passing C-A-I	Yds TD Long Sack
Buckles, Caden	17-22-0 251 2 41 0	Sullivan, H. 1-7-2	33 0 33 1
TEAM	0-1-0 0 0 0 0	Brown, Anthony 0-0-0	0 0 0 1
Receiving	No. Yards TD Long	Receiving No. Yard	
Anderson, B.	6 103 1 38	Pearson, Isaiah 1 3	3 0 33
Ford, Landon	3 16 0 6		
Sudderth, T.	2 51 1 41		
Sankey, Ahmauud			
,			
Punting	No. Yds Avg Long In20 TB	Punting No. Yds	Avg Long In20 TB
Anderson, B.	2 78 39.0 41 0 2	Westbrooks, A. 4 134	33.5 38 0 0
Punt Returns	No. Yards TD Long	Punt Returns No. Yard	s TD Long
Kick Returns	No. Yards TD Long	Kick Returns No. Yard	<u>s TD Long</u>
Jackson, Ronald	1 15 0 15	Townsend, Jace 3 1	
		Williamson, O. 1 2	3 0 20
		, -	
Tackles	UA-A Total Sacks TFL	Tackles UA-A Tot	al Sacks TFL
Burden, Camden	5-2 6.0 2.0 2.0	Brown, Anthony 6-3 7	0.0 0.0
Harris, Jordan	4-1 4.5 0.0 1.0	Smith, DJ 5-2 6	0.0 0.0 0.5
Newman, Major	4-0 4.0 0.0 1.0	Barham, A.J. 3-5 5	0.5 0.0 0.0
Tyson, Solomon	3-2 4.0 0.0 1.0	Williamson, O. 4-1 4	.5 0.0 0.0
J			
Qtr Time	Scoring Play		V-H
	ALCOA - Sankey, Ahmauud 2 yd run (Fo		6 - 0
	ALCOA - Sankey, Ahmauud 1 yd run (Fo		13 - 0
2nd 11:53	ALCOA - Sudderth, T. 41 yd pass from Buckles, Caden	(Foley, Jett kick), 3-59 0:22	20 - 0
3rd 00:52	ALCOA - Anderson, B. 19 yd pass from Buckles, Cader	(Foley, Jett kick), 13-76 6:32	27 - 0

Play-by-Play Summary (4th quarter) Alcoa vs Milan (Dec 4, 2020 at Cookeville, Tenn.)

1-10 Alcoa 45 1-10 Alcoa 45 2-2 Milan 47 3-4 Milan 49 4-2 Milan 47 4-7 Alcoa 48	Start of 4th quarter, clock 12:00. Buckles, Caden rush for 8 yards to the MILAN47 (Barham, A.J.). Cannon, Elijah rush for loss of 2 yards to the MILAN49 (Lockhart, T.). Buckles, Caden pass complete to Sudderth, T. for 2 yards to the MILAN47 (Brown, Anthony). PENALTY ALCOA delay of game 5 yards to the ALCOA48. Anderson, B. punt 33 yards to the MILAN19, fair catch by Brown, Anthony.							
17 71000 10	<i>3 plays, 3 yards, 2:15</i>							
MILAN drive start	at 09:45.							
1-10 Milan 1								
2-15 Milan 1	Jordan).	R4						
1-10 Milan 3								
2-9 Milan 3								
3-6 Milan 3	$\cdots $							
	Bauman, Braxton.							
4-6 Milan 3								
ALCOA drive start	<i>5 plays, 15 yards, 2:25</i>							
1-10 Alcoa 31	Sankey, Ahmauud rush for 6 yards to the ALCOA37.							
2-4 Alcoa 37	Sankey, Annaud rush for 6 yards to the ALCOA37. Sankey, Annaud rush for 6 yards to the ALCOA43, 1ST DOWN ALCOA (Roberson, Seth).	R19						
1-10 Alcoa 43	Buckles, Caden rush for loss of 2 yards to the ALCOA41 (Lockhart, T.), PENALTY ALCOA							
1 10 /1000 10	holding 10 yards to the ALCOA31.							
1-22 Alcoa 31	1st and 22.							
1-22 Alcoa 31	Sankey, Ahmauud rush for 12 yards to the ALCOA43 (Brown, Anthony).							
2-10 Alcoa 43	Buckles, Caden pass complete to Anderson, B. for 35 yards to the MILAN22, 1ST DOWN ALCOA,	P20						
	PENALTY ALCOA unsportsmanlike conduct (Anderson, B.) 15 yards to the MILAN37.							
1-25 Milan 37	1st and 10.							
1-10 Milan 37	1st and 10.							
1-10 Milan 37	Harris, Jordan rush for 6 yards to the MILAN31 (Williamson, O.; Lockhart, T.).							
2-4 Milan 31	Harris, Jordan rush for no gain to the MILAN31 (Cunningham, J.;Lockhart, T.).							
3-4 Milan 31	Burden, Camden rush for 31 yards to the MILANO, 1ST DOWN ALCOA, TOUCHDOWN, clock 02:52.	R21						
1-G Milan 03	Buckles, Caden rush attempt good.							
	Alcoa 35, Milan 0							
	<i>8 plays, 69 yards, 4:36</i> Foley, Jett kickoff 53 yards to the MILAN7, Townsend, Jace return 14 yards to the MILAN21							
	(Sudderth, T.; Cornett, B.).							
MILAN drive start								
1-10 Milan 2								
2-14 Milan 1								
3-15 Milan 1								
3-15 Milan 1	6 Easley, G. rush for loss of 1 yard to the MILAN15 (Bogan, Kaden).							
4-16 Milan 1								
	3 plays, minus 6 yards, 2:44							
ALCOA drive start at 00:00.								
End of game, clock 00:00.								
	FINAL SCORE: Alcoa 35, Milan 0							

		Time		1st D	owns	5	Conve	rsions			
Quarter Summary	Score	Poss	R	Р	Х	Т	3rd	4th	Rushing	Passing	Penalties
Alcoa	8	06:51	2	1	0	3	1-2	0-0	9-65	2-2-0-37	3-30
Milan	0	05:09	1	0	0	1	0-2	0-0	7-9	0-1-0-0	0-0

Quickie Statistics (4th quarter) Alcoa vs Milan (Dec 4, 2020 at Cookeville, Tenn.)

	ALCOA	MILAN
Score	35	0
FIRST DOWNS	21	4
RUSHES-YARDS (NET)	42-178	28-52
PASSING YDS (NET)	288	33
Passes Att-Comp-Int	26-19-0	8-1-2
TOTAL OFFENSE PLAYS-YARDS	68-466	36-85
Fumble Returns-Yards	0-0	0-0
Punt Returns-Yards	0-0	0-0
Kickoff Returns-Yards	1-15	5-50
Interception Returns-Yards	2-0	0-0
Punts (Number-Avg)	3-37.0	6-35.5
Fumbles-Lost	2-1	1-1
Penalties-Yards	5-50	2-19
Possession Time	29:46	18:14
Third-Down Conversions	8 of 13	1 of 10
Fourth-Down Conversions	2 of 2	0 of 1

Milan

Alcoa

RushingNo. Gain LossNetTDLgAvgSankey, Ahmauud22802782123.5Buckles, Caden13664620154.8Burden, Camden23203213116.0Jackson, Ronald11001001310.0	RushingNo. Gain LossNetTDLgAvgEasley, G.114810380163.5Brown, Anthony6245190143.2Williamson, O.110110110Sullivan, H.101016-604-0.6
PassingC-A-IYdsTDLongSackBuckles, Caden19-24-02882410TEAM0-1-00000	PassingC-A-IYdsTDLongSackSullivan, H.1-8-2330331Brown, Anthony0-0-00001
ReceivingNo.YardsTDLongAnderson, B.7138138Sudderth, T.353141Ford, Landon31606Sankey, Ahmauud231022	Receiving No. Yards TD Long Pearson, Isaiah 1 33 0 33
PuntingNo.YdsAvgLongIn20TBAnderson, B.311137.04112	PuntingNo.YdsAvgLongIn20TBWestbrooks, A.621335.54400
Punt Returns No. Yards TD Long	Punt Returns No. Yards TD Long
<u>Kick Returns No. Yards TD Long</u> Jackson, Ronald 1 15 0 15	Kick ReturnsNo.YardsTDLongTownsend, Jace427014Williamson, O.123020
TacklesUA-ATotalSacksTFLBurden, Camden6-27.02.03.0Harris, Jordan5-15.50.01.0Newman, Major4-04.00.01.0Tyson, Solomon3-24.00.01.0	TacklesUA-ATotalSacksTFLBrown, Anthony8-39.50.00.0Barham, A.J.4-56.50.00.0Smith, DJ5-26.00.00.5Lockhart, T.4-46.00.02.0
OtrTimeScoring Play1st06:41ALCOA - Sankey, Ahmauud 2 yd run (Fo02:27ALCOA - Sankey, Ahmauud 1 yd run (Fo2nd11:53ALCOA - Sudderth, T. 41 yd pass from Buckles, Caden3rd00:52ALCOA - Anderson, B. 19 yd pass from Buckles, Cader4th02:52ALCOA - Burden, Camden 31 yd run (Bu	Idey, Jett kick), 6-55 2:2413 - 0(Foley, Jett kick), 3-59 0:2220 - 0(Foley, Jett kick), 13-76 6:3227 - 0

Quickie Statistics (Final) Alcoa vs Milan (Dec 4, 2020 at Cookeville, Tenn.)

		ALCOA	MILAN	
	Score	35	0	
	FIRST DOWNS	21	4	
	RUSHES-YARDS (NET)	42-178	28-52	
	PASSING YDS (NET)	288	33	
	Passes Att-Comp-Int	26-19-0	8-1-2	
	TOTAL OFFENSE PLAYS-YARE	DS 68-466	36-85	
	Fumble Returns-Yards	0-0	0-0	
	Punt Returns-Yards	0-0	0-0	
	Kickoff Returns-Yards	1-15	5-50	
	Interception Returns-Yards	2-0	0-0	
	Punts (Number-Avg)	3-37.0	6-35.5	
	Fumbles-Lost	2-1	1-1	
	Penalties-Yards	5-50	2-19	
	Possession Time	29:20	18:33	
	Third-Down Conversions	8 of 13	1 of 10	
	Fourth-Down Conversions	2 of 2	0 of 1	
	Red-Zone Scores-Chances	3-4	0-0	
Alcoa		Milan		
Rushing	No. Gain Loss Net TD Lg Avg	Rushing	No. Gain Lo	oss Net TD L
Sankey, Ahmauud		Easley, G.	11 48	10 38 0 1
Buckles, Caden	13 66 4 62 0 15 4.8	Brown, Anthony	6 24	5 19 0 1
Burden, Camden	2 32 0 32 1 31 16.0	Williamson, O.	1 1	0 1 0
Jackson, Ronald	1 10 0 10 0 13 10.0	Sullivan, H.	10 10	16 -6 0
Passing	C-A-I Yds TD Long Sack	Passing	C-A-I	Yds TD Long
Buckles, Caden	<u>19-24-0 288 2 41 0</u>	Sullivan, H.	1-8-2	33 0 33
TEAM	0-1-0 0 0 0 0	Brown, Anthony	0-0-0	0 0 0
		2. e.m., / and only	000	5 5 6

Receiving Anderson, B. Sudderth, T. Ford, Landon	<u>No.</u> 7 3 3 2	Yards 138 53 16 31	1 1	Long 38 41 6 22		<u>Receiving</u> Pearson, Isaiah
Sankey, Ahmauud Punting	No.	Yds	Avg L	 .ong In2(-	Punting
Anderson, B. <u>Punt Returns</u>	3 <u>No.</u>	111 Yards	37.0 <u>TD</u>	41 · · ·	1 2	Westbrooks, A. Punt Returns
Kick Returns	No.	Yards	TD	Long		Kick Returns

ALCOA - Burden, Camden 31 yd run (Buckles, Caden rush), 8-69 4:28

NICK RELUITIS	NO.	raius	ΤD	LONG
Jackson, Ronald	1	15	0	15

Qtr

1st

2nd

4th

3rd

02:52

Tackles	UA-A	Total	Sacks	TFL
Burden, Camden	6-2	7.0	2.0	3.0
Harris, Jordan	5-1	5.5	0.0	1.0
Newman, Major	4-0	4.0	0.0	1.0
Tyson, Solomon	3-2	4.0	0.0	1.0


	No. Gain Loss Net TD Lg Avg	Rushing No. Gain Loss Net TE	
Ahmauud	22 80 2 78 2 12 3.5	Easley, G. 11 48 10 38 0	
Caden	13 66 4 62 0 15 4.8	Brown, Anthony 6 24 5 19 0	
Camden	2 32 0 32 1 31 16.0	Williamson, O. 1 1 0	
Ronald	1 10 0 10 0 13 10.0	Sullivan, H. 10 10 16 -6 0	0 4 -0.6
1	C-A-I Yds TD Long Sack		<u>ong Sack</u>
Caden	19-24-0 288 2 41 0	Sullivan, H. 1-8-2 33 0	33 1
	0-1-0 0 0 0 0	Brown, Anthony 0-0-0 0 0	0 1
ng	No. Yards TD Long	Receiving No. Yards TD Lon	na
п, В.	7 138 1 38		33
h, T.	3 53 1 41		
ndon	3 16 0 6		
Ahmauud	2 31 0 22		
	No. Vds. Ava Long Lo20 TP	Punting No. Yds Avg Long	
<u>)</u> n, B.	<u>No. Yds Avg Long In20 TB</u> 3 111 37.0 41 1 2	PuntingNo.YdsAvgLongWestbrooks, A.621335.544	<u>In20 TB</u> 0 0
п, Б.	5 111 57.0 41 1 2	Westbrooks, A. 0 215 55.5 44	0 0
eturns	No. Yards TD Long	Punt Returns No. Yards TD Lon	q
			-
eturns	No. Yards TD Long	Kick Returns No. Yards TD Lon	
, Ronald	1 15 0 15		4
		Williamson, O. 1 23 0 2	20
5	UA-A Total Sacks TFL	Tackles UA-A Total Sacks	TFL
Camden	6-2 7.0 2.0 3.0	Brown, Anthony 8-3 9.5 0.0	0.0
lordan	5-1 5.5 0.0 1.0	Barham, A.J. 4-5 6.5 0.0	0.0
n, Major	4-0 4.0 0.0 1.0	Smith, DJ 5-2 6.0 0.0	0.5
Solomon	3-2 4.0 0.0 1.0	Lockhart, T. 4-4 6.0 0.0	2.0
Time	Scoring Play		V-H
06:41	ALCOA - Sankey, Ahmauud 2 yd run (Fo	10_{10} lett kick failed) $10_{-}785.19$	6 - 0
02:27	ALCOA - Sankey, Ahmauud 2 yu run (ro		13 - 0
11:53	ALCOA - Sudderth, T. 41 yd pass from Buckles, Caden		20 - 0
00:52	ALCOA - Anderson, B. 19 yd pass from Buckles, Caden		27 - 0
00.52	ALCOA - Anderson, D. 17 yu pass noni buckies, caden		27 - 0

35 - 0

2019 Class 3A State Football Playoffs

November 8 - December 6, 2019





Notes:

All times are local time. In the first and second rounds the higher seeded team shall be the host school. In the third round and semifinals in odd-numbered years the top team in each bracket shall be the host team. If two teams from the same region meet in the third round, the team seeded higher in the region standings shall host.

Scoring Summary (Final) Pearl-Cohn vs Alcoa (Dec. 6, 2019 at Cookeville, Tenn.)

Pearl-Cohn (13-1) vs. Alcoa (14-1) Date: Dec. 6, 2019 • Site: Cookeville, Tenn. • Stadium: Tucker Stadium Attendance:

Score by Quarters	1	2	3	4	Total
Pearl-Cohn	0	0	0	0	0
Alcoa	14	13	0	0	27

Qtr Time	Scoring Play	V-H
1st 10:13	ALCOA - Vaulton, Sam 18 yd run (Rankin, Zeke kick), 1-18 0:07	0 - 7
01:46	ALCOA - Blankenship, T. 1 yd run (Rankin, Zeke kick), 9-52 5:02	0 - 14
2nd 08:33	ALCOA - Sankey, Ahmauud 35 yd run (Rankin, Zeke kick blockd), 5-90 2:38	0 - 20
01:51	ALCOA - Anderson, B. 11 yd pass from Vaulton, Sam (Rankin, Zeke kick), 7-87 2:55	0 - 27

Kickoff time: 3:00 PM • End of Game: 5:43 PM • Total elapsed time: 2:43 Officials: Referee: Jeremy Tollison; Umpire: Darryl Keckler; Linesman: Austin Thompson; Line judge: Anthony Holbert; Back judge: Dillon Young; Field judge: Bobby Rollins; Side judge: Jim Ward; Temperature: 53 deg. • Wind: S 2 mph • Weather: overcast

Game MVP: Alcoa's Camden Burden

Team Statistics (Final) Pearl-Cohn vs Alcoa (Dec. 6, 2019 at Cookeville, Tenn.)

	PEARL	ALCOA
FIRST DOWNS	7	18
Rushing	3	16
Passing	2	2
Penalty	2	0
NET YARDS RUSHING	70	309
Rushing Attempts	28	44
Average Per Rush	2.5	7.0
Rushing Touchdowns	0	3
Yards Gained Rushing	111	322
Yards Lost Rushing	41	13
NET YARDS PASSING	35	48
Completions-Attempts-Int	8-17-0	4-12-0
Average Per Attempt	2.1	4.0
Average Per Completion	4.4	12.0
Passing Touchdowns	0	1
TOTAL OFFENSE YARDS	105	357
Total offense plays	45	56
Average Gain Per Play	2.3	6.4
Fumbles: Number-Lost	0-0	1-0
Penalties: Number-Yards	7-34	6-55
PUNTS-YARDS	8-243	3-95
Average Yards Per Punt	30.4	31.7
Net Yards Per Punt	27.2	26.7
Inside 20	2	2
50+ Yards	0	1
Touchbacks	0	0
Fair catch	3	0
KICKOFFS-YARDS	1-43	5-217
Average Yards Per Kickoff	43.0	43.4
Net Yards Per Kickoff	27.0	32.6
Touchbacks	0	2
Fair Catch Yards	0	0
Punt returns: Number-Yards-TD	1-15-0	2-25-0
Average Per Return	15.0	12.5
Kickoff returns: Number-Yds-TD	2-14-0	1-16-0
Average Per Return	7.0	16.0
Interceptions: Number-Yds-TD	0-0-0	0-0-0
Fumble Returns: Number-Yds-TD	0-0-0	0-0-0
Miscellaneous Yards	0	0
Possession Time	21:17	26:43
1st Quarter	6:10	5:50
2nd Quarter	6:27	5:33
3rd Quarter	5:18	6:42
4th Quarter	3:22	8:38
Third-Down Conversions	2 of 12	4 of 10
Fourth-Down Conversions	0 of 2	1 of 2
Red-Zone Scores-Chances	0-1	3-5
Touchdowns	0-1	3-5
Field goals	0-1	0-5
Sacks By: Number-Yards	1-4	3-21
PAT Kicks	0-0	3-4
Field Goals	0-0	0-1
Points off turnovers	0	0

Individual Statistics (Final) Pearl-Cohn vs Alcoa (Dec. 6, 2019 at Cookeville, Tenn.)

Pearl-Cohn

Alcoa

Rushing	No. Gain Loss Net TD Lg Avg	Rushing	No. Gain L	.oss Net TD La Ava
Dayton Jr, I.	No. Gain Loss Net TD Lg Avg 16 71 17 54 0 54 3.4	Sankey, Ahmauud	13 98	<u>oss Net TD Lg Avg</u> 3 95 1 35 7.3
Owens, Martino	6 29 21 8 0 19 1.3	Vaulton, Sam	13 104	9 95 1 22 7.3
Nabaa, Darius	5 11 3 8 0 5 1.6	Cox, Isaiah	3 56	0 56 0 44 18.7
Breedlove, K.	1 0 0 0 0 0.0	Blankenship, T.	8 38	0 38 1 16 4.8
Totals	28 111 41 70 0 54 2.5	Tollett, Caden	2 17	0 17 0 14 8.5
Totals	20 111 11 70 0 01 2.0	Salter, Itty	2 5	0 5 0 5 2.5
		Burden, Camden	1 4	0 4 0 4 4.0
		Bass, Jeffrey	1 0	0 0 0 0 0.0
		Jackson, Ronald	1 0	1 -1 0 0 -1.0
		Totals	44 322	13 309 3 44 7.0
Passing	C-A-I Yds TD Long Sack	Passing	C-A-I	Yds TD Long Sack
Owens, Martino	8-17-0 35 0 12 3	Vaulton, Sam	4-12-0	48 1 26 1
Totals	8-17-0 35 0 12 3	Totals	4-12-0	48 1 26 1
Receiving	No. Yards TD Long	Receiving	No. Yarc	ls TD Long
Brown, Bari'on	<u>3 13 0 5</u>	Anderson, B.		<u>3 1 11</u>
Roberts, John	2 8 0 9	Blankenship, T.		26 0 26
Dayton Jr, I.	2 2 0 4	Cox, Isaiah	1 2	9 0 9
Woodson, M.	1 12 0 12	Totals		8 1 26
Totals	8 35 0 12	10(013		
Totals	0 00 0 12			
Punting	No. Yds Avg Long In20 TB	Punting N	No. Yds	Avg Long In20 TB
Roberts, John	8 243 30.4 35 2 0	Rankin, Zeke	2 95	47.5 60 2 0
Totals	8 243 30.4 35 2 0	TEAM	1 0	0.0 0 0 0
		Totals	3 95	0.0 0 0 0 31.7 60 2 0
			_	
	Punt Kickoff Intercept		Punt	Kickoff Intercept
Returns	No Yds Lg No Yds Lg No Yds Lg			No Yds Lg No Yds Lg
Burleson, Don		Cox, Isaiah	1 17 17	1 1
Watkins, Cedric	0 0 0 1 16 16 0 0 0	Burden, Camden	1 8 8	
Roberts, John			0 0 0	
Totals	1 15 0 2 14 16 0 0 0	Totals	2 25 17	1 16 16 0 0 0
Field goals	Qtr Time Dist Result	Field goals Q	2tr Time	Dist Result
			th 06:51	31 yards Missed
Kickoffs	No. Yards Avg TB OB	Kickoffs N	No. Yards	
Newsom, Malachi	1 43 43.0 0 0	Rankin, Zeke	5 217	
All-purpose	Run Rcv KR PR IR Total		Run Rcv	KR PR IR Total
Dayton Jr, I.	54 2 0 0 0 56	Sankey, Ahmauud	95 0	16 0 0 111
Watkins, Cedric	0 0 16 0 0 16	Vaulton, Sam	95 0	0 0 0 95
Burleson, Don	0 0 0 15 0 15	Cox, Isaiah	56 9	0 17 0 82
Brown, Bari'on	0 13 0 0 0 13	Blankenship, T.	38 26	0 0 0 64

FUMBLES: Pearl-Cohn-None. Alcoa-Vaulton, Sam 1-0.

Defensive Statistics (Final) Pearl-Cohn vs Alcoa (Dec. 6, 2019 at Cookeville, Tenn.)

# Pearl-Cohn	Solo	Ast	Total 3	Sacks-Yds	TFL-Yds	FF	FR-Yds	Int-Yds	BrUp	Blks	QBH
25 Trotter, Dewain	5	5	7.5	-	-	-	-	-	-	-	-
55 Wade, Desean	6	1	6.5	1.0-4	2.5-7	1	-	-	-	-	1
27 Seward, J.	5	3	6.5	-	0.5-2	-	-	-	-	-	-
6 Burleson, Don	3	4	5.0	-	1.5-3	-	-	-	-	1	-
19 Carr, Ronald	2	4	4.0	-	-	-	-	-	-	-	-
5 Jordan, Erion	2	3	3.5	-	0.5-1	-	-	-	-	-	-
21 Coffee, Kavon	3	0	3.0	-	-	-	-	-	-	-	-
54 Moseley, Corey	2	1	2.5	-	-	-	-	-	-	-	-
64 Griffin, W.	2	0	2.0	-	-	-	-	-	-	-	-
9 Okelo, William	2	0	2.0	-	-	-	-	-	-	-	-
29 Hoggett, Corey	1	2	2.0	-	-	-	-	-	-	-	-
51 Turrentine, T.	0	3	1.5	-	-	-	-	-	-	-	-
31 Cross, Frankie	1	0	1.0	-	-	-	-	-	-	-	-
22 Clayton, Caleb	0	0	0.0	-	-	-	-	-	-	1	-
Totals	34	26	47.0	1.0-4	5.0-13	1	0-0	0-0	0	2	1
# Alcoa											
	Solo	Ast		Sacks-Yds	TFL-Yds	FF	FR-Yds	Int-Yds	BrUp	Blks	QBH
8 Burden, Camden	Solo 8	Ast 0	8.0	Sacks-Yds 2.0-13	3.0-15	FF -	FR-Yds -	Int-Yds -	BrUp -	Blks -	QBH 2
						FF - -	FR-Yds - -	Int-Yds - -	BrUp - -	Blks - -	
 8 Burden, Camden 5 Armstrong Jr 4 Anderson, B. 	8	0 1 0	8.0 5.5 4.0		3.0-15	<u>FF</u> - -	<u>FR-Yds</u> - - -	Int-Yds - - -	BrUp - -	Blks - -	
8 Burden, Camden5 Armstrong Jr	8 5	0 1	8.0 5.5		3.0-15	FF - - -	<u>FR-Yds</u> - - - -	<u>Int-Yds</u> - - - -	BrUp - - -	BIks - - -	
 8 Burden, Camden 5 Armstrong Jr 4 Anderson, B. 	8 5 4	0 1 0	8.0 5.5 4.0		3.0-15 3.0-10 -	FF - - - -	<u>FR-Yds</u> - - - - -	<u>Int-Yds</u> - - - - -	BrUp - - - -	BIks - - - -	
 8 Burden, Camden 5 Armstrong Jr 4 Anderson, B. 1 Carroll, Grey 	8 5 4 3	0 1 0 2	8.0 5.5 4.0 4.0		3.0-15 3.0-10 - 3.0-5	FF - - - - -	FR-Yds - - - - - -	<u>Int-Yds</u> - - - - - -	BrUp - - - - - -	Blks - - - - - -	
 8 Burden, Camden 5 Armstrong Jr 4 Anderson, B. 1 Carroll, Grey 45 Bauman, Braxton 13 Jackson, Ronald 15 Sankey, Ahmauud 	8 5 4 3 3	0 1 0 2 1	8.0 5.5 4.0 4.0 3.5		3.0-15 3.0-10 - 3.0-5 2.0-5	FF - - - - - -	FR-Yds - - - - - - -	<u>Int-Yds</u> - - - - - -	BrUp - - - - - - -	Blks 	
 8 Burden, Camden 5 Armstrong Jr 4 Anderson, B. 1 Carroll, Grey 45 Bauman, Braxton 13 Jackson, Ronald 	8 5 4 3 3 2	0 1 0 2 1 1	8.0 5.5 4.0 4.0 3.5 2.5		3.0-15 3.0-10 - 3.0-5 2.0-5	FF - - - - - - - -	FR-Yds - - - - - - - - - - - -	<u>Int-Yds</u> - - - - - - - - - -	BrUp - - - - - - - - - - - - - -	Blks - - - - - - - - - - - - - -	
 8 Burden, Camden 5 Armstrong Jr 4 Anderson, B. 1 Carroll, Grey 45 Bauman, Braxton 13 Jackson, Ronald 15 Sankey, Ahmauud 	8 5 4 3 3 2 2	0 1 0 2 1 1 0	8.0 5.5 4.0 4.0 3.5 2.5 2.0		3.0-15 3.0-10 - 3.0-5 2.0-5	FF - - - - - - - - - - - - - - - - - -	FR-Yds - - - - - - - - - - - - - - -	<u>Int-Yds</u> - - - - - - - - - - - - - - -	BrUp 	Blks - - - - - - - - - - - - - - - - - - -	
 8 Burden, Camden 5 Armstrong Jr 4 Anderson, B. 1 Carroll, Grey 45 Bauman, Braxton 13 Jackson, Ronald 15 Sankey, Ahmauud 7 Blankenship, T. 	8 5 4 3 3 2 2 2 2	0 1 2 1 1 0 0	8.0 5.5 4.0 4.0 3.5 2.5 2.0 2.0		3.0-15 3.0-10 - 3.0-5 2.0-5	FF - - - - - - - - - - - - - - - - - -	FR-Yds - - - - - - - - - - - - - - - - - - -	<u>Int-Yds</u>	BrUp 	Blks 	
 8 Burden, Camden 5 Armstrong Jr 4 Anderson, B. 1 Carroll, Grey 45 Bauman, Braxton 13 Jackson, Ronald 15 Sankey, Ahmauud 7 Blankenship, T. 17 Tollett, Caden 	8 5 4 3 2 2 2 2 2 2	0 1 0 2 1 1 0 0 0	8.0 5.5 4.0 4.0 3.5 2.5 2.0 2.0 2.0 2.0	2.0-13 - - - - - - - - - -	3.0-15 3.0-10 - 3.0-5 2.0-5	FF - - - - - - - - - - - - - - - - - -	FR-Yds - - - - - - - - - - - - - - - - - - -	<u>Int-Yds</u>	BrUp 	Blks - - - - - - - - - - - - - - - - - -	
 8 Burden, Camden 5 Armstrong Jr 4 Anderson, B. 1 Carroll, Grey 45 Bauman, Braxton 13 Jackson, Ronald 15 Sankey, Ahmauud 7 Blankenship, T. 17 Tollett, Caden 18 Newman, Major 	8 5 4 3 2 2 2 2 2 1	0 1 0 2 1 1 0 0 0 0	8.0 5.5 4.0 3.5 2.5 2.0 2.0 2.0 2.0 1.0	2.0-13 - - - - - - - - - - - - -	3.0-15 3.0-10 - 3.0-5 2.0-5 1.0-1 - - - -	FF 	FR-Yds - - - - - - - - - - - - - - - - - - -	<u>Int-Yds</u>	BrUp 	Blks - - - - - - - - - - - - - - - - - - -	
 8 Burden, Camden 5 Armstrong Jr 4 Anderson, B. 1 Carroll, Grey 45 Bauman, Braxton 13 Jackson, Ronald 15 Sankey, Ahmauud 7 Blankenship, T. 17 Tollett, Caden 18 Newman, Major 44 Sudderth, T. 	8 5 4 3 2 2 2 2 2 1 1	0 1 2 1 1 0 0 0 0 0 0 0 1	8.0 5.5 4.0 3.5 2.5 2.0 2.0 2.0 1.0 1.0 1.0 0.5	2.0-13 - - - - - - - - - - - - - - - - - -	3.0-15 3.0-10 - 3.0-5 2.0-5 1.0-1 - - - -	FF 	FR-Yds - - - - - - - - - - - - - - - - - - -	<u>Int-Yds</u>	BrUp 		2
 8 Burden, Camden 5 Armstrong Jr 4 Anderson, B. 1 Carroll, Grey 45 Bauman, Braxton 13 Jackson, Ronald 15 Sankey, Ahmauud 7 Blankenship, T. 17 Tollett, Caden 18 Newman, Major 44 Sudderth, T. 40 Bonham, Zane 	8 5 4 3 2 2 2 2 2 1 1 1 1	0 1 0 2 1 1 0 0 0 0 0 0 0 0	8.0 5.5 4.0 4.0 3.5 2.5 2.0 2.0 2.0 1.0 1.0 1.0	2.0-13 - - - - - - - - - - - - -	3.0-15 3.0-10 - 3.0-5 2.0-5 1.0-1 - - - -	FF 	FR-Yds - - - - - - - - - - - - - - - - - - -	Int-Yds	BrUp 	Blks - - - - - - - - - - - - - - - - - - -	

Participation Report (Final) Pearl-Cohn vs Alcoa (Dec. 6, 2019 at Cookeville, Tenn.)

Pearl-Cohn: 1-Watkins, Cedric, 2-Breedlove, K., 3-Dayton Jr, I., 5-Jordan, Erion, 6-Burleson, Don, 7-Brown, Bari'on, 8-Woodson, M., 9-Okelo, William, 13-Roberts, John, 17-Owens, Martino, 19-Carr, Ronald, 20-Nabaa, Darius, 21-Coffee, Kavon, 22-Clayton, Caleb, 25-Trotter, Dewain, 27-Seward, J., 29-Hoggett, Corey, 31-Cross, Frankie, 51-Turrentine, T., 54-Moseley, Corey, 55-Wade, Desean, 64-Griffin, W., 84-Newsom, Malachi.

Alcoa: 1-Carroll, Grey, 4-Anderson, B., 5-Armstrong Jr, 6-Salter, Itty, 7-Blankenship, T., 8-Burden, Camden, 12-Cox, Isaiah, 13-Jackson, Ronald, 14-Vaulton, Sam, 15-Sankey, Ahmauud, 17-Tollett, Caden, 18-Newman, Major, 27-Bass, Jeffrey, 40-Bonham, Zane, 44-Sudderth, T., 45-Bauman, Braxton, 67-Garland, Brock, 96-Rankin, Zeke.

Drive Chart (By Team) (Final) Pearl-Cohn vs Alcoa (Dec. 6, 2019 at Cookeville, Tenn.)

			Driv	e Starte	ed		Drive Ended			C	consum	ned	
Team	Qtr	Spot	Time	Obt	ained	Spot	Tim	ne	How lost		ΡI	- Yds	TOP
PEARL	1st	P03	11:19	Pun	t	P01	10:	20	Punt		3	- (2)	0:59
PEARL		P20	10:13	Kick	coff	P37	06:	48	Punt		6	- 17	3:25
PEARL		P43	01:46	Kick	koff	A45	11:	11	Punt		5	- 12	2:35
PEARL	2nd	P25	08:33	Kick	koff	A48	04:	46	Punt		8	- 27	3:47
PEARL		P29	01:51	Kicl	koff	A37	00:	00	Downs		5	- 34	1:51
PEARL	3rd	P20	12:00	Kick	koff	P27	10:	33	Punt		3	- 7	1:27
PEARL		P03	05:20	Dov	vns	P04	02:	50	Punt		3	- 1	2:30
PEARL		P01	01:21	Pun	t	P08	11:	00	Punt		4	- 7	2:21
PEARL	4th	P20	06:51	Mis	sed FG	P38	04:	58	Punt		4	- 18	1:53
PEARL		A21	02:23	Pun	t	A27	01:	54	Downs		4	- (6)	0:29.
				1st	2nd	3rc	b	4th	1st	2no	d		
Pea	rl-Coh	n		Qtr	Qtr	Qtı	r	Qtr	Half	Hal	lf	Total	
Time	e of pos	ssessio	n	06:10	06:27	05:1	18	03:22	2 12:37	08:4	10	21:17	
3rd o	down c	onvers	ions	1-3	1-4	0-2	2	0-3	2-7	0-5	5	2-12	
Aver	age fie	ld posi	tion	P22	P27	P08	3	P49	P24	P24	4	P24	
4th d	down c	onvers	ions	0-0	0-1	0-0)	0-1	0-1	0-1	1	0-2	

Drive Started						Driv	Consumed		
Team	Qtr	Spot	Time	Obtained	Spot	Time	How lost	PI - Yds	TOP
ALCOA	1st	A33	12:00	Kickoff	A37	11:19	Punt	3 - 4	0:41
ALCOA		P18	10:20	Punt	P00	10:13	*TOUCHDOWN	1 - 18	0:07.
ALCOA		A48	06:48	Punt	P00	01:46	*TOUCHDOWN	9 - 52	5:02.
ALCOA	2nd	A10	11:11	Punt	P00	08:33	*TOUCHDOWN	5 - 90	2:38
ALCOA		A13	04:46	Punt	P00	01:51	*TOUCHDOWN	7 - 87	2:55.
ALCOA		A37	00:00	Downs	A37	00:00	End of half	0 - 0	0:00
ALCOA	3rd	A44	10:33	Punt	P03	05:20	Downs	14 - 53	5:13.
ALCOA		P37	02:50	Punt	P36	01:21	Punt	3 - 1	1:29
ALCOA	4th	P35	11:00	Punt	P14	06:51	Missed FG	9 - 21	4:09.
ALCOA		A35	04:58	Punt	A36	02:23	Punt	3 - 1	2:35
ALCOA		A27	01:54	Downs	A46	00:00	End of half	3 - 19	1:54

	1st	2nd	3rd	4th	1st	2nd	
Alcoa	Qtr	Qtr	Qtr	Qtr	Half	Half	Total
Time of possession	05:50	05:33	06:42	08:38	11:23	15:20	26:43
3rd down conversions	1-2	0-0	2-5	1-3	1-2	3-8	4-10
Average field position	P46	A11	P47	A42	A37	A46	A42
4th down conversions	0-0	0-0	1-2	0-0	0-0	1-2	1-2

Drive Chart (By Quarter) (Final) Pearl-Cohn vs Alcoa (Dec. 6, 2019 at Cookeville, Tenn.)

		Drive Started				Driv	Consum	ned	
Team	Qtr	Spot	Time	Obtained	Spot	Time	How lost	PI - Yds	TOP
ALCOA	1st	A33	12:00	Kickoff	A37	11:19	Punt	3 - 4	0:41
PEARL		P03	11:19	Punt	P01	10:20	Punt	3 - (2)	0:59
ALCOA		P18	10:20	Punt	P00	10:13	*TOUCHDOWN	1 - 18	0:07.
PEARL		P20	10:13	Kickoff	P37	06:48	Punt	6 - 17	3:25
ALCOA		A48	06:48	Punt	P00	01:46	*TOUCHDOWN	9 - 52	5:02.
PEARL		P43	01:46	Kickoff	A45	11:11	Punt	5 - 12	2:35
ALCOA	2nd	A10	11:11	Punt	P00	08:33	*TOUCHDOWN	5 - 90	2:38
PEARL		P25	08:33	Kickoff	A48	04:46	Punt	8 - 27	3:47
ALCOA		A13	04:46	Punt	P00	01:51	*TOUCHDOWN	7 - 87	2:55.
PEARL		P29	01:51	Kickoff	A37	00:00	Downs	5 - 34	1:51
ALCOA		A37	00:00	Downs	A37	00:00	End of half	0 - 0	0:00
PEARL	3rd	P20	12:00	Kickoff	P27	10:33	Punt	3 - 7	1:27
ALCOA		A44	10:33	Punt	P03	05:20	Downs	14 - 53	5:13.
PEARL		P03	05:20	Downs	P04	02:50	Punt	3 - 1	2:30
ALCOA		P37	02:50	Punt	P36	01:21	Punt	3 - 1	1:29
PEARL		P01	01:21	Punt	P08	11:00	Punt	4 - 7	2:21
ALCOA	4th	P35	11:00	Punt	P14	06:51	Missed FG	9 - 21	4:09.
PEARL		P20	06:51	Missed FG	P38	04:58	Punt	4 - 18	1:53
ALCOA		A35	04:58	Punt	A36	02:23	Punt	3 - 1	2:35
PEARL		A21	02:23	Punt	A27	01:54	Downs	4 - (6)	0:29.
ALCOA		A27	01:54	Downs	A46	00:00	End of half	3 - 19	1:54

Play-by-Play Summary (1st quarter) Pearl-Cohn vs Alcoa (Dec. 6, 2019 at Cookeville, Tenn.)

Pearl-Cohn captains: Watkins, Breedlove, Owens, Martino, Alcoa captains: Malik, Mitchell, Alford, Rankin	
Pearl-Cohn won toss and deferred, will kickoff and defend zone 1-10 Pearl 40 PEARL ball on PEARL40.	south end
	the ALCOA17, Sankey, Ahmauud return 16 yards to the
1-10 Alcoa 33 Vaulton, Sam pass incomplete to	o Cox, Isaiah. Is to the ALCOA37 (Carr, Ronald).
3-6 Alcoa 37 Vaulton, Sam pass incomplete tr 4-6 Alcoa 37 Rankin, Zeke punt 60 yards to t	o Burden, Camden.
3,	plays, 4 yards, 0:41
PEARL-COHN drive start at 11:19. 1-10 Pearl 03 Owens, Martino pass incomplete to F 2-10 Pearl 03 Timeout Pearl-Cohn, clock 11:15.	Roberts, John.
2-10 Pearl 03 Dayton Jr, I. rush for loss of 2 yards	to the PEARL1 (Armstrong Jr).
4-12 Pearl 01 Roberts, John punt 34 yards to the F	Natkins, Cedric, QB hurry by Burden, Camden. PEARL35, Cox, Isaiah return 17 yards to the PEARL18
(Okelo, William). <i>3 pla</i>)	vs, minus 2 yards, 0:59
ALCOA drive start at 10:20.	-
1-G Pearl 03 Rankin, Zeke kick attempt good	
	a 7, Pearl-Cohn 0 olay, 18 yards, 0:07
Rankin, Zeke kickoff 60 yards to	
PEARL-COHN drive start at 10:13.	
1-10Pearl 20Owens, Martino rush for 8 yards to t2-2Pearl 28Dayton Jr, I. rush for loss of 2 yards	
	own, Bari'on for 5 yards to the PEARL31, 1ST DOWN PEARL
1-10 Pearl 31 Dayton Jr, I. rush for 1 yard to the P	EARL32 (Carroll, Grey; Bauman, Braxton).
2-9 Pearl 32 Dayton Jr, I. rush for loss of 2 yards	
3-11Pearl 30Dayton Jr, I. rush for 7 yards to the4-4Pearl 37Roberts, John punt 15 yards to the	ALCOA48, downed.
6 پر ALCOA drive start at 06:48.	plays, 17 yards, 3:25
	rds to the PEARL45 (Carr, Ronald).
	to the PEARL40, 1ST DOWN ALCOA (Wade, Desean). R2
1-10 Pearl 40 Sankey, Ahmauud rush for 7 yau (Malik, Hall) 10 yards to the 50	rds to the PEARL33 (Carr, Ronald), PENALTY ALCOA holding
	he PEARL44 (Jordan, Erion; Carr, Ronald).
2-14 Pearl 44 Vaulton, Sam pass complete to (Coffee, Kavon).	Blankenship, T. for 26 yards to the PEARL18, 1ST DOWN ALCOA P3
1-10 Pearl 18 Vaulton, Sam rush for 9 yards to	
2-1 Pearl 09 Sankey, Ahmauud rush for 2 ya 1-G Pearl 07 Blankenship, T. rush for 1 yard t	rds to the PEARL7, 1ST DOWN ALCOA (Trotter, Dewain). R4 to the PEARL6 (Seward, L).
	rds to the PEARL1 (Carr, Ronald; Trotter, Dewain).
	to the PEARLO, TOUCHDOWN, clock 01:46.
1-G Pearl 03 Rankin, Zeke kick attempt good	14, Pearl-Cohn 0
	plays, 52 yards, 5:02
	the PEARL27, Watkins, Cedric return 16 yards to the
PEARL43 (Bonham, Zane). PEARL-COHN drive start at 01:46.	
	to the PEARL41 (Bauman, Braxton).
	is to the PEARL38 (Bauman, Braxton).
3-15 Pearl 38 Owens, Martino pass incomplete to V (Anderson, B.) 15 yards to the ALCO	Watkins, Cedric, PENALTY ALCOA pass interference X2 NA47 1ST DOWN PEARL NO PLAY
1-10 Alcoa 47 Owens, Martino pass incomplete to A	
	RTER: Alcoa 14, Pearl-Cohn 0
Time 1st Dow	
Quarter Summary Score Poss R P >	
Pearl-Cohn 0 06:10 0 1 1 Alcoa 14 05:50 3 1 0	

Quickie Statistics (1st quarter) Pearl-Cohn vs Alcoa (Dec. 6, 2019 at Cookeville, Tenn.)

		PEARL	ALCOA
	Score	0	14
	FIRST DOWNS	2	4
	RUSHES-YARDS (NET)	8-5	10-58
	PASSING YDS (NET)	5	26
	Passes Att-Comp-Int	4-1-0	3-1-0
	TOTAL OFFENSE PLAYS-YARI	DS 12-10	13-84
	Fumble Returns-Yards	0-0	0-0
	Punt Returns-Yards	0-0	1-17
	Kickoff Returns-Yards	1-16	1-16
	Interception Returns-Yards	0-0	0-0
	Punts (Number-Avg)	2-24.5	1-60.0
	Fumbles-Lost	0-0	0-0
	Penalties-Yards	0-0	2-25
	Possession Time	06:10	05:50
	Third-Down Conversions	1 of 3	1 of 2
	Fourth-Down Conversions	0 of 0	0 of 0
Pearl-Cohn		Alcoa	
Rushing	No. Gain Loss Net TD Lg Avg	Rushing	No. Gain Loss Net TD Lg Avg
Owens, Martino	1 8 0 8 0 8 8.0	Vaulton, Sam	2 27 0 27 1 18 13.5
Dayton Jr, I.	6 8 8 0 0 7 0.0	Sankey, Ahmauud	3 14 0 14 0 7 4.7
Nabaa, Darius	1 0 3 -3 0 0 -3.0	Blankenship, T.	3 7 0 7 1 5 2.3
		Cox, Isaiah	1 6 0 6 0 6 6.0
Passing	C-A-I Yds TD Long Sack	Passing	C-A-I Yds TD Long Sack
Owens, Martino	1-4-0 5 0 5 0	Vaulton, Sam	1-3-0 26 0 26 0
Receiving	No. Yards TD Long	Receiving	No. Yards TD Long
<u>Receiving</u> Brown, Bari'on	No. Yards TD Long 1 5 0 5	<u>Receiving</u> Blankenship, T.	No. Yards TD Long 1 26 0 26
Brown, Bari'on	1 5 0 5	Blankenship, T.	1 26 0 26
Brown, Bari'on Punting	1 5 0 5	Blankenship, T. Punting	1 26 0 26
Brown, Bari'on	1 5 0 5	Blankenship, T.	
Brown, Bari'on Punting	1 5 0 5	Blankenship, T. Punting	1 26 0 26 No. Yds Avg Long In20 TB 1 60 60.0 60 1 0
Brown, Bari'on Punting Roberts, John	1 5 0 5 <u>No. Yds Avg Long In20 TB</u> 2 49 24.5 34 0 0	Blankenship, T. <u>Punting</u> Rankin, Zeke	1 26 0 26 No. Yds Avg Long In20 TB 1 60 60.0 60 1 0
Brown, Bari'on <u>Punting</u> Roberts, John <u>Punt Returns</u>	1 5 0 5 <u>No. Yds Avg Long In20 TB</u> 2 49 24.5 34 0 0	Blankenship, T. <u>Punting</u> Rankin, Zeke <u>Punt Returns</u> Cox, Isaiah	1 26 0 26 No. Yds Avg Long In20 TB 1 60 60.0 60 1 0 No. Yards TD Long
Brown, Bari'on <u>Punting</u> Roberts, John <u>Punt Returns</u> <u>Kick Returns</u>	1 5 0 5 <u>No. Yds Avg Long In20 TB</u> 2 49 24.5 34 0 0 <u>No. Yards TD Long</u> <u>No. Yards TD Long</u>	Blankenship, T. <u>Punting</u> Rankin, Zeke <u>Punt Returns</u> Cox, Isaiah <u>Kick Returns</u>	1 26 0 26 No. Yds Avg Long In20 TB 1 60 60.0 60 1 0 No. Yards TD Long 1 17 0 17 No. Yards TD Long
Brown, Bari'on <u>Punting</u> Roberts, John <u>Punt Returns</u>	1 5 0 5 <u>No. Yds Avg Long In20 TB</u> 2 49 24.5 34 0 0 <u>No. Yards TD Long</u>	Blankenship, T. <u>Punting</u> Rankin, Zeke <u>Punt Returns</u> Cox, Isaiah	1 26 0 26 No. Yds Avg Long In20 TB 1 60 60.0 60 1 0 No. Yards TD Long 1 17 0 17
Brown, Bari'on Punting Roberts, John Punt Returns Kick Returns Watkins, Cedric	1 5 0 5 No. Yds Avg Long In20 TB 2 49 24.5 34 0 0 No. Yards TD Long No. Yards TD Long 1 16 0 16	Blankenship, T. <u>Punting</u> Rankin, Zeke <u>Punt Returns</u> Cox, Isaiah <u>Kick Returns</u> Sankey, Ahmauud	1 26 0 26 No. Yds Avg Long In20 TB 1 60 60.0 60 1 0 No. Yards TD Long 1 17 0 17 No. Yards TD Long 1 16 0 16
Brown, Bari'on <u>Punting</u> Roberts, John <u>Punt Returns</u> <u>Kick Returns</u> Watkins, Cedric <u>Tackles</u>	1 5 0 5 No. Yds Avg Long In20 TB 2 49 24.5 34 0 0 No. Yards TD Long No. Yards TD Long 1 16 0 16 UA-A Total Sacks TFL	Blankenship, T. <u>Punting</u> Rankin, Zeke <u>Punt Returns</u> Cox, Isaiah <u>Kick Returns</u> Sankey, Ahmauud <u>Tackles</u>	1 26 0 26 No. Yds Avg Long In20 TB 1 60 60.0 60 1 0 No. Yards TD Long 1 17 0 17 No. Yards TD Long 1 16 0 16 UA-A Total Sacks TFL
Brown, Bari'on Punting Roberts, John Punt Returns Kick Returns Watkins, Cedric Tackles Carr, Ronald	1 5 0 5 No. Yds Avg Long In20 TB 2 49 24.5 34 0 0 No. Yards TD Long No. Yards TD Long 1 16 0 16 UA-A Total Sacks TFL 2-2 3.0 0.0 0.0	Blankenship, T. <u>Punting</u> Rankin, Zeke <u>Punt Returns</u> Cox, Isaiah <u>Kick Returns</u> Sankey, Ahmauud <u>Tackles</u> Bauman, Braxton	1 26 0 26 No. Yds Avg Long In20 TB 1 60 60.0 60 1 0 No. Yards TD Long 1 17 0 17 No. Yards TD Long 1 16 0 16 UA-A Total Sacks TFL 2-1 2.5 0.0 2.0
Brown, Bari'on Punting Roberts, John Punt Returns Kick Returns Watkins, Cedric Tackles Carr, Ronald Trotter, Dewain	1 5 0 5 No. Yds Avg Long In20 TB 2 49 24.5 34 0 0 No. Yards TD Long No. Yards TD Long 1 16 0 16 UA-A Total Sacks TFL 2-2 3.0 0.0 0.0 2-1 2.5 0.0 0.0	Blankenship, T. <u>Punting</u> Rankin, Zeke <u>Punt Returns</u> Cox, Isaiah <u>Kick Returns</u> Sankey, Ahmauud <u>Tackles</u> Bauman, Braxton Burden, Camden	1 26 0 26 No. Yds Avg Long In20 TB 1 60 60.0 60 1 0 No. Yards TD Long 1 17 0 17 No. Yards TD Long 1 16 0 16 UA-A Total Sacks TFL 2-1 2.5 0.0 2.0 2-0 2.0 0.0 1.0
Brown, Bari'on Punting Roberts, John Punt Returns Kick Returns Watkins, Cedric Tackles Carr, Ronald Trotter, Dewain Cross, Frankie	1 5 0 5 No. Yds Avg Long In20 TB 2 49 24.5 34 0 0 No. Yards TD Long No. Yards TD Long 1 16 0 16 UA-A Total Sacks TFL 2-2 3.0 0.0 0.0 2-1 2.5 0.0 0.0 1-0 1.0 0.0 0.0	Blankenship, T. <u>Punting</u> Rankin, Zeke <u>Punt Returns</u> Cox, Isaiah <u>Kick Returns</u> Sankey, Ahmauud <u>Tackles</u> Bauman, Braxton Burden, Camden Carroll, Grey	1 26 0 26 No. Yds Avg Long In20 TB 1 60 60.0 60 1 0 No. Yards TD Long 1 17 0 17 No. Yards TD Long 1 16 0 16 UA-A Total Sacks TFL 2-1 2.5 0.0 2.0 2-0 2.0 0.0 1.0 1-1 1.5 0.0 1.0
Brown, Bari'on Punting Roberts, John Punt Returns Kick Returns Watkins, Cedric Tackles Carr, Ronald Trotter, Dewain	1 5 0 5 No. Yds Avg Long In20 TB 2 49 24.5 34 0 0 No. Yards TD Long No. Yards TD Long 1 16 0 16 UA-A Total Sacks TFL 2-2 3.0 0.0 0.0 2-1 2.5 0.0 0.0	Blankenship, T. <u>Punting</u> Rankin, Zeke <u>Punt Returns</u> Cox, Isaiah <u>Kick Returns</u> Sankey, Ahmauud <u>Tackles</u> Bauman, Braxton Burden, Camden	1 26 0 26 No. Yds Avg Long In20 TB 1 60 60.0 60 1 0 No. Yards TD Long 1 17 0 17 No. Yards TD Long 1 16 0 16 UA-A Total Sacks TFL 2-1 2.5 0.0 2.0 2-0 2.0 0.0 1.0
Brown, Bari'on Punting Roberts, John Punt Returns Kick Returns Watkins, Cedric Tackles Carr, Ronald Trotter, Dewain Cross, Frankie Wade, Desean <u>Otr Time</u>	$\begin{array}{c ccccccccccccccccccccccccccccccccccc$	Blankenship, T. <u>Punting</u> Rankin, Zeke <u>Punt Returns</u> Cox, Isaiah <u>Kick Returns</u> Sankey, Ahmauud <u>Tackles</u> Bauman, Braxton Burden, Camden Carroll, Grey Jackson, Ronald	$\begin{array}{c c c c c c c c c c c c c c c c c c c $
Brown, Bari'on Punting Roberts, John Punt Returns Kick Returns Watkins, Cedric Tackles Carr, Ronald Trotter, Dewain Cross, Frankie Wade, Desean Qtr Time 1st 10:13	1 5 0 5 No. Yds Avg Long In20 TB 2 49 24.5 34 0 0 No. Yards TD Long No. Yards TD Long No. Yards TD Long No. Yards TD Long 1 16 0 16 UA-A Total Sacks TFL 2-2 3.0 0.0 0.0 2-1 2.5 0.0 0.0 1-0 1.0 0.0 0.0 1-0 1.0 0.0 0.0 Scoring Play ALCOA - Vaulton, Sam 18 yd run (Ranki	Blankenship, T. Punting Rankin, Zeke Punt Returns Cox, Isaiah <u>Kick Returns</u> Sankey, Ahmauud <u>Tackles</u> Bauman, Braxton Burden, Camden Carroll, Grey Jackson, Ronald n, Zeke kick), 1-180	$\begin{array}{c ccccccccccccccccccccccccccccccccccc$
Brown, Bari'on Punting Roberts, John Punt Returns Kick Returns Watkins, Cedric Tackles Carr, Ronald Trotter, Dewain Cross, Frankie Wade, Desean <u>Otr Time</u>	$\begin{array}{c ccccccccccccccccccccccccccccccccccc$	Blankenship, T. Punting Rankin, Zeke Punt Returns Cox, Isaiah <u>Kick Returns</u> Sankey, Ahmauud <u>Tackles</u> Bauman, Braxton Burden, Camden Carroll, Grey Jackson, Ronald n, Zeke kick), 1-180	$\begin{array}{c ccccccccccccccccccccccccccccccccccc$

Play-by-Play Summary (2nd quarter) Pearl-Cohn vs Alcoa (Dec. 6, 2019 at Cookeville, Tenn.)

2-10 Alcoa 47	Start of 2nd quarter, clock 12:00.	
2-10 Alcoa 47	Nabaa, Darius rush for 2 yards to the ALCOA45 (Blankenship, T.).	
3-8 Alcoa 45 4-8 Alcoa 45	Owens, Martino pass incomplete to Allen, Danmion.	
4-0 AICUA 40	Roberts, John punt 35 yards to the ALCOA10, downed. 5 plays, 12 yards, 2:35	
ALCOA drive start a		
1-10 Alcoa 10		
1-5 Alcoa 15	· · · · · · · · · · · · · · · · · · ·	
2-5 Alcoa 15		R5
1-10 Alcoa 25		R6
1-10 Pearl 31		
2-14 Pearl 35	Sankey, Ahmauud rush for 35 yards to the PEARLO, 1ST DOWN ALCOA, TOUCHDOWN, clock 08:	33. R7
1-G Pearl 03		
	Alcoa 20, Pearl-Cohn 0	
	<i>5 plays, 90 yards, 2:38</i>	
	Rankin, Zeke kickoff 35 yards to the PEARL25, fair catch by Roberts, John.	
PEARL-COHN drive		
1-10 Pearl 25 1-15 Pearl 20	PENALTY PEARL false start (Brown, Bari'on) 5 yards to the PEARL20. Owens, Martino pass complete to Brown, Bari'on for 5 yards to the PEARL25 (Armstrong Jr).	
2-10 Pearl 25	Dayton Jr, I. rush for loss of 1 yard to the PEARL24 (Carroll, Grey).	
3-11 Pearl 24	Owens, Martino rush for 19 yards to the PEARL43, 1ST DOWN PEARL.	R3
1-10 Pearl 43	Owens, Martino pass complete to Roberts, John for 9 yards to the ALCOA48 (Anderson, B.).	i to
2-1 Alcoa 48	Dayton Jr, I. rush for 1 yard to the ALCOA47, 1ST DOWN PEARL (Armstrong Jr).	R4
1-10 Alcoa 47	Dayton Jr, I. rush for 1 yard to the ALCOA46 (Carroll, Grey; Garland, Brock).	
2-9 Alcoa 46	Owens, Martino pass incomplete to Brown, Bari'on.	
3-9 Alcoa 46	Owens, Martino pass complete to Dayton Jr, I. for loss of 2 yards to the ALCOA48	
	(Armstrong Jr).	
4-11 Alcoa 48	Roberts, John punt 35 yards to the ALCOA13, fair catch by Burden, Camden.	
	8 plays, 27 yards, 3:47	
ALCOA drive start a		
1-10 Alcoa 13		R8
1-10 Alcoa 29		DO
2-9 Alcoa 30		R9
	Vaulton, Sam recovered by ALCOA Vaulton, Sam at PEARL47, Vaulton, Sam for no gain to the PEARL47, 1ST DOWN ALCOA (Wade, Desean).	
1-10 Pearl 47		
2-3 Pearl 40		
2-3 Pearl 40		R10
1-10 Pearl 32		R11
1-10 Pearl 11		P12
	TOUCHDOWN, clock 01:51.	
1-G Pearl 03		
	Alcoa 27, Pearl-Cohn 0	
	7 plays, 87 yards, 2:55	
	Rankin, Zeke kickoff 29 yards to the PEARL31, Roberts, John return -2 yards to the	
	PEARL29 (Anderson, B.).	
PEARL-COHN drive		
1-10 Pearl 29	PENALTY PEARL false start (Brown, Bari'on) 5 yards to the PEARL24.	DE
1-15 Pearl 24 1-10 Alcoa 22	Dayton Jr, I. rush for 54 yards to the ALCOA22, 1ST DOWN PEARL (Anderson, B.). Dayton Jr, I. rush for no gain to the ALCOA22 (Blankenship, T.).	R5
2-10 Alcoa 22	Owens, Martino sacked for loss of 12 yards to the ALCOA34 (Burden, Camden).	
3-22 Alcoa 34	Timeout Alcoa, clock 00:19.	
3-22 Alcoa 34	Dayton Jr, I. rush for loss of 2 yards to the ALCOA36 (Carroll, Grey).	
4-24 Alcoa 36	Timeout Pearl-Cohn, clock 00:04.	
4-24 Alcoa 36	Owens, Martino sacked for loss of 1 yard to the ALCOA37 (Burden, Camden).	
	5 plays, 34 yards, 1:51	
ALCOA drive start a		
	End of half, clock 00:00.	
	END OF 2nd QUARTER: Alcoa 27, Pearl-Cohn 0	

		Time		1st D	owns	5	Convei	rsions			
Quarter Summary	Score	Poss	R	Р	Х	Т	3rd	4th	Rushing	Passing	Penalties
Pearl-Cohn	0	06:27	3	0	0	3	1-4	0-1	10-61	3-5-0-12	3-15
Alcoa	13	05:33	7	1	0	8	0-0	0-0	11-161	1-1-0-11	0-0

Quickie Statistics (Halftime) Pearl-Cohn vs Alcoa (Dec. 6, 2019 at Cookeville, Tenn.)

		PEARL	ALCOA
	Score	0	27
	FIRST DOWNS	5	12
	RUSHES-YARDS (NET)	18-66	21-219
	PASSING YDS (NET)	17	37
	Passes Att-Comp-Int	9-4-0	4-2-0
	TOTAL OFFENSE PLAYS-YAR		25-256
	Fumble Returns-Yards	0-0	0-0
	Punt Returns-Yards Kickoff Returns-Yards	0-0 2-14	1-17 1-16
	Interception Returns-Yards	0-0	0-0
	Punts (Number-Avg)	4-29.8	1-60.0
	Fumbles-Lost	0-0	1-0
	Penalties-Yards	3-15	2-25
	Possession Time	12:37	11:23
	Third-Down Conversions	2 of 7	1 of 2
	Fourth-Down Conversions	0 of 1	0 of 0
	Tourth Down conversions	0.01.1	0010
Pearl-Cohn		Alcoa	
Rushing	No. Gain Loss Net TD Lg Avg	Rushing	No. Gain Loss Net TD Lg Avg
Dayton Jr, I.	12 64 11 53 0 54 4.4	Vaulton, Sam	6 81 4 77 1 22 12.8
Owens, Martino	4 27 13 14 0 19 3.5	Sankey, Ahmauud	8 65 0 65 1 35 8.1
Nabaa, Darius	2 2 3 -1 0 2 -0.5	Cox, Isaiah	2 50 0 50 0 44 25.0
		Blankenship, T.	4 23 0 23 1 16 5.8
		– .	
Passing	<u>C-A-I Yds TD Long Sack</u> 4-9-0 17 0 9 2	Passing	<u>C-A-I Yds TD Long Sack</u> 2-4-0 37 1 26 1
Owens, Martino	4-9-0 17 0 9 2	Vaulton, Sam	2-4-0 37 1 26 1
Receiving	No. Yards TD Long	Receiving	No. Yards TD Long
Brown, Bari'on	2 10 0 5	Blankenship, T.	1 26 0 26
Roberts, John	1 9 0 9	Anderson, B.	1 11 1 11
Dayton Jr, I.	1 -2 0 0		
-			
Punting	No. Yds Avg Long In20 TB	Punting	No. Yds Avg Long In20 TB
Roberts, John	4 119 29.8 35 2 0	Rankin, Zeke	1 60 60.0 60 1 0
Punt Returns	No. Yards TD Long	Punt Returns	No. Yards TD Long
		Cox, Isaiah	<u>1 17 0 17</u>
Kick Returns	<u>No. Yards TD Long</u>	Kick Returns	<u>No. Yards TD Long</u>
Watkins, Cedric	1 16 0 16	Sankey, Ahmauud	1 16 0 16
Roberts, John	1 -2 0 0		
Tackles	UA-A Total Sacks TFL	Tackles	UA-A Total Sacks TFL
Trotter, Dewain	5-1 5.5 0.0 0.0	Burden, Camden	4-0 4.0 2.0 3.0
Wade, Desean	5-0 5.0 1.0 1.0	Armstrong Jr	4-0 4.0 0.0 2.0
Carr, Ronald	2-3 3.5 0.0 0.0	Carroll, Grey	3-2 4.0 0.0 3.0
Coffee, Kavon	2-0 2.0 0.0 0.0	Anderson, B.	3-0 3.0 0.0 0.0
Otr Time	Scoring Play		V-H
1st 10:13	ALCOA - Vaulton, Sam 18 yd run (Rank		
01:46	ALCOA - Blankenship, T. 1 yd run (Rank ALCOA - Sankey, Ahmauud 35 yd run (l		
2nd 08:33	ALCOA - Sankey, Annauud 35 yd run (1 ALCOA - Anderson B 11 yd nass from Vaulton Sam (

01:51 ALCOA - Anderson, B. 11 yd pass from Vaulton, Sam (Rankin, Zeke kick), 7-87 2:55 0 - 27

Play-by-Play Summary (3rd quarter) Pearl-Cohn vs Alcoa (Dec. 6, 2019 at Cookeville, Tenn.)

	Start of 3rd quarter, clock 12:00.	
	ALCOA ball on ALCOA40. Rankin, Zeke kickoff 60 yards to the PEARLO, touchback.	
PEARL-COHN drive start		
	ton Jr, I. rush for 5 yards to the PEARL25 (Tollett, Caden).	
	ton Jr, I. rush for 2 yards to the PEARL27 (Burden, Camden).	
	ns, Martino pass incomplete to Dayton Jr, I., QB hurry by Burden, Camden.	
4-3 Pearl 27 Robe	erts, John punt 29 yards to the ALCOA44, fair catch by Burden, Camden. <i>3 plays, 7 yards, 1:27</i>	
ALCOA drive start at 10:		
	Cox, Isaiah rush for 6 yards to the 50 yardline (Jordan, Erion).	
	Blankenship, T. rush for no gain to the 50 yardline (Carr, Ronald; Trotter, Dewain).	
3-4 Alcoa 50	Timeout Alcoa, clock 09:38.	
	Vaulton, Sam rush for 5 yards to the PEARL45, 1ST DOWN ALCOA (Moseley, Corey).	R13
	Vaulton, Sam pass complete to Cox, Isaiah for 9 yards to the PEARL36 (Coffee, Kavon).	
	Vaulton, Sam pass incomplete to Burden, Camden.	
	Vaulton, Sam rush for loss of 1 yard to the PEARL37 (Jordan, Erion; Wade, Desean). Timeout Alcoa, clock 08:14.	
	Blankenship, T. rush for 13 yards to the PEARL24, 1ST DOWN ALCOA (Burleson, Don; Trotter,	R14
	Dewain).	
	Jackson, Ronald rush for loss of 1 yard to the PEARL25 (Burleson, Don).	
	Blankenship, T. rush for 1 yard to the PEARL24 (Okelo, William).	
	Sankey, Ahmauud rush for 12 yards to the PEARL12, 1ST DOWN ALCOA (Jordan, Erion).	R15
	Vaulton, Sam pass incomplete to Burden, Camden. Vaulton, Sam rush for 4 yards to the PEARL8 (Hoggett, Corey;Moseley, Corey).	
	Vaulton, Sam rush for 4 yards to the PEARLS (Hoggett, Corey, Moseley, Corey). Vaulton, Sam pass incomplete to Anderson, B	
	PENALTY ALCOA false start 5 yards to the PEARL13.	
	PENALTY PEARL offside defense 5 yards to the PEARL8.	
	PENALTY PEARL offside defense (Burleson, Don) 4 yards to the PEARL4.	
	Timeout Alcoa, clock 05:27.	
4-2 Pearl 04	Blankenship, T. rush for 1 yard to the PEARL3 (Burleson, Don; Trotter, Dewain).	
PEARL-COHN drive start	14 plays, 53 yards, 5:13	
	aa, Darius rush for 5 yards to the PEARL8 (Burden, Camden).	
	aa, Darius rush for 1 yard to the PEARL9 (Burden, Camden).	
	eout Pearl-Cohn, clock 03:51.	
	ton Jr, I. rush for no gain to the PEARL9 (Bauman, Braxton).	
	ALTY PEARL delay of game (Roberts, John) 5 yards to the PEARL4.	
4-9 Pearl 04 Robe	erts, John punt 33 yards to the PEARL37, fair catch by Cox, Isaiah.	
ALCOA drive start at 02:	<i>3 plays, 1 yard, 2:30</i>	
	Sankey, Ahmauud rush for 4 yards to the PEARL33 (Jordan, Erion; Turrentine, T.).	
	Sankey, Ahmauud rush for loss of 3 yards to the PEARL36 (Wade, Desean).	
	Vaulton, Sam pass incomplete to Anderson, B., QB hurry by Wade, Desean.	
4-9 Pearl 36	Rankin, Zeke punt 35 yards to the PEARL1, downed.	
DEADL COUN drive start	<i>3 plays, 1 yard, 1:29</i>	
PEARL-COHN drive start 1-10 Pearl 01 Bree	edlove, K. rush for no gain to the PEARL1 (Burden, Camden).	
	ns, Martino pass incomplete to Roberts, John, PENALTY ALCOA pass interference	X6
	lerson, B.) 15 yards to the PEARL16, 1ST DOWN PEARL, NO PLAY.	
	ns, Martino pass complete to Roberts, John for loss of 1 yard to the PEARL15 (Jackson,	
Rona		
	END OF 3rd QUARTER: Alcoa 27, Pearl-Cohn 0	
	Time 1st Downs Conversions	

		Time		1st D	owns	5	Convers	sions			
Quarter Summary	Score	Poss	R	Ρ	Х	Т	3rd	4th	Rushing	Passing	Penalties
Pearl-Cohn	0	05:18	0	0	1	1	0-2	0-0	6-13	1-2-0-(-1)	3-14
Alcoa	0	06:42	3	0	0	3	2-5	1-2	12-41	1-5-0-9	2-20

Quickie Statistics (3rd quarter) Pearl-Cohn vs Alcoa (Dec. 6, 2019 at Cookeville, Tenn.)

	PEARL	ALCOA
Score	0	27
FIRST DOWNS	6	15
RUSHES-YARDS (NET)	24-79	33-260
PASSING YDS (NET)	16	46
Passes Att-Comp-Int	11-5-0	9-3-0
TOTAL OFFENSE PLAYS-YARDS	35-95	42-306
Fumble Returns-Yards	0-0	0-0
Punt Returns-Yards	0-0	1-17
Kickoff Returns-Yards	2-14	1-16
Interception Returns-Yards	0-0	0-0
Punts (Number-Avg)	6-30.2	2-47.5
Fumbles-Lost	0-0	1-0
Penalties-Yards	6-29	4-45
Possession Time	17:55	18:05
Third-Down Conversions	2 of 9	3 of 7
Fourth-Down Conversions	0 of 1	1 of 2

Alcoa

Pearl-Cohn

		71000	
Rushing	No. Gain Loss Net TD Lg Avg	Rushing No. Gain Loss Net TD I	<u>Lg Avg</u>
Dayton Jr, I.	15 71 11 60 0 54 4.0	Vaulton, Sam 9 90 5 85 1 2	22 9.4
Owens, Martino	4 27 13 14 0 19 3.5	Sankey, Ahmauud 11 81 3 78 1 3	35 7.1
Nabaa, Darius	4 8 3 5 0 5 1.2		44 18.7
Breedlove, K.	1 0 0 0 0 0.0		16 4.8
			10 1.0
Passing	C-A-I Yds TD Long Sack	Passing C-A-I Yds TD Long	g Sack
Owens, Martino	5-11-0 16 0 9 2	Vaulton, Sam 3-9-0 46 1 2	
Receiving	No. Yards TD Long	Receiving No. Yards TD Long	
Brown, Bari'on	2 10 0 5	Blankenship, T. 1 26 0 26	
Roberts, John	2 8 0 9	Anderson, B. 1 11 1 11	
Dayton Jr, I.	1 -2 0 0	Cox, Isaiah 1 9 0 9	
3			
Punting	No. Yds Avg Long In20 TB	Punting No. Yds Avg Long Ir	n20 TB
Roberts, John	6 181 30.2 35 2 0	Rankin, Zeke 2 95 47.5 60	2 0
Punt Returns	No. Yards TD Long	Punt Returns No. Yards TD Long	
		Cox, Isaiah 1 17 0 17	
Kick Returns	No. Yards TD Long	Kick Returns No. Yards TD Long	
Watkins, Cedric	1 16 0 16	Sankey, Ahmauud 1 16 0 16	
Roberts, John	1 -2 0 0	,	
Tackles	UA-A Total Sacks TFL	Tackles UA-A Total Sacks	TFL
Trotter, Dewain	5-4 7.0 0.0 0.0	Burden, Camden 8-0 8.0 2.0	3.0
Wade, Desean	6-1 6.5 1.0 2.5	Armstrong Jr 4-0 4.0 0.0	2.0
Carr, Ronald	2-4 4.0 0.0 0.0	Carroll, Grey 3-2 4.0 0.0	3.0
Jordan, Erion	2-3 3.5 0.0 0.5	Bauman, Braxton 3-1 3.5 0.0	2.0
	2.0 0.0 0.0 0.0		2.0
Qtr Time	Scoring Play		V-H
1st 10:13	ALCOA - Vaulton, Sam 18 yd run (Rank	in, Zeke kick), 1-18 0:07	0 - 7
01:46	ALCOA - Blankenship, T. 1 yd run (Rank		D - 14
2nd 08:33	ALCOA - Sankey, Ahmauud 35 yd run (I		0 - 20
01:51	ALCOA - Anderson, B. 11 yd pass from Vaulton, Sam () - 27
01.51	Accon Anderson, D. 11 yu passitom Vaulon, Sam ($\operatorname{Kurkin}_{I} \operatorname{Loko} \operatorname{Kok}_{I} \operatorname{I}^{-} \operatorname{OI} \operatorname{L}_{I} \operatorname{OJ} $	5 21

Play-by-Play Summary (4th quarter) Pearl-Cohn vs Alcoa (Dec. 6, 2019 at Cookeville, Tenn.)

2-11 Pearl 15 3-17 Pearl 09	Start of 4th quarter, clock 12:00. Dayton Jr, I. rush for loss of 6 yards to the PEARL9 (Armstrong Jr). Owens, Martino pass complete to Dayton Jr, I. for 4 yards to the PEARL13 (Sankey,	
4-13 Pearl 13	Ahmauud). PENALTY PEARL delay of game (Roberts, John) 5 yards to the PEARL8. Roberts, John punt 35 yards to the PEARL43, Burden, Camden return 8 yards to the PEARL35. <i>4 plays, 7 yards, 2:21</i>	
ALCOA drive start a		
1-10 Pearl 35	Vaulton, Sam pass complete to Anderson, B. for 2 yards to the PEARL33 (Moseley, Corey).	
2-8 Pearl 33		
3-2 Pearl 27		R16
1-10 Pearl 16		
2-10 Pearl 16	Sankey, Ahmauud rush for 11 yards to the PEARL5, 1ST DOWN ALCOA (Trotter, Dewain; Seward, J.).	R17
1-G Pearl 05		
2-G Pearl 09		
3-G Pearl 09		
3-G Pearl 14		
4-G Pearl 14		
PEARL-COHN drives	<i>9 plays, 21 yards, 4:09</i> start at 06:51	
	Owens, Martino pass complete to Woodson, M. for 12 yards to the PEARL32, 1ST DOWN PEARL	P7
	(Anderson, B.).	
1-10 Pearl 32	Owens, Martino pass incomplete to Brown, Bari'on.	
2-10 Pearl 32	Nabaa, Darius rush for 3 yards to the PEARL35 (Newman, Major).	
	Owens, Martino pass complete to Brown, Bari'on for 3 yards to the PEARL38 (Armstrong Jr; Jackson, Ronald).	
4-4 Pearl 38	Roberts, John punt 27 yards to the ALCOA35, out-of-bounds.	
	4 plays, 18 yards, 1:53	
ALCOA drive start a		
1-10 Alcoa 35		
2-8 Alcoa 37		
3-5 Alcoa 40 4-4 Alcoa 41		
4-4 Alcoa 41 4-9 Alcoa 36		
4-9 Alcoa 30	Burleson, Don).	
	3 plays, 1 yard, 2:35	
PEARL-COHN drives		
1-10 Alcoa 21	Owens, Martino pass incomplete to Allen, Danmion.	
2-10 Alcoa 21	Owens, Martino pass incomplete to Brown, Bari'on.	
	Owens, Martino rush for 2 yards to the ALCOA19 (Sankey, Ahmauud).	
	Timeout Pearl-Cohn, clock 02:02.	
4-8 Alcoa 19	Owens, Martino sacked for loss of 8 yards to the ALCOA27 (Sudderth, T.).	
ALCOA debug at at a	4 plays, minus 6 yards, 0:29	
ALCOA drive start a		R18
1-10 Alcoa 27 1-10 Alcoa 41		RIO
2-5 Alcoa 46		

2-5 Alcoa 46 Salter, Itty rush for no gain to the ALCOA46 (Seward, J.).

 carrent, recy racer for the game
End of game, clock 00:00.

							19 yard	,			
FINAL SCORE: Alcoa 27, Pearl-Cohn 0											
		Time		1st D	owns	5	Conve	rsions			
Quarter Summary	Score	Poss	R	Ρ	Х	Т	3rd	4th	Rushing	Passing	Penalties
Pearl-Cohn	0	03:22	0	1	0	1	0-3	0-1	4-(-9)	3-6-0-19	1-5
Alcoa	0	08:38	3	0	0	3	1-3	0-0	11-49	1-3-0-2	2-10

Quickie Statistics (4th quarter) Pearl-Cohn vs Alcoa (Dec. 6, 2019 at Cookeville, Tenn.)

	PEARL	ALCOA
Score	0	27
FIRST DOWNS	7	18
RUSHES-YARDS (NET)	28-70	44-309
PASSING YDS (NET)	35	48
Passes Att-Comp-Int	17-8-0	12-4-0
TOTAL OFFENSE PLAYS-YARDS	45-105	56-357
Fumble Returns-Yards	0-0	0-0
Punt Returns-Yards	1-15	2-25
Kickoff Returns-Yards	2-14	1-16
Interception Returns-Yards	0-0	0-0
Punts (Number-Avg)	8-30.4	3-31.7
Fumbles-Lost	0-0	1-0
Penalties-Yards	7-34	6-55
Possession Time	21:17	26:43
Third-Down Conversions	2 of 12	4 of 10
Fourth-Down Conversions	0 of 2	1 of 2

Alcoa

Pearl-Cohn

		/ 1664				
Rushing	No. Gain Loss Net TD Lg Avg	Rushing No. Gain Loss Net 1	FD Lg Avg			
Dayton Jr, I.	16 71 17 54 0 54 3.4	Sankey, Ahmauud 13 98 3 95	1 35 7.3			
Owens, Martino	6 29 21 8 0 19 1.3	Vaulton, Sam 13 104 9 95	1 22 7.3			
Nabaa, Darius	5 11 3 8 0 5 1.6	Cox, Isaiah 3 56 0 56	0 44 18.7			
Breedlove, K.	1 0 0 0 0 0 0.0	Blankenship, T. 8 38 0 38	1 16 4.8			
Breedlove, R.			1 10 4.0			
Passing	C-A-I Yds TD Long Sack	Passing C-A-I Yds TD	Long Sack			
Owens, Martino	8-17-0 35 0 12 3	Vaulton, Sam 4-12-0 48 1	26 1			
,						
Receiving	No. Yards TD Long	Receiving No. Yards TD Lo	ong			
Brown, Bari'on	3 13 0 5	Anderson, B. 2 13 1	11			
Roberts, John	2 8 0 9	Blankenship, T. 1 26 0	26			
Dayton Jr, I.	2 2 0 4	Cox, Isaiah 1 9 0	9			
Woodson, M.	1 12 0 12					
Punting	No. Yds Avg Long In20 TB	Punting No. Yds Avg Long	g In20 TB			
Roberts, John	8 243 30.4 35 2 0	Rankin, Zeke 2 95 47.5 6	0 2 0			
		TEAM 1 0 0.0	0 0 0			
Punt Returns	No. Yards TD Long	Punt Returns No. Yards TD Lo	ong			
Burleson, Don	1 15 0 0	Cox, Isaiah 1 17 0	17			
		Burden, Camden 1 8 0	8			
Kick Returns	No. Yards TD Long	Kick Returns No. Yards TD Lo	ong			
Watkins, Cedric	1 16 0 16	Sankey, Ahmauud 1 16 0	16			
Roberts, John	1 -2 0 0					
Tackles	UA-A Total Sacks TFL	Tackles UA-A Total Sacks				
Trotter, Dewain	5-5 7.5 0.0 0.0	Burden, Camden 8-0 8.0 2.0	3.0			
Wade, Desean	6-1 6.5 1.0 2.5	Armstrong Jr 5-1 5.5 0.0	3.0			
Seward, J.	5-3 6.5 0.0 0.5	Anderson, B. 4-0 4.0 0.0	0.0			
Burleson, Don	3-4 5.0 0.0 1.5	Carroll, Grey 3-2 4.0 0.0	3.0			
<u>Qtr</u> Time	Scoring Play		V-H			
1st 10:13	ALCOA - Vaulton, Sam 18 yd run (Rankin, Zeke kick), 1-18 0:07					
01:46	ALCOA - Blankenship, T. 1 yd run (Rankin, Zeke kick), 9-52 5:02					
2nd 08:33	ALCOA - Blankenship, T. 1 yd run (Rankin, Zeke kick), 9-52 5:02 CALCOA - Sankey, Ahmauud 35 yd run (Rankin, Zeke kick blockd), 5-90 2:38 CALCOA - Sankey, Ahmauud 35 yd run (Rankin, Zeke kick blockd), 5-90 2:38					
01:51	ALCOA - Anderson, B. 11 yd pass from Vaulton, Sam (I		0 - 27			

2018 Class 3A State Football Playoffs

November 2 - December 1, 2018





Notes:

All times are local time. In the first and second rounds the higher seeded team shall be the host school. In the third round and semifinals in even-numbered years the bottom team in each bracket shall be the host team. If two teams from the same region meet in the third round, the team seeded higher in the region standings shall host.

Scoring Summary (Final) 2018 TSSAA Blue Cross Bowl Alcoa vs Covington (Dec.01, 2018 at Cookeville, Tenn.)

Alcoa (15-0) vs. Covington (14-1) Date: Dec.01, 2018 • Site: Cookeville, Tenn. • Stadium: Tucker Stadium Attendance:

Score by Quarters	1	2	3	4	Total
Alcoa	7	0	7	7	21
Covington	0	7	0	7	14

Qtr Time Scoring Play	V-H
1st 02:29 ALCOA - Sankey, Ahmauud 10 yd run (Rankin, Zeke kick), 9-64 3:48 7 - 0
2nd 10:24 COVING - Page, Cordarius 29 yd pass from Lomax, B	ock (Cook, Arbrey kick), 9-80 4:05 7 - 7
3rd 07:22 ALCOA - Sankey, Ahmauud 13 yd pass from Russell,	Nalker (Rankin, Zeke kick), 10-62 4:38 14 - 7
4th 11:21 COVING - Lomax, Brock 4 yd run (Cook	, Arbrey kick), 16-80 8:01 14 - 14
00:16 ALCOA - Russell, Walker 1 yd run (Ran	kin, Zeke kick), 17-80 4:45 21 - 14

Kickoff time: 3:07 pm • End of Game: 5:22 pm • Total elapsed time: 2:15 Officials: Referee: Garrard Ramsey; Umpire: Joe Cochran; Linesman: John Campbell; Line judge: Anthony Young; Back judge: Edmund Garbee; Field judge: Travis Wright; Side judge: Jimmy Taylor;

Temperature: 59 • Wind: SSE 13 • Weather: Cloudy Most Valuable Player: Ahmauud Sankey, Alcoa

Team Statistics (Final) 2018 TSSAA Blue Cross Bowl Alcoa vs Covington (Dec.01, 2018 at Cookeville, Tenn.)

	ALCOA	COVING
FIRST DOWNS	21	19
Rushing	16	15
Passing	4	1
Penalty	1	3
NET YARDS RUSHING	237	190
Rushing Attempts	43	49
Average Per Rush	5.5	3.9
Rushing Touchdowns	2	1
Yards Gained Rushing	253	229
Yards Lost Rushing	16	39
NET YARDS PASSING	60	37
Completions-Attempts-Int	5-10-0	2-3-0
Average Per Attempt	6.0	12.3
Average Per Completion	12.0	18.5
Passing Touchdowns	1	1
TOTAL OFFENSE YARDS	297	227
Total offense plays	53	52
Average Gain Per Play	5.6	4.4
Fumbles: Number-Lost	1-1	2-1
Penalties: Number-Yards	6-56	5-25
PUNTS-YARDS	0-0	1-59
Average Yards Per Punt	0.0	59.0
Net Yards Per Punt	0.0	39.0
Inside 20	0	0
50+ Yards	0	1
Touchbacks	0	1
Fair catch	0	0
KICKOFFS-YARDS	4-218	3-152
Average Yards Per Kickoff	54.5	50.7
Net Yards Per Kickoff	37.5	23.0
Touchbacks	3	0
Fair Catch Yards	0	0
Punt returns: Number-Yards-TD	0-0-0	0-0-0
Average Per Return	0.0	0.0
Kickoff returns: Number-Yds-TD	3-83-0	1-8-0
Average Per Return	27.7	8.0
Interceptions: Number-Yds-TD	0-0-0	0-0-0
Fumble Returns: Number-Yds-TD	0-0-0	0-0-0
Miscellaneous Yards Possession Time	0	0
	21:04	26:56 8:12
1st Quarter	3:48	
2nd Quarter 3rd Quarter	4:23 4:38	7:37 7:22
4th Quarter	4:38	3:45
Third-Down Conversions	4 of 8	5 of 8
Fourth-Down Conversions		1 of 1
Red-Zone Scores-Chances	2 of 3 3-3	1-1
Touchdowns	3-3	1-1
Field goals Sacks By: Number Vards	0-3 2-19	0-1 3-11
Sacks By: Number-Yards PAT Kicks	2-19	2-2
Field Goals		
Points off turnovers	0-0 7	0-0 0
	1	U

Individual Statistics (Final) 2018 TSSAA Blue Cross Bowl Alcoa vs Covington (Dec.01, 2018 at Cookeville, Tenn.)

Alcoa

Covington

RushingNo. Gain LossNetTDLgAvgRussell, Walker168310731124.6Sankey, Ahmauud9600601136.7Tyson, K'vaughn8590590127.4Jones Jr, Roy6406340215.7Rodriquez, K.411011062.8Totals43253162372215.5PassingC-A-IYdsTDLongSackRussell, Walker5-10-0601182Jones Jr, Roy0-0-0001Totals5-10-0601183	RushingNo. Gain LossNetTDLgAvgLomax, Brock2010124771143.8Hayes, Marcus10617540225.4Winfrey, Caleb14515460133.3Scott, Andrew2909074.5Page, Cordarius3734051.3Totals49229391901223.9PassingC-A-IYdsTDLongSackLomax, Brock2-3-0371292Totals2-3-0371292
ReceivingNo.YardsTDLongSankey, Ahmauud340118Boyd, Tyler112012Canfield, C.1808Totals560118	ReceivingNo. YardsTDLongPage, Cordarius129129McGarity, J.1808Totals237129
PuntingNo.YdsAvgLongIn20TBTotals000.0000	PuntingNo.YdsAvgLongIn20TBLomax, Brock15959.05901Totals15959.05901
Punt Kickoff Intercept Returns No Yds Lg No Yds Lg No Yds Lg Sankey, Ahmauud 0 0 0 1 17 17 0 0 0 Armstrong Jr 0 0 0 3 83 53 0 0 0	PuntKickoffInterceptReturnsNo YdsLgNo YdsLgPage, Cordarius00018800Totals000188000
Field goals Qtr Time Dist Result	Field goals Qtr Time Dist Result
KickoffsNo. YardsAvgTBOBRankin, Zeke421854.530	KickoffsNo.YardsAvgTBOBCook, Arbrey315250.700
All-purposeRunRcvKRPRIRTotalSankey, Ahmauud60401700117Russell, Walker73000073Armstrong Jr00660066Tyson, K'vaughn5900059	All-purposeRunRcvKRPRIRTotalLomax, Brock77000077Hayes, Marcus54000054Winfrey, Caleb4600046Page, Cordarius42980041

FUMBLES: Alcoa-Sankey, Ahmauud 1-1. Covington-Winfrey, Caleb 1-1; Lomax, Brock 1-0.

Defensive Statistics (Final) 2018 TSSAA Blue Cross Bowl Alcoa vs Covington (Dec.01, 2018 at Cookeville, Tenn.)

# Alcoa	Solo	Ast	Total	Sacks-Yds	TFL-Yds	FF	FR-Yds	Int-Yds	BrUp	Blks	QBH
7 Blankenship, T.	6	4	10	-	2-5	-	-	-	-	-	-
30 Mitchell, S.	4	6	10	-	1-1	-	-	-	-	-	-
20 Boyd, Tyler	6	2	8	-	-	-	-	-	-	-	-
25 Tollett, Caden	4	4	8	-	1-2	-	-	-	-	-	-
60 Robinson, J.	3	4	7	1-12	3-18	1	1-0	-	-	-	-
6 Rodriquez, K.	3	1	4	-	-	-	-	-	-	-	-
28 Jones Jr, Roy	0	4	4	-	-	-	-	-	-	-	-
44 Ray, Landon	2	1	3	-	1-5	-	-	-	-	-	-
33 Salter, Adonis	1	2	3	1-7	1-7	-	-	-	-	-	-
35 Jared, Malachi	0	3	3	-	-	-	-	-	-	-	-
98 Carroll, Grey	0	3	3	-	-	-	-	-	-	-	-
12 Cox, Isaiah	1	0	1	-	-	-	-	-	-	-	-
36 Reynolds, D.	1	0	1	-	-	-	-	-	-	-	_
Totals	31	34	65	2-19	9-38	1	1-0	0-0	0	0	0
# Covington	Solo		Total	Sacks-Yds	TFL-Yds	FF	FR-Yds	Int-Yds	BrUp	Blks	QBH
22 Dyson, Breshun	Solo 6	3	Total 3 9	Sacks-Yds -	TFL-Yds -	FF -	FR-Yds -	Int-Yds -	BrUp -	Blks -	<u>QBH</u>
22 Dyson, Breshun 23 McGarity, J.		3 2		-	TFL-Yds - -	FF - -	<u>FR-Yds</u> - 1-0	Int-Yds - -	BrUp - -	Blks - -	<u>QBH</u> - -
22 Dyson, Breshun	6	3 2 2	9	-	-	-	-	Int-Yds - - -	BrUp - -	BIks - -	<u>QBH</u> - -
22 Dyson, Breshun 23 McGarity, J.	6 6	3 2 2 2	9 8	-	-	-	-	Int-Yds - - - -	BrUp - - - 1	BIks - - -	<u>QBH</u> - - -
22 Dyson, Breshun 23 McGarity, J. 10 Hall, S.	6 6 6	3 2 2 2 3	9 8 8	- - 1-5	- - 1-5	-	-	<u>Int-Yds</u> - - - -	BrUp - - - 1	Blks - - - -	<u>QBH</u> - - - -
 22 Dyson, Breshun 23 McGarity, J. 10 Hall, S. 28 Burton, Lareko 20 Scott, Andrew 48 Tyus, Josh 	6 6 6 4	3 2 2 2 3 2	9 8 6 6 5	- - 1-5 -	- - 1-5 2-3		-	<u>Int-Yds</u> - - - - - -	BrUp - - - 1 - - -	Blks - - - - - -	<u>QBH</u> - - - - -
 22 Dyson, Breshun 23 McGarity, J. 10 Hall, S. 28 Burton, Lareko 20 Scott, Andrew 48 Tyus, Josh 5 Winfrey, Caleb 	6 6 4 3	3 2 2 2 3	9 8 8 6 6	- - 1-5 - -	- 1-5 2-3 2-2		-	<u>Int-Yds</u> - - - - - - - - -	BrUp - - - - 1 - - -	Blks - - - - - - - - -	<u>QBH</u> - - - - - -
 22 Dyson, Breshun 23 McGarity, J. 10 Hall, S. 28 Burton, Lareko 20 Scott, Andrew 48 Tyus, Josh 	6 6 4 3 3	3 2 2 2 3 2	9 8 6 6 5	- - 1-5 - -	- 1-5 2-3 2-2 1-4		-	<u>Int-Yds</u> - - - - - - - - - - - - - - - -	BrUp - - - - - - - - - - - -	Blks 	<u>QBH</u> - - - - - - -
 22 Dyson, Breshun 23 McGarity, J. 10 Hall, S. 28 Burton, Lareko 20 Scott, Andrew 48 Tyus, Josh 5 Winfrey, Caleb 	6 6 4 3 3 2	3 2 2 3 3 2 3	9 8 6 6 5 5	- 1-5 - - 1-4 -	- 1-5 2-3 2-2 1-4 -		-	<u>Int-Yds</u> - - - - - - - - - - - - - - - - - - -	BrUp 	Blks 	<u>QBH</u> - - - - - - - - - -
 22 Dyson, Breshun 23 McGarity, J. 10 Hall, S. 28 Burton, Lareko 20 Scott, Andrew 48 Tyus, Josh 5 Winfrey, Caleb 46 Thompson-Mason 	6 6 4 3 3 2 1	3 2 2 3 2 3 2 3 4	9 8 6 6 5 5 5	- 1-5 - - 1-4 -	- 1-5 2-3 2-2 1-4 -		-	<u>Int-Yds</u>	BrUp 	Blks - - - - - - - - - - - - - - - - - - -	<u>OBH</u> - - - - - - - - - - - - - - - - - - -
 22 Dyson, Breshun 23 McGarity, J. 10 Hall, S. 28 Burton, Lareko 20 Scott, Andrew 48 Tyus, Josh 5 Winfrey, Caleb 46 Thompson-Mason 21 Starks, Myles 	6 6 4 3 3 2 1 2	3 2 2 3 2 3 2 3 4 0	9 8 6 6 5 5 5 5 2	- 1-5 - - 1-4 -	- 1-5 2-3 2-2 1-4 -		-	Int-Yds - - - - - - - - - - - - - - - - - - -	BrUp 	Blks 	<u>OBH</u> - - - - - - - - - - - - - - - - - - -
 22 Dyson, Breshun 23 McGarity, J. 10 Hall, S. 28 Burton, Lareko 20 Scott, Andrew 48 Tyus, Josh 5 Winfrey, Caleb 46 Thompson-Mason 21 Starks, Myles 53 Jackett, Blake 	6 6 4 3 3 2 1 2 1 2	3 2 2 3 2 3 2 3 4 0 1	9 8 6 6 5 5 5 2 2 2	- 1-5 - - 1-4 -	- 1-5 2-3 2-2 1-4 -		-	<u>Int-Yds</u>	BrUp 	Blks 	QBH - - - - - - - - - - - - - - - - - - -
 22 Dyson, Breshun 23 McGarity, J. 10 Hall, S. 28 Burton, Lareko 20 Scott, Andrew 48 Tyus, Josh 5 Winfrey, Caleb 46 Thompson-Mason 21 Starks, Myles 53 Jackett, Blake 8 Fayne, Jalen 	6 6 4 3 3 2 1 2 1 1 0 0 0	3 2 2 3 2 3 4 0 1 0	9 8 6 5 5 5 2 2 2 1	- 1-5 - - 1-4 -	- 1-5 2-3 2-2 1-4 - 1-2 - - - -		-	- - - - - - - - - - - - - - - - - - -	BrUp 	Blks 	
 22 Dyson, Breshun 23 McGarity, J. 10 Hall, S. 28 Burton, Lareko 20 Scott, Andrew 48 Tyus, Josh 5 Winfrey, Caleb 46 Thompson-Mason 21 Starks, Myles 53 Jackett, Blake 8 Fayne, Jalen 7 Hayes, Marcus 	6 6 4 3 3 2 1 2 1 1 2 1 1 0	3 2 2 3 2 3 4 0 1 0	9 8 6 5 5 5 2 2 2 1	- 1-5 - - 1-4 -	- 1-5 2-3 2-2 1-4 -		-	Int-Yds - - - - - - - - - - - - - - - - - - -	BrUp 	Blks 	QBH - - - - - - - - - - - - - - - - - - -

Drive Chart (By Team) (Final) 2018 TSSAA Blue Cross Bowl Alcoa vs Covington (Dec.01, 2018 at Cookeville, Tenn.)

			Drive	e Starte	ed		Γ	Drive	Ended		С	onsum	ed
Team	Qtr	Spot	Time	Obt	ained	Spot	Tim	е	How lost		PL	- Yds	TOP
ALCOA	1st	A36	06:17	Fun	nble	C00	02:2	29	*TOUCHDO	ŴΝ	9	- 64	3:48.
ALCOA	2nd	A18	10:24	Kicl	koff	C21	06:0	D1	Fumble		9	- 61	4:23
ALCOA	3rd	A38	12:00	Kicł	koff	C00	07:2	22	*TOUCHDO	WN	10	- 62	4:38.
ALCOA	4th	C45	11:21	Kick	koff	C26	07:5	51	Downs		8	- 19	3:30
ALCOA		A20	05:01	Pun	t	C00	00: 2	16	*TOUCHDO	WN	17	- 80	4:45 .
				1st	2nd	3rc	k	4th	1st	2no	d		
Alco	а			Qtr	Qtr	Qtr	-	Qtr	Half	Hal	lf	Total	_
Time	of pos	ssessio	n	03:48	04:23	04:3	8	08:15	5 08:11	12:5	53	21:04	
3rd d	down c	onvers	ions	0-1	0-1	1-1		3-5	0-2	4-6	5	4-8	
Aver	age fie	eld posi	tion	A36	A18	A38	3	A37	A27	A3	7	A33	
4th c	down c	onvers	ions	0-0	1-1	0-C)	1-2	1-1	1-2	2	2-3	
			Drive	e Starte	ed		[Drive	Ended			onsum	ed
Team	Qtr	Spot	Time	Obt	ained	Spot	Tim	е	How lost		PL	- Yds	TOP
COVING	1st	C20	12:00	Kicl	koff	A36	06: 1	17	Fumble		10	- 44	5:43
COVING		C20	02:29	Kicl	koff	A00	10:2	24	*TOUCHDO	WΝ	9	- 80	4:05
COVING	2nd	C21	06:01	Fun	nble	A44	00:0	00	End of half		10	- 35	6:01
COVING	3rd	C20	07:22	Kicł	koff	A00	11:2	21	*TOUCHDO	WN	16	- 80	8:01.
COVING	4th	C26	07:51	Dov	vns	C41	05:0	D1	Punt		5	- 15	2:50
COVING		C30	00:16	Kicl	koff	C23	00:0	00	End of half		2	- (7)	0:16
				1st	2nd	3rc	ł	4th	1st	2no	d		
Covi	ngton	1		Qtr	Qtr	Qtr	-	Qtr	Half	Ha	lf	Total	_
Time	of pos	ssessio	n	08:12	07:37	07:2		03:45	5 15:49	11:0)7	26:56	
3rd d	down c	onvers	ions	2-2	2-3	1-2	2	0-1	4-5	1-3	3	5-8	
		eld posi		C20	C21	C20)	C28	C20	C2!	5	C22	
4th c	down c	onvers	ions	0-0	0-0	1-1		0-0	0-0	1-1	1	1-1	

Drive Chart (By Quarter) (Final) 2018 TSSAA Blue Cross Bowl Alcoa vs Covington (Dec.01, 2018 at Cookeville, Tenn.)

		Drive S	tarted		Drive	e Ended	Consum	ned
Team Qtr	Spot	Time	Obtained	Spot	Time	How lost	PI - Yds	TOP
COVING 1st	C20	12:00	Kickoff	A36	06:17	Fumble	10 - 44	5:43
ALCOA	A36	06:17	Fumble	C00	02:29	*TOUCHDOWN	9 - 64	3:48.
COVING	C20	02:29	Kickoff	A00	10:24	*TOUCHDOWN	9 - 80	4:05
ALCOA 2nd	A18	10:24	Kickoff	C21	06:01	Fumble	9 - 61	4:23
COVING	C21	06:01	Fumble	A44	00:00	End of half	10 - 35	6:01
ALCOA 3rd	A38	12:00	Kickoff	C00	07:22	*TOUCHDOWN	10 - 62	4:38.
COVING	C20	07:22	Kickoff	A00	11:21	*TOUCHDOWN	16 - 80	8:01 .
ALCOA 4th	C45	11:21	Kickoff	C26	07:51	Downs	8 - 19	3:30
COVING	C26	07:51	Downs	C41	05:01	Punt	5 - 15	2:50
ALCOA	A20	05:01	Punt	C00	00:16	*TOUCHDOWN	17 - 80	4:45.
COVING	C30	00:16	Kickoff	C23	00:00	End of half	2 - (7)	0:16

Play-by-Play Summary (1st quarter) Alcoa vs Covington (Dec.01, 2018 at Cookeville, Tenn.)

<i>Captains: Covington 1, 44, 56, 48; Alcoa 6, 30, 1, 44</i> <i>Alcoa wins toss & defers choice; Covington receives, defend north goal</i> 1-10 Alcoa 40 ALCOA ball on ALCOA40.	
Rankin, Zeke kickoff 60 yards to the COVINGO, touchback.	
1-10 Coving 20 Hayes, Marcus rush for 10 yards to the COVING30, 1ST DOWN COVING (Tollett, Caden).	R1
1-10 Coving 30 Lomax, Brock rush for 12 yards to the COVING42, 1ST DOWN COVING (Boyd, Tyler).	R2
1-10 Coving 42 Hayes, Marcus rush for 2 yards to the COVING44 (Tollett, Caden).	
2-8 Coving 44 Winfrey, Caleb rush for 3 yards to the COVING47 (Blankenship, T.).	DO
3-5 Coving 47 Page, Cordarius rush for 5 yards to the ALCOA48, 1ST DOWN COVING (Rodriquez, K.). 1-10 Alcoa 48 Lomax, Brock rush for 5 yards to the ALCOA43 (Mitchell, S.).	R3
2-5 Alcoa 43 Winfrey, Caleb rush for 3 yards to the ALCOA43 (Michell, S.).	
3-2 Alcoa 40 Winfrey, Caleb rush for 4 yards to the ALCOA36, 1ST DOWN COVING (Rodriguez, K.; Boyd,	R4
Tyler).	
1-10 Alcoa 36 PENALTY COVING false start (Earwood, Kevin) 5 yards to the ALCOA41.	
1-15 Alcoa 41 Hayes, Marcus rush for 3 yards to the ALCOA38 (Jones Jr, Roy; Tollett, Caden).	
2-12 Alcoa 38 Winfrey, Caleb rush for loss of 2 yards to the ALCOA40, fumble by Winfrey, Caleb	
recovered by ALCOA Robinson, J. at ALCOA36.	
<i>10 plays, 44 yards, 5:43</i> ALCOA drive start at 06:17.	
1-10 Alcoa 36 Russell, Walker rush for 12 yards to the ALCOA48, 1ST DOWN ALCOA (Winfrey, Caleb; Dyson,	R1
Breshun).	
1-10 Alcoa 48 Tyson, K'vaughn rush for 12 yards to the COVING40, 1ST DOWN ALCOA (Scott,	R2
Andrew; Thompson-Mason).	
1-10 Coving 40 Sankey, Ahmauud rush for 4 yards to the COVING36, out-of-bounds (McGarity, J.).	
2-6 Coving 36 Russell, Walker sacked for loss of 4 yards to the COVING40 (Tyus, Josh).	
3-10 Coving 40 Tyson, K'vaughn rush for 6 yards to the COVING34 (Scott, Andrew). 4-4 Coving 34 PENALTY COVING encroachment (Scott, Andrew) 5 yards to the COVING29, 1ST DOWN ALCOA.	X3
1-10 Coving 29 Rodriguez, K. rush for 6 yards to the COVING23 (Tyus, Josh; Dyson, Breshun).	×2
2-4 Coving 23 Russell, Walker rush for 8 yards to the COVING15, 1ST DOWN ALCOA (Dyson, Breshun).	R4
1-10 Coving 15 Tyson, K'vaughn rush for 5 yards to the COVING10 (Winfrey, Caleb).	
2-5 Coving 10 Sankey, Ahmauud rush for 10 yards to the COVINGO, 1ST DOWN ALCOA, TOUCHDOWN, clock 02:29.	R5
1-G Coving 03 Rankin, Zeke kick attempt good.	
Alcoa 7, Covington 0	
<i>9 plays, 64 yards, 3:48</i> Rankin, Zeke kickoff 60 yards to the COVINGO, touchback.	
COVINGTON drive start at 02:29.	
1-10 Coving 20 Winfrey, Caleb rush for 2 yards to the COVING22 (Robinson, J.; Mitchell, S.).	
2-8 Coving 22 Lomax, Brock rush for 9 yards to the COVING31, 1ST DOWN COVING (Rodriguez, K.).	R5
1-10 Coving 31 Lomax, Brock rush for 14 yards to the COVING45, 1ST DOWN COVING (Rodriquez, K.).	R6
1-10 Coving 45 Page, Cordarius rush for 2 yards to the COVING47, out-of-bounds (Boyd, Tyler).	
2-8 Coving 47 PENALTY COVING false start (Hendrin, R.) 5 yards to the COVING42.	
2-13 Coving 42 Timeout Covington, clock 00:24.	X7
2-13 Coving 42 Winfrey, Caleb rush for 6 yards to the COVING48 (Tollett, Caden; Jones Jr, Roy), PENALTY ALCOA face mask 15 yards to the ALCOA37, 1ST DOWN COVING.	~/
1-10 Alcoa 37 1st and 10.	
END OF 1st QUARTER: Alcoa 7, Covington 0	
Time 1st Downs Conversions	
Quarter Summary Score Poss R P X T 3rd 4th Rushing Passing Penalties	
Alcoa 7 03:48 4 0 1 5 0-1 0-0 9-59 0-0-0 1-15	
Covington 0 08:12 6 0 1 7 2-2 0-0 15-82 0-0-0-0 3-15	

Quickie Statistics (1st quarter) Alcoa vs Covington (Dec.01, 2018 at Cookeville, Tenn.)

	ALCOA	COVING		
Score	7	0		
FIRST DOWNS	5	7		
RUSHES-YARDS (NET)	9-59	15-82		
PASSING YDS (NET)	0	0		
Passes Att-Comp-Int	0-0-0	0-0-0		
TOTAL OFFENSE PLAYS-YAF	RDS 9-59	15-82		
Fumble Returns-Yards	0-0	0-0		
Punt Returns-Yards	0-0	0-0		
Kickoff Returns-Yards	0-0	0-0		
Interception Returns-Yards	0-0	0-0		
Punts (Number-Avg)	0-0.0	0-0.0		
Fumbles-Lost	0-0	1-1		
Penalties-Yards	1-15	3-15		
Possession Time	03:48	08:12		
Third-Down Conversions	0 of 1	2 of 2		
Fourth-Down Conversions	0 of 0	0 of 0		
Alcoa	Covington			
	Covington			
Rushing No. Gain Loss Net TD Lg Avg	Rushing	No. Gain Los		Lg Avg
Tyson, K'vaughn 3 23 0 23 0 12 7.7	Lomax, Brock		0 40 0	14 10.0
Russell, Walker 3 20 4 16 0 12 5.3	Winfrey, Caleb		0 20 0	6 3.3
Sankey, Ahmauud 2 14 0 14 1 10 7.0	Hayes, Marcus		0 15 0	10 5.0
Rodriquez, K. 1 6 0 6 0 6 6.0	Page, Cordarius	2 7	0 7 0	5 3.5
Passing C-A-I Yds TD Long Sack	Passing	C-A-I	Yds TD Lo	ng Sack
Russell, Walker 0-0-0 0 0 0 1	<u>r assing</u>	0-A-1		ng Jack
Receiving No. Yards TD Long	Receiving	No. Yards	TD Long	a
				_
Punting No. Yds Avg Long In20 TB	Punting	No. Yds A	Avg Long	<u>In20 TB</u>
Punt Returns No. Yards TD Long	Punt Returns	No. Yards	TD Long	1
			~~~~~~~~~~~~~~~~~~~~~~~~~~~~~~~~~~~~~~~	
Kick Returns No. Yards TD Long	Kick Returns	No. Yards	TD Long	1
Tackles UA-A Total Sacks TFL	Tackles	UA-A Total	Sacks	TFL
Rodriguez, K. 3-1 4 0 0	Dyson, Breshun	1-2 3		0
Tollett, Caden 2-2 4 0 0	Scott, Andrew	1-1 2	0	0
Boyd, Tyler 2-1 3 0 0	Winfrey, Caleb	1-1 2	0	0
Mitchell, S. 1-1 2 0 0	Tyus, Josh	1-1 2	1	1
Qtr Time Scoring Play				V-H
1st 02:29 ALCOA - Sankey, Ahmauud 10 yd run (	(Rankin, Zeke kick), (	9-64 3:48		7 - 0

# Play-by-Play Summary (2nd quarter) Alcoa vs Covington (Dec.01, 2018 at Cookeville, Tenn.)

1-10 Alcoa 37 1-10 Alcoa 37	Start of 2nd quarter, clock 12:00. Hayes, Marcus rush for loss of 5 yards to the ALCOA42 (Ray, Landon), PENALTY ALCOA face	X8
	mask (Ray, Landon) 15 yards to the ALCOA27, 1ST DOWN COVING.	
1-10 Alcoa 27 1-10 Alcoa 27	1st and 10. Winfray, Calab rush for 2 yords to the ALCOADE (Mitchell, S., Jarod, Malachi)	
2-8 Alcoa 25	Winfrey, Caleb rush for 2 yards to the ALCOA25 (Mitchell, S.; Jared, Malachi). Lomax, Brock rush for loss of 3 yards to the ALCOA28, fumble forced by Robinson, J.,	
2-8 AIC08 25	fumble by Lomax, Brock recovered by COVING Lomax, Brock at ALCOA29.	
3-12 Alcoa 29	Lomax, Brock pass complete to Page, Cordarius for 29 yards to the ALCOAO, 1ST DOWN	P9
5 12 /1000 27	COVING, TOUCHDOWN, clock 10:24.	
1-G Alcoa 03	Cook, Arbrey kick attempt good.	
	Covington 7, Alcoa 7	
	9 plays, 80 yards, 4:05	
	Cook, Arbrey kickoff 55 yards to the ALCOA5, Armstrong Jr return 13 yards to the ALCOA18	
	(Starks, Myles).	
ALCOA drive start at 1		
	nes Jr, Roy rush for 7 yards to the ALCOA25, out-of-bounds (Starks, Myles).	
	ssell, Walker rush for 12 yards to the ALCOA37, 1ST DOWN ALCOA (McGarity, J.).	R6
	nes Jr, Roy rush for 21 yards to the COVING42, 1ST DOWN ALCOA (Hall, S.).	R7
	ssell, Walker rush for 2 yards to the COVING40 (Burton, Lareko).	
	nes Jr, Roy rush for loss of 1 yard to the COVING41 (Scott, Andrew).	
	NALTY ALCOA false start (Malik, Hall) 6 yards to the COVING47.	
0	ssell, Walker pass complete to Sankey, Ahmauud for 9 yards to the COVING38 (Dyson, eshun).	
	neout Alcoa, clock 07:15.	
	ssell, Walker pass complete to Canfield, C. for 8 yards to the COVING30, 1ST DOWN ALCOA	P8
0	infrey, Caleb).	10
	ssell, Walker rush for 1 yard to the COVING29 (Tyus, Josh).	
	nkey, Ahmauud rush for 4 yards to the COVING25, fumble forced by Scott, Andrew, fumble	
	Sankey, Ahmauud recovered by COVING McGarity, J. at COVING21.	
5	9 plays, 61 yards, 4:23	
COVINGTON drive star	rt at 06:01.	
1-10 Coving 21	Winfrey, Caleb rush for 8 yards to the COVING29 (Blankenship, T.;Tollett, Caden).	
2-2 Coving 29	Lomax, Brock rush for 3 yards to the COVING32, 1ST DOWN COVING (Mitchell, S.; Robinson,	R10
	J.).	
1-10 Coving 32	Winfrey, Caleb rush for 2 yards to the COVING34 (Blankenship, T.).	
2-8 Coving 34	Scott, Andrew rush for 2 yards to the COVING36 (Salter, Adonis; Robinson, J.).	
3-6 Coving 36	Hayes, Marcus rush for 22 yards to the ALCOA42, 1ST DOWN COVING, out-of-bounds (Boyd, Tyler).	R11
1-10 Alcoa 42	Scott, Andrew rush for 7 yards to the ALCOA35 (Boyd, Tyler; Carroll, Grey).	
2-3 Alcoa 35	Lomax, Brock rush for 2 yards to the ALCOA33 (Blankenship, T.).	
3-1 Alcoa 33	PENALTY ALCOA encroachment 5 yards to the ALCOA28, 1ST DOWN COVING.	X12
1-10 Alcoa 28	Lomax, Brock rush for 4 yards to the ALCOA24 (Blankenship, T.).	
2-6 Alcoa 24	Page, Cordarius rush for loss of 3 yards to the ALCOA27 (Robinson, J.).	
3-9 Alcoa 27	PENALTY COVING encroachment (Jackett, Blake) 5 yards to the ALCOA32.	
3-14 Alcoa 32	Timeout Covington, clock 00:33.	
3-14 Alcoa 32	Lomax, Brock sacked for loss of 12 yards to the ALCOA44 (Robinson, J.).	
	End of half, clock 00:00. 10 plays, 35 yards, 6:01	
	END OF 2nd QUARTER: Covington 7, Alcoa 7	
	End of Zha Contrett, covington 7, Alcoa 7	

		Time		1st D	owns	5	Conve	ersions			
Quarter Summary	Score	Poss	R	Ρ	Х	Т	3rd	4th	Rushing	Passing	Penalties
Alcoa	0	04:23	2	1	0	3	0-1	1-1	7-50	2-2-0-17	3-26
Covington	7	07:37	2	1	2	5	2-3	0-0	13-28	1-1-0-29	1-5

# Quickie Statistics (Halftime) Alcoa vs Covington (Dec.01, 2018 at Cookeville, Tenn.)

	ALCOA	COVING
Score	7	7
FIRST DOWNS	8	12
RUSHES-YARDS (NET)	16-109	28-110
PASSING YDS (NET)	17	29
Passes Att-Comp-Int	2-2-0	1-1-0
TOTAL OFFENSE PLAYS-YARDS	18-126	29-139
Fumble Returns-Yards	0-0	0-0
Punt Returns-Yards	0-0	0-0
Kickoff Returns-Yards	1-13	0-0
Interception Returns-Yards	0-0	0-0
Punts (Number-Avg)	0-0.0	0-0.0
Fumbles-Lost	1-1	2-1
Penalties-Yards	4-41	4-20
Possession Time	08:11	15:49
Third-Down Conversions	0 of 2	4 of 5
Fourth-Down Conversions	1 of 1	0 of 0

#### Alcoa

AlcoaRushingNo. Gain LossNetTDLgAvgRussell, Walker6354310125.2Jones Jr, Roy3281270219.0Tyson, K'vaughn3230230127.7Sankey, Ahmauud3220221107.3	CovingtonRushingNo. Gain LossNetTDLgAvgLomax, Brock94916330143.7Winfrey, Caleb932032083.6Hayes, Marcus5375320226.4Scott, Andrew2909074.5					
PassingC-A-IYdsTDLongSackRussell, Walker2-2-017091	PassingC-A-IYdsTDLongSackLomax, Brock1-1-0291291					
ReceivingNo. YardsTDLongSankey, Ahmauud1909Canfield, C.1808	Receiving No. Yards TD Long Page, Cordarius 1 29 1 29					
Punting No. Yds Avg Long In20 TB Punting No. Yds Avg Long In20 TB						
Punt Returns No. Yards TD Long Punt Returns No. Yards TD Long						
Kick ReturnsNo. YardsTDLongArmstrong Jr113013	Kick Returns No. Yards TD Long					
Tackles UA-A Total Sacks TFL	Tackles UA-A Total Sacks TFL					
Robinson, J. 3-3 6 1 3	Scott, Andrew 3-1 4 0 1					
Blankenship, T. 4-1 5 0 0	Dyson, Breshun 2-2 4 0 0					
Boyd, Tyler 3-2 5 0 0	Winfrey, Caleb         2-1         3         0         0           Time         2-1         2         1         1					
Tollett, Čaden 2-3 5 0 0	Tyus, Josh 2-1 3 1 1					
Otr Time Scoring Play	V-H					
1st 02:29 ALCOA - Sankey, Ahmauud 10 yd run						
2nd 10:24 COVING - Page, Cordarius 29 yd pass from Lomax,	Brock (Cook, Arbrey kick), 9-80 4:05 7 - 7					

Play-by-Play Summary (3rd quarter) Alcoa vs Covington (Dec.01, 2018 at Cookeville, Tenn.)

Start of 3rd quarter, clock 12:00. 4-26 Alcoa 44 COVING ball on COVING40. Cook, Arbrey kickoff 39 yards to the ALCOA21	, Sankey, Ahmauud return 17 yards to the
ALCOA38 (McGarity, J.).	
ALCOA drive start at 12:00.	
1-10 Alcoa 38 Rodriquez, K. rush for 2 yards to the ALCOA40 (Ha	
2-8 Alcoa 40 Tyson, K'vaughn rush for 11 yards to the COVING	
1-10 Coving 49 Jones Jr, Roy sacked for loss of 5 yards to the ALC 2-15 Alcoa 46 Russell, Walker sacked for loss of 2 yards to the Al	
3-17 Alcoa 44 Russell, Walker pass complete to Sankey, Ahmauu	
ALCOA, out-of-bounds (Dyson, Breshun).	
1-10 Coving 38 Russell, Walker rush for 10 yards to the COVING28	3, 1ST DOWN ALCOA (Burton, Lareko; Scott, R11
Andrew).	
1-10 Coving 28 Tyson, K'vaughn rush for 8 yards to the COVING20	)
2-2 Coving 20 Sankey, Ahmauud rush for 9 yards to the COVING	
S.).	
1-10 Coving 11 Russell, Walker rush for loss of 2 yards to the COV	ING13 (Scott, Andrew; Burton, Lareko).
2-12 Coving 13 Russell, Walker pass complete to Sankey, Ahmauu	d for 13 yards to the COVINGO, 1ST DOWN P13
ALCOA, TOUCHDOWN, clock 07:22.	
1-G Coving 03 Rankin, Zeke kick attempt good.	
Alcoa 14, Covingto	
10 plays, 62 yard	
Rankin, Zeke kickoff 60 yards to the COVINGO, tou	uchback.
COVINGTON drive start at 07:22.	
1-10 Coving 20 Lomax, Brock rush for 9 yards to the COVING	
	31, 1ST DOWN COVING (Carroll, Grey; Mitchell, R13
S.). 1-10 Coving 31 Lomax, Brock rush for 2 yards to the COVING	22 (Carroll, Crow Plankanshin, T.)
2-8 Coving 33 Hayes, Marcus rush for 11 yards to the COVING.	
1-10 Coving 44 Winfrey, Caleb rush for loss of 4 yards to the	
2-14 Coving 40 Lomax, Brock pass complete to McGarity, J. fc	
(Cox, Isaiah).	
	5, 1ST DOWN COVING (Mitchell, S.; Ray, Landon). R15
1-10 Alcoa 45 Winfrey, Caleb rush for 2 yards to the ALCOA4	
2-8 Alcoa 43 Winfrey, Caleb rush for 4 yards to the ALCOA3	
3-4 Alcoa 39 Hayes, Marcus rush for 1 yard to the ALCOA38	
	26, 1ST DOWN COVING (Blankenship, T.; Jones Jr, R16
Roy).	
1-10 Alcoa 26 Winfrey, Caleb rush for 13 yards to the ALCOA	13, 1ST DOWN COVING (Jones Jr, Roy; Tollett, R17
Caden).	
1-10 Alcoa 13 Lomax, Brock rush for 9 yards to the ALCOA4	
2-1 Alcoa 04 Lomax, Brock rush for 2 yards to the ALCOA2,	
END OF 3rd QUARTER: Alcoa	14, Covington 7

		Time		1st D	owns	5	Convei	rsions			
Quarter Summary	Score	Poss	R	Ρ	Х	Т	3rd	4th	Rushing	Passing	Penalties
Alcoa	7	04:38	3	2	0	5	1-1	0-0	8-31	2-2-0-31	0-0
Covington	0	07:22	6	0	0	6	0-0	0-0	13-70	1-1-0-8	0-0

#### Quickie Statistics (3rd quarter) Alcoa vs Covington (Dec.01, 2018 at Cookeville, Tenn.)

	ALCOA	COVING
Score	14	7
FIRST DOWNS	13	18
RUSHES-YARDS (NET)	24-140	41-180
PASSING YDS (NET)	48	37
Passes Att-Comp-Int	4-4-0	2-2-0
TOTAL OFFENSE PLAYS-YARDS	28-188	43-217
Fumble Returns-Yards	0-0	0-0
Punt Returns-Yards	0-0	0-0
Kickoff Returns-Yards	2-30	0-0
Interception Returns-Yards	0-0	0-0
Punts (Number-Avg)	0-0.0	0-0.0
Fumbles-Lost	1-1	2-1
Penalties-Yards	4-41	4-20
Possession Time	12:49	23:11
Third-Down Conversions	1 of 3	5 of 7
Fourth-Down Conversions	1 of 1	1 of 1

Covington

#### Alcoa

/ 1004		soungten					
Rushing Tyson, K'vaughn Russell, Walker Sankey, Ahmauud Jones Jr, Roy	No. Gain Loss         Net         TD         Lg         Avg           5         42         0         42         0         12         8.4           9         45         8         37         0         12         4.1           4         31         0         31         1         10         7.8           4         28         6         22         0         21         5.5	RushingNo. Gain LossNetTDLgAvgLomax, Brock158516690144.6Hayes, Marcus8565510226.4Winfrey, Caleb13514470133.6Scott, Andrew2909074.5					
Passing	C-A-I Yds TD Long Sack	Passing C-A-I Yds TD Long Sack					
Russell, Walker	4-4-0 48 1 18 2	Lomax, Brock 2-2-0 37 1 29 1					
Jones Jr, Roy	0-0-0 0 0 1						
ReceivingNo. YardsTDLongSankey, Ahmauud340118Canfield, C.1808							
Punting No. Yds Avg Long In20 TB Punting No. Yds Avg Long In20							
Punt Returns	No. Yards TD Long	Punt Returns No. Yards TD Long					
Kick Returns	No. Yards TD Long	Kick Returns No. Yards TD Long					
Sankey, Ahmauud							
Armstrong Jr	1 13 0 13						
Tackles	UA-A Total Sacks TFL	Tackles UA-A Total Sacks TFL					
Blankenship, T.	5-4 9 0 1	Scott, Andrew 3-3 6 0 2					
Mitchell, S.	3-5 8 0 0	Hall, S. 5-0 5 1 1					
Boyd, Tyler	5-2 7 0 0	Dyson, Breshun 3-2 5 0 0					
Tollett, Caden	3-4 7 0 0	McGarity, J. 3-0 3 0 0					
<u>Otr</u> Time	Scoring Play	V-H					
1st 02:29	ALCOA - Sankey, Ahmauud 10 yd run						
2nd 10:24	COVING - Page, Cordarius 29 yd pass from Lomax, E						
3rd 07:22	ALCOA - Sankey, Ahmauud 13 yd pass from Russell,	Walker (Rankin, Zeke kick), 10-62 4:38 14 - 7					

# Play-by-Play Summary (4th quarter) Alcoa vs Covington (Dec.01, 2018 at Cookeville, Tenn.)

1-G Alcoa C 1-G Alcoa C	2 Hayes, Marcus rush for loss of 2 yards to the ALCOA4 (Tollett, Caden).	
2-G Alcoa C	· · · · ·	
1-G Alcoa C	3 Cook, Arbrey kick attempt good. Covington 14, Alcoa 14	
1-G Coving		
i oʻoving	16 plays, 80 yards, 8:01	
ALCOA drive start	Cook, Arbrey kickoff 58 yards to the ALCOA2, Armstrong Jr return 53 yards to the COVING45 (Dyson, Breshun; Hayes, Marcus).	
ALCOA drive start 1-10 Coving 45	Jones Jr, Roy rush for 11 yards to the COVING34, 1ST DOWN ALCOA, out-of-bounds (Dyson, Breshun).	R14
1-10 Coving 34 2-9 Coving 33	Jones Jr, Roy rush for 1 yard to the COVING33 (Winfrey, Caleb; Thompson-Mason). Russell, Walker rush for 2 yards to the COVING31 (Dyson, Breshun).	
3-7 Coving 31	Sankey, Ahmauud rush for 7 yards to the COVING24, 1ST DOWN ALCOA, out-of-bounds (McGarity, J.).	R15
1-10 Coving 24 2-12 Coving 26	Russell, Walker rush for loss of 2 yards to the COVING26 (Burton, Lareko). Russell, Walker pass incomplete to Canfield, C	
3-12 Coving 26 4-12 Coving 26	Russell, Walker pass incomplete to Sankey, Ahmauud. Russell, Walker pass incomplete to Boyd, Tyler. <i>8 plays, 19 yards, 3:30</i>	
COVINGTON drive		
1-10 Coving		
2-5 Coving		R19
1-10 Coving 2-11 Coving		
3-12 Coving		
4-10 Coving		
-	5 plays, 15 yards, 2:50	
ALCOA drive start		
1-10 Alcoa 20 2-9 Alcoa 21	Rodriquez, K. rush for 1 yard to the ALCOA21 (Burton, Lareko). Tyson, K'vaughn rush for 8 yards to the ALCOA29 (McGarity, J.).	
3-1 Alcoa 29	Rodriquez, K. rush for 2 yards to the ALCOA31, 1ST DOWN ALCOA (Winfrey, Caleb; Jackett, Blake).	R16
1-10 Alcoa 31 2-5 Alcoa 36	Sankey, Ahmauud rush for 5 yards to the ALCOA36 (Jackett, Blake). Russell, Walker rush for 11 yards to the ALCOA47, 1ST DOWN ALCOA (Tyus, Josh).	R17
1-10 Alcoa 47 2-8 Alcoa 49	Sankey, Ahmauud rush for 2 yards to the ALCOA49 (Hall, S.). Russell, Walker pass complete to Boyd, Tyler for 12 yards to the COVING39, 1ST DOWN ALCOA	P18
20 /1000 //	(Fayne, Jalen).	1.10
1-10 Coving 39	PENALTY ALCOA false start 5 yards to the COVING44.	
1-15 Coving 44	Timeout Covington, clock 01:45.	
1-15 Coving 44	Russell, Walker pass incomplete to Canfield, C	
2-15 Coving 44 3-2 Coving 31	Sankey, Ahmauud rush for 13 yards to the COVING31, out-of-bounds (Burton, Lareko). Tyson, K'vaughn rush for 6 yards to the COVING25, 1ST DOWN ALCOA (McGarity, J.;Thompson-Mason).	R19
1-10 Coving 25	Tyson, K'vaughn rush for 3 yards to the COVING22 (Hall, S.; Thompson-Mason).	
2-7 Coving 22	Timeout Alcoa, clock 01:11.	
2-7 Coving 22	Russell, Walker pass incomplete to Tyson, K'vaughn (Burton, Lareko).	
3-7 Coving 22	Sankey, Ahmauud rush for 2 yards to the COVING20, out-of-bounds (McGarity, J.), PENALTY ALCOA holding (Malik, Hall) 10 yards to the COVING30.	
3-15 Coving 30	3rd and 15. Timeout Covington, clock 00, 52	
3-15 Coving 30 3-15 Coving 30	Timeout Covington, clock 00:53. Russell, Walker rush for 8 yards to the COVING22 (Fayne, Kylan;Tyus, Josh).	
4-7 Coving 22	Timeout Alcoa, clock 00:43.	
4-7 Coving 22	PENALTY COVING encroachment 5 yards to the COVING17.	
4-2 Coving 17	Russell, Walker rush for 6 yards to the COVING11, 1ST DOWN ALCOA (Dyson, Breshun).	R20
1-10 Coving 11	Russell, Walker rush for 10 yards to the COVING1, 1ST DOWN ALCOA (Hall, S.; McGarity, J.).	R21
1-G Coving 01	Russell, Walker rush for 1 yard to the COVINGO, TOUCHDOWN, clock 00:16.	
1-G Coving 03	Rankin, Zeke kick attempt good.	
	Alcoa 21, Covington 14 17 plays, 80 yards, 4:45	
	Rankin, Zeke kickoff 38 yards to the COVING22, Page, Cordarius return 8 yards to the	
	COVING30 (Reynolds, D.).	
COVINGTON drive		
1-10 Coving		
2-10 Coving	End of game, clock 00:00.	
	2 plays, minus 7 yards, 0:16	
	FINAL SCORE: Alcoa 21, Covington 14	

# Play-by-Play Summary (4th quarter) Alcoa vs Covington (Dec.01, 2018 at Cookeville, Tenn.)

		Time		1st D	owns	5	Convers	sions			
Quarter Summary	Score	Poss	R	Р	Х	Т	3rd	4th	Rushing	Passing	Penalties
Alcoa	7	08:15	7	1	0	8	3-5	1-2	19-97	1-6-0-12	2-15
Covington	7	03:45	1	0	0	1	0-1	0-0	8-10	0-1-0-0	1-5

# Quickie Statistics (4th quarter) Alcoa vs Covington (Dec.01, 2018 at Cookeville, Tenn.)

	ALCOA	COVING
Score	21	14
FIRST DOWNS	21	19
RUSHES-YARDS (NET)	43-237	49-190
PASSING YDS (NET)	60	37
Passes Att-Comp-Int	10-5-0	3-2-0
TOTAL OFFENSE PLAYS-YARDS	53-297	52-227
Fumble Returns-Yards	0-0	0-0
Punt Returns-Yards	0-0	0-0
Kickoff Returns-Yards	3-83	1-8
Interception Returns-Yards	0-0	0-0
Punts (Number-Avg)	0-0.0	1-59.0
Fumbles-Lost	1-1	2-1
Penalties-Yards	6-56	5-25
Possession Time	21:04	26:56
Third-Down Conversions	4 of 8	5 of 8
Fourth-Down Conversions	2 of 3	1 of 1

#### Alcoa

Alcoa         Rushing       No. Gain Loss       Net       TD       Lg       Avg         Russell, Walker       16       83       10       73       1       12       4.6         Sankey, Ahmauud       9       60       0       60       1       13       6.7         Tyson, K'vaughn       8       59       0       59       0       12       7.4         Jones Jr, Roy       6       40       6       34       0       21       5.7         Passing       C-A-I       Yds       TD       Long       Sack       Russell, Walker       5-10-0       60       1       18       2         Jones Jr, Roy       0-0-0       0       0       0       1       18       2	Rushing         No. Gain Loss         Net         TD         Lg         Avg           Lomax, Brock         20         101         24         77         1         14         3.8           Hayes, Marcus         10         61         7         54         0         22         5.4           Winfrey, Caleb         14         51         5         46         0         13         3.3           Scott, Andrew         2         9         0         9         0         7         4.5           Passing         C-A-I         Yds         TD         Long         Sack           Lomax, Brock         2-3-0         37         1         29         2
ReceivingNo.YardsTDLongSankey, Ahmauud340118Boyd, Tyler112012Canfield, C.1808	Receiving No. Yards TD Long Page, Cordarius 1 29 1 29 McGarity, J. 1 8 0 8
Punting No. Yds Avg Long In20 TB	PuntingNo.YdsAvgLongIn20TBLomax, Brock15959.05901
Punt Returns No. Yards TD Long	Punt Returns No. Yards TD Long
<u>Kick Returns No. Yards TD Long</u> Armstrong Jr 2 66 0 53 Sankey, Ahmauud 1 17 0 17	<u>Kick Returns No. Yards TD Long</u> Page, Cordarius 1 8 0 8
TacklesUA-ATotalSacksTFLBlankenship, T.6-41002Mitchell, S.4-61001Boyd, Tyler6-2800Tollett, Caden4-4801	TacklesUA-ATotalSacksTFLDyson, Breshun6-3900McGarity, J.6-2800Hall, S.6-2811Burton, Lareko4-2602
QtrTimeScoring Play1st02:29ALCOA - Sankey, Ahmauud 10 yd run2nd10:24COVING - Page, Cordarius 29 yd pass from Lomax,3rd07:22ALCOA - Sankey, Ahmauud 13 yd pass from Russell4th11:21COVING - Lomax, Brock 4 yd run (Coc 00:1600:16ALCOA - Russell, Walker 1 yd run (Rat	Brock (Cook, Arbrey kick), 9-80 4:05       7 - 7         Walker (Rankin, Zeke kick), 10-62 4:38       14 - 7         ik, Arbrey kick), 16-80 8:01       14 - 14

# Quickie Statistics (Final) Alcoa vs Covington (Dec.01, 2018 at Cookeville, Tenn.)

	ALCOA	COVING
Score	21	14
FIRST DOWNS	21	19
RUSHES-YARDS (NET)	43-237	49-190
PASSING YDS (NET)	60	37
Passes Att-Comp-Int	10-5-0	3-2-0
TOTAL OFFENSE PLAYS-YARDS	53-297	52-227
Fumble Returns-Yards	0-0	0-0
Punt Returns-Yards	0-0	0-0
Kickoff Returns-Yards	3-83	1-8
Interception Returns-Yards	0-0	0-0
Punts (Number-Avg)	0-0.0	1-59.0
Fumbles-Lost	1-1	2-1
Penalties-Yards	6-56	5-25
Possession Time	21:04	26:56
Third-Down Conversions	4 of 8	5 of 8
Fourth-Down Conversions	2 of 3	1 of 1
Red-Zone Scores-Chances	3-3	1-1

Alcoa         Rushing       No. Gain Loss       Net       TD       Lg       Avg         Russell, Walker       16       83       10       73       1       12       4.4         Sankey, Ahmauud       9       60       0       60       1       13       6.5         Tyson, K'vaughn       8       59       0       59       0       12       7.4         Jones Jr, Roy       6       40       6       34       0       21       5.5         Passing       C-A-I       Yds       TD       Long       Sacl	Lomax, Brock2010124771143.8Hayes, Marcus10617540225.4Winfrey, Caleb14515460133.3Scott, Andrew2909074.5						
	2 Lomax, Brock 2-3-0 37 1 29 2						
ReceivingNo. YardsTDLongReceivingNo. YardsTDLongSankey, Ahmauud340118Page, Cordarius129129Boyd, Tyler112012McGarity, J.1808Canfield, C.1808							
PuntingNo.YdsAvgLongIn20TBPuntingNo.YdsAvgLongIn20Lomax, Brock159590							
Punt Returns No. Yards TD Long	Punt Returns No. Yards TD Long						
Kick ReturnsNo. YardsTDLongArmstrong Jr266053Sankey, Ahmauud117017							
Tackles UA-A Total Sacks TFL	Tackles UA-A Total Sacks TFL						
Blankenship, T. 6-4 10 0 2	Dyson, Breshun 6-3 9 0 0						
Mitchell, S. 4-6 10 0 1	McGarity, J. 6-2 8 0 0						
Boyd, Tyler 6-2 8 0 0	Hall, S. 6-2 8 1 1						
Tollett, Caden 4-4 8 0 1	Burton, Lareko 4-2 6 0 2						
Otr Time Scoring Play	V-H						
1st 02:29 ALCOA - Sankey, Ahmauud 10 yd ru							
2nd 10:24 COVING - Page, Cordarius 29 yd pass from Lomax, Brock (Cook, Arbrey kick), 9-80 4:05 7 - 7							
3rd 07:22 ALCOA - Sankey, Ahmauud 13 yd pass from Rus							
4th 11:21 COVING - Lomax, Brock 4 yd run (C							
00:16 ALCOA - Russell, Walker 1 yd run (F	tankin, Zeke kick), 17-80 4:45 21 - 14						

#### 2017 Class 3A State Football Playoffs

November 3 - November 30, 2017





#### Notes:

All times are local time. In the first and second rounds the higher seeded team shall be the host school. In the third round and semifinals in odd-numbered years the top team in each bracket shall be the host team. If two teams from the same region meet in the third round, the team seeded higher in the region standings shall host.

#### Scoring Summary (Final) The Automated ScoreBook Covington vs Alcoa (Nov 30, 2017 at Cookeville, Tenn.)

Covington (13-2) vs. Alcoa (13-2) Date: Nov 30, 2017 • Site: Cookeville, Tenn. • Stadium: Tucker Stadium Attendance:

Score by Quarters	1	2	3	4	Total
Covington	7	0	7	6	20
Alcoa	7	10	0	14	31

Otr Time	Scoring Play	V-H
1st 06:37	' ALCOA - Tyson, K'vaughn 16 yd run (Rankin, Zeke kick), 5-66 1:48	0 - 7
00:32	2 COVING - Winfrey, Tyrese 50 yd pass from Lomax, Sterling (Cook, Arbrey kick), 7-78 1:32	7 - 7
2nd 06:45	ALCOA - Rankin, Zeke 20 yd field goal, 13-72 5:47	7 - 10
02:59	ALCOA - Russell, Walker 1 yd run (Rankin, Zeke kick), 4-52 1:45	7 - 17
3rd 09:18	COVING - Page, Cordarius 1 yd run (Cook, Arbrey kick), 7-72 2:42	14 - 17
4th 09:16	ALCOA - Rodriquez, K. 0 yd fumble recovery (Rankin, Zeke kick)	14 - 24
02:13	ALCOA - Rodriquez, K. 2 yd run (Rankin, Zeke kick), 1-2 0:05	14 - 31
00:00	COVING - Scott, Andrew 10 yd pass from Lomax, Sterling, 8-83 2:13	20 - 31

Kickoff time: 3:07 pm • End of Game: 5:34 pm • Total elapsed time: 2:27 Officials: Referee: Randel Hodge; Umpire: Traye Townsend; Linesman: Ryan Oler; Line judge: Brandon Brewer; Back judge: Paul Barger; Field judge: Zachary Lawson; Side judge: Rich. Davidson; Center judge: Hamilton/Dicken; Temperature: 59 • Wind: W 2 • Weather: Cloudy Offensive MVP: Russell Walker, Alcoa Defensive MVP: Kareem Rodriguez, Alcoa

## Team Statistics (Final) The Automated ScoreBook Covington vs Alcoa (Nov 30, 2017 at Cookeville, Tenn.)

	COVING	ALCOA
FIRST DOWNS	15	18
Rushing	9	12
Passing	4	6
Penalty	2	0
NET YARDS RUSHING	175	207
Rushing Attempts	43	44
Average Per Rush	4.1	4.7
Rushing Touchdowns	1	3
Yards Gained Rushing	195	214
Yards Lost Rushing	20	7
NET YARDS PASSING	123	123
Completions-Attempts-Int	6-16-2	8-14-0
Average Per Attempt	7.7	8.8
Average Per Completion	20.5	15.4
Passing Touchdowns	2	0
TOTAL OFFENSE YARDS	298	330
Total offense plays	59	58
Average Gain Per Play	5.1	5.7
Fumbles: Number-Lost	1-1	1-1
Penalties: Number-Yards	6-31	4-49
PUNTS-YARDS	3-101	2-65
Average Yards Per Punt	33.7	32.5
Net Yards Per Punt	33.7	32.5
Inside 20	0	32.5 0
50+ Yards		0
	0	-
Touchbacks	0	0
	•	0
KICKOFFS-YARDS	3-114	6-322
Average Yards Per Kickoff	38.0	53.7
Net Yards Per Kickoff	27.3	39.2
Touchbacks	1	0
Punt returns: Number-Yards-TD	0-0-0	0-0-0
Average Per Return	0.0	0.0
Kickoff returns: Number-Yds-TD	5-87-0	2-7-0
Average Per Return	17.4	3.5
Interceptions: Number-Yds-TD	0-0-0	2-40-0
Fumble Returns: Number-Yds-TD	0-0-0	0-0-1
Miscellaneous Yards	0	0
Possession Time	22:18	25:42
1st Quarter	5:00	7:00
2nd Quarter	4:09	7:51
3rd Quarter	6:30	5:30
4th Quarter	6:39	5:21
Third-Down Conversions	4 of 11	5 of 10
Fourth-Down Conversions	1 of 4	0 of 2
Red-Zone Scores-Chances	2-2	4-6
Touchdowns	2-2	3-6
Field goals	0-2	1-6
Sacks By: Number-Yards	0-0	1-4
PAT Kicks	2-2	4-4
Field Goals	0-0	1-1
Points off turnovers	0	14

#### Individual Statistics (Final) The Automated ScoreBook Covington vs Alcoa (Nov 30, 2017 at Cookeville, Tenn.)

#### Covington

#### Alcoa

Rushing Gant, Ke'shan Page, Cordarius Mason, Jamal Lomax, Sterling <u>Booker, Quentin</u> Totals	No. Gain LossNetTDLgAvg1710512930465.516534491123.13220220177.351147091.42404032.043195201751464.1	RushingNo. Gain LossNetTDLgAvgMcCord, Jalen14760760185.4Russell, Walker1460060184.3Tyson, K'vaughn8414371164.6Rodriquez, K.5360361167.2Warwick, Jack212-101-0.5Johnson, D.101-100-1.0Totals4421472073184.7
Passing Lomax, Sterling Totals	C-A-IYdsTDLongSack6-16-212325016-16-21232501	PassingC-A-IYdsTDLongSackRussell, Walker8-14-01230450Totals8-14-01230450
Receiving Winfrey, Tyrese Page, Cordarius Scott, Andrew Totals	No. YardsTDLong310615027061101106123250	ReceivingNo.YardsTDLongBoyd, Tyler219010Johnson, D.2704Canfield, C.145045Armstrong Jr128028Woody, Cameron113013Sankey, Ahmauud111011Totals8123045
<u>Punting</u> Lomax, Sterling Totals	No.YdsAvgLongIn20TB310133.74300310133.74300	PuntingNo.YdsAvgLongIn20TBRankin, Zeke26532.53400Totals26532.53400
Returns Booker, Quentin Winfrey, Tyrese Totals	Punt       Kickoff       Intercept         No       Yds       Lg       No       Yds       Lg       No       Yds       Lg         0       0       0       4       75       26       0       0       0         0       0       0       1       12       12       0       0       0         0       0       0       5       87       26       0       0       0	Punt         Kickoff         Intercept           Returns         No Yds         Lg No Yds         Lg No Yds         Lg No Yds         Lg           Woody, Cameron         0         0         0         0         0         1         26         26           Sankey, Ahmauud         0         0         0         1         -1         0         0         0         0           Blankenship, T.         0         0         0         0         0         1         14         14           Totals         0         0         0         2         7         8         2         40         26
Field goals	<u> Otr Time Dist Result</u>	Field goalsQtrTimeDistResultRankin, Zeke2nd06:4520 yardsGood
<u>Kickoffs</u> Cook, Arbrey	No. YardsAvgTBOB311438.010	KickoffsNo. YardsAvgTBOBRankin, Zeke632253.701
<u>All-purpose</u> Winfrey, Tyrese Gant, Ke'shan Booker, Quentin Page, Cordarius	RunRcvKRPRIRTotal0106120011893000934075007949700056	All-purposeRunRcvKRPRIRTotalMcCord, Jalen7600076Russell, Walker6000060Canfield, C.0450045Woody, Cameron01302639

FUMBLES: Covington-Gant, Ke'shan 1-1. Alcoa-Tyson, K'vaughn 1-1.

#### Defensive Statistics (Final) The Automated ScoreBook Covington vs Alcoa (Nov 30, 2017 at Cookeville, Tenn.)

# Covington	Solo	Ast	Total S	Sacks-Yds	TFL-Yds	FF	FR-Yds	Int-Yds	BrUp	Blks	QBH
7 Booker, Quentin	13	2	15	-	-	-	-	-	2	-	-
5 Winfrey, Caleb	9	4	13	-	1.0-2	1	-	-	-	-	-
63 Lewis, Octavius	5	3	8	-	1.0-1	-	-	-	-	-	1
21 Olden, Jameron	4	1	5	-	-	-	-	-	3	-	-
10 Hall, S.	2	3	5	-	-	-	-	-	-	-	-
23 McGarity, J.	3	0	3	-	-	-	1-0	-	-	-	-
45 Mason, John	2	1	3	-	-	-	-	-	-	-	-
22 Dyson, Breshun	1	2	3	-	-	-	-	-	-	-	-
20 Scott, Andrew	1	1	2	-	1.0-3	-	-	-	-	-	1
3 Gant, Ke'shan	1	0	1	-	-	-	-	-	-	-	-
19 Richards, F.	1	0	1	-	-	-	-	-	-	-	-
56 Fayne, Kylan	1	0	1	-	-	-	-	-	-	-	-
4 Dotson, Donovan	0	1	1	-	-	-	-	-	-	-	-
Totals	43	18	61	0.0-0	3.0-6	1	1-0	0-0	5	0	2
# Alcoa	Solo			Sacks-Yds	TFL-Yds	FF	FR-Yds	Int-Yds	BrUp	Blks	QBH
23 Warwick, Jack	Solo 6	Ast 5	11	-	-	FF -	FR-Yds -	Int-Yds 1-14	BrUp 1	Blks -	<u>QBH</u>
23 Warwick, Jack 40 Maples, Davis	6 3	5 4		Sacks-Yds - 0.5-2	TFL-Yds - 0.5-2	FF - -	-		BrUp 1 -	Blks -	<u>QBH</u> - 3
<ul><li>23 Warwick, Jack</li><li>40 Maples, Davis</li><li>6 Rodriquez, K.</li></ul>	6	5 4 1	11	-	-	FF - -	FR-Yds - - 1-0		BrUp 1 -	Blks - -	-
<ul><li>23 Warwick, Jack</li><li>40 Maples, Davis</li><li>6 Rodriquez, K.</li><li>21 Woody, Tristan</li></ul>	6 3	5 4 1 2	11 7	-	- 0.5-2 - -	FF - - -	-		BrUp 1 - -	BIks - - -	- 3 -
<ul> <li>23 Warwick, Jack</li> <li>40 Maples, Davis</li> <li>6 Rodriquez, K.</li> <li>21 Woody, Tristan</li> <li>98 Carroll, Grey</li> </ul>	6 3 5 4 4	5 4 1 2 2	11 7 6 6	-	-	FF - - - -	-		BrUp 1 - - -	Blks - - - -	-
<ul> <li>23 Warwick, Jack</li> <li>40 Maples, Davis</li> <li>6 Rodriquez, K.</li> <li>21 Woody, Tristan</li> <li>98 Carroll, Grey</li> <li>9 Johnson, D.</li> </ul>	6 3 5 4	5 4 1 2 2 0	11 7 6 6 5	- 0.5-2 - - -	- 0.5-2 - - 1.0-3 -	FF - - - - -	-		BrUp 1 - - - -	Blks - - - - -	- 3 -
<ul> <li>23 Warwick, Jack</li> <li>40 Maples, Davis</li> <li>6 Rodriquez, K.</li> <li>21 Woody, Tristan</li> <li>98 Carroll, Grey</li> <li>9 Johnson, D.</li> <li>44 Ray, Landon</li> </ul>	6 3 5 4 4	5 4 1 2 2 0 3	11 7 6 6	-	- 0.5-2 - -	FF - - - - - - -	-		BrUp 1 - - - - - -	Blks - - - - - - -	- 3 -
<ul> <li>23 Warwick, Jack</li> <li>40 Maples, Davis</li> <li>6 Rodriquez, K.</li> <li>21 Woody, Tristan</li> <li>98 Carroll, Grey</li> <li>9 Johnson, D.</li> <li>44 Ray, Landon</li> <li>30 Mitchell, S.</li> </ul>	6 3 5 4 4 5 1 3	5 4 1 2 2 0 3 0	11 7 6 6 5 4 3	- 0.5-2 - - -	- 0.5-2 - - 1.0-3 -	FF - - - - - - - - - - - - -	-		BrUp 1 - - - - - - - - - - - -	Blks - - - - - - - - - - - -	- 3 -
<ul> <li>23 Warwick, Jack</li> <li>40 Maples, Davis</li> <li>6 Rodriquez, K.</li> <li>21 Woody, Tristan</li> <li>98 Carroll, Grey</li> <li>9 Johnson, D.</li> <li>44 Ray, Landon</li> <li>30 Mitchell, S.</li> <li>12 Cox, Isaiah</li> </ul>	6 3 5 4 4 5 1	5 4 1 2 2 0 3	11 7 6 6 5 4	- 0.5-2 - - -	- 0.5-2 - - 1.0-3 -	FF - - - - - - - - - - - - -	-		BrUp 1 - - - - - - - - - - - - - - - - - -	Blks 	- 3 -
<ul> <li>23 Warwick, Jack</li> <li>40 Maples, Davis</li> <li>6 Rodriquez, K.</li> <li>21 Woody, Tristan</li> <li>98 Carroll, Grey</li> <li>9 Johnson, D.</li> <li>44 Ray, Landon</li> <li>30 Mitchell, S.</li> <li>12 Cox, Isaiah</li> <li>4 Woody, Cameron</li> </ul>	6 3 5 4 4 5 1 3	5 4 1 2 2 0 3 0 1 2	11 7 6 6 5 4 3	- 0.5-2 - - -	- 0.5-2 - - 1.0-3 -	FF - - - - - - - - - - - - - - - - - -	-		BrUp 1 - - - - - - - - - - - - - - - - - -	Blks - - - - - - - - - - - - -	- 3 -
<ul> <li>23 Warwick, Jack</li> <li>40 Maples, Davis</li> <li>6 Rodriquez, K.</li> <li>21 Woody, Tristan</li> <li>98 Carroll, Grey</li> <li>9 Johnson, D.</li> <li>44 Ray, Landon</li> <li>30 Mitchell, S.</li> <li>12 Cox, Isaiah</li> <li>4 Woody, Cameron</li> <li>60 Robinson, J.</li> </ul>	6 3 5 4 4 5 1 3 2 1 1	5 4 1 2 2 0 3 0 1 2 0	11 7 6 6 5 4 3 3 3 3 1	- 0.5-2 - - -	- 0.5-2 - - 1.0-3 -	FF - - - - - - - - - - - - - - - - - -	-	1-14 - - - - - - - - - -	BrUp 1 - - - - - - - - - - - - - - - - - -	Blks - - - - - - - - - - - - -	- 3 -
<ul> <li>23 Warwick, Jack</li> <li>40 Maples, Davis</li> <li>6 Rodriquez, K.</li> <li>21 Woody, Tristan</li> <li>98 Carroll, Grey</li> <li>9 Johnson, D.</li> <li>44 Ray, Landon</li> <li>30 Mitchell, S.</li> <li>12 Cox, Isaiah</li> <li>4 Woody, Cameron</li> <li>60 Robinson, J.</li> <li>20 Boyd, Tyler</li> </ul>	6 3 5 4 4 5 1 3 2 1	5 4 1 2 2 0 3 0 1 2	11 7 6 6 5 4 3 3 3 3	- 0.5-2 - - -	- 0.5-2 - - 1.0-3 -	FF 	-	1-14 - - - - - - - - - -	BrUp 1 - - - - - - - - - - - - - - - - - -	Blks 	- 3 -
<ul> <li>23 Warwick, Jack</li> <li>40 Maples, Davis</li> <li>6 Rodriquez, K.</li> <li>21 Woody, Tristan</li> <li>98 Carroll, Grey</li> <li>9 Johnson, D.</li> <li>44 Ray, Landon</li> <li>30 Mitchell, S.</li> <li>12 Cox, Isaiah</li> <li>4 Woody, Cameron</li> <li>60 Robinson, J.</li> </ul>	6 3 5 4 4 5 1 3 2 1 1	5 4 1 2 2 0 3 0 1 2 0	11 7 6 6 5 4 3 3 3 3 1	- 0.5-2 - - -	- 0.5-2 - - 1.0-3 -	FF - - - - - - - - - - - - - - - - - -	-	1-14 - - - - - - - - - -		Blks - - - - - - - - - - - - - - - - - - -	- 3 -

## Drive Chart (By Team) (Final) The Automated ScoreBook Covington vs Alcoa (Nov 30, 2017 at Cookeville, Tenn.)

				Started		1		e Ended		Consum	ned
Team	Qtr	Spot	Time	Obtai	ned	Spot	Time	How lost		PI - Yds	TOP
COVING	1st	A43	09:55	Punt		A34	08:25	Downs		4 - 9	1:30
COVING		C31	06:37	Kicko	ff	C30	04:39	Punt		3 - (1)	1:58
COVING		C22	02:04	Punt		A00	00:32	*TOUCHDC		7 - 78	1:32
COVING	2nd	C20	06:45	Kicko		A49	04:44	Interceptic	n	5 - 31	2:01
COVING		C06	02:59	Kicko		C28	00:51	Punt		8 - 22	2:08
COVING	3rd	C28	12:00	Kicko		A00	09:18	*TOUCHDC	WN	7 - 72	2:42.
COVING		C32	06:54	Fumb		C43	03:06	Punt		6 - 11	3:48
COVING	4th	C14	09:24	Down		C00	09:16	Fumble		1 - (14)	0:08
COVING		C17	09:16	Kicko		C48	06:13	Interceptic	on	6 - 31	3:03
COVING		C02	03:33	Down		C02	02:18	Downs		4 - 0	1:15
COVING		C17	02:13	Kicko	ff	A00	00:00	*TOUCHDC	WN	8 - 83	2:13 .
				1st	2nd	3rd	l 4th	n 1st	2nd	4	
Covi	ngton			Qtr	Qtr	Qtr			Hal		
		ssessio	<u> </u>		04:09	06:3			13:0		
		onvers		1-3	1-2	2-3			2-6		
		eld posi		C36	C13	C30			C18		
		onvers		0-1	0-0	0-0			1-3		
4010		Unvers	10113	0-1	0-0	0-0	1-5	0-1	1-0	5 1-4	
			Drive	Started				e Ended		Consum	ned
Team	Qtr	Spot	Time	Started Obtai	ned	Spot	Time	e Ended How lost		PI - Yds	TOP
Team ALCOA	Qtr 1st	A06	Time 12:00			A12	Time 09:55	How lost Punt		PI - Yds 3 - 6	TOP 2:05
ALCOA ALCOA		A06 A34	Time 12:00 08:25	Obtai	ff	A12 C00	Time 09:55 06:37	How lost	) WN	PI - Yds 3 - 6 5 - 66	TOP 2:05 1:48.
ALCOA		A06 A34 A27	Time 12:00 08:25 04:39	Obtai Kicko	ff	A12 C00 A44	Time 09:55 06:37 02:04	How lost Punt *TOUCHDC Punt		PI - Yds 3 - 6 5 - 66 6 - 17	TOP 2:05
ALCOA ALCOA		A06 A34 A27 A25	Time 12:00 08:25 04:39 00:32	Obtai Kicko Down	ff IS	A12 C00 A44 C03	Time 09:55 06:37 02:04 06:45	How lost Punt *TOUCHDC Punt *FIELD GO	AL	PI - Yds 3 - 6 5 - 66 6 - 17 13 - 72	TOP 2:05 1:48 2:35 5:47.
ALCOA ALCOA ALCOA		A06 A34 A27	Time 12:00 08:25 04:39	Obtai Kicko Down Punt Kicko	ff IS	A12 C00 A44	Time 09:55 06:37 02:04	How lost Punt *TOUCHDC Punt	AL	PI - Yds 3 - 6 5 - 66 6 - 17 13 - 72 4 - 52	TOP 2:05 1:48 2:35
ALCOA ALCOA ALCOA ALCOA	1st	A06 A34 A27 A25 A48 A46	Time 12:00 08:25 04:39 00:32	Obtai Kicko Down Punt Kicko	ff IS ff	A12 C00 A44 C03 C00 A47	Time 09:55 06:37 02:04 06:45	How lost Punt *TOUCHDC Punt *FIELD GO	AL )WN	PI - Yds 3 - 6 5 - 66 6 - 17 13 - 72	TOP 2:05 1:48. 2:35 5:47. 1:45. 0:51
ALCOA ALCOA ALCOA ALCOA ALCOA	1st	A06 A34 A27 A25 A48	Time 12:00 08:25 04:39 00:32 04:44	Obtai Kicko Down Punt Kicko Intero	ff is ff ception	A12 C00 A44 C03 C00	Time09:5506:3702:0406:4502:59	How lost Punt *TOUCHDC Punt *FIELD GO *TOUCHDC	AL )WN	PI - Yds 3 - 6 5 - 66 6 - 17 13 - 72 4 - 52	TOP 2:05 1:48. 2:35 5:47. 1:45.
ALCOA ALCOA ALCOA ALCOA ALCOA	1st 2nd	A06 A34 A27 A25 A48 A46	Time 12:00 08:25 04:39 00:32 04:44 00:51	Obtai Kicko Down Punt Kicko Intero Punt	ff is ff ception	A12 C00 A44 C03 C00 A47	Time09:5506:3702:0406:4502:5900:00	How lost Punt *TOUCHDC Punt *FIELD GO, *TOUCHDC End of half	AL )WN	PI - Yds 3 - 6 5 - 66 6 - 17 13 - 72 4 - 52 2 - 1	TOP 2:05 1:48. 2:35 5:47. 1:45. 0:51
ALCOA ALCOA ALCOA ALCOA ALCOA ALCOA	1st 2nd	A06 A34 A27 A25 A48 A46 A32	Time 12:00 08:25 04:39 00:32 04:44 00:51 09:18	Obtai Kicko Down Punt Kicko Intero Punt Kicko	ff is ff ception ff	A12 C00 A44 C03 C00 A47 C32	Time09:5506:3702:0406:4502:5900:0006:54	How lost Punt *TOUCHDC Punt *FIELD GO. *TOUCHDC End of half Fumble	AL DWN	PI - Yds 3 - 6 5 - 66 6 - 17 13 - 72 4 - 52 2 - 1 8 - 36	TOP 2:05 1:48 2:35 5:47 1:45 0:51 2:24
ALCOA ALCOA ALCOA ALCOA ALCOA ALCOA ALCOA	1st 2nd 3rd	A06 A34 A27 A25 A48 A46 A32 A25	Time 12:00 08:25 04:39 00:32 04:44 00:51 09:18 03:06	Obtai Kicko Down Punt Kicko Intero Punt Kicko Punt Fumb	ff is ff ception ff	A12 C00 A44 C03 C00 A47 C32 C14	Time           09:55           06:37           02:04           06:45           02:59           00:00           06:54           09:24	How lost Punt *TOUCHDC Punt *FIELD GO *TOUCHDC End of half Fumble Downs	AL DWN	PI - Yds 3 - 6 5 - 66 6 - 17 13 - 72 4 - 52 2 - 1 8 - 36 11 - 61	TOP 2:05 1:48 2:35 5:47 1:45 0:51 2:24 5:42
ALCOA ALCOA ALCOA ALCOA ALCOA ALCOA ALCOA ALCOA	1st 2nd 3rd	A06 A34 A27 A25 A48 A46 A32 A25 C00	Time 12:00 08:25 04:39 00:32 04:44 00:51 09:18 03:06 09:16	Obtai Kicko Down Punt Kicko Intero Punt Kicko Punt Fumb	ff is ff ception ff ile ception	A12 C00 A44 C03 C00 A47 C32 C14 C00	Time         09:55         06:37         02:04         06:45         02:59         00:00         06:54         09:24         09:16	How lost Punt *TOUCHDC Punt *FIELD GO *TOUCHDC End of half Fumble Downs *TOUCHDC	AL OWN	PI - Yds 3 - 6 5 - 66 6 - 17 13 - 72 4 - 52 2 - 1 8 - 36 11 - 61 0 - 0	TOP 2:05 1:48. 2:35 5:47. 1:45. 0:51 2:24 5:42. 0:00
ALCOA ALCOA ALCOA ALCOA ALCOA ALCOA ALCOA ALCOA ALCOA	1st 2nd 3rd	A06 A34 A27 A25 A48 A46 A32 A25 C00 C34	Time           12:00           08:25           04:39           00:32           04:44           00:51           09:18           03:06           09:16           06:13	Obtai Kicko Down Punt Kicko Intero Punt Kicko Punt Fumb	ff is ff ception ff ile ception	A12 C00 A44 C03 C00 A47 C32 C14 C00 C02	Time           09:55           06:37           02:04           06:45           02:59           00:00           06:54           09:24           09:16           03:33	How lost Punt *TOUCHDC Punt *FIELD GO *TOUCHDC End of half Fumble Downs *TOUCHDC Downs	AL OWN	PI - Yds 3 - 6 5 - 66 6 - 17 13 - 72 4 - 52 2 - 1 8 - 36 11 - 61 0 - 0 6 - 32	TOP 2:05 1:48. 2:35 5:47. 1:45. 0:51 2:24 5:42. 0:00 2:40.
ALCOA ALCOA ALCOA ALCOA ALCOA ALCOA ALCOA ALCOA ALCOA	1st 2nd 3rd	A06 A34 A27 A25 A48 A46 A32 A25 C00 C34	Time           12:00           08:25           04:39           00:32           04:44           00:51           09:18           03:06           09:16           06:13	Obtai Kicko Down Punt Kicko Intero Punt Kicko Punt Fumb	ff is ff ception ff ile ception	A12 C00 A44 C03 C00 A47 C32 C14 C00 C02	Time           09:55           06:37           02:04           06:45           02:59           00:00           06:54           09:24           09:16           03:33           02:13	How lost Punt *TOUCHDC Punt *FIELD GO, *TOUCHDC End of half Fumble Downs *TOUCHDC Downs *TOUCHDC	AL OWN	PI - Yds 3 - 6 5 - 66 6 - 17 13 - 72 4 - 52 2 - 1 8 - 36 11 - 61 0 - 0 6 - 32 1 - 2	TOP 2:05 1:48. 2:35 5:47. 1:45. 0:51 2:24 5:42. 0:00 2:40.
ALCOA ALCOA ALCOA ALCOA ALCOA ALCOA ALCOA ALCOA ALCOA	1st 2nd 3rd 4th a	A06 A34 A27 A25 A48 A46 A32 A25 C00 C34 C02	Time 12:00 08:25 04:39 00:32 04:44 00:51 09:18 03:06 09:16 06:13 02:18	Obtai Kicko Down Punt Kicko Punt Kicko Punt Fumb Intero Down	ff ception ff ception ff ception is 2nd Qtr	A12 C00 A44 C03 C00 A47 C32 C14 C00 C02 C00 3rd Qtr	Time 09:55 06:37 02:04 06:45 02:59 00:00 06:54 09:24 09:16 03:33 02:13	How lost Punt *TOUCHDC Punt *FIELD GO *TOUCHDC End of half Fumble Downs *TOUCHDC Downs *TOUCHDC 1st Half	AL OWN OWN OWN 2nd Hal	PI - Yds 3 - 6 5 - 66 6 - 17 13 - 72 4 - 52 2 - 1 8 - 36 11 - 61 0 - 0 6 - 32 1 - 2 d f Total	TOP 2:05 1:48. 2:35 5:47. 1:45. 0:51 2:24 5:42. 0:00 2:40.
ALCOA ALCOA ALCOA ALCOA ALCOA ALCOA ALCOA ALCOA ALCOA	1st 2nd 3rd 4th a	A06 A34 A27 A25 A48 A46 A32 A25 C00 C34	Time 12:00 08:25 04:39 00:32 04:44 00:51 09:18 03:06 09:16 06:13 02:18	Obtai Kicko Down Punt Kicko Intero Punt Kicko Punt Fumb Intero Down	ff ff ception ff ole ception is 2nd Qtr 07:51	A12 C00 A44 C03 C00 A47 C32 C14 C00 C02 C00 3rd Qtr 05:3	Time           09:55           06:37           02:04           06:45           02:59           00:00           06:54           09:24           09:16           03:33           02:13           4th           0tr           0	How lost Punt *TOUCHDC Punt *FIELD GO, *TOUCHDC End of half Fumble Downs *TOUCHDC Downs *TOUCHDC Downs *TOUCHDC 1 14:51	AL OWN OWN OWN 2nd Hal 10:5	$\begin{array}{rrrrrrrrrrrrrrrrrrrrrrrrrrrrrrrrrrrr$	TOP 2:05 1:48. 2:35 5:47. 1:45. 0:51 2:24 5:42. 0:00 2:40.
ALCOA ALCOA ALCOA ALCOA ALCOA ALCOA ALCOA ALCOA ALCOA ALCOA ALCOA ALCOA	1st 2nd 3rd 4th a of pos	A06 A34 A27 A25 A48 A46 A32 A25 C00 C34 C02 Ssession	Time           12:00           08:25           04:39           00:32           04:44           00:51           09:18           03:06           09:16           06:13           02:18	Obtai Kicko Down Punt Kicko Intero Punt Kicko Punt Fumb Intero Down 1st Otr )7:00 1-3	ff ff ception ff ole ception is 2nd Qtr 07:51 2-3	A12 C00 A44 C03 C00 A47 C32 C14 C00 C02 C00 3rd <u>Otr</u> 05:3 1-1	Time           09:55           06:37           02:04           06:45           02:59           00:00           06:54           09:24           09:16           03:33           02:13           4th           Otr           0           05:2           1-3	How lost Punt *TOUCHDC Punt *FIELD GO, *TOUCHDC End of half Fumble Downs *TOUCHDC Downs *TOUCHDC Downs *TOUCHDC 1 1st Half 1 14:51 3-6	AL OWN OWN 2nd Hal 10:5 2-4	PI       Yds         3       -         5       -         6       -         13       -         13       -         4       -         2       -         8       -         11       -         0       -         6       -         11       -         0       -         12       -         13       -         2       -         1       -         0       -         0       -         1       -         2       -         1       -         2       -         1       -         0       -         1       -         2       -         1       -         2       -         1       -         2       -         1       -         2       -         1       -         2       -         2       -         1       -	TOP 2:05 1:48. 2:35 5:47. 1:45. 0:51 2:24 5:42. 0:00 2:40.
ALCOA ALCOA ALCOA ALCOA ALCOA ALCOA ALCOA ALCOA ALCOA ALCOA ALCOA ALCOA	1st 2nd 3rd 4th a of pos	A06 A34 A27 A25 A48 A46 A32 A25 C00 C34 C02	Time           12:00           08:25           04:39           00:32           04:44           00:51           09:18           03:06           09:16           06:13           02:18	Obtai Kicko Down Punt Kicko Intero Punt Kicko Punt Fumb Intero Down	ff ception ff ole ception is 2nd Qtr 07:51 2-3 A47	A12 C00 A44 C03 C00 A47 C32 C14 C00 C02 C00 3rd Qtr 05:3	Time           09:55           06:37           02:04           06:45           02:59           00:00           06:54           09:16           03:33           02:13           4th           Other           0           05:2           1-3           0           0	How lost Punt *TOUCHDC Punt *FIELD GO, *TOUCHDC End of half Fumble Downs *TOUCHDC Downs *TOUCHDC Downs *TOUCHDC 1 st Half 1 14:51 3-6 A31	AL WN F WN 2nd Hal 10:5 2-4 C45	$\begin{array}{rrrrrrrrrrrrrrrrrrrrrrrrrrrrrrrrrrrr$	TOP 2:05 1:48. 2:35 5:47. 1:45. 0:51 2:24 5:42. 0:00 2:40.
ALCOA ALCOA ALCOA ALCOA ALCOA ALCOA ALCOA ALCOA ALCOA ALCOA ALCOA	1st 2nd 3rd 4th a of pos	A06 A34 A27 A25 A48 A46 A32 A25 C00 C34 C02	Time           12:00           08:25           04:39           00:32           04:44           00:51           09:18           03:06           09:16           06:13           02:18	Obtai Kicko Down Punt Kicko Intero Punt Kicko Punt Fumb Intero Down	ff ff ception ff ole ception is 2nd Qtr 07:51	A12 C00 A44 C03 C00 A47 C32 C14 C00 C02 C00 3rd Qtr 05:3	Time           09:55           06:37           02:04           06:45           02:59           00:00           06:54           09:24           09:16           03:33           02:13           4th           0tr           0	How lost Punt *TOUCHDC Punt *FIELD GO, *TOUCHDC End of half Fumble Downs *TOUCHDC Downs *TOUCHDC Downs *TOUCHDC 1 14:51	AL OWN OWN OWN 2nd Hal 10:5	$\begin{array}{rrrrrrrrrrrrrrrrrrrrrrrrrrrrrrrrrrrr$	TOP 2:05 1:48. 2:35 5:47. 1:45. 0:51 2:24 5:42. 0:00 2:40.
ALCOA ALCOA ALCOA ALCOA ALCOA ALCOA ALCOA ALCOA ALCOA ALCOA ALCOA ALCOA ALCOA	1st 2nd 3rd 4th a of pos down c age fie	A06 A34 A27 A25 A48 A46 A32 A25 C00 C34 C02 Ssession	Time 12:00 08:25 04:39 00:32 04:44 00:51 09:18 03:06 09:16 06:13 02:18	Obtai Kicko Down Punt Kicko Intero Punt Kicko Punt Fumb Intero Down 1st Otr )7:00 1-3	ff ff ception ff ole ception is 2nd Qtr 07:51 2-3	A12 C00 A44 C03 C00 A47 C32 C14 C00 C02 C00 3rd <u>Otr</u> 05:3 1-1	Time           09:55           06:37           02:04           06:45           02:59           00:00           06:54           09:24           09:16           03:33           02:13           4th           Otract           0         05:2           1-3           6         C18	How lost Punt *TOUCHDC Punt *FIELD GO, *TOUCHDC End of half Fumble Downs *TOUCHDC Downs *TOUCHDC Downs *TOUCHDC 1 st Half 1 14:51 3-6 A31	AL OWN OWN 2nd Hal 10:5 2-4	$\begin{array}{rrrrrrrrrrrrrrrrrrrrrrrrrrrrrrrrrrrr$	TOP 2:05 1:48. 2:35 5:47. 1:45. 0:51 2:24 5:42. 0:00 2:40.

# Drive Chart (By Quarter) (Final) The Automated ScoreBook Covington vs Alcoa (Nov 30, 2017 at Cookeville, Tenn.)

			Drive St	arted		Drive	e Ended	Consum	led
Team	Qtr	Spot	Time	Obtained	Spot	Time	How lost	PI - Yds	TOP
ALCOA	1st	A06	12:00	Kickoff	A12	09:55	Punt	3 - 6	2:05
COVING		A43	09:55	Punt	A34	08:25	Downs	4 - 9	1:30
ALCOA		A34	08:25	Downs	C00	06:37	*TOUCHDOWN	5 - 66	1:48.
COVING		C31	06:37	Kickoff	C30	04:39	Punt	3 - (1)	1:58
ALCOA		A27	04:39	Punt	A44	02:04	Punt	6 - 17	2:35
COVING		C22	02:04	Punt	A00	00:32	*TOUCHDOWN	7 - 78	1:32
ALCOA		A25	00:32	Kickoff	C03	06:45	*FIELD GOAL	13 - 72	5:47.
COVING	2nd	C20	06:45	Kickoff	A49	04:44	Interception	5 - 31	2:01
ALCOA		A48	04:44	Interception	C00	02:59	*TOUCHDOWN	4 - 52	1:45.
COVING		C06	02:59	Kickoff	C28	00:51	Punt	8 - 22	2:08
ALCOA		A46	00:51	Punt	A47	00:00	End of half	2 - 1	0:51
COVING	3rd	C28	12:00	Kickoff	A00	09:18	*TOUCHDOWN	7 - 72	2:42.
ALCOA		A32	09:18	Kickoff	C32	06:54	Fumble	8 - 36	2:24
COVING		C32	06:54	Fumble	C43	03:06	Punt	6 - 11	3:48
ALCOA		A25	03:06	Punt	C14	09:24	Downs	11 - 61	5:42.
COVING	4th	C14	09:24	Downs	C00	09:16	Fumble	1 - (14)	0:08
ALCOA		C00	09:16	Fumble	C00	09:16	*TOUCHDOWN	0 - 0	0:00
COVING		C17	09:16	Kickoff	C48	06:13	Interception	6 - 31	3:03
ALCOA		C34	06:13	Interception	C02	03:33	Downs	6 - 32	2:40.
COVING		C02	03:33	Downs	C02	02:18	Downs	4 - 0	1:15
ALCOA		C02	02:18	Downs	C00	02:13	*TOUCHDOWN	1 - 2	0:05.
COVING		C17	02:13	Kickoff	A00	00:00	*TOUCHDOWN	8 - 83	2:13.

## Play-by-Play Summary (1st quarter) Covington vs Alcoa (Nov 30, 2017 at Cookeville, Tenn.)

Covinaton wins toss	1, 23, 63; Covington 11, 75, 70, 26	
	defers choice & defend south goal	
1-10 Coving 40	Start of 1st quarter, clock 12:00. Cook, Arbrey kickoff 53 yards to the ALCOA7, Sankey, Ahmauud return -1 yards to the	
	ALCOA6 (Richards, F.).	
1-10 Alcoa 06		
2-7 Alcoa 09		
3-3 Alcoa 13 4-4 Alcoa 12	5	
4-4 Alcoa 12	3 plays, 6 yards, 2:05	
COVINGTON drive		
1-10 Alcoa 43	Lomax, Sterling pass incomplete to Winfrey, Tyrese.	
2-10 Alcoa 43 3-3 Alcoa 36	Page, Cordarius rush for 7 yards to the ALCOA36. Gant, Ke'shan rush for 2 yards to the ALCOA34 (Warwick, Jack; Maples, Davis).	
4-1 Alcoa 34	Lomax, Sterling rush for no gain to the ALCOA34 (Maples, Davis).	
	4 plays, 9 yards, 1:30	
ALCOA drive start a		D1
1-10 Alcoa 34	4 Russell, Walker pass complete to Sankey, Ahmauud for 11 yards to the ALCOA45, 1ST DOWN ALCOA, out-of-bounds (Hall, S.).	P1
1-10 Alcoa 45		
2-1 Coving		P2
	(Olden, Jameron).	
1-10 Coving 1-5 Coving	5	R3
1-10 Coving		
1-G Coving	03 Rankin, Zeke kick attempt good.	
	Alcoa 7, Covington 0	
	<i>5 plays, 66 yards, 1:48</i> Rankin, Zeke kickoff 55 yards to the COVING5, Booker, Quentin return 26 yards to the	
	COVING31 (Rodriquez, K.).	
COVINGTON drive	start at 06:37.	
1-10 Coving 31	Lomax, Sterling rush for 1 yard to the COVING32 (Maples, Davis).	
2-9 Coving 32 3-10 Coving 31	Page, Cordarius rush for loss of 1 yard to the COVING31, PENALTY COVING holding declined. PENALTY COVING false start (Chumley, Tucker) 5 yards to the COVING26.	
3-15 Coving 26	Gant, Ke'shan rush for 4 yards to the COVING30 (Ray, Landon).	
4-11 Coving 30	Lomax, Sterling punt 43 yards to the ALCOA27, out-of-bounds.	
	3 plays, minus 1 yard, 1:58	
ALCOA drive start a		
1-10 Alcoa 2 2-10 Alcoa 2		
3-10 Alcoa 2		P5
	ALCOA, out-of-bounds (Olden, Jameron).	
1-10 Alcoa 40		
2-8 Alcoa 42 3-6 Alcoa 44		
4-6 Alcoa 44	, , , , , , , , , , , , , , , , , , , ,	
	6 plays, 17 yards, 2:35	
COVINGTON drive		
1-10 Coving 22 2-10 Coving 22	Lomax, Sterling pass incomplete to Page, Cordarius. Lomax, Sterling pass incomplete to Page, Cordarius, QB hurry by Maples, Davis.	
3-10 Coving 22	Page, Cordarius rush for 12 yards to the COVING34, 1ST DOWN COVING, out-of-bounds	R1
0 10 00111g 22	(Johnson, D.).	
1-10 Coving 34	Gant, Ke'shan rush for 3 yards to the COVING37 (Carroll, Grey), PENALTY ALCOA face mask	
1.0 Couring 40	(Ray, Landon) 5 yards to the COVING42.	
1-2 Coving 42 1-2 Coving 42	1st and 2. Gant, Ke'shan rush for 7 yards to the COVING49, 1ST DOWN COVING, out-of-bounds (Johnson,	R2
1 2 00 Vilig 42	D.).	112
1-10 Coving 49	Lomax, Sterling pass complete to Page, Cordarius for 1 yard to the 50 yardline	
	(Rodriquez, K.).	
-	Lomax, Sterling pass complete to Winfrey, Tyrese for 50 yards to the ALCOA0, 1ST DOWN	P3
2-9 Coving 50		
2-9 Coving 50	COVING, TOUCHDOWN, clock 00:32. nalty on defense enforced on kickoff	
2-9 Coving 50	COVING, TOUCHDOWN, clock 00:32. <i>nalty on defense enforced on kickoff</i> Cook, Arbrey kick attempt good.	
2-9 Coving 50 Pass interference per 1-G Alcoa 03	nalty on defense enforced on kickoff Cook, Arbrey kick attempt good. Alcoa 7, Covington 7	
2-9 Coving 50 Pass interference per	nalty on defense enforced on kickoff Cook, Arbrey kick attempt good.	

1-10 Alcoa 25 Russell, Walker pass complete to Johnson, D. for 4 yards to the ALCOA29 (Olden, Jameron).

# Play-by-Play Summary (1st quarter) Covington vs Alcoa (Nov 30, 2017 at Cookeville, Tenn.)

END OF 1st QUARTER: Alcoa 7, Covington 7											
		Time		1st D	owns	5	Conve	rsions			
Quarter Summary	Score	Poss	R	Ρ	Х	Т	3rd	4th	Rushing	Passing	Penalties
Covington	7	05:00	2	1	0	3	1-3	0-1	9-35	2-5-0-51	2-10
Alcoa	7	07:00	2	3	0	5	1-3	0-0	10-51	4-5-0-37	2-20

#### Quickie Statistics (1st quarter) Covington vs Alcoa (Nov 30, 2017 at Cookeville, Tenn.)

		COVING	ALCOA
	Score	7	7
	FIRST DOWNS	3	5
	RUSHES-YARDS (NET)	9-35	10-51
	PASSING YDS (NET)	51	37
	Passes Att-Comp-Int	5-2-0	5-4-0
	TOTAL OFFENSE PLAYS-YAR		15-88
	Fumble Returns-Yards	0-0	0-0
	Punt Returns-Yards	0-0	0-0
	Kickoff Returns-Yards	1-26	11
	Interception Returns-Yards	0-0	0-0
	Punts (Number-Avg)	1-43.0	2-32.5
	Fumbles-Lost	0-0	0-0
	Penalties-Yards	2-10	2-20
	Possession Time	05:00	07:00
	Third-Down Conversions	1 of 3	1 of 3
	Fourth-Down Conversions	0 of 1	0 of 0
		0 01 1	
Covington		Alcoa	
Rushing	No. Gain Loss Net TD Lg Avg	Rushing	No. Gain Loss Net TD Lg Avg
Page, Cordarius	3 19 1 18 0 12 6.0	Rodriquez, K.	2 25 0 25 0 16 12.5
Gant, Ke'shan	4 16 0 16 0 7 4.0	Tyson, K'vaughn	2 18 0 18 1 16 9.0
Lomax, Sterling	2 1 0 1 0 1 0.5	McCord, Jalen	5 9 0 9 0 4 1.8
0		Johnson, D.	1 0 1 -1 0 0 -1.0
Passing	C-A-I Yds TD Long Sack	Passing	<u>C-A-I Yds TD Long Sack</u> 4-5-0 37 0 13 0
Lomax, Sterling	2-5-0 51 1 50 0	Russell, Walker	4-5-0 37 0 13 0
Receiving	No. Yards TD Long	Receiving	No. Yards TD Long
Winfrey, Tyrese	1 50 1 50	Woody, Cameron	<u>No. Yards ID Long</u> 1 13 0 13
Page, Cordarius	1 1 0 1	Sankey, Ahmauud	
rage, cordanas		Boyd, Tyler	1 9 0 9
		Johnson, D.	1 4 0 4
Punting	No. Yds Avg Long In20 TB	Punting	No. Yds Avg Long In20 TB
Lomax, Sterling	1 43 43.0 43 0 0	Rankin, Zeke	2 65 32.5 34 0 0
Punt Returns	No. Yards TD Long	Punt Returns	No. Yards TD Long
Kick Returns	No. Yards TD Long	Kick Returns	No. Yards TD Long
Booker, Quentin	<u>1 26 0 26</u>	Sankey, Ahmauud	
Dooker, Quertin	1 20 0 20	Samey, Amnadaa	
Tackles	UA-A Total Sacks TFL	Tackles	UA-A Total Sacks TFL
Booker, Quentin	3-0 3 0.0 0.0	Maples, Davis	2-1 3 0.0 0.0
Olden, Jameron	3-0 3 0.0 0.0	Johnson, D.	2-0 2 0.0 0.0
Winfrey, Caleb	1-2 3 0.0 0.0	Rodriquez, K.	2-0 2 0.0 0.0
Lewis, Octavius	2-0 2 0.0 1.0	Carroll, Grey	1-0 1 0.0 0.0
		-	
<u>Qtr Time</u>	Scoring Play	and the Take Litely F	V-H
1st 06:37	ALCOA - Tyson, K'vaughn 16 yd run (Ra		
00:32	COVING - Winfrey, Tyrese 50 yd pass from Lomax, Ste	епппу (Соок, Агргеу кіск), 7	78 1:32 7 - 7

# Play-by-Play Summary (2nd quarter) Covington vs Alcoa (Nov 30, 2017 at Cookeville, Tenn.)

		Alcoa 29 Alcoa 29	Start of 2nd Russell, Wa ALCOA (Bod	alker pass	s con	nplete t		mst	trong J	r for 28	yards to the	COVING43, 1S	T DOWN	P6
		Coving 43 Coving 41	Tyson, K'va Russell, Wa	aughn rus alker pass	sh foi s inco	r 2 yaro omplete	e to (	Cant	field, C	. (Booke	Vinfrey, Caleb er, Quentin).			
	8-8	Coving 41 Coving 31	Russell, Wa	alker pass	s con	nplete t	to Bo	oyd,	Tyler	for 10 ya	ards to the Co II, S.;Mason,		DOWN ALCOA.	Ρ7
2	2-2	Coving 23	Tyson, K'va	aughn rus	sh foi	r 5 yard	ds to	b the	e COVII	NG18, 1	ST DOWN AL	COA (McGarity	, J.).	R8
		Coving 18 Coving 10									oker, Quentir T DOWN ALC	ו). OA (Mason, Jo	hn).	R9
		Coving 06 Coving 03									is, Octavius; IG6 (Scott, Ai	Scott, Andrew) adrew)		
3	8-G (	Coving 06	Russell, Wa	alker pass	s con	nplete t	o Jo	hns	on, D.	for 3 ya	rds to the CO	VING3 (Winfre	ey, Caleb).	
4	-G	Coving 03	Rankin, Zel	<u>ke fiela g</u>	joal a				ovingte		06:45.			
			Donkin Zol		f E 4 y	13	play	15, T	72 yard	ls, 5:47		turn 16 vorde	to the	
			COVING20				o the	ecc	JVING4	, вооке	r, Quentin re	turn 16 yards i	to the	
			t at 06:45.											
1-10 2-4			nt, Ke'shan r nt, Ke'shan r									Cox, Isaiah).		R4
2-4 1-10											Jack; Ray, La			Κ4
		ng 32 Lor	nax, Sterling	pass inc	omp	lete to	Winf	frey,	, Tyres	e (Johns	son, D.), PEN	ALTY ALCOA pa	ass	X5
1-10	Covir											ING, NO PLAY. Isaiah;Warwicl	<i>(</i>	
1-10	COVII	Jac		10311101	5 90	103 10	the <i>i</i>	ALC.	0,47,	001-01-0			<b>x</b> ,	
2-5	Alcoa		nax, Sterling ds to the AL									arwick, Jack re	turn 14	
		5			Sant,				5	s, 2:01	5, Davis.			
		start at O					- 0-			6 A 🗖				D10
1	-10	Alcoa 48	(Booker, Q		s con	nplete t	10 Ca	antie	eld, C.	for 45 y	ards to the C	OVING7, 1ST [	DOWN ALCOA	P10
1	-G	Coving 07	Russell, Wa	alker rust							ker, Quentin)			
		Coving 03					s to f	the	COVIN	G1 (Boo	ker, Quentin)	l.		
		Coving 01 Coving 01	Timeout Alo Russell, Wa				to th	he C	OVING	GO, TOUC	CHDOWN, clo	ck 02:59.		
		Coving 03	Rankin, Zel			pt good	1.							
									ovingto					
			Rankin, Zel	ke kickof	f 58 '					<i>s, 1:45</i> 2, Booke	r, Quentin re	turn 10 yards i	to the	
			COVING12	(Mitchell	, S.),	, PENAL						the COVING6,		
		drive star	COVING ba t at 02:59.	II on CO	VING	6.								
1-10			ge, Cordarius	rush for	3 ya	ards to	the (	cov	/ING9(	(Boyd, T	yler).			
2-7		ng 09 Ga	nt, Ke'shan r	ush for 7	' yard	ds to th	e CC	OVIN	NG16, 1	1ST DOV	ŴN ĆOVING (	Warwick, Jack	).	R6
1-10 2-13			nt, Ke'shan r								bounds (lobr	nson, D.), QB ł		
2-15	COVII	-	Maples, Davi		7 90	103 10		001	111022	, out-or-		130H, D.), QD I	lany	
3-4		5	, ·		,							6 (Rodriquez, K	).	R7
1-10 2-10		0	nax, Sterling nax, Sterling											
3-10		0	neout Coving				Gam	ι, κ	5 511011		K, JACK).			
3-10		ng 28 Lor	nax, Sterling	pass inc	omp	lete to								
4-10	Covir	ng 28 Lor	nax, Sterling	punt 26	yarc					it-of-bou <i>s, 2:08</i>	unds.			
ALCOA	drive	start at O	D:51.			0	olay.	3, 22	z yaru.	5, 2.00				
		Alcoa 46	Rodriquez,											
2	2-10	Alcoa 46	End of half,			5	o the	e Al	COA47	(Winfre	y, Caleb; Boo	ker, Quentin).		
			End of han,			2			1 yard,					
				END C	F 2r	nd QUA	RTE	R:	Alcoa	17, Cov	rington 7			
				Time		1st Dov	vns		Conve	rsions				
		ter Summar		Poss	R	P 2	Х	Т	3rd	4th	Rushing	Passing	Penalties	
	Covi Alco	ngton a		04:09 07:51	3 2			4 5	1-2 2-3	0-0 0-0	9-39 12-35	0-4-1-0 4-5-0-86	1-6 1-14	

#### Quickie Statistics (Halftime) Covington vs Alcoa (Nov 30, 2017 at Cookeville, Tenn.)

		COVING	ALCOA
	Score	7	17
	FIRST DOWNS	7	10
	RUSHES-YARDS (NET)	18-74	22-86
	PASSING YDS (NET)	51	123
	Passes Att-Comp-Int	9-2-1	10-8-0
	TOTAL OFFENSE PLAYS-YAR	DS 27-125	32-209
	Fumble Returns-Yards	0-0	0-0
	Punt Returns-Yards	0-0	0-0
	Kickoff Returns-Yards	3-52	11
	Interception Returns-Yards	0-0	1-14
	Punts (Number-Avg)	2-34.5	2-32.5
	Fumbles-Lost	0-0	0-0
	Penalties-Yards	3-16	3-34
	Possession Time	09:09	14:51
	Third-Down Conversions	2 of 5	3 of 6
	Fourth-Down Conversions	0 of 1	0 of 0
Covington		Alcoa	
Rushing	No. Gain Loss Net TD Lg Avg	Rushing	No. Gain Loss Net TD Lg Avg
Gant, Ke'shan	9 35 3 32 0 7 3.6	Tyson, K'vaughn	6 29 3 26 1 16 4.3
Page, Cordarius	6 33 1 32 0 12 5.3	Russell, Walker	6 26 0 26 1 8 4.3
Lomax, Sterling	3 10 0 10 0 9 3.3	Rodriquez, K.	3 25 0 25 0 16 8.3
0		McCord, Jalen	6 10 0 10 0 4 1.7
Passing	C-A-I Yds TD Long Sack	Passing	C-A-I Yds TD Long Sack
Lomax, Sterling	2-9-1 51 1 50 0	Russell, Walker	8-10-0 123 0 45 0
Receiving	No. Yards TD Long	Receiving	No. Yards TD Long
Winfrey, Tyrese	1 50 1 50	Boyd, Tyler	2 19 0 10
Page, Cordarius	1 1 0 1	Johnson, D.	2 7 0 4
5		Canfield, C.	1 45 0 45
		Armstrong Jr	1 28 0 28
Punting	No. Yds Avg Long In20 TB	Punting	No. Yds Avg Long In20 TB
Lomax, Sterling	2 69 34.5 43 0 0	Rankin, Zeke	2 65 32.5 34 0 0
Punt Returns	No. Yards TD Long	Punt Returns	No. Yards TD Long
Kick Returns	No. Yards TD Long	Kick Returns	No. Yards TD Long
Booker, Quentin	<u>No. Yards TD Long</u> 3 52 0 26	Sankey, Ahmauud	No. Yards ID Long
Booker, Quertin	5 52 5 25	Samey, Aimadaa	
Tackles	UA-A Total Sacks TFL	Tackles	UA-A Total Sacks TFL
Booker, Quentin	8-1 9 0.0 0.0	Warwick, Jack	2-3 5 0.0 0.0
Winfrey, Caleb	3-3 6 0.0 0.0	Rodriquez, K.	3-0 3 0.0 0.0
Olden, Jameron	3-0 3 0.0 0.0	Johnson, D.	3-0 3 0.0 0.0
Lewis, Octavius	2-1 3 0.0 1.0	Maples, Davis	2-1 3 0.0 0.0
<u>Qtr</u> Time	Scoring Play		V-H
1st 06:37	ALCOA - Tyson, K'vaughn 16 yd run (Ra	ankin, Zeke kick), 5-6	
00:32	COVING - Winfrey, Tyrese 50 yd pass from Lomax, Ste		
2nd 06:45	ALCOA - Rankin, Zeke 20 yd field goal,	13-72 5:47	7 - 10
02.59	ALCOA - Russell Walker 1 vd run (Rank	(in 7ekekick) 4-52	1.45 7 - 17

02:59 ALCOA - Russell, Walker 1 yd run (Rankin, Zeke kick), 4-52 1:45 7 - 17

# Play-by-Play Summary (3rd quarter) Covington vs Alcoa (Nov 30, 2017 at Cookeville, Tenn.)

Start of 3rd quarter, clock 12:00. 3-9 Alcoa 47 ALCOA ball on ALCOA40.	
Rankin, Zeke kickoff 55 yards to the COVING5, Booker, Quentin return 23 yards to the COVING28 (Woody, Cameron; Warwick, Jack). COVINGTON drive start at 12:00.	
1-10 Coving 28 Page, Cordarius rush for no gain to the COVING28 (Carroll, Grey; Ray, Landon). 2-10 Coving 28 Gant, Ke'shan rush for 46 yards to the ALCOA26, 1ST DOWN COVING (Rodriquez, K.).	R8
<ul> <li>1-10 Alcoa 26 Gant, Ke'shan rush for 6 yards to the ALCOA20 (Carroll, Grey).</li> <li>2-4 Alcoa 20 Lomax, Sterling pass complete to Winfrey, Tyrese for 15 yards to the ALCOA5, 1ST DOWN COVING (Johnson, D.).</li> </ul>	P9
1-GAlcoa 05Page, Cordarius rush for 3 yards to the ALCOA2, out-of-bounds (Johnson, D.).2-GAlcoa 02Gant, Ke'shan rush for 1 yard to the ALCOA1 (Warwick, Jack).3-GAlcoa 01Page, Cordarius rush for 1 yard to the ALCOA0, TOUCHDOWN, clock 09:18.	
1-G Alcoa 03 Cook, Arbrey kick attempt good.	
Alcoa 17, Covington 14	
<i>7 plays, 72 yards, 2:42</i> Cook, Arbrey kickoff 36 yards to the ALCOA24, Blankenship, T. return 8 yards to the ALCOA32 (Dyson, Breshun).	
ALCOA drive start at 09:18.	
<ul> <li>1-10 Alcoa 32 McCord, Jalen rush for 6 yards to the ALCOA38 (Lewis, Octavius).</li> <li>2-4 Alcoa 38 Russell, Walker rush for 6 yards to the ALCOA44, 1ST DOWN ALCOA, out-of-bounds (W Caleb).</li> </ul>	/infrey, R11
1-10 Alcoa 44 Russell, Walker pass incomplete to Canfield, C. (Olden, Jameron), QB hurry by Lewis, Octavius.	
<ul> <li>2-10 Alcoa 44 Tyson, K'vaughn rush for 12 yards to the COVING44, 1ST DOWN ALCOA (Olden, Jamero 1-10 Coving 44 McCord, Jalen rush for 9 yards to the COVING35 (Booker, Quentin; Lewis, Octavius).</li> <li>2-1 Coving 35 Russell, Walker pass incomplete to Johnson, D. (Olden, Jameron).</li> </ul>	on). R12
<ul> <li>3-1 Coving 35 Russell, Walker rush for 4 yards to the COVING31, 1ST DOWN ALCOA (Winfrey, Caleb).</li> <li>1-10 Coving 31 Tyson, K'vaughn rush for 2 yards to the COVING29, fumble forced by Winfrey, Caleb, fu</li> <li>by Tyson, K'vaughn recovered by COVING McGarity, J. at COVING32.</li> <li><i>8 plays, 36 yards, 2:24</i></li> </ul>	
COVINGTON drive start at 06:54.	
1-10 Coving 32 Gant, Ke'shan rush for 4 yards to the COVING36 (Warwick, Jack).	
<ul> <li>2-6 Coving 36 Gant, Ke'shan rush for 1 yard to the COVING37 (Maples, Davis; Carroll, Grey).</li> <li>3-5 Coving 37 Lomax, Sterling pass complete to Page, Cordarius for 6 yards to the COVING43, 1ST DOWN COVING (Rodriguez, K.; Woody, Tristan).</li> </ul>	I P10
<ul> <li>1-10 Coving 43 Page, Cordarius rush for loss of 3 yards to the COVING40 (Carroll, Grey).</li> <li>2-13 Coving 40 Lomax, Sterling rush for 1 yard to the COVING41 (Maples, Davis).</li> <li>3-12 Coving 41 Page, Cordarius rush for 2 yards to the COVING43 (Mitchell, S.).</li> </ul>	
4-10 Coving 43 Lomax, Sterling punt 32 yards to the ALCOA25, fair catch by Boyd, Tyler. 6 plays, 11 yards, 3:48	
ALCOA drive start at 03:06.	
1-10 Alcoa 25 McCord, Jalen rush for 18 yards to the ALCOA43, 1ST DOWN ALCOA (Hall, S.;Olden, Jal	
1-10 Alcoa 43 McCord, Jalen rush for 13 yards to the COVING44, 1ST DOWN ALCOA (Dotson, Donoval Caleb).	n; Winfrey, R15
1-10 Coving 44 Rodriquez, K. rush for 9 yards to the COVING35 (Booker, Quentin). 2-1 Coving 35 Russell, Walker rush for 3 yards to the COVING32, 1ST DOWN ALCOA (Winfrey, Caleb).	. R16
<ul> <li>2-1 Coving 35 Russell, Walker rush for 3 yards to the COVING32, 1ST DOWN ALCOA (Winfrey, Caleb).</li> <li>1-10 Coving 32 Warwick, Jack rush for loss of 2 yards to the COVING34 (Winfrey, Caleb).</li> <li>2-12 Coving 34 McCord, Jalen rush for 7 yards to the COVING27 (Dyson, Breshun; Lewis, Octavius).</li> </ul>	K I O
END OF 3rd QUARTER: Alcoa 17, Covington 14	
Time 1st Downs Conversions	

		Time		1st Downs		Conversions					
Quarter Summary	Score	Poss	R	Ρ	Х	Т	3rd	4th	Rushing	Passing	Penalties
Covington	7	06:30	1	2	0	3	2-3	0-0	11-62	2-2-0-21	0-0
Alcoa	0	05:30	6	0	0	6	1-1	0-0	12-84	0-2-0-0	0-0

#### Quickie Statistics (3rd quarter) Covington vs Alcoa (Nov 30, 2017 at Cookeville, Tenn.)

	COVING ALCOA
Score	14 17
FIRST DOWNS	10 16
RUSHES-YARDS (NET)	29-136 34-170
PASSING YDS (NET)	72 123
Passes Att-Comp-Int	11-4-1 12-8-0
TOTAL OFFENSE PLAYS-YARI	
Fumble Returns-Yards	0-0 0-0
Punt Returns-Yards	0-0 0-0
Kickoff Returns-Yards	4-75 2-7
Interception Returns-Yards Punts (Number-Avg)	0-0 1-14 3-33.7 2-32.5
Fumbles-Lost	0-0 1-1
Penalties-Yards	3-16 3-34
Possession Time	15:39 20:21
Third-Down Conversions	4 of 8 4 of 7
Fourth-Down Conversions	0 of 1 0 of 0
Covington	Alcoa
Rushing No. Gain Loss Net TD Lg Avg	Rushing No. Gain Loss Net TD Lg Avg
Gant, Ke'shan 14 93 3 90 0 46 6.4	McCord, Jalen 11 63 0 63 0 18 5.7
Page, Cordarius 11 39 4 35 1 12 3.2	Russell, Walker 9 39 0 39 1 8 4.3
Lomax, Sterling 4 11 0 11 0 9 2.8	Tyson, K'vaughn 8 41 4 37 1 16 4.6 Rodriguez, K. 4 34 0 34 0 16 8.5
	Rodriquez, K. 4 34 0 34 0 16 8.5
Passing C-A-I Yds TD Long Sack	Passing C-A-I Yds TD Long Sack
Lomax, Sterling 4-11-1 72 1 50 0	Russell, Walker 8-12-0 123 0 45 0
Receiving No. Yards TD Long	Receiving No. Yards TD Long
Winfrey, Tyrese265150Page, Cordarius2706	Boyd, Tyler219010Johnson, D.2704
Page, coruanus 2 7 0 0	Canfield, C. 1 45 0 45
	Armstrong Jr 1 28 0 28
Punting No. Yds Avg Long In20 TB	Punting No. Yds Avg Long In20 TB
Lomax, Sterling 3 101 33.7 43 0 0	Rankin, Zeke         2         65         32.5         34         0         0
Punt Returns No. Yards TD Long	Punt Returns No. Yards TD Long
Punt Returns No. Yards TD Long	Fullt Returns No. Tarus TD Long
Kick Returns No. Yards TD Long	Kick Returns No. Yards TD Long
Booker, Quentin 4 75 0 26	Blankenship, T. 1 8 0 8
	Sankey, Ahmauud 1 -1 0 0
TacklesUA-ATotalSacksTFLWinfrey, Caleb8-4120.01.0	TacklesUA-ATotalSacksTFLWarwick, Jack4-480.00.0
Booker, Quentin 9-2 11 0.0 0.0	Johnson, D. 5-0 5 0.0 0.0
Lewis, Octavius 3-3 6 0.0 1.0	Rodriguez, K. 4-1 5 0.0 0.0
Olden, Jameron 4-1 5 0.0 0.0	Carroll, Grey 3-2 5 0.0 1.0
Qtr Time Scoring Play	V-H
1st 06:37 ALCOA - Tyson, K'vaughn 16 yd run (Ra	
00: 32 COVING - Winfrey, Tyrese 50 yd pass from Lomax, Ster 2nd 06: 45 ALCOA - Rankin, Zeke 20 yd field goal,	
2nd 06:45 ALCOA - Rankin, Zeke 20 yd field goal, 02:59 ALCOA - Russell, Walker 1 yd run (Rank	
3rd 09:18 COVING - Page, Cordarius 1 yd run (Cor	

# Play-by-Play Summary (4th quarter) Covington vs Alcoa (Nov 30, 2017 at Cookeville, Tenn.)

3-5 Coving 27 Start of 4th quarter, clock 12:00.	
3-5 Coving 27 Russell, Walker rush for 5 yards to the COVING22, 1ST DOWN ALCOA (Lewis, Octavius).	R17
1-10 Coving 22 McCord, Jalen rush for 3 yards to the COVING19 (Hall, S.).	
2-7 Coving 19 Warwick, Jack rush for 1 yard to the COVING18 (Lewis, Octavius). 3-6 Coving 18 Timeout Alcoa, clock 10:12.	
3-6 Coving 18 Russell, Walker rush for 4 yards to the COVING14 (Booker, Quentin).	
4-2 Coving 14 Timeout Alcoa, clock 09:30.	
4-2 Coving 14 Russell, Walker pass incomplete to Boyd, Tyler (Booker, Quentin), QB hurry by Scott,	
Andrew.	
11 plays, 61 yards, 5:42	
COVINGTON drive start at 09:24. 1-10 Coving 14 PENALTY COVING false start (Fayne, Kylan) 5 yards to the COVING9.	
1-15 Coving 09 Gant, Ke'shan rush for loss of 6 yards to the COVING3, fumble by Gant, Ke'shan recovered	
by ALCOA Rodriquez, K. at COVINGO, TOUCHDOWN, clock 09:16.	
1 play, minus 14 yards, 0:08	
1-G Coving 03 Rankin, Zeke kick attempt good.	
Alcoa 24, Covington 14 Rankin, Zeke kickoff 55 yards to the COVING5, Winfrey, Tyrese return 12 yards to the	
COVING17 (Warwick, Jack).	
COVINGTON drive start at 09:16.	
1-10 Coving 17 Gant, Ke'shan rush for 12 yards to the COVING29, 1ST DOWN COVING (Robinson, J.).	R11
1-10 Coving 29 Gant, Ke'shan rush for no gain to the COVING29 (Warwick, Jack).	
2-10 Coving 29 Lomax, Sterling pass incomplete to Winfrey, Tyrese (Johnson, D.), PENALTY ALCOA pass	X12
interference (Johnson, D.) 15 yards to the COVING44, 1ST DOWN COVING, NO PLAY. 1-10 Coving 44 Booker, Quentin rush for 1 yard to the COVING45 (Cox, Isaiah).	
2-9 Coving 45 Lomax, Sterling pass incomplete to Winfrey, Tyrese, QB hurry by Carroll, Grey.	
3-9 Coving 45 Timeout Covington, clock 07:09.	
3-9 Coving 45 Booker, Quentin rush for 3 yards to the COVING48 (Woody, Cameron; Warwick, Jack).	
4-6 Coving 48 Lomax, Sterling pass intercepted by Woody, Cameron at the ALCOA40, Woody, Cameron return	
26 yards to the COVING34 (Fayne, Kylan), QB hurry by Carroll, Grey. <i>6 plays, 31 yards, 3:03</i>	
ALCOA drive start at 06:13.	
1-10 Coving 34 Russell, Walker rush for 7 yards to the COVING27 (Booker, Quentin).	
2-3 Coving 27 McCord, Jalen rush for 7 yards to the COVING20, 1ST DOWN ALCOA (Booker, Quentin).	R18
1-10 Coving 20 PENALTY COVING personal foul 9 yards to the COVING11.	
1-1 Coving 11 1st and 10.	
1-10 Coving 11 McCord, Jalen rush for 3 yards to the COVING8 (McGarity, J.). 2-7 Coving 08 Russell, Walker pass incomplete to Boyd, Tyler (Olden, Jameron).	
3-7 Coving 08 Russell, Walker rush for 5 yards to the COVING3 (Winfrey, Caleb).	
4-2 Coving 03 PENALTY COVING encroachment 1 yards to the COVING2.	
4-1 Coving 02 Russell, Walker rush for no gain to the COVING2 (Booker, Quentin).	
6 plays, 32 yards, 2:40	
COVINGTON drive start at 03:33. 1-10 Coving 02 Page, Cordarius rush for 3 yards to the COVING5 (Carroll, Grey).	
2-7 Coving 05 Mason, Jamal rush for 1 yard to the COVINGS (Woody, Tristan).	
3-6 Coving 06 Lomax, Sterling pass incomplete to Mason, Jamal, QB hurry by Woody, Cameron.	
4-6 Coving 06 Timeout Covington, clock 02:24.	
4-6 Coving 06 Lomax, Sterling sacked for loss of 4 yards to the COVING2 (Maples, Davis; Ray, Landon).	
4 plays, 0 yards, 1:15	
ALCOA drive start at 02:18. 1-G Coving 02 Rodriquez, K. rush for 2 yards to the COVING0, TOUCHDOWN, clock 02:13.	
1-G Coving 03 Rankin, Zeke kick attempt good.	
Alcoa 31, Covington 14	
1 play, 2 yards, 0:05	
Rankin, Zeke kickoff 43 yards to the COVING17, out-of-bounds, COVING ball on COVING17. COVINGTON drive start at 02:13.	
1-10 Coving 17 Mason, Jamal rush for 17 yards to the COVING34, 1ST DOWN COVING (Rodriquez, K.).	R13
1-10 Coving 34 Page, Cordarius rush for 4 yards to the COVING38 (Woody, Tristan).	
2-6 Coving 38 Page, Cordarius rush for 3 yards to the COVING41 (Mitchell, S.).	
3-3 Coving 41 Page, Cordarius rush for 2 yards to the COVING43 (Woody, Tristan; Maples, Davis).	544
4-1 Coving 43 Mason, Jamal rush for 4 yards to the COVING47, 1ST DOWN COVING (Woody, Tristan).	R14
1-10 Coving 47 Page, Cordarius rush for 2 yards to the COVING49 (Woody, Tristan). 2-8 Coving 49 Lomax, Sterling pass complete to Winfrey, Tyrese for 41 yards to the ALCOA10, 1ST DOWN	P15
COVING (Jones Jr, Roy).	110
1-G Alcoa 10 Timeout Covington, clock 00:06.	
1-G Alcoa 10 Lomax, Sterling pass complete to Scott, Andrew for 10 yards to the ALCOA0, TOUCHDOWN,	
clock 00:00. Alcoa 31, Covington 20	
AILUA ST, COVINGION ZU	

# Play-by-Play Summary (4th quarter) Covington vs Alcoa (Nov 30, 2017 at Cookeville, Tenn.)

<i>8 plays, 83 yards, 2:13</i> FINAL SCORE: Alcoa 31, Covington 20												
Quarter Summary	Score	Time Poss	R	P	X	T	3rd	4th	Rushing	Passing	Penalties	
Covington Alcoa	6 14	06:39 05:21	3 2	1 0	1 0	5 2	0-3 1-3	1-3 0-2	14-39 10-37	2-5-1-51 0-2-0-0	3-15 1-15	

#### Quickie Statistics (4th quarter) Covington vs Alcoa (Nov 30, 2017 at Cookeville, Tenn.)

	COVING	ALCOA
Score	20	31
FIRST DOWNS	15	18
RUSHES-YARDS (NET)	43-175	44-207
PASSING YDS (NET)	123	123
Passes Att-Comp-Int	16-6-2	14-8-0
TOTAL OFFENSE PLAYS-YARDS	59-298	58-330
Fumble Returns-Yards	0-0	0-0
Punt Returns-Yards	0-0	0-0
Kickoff Returns-Yards	5-87	2-7
Interception Returns-Yards	0-0	2-40
Punts (Number-Avg)	3-33.7	2-32.5
Fumbles-Lost	1-1	1-1
Penalties-Yards	6-31	4-49
Possession Time	22:18	25:42
Third-Down Conversions	4 of 11	5 of 10
Fourth-Down Conversions	1 of 4	0 of 2

Alcoa

#### Covington

covington		Alcoa					
Rushing	No. Gain Loss Net TD Lg Avg	Rushing No. Gain Loss Net 1	FD Lg Avg				
Gant, Ke'shan	17 105 12 93 0 46 5.5	McCord, Jalen 14 76 0 76	0 18 5.4				
Page, Cordarius	16 53 4 49 1 12 3.1	Russell, Walker 14 60 0 60	1 8 4.3				
Mason, Jamal	3 22 0 22 0 17 7.3	Tyson, K'vaughn 8 41 4 37	1 16 4.6				
Lomax, Sterling	5 11 4 7 0 9 1.4	Rodriguez, K. 5 36 0 36	1 16 7.2				
Loniax, Sterning	5 11 4 7 6 7 1.4		1 10 7.2				
Passing	C-A-I Yds TD Long Sack	Passing C-A-I Yds TD	Long Sack				
Lomax, Sterling	6-16-2 123 2 50 1	Russell, Walker 8-14-0 123 0	45 0				
Loniax, Sterning	0 10 2 123 2 30 1		40 0				
Receiving	No. Yards TD Long	Receiving No. Yards TD Lo	ong				
Winfrey, Tyrese	3 106 1 50	Boyd, Tyler 2 19 0	10				
Page, Cordarius	2 7 0 6	Johnson, D. 2 7 0	4				
Scott, Andrew	1 10 1 10	Canfield, C. 1 45 0	45				
Scott, Andrew	1 10 1 10						
		Armstrong Jr 1 28 0	28				
Punting	No. Yds Avg Long In20 TB	Punting No. Yds Avg Lon	g In20 TB				
Lomax, Sterling	<u>3 101 33.7 43 0 0</u>	Rankin, Zeke 2 65 32.5 3					
Lumax, Sterning	5 101 55.7 45 0 0	Ralikiii, Zeke 2 00 32.0 3	4 0 0				
Durat Datuma	No Varda TD Larg	Durat Datuma Na Varda TD La					
Punt Returns	No. Yards TD Long	Punt Returns No. Yards TD Lo	ong				
Kick Returns	No. Yards TD Long	Kick Returns No. Yards TD Lo	ong				
Booker, Quentin	4 75 0 26	Blankenship, T. 1 8 0	8				
Winfrey, Tyrese	1 12 0 12	Sankey, Ahmauud 1 -1 0	0				
winney, ryrese	1 12 0 12	Sancey, Annadada 1 -1 0	0				
Tackles	UA-A Total Sacks TFL	Tackles UA-A Total Sacks	TFL				
Booker, Quentin	13-2 15 0.0 0.0	Warwick, Jack 6-5 11 0.0	0.0				
Winfrey, Caleb	9-4 13 0.0 1.0	Maples, Davis 3-4 7 0.5	0.5				
Lewis, Octavius	5-3 8 0.0 1.0	Rodriquez, K. 5-1 6 0.0					
Olden, Jameron	4-1 5 0.0 0.0	Carroll, Grey 4-2 6 0.0	1.0				
			1.0				
Qtr Time	Scoring Play		V-H				
1st 06:37	ALCOA - Tyson, K'vaughn 16 yd run (Ra	nkin, Zeke kick), 5-66 1:48	0 - 7				
00:32	COVING - Winfrey, Tyrese 50 yd pass from Lomax, Sterling (Cook, Arbrey kick), 7-78 1:32 7 - 7						
2nd 06:45	ALCOA - Rankin, Zeke 20 yd field goal, 13-72 5:47 7 - 10						
02:59	ALCOA - Russell, Walker 1 yd run (Rank		7 - 17				
3rd 09:18	COVING - Page, Cordarius 1 yd run (Co		14 - 17				
4th 09:16 02:13	ALCOA - Rodriquez, K. 0 yd fumble recovery (Rankin, Zeke kick) 14 - 24						
UZ:13							
00:00	ALCOA - Rodriquez, K. 2 yd run (Rankin COVING - Scott, Andrew 10 yd pass froi		14 - 31 20 - 31				

#### 2016 Class 3A State Football Playoffs

November 4 - December 3, 2016





#### Notes:

All times are local time. In the first and second rounds the higher seeded team shall be the host school. In the third round and semifinals in even-numbered years the bottom team in each bracket shall be the host team. If two teams from the same region meet in the third round, the team seeded higher in the region standings shall host.

# ALCOA VS. LIBERTY MAGNET CLASS 3A PLAYOFFS



12/2/2016 Tucker Stadium - Cookeville, Tenn.

# **FINAL STATS**

45

12

# **Alcoa** (14-1)

# Liberty Technology (12-3)

Alcoa (14-1) vs. Liberty Technology (12-3) Date: 12/2/2016 • Site: Cookeville, Tenn. • Stadium: Tucker Stadium Attendance: 0 • Start Time: 3:07 PM • Duration: 2:33

#### Scoring Summary(Final) Alcoa vs. Liberty Technology (12/2/2016 at Cookeville, Tenn.)

Alcoa (14-1) vs. Liberty Technology (12-3) Date: 12/2/2016 • Site: Cookeville, Tenn. • Stadium: Tucker Stadium Attendance: 0

Score by Quarters	1	2	3	4	Total
Alcoa	14	3	14	14	45
Liberty Technology	6	6	0	0	12

Qtr	Time	Scoring Play	V-H
1st	09:20	ALCOA - M. Salter 2 yd TD RUSH (KICK by B. Smith), 7-47 2:40	7-0
1st	06:37	ALCOA - Wright 21 yd TD RUSH (KICK by B. Smith), 2-19 0:46	14-0
1st	05:32	LIB - Ballard 32 yd TD RUSH 5-46 1:05	14-6
2nd	07:09	ALCOA - B. Smith 37 yd FG 9-48 5:09	17-6
2nd	01:17	LIB - Ballard 1 yd TD RUSH 12-58 5:52	17-12
3rd	06:01	ALCOA - Wright 72 yd TD RUSH (KICK by B. Smith), 5-82 2:03	24-12
3rd	00:20	ALCOA - Myers 6 yd TD RUSH (KICK by B. Smith), 8-42 3:55	31-12
4th	10:46	ALCOA - Ogle-Kellogg 70 yd TD PASS from Myers (KICK by B. Smith), 1-70 0:11	38-12
4th	06:08	ALCOA - McNear 2 yd TD RUSH (KICK by B. Smith), 6-66 2:59	45-12

Kickoff time: 3:07 PM • End of Game: 5:40 PM • Total elapsed time: 2:33 Officials: Referee: John Cook; Umpire: Gary Messer; Linesman: Jay Davis; Line judge: Eddie Golden; Back judge: Jared Mynatt; Field judge: J. Stringfield; Side judge: Daryl Brown; Scorer: ; Temperature: • Wind: • Weather:

## Team Statistics(Final) Alcoa vs. Liberty Technology (12/2/2016 at Cookeville, Tenn.)

	ALCOA	LIB
FIRST DOWNS	19	14
Rushing	16	7
Passing	2	6
Penalty	1	1
NET YARDS RUSHING	399	132
Rushing Attempts	46	39
Average Per Rush	8.7	3.4
Rushing Touchdowns	5	2
Yards Gained Rushing	407	165
Yards Lost Rushing	8	33
NET YARDS PASSING	81	86
Completions-Attempts-Int	2-5-0	7-16-1
Average Per Attempt	16.2	5.4
Average Per Completion	40.5	12.3
Passing Touchdowns	1	0
TOTAL OFFENSIVE YARDS	480	218
Total offensive plays	51	55
Average Gain Per Play	9.4	4.0
Fumbles: Number-Lost	0-0	0-0
Penalties: Number-Yards	8-65	6-52
PUNTS-YARDS	1-28	5-177
Average Yards Per Punt	28.0	35.4
Net Yards Per Punt	28.0	35.4
Inside 20	1	1
50+ Yards	0	1
Touchbacks	0	0
Fair catch	0	0
KICKOFFS-YARDS	8-406	3-104
Average Yards Per Kickoff	50.8	34.7
Net Yards Per Kickoff	44.8	-7.7
Touchbacks	1	0
Punt returns: Number-Yards-TD	0-0-0	0-0-0
Average Per Return	0	0
Kickoff returns: Number-Yards-TD	2-48-0	7-127-0
Average Per Return	24	18.1
Interceptions: Number-Yards-TD	1-0-0	0-0-0
Fumble Returns: Number-Yards	-	-
Miscellaneous Yards	0	0
Possession Time	23:15	24:45
1st Quarter	06:10	05:50
2nd Quarter	06:08	05:52
3rd Quarter	05:58	06:02
4th Quarter	04:59	07:01
Third-Down Conversions	4 of 9	3 of 12
Fourth-Down Conversions	2 of 2	2 of 3
Red Zone Scores-Chances	4 of 4	1 of 2
Touchdowns	3	1
Field Goals	1 of 1	0 of 0
Sacks By: Number-Yards	1-3	0-0
PAT Kicks	6-6	0-1
Field Goals	1 of 1	of
Points off turnovers	7	0

#### Individual Statistics(Final) Alcoa vs. Liberty Technology (12/2/2016 at Cookeville, Tenn.)

### Alcoa

Rushing	No	).	Gain	L	.oss	Net	TD	Lg	Avg
Wright	1	8	165	5	4	161	2	72	8.9
McNear		5	73		0	73	1	63	14.6
Myers	1	1	73		3	70	1	19	6.4
Tyson		3	56	, ,	0	56	0	49	18.7
M. Salter		7	33	;	1	32	1	11	4.6
Ogle-Kellogg		1	6	, ,	0	6	0	6	6
McCord		1	1		0	1	0	1	1
Totals	4	6	407		8	399	5	72	8.7
Passing	C-A-	I	Y	′ds	TD	L	.ong		Sack
Myers	2-5-	0		81	1		70		0
Totals	2-5-	0		81	1		70		0
Receiving		No	).	Ya	rds	TD	Lo	ong	Tgt
Ogle-Kellogg			2		81	1		70	5
Totals			2		81	1		70	5
Punting	N	lo.	Yd	5	Avg	Loi	na	In2	0 ТВ
Ogle-Kellogg		1	2		28.0		28		$\frac{1}{1}$ 0
Totals		1	2	-	28.0		28		$\frac{1}{1}$ 0
		unt		ŀ	licko	ff	In	terc	ept
Returns	No `	Yds	Lg	No	Yds	- 3	No	Yc	<u> </u>
Di. Johnson	0	0	0	1	_	. – .	0		0 0
Cox	0	0	0	0		0 0	1		0 0
Wright	0	0	-	1			0		0 0
Totals	0	0	0	2	48	8 24	1		0 0
Field goals	Q		Time		Dist		R	esu	lt
B. Smith	2n	d (	07:09	)	37 ya	rds	g	ood	
Kickoffs	No.	Yaı	rds			Avg	т	В	ОВ
Rankin	1		yards			42	0		0
B. Smith	7	364	l yaro	ds		52	1		0
All-purpose		R	un	Rcv	/ KF	R PF	R IR		Total
Wright		1	61	(	) 24	4 (	) 0		185
Ogle-Kellogg			6	83	1 (	) (	) ()		87
McNear			73	(	) (	) (	) ()		73
Myers			70		) (	) (	) ()		70

1 Totals 7-16-1 86 0 26 Receiving No. Yards TD Long Tgt Castille 10 4 32 0 6 2 50 Leasure 0 26 4 Wilder 2 1 0 4 4 7 15 Totals 86 0 26 Punting No. Yds Avg Long In20 ΤВ Newble 1 41 41.0 41 0 0 Castille 4 136 34.0 53 1 0 Totals 5 177 35.4 53 1 0 Intercept Punt Kickoff Returns No Yds Lg No Yds Lg No Yds Lg Long 0 0 0 2 62 41 0 0 0 23 Bush 0 0 0 3 37 0 0 0 Castille 0 0 0 2 28 15 0 0 0 Totals 0 0 0 7 41 0 0 127 0 **Field goals** Qtr Time Dist Result Kickoffs Yards ΤВ ОВ No. Avg Perez 3 104 yards 34.7 0 1 PR IR Total All-purpose Run Rcv KR Ballard 87 0 0 0 0 87 Long 0 0 62 0 0 62 32 0 Castille -4 28 0 56 Leasure 0 50 0 0 0 50

FUMBLES: Alcoa- . Liberty Technology- .

### **Liberty Technology**

No.

12

7

18

1

1

39

C-A-I

7-16-1

Gain

90

31

44

0

0

165

Loss

3

0

20

4

6

33

Yds

86

Net TD

2 32

0 13

0

0 0

0 0

2 32

Long

26

87

31

24

-4

-6

132

TD

0

Avg

7.3

4.4

1.3

-4

-6

3.4

Sack

1

Lg

11

Rushing

Ballard

Pewitte

Newble

Castille

TEAM

Totals

Passing

Newble

Defensive Statistics(Final) Alcoa vs. Liberty Technology (12/2/2016 at Cookeville, Tenn.)											
# Alcoa	Solo	Ast	Total	Sacks-Yds	TFL-Yds	FF	FR-Yds	Int-Yds	BrUp	Blks	QBH
14 Cox	6	3	9	-	-	-	-	1-0	-	-	-
23 Warwick	8	1	9	-	-	-	-	-	-	-	1
44 Ray	3	4	7	-	2.0-3	-	-	-	-	-	-
21 T. Woody	6	0	6	-	-	-	-	-	-	-	1
40 Maples	3	1	4	-	-	-	-	-	-	-	-
6 Rodriguez	2	1	3	-	1.5-8	-	-	-	-	-	-
9 Di. Johnson	3	0	3	-	1.0-2	-	-	-	-	-	-
45 Dunkin	2	1	3	1.0-3	2.5-7	-	-	-	-	-	1
4 C. Woody	2	0	2	-	1.0-7	-	-	-	-	-	-
7 Walden	1	1	2	-	-	-	-	-	-	-	-
11 Ogle-Kellogg	2	0	2	-	-	-	-	-	-	-	-
58 McKeehan	1	0	1	-	-	-	-	-	-	-	-
Totals	39	12	51	1-3	8.0-27	0	0-0	1-0	0	0	3
# Liberty Technology	,	Solo	Ast 1	otal Sacks-	Yds TFL-Y	ds i	FF FR-Yd	s Int-Yds	BrUp	Blks	QBH

# Liberty Technology	Solo	Ast	Total	Sacks-Yds	TFL-Yds	FF	FR-Yds	Int-Yds	BrUp	Blks	QBF
3 Long	6	2	8	-	-	-	-	-	-	-	
11 Montague	6	0	6	-	-	-	-	-	1	-	
12 Dunlap	4	2	6	-	-	-	-	-	-	-	-
20 Ballard	3	2	5	-	1.0-3	-	-	-	-	-	-
21 I. Thomas	4	1	5	-	-	-	-	-	-	-	-
5 Bush	3	1	4	-	-	-	-	-	-	-	
18 Castille	4	0	4	-	-	-	-	-	-	-	-
1 E. Harris	3	0	3	-	-	-	-	-	-	-	-
51 Fitzhugh	3	0	3	-	-	-	-	-	-	-	-
58 Brown	2	0	2	-	2.0-5	-	-	-	-	-	2
6 Holliman	1	0	1	-	-	-	-	-	-	-	-
13 Newble	1	0	1	-	-	-	-	-	-	-	-
Totals	40	8	48	0-0	3.0-8	0	0-0	0-0	1	0	2

## Participation Report(Final) Alcoa vs. Liberty Technology (12/2/2016 at Cookeville, Tenn.)

Alcoa			Liberty Technology					
Pos	##	OFFENSE	 Pos	##	OFFENSE			
Pos	##	DEFENSE	Pos	##	DEFENSE			

Alcoa: 2-Tyson; 4-C. Woody; 6-Rodriguez; 7-Walden; 9-Di. Johnson; 11-Ogle-Kellogg; 13-Myers; 14-Cox; 21-T. Woody; 23-Warwick; 25-McCord; 30-Wright; 33-M. Salter; 34-McNear; 40-Maples; 44-Ray; 45-Dunkin; 58-McKeehan; 94-Rankin; 96-B. Smith;

Liberty Technology: 1-E. Harris; 3-Long; 5-Bush; 6-Holliman; 9-Pewitte; 11-Montague; 12-Dunlap; 13-Newble; 15-Wilder; 17-Perez; 18-Castille; 20-Ballard; 21-I. Thomas; 22-Leasure; 51-Fitzhugh; 58-Brown;

## Drive Chart (By Team)(Final) Alcoa vs. Liberty Technology (12/2/2016 at Cookeville, Tenn.)

			Drive Sta	arted		Drive	e Ended	Con	sumed
Team	Qtr	Spot	Time	Obtained	Spot	Time	How lost	Pl-Yds	ТОР
ALCOA	1st	LIB47	12:00	КО	LIB00	09:20	*TD	7 - 47	2:40
ALCOA	1st	LIB19	07:23	PUNT	LIB00	06:37	*TD	2 - 19	0:46
ALCOA	1st	ALCOA41	05:32	КО	LIB36	03:06	PUNT	7 - 23	2:26
ALCOA	1st	ALCOA32	00:18	PUNT	LIB20	07:09	*FG	9 - 48	5:09
ALCOA	2nd	ALCOA35	01:17	КО	LIB44	00:00	HALF	4 - 21	1:17
ALCOA	3rd	ALCOA18	08:04	DOWNS	LIB00	06:01	*TD	5 - 82	2:03
ALCOA	3rd	LIB42	04:15	INT	LIB00	00:20	*TD	8 - 42	3:55
ALCOA	4th	ALCOA30	10:57	PUNT	LIB00	10:46	*TD	1 - 70	0:11
ALCOA	4th	ALCOA34	09:07	PUNT	LIB00	06:08	*TD	6 - 66	2:59
ALCOA	4th	ALCOA01	01:49	PUNT	LIB30	00:00	HALF	3 - 69	1:49

	1st	2nd	3rd	4th	1st	2nd	
Alcoa	Qtr	Qtr	Qtr	Qtr	Half	Half	Total
Time of possession	06:10	06:08	05:58	04:59	12:18	10:57	23:15
3rd down conversions	1-2	0-3	3-3	0-1	1-5	3-4	4-9
4th down conversions	0-0	1-1	0-0	1-1	1-1	1-1	2-2

			Drive Sta	arted		Drive Er	ded	Cons	sumed
Team	Qtr	Spot	Time	Obtained	Spot	Time	How lost	Pl-Yds	ТОР
LIB	1st	LIB09	09:20	КО	LIB13	07:23	PUNT	3 - 4	1:57
LIB	1st	ALCOA46	06:37	КО	ALCOA00	05:32	*TD	5 - 46	1:05
LIB	1st	LIB08	03:06	PUNT	LIB27	00:18	PUNT	5 - 19	2:48
LIB	2nd	LIB42	07:09	КО	ALCOA00	01:17	*TD	12 - 58	5:52
LIB	3rd	LIB31	12:00	КО	ALCOA18	08:04	DOWNS	10 - 51	3:56
LIB	3rd	LIB20	06:01	КО	LIB34	04:15	INT	5 - 14	1:46
LIB	3rd	LIB22	00:20	КО	LIB31	10:57	PUNT	4 - 9	1:23
LIB	4th	LIB29	10:46	КО	LIB28	09:07	PUNT	31	1:39
LIB	4th	LIB18	06:08	КО	LIB46	01:49	PUNT	8 - 28	4:19

	1st	2nd	3rd	4th	1st	2nd	
Liberty Technology	Qtr	Qtr	Qtr	Qtr	Half	Half	Total
Time of possession	05:50	05:52	06:02	07:01	11:42	13:3	24:45
3rd down conversions	0-3	2-2	1-3	0-4	2-5	1-7	3-12
4th down conversions	1-1	0-0	0-1	1-1	1-1	1-2	2-3

## Drive Chart (By Quarter)(Final) Alcoa vs. Liberty Technology (12/2/2016 at Cookeville, Tenn.)

			Drive Sta	arted		Drive En	ded	Cons	umed
Team	Qtr	Spot	Time	Obtained	Spot	Time	How lost	Pl-Yds	ТОР
ALCOA	1st	LIB47	12:00	КО	LIB00	09:20	*TD	7 - 47	2:40
LIB	1st	LIB09	09:20	КО	LIB13	07:23	PUNT	3 - 4	1:57
ALCOA	1st	LIB19	07:23	PUNT	LIB00	06:37	*TD	2 - 19	0:46
LIB	1st	ALCOA46	06:37	КО	ALCOA00	05:32	*TD	5 - 46	1:05
ALCOA	1st	ALCOA41	05:32	КО	LIB36	03:06	PUNT	7 - 23	2:26
LIB	1st	LIB08	03:06	PUNT	LIB27	00:18	PUNT	5 - 19	2:48
ALCOA	1st	ALCOA32	00:18	PUNT	LIB20	07:09	*FG	9 - 48	5:09
LIB	2nd	LIB42	07:09	КО	ALCOA00	01:17	*TD	12 - 58	5:52
ALCOA	2nd	ALCOA35	01:17	КО	LIB44	00:00	HALF	4 - 21	1:17
LIB	3rd	LIB31	12:00	КО	ALCOA18	08:04	DOWNS	10 - 51	3:56
ALCOA	3rd	ALCOA18	08:04	DOWNS	LIB00	06:01	*TD	5 - 82	2:03
LIB	3rd	LIB20	06:01	КО	LIB34	04:15	INT	5 - 14	1:46
ALCOA	3rd	LIB42	04:15	INT	LIB00	00:20	*TD	8 - 42	3:55
LIB	3rd	LIB22	00:20	КО	LIB31	10:57	PUNT	4 - 9	1:23
ALCOA	4th	ALCOA30	10:57	PUNT	LIB00	10:46	*TD	1 - 70	0:11
LIB	4th	LIB29	10:46	КО	LIB28	09:07	PUNT	31	1:39
ALCOA	4th	ALCOA34	09:07	PUNT	LIB00	06:08	*TD	6 - 66	2:59
LIB	4th	LIB18	06:08	КО	LIB46	01:49	PUNT	8 - 28	4:19
ALCOA	4th	ALCOA01	01:49	PUNT	LIB30	00:00	HALF	3 - 69	1:49

## Play-by-Play Summary (1st quarter) Alcoa vs. Liberty Technology (12/2/2016 at Cookeville, Tenn.)

Alcoa captains: Myers, Robinson, Salter, Evans Liberty captains: Harris, Long, Castille, Hoyle Liberty wins toss, defers to 2nd half, will defend south end zone LIB ball on LIB40. Perez kickoff 31 yards to the ALCOA29, Wright return 24 yards to the LIB47 (Castille). 1-10 LIB47 Myers rush for 6 yards to the LIB41 (Dunlap). LIB41 Wright rush for 8 yards to the LIB33, 1ST DOWN ALCOA (Bush). 2-4 R 1-10 LIB33 Wright rush for 1 yard to the LIB32 (I. Thomas). Myers rush for 19 yards to the LIB13, 1ST DOWN ALCOA (Bush). 2-9 LIB32 R PENALTY LIB offside (Bush) 5 yards to the LIB8. 1-10 LIB13 Wright rush for no gain to the LIB8 (E. Harris). 1 IB08 1-5 2-5 LIB08 Ogle-Kellogg rush for 6 yards to the LIB2, 1ST DOWN ALCOA (Long; Ballard). R M. Salter rush for 2 yards to the LIB0, TOUCHDOWN, clock 09:20. 1-0 LIB02 1-0 LIB03 B. Smith kick attempt good.

#### Alcoa 7, Liberty Technology 0

#### 7 plays, 47 yards, 2:40

B. Smith kickoff 55 yards to the LIB5, Castille return 13 yards to the LIB18 (Maples), PENALTY LIB illegal block (4) 9 yards to the LIB9, 1st and 10, LIB ball on LIB9.

#### LIBERTY TECHNOLOGY drive start at 09:20.

1-10 LIB09 Newble rush for 1 yard to the LIB10 (Warwick).

- 2-9 LIB10 Newble rush for 4 yards to the LIB14 (T. Woody).
- 3-5 LIB14 Newble rush for loss of 1 yard to the LIB13 (Ray).
- 4-6 LIB13 Castille punt 6 yards to the LIB19, downed.

3 plays, 4 yards, 1:57

#### ALCOA drive start at 07:23.

1-10	LIB19	PENALTY ALCOA false start (82) 5 yards to the LIB24.
1-15	LIB24	M. Salter rush for 3 yards to the LIB21 (E. Harris).
2-12	LIB21	Wright rush for 21 yards to the LIB0, 1ST DOWN ALCOA, TOUCHDOWN, clock 06:37.
1-0	LIB03	B. Smith kick attempt good.

#### Alcoa 14, Liberty Technology 0

2 plays, 19 yards, 0:46

B. Smith kickoff 42 yards to the LIB18	, Bush return 23 yards to the LIB41 (Cox	), PENALTY ALCOA face mask 13
vards to the ALCOA46 1st and 10 LIF	hall on AI COA46	

R

Ρ

R

R

#### LIBERTY TECHNOLOGY drive start at 06:37.

1-10 ALCOA46 Newble pass incomplete to Leasure.

- 2-10 ALCOA46 Newble rush for 4 yards to the ALCOA42 (Maples).
- 3-6 ALCOA42 Newble pass incomplete to Leasure.
- 4-6 ALCOA42 Newble pass complete to Castille for 10 yards to the ALCOA32, 1ST DOWN LIB.
- 1-10 ALCOA32 Ballard rush for 32 yards to the ALCOA0, 1ST DOWN LIB, TOUCHDOWN, clock 05:32.
- 1-0 ALCOA03 Perez kick attempt failed.

#### Alcoa 14, Liberty Technology 6

5 plays, 46 yards, 1:05

Perez kickoff 43 yards to the ALCOA17, Di. Johnson return 24 yards to the ALCOA41 (Castille). ALCOA drive start at 05:32.

1-10	ALCOA41	Myers pass complete to Ogle-Kellogg for 11 yards to the LIB48, 1ST DOWN ALCOA (Long).	Ρ
1-10	LIB48	Myers rush for 9 yards to the LIB39 (Montague).	
2-1	LIB39	M. Salter rush for loss of 1 yard to the LIB40 (Brown).	
3-2	LIB40	M. Salter rush for 3 yards to the LIB37, 1ST DOWN ALCOA (Montague).	R
1-10	LIB37	Wright rush for 1 yard to the LIB36 (Fitzhugh).	
2-9	LIB36	Myers pass incomplete to Ogle-Kellogg, QB hurry by Brown.	
3-9	LIB36	Myers pass incomplete to Ogle-Kellogg (Montague).	
4-9	LIB36	Timeout Liberty Technology, clock 03:15.	
4-9	LIB36	Ogle-Kellogg punt 28 yards to the LIB8, out-of-bounds.	
		7 plays, 23 yards, 2:26	
LIBERT	Y TECHNOI	.OGY drive start at 03:06.	
1-10	LIB08	Pewitte rush for 8 yards to the LIB16 (Warwick).	

- 2-2 LIB16 Newble rush for 3 yards to the LIB19, 1ST DOWN LIB (Warwick).
- 1-10 LIB19 Pewitte rush for 3 yards to the LIB22 (Maples).
- 2-7 LIB22 Pewitte rush for 3 yards to the LIB25 (Warwick).
- 3-4 LIB25 Ballard rush for 2 yards to the LIB27 (Walden).
- 4-2 LIB27 Newble punt 41 yards to the ALCOA32, downed.
  - 5 plays, 19 yards, 2:48

ALCOA drive start at 00:18. 1-10 ALCOA32 Ogle-Kellogg rush for no gain to the ALCOA32, PENALTY ALCOA holding (A. Salter) 13 yards to the ALCOA19, NO PLAY.

END OF 1st QUARTER: Alcoa 14, Liberty Technology 6

		Time	1:	st D	ow	ns	Conve	rsions			
Quarter Summary	Score	Poss	R	Ρ	Х	т	3rd	4th	Rushing	Passing	Penalties
Alcoa	14	06:10	5	1	0	6	1-2	0-0	13-78	1-3-0-11	3-31
Liberty Technology	6	05:50	2	1	0	3	0-3	1-1	10-59	1-3-0-10	2-14

## Quickie Statistics (1st Quarter only) Alcoa vs. Liberty Technology (12/2/2016 at Cookeville, Tenn.)

	ALCOA	LIB
Score	14	6
FIRST DOWNS	6	3
RUSHES-YARDS (NET)	13-78	10-59
PASSING-YARDS (NET)	11	10
Passes Att-Comp-Int	3-1-0	3-1-0
TOTAL OFFENSE PLAYS-YARDS	16-89	13-69
Fumble Returns-Yards	0-0	0-0
Punt Returns-Yards	0-0	0-0
Kickoff Returns-Yards	2-48	2-36
Interception Returns-Yards	0-0	0-0
Punts (Number-Avg)	1-28.0	2-23.5
Fumbles-Lost	0-0	0-0
Penalties-Yards	3-31	2-14
Possession Time	06:10	05:50
Third-Down Conversions	1-2	0-3
Fourth-Down Conversions	0-0	1-1

Liberty Technology

## Alcoa

								_							
Rushing	No.	Gain	Loss	Net	TD	Avg	Lg	Rushing	No.	Gain	Loss	Net	TD	Avg	Lg
Wright	5	31	0	31	1	6.2	21	Ballard	2	34	0	34	1	17	32
Myers	3	34	0	34	0	11.3	19	Pewitte	3	14	0	14	0	4.7	1
								Newble	5	12	-1	11	0	2.2	2
Passing		C-A-I	Yds	TD	Lg	s	ack	Passing		C-A-I	Yds	TD	Lg	9	Sacl
Myers		1-3-0	11	0	11		0	Newble		1-3-0	10	0	10		(
Receiving		No	. Ya	ards	TD	Tgt	Lg	Receiving		No.	Yard	ls '	TD	Tgt	Lg
Ogle-Kellogg			1	11	0	3	11	Castille		1	]	10	0	1	10
								Leasure		0		0	0	2	
Punting		No.	Yds	Avg	Lng	In20	тв	Punting	No.	Yds	Avg	Lr	ng	In20	TE
Ogle-Kellogg		1	28	28.0	28	1	0	Newble	1	41	41.0	4	11	0	(
								Castille	1	6	6.0		6	0	(
Punt Returns			No.	Y	ards	TD	Lg	Punt Returns			No.	Ya	ards	TD	Lg
Kick Returns			No.	Y	ards	TD	Lg	Kick Returns			No.	Ya	rds	TD	Lg
Di. Johnson			1		24	0	24	Bush			1		23	0	23
Wright			1		24	0	24	Castille			1		13	0	13
Tackles	I	UA-A	Tot	al	Sad	ks	TFL	Tackles	U	A-A	Tota	I	Sac	ks	TFI
Cox		1-0	1	0		0.0	0.0	Long		1-1	1.5	5		0.0	0.0
Warwick		4-0	4	.0		0.0	0.0	Montague		2-0	2.0	)		0.0	0.0
Ray		1-0	1	0		0.0	1.0	Dunlap		1-0	1.0	)		0.0	0.0
T. Woody		1-0	1	0		0.0	0.0	Ballard		0-1	0.5	5		0.0	0.0
Qtr Time S	coring	ı Plav												V	-н
			r 2 vd T			/ hy P	Smith)	7 47 2:40							0

V-U
7-0
14-0
14-6

## Play-by-Play Summary (2nd quarter) Alcoa vs. Liberty Technology (12/2/2016 at Cookeville, Tenn.)

1-23	ALCOA19	Start of 2nd quarter, clock 12:00.	
1-23	ALCOA19	Myers rush for 3 yards to the ALCOA22 (Dunlap).	
2-20	ALCOA22	Myers rush for no gain to the ALCOA22 (Ballard).	
3-20	ALCOA22	Timeout Alcoa, clock 10:30.	
3-20	ALCOA22	Wright rush for 9 yards to the ALCOA31 (E. Harris).	
4-11	ALCOA31	Ogle-Kellogg pass incomplete to Hodge (Holliman), PENALTY LIB pass interference (Bush) 15 yards to the	Е
		ALCOA46, 1ST DOWN ALCOA, NO PLAY.	
1-10	ALCOA46	Myers rush for 16 yards to the LIB38, 1ST DOWN ALCOA (Ballard).	R
1-10	LIB38	PENALTY LIB false start (Brown) 5 yards to the LIB33.	
1-5	LIB33	Wright rush for 8 yards to the LIB25, 1ST DOWN ALCOA (Montague).	R
1-10	LIB25	Wright rush for no gain to the LIB25 (Long;Ballard).	
2-10	LIB25	Myers rush for 4 yards to the LIB21 (Montague).	
3-6	LIB21	Wright rush for 1 yard to the LIB20 (Long).	
4-5	LIB20	Timeout Alcoa, clock 07:14.	
4-5	LIB20	B. Smith field goal attempt from 37 GOOD, clock 07:09.	

#### Alcoa 17, Liberty Technology 6

9 plays, 48 yards, 5:09

B. Smith kickoff 59 yards to the LIB1, Long return 41 yards to the LIB42 (Warwick).

### 1-10 LIB42 Newble rush for 6 yards to the LIB48 (Cox).

	T TO			
L	IBERT)	Y TECHNOL	.OGY drive start at 07:09, LIB ball on LIB42.	
	2-4	LIB42	Ballard rush for 10 yards to the ALCOA48, 1ST DOWN LIB (T. Woody).	R
	1-10	ALCOA48	Newble rush for 1 yard to the ALCOA47 (Ogle-Kellogg).	
	2-9	ALCOA47	TEAM rush for loss of 6 yards to the LIB47.	
	3-15	LIB47	Castille pass incomplete to Wilder, PENALTY ALCOA pass interference (Hodge) 15 yards to the ALCOA38, 1ST	Е
			DOWN LIB, NO PLAY.	
	1-10	ALCOA38	Ballard rush for 2 yards to the ALCOA36 (Walden;Ray).	
	2-8	ALCOA36	Ballard rush for 2 yards to the ALCOA34 (Ray).	
	3-6	ALCOA34	Newble pass complete to Castille for 8 yards to the ALCOA26, 1ST DOWN LIB.	Р
	1-10	ALCOA26	Newble rush for 5 yards to the ALCOA21 (Cox;Ray).	
	2-5	ALCOA21	Ballard rush for no gain to the ALCOA21 (T. Woody).	
	3-5	ALCOA21	Newble rush for 8 yards to the ALCOA13 (C. Woody), PENALTY LIB holding (Harrison) 13 yards to the	
			ALCOA34, NO PLAY.	
	3-18	ALCOA34	PENALTY ALCOA offside 5 yards to the ALCOA29.	
	3-13	ALCOA29	Newble pass complete to Leasure for 26 yards to the ALCOA3, 1ST DOWN LIB (C. Woody).	Р
	1-0	ALCOA03	Newble rush for 2 yards to the ALCOA1 (Cox;Ray).	
	2-0	ALCOA01	Ballard rush for 1 yard to the ALCOA0, TOUCHDOWN, clock 01:17.	
	1-0	ALCOA03	Ballard rush attempt failed.	

#### Alcoa 17, Liberty Technology 12

12 plays, 58 yards, 5:52

Perez kickoff 30 yards to the ALCOA30, out-of-bounds, ALCOA ball on ALCOA35.

#### ALCOA drive start at 01:17.

1-10 ALCOA35	Myers pass incomplete to Ogle-Kellogg, QB hurry by Brown.
2-10 ALCOA35	Wright rush for loss of 4 yards to the ALCOA31 (Brown).

- 3-14 ALCOA31 Wright rush for 13 yards to the ALCOA44 (I. Thomas).
- 4-1 ALCOA44 Wright rush for 12 yards to the LIB44, 1ST DOWN ALCOA (Castille).
- 1-10 LIB44 End of half, clock 00:00.

4 plays, 21 yards, 1:17

R

### END OF 2nd QUARTER: Alcoa 17, Liberty Technology 12

		Time	1:	st D	ow	ns	Conve	rsions			
Quarter Summary	Score	Poss	R	Ρ	Х	т	3rd	4th	Rushing	Passing	Penalties
Alcoa	3	06:08	3	0	1	4	0-3	1-1	11-62	0-1-0-0	2-20
Liberty Technology	6	05:52	1	2	1	4	2-2	0-0	10-23	2-2-0-34	3-33

# Quickie Statistics (Halftime Cumulative) Alcoa vs. Liberty Technology (12/2/2016 at Cookeville, Tenn.)

	ALCOA	LIB
Score	17	12
FIRST DOWNS	10	7
RUSHES-YARDS (NET)	24-140	20-82
PASSING-YARDS (NET)	11	44
Passes Att-Comp-Int	4-1-0	5-3-0
TOTAL OFFENSE PLAYS-YARDS	28-151	25-126
Fumble Returns-Yards	0-0	0-0
Punt Returns-Yards	0-0	0-0
Kickoff Returns-Yards	2-48	3-77
Interception Returns-Yards	0-0	0-0
Punts (Number-Avg)	1-28	2-23.5
Fumbles-Lost	0-0	0-0
Penalties-Yards	5-51	5-47
Possession Time	12:18	11:42
Third-Down Conversions	1-5	2-5
Fourth-Down Conversions	1-1	1-1

Liberty Technology

## Alcoa

Rushing	No.	Gain	Loss			Lg	Avg	Rushing	No.	Gain	Loss	Net	TD	Lg	Avg
Wright	12	74	-4			21	5.8	Ballard	7	49	0	49	0	32	7
Myers	7	57	0	57	0	19	8.1	Pewitte	3	14	0	14	0	8	4.7
								Newble	9	26	-1	25	0	6	2.8
Passing		C-A-I	Yds	TD	Lg		Sack	Passing		C-A-I	Yds	тD	Lg		Sack
Myers		1-4-0	11	0			0	Newble		3-5-0	44	0	26		0
Receiving			No.	Yds	TD	Tgt	Lg	Receiving		No.	Yds	. т	D	Tgt	Lg
Ogle-Kellogg			1	11	0	4	11	Castille		2	18	}	0	2	10
- 9 9 9								Leasure		1	26		0	3	26
Punting		No.	Yds	Avg	Lg	In20	тв	Punting	No	). Yds	Av	g L	.g	In20	тв
Ogle-Kellogg		1	28	28.0	28	1	0	Newble		1 41	41.	0 4	1	0	0
5 55								Castille		1 6	6.	0	6	0	0
Punt Returns			No.	Y	ards	TD	Lg	Punt Returns			No.	Y	ards	TD	Lg
Kick Returns			No.	Y	ards	TD	Lg	Kick Returns			No.	Ya	ards	TD	Lg
Di. Johnson			1		24	0	24	Long			1		41	0	41
Wright			1		24	0	24	Bush Castille			1 1		23 13	0 0	23 13
Tackles	ι	JA-A	То	tal	Sa	cks	TFL	Tackles	ι	JA-A	Tota	ıl	Sa	cks	TFL
Cox		2-2		3.0		0.0	0.0	Long		2-2	3.	0		0.0	0.0
Warwick		5-0		5.0		0.0	0.0	Montague		4-0	4.	0		0.0	0.0
Ray		2-3		3.5		0.0	1.0	Dunlap		2-0	2.	0		0.0	0.0
T. Woody		3-0		3.0		0.0	0.0	Ballard		2-2	3.	0		0.0	0.0
	coring														/-н
								7-47 2:40						-	7-0 4-0
		ard 32 y					Sifiiui), .	2-19 0:46							4-0 4-6
2nd 07:09 Al	LCOA -	B. Smith	1 37 yd F	G 9-48	5:09									1	7-6
2nd 01:17 LI	B - Ball	ard 1 yd	TD RUS	6H 12-5	8 5:52									17	7-12

# Quickie Statistics (2nd Quarter only) Alcoa vs. Liberty Technology (12/2/2016 at Cookeville, Tenn.)

	ALCOA	LIB
Score	3	6
FIRST DOWNS	4	4
RUSHES-YARDS (NET)	11-62	10-23
PASSING-YARDS (NET)	0	34
Passes Att-Comp-Int	1-0-0	2-2-0
TOTAL OFFENSE PLAYS-YARDS	12-62	12-57
Fumble Returns-Yards	0-0	0-0
Punt Returns-Yards	0-0	0-0
Kickoff Returns-Yards	0-0	1-41
Interception Returns-Yards	0-0	0-0
Punts (Number-Avg)	-	-
Fumbles-Lost	0-0	0-0
Penalties-Yards	2-20	3-33
Possession Time	06:08	05:52
Third-Down Conversions	0-3	2-2
Fourth-Down Conversions	1-1	0-0

## Alcoa

Rushing	No.	Gain	Loss	Net	TD	Avg	Lg	Rushing	No.	Gain	Loss	Net	TD	Avg	Lg
Wright	7	43	-4	39	0	5.6	13	Ballard	5	15	0	15	1	3	10
Myers	4	23	0	23	0	5.8	16	Newble	4	14	0	14	0	3.5	6
Passing		C-A-I	Yds	TD	Lg	:	Sack	Passing		C-A-I	Yds	TD	Lg	9	Sack
Myers		0-1-0	0	0			0	Newble		2-2-0	34	0	26		0
Receiving		No.	Ya	rds	TD	Tgt	Lg	Receiving		No.	Yar	ds	TD	Tgt	Lg
Ogle-Kellogg		0		0	0	1		Castille		1		8	0	1	8
								Leasure		1		26	0	1	26
Punting	No	. Yds	Avg	L	ng	In20	тв	Punting	No	. Yds	Avg	Lr	ng	In20	тв
Punt Returns			No.	Y	ards	TD	Lg	Punt Returns			No.	Ya	ards	TD	Lg
Kick Returns			No.	Y	ards	TD	Lg	Kick Returns			No.	Ya	ards	TD	Lg
								Long			1		41	0	41
Tackles	U	JA-A	Tota	ıl	Sa	cks	TFL	Tackles	ι	JA-A	Tota	al	Sad	ks	TFL
Cox		1-2	2.	0		0.0	0.0	Long		1-1	1.	.5		0.0	0.0
Warwick		1-0	1.	0		0.0	0.0	Montague		2-0	2.	0		0.0	0.0
Ray		1-3	2.	5		0.0	0.0	Dunlap		1-0	1.	0		0.0	0.0
T. Woody		2-0	2.	0		0.0	0.0	Ballard		2-1	2.	.5		0.0	0.0
Qtr Time S	coring	Play												V	н
2nd 07:09 A	LCOA -	B. Smith													7-6
2nd 01:17 L	IB - Ball	ard 1 yd ⁻	TD RUSH	12-5	8 5:52									17	-12

## Liberty Technology

## Play-by-Play Summary (3rd quarter) Alcoa vs. Liberty Technology (12/2/2016 at Cookeville, Tenn.)

2-1 3-1	ALCOA27 ALCOA27	Wright rush for 9 yards to the ALCOA27 (Holliman). Wright rush for no gain to the ALCOA27 (I. Thomas;Dunlap). Wright rush for 4 yards to the ALCOA31, 1ST DOWN ALCOA (Dunlap).	F
		Myers rush for loss of 3 yards to the ALCOA28 (Ballard).	
2-13 1-0	LIB03	Wright rush for 72 yards to the LIB0, 1ST DOWN ALCOA, TOUCHDOWN, clock 06:01. B. Smith kick attempt good.	I
		Alcoa 24, Liberty Technology 12	
		5 plays, 82 yards, 2:03	
		B. Smith kickoff 60 yards to the LIB0, touchback.	
IBERT	Y TECHNOI	LOGY drive start at 06:01.	
	LIB20	Pewitte rush for 3 yards to the LIB23 (Warwick).	
2-7	LIB23	Newble pass complete to Castille for 9 yards to the LIB32, 1ST DOWN LIB (Cox).	
	LIB32	Newble rush for 2 yards to the LIB34 (T. Woody).	
2-8	LIB34	Newble pass incomplete to Castille.	
3-8	LIB34	Newble pass intercepted by Cox at the LIB42, Cox return 0 yards to the LIB42.	
		5 plays, 14 yards, 1:46	
LCOA	drive star		
1-10	LIB42	PENALTY ALCOA false start (Perkins) 5 yards to the LIB47.	
1-15	LIB47	M. Salter rush for 11 yards to the LIB36 (Bush;Dunlap).	
2-4	LIB36	Myers rush for 1 yard to the LIB35 (Fitzhugh).	
3-3	LIB35	Wright rush for 5 yards to the LIB30, 1ST DOWN ALCOA (Newble).	I
1-10	LIB30	Timeout Alcoa, clock 02:27.	
1-10	LIB30	Myers rush for 9 yards to the LIB21 (Montague).	
	LIB21	M. Salter rush for 8 yards to the LIB13, 1ST DOWN ALCOA (Long).	
	LIB13	M. Salter rush for 6 yards to the LIB7 (Castille).	
2-4	LIB07	Wright rush for 1 yard to the LIB6 (I. Thomas).	
3-3 1-0	LIB06 LIB03	Myers rush for 6 yards to the LIB0, 1ST DOWN ALCOA, TOUCHDOWN, clock 00:20. B. Smith kick attempt good.	
- •			
		Alcoa 31, Liberty Technology 12 8 plays, 42 yards, 3:55	

1-10 LIB22 Ballard rush for 10 yards to the LIB32, 1ST DOWN LIB (Warwick).

1-10 LIB32 Newble rush for 3 yards to the LIB35, out-of-bounds.

#### END OF 3rd QUARTER: Alcoa 31, Liberty Technology 12

R

		Time	Time 1st Downs (		Conve	rsions					
Quarter Summary	Score	Poss	R	Ρ	Х	т	3rd	4th	Rushing	Passing	Penalties
Alcoa	14	05:58	5	0	0	5	3-3	0-0	13-129		2-9
Liberty Technology	0	06:02	3	2	0	5	1-3	0-1	10-41	2-7-1-33	0-0

# Quickie Statistics (3rd Quarter Cumulative) Alcoa vs. Liberty Technology (12/2/2016 at Cookeville, Tenn.)

	ALCOA	LIB
Score	31	12
FIRST DOWNS	15	12
RUSHES-YARDS (NET)	37-269	30-123
PASSING-YARDS (NET)	11	77
Passes Att-Comp-Int	4-1-0	12-5-1
TOTAL OFFENSE PLAYS-YARDS	41-280	42-200
Fumble Returns-Yards	0-0	0-0
Punt Returns-Yards	0-0	0-0
Kickoff Returns-Yards	2-48	5-106
Interception Returns-Yards	1-0	0-0
Punts (Number-Avg)	1-28	2-23.5
Fumbles-Lost	0-0	0-0
Penalties-Yards	7-60	5-47
Possession Time	18:16	17:44
Third-Down Conversions	4-8	3-8
Fourth-Down Conversions	1-1	1-2

Liberty Technology

## Alcoa

Rushing	No.	Gain	Loss	Net	TD	Lg	Avg	Rushing	No.	Gain	Loss	Net	TD	Lg	Avg
Wright	18	165	-4	161	. 0	72	8.9	Ballard	9	59	-2	57	0	32	6.3
Myers	11	73	-3	70	0	19	6.4	Pewitte	7	31	0	31	0	13	4.4
								Newble	13	42	-1	41	0	11	3.2
Passing		C-A-I	Yds	тр	) Lg	9	Sack	Passing		C-A-I	Yds	TD	Lg		Sack
Myers		1-4-0	11	C	-		0	Newble		5-12-1	77	0	26		0
Receiving			No.	Yds	тр	Tgt	Lg	Receiving		No.	Yds	т	D	Tgt	Lg
Ogle-Kellogg			1	11	0	4	11	Castille		3	27		0	5	10
- ]								Leasure		2	50		0	4	26
Punting		No.	Yds	Avg	Lg	In20	тв	Punting	No	. Yds	Ave	g L	g	In20	тв
Ogle-Kellogg		1	28	28.0	28	1	0	Newble		1 41	41.0	) 4	1	0	0
5 55								Castille		1 6	6.0	)	6	0	0
Dunt Deturne			Ne		(and a	TD	1.4	Dunt Dohumo			No	V.	- vel e	TD	1.4
Punt Returns	•		No.	1	ards	TD	Lg	Punt Returns			No.	Te	ards	TD	Lg
Kick Returns			No.	۱	′ards	TD	Lg	Kick Returns			No.	Ya	ards	TD	Lg
Di. Johnson			1		24	0	24	Long			1		41	0	41
Wright			1		24	0	24	Bush			2		37	0	
								Castille			2		28	0	15
Tackles	ı	JA-A	То		Sa	cks	TFL	Tackles	U	A-A	Tota	I	Sad	cks	TFL
Cox		4-3		5.5		0.0	0.0	Long		3-2	4.0			0.0	0.0
Warwick		8-1		8.5		0.0	0.0	Montague		5-0	5.0			0.0	0.0
Ray		3-4		5.0		0.0	2.0	Dunlap		3-2	4.0			0.0	0.0
T. Woody		5-0		5.0		0.0	0.0	Ballard		3-2	4.0	)		0.0	1.0
	Scoring														/-Н
								7-47 2:40						-	7-0
		lard 32 y					5ifiiui), 4	2-19 0:46							.4-0 .4-6
2nd 07:09	ALCOA -	B. Smith	n 37 yd F	G 9-48	3 5:09									1	.7-6
		lard 1 yc					C								7-12
		Wright Myers 6						5-82 2:03 42 3:55							4-12 1-12

# Quickie Statistics (3rd Quarter only) Alcoa vs. Liberty Technology (12/2/2016 at Cookeville, Tenn.)

ALCOA	LIB
14	0
5	5
13-129	10-41
	33
	7-2-1
13-129	17-74
0-0	0-0
0-0	0-0
0-0	2-29
1-0	0-0
-	-
0-0	0-0
2-9	0-0
05:58	06:02
3-3	1-3
0-0	0-1
	14 5 13-129  13-129 0-0 0-0 0-0 0-0 1-0 - - 0-0 2-9 05:58 3-3

Liberty Technology

## Alcoa

Rushing	No.	Gain	Loss	Net	TD	Avg	Lg	Rushing	No.	Gain	Loss	Net	TD	Avg	Lg
Wright	6	91	0	91	1	15.2	72	Ballard	2	10	-2	8	0	4	10
Myers	4	16	-3	13	1	3.3	9	Pewitte	4	17	0	17	0	4.3	1
								Newble	4	16	0	16	0	4	11
Passing		C-A-I	Yds	TD	Lg	:	Sack	Passing		C-A-I	Yds	TD	Lg	9	5ack
								Newble		2-7-1	33	0	24		0
Receiving		No.	Yar	rds	TD	Tgt	Lg	Receiving		No.	Yar	ds	TD	Tgt	Lg
								Castille		1		9	0	3	g
								Leasure		1	:	24	0	1	24
Punting	No.	Yds	Avg	L	ng	In20	ТВ	Punting	No	. Yds	Avg	Ln	g	In20	тв
Punt Returns			No.	Y	ards	TD	Lg	Punt Returns			No.	Ya	ards	TD	Lg
Kick Returns			No.	Y	ards	TD	Lg	Kick Returns			No.	Ya	ards	TD	Lg
								Bush			1		14	0	14
								Castille			1		15	0	15
Tackles	U	<b>A-A</b>	Tota	al	Sac	:ks	TFL	Tackles	U	IA-A	Tota	I	Sac	:ks	TFL
Сох		2-1	2	.5		0.0	0.0	Long		1-0	1.0	0		0.0	0.0
Warwick		3-1	3			0.0	0.0	Montague		1-0	1.0			0.0	0.0
Ray		1-1		.5		0.0	1.0	Dunlap		1-2	2.			0.0	0.0
T. Woody		2-0	2.	.0		0.0	0.0	Ballard		1-0	1.0	0		0.0	1.0
	coring													V	н
3rd 06:01 AL	<u> </u>	Vright 72				hu D	Smith), 5	02 2.02						24	-12

## Play-by-Play Summary (4th quarter) Alcoa vs. Liberty Technology (12/2/2016 at Cookeville, Tenn.)

- 2-7 LIB35 Start of 4th guarter, clock 12:00.
- LIB35 Castille rush for loss of 4 yards to the LIB31 (Dunkin). 2-7
- 3-11 LIB31 Newble pass incomplete to Pewitte, QB hurry by Dunkin.
- 4-11 LIB31 Castille punt 39 yards to the ALCOA30, downed.

4 plays, 9 yards, 1:23

#### ALCOA drive start at 10:57.

1-10 ALCOA30 Myers pass complete to Ogle-Kellogg for 70 yards to the LIB0, 1ST DOWN ALCOA, TOUCHDOWN, clock 10:46. Ρ B. Smith kick attempt good. 1-0 LIB03

#### Alcoa 38, Liberty Technology 12

1 plays 70 yards 0.11

		1 plays, 70 yards, 0:11	
	LIB29 LIB31 LIB31	B. Smith kickoff 52 yards to the LIB8, Long return 21 yards to the LIB29 (Rodriguez). <b>OGY drive start at 10:46.</b> Newble rush for 2 yards to the LIB31 (T. Woody). Newble pass incomplete to Wilder. Newble sacked for loss of 3 yards to the LIB28 (Dunkin). Castille punt 38 yards to the ALCOA34, out-of-bounds. <i>3 plays, -1 yards, 1:39</i>	
ALCOA	drive start	at 09:07.	
1-10	ALCOA34	McNear rush for 6 yards to the ALCOA40 (Dunlap).	
2-4	ALCOA40	Tyson rush for 49 yards to the LIB11, 1ST DOWN ALCOA (Long).	R
1-10	LIB11	McNear rush for 2 yards to the LIB9 (Bush).	
2-8	LIB09	McNear rush for no gain to the LIB9 (Long).	
3-8	LIB09	Tyson rush for 7 yards to the LIB2 (Long).	_
4-1	LIB02	McNear rush for 2 yards to the LIB0, 1ST DOWN ALCOA, TOUCHDOWN, clock 06:08.	R
1-0	LIB03	B. Smith kick attempt good.	
		Alcoa 45, Liberty Technology 12	
		6 plays, 66 yards, 2:59	
		Rankin kickoff 42 yards to the LIB18, Bush return 0 yards to the LIB18 (Cox).	
LIBERT	Y TECHNOL	.OGY drive start at 06:08.	
	LIB18	Ballard rush for 20 yards to the LIB38, 1ST DOWN LIB (Di. Johnson).	R
1-10		Newble rush for loss of 7 yards to the LIB31 (Rodriguez).	
2-17	LIB31	PENALTY ALCOA offside (J. Carter) 5 yards to the LIB36.	
2-12		Ballard rush for 11 yards to the LIB47 (Cox).	
3-1	LIB47	Newble rush for loss of 2 yards to the LIB45 (Di. Johnson).	-
4-3	LIB45	Newble pass complete to Castille for 5 yards to the 50 yardline, 1ST DOWN LIB.	Р

- Ballard rush for loss of 1 yard to the LIB49 (Rodriguez; Dunkin). LIB49 2-11
- Newble rush for loss of 7 yards to the LIB42 (C. Woody). Newble pass complete to Wilder for 4 yards to the LIB46, out-of-bounds. 3-18 LIB42
- Castille punt 53 yards to the ALCOA1, downed. 4-14 LIB46
  - 8 plays, 28 yards, 4:19

#### ALCOA drive start at 01:49.

1-10 LIB50

1-10	ALCOA01	McNear rush for 63 yards to the LIB36, 1ST DOWN ALCOA (Montague).	R
1-10	LIB36	PENALTY LIB offside (Brown) 5 yards to the LIB31.	
1-5	LIB31	Timeout Alcoa, clock 01:00.	
1-5	LIB31	Tyson rush for no gain to the LIB31 (I. Thomas).	
2-5	LIB31	McCord rush for 1 yard to the LIB30 (Fitzhugh).	
3-4	LIB30	End of game, clock 00:00.	

3 plays, 69 yards, 1:49

#### Alcoa 45, Liberty Technology 12 Time 1st Downs Conversions

		THILE		56 6		113	CONVE	1310113				
Quarter Summary	Score	Poss	R	Ρ	Х	т	3rd	4th	Rushing	Passing	Penalties	
Alcoa	14	04:59	3	1	0	4	0-1	1-1	9-130	1-1-0-70	1-5	
Liberty Technology	0	07:01	1	1	0	2	0-4	1-1	9-9	2-4-0-9	1-5	

## Quickie Statistics (4th Quarter only) Alcoa vs. Liberty Technology (12/2/2016 at Cookeville, Tenn.)

	ALCOA	LIB
Score	14	0
FIRST DOWNS	4	2
RUSHES-YARDS (NET)	9-130	9-9
PASSING-YARDS (NET)	70	9
Passes Att-Comp-Int	1-1-0	4-2-0
TOTAL OFFENSE PLAYS-YARDS	10-200	13-18
Fumble Returns-Yards	0-0	0-0
Punt Returns-Yards	0-0	0-0
Kickoff Returns-Yards	0-0	2-21
Interception Returns-Yards	0-0	0-0
Punts (Number-Avg)	-	3-43.3
Fumbles-Lost	0-0	0-0
Penalties-Yards	1-5	1-5
Possession Time	04:59	07:01
Third-Down Conversions	0-1	0-4
Fourth-Down Conversions	1-1	1-1

Liberty Technology

## Alcoa

Rushing	No.	Gain	Loss	Net	TD	Avg	Lg	Rushing	No.	Gain	Loss	Net	TD	Avg	Lg
McNear	5	73	0	73	1	14.6	63	Ballard	3	31	-1	30	0	10	-
Tyson	3	56	0	56	0	18.7	49	Newble	4	2	-16	-14	0	-3.5	
								Castille	1	0	-4	-4	0	-4	
Passing		C-A-I	Yds	TD	Lg	9	Sack	Passing		C-A-I	Yds	TD	Lg	:	Sack
Myers		1-1-0	70	1			0	Newble		2-4-0	6	0			1
Receiving		No.	Ya	ards	TD	Tgt	Lg	Receiving		No.	Yar	ds	TD	Tgt	Lg
Ogle-Kellogg		1		70	1	1	70	Castille		1		5	0	1	5
								Wilder		1		4	0	2	4
Punting	No	. Yds	Avg	L	ng	In20	тв	Punting	No.	Yds	Avg	, L	ng	In20	тв
								Castille	3	130	43.3	}	53	1	0
Punt Returns			No.	Y	ards	TD	Lg	Punt Returns			No.	Y	ards	TD	Lg
Kick Returns			No.	Y	ards	TD	Lg	Kick Returns			No.	Y	ards	TD	Lg
								Long			1		21	0	21
								Bush			1		0	0	0
Tackles	ι	JA-A	Tot	al	Sad	cks	TFL	Tackles	U	IA-A	Tota	al	Sa	cks	TFL
Cox		2-0	2	.0		0.0	0.0	Long		3-0	3.	0		0.0	0.0
T. Woody		1-0	1	.0		0.0	0.0	Montague		1-0	1.			0.0	0.0
								Dunlap		1-0	1.	0		0.0	0.0

•		Scoring Play	V-H
4th	10:46	ALCOA - Ogle-Kellogg 70 yd TD PASS from Myers (KICK by B. Smith), 1-70 0:11	38-12
4th	06:08	ALCOA - McNear 2 yd TD RUSH (KICK by B. Smith), 6-66 2:59	45-12

## 2015 Class 3A State Football Playoffs

November 6 - December 5, 2015





#### Notes:

All times are local time. In the first and second rounds the higher seeded team shall be the host school. In the third round and semifinals in odd-numbered years the top team in each bracket shall be the host team. If two teams from the same region meet in the third round, the team seeded higher in the region standings shall host.

## Scoring Summary (Final) The Automated ScoreBook CPA vs Alcoa (Dec 04, 2015 at Cookeville, Tenn.)

CPA (13-2) vs. Alcoa (14-1) Date: Dec 04, 2015 • Site: Cookeville, Tenn. • Stadium: Tucker Stadium Attendance:

Score by Quarters	1	2	3	4	Total
СРА	0	0	0	0	0
Alcoa	0	3	7	10	20

	H
2nd 04:51 ALCOA - Ben Smith 28 yd field goal, 15-68 7:04 0 -	3
3rd 07:40 ALCOA - Malik Salter 2 yd run (Ben Smith kick), 11-76 4:20 0 -	10
4th 11:57 ALCOA - Malik Salter 1 yd run (Ben Smith kick), 12-84 5:07 0 -	17
06:36 ALCOA - Ben Smith 33 yd field goal, 8-40 3:59 0 -	20

Kickoff time: 3 PM • End of Game: 5:18 • Total elapsed time: 2:18
Officials: Referee: Al Pond; Umpire: Al Ray; Linesman: Mark Murphy;
Line judge: Craig Gonsewski; Back judge: Neylan Roberts; Field judge: Wayne Lindsey;
Side judge: Jason Hambrick; Center judge: ECO: Robert Pack;
Temperature: 48 • Wind: E at 5 • Weather: Sunny, nice
Offensive MVP: Jon Decker (Alcoa)
Defensive MVP: Jaylen Myers (Alcoa)

## Team Statistics (Final) The Automated ScoreBook CPA vs Alcoa (Dec 04, 2015 at Cookeville, Tenn.)

	СРА	ALCOA
FIRST DOWNS	4	19
Rushing	2	11
Passing	2	6
Penalty	0	2
NET YARDS RUSHING	19	215
Rushing Attempts	27	51
Average Per Rush	0.7	4.2
Rushing Touchdowns	0	2
Yards Gained Rushing	56	238
Yards Lost Rushing	37	23
NET YARDS PASSING	74	119
Completions-Attempts-Int	4-4-0	9-16-1
Average Per Attempt	18.5	7.4
Average Per Completion	18.5	13.2
Passing Touchdowns	0	0
TOTAL OFFENSE YARDS	93	334
Total offense plays	31	67
Average Gain Per Play	3.0	5.0
Fumbles: Number-Lost	1-1	2-0
Penalties: Number-Yards	6-43	3-25
PUNTS-YARDS	4-142	2-48
Average Yards Per Punt	35.5	24.0
Net Yards Per Punt	35.5	24.0
Inside 20	1	1
50+ Yards	1	0
Touchbacks	0	0
Fair catch	3	0
KICKOFFS-YARDS	1-58	5-207
Average Yards Per Kickoff	58.0	41.4
Net Yards Per Kickoff	51.0	33.2
Touchbacks	0	1
Punt returns: Number-Yards-TD	1-0-0	0-0-0
Average Per Return	0.0	0.0
Kickoff returns: Number-Yds-TD	4-21-0	1-7-0
Average Per Return	5.2	7.0
Interceptions: Number-Yds-TD	1-27-0	0-0-0
Fumble Returns: Number-Yds-TD	0-0-0	0-0-0
Miscellaneous Yards	0	0
Possession Time	15:25	32:35
1st Quarter	6:53	5:07
2nd Quarter	2:07	9:53
3rd Quarter	2:36	9:24
4th Quarter	3:49	8:11
Third-Down Conversions	1 of 8	5 of 14
Fourth-Down Conversions	0 of 1	2 of 3
Red-Zone Scores-Chances	0-0	4-6
Touchdowns	0-0	2-6
Field goals	0-0	2-6
Sacks By: Number-Yards	0-0	4-29
PAT Kicks	0-0	4-29
Field Goals	0-0	2-2
Points off turnovers	0-1	0
	0	U

## Individual Statistics (Final) The Automated ScoreBook CPA vs Alcoa (Dec 04, 2015 at Cookeville, Tenn.)

## СРА

## Alcoa

RushingNo. Gain LossNetTDLgAvgChip Omer10392370123.7Wallace Barrett3532050.7John Orr100000.0Wright Nabors201-100-0.5	RushingNo. Gain LossNetTDLgAvgJaylen Myers1211531120369.3Karim Shereef196319440122.3Malik Salter1023122282.2Dustin Clabough311011063.7
TEAM102-200-2.0Zack Weatherly101229-1704-1.7Totals275637190120.7	Cameron Woody11101101111.0TayLen McNear411011052.8Mitchell McClurg1303033.0Jack Warwick1101011.0Totals51238232152364.2
PassingC-A-IYdsTDLongSackZack Weatherly4-4-0740454Totals4-4-0740454	PassingC-A-IYdsTDLongSackJaylen Myers9-15-11190400Dustin Clabough0-1-00000Totals9-16-11190400
ReceivingNo. YardsTDLongWallace Barrett250045Price Purdue113013John Orr111011Totals474045	ReceivingNo. YardsTDLongDustin Clabough539010Tykee Ogle-Kellogg274040Larry Hodge1505Jack Warwick1101Totals9119040
PuntingNo.YdsAvgLongIn20TBPrice Purdue414235.55010Totals414235.55010	PuntingNo.YdsAvgLongIn20TBMitchell McClurg11010.01000Tykee Ogle-Kellogg13838.03810Totals24824.03810
PuntKickoffInterceptReturnsNoYdsLgNoYdsLgNoYdsLgWallace Barrett10011111000Bryce McCormick000122000Price Purdue00028812727Totals1004211112727	PuntKickoffInterceptReturnsNo YdsLgNo YdsLgNo YdsLgCameron Woody0001700Totals00017700
Field goals Otr Time Dist Result Harrison Myers 2nd 11:55 51 yards Missed	Field goalsOtrTimeDistResultBen Smith2nd04:5128 yardsGoodBen Smith4th06:3633 yardsGood
KickoffsNo.YardsAvgTBOBHarrison Myers15858.000	KickoffsNo. YardsAvgTBOBBen Smith520741.410
All-purposeRunRcvKRPRIRTotalWallace Barrett250110063Price Purdue013802748Chip Omer3700037John Orr01100011	All-purposeRunRcvKRPRIRTotalJaylen Myers1120000112Tykee Ogle-Kellogg07400074Dustin Clabough113900050Karim Shereef44000044

FUMBLES: CPA-Zack Weatherly 1-1. Alcoa-Karim Shereef 1-0; Jaylen Myers 1-0.

## Defensive Statistics (Final) The Automated ScoreBook CPA vs Alcoa (Dec 04, 2015 at Cookeville, Tenn.)

# CPA	Solo	Ast	Total	Sacks-Yds	TFL-Yds	FF	FR-Yds	Int-Yds	BrUp	Blks	QBH
45 Chip Omer	9	2	11	-	1.0-3	-	-	-	-	-	-
17 John Orr	9	1	10	-	-	-	-	-	-	-	-
25 Wallace Barrett	7	2	9	-	2.0-8	-	-	-	-	-	-
10 Andrew Howard	6	1	7	-	-	-	-	-	1	-	-
21 Jacob Webster	5	1	6	-	-	1	-	-	-	-	-
55 Cole Smith	3	0	3	-	1.0-2	-	-	-	-	-	1
2 Zack Weatherly	3	0	3	-	-	-	-	-	-	-	-
24 Spencer Hagan	2	1	3	-	-	-	-	-	-	-	-
72 Rooke Young	2	1	3	-	2.0-2	-	-	-	-	-	1
9 Price Purdue	2	0	2	-	-	-	-	1-27	-	-	-
34 James Deaton	1	1	2	-	-	-	-	-	-	-	-
27 Alston Gage	1	1	2	-	-	-	-	-	-	-	-
51 Brad Smith	1	1	2	-	-	-	-	-	-	-	-
63 Sam McDougal	1	0	1	-	-	-	-	-	-	-	-
Totals	52	12	64	0.0-0	6.0-15	1	0-0	1-27	1	0	2
# Alcoa	Solo	Ast	Total :	Sacks-Yds	TFL-Yds	FF	FR-Yds	Int-Yds	BrUp	Blks	QBH
# Alcoa 18 Mitchell McClurg	Solo 3	Ast 4	Total : 7	Sacks-Yds -	TFL-Yds 1.0-3	FF -	FR-Yds 1-0	Int-Yds -	BrUp -	Blks -	QBH -
				Sacks-Yds - 1.0-4		FF - 1		Int-Yds - -	BrUp - -	Blks - -	<u>QBH</u> - -
18 Mitchell McClurg 56 Jon Decker 14 Terran Cox	3	4	7	-	1.0-3	-		Int-Yds - - -	BrUp - -	Blks - -	<u>QBH</u> - -
<ul><li>18 Mitchell McClurg</li><li>56 Jon Decker</li><li>14 Terran Cox</li><li>21 Tristan Woody</li></ul>	3 3	4 3	7 6	- 1.0-4 -	1.0-3	-		Int-Yds - - - -	BrUp - - -	BIks - - -	<u>QBH</u> - - -
18 Mitchell McClurg 56 Jon Decker 14 Terran Cox	3 3 4	4 3 0	7 6 4	-	1.0-3	-		<u>Int-Yds</u> - - - - -	BrUp - - - -	BIks - - - -	<u>QBH</u> - - - -
<ul><li>18 Mitchell McClurg</li><li>56 Jon Decker</li><li>14 Terran Cox</li><li>21 Tristan Woody</li></ul>	3 3 4 3	4 3 0 1	7 6 4 4	- 1.0-4 -	1.0-3 1.0-4 - -	-		<u>Int-Yds</u> - - - - - -	BrUp - - - - - -	Blks - - - - - -	<u>QBH</u> - - - - -
<ul> <li>18 Mitchell McClurg</li> <li>56 Jon Decker</li> <li>14 Terran Cox</li> <li>21 Tristan Woody</li> <li>46 Garrett Livesay</li> </ul>	3 3 4 3 3	4 3 0 1 1	7 6 4 4 4	- 1.0-4 -	1.0-3 1.0-4 - -	-		Int-Yds - - - - - - - - - -	BrUp - - - - - - -	Blks 	<u>QBH</u> - - - - - -
<ul> <li>18 Mitchell McClurg</li> <li>56 Jon Decker</li> <li>14 Terran Cox</li> <li>21 Tristan Woody</li> <li>46 Garrett Livesay</li> <li>23 Jack Warwick</li> </ul>	3 3 4 3 3 2	4 3 0 1 1 1	7 6 4 4 4 3	- 1.0-4 - 1.0-3 -	1.0-3 1.0-4 - 1.0-3 -	-		Int-Yds - - - - - - - - - - - - - -	BrUp - - - - - - - - - - -	Blks - - - - - - - - - - - -	<u>QBH</u> - - - - - - - -
<ul> <li>18 Mitchell McClurg</li> <li>56 Jon Decker</li> <li>14 Terran Cox</li> <li>21 Tristan Woody</li> <li>46 Garrett Livesay</li> <li>23 Jack Warwick</li> <li>6 Ryan Clark</li> </ul>	3 3 4 3 2 2	4 3 0 1 1 1 0	7 6 4 4 4 3 2	- 1.0-4 - 1.0-3 -	1.0-3 1.0-4 - 1.0-3 - 1.0-8	-		Int-Yds - - - - - - - - - - - - - - - - -	BrUp - - - - - - - - - - - - - - -	Blks - - - - - - - - - - - - - - - - - - -	QBH - - - - - - - - - - - - -
<ul> <li>18 Mitchell McClurg</li> <li>56 Jon Decker</li> <li>14 Terran Cox</li> <li>21 Tristan Woody</li> <li>46 Garrett Livesay</li> <li>23 Jack Warwick</li> <li>6 Ryan Clark</li> <li>10 Cameron Woody</li> </ul>	3 3 4 3 3 2 2 2 2	4 3 0 1 1 1 0 0	7 6 4 4 3 2 2	- 1.0-4 - 1.0-3 - 1.0-8 -	1.0-3 1.0-4 - 1.0-3 - 1.0-8 1.0-2	-		Int-Yds	BrUp 	Blks 	QBH - - - - - - - - - - - - - - - - - - -
<ul> <li>18 Mitchell McClurg</li> <li>56 Jon Decker</li> <li>14 Terran Cox</li> <li>21 Tristan Woody</li> <li>46 Garrett Livesay</li> <li>23 Jack Warwick</li> <li>6 Ryan Clark</li> <li>10 Cameron Woody</li> <li>7 Matthew McClurg</li> </ul>	3 3 4 3 3 2 2 2 2 2 2 2	4 3 0 1 1 1 0 0 0	7 6 4 4 3 2 2 2 2	- 1.0-4 - 1.0-3 - 1.0-8 -	1.0-3 1.0-4 - 1.0-3 - 1.0-8 1.0-2	-		Int-Yds	BrUp 	Blks - - - - - - - - - - - - - - - - - - -	QBH - - - - - - - - - - - - - - - - - - -
<ul> <li>18 Mitchell McClurg</li> <li>56 Jon Decker</li> <li>14 Terran Cox</li> <li>21 Tristan Woody</li> <li>46 Garrett Livesay</li> <li>23 Jack Warwick</li> <li>6 Ryan Clark</li> <li>10 Cameron Woody</li> <li>7 Matthew McClurg</li> <li>13 Jaylen Myers</li> </ul>	3 3 4 3 2 2 2 2 2 2 1	4 3 0 1 1 1 0 0 0 0 0	7 6 4 4 3 2 2 2 2 1	- 1.0-4 - 1.0-3 - 1.0-8 -	1.0-3 1.0-4 - 1.0-3 - 1.0-8 1.0-2	-		Int-Yds	BrUp 	Blks 	QBH - - - - - - - - - - - - - - - - - - -
<ul> <li>18 Mitchell McClurg</li> <li>56 Jon Decker</li> <li>14 Terran Cox</li> <li>21 Tristan Woody</li> <li>46 Garrett Livesay</li> <li>23 Jack Warwick</li> <li>6 Ryan Clark</li> <li>10 Cameron Woody</li> <li>7 Matthew McClurg</li> <li>13 Jaylen Myers</li> <li>1 Dustin Clabough</li> </ul>	3 3 4 3 2 2 2 2 2 2 1 1	4 3 0 1 1 1 0 0 0 0 0 0 0	7 6 4 4 3 2 2 2 2 1 1	- 1.0-4 - 1.0-3 - 1.0-8 -	1.0-3 1.0-4 - - 1.0-3 - 1.0-8 1.0-2 1.0-14 -	-		Int-Yds	BrUp 	Blks 	QBH - - - - - - - - - - - - - - - - - - -
<ul> <li>18 Mitchell McClurg</li> <li>56 Jon Decker</li> <li>14 Terran Cox</li> <li>21 Tristan Woody</li> <li>46 Garrett Livesay</li> <li>23 Jack Warwick</li> <li>6 Ryan Clark</li> <li>10 Cameron Woody</li> <li>7 Matthew McClurg</li> <li>13 Jaylen Myers</li> <li>1 Dustin Clabough</li> <li>84 Bryson Motley</li> </ul>	3 3 4 3 2 2 2 2 2 1 1 1 1	4 3 0 1 1 1 1 0 0 0 0 0 0 0 0 0	7 6 4 3 2 2 2 2 1 1 1 1	- 1.0-4 - 1.0-3 - 1.0-8 -	1.0-3 1.0-4 - - 1.0-3 - 1.0-8 1.0-2 1.0-14 -	-		Int-Yds	BrUp 	Blks 	QBH - - - - - - - - - - - - - - - - - - -
<ul> <li>18 Mitchell McClurg</li> <li>56 Jon Decker</li> <li>14 Terran Cox</li> <li>21 Tristan Woody</li> <li>46 Garrett Livesay</li> <li>23 Jack Warwick</li> <li>6 Ryan Clark</li> <li>10 Cameron Woody</li> <li>7 Matthew McClurg</li> <li>13 Jaylen Myers</li> <li>1 Dustin Clabough</li> <li>84 Bryson Motley</li> <li>12 Larry Hodge</li> </ul>	3 3 4 3 2 2 2 2 2 1 1 1 1 1	4 3 0 1 1 1 0 0 0 0 0 0 0 0 0 0 0	7 6 4 3 2 2 2 2 1 1 1 1 1	- 1.0-4 - 1.0-3 - 1.0-8 -	1.0-3 1.0-4 - - 1.0-3 - 1.0-8 1.0-2 1.0-14 -	-		Int-Yds	BrUp 	Blks 	QBH - - - - - - - - - - - - - - - - - - -
<ul> <li>18 Mitchell McClurg</li> <li>56 Jon Decker</li> <li>14 Terran Cox</li> <li>21 Tristan Woody</li> <li>46 Garrett Livesay</li> <li>23 Jack Warwick</li> <li>6 Ryan Clark</li> <li>10 Cameron Woody</li> <li>7 Matthew McClurg</li> <li>13 Jaylen Myers</li> <li>1 Dustin Clabough</li> <li>84 Bryson Motley</li> <li>12 Larry Hodge</li> <li>40 Davis Maples</li> </ul>	3 3 4 3 2 2 2 2 2 1 1 1 1 1 1 1	4 3 0 1 1 1 0 0 0 0 0 0 0 0 0 0 0 0 0 0 0	7 6 4 3 2 2 2 1 1 1 1 1 1 1	- 1.0-4 - 1.0-3 - 1.0-8 -	1.0-3 1.0-4 - - 1.0-3 - 1.0-8 1.0-2 1.0-14 -	-		Int-Yds	BrUp 		QBH - - - - - - - - - - - - - - - - - - -

## Drive Chart (By Team) (Final) The Automated ScoreBook CPA vs Alcoa (Dec 04, 2015 at Cookeville, Tenn.)

Drive Started							Drive Ended					umed
Team	Qtr	Spot	Time	Obt	ained	Spot	Tim	ne	How lost		PI - Yd	s TOP
CPA	1st	C20	12:00	Kicl	koff	C26	10:	08	Punt		3 - 6	1:52
CPA		C25	07:08	Pun	t	C29	05:	10	Punt		3 - 4	1:58
CPA		C13	03:03	Pun	t	A34	11:	55	Missed FG		8 - 53	3:08
CPA	2nd	C31	04:51	Kick	koff	C30	03:	06	Fumble		3 - (1)	1:45
CPA		C27	00:17	Inte	erception	C25	00:	00	End of half		1 - (2)	0:17
CPA	3rd	C17	07:40	Kick	koff	C34	05:	04	Punt		4 - 17	2:36
CPA	4th	C30	11:57	Kicl	koff	C21	10:	35	Punt		3 - (9)	1:22
CPA		C36	06:36	Kick	koff	C32	04:	37	Downs		5 - (4)	1:59
CPA		C10	00:28	Dov	vns	C09	00:	00	End of half		2 - (1)	0:28
				1st	2nd	3rd	ł	4th	1st	2no	d	
CP	A			Qtr	Qtr	Qtr	-	Qtr	Half	Hal	lf Tot	al
Tin	ne of pos	ssessio	n	06:53	02:07	02:3	6	03:49	09:00	06:2	25 15:2	25
3rc	d down c	onvers	ions	1-4	0-1	0-1		0-2	1-5	0-3	3 1-8	3
Av	erage fie	eld posi	tion	C19	C29	C17	7	C25	C23	C23	3 C2	3
4th	n down c	onvers	ions	0-0	0-0	0-0	)	0-1	0-0	0-1	1 0-1	1
			Drive	e Starte	h		I	Drive	Ended		Consu	imed
Toom	Otr	Spot	Time		ainad	Spot	Tim					

Drive Started							DIVELINE					neu
Team	Qtr	Spot	Time	Obt	ained	Spot	Time	е	How lost		PI - Yds	TOP
ALCOA	1st	A40	12:00	Pos	session	A40	12:0	0	Kickoff		0 - 0	0:00
ALCOA		A45	10:08	Pur	nt	C35	07:0	8	Punt		7 - 20	3:00
ALCOA		A43	05:10	Pur	nt	A49	03:0	)3	Punt		3 - 6	2:07
ALCOA	2nd	A20	11:55	Mis	sed FG	C12	04:5	51	*FIELD GOA	۹L	15 - 68	7:04.
ALCOA		C30	03:06	- Fur	nble	C24	00:1	7	Interceptio	n	6 - 6	2:49.
ALCOA	3rd	A24	12:00	Kic	<off< td=""><td>C00</td><td>07:4</td><td>0</td><td>*TOUCHDO</td><td>WN</td><td>11 - 76</td><td>4:20.</td></off<>	C00	07:4	0	*TOUCHDO	WN	11 - 76	4:20.
ALCOA		A16	05:04	Pur	nt	C00	11:5	7	*TOUCHDO	WN	12 - 84	5:07.
ALCOA	4th	A44	10:35	Pur	nt	C16	06:3	6	*FIELD GOA	۹L	8 - 40	3:59.
ALCOA		C32	04:37	Dov	vns	C10	00:2	8	Downs		7 - 22	4:09.
		•										
				1st	2nd	3rc	k	4th	1st	2no	d	
Alco	а			Qtr	Qtr	Qtr	-	Qtr	Half	Hal	lf Tota	1
Time	of pos	sessio	n	05:07	09:53	09:2	24 (	08:11	15:00	17:3	35 32:3	5
3rd d	down c	onvers	ions	0-2	2-6	2-3	5	1-3	2-8	3-6	5 5-14	Ļ
Aver	age fie	ld posi	tion	A44	A45	A20	)	C44	A44	A38	8 A41	
4th c	down c	onvers	ions	0-0	1-1	1-1		0-1	1-1	1-2	2 2-3	

## Drive Chart (By Quarter) (Final) The Automated ScoreBook CPA vs Alcoa (Dec 04, 2015 at Cookeville, Tenn.)

	Drive Started					Drive	e Ended	Consum	ned
Team	Qtr	Spot	Time	Obtained	Spot	Time	How lost	PI - Yds	TOP
ALCOA	1st	A40	12:00	Possession	A40	12:00	Kickoff	0 - 0	0:00
CPA		C20	12:00	Kickoff	C26	10:08	Punt	3 - 6	1:52
ALCOA		A45	10:08	Punt	C35	07:08	Punt	7 - 20	3:00
CPA		C25	07:08	Punt	C29	05:10	Punt	3 - 4	1:58
ALCOA		A43	05:10	Punt	A49	03:03	Punt	3 - 6	2:07
CPA		C13	03:03	Punt	A34	11:55	Missed FG	8 - 53	3:08
ALCOA	2nd	A20	11:55	Missed FG	C12	04:51	*FIELD GOAL	15 - 68	7:04 .
CPA		C31	04:51	Kickoff	C30	03:06	Fumble	3 - (1)	1:45
ALCOA		C30	03:06	Fumble	C24	00:17	Interception	6 - 6	2:49.
CPA		C27	00:17	Interception	C25	00:00	End of half	1 - (2)	0:17
ALCOA	3rd	A24	12:00	Kickoff	C00	07:40	<b>*TOUCHDOWN</b>	11 - 76	4:20.
CPA		C17	07:40	Kickoff	C34	05:04	Punt	4 - 17	2:36
ALCOA		A16	05:04	Punt	C00	11:57	*TOUCHDOWN	12 - 84	5:07.
CPA	4th	C30	11:57	Kickoff	C21	10:35	Punt	3 - (9)	1:22
ALCOA		A44	10:35	Punt	C16	06:36	*FIELD GOAL	8 - 40	3:59.
CPA		C36	06:36	Kickoff	C32	04:37	Downs	5 - (4)	1:59
ALCOA		C32	04:37	Downs	C10	00:28	Downs	7 - 22	4:09.
CPA		C10	00:28	Downs	C09	00:00	End of half	2 - (1)	0:28

Play-by-Play Summary (1st quarter) CPA vs Alcoa (Dec 04, 2015 at Cookeville, Tenn.)

Captains for CPA: 66,	. 3, 45, 17	
Captains for Alcoa: 6,	7, 18, 56	
CPA has won the toss	s and will receive the football.	
1-10 CPA 40	Change of possession, ALCOA ball on ALCOA40, 1st and 10.	
	Smith kickoff 60 yards to the CPA0, touchback.	
CPA drive start at 1	2:00.	
1-10 CPA 20	Omer rush for 1 yard to the CPA21 (Mi. McClurg; Decker).	
2-9 CPA 21	Barrett rush for 5 yards to the CPA26 (Warwick).	
3-4 CPA 26	Barrett rush for no gain to the CPA26 (T. Woody).	
4-4 CPA 26	Purdue punt 29 yards to the ALCOA45, fair catch by Clabough.	
	3 plays, 6 yards, 1:52	
ALCOA drive start a		
1-10 Alcoa 45		
2-3 CPA 48	Myers pass complete to Hodge for 5 yards to the CPA43, 1ST DOWN ALCOA, out-of-bounds (C.	P1
	Smith).	
1-10 CPA 43	Clabough rush for 6 yards to the CPA37 (Orr; Barrett).	
2-4 CPA 37	Myers rush for 5 yards to the CPA32, 1ST DOWN ALCOA (Orr).	R2
1-10 CPA 32	Shereef rush for no gain to the CPA32 (Barrett).	112
2-10 CPA 32	Myers pass incomplete to Ogle-Kellogg.	
3-10 CPA 32	Myers rush for loss of 3 yards to the CPA35 (Omer).	
4-13 CPA 35	Mi. McClurg punt 10 yards to the CPA25, downed.	
4-13 CPA 35	nii. McCidig punt 10 yards to the CPA25, downed. 7 plays, 20 yards, 3:00	
CPA drive start at C	, , , , , , , , , , , , , , , , , , , ,	
1-10 CPA 25		
1-10 CPA 25	Weatherly rush for 4 yards to the CPA29 (Clabough), PENALTY CPA holding (65) 12 yards to the CPA13, NO PLAY.	
1-22 CPA 13	Omer rush for no gain to the CPA13 (Clark).	
2-22 CPA 13	Weatherly pass complete to Orr for 11 yards to the CPA24 (Clabough).	
3-11 CPA 24	Weatherly pass complete to Barrett for 5 yards to the CPA29 (T. Woody).	
4-6 CPA 29	Purdue punt 28 yards to the ALCOA43, fair catch by Clabough.	
	3 plays, 4 yards, 1:58	
ALCOA drive start a		
1-10 Alcoa 43	Myers pass complete to Clabough for 8 yards to the CPA49 (Howard; Gage).	
2-2 CPA 49	Shereef rush for loss of 2 yards to the ALCOA49 (C. Smith).	
3-4 Alcoa 49		
4-4 Alcoa 49		
	3 plays, 6 yards, 2:07	
CPA drive start at C		
1-10 CPA 13	Omer rush for 12 yards to the CPA25, 1ST DOWN CPA, out-of-bounds (Cox).	R1
1-10 CPA 25	Weatherly rush for 1 yard to the CPA26 (Mi. McClurg; Livesay).	
2-9 CPA 26	Omer rush for no gain to the CPA26 (Ma. McClurg).	
3-9 CPA 26	Weatherly pass complete to Barrett for 45 yards to the ALCOA29, 1ST DOWN CPA,	P2
5-7 OFA 20	out-of-bounds (Cox).	12
1-10 Alcoa 29	Omer rush for 4 yards to the ALCOA25 (Mi. McClurg).	
2-6 Alcoa 25	Orr rush for no gain to the ALCOA25 (Mi. McClurg).	
3-6 Alcoa 25	Weatherly sacked for loss of 4 yards to the ALCOA29 (Decker).	
	END OF 1st QUARTER: Alcoa 0, CPA 0	

		Time		1st D	owns	5	Convers	sions			
Quarter Summary	Score	Poss	R	Р	Х	Т	3rd	4th	Rushing	Passing	Penalties
СРА	0	06:53	1	1	0	2	0-2	0-0	10-19	3-3-0-61	1-12
Alcoa	0	05:07	1	1	0	2	0-2	0-0	6-6	3-4-0-20	0-0

## Quickie Statistics (1st quarter) CPA vs Alcoa (Dec 04, 2015 at Cookeville, Tenn.)

	СРА	ALCOA
Score	0	0
FIRST DOWNS	2	2
RUSHES-YARDS (NET)	10-19	6-6
PASSING YDS (NET)	61	20
Passes Att-Comp-Int	3-3-0	4-3-0
TOTAL OFFENSE PLAYS-YARDS	13-80	10-26
Fumble Returns-Yards	0-0	0-0
Punt Returns-Yards	1-0	0-0
Kickoff Returns-Yards	0-0	0-0
Interception Returns-Yards	0-0	0-0
Punts (Number-Avg)	2-28.5	2-24.0
Fumbles-Lost	0-0	0-0
Penalties-Yards	1-12	0-0
Possession Time	06:53	05:07
Third-Down Conversions	1 of 4	0 of 2
Fourth-Down Conversions	0 of 0	0 of 0

Alcoa

## СРА

Rushing Chip Omer Wallace Barrett John Orr Zack Weatherly	No. Gain LossNetTDLgAvg5170170123.42505052.5100000.0214-301-1.5	<u>Rushing</u> Dustin Clabough Jaylen Myers Karim Shereef	No. Gain Loss         Net         TD         Lg         Avg           1         6         0         6         6.0           3         5         3         2         0         5         0.7           2         0         2         -2         0         0         -1.0
Passing Zack Weatherly	C-A-I         Yds         TD         Long         Sack           3-3-0         61         0         45         1	Passing Jaylen Myers	C-A-I         Yds         TD         Long         Sack           3-4-0         20         0         8         0
<u>Receiving</u> Wallace Barrett John Orr	<u>No. Yards TD Long</u> 2 50 0 45 1 11 0 11	Receiving Dustin Clabough Larry Hodge	No.         Yards         TD         Long           2         15         0         8           1         5         0         5
Punting Price Purdue	No.         Yds         Avg         Long         In20         TB           2         57         28.5         29         0         0	<u>Punting</u> Tykee Ogle-Kellogg Mitchell McClurg	No.YdsAvgLongIn20TB13838.0381011010.01000
Punt Returns Wallace Barrett	No. Yards TD Long 1 0 0 0	Punt Returns	No. Yards TD Long
Kick Returns	No. Yards TD Long	Kick Returns	No. Yards TD Long
<u>Tackles</u> Cole Smith John Orr Wallace Barrett Jacob Webster	UA-ATotalSacksTFL2-020.01.01-120.00.01-120.00.01-010.00.0	<u>Tackles</u> Mitchell McClurg Tristan Woody Terran Cox Jon Decker	UA-ATotalSacksTFL2-240.00.02-020.00.02-020.00.01-121.01.0

## Play-by-Play Summary (2nd quarter) CPA vs Alcoa (Dec 04, 2015 at Cookeville, Tenn.)

4-10 Alcoa 29	Start of 2nd quarter, clock 12:00.	
4-10 Alcoa 29 4-15 Alcoa 34	PENALTY CPA delay of game 5 yards to the ALCOA34. Myers field goal attempt from 51 MISSED - wide left, spot at ALCOA20, clock 11:55.	
4-15 AICUA 54	<i>B plays, 53 yards, 3:08</i>	
ALCOA drive start a		
1-10 Alcoa 20		
2-10 Alcoa 20		
3-6 Alcoa 24	5 5	
4-1 Alcoa 29		Х3
1-10 Alcoa 35	5 Myers rush for 31 yards to the CPA34, 1ST DOWN ALCOA (Weatherly).	R4
1-10 CPA 34	Shereef rush for 7 yards to the CPA27 (Webster).	
2-3 CPA 27	Myers pass incomplete to Ray (Howard).	
3-3 CPA 27	Shereef rush for 4 yards to the CPA23, 1ST DOWN ALCOA (Purdue).	R5
1-10 CPA 23	M. Salter rush for 6 yards to the CPA17 (Howard).	
2-4 CPA 17	Warwick rush for 1 yard to the CPA16 (Barrett; Omer).	
3-3 CPA 16	Shereef rush for 2 yards to the CPA14 (Omer).	
4-1 CPA 14	M. Salter rush for 2 yards to the CPA12, 1ST DOWN ALCOA (Webster; Young).	R6
1-10 CPA 12	Clabough rush for 1 yard to the CPA11 (Orr).	
2-9 CPA 11	M. Salter rush for loss of 1 yard to the CPA12 (Young).	
3-10 CPA 12	Myers pass incomplete to C. Woody, QB hurry by C. Smith.	
4-10 CPA 12	Smith field goal attempt from 28 GOOD, clock 04:51.	
	Alcoa 3, CPA 0	
	<i>15 plays, 68 yards, 7:04</i> Smith kickoff 21 words to the CDA20, McCormick roturn 2 words to the CDA21 (McNear)	
CPA drive start at C	Smith kickoff 31 yards to the CPA29, McCormick return 2 yards to the CPA31 (McNear).	
1-10 CPA 31	Omer rush for 3 yards to the CPA34 (Decker).	
2-7 CPA 34	Omer rush for loss of 2 yards to the CPA32 (C. Woody), PENALTY CPA holding (Young) 13	
27 017104	yards to the CPA21, NO PLAY.	
2-20 CPA 21	Weatherly rush for 4 yards to the CPA25 (Warwick).	
3-16 CPA 25	Weatherly rush for 1 yard to the CPA26, fumble forced by Decker, fumble by Weatherly	
	recovered by ALCOA Mi. McClurg at CPA30.	
	3 plays, minus 1 yard, 1:45	
ALCOA drive start a	at 03:06.	
1-10 CPA 30	Shereef rush for 1 yard to the CPA29 (Orr).	
2-9 CPA 29	Shereef rush for 2 yards to the CPA27 (Omer).	
3-7 CPA 27	Myers pass complete to Clabough for 7 yards to the CPA20, 1ST DOWN ALCOA, out-of-bounds (Weatherly).	P7
1-10 CPA 20	Shereef rush for loss of 5 yards to the CPA25 (Barrett).	
2-15 CPA 25	Myers pass complete to Warwick for 1 yard to the CPA24 (Webster), QB hurry by Young.	
3-14 CPA 24	Timeout Alcoa, clock 00:30.	
3-14 CPA 24	Myers pass intercepted by Purdue at the CPA0, Purdue return 27 yards to the CPA27, out-of-bounds (Myers).	
	6 plays, 6 yards, 2:49	
CPA drive start at C		
1-10 CPA 27	TEAM rush for loss of 2 yards to the CPA25.	
	End of half, clock 00:00.	
	1 play, minus 2 yards, 0:17	
	END OF 2nd QUARTER: Alcoa 3, CPA 0	
Quartor Sum	Time 1st Downs Conversions mary Score Poss R P X T 3rd 4th Rushing Passing Penalties	
Quarter Sum	mary Score Poss R P X T 3rd 4th Rushing Passing Penalties	

CPA

Alcoa

0 02:07

3 09:53

0 0 0 0

1

1 5

3

0-1

2-6

0-0

1-1

4-10

14-60

0-0-0-0

2-6-1-8

3-24

0-0

## Quickie Statistics (Halftime) CPA vs Alcoa (Dec 04, 2015 at Cookeville, Tenn.)

	СРА	ALCOA
Score	0	3
FIRST DOWNS	2	7
RUSHES-YARDS (NET)	14-29	20-66
PASSING YDS (NET)	61	28
Passes Att-Comp-Int	3-3-0	10-5-1
TOTAL OFFENSE PLAYS-YARDS	17-90	30-94
Fumble Returns-Yards	0-0	0-0
Punt Returns-Yards	1-0	0-0
Kickoff Returns-Yards	1-2	0-0
Interception Returns-Yards	1-27	0-0
Punts (Number-Avg)	2-28.5	2-24.0
Fumbles-Lost	1-1	0-0
Penalties-Yards	4-36	0-0
Possession Time	09:00	15:00
Third-Down Conversions	1 of 5	2 of 8
Fourth-Down Conversions	0 of 0	1 of 1

Alcoa

## СРА

<u>Rushing</u> Chip Omer	No. Gain Loss         Net         TD         Lg         Avg           6         20         0         20         0         12         3.3	<u>Rushing</u> Jaylen Myers	No. Gain Loss Net TD Lg Avg 5 41 3 38 0 31 7.6
Zack Weatherly	4 10 4 6 0 4 1.5	Dustin Clabough	3 11 0 11 0 6 3.7
Wallace Barrett	2 5 0 5 0 5 2.5	Karim Shereef	8 16 7 9 0 7 1.1
John Orr		Malik Salter	3 8 1 7 0 6 2.3
50111 011		Malik Salter	5 6 1 7 6 6 2.5
Passing	C-A-I Yds TD Long Sack	Passing	C-A-I Yds TD Long Sack
Zack Weatherly	3-3-0 61 0 45 1	Jaylen Myers	5-10-1 28 0 8 0
-			
Receiving	No. Yards TD Long	Receiving	No. Yards TD Long
Wallace Barrett	2 50 0 45	Dustin Clabough	3 22 0 8
John Orr	1 11 0 11	Larry Hodge	1 5 0 5
		Jack Warwick	1 1 0 1
Punting	No. Yds Avg Long In20 TB	Punting	No. Yds Avg Long In20 TB
Price Purdue	2 57 28.5 29 0 0	Mitchell McClurg	1 10 10.0 10 0 0
		Tykee Ogle-Kellogg	1 38 38.0 38 1 0
Punt Returns	No. Yards TD Long	Punt Returns	No. Yards TD Long
Wallace Barrett	1 0 0 0		<u></u>
Kick Returns	No. Yards TD Long	Kick Returns	No. Yards TD Long
Bryce McCormick	1 2 0 2		
Di yee meeerinek			
Tackles	UA-A Total Sacks TFL	Tackles	UA-A Total Sacks TFL
Chip Omer	4-1 5 0.0 1.0	Jon Decker	3-1 4 1.0 1.0
Jacob Webster	3-1 4 0.0 0.0	Mitchell McClurg	2-2 4 0.0 0.0
John Orr	3-1 4 0.0 0.0	Jack Warwick	2-0 2 0.0 0.0
Wallace Barrett	2-2 4 0.0 1.0	Terran Cox	2-0 2 0.0 0.0
	22 7 0.0 1.0		2 0 2 0.0 0.0
Qtr Time	Scoring Play		V-H
2nd 04:51	ALCOA - Ben Smith 28 yd field goal, 15	-68 7:04	0 - 3
			5 5

## Play-by-Play Summary (3rd quarter) CPA vs Alcoa (Dec 04, 2015 at Cookeville, Tenn.)

	art of 3rd quarter, clock 12:00. yers kickoff 58 yards to the ALCOA17, C. Woody return 7 yards to the ALCOA24 (Deaton).								
ALCOA drive start at 1									
1-10 Alcoa 24 1-10 Alcoa 34	Myers pass complete to Clabough for 10 yards to the ALCOA34, 1ST DOWN ALCOA (Barrett). Myers rush for 6 yards to the ALCOA40 (Orr).	P8							
2-4 Alcoa 40	Shereef rush for 11 yards to the CPA49, 1ST DOWN ALCOA (Webster).	R9							
1-10 CPA 49	Myers rush for 8 yards to the CPA41 (B. Smith).								
2-2 CPA 41									
3-1 CPA 40	M. Salter rush for 3 yards to the CPA37, 1ST DOWN ALCOA (Howard).	R10							
1-10 CPA 37 1-10 CPA 25	1-10 CPA 37Shereef rush for 12 yards to the CPA25, 1ST DOWN ALCOA (Hagan).R111-10 CPA 25Myers rush for 3 yards to the CPA22 (Hagan; B. Smith).R11								
2-7 CPA 22									
1-10 CPA 15	Shereef rush for 11 yards to the CPA4, 1ST DOWN ALCOA, out-of-bounds (Howard), PENALTY	R13							
1-10 CIA 13	CPA illegal block 2 yards to the CPA2.	IX15							
1-G CPA 02	1st and 2.								
1-G CPA 02	M. Salter rush for 2 yards to the CPAO, TOUCHDOWN, clock 07:40.								
1-G CPA 03	Smith kick attempt good.								
	Alcoa 10, CPA 0								
	11 plays, 76 yards, 4:20								
	Smith kickoff 43 yards to the CPA17, Purdue return 0 yards to the CPA17, out-of-bounds.								
CPA drive start at 07:4									
	ner rush for 11 yards to the CPA28, 1ST DOWN CPA (Cox).	R3							
	ner rush for loss of 2 yards to the CPA26 (C. Woody).								
	ner rush for 6 yards to the CPA32 (T. Woody).								
	eatherly rush for 2 yards to the CPA34 (Livesay).								
4-4 CPA 34 Pu	rdue punt 50 yards to the ALCOA16, downed.								
	<i>4 plays, 17 yards, 2:36</i>								
ALCOA drive start at 0		D1 4							
1-10 Alcoa 16	Myers rush for 11 yards to the ALCOA27, 1ST DOWN ALCOA (Orr).	R14							
1-10 Alcoa 27	Shereef rush for 5 yards to the ALCOA32 (Orr).								
2-5 Alcoa 32 3-6 Alcoa 31	Shereef rush for loss of 1 yard to the ALCOA31 (Young). Myers rush for 36 yards to the CPA33, 1ST DOWN ALCOA, out-of-bounds (Barrett).	R15							
1-10 CPA 33	Myers rush for 6 yards to the CPA27 (Omer).	RIJ							
2-4 CPA 27	Myers pass incomplete to Hodge.								
3-4 CPA 27	M. Salter rush for 1 yard to the CPA26 (Gage).								
4-3 CPA 26	Timeout Alcoa, clock 01:41.								
4-3 CPA 26	Myers rush for 5 yards to the CPA21, fumble forced by Webster, fumble by Myers recovered	R16							
	by ALCOA McKeehan at CPA22, 1ST DOWN ALCOA.	it io							
1-10 CPA 22	Shereef rush for loss of 3 yards to the CPA25 (Barrett), PENALTY ALCOA holding 10 yards to the CPA35.								
1-23 CPA 35	1st and 23.								
1-23 CPA 35	Myers pass complete to Ogle-Kellogg for 34 yards to the CPA1, 1ST DOWN ALCOA (Barrett).	P17							
1-G CPA 01	M. Salter rush for no gain to the CPA1 (Omer; Deaton).								
	END OF 3rd QUARTER: Alcoa 10, CPA 0								

		Time		1st D	own	S	Conve	rsions			
Quarter Summary	Score	Poss	R	Ρ	Х	Т	3rd	4th	Rushing	Passing	Penalties
CPA	0	02:36	1	0	0	1	0-1	0-0	4-17	0-0-0-0	1-2
Alcoa	7	09:24	7	3	0	10	1-1	0-0	18-116	3-4-0-51	1-10

## Quickie Statistics (3rd quarter) CPA vs Alcoa (Dec 04, 2015 at Cookeville, Tenn.)

	СРА	ALCOA
Score	0	10
FIRST DOWNS	3	17
RUSHES-YARDS (NET)	18-46	38-182
PASSING YDS (NET)	61	79
Passes Att-Comp-Int	3-3-0	14-8-1
TOTAL OFFENSE PLAYS-YARDS	21-107	52-261
Fumble Returns-Yards	0-0	0-0
Punt Returns-Yards	1-0	0-0
Kickoff Returns-Yards	2-2	1-7
Interception Returns-Yards	1-27	0-0
Punts (Number-Avg)	3-35.7	2-24.0
Fumbles-Lost	1-1	1-0
Penalties-Yards	5-38	1-10
Possession Time	11:36	24:24
Third-Down Conversions	1 of 6	4 of 11
Fourth-Down Conversions	0 of 0	2 of 2

Alcoa

## СРА

Rushing	No. Gain Loss Net TD Lg Avg	Rushing	No. Gain Loss Net TE	
Chip Omer	9 37 2 35 0 12 3.9	Jaylen Myers	12 115 3 112 (	
Zack Weatherly	5 12 4 8 0 4 1.6 2 5 0 5 0 5 2.5	Karim Shereef	15 56 11 45 0	
Wallace Barrett		Malik Salter	7 14 1 13 1	1 6 1.9
John Orr	1 0 0 0 0 0.0	Dustin Clabough	3 11 0 11 0	0 6 3.7
Passing	C-A-I Yds TD Long Sack	Passing	C-A-I Yds TD L	ong Sack
Zack Weatherly	3-3-0 61 0 45 1	Jaylen Myers	8-14-1 79 0	34 0
Receiving	No. Yards TD Long	Receiving	No. Yards TD Lon	ng
Wallace Barrett	2 50 0 45	Dustin Clabough	5 39 0 1	10
John Orr	1 11 0 11	Tykee Ogle-Kellogg	1 34 0 3	34
		Larry Hodge	1 5 0	5
		Jack Warwick	1 1 0	1
Puntina	No. Yds Avg Long In20 TB	Punting	No. Yds Avg Long	In20 TB
Price Purdue	3 107 35.7 50 1 0	Tykee Ogle-Kellogg	1 38 38.0 38	1 0
		Mitchell McClurg	1 10 10.0 10	0 0
Punt Returns	No Varda TD Long	Punt Returns	No. Yards TD Lon	a
Wallace Barrett	No. Yards TD Long	Punt Returns	No. Yards TD Lon	<u>y</u>
	1 0 0 0			
Kick Returns	<u>No. Yards TD Long</u>	Kick Returns	No. Yards TD Lon	g
Bryce McCormick	1 2 0 2	Cameron Woody	1 7 0	7
Price Purdue	1 0 0 0			
Tackles	UA-A Total Sacks TFL	Tackles	UA-A Total Sacks	TFL
John Orr	7-1 8 0.0 0.0	Jon Decker	3-1 4 1.0	1.0
Wallace Barrett	6-2 8 0.0 2.0	Mitchell McClurg	2-2 4 0.0	0.0
Chip Omer	5-2 7 0.0 1.0	Tristan Woody	3-0 3 0.0	0.0
Jacob Webster	5-1 6 0.0 0.0	Terran Cox	3-0 3 0.0	0.0
<u>Otr Time</u> 2nd 04:51	Scoring Play ALCOA - Ben Smith 28 yd field goal, 15			<u>V-H</u> 0 - 3
			<b>`</b>	0 - 3
3rd 07:40	ALCOA - Malik Salter 2 yd run (Ben Sm	IIIII KICK), 11-76 4:20	)	0 - 10

## Play-by-Play Summary (4th quarter) CPA vs Alcoa (Dec 04, 2015 at Cookeville, Tenn.)

2-G CPA 01	Start of 4th quarter, clock 12:00.	
2-G CPA 01	M. Salter rush for 1 yard to the CPAO, TOUCHDOWN, clock 11:57.	
1-G CPA 03	Smith kick attempt good.	
	<i>12 plays, 84 yards, 5:07</i>	
	Smith kickoff 38 yards to the CPA22, Purdue return 8 yards to the CPA30 (Livesay).	
CPA drive start at 1		
1-10 CPA 30	Omer rush for 2 yards to the CPA32 (Mi. McClurg; Decker).	
2-8 CPA 32 3-11 CPA 29	Barrett rush for loss of 3 yards to the CPA29, out-of-bounds (Mi. McClurg). PENALTY CPA IM declined.	
3-11 CPA 29 3-11 CPA 29		
4-19 CPA 29	Weatherly sacked for loss of 8 yards to the CPA21 (Clark).	
4-19 CPA 21	Purdue punt 35 yards to the ALCOA44, fair catch by Clabough. <i>3 plays, minus 9 yards, 1:22</i>	
ALCOA drive start a		
1-10 Alcoa 44		
2-8 Alcoa 40		
3-5 Alcoa 49		
3-10 Alcoa 44		P18
1-10 CPA 16	M. Salter rush for 8 yards to the CPA8 (Barrett).	110
2-2 CPA 08	M. Salter rush for no gain to the CPA8 (Omer).	
3-2 CPA 08	Shereef rush for 2 yards to the CPA6 (Omer), PENALTY ALCOA holding 10 yards to the CPA16.	
3-10 CPA 16	3rd and 10.	
3-10 CPA 16	Clabough pass incomplete to Clark.	
4-10 CPA 16	Smith field goal attempt from 33 GOOD, clock 06:36.	
	Alcoa 20, CPA 0	
	8 plays, 40 yards, 3:59	
	Smith kickoff 35 yards to the CPA25, Barrett return 11 yards to the CPA36 (Mi.	
	McClurg; Warwick).	
CPA drive start at 0	D6:36.	
1-10 CPA 36	Weatherly pass complete to Purdue for 13 yards to the CPA49, 1ST DOWN CPA, out-of-bounds	P4
	(Cox).	
1-10 CPA 49	Weatherly rush for no gain to the CPA49 (T. Woody; Decker).	
2-10 CPA 49	Weatherly sacked for loss of 3 yards to the CPA46 (Livesay).	
3-13 CPA 46	Weatherly rush for no gain to the CPA46, out-of-bounds (Hodge).	
4-13 CPA 46	Weatherly sacked for loss of 14 yards to the CPA32 (Ma. McClurg).	
	5 plays, minus 4 yards, 1:59	
ALCOA drive start a		
1-10 CPA 32	McNear rush for 5 yards to the CPA27 (Howard).	
2-5 CPA 27 3-4 CPA 26	McNear rush for 1 yard to the CPA26 (Omer).	X19
3-4 CPA 20	Shereef rush for 2 yards to the CPA24 (Weatherly), PENALTY CPA face mask 5 yards to the CPA19, 1ST DOWN ALCOA.	X14
1-10 CPA 19	Mi. McClurg rush for 3 yards to the CPA16 (Orr).	
2-7 CPA 16	2nd and 7.	
2-7 CFA 10 2-7 CPA 16	Shereef rush for loss of 4 yards to the CPA20, fumble by Shereef recovered by ALCOA Mi.	
Z-7 GIATO	McClurg at CPA24.	
3-15 CPA 24	C. Woody rush for 11 yards to the CPA13 (Howard).	
4-4 CPA 13	Timeout Alcoa, clock 00:36.	
4-4 CPA 13	Timeout CPA, clock 00:36.	
4-4 CPA 13	Shereef rush for 3 yards to the CPA10 (McDougal).	
	7 plays, 22 yards, 4:09	
CPA drive start at 0		
1-10 CPA 10	Timeout CPA, clock 00:28.	
1-10 CPA 10	Nabors rush for loss of 1 yard to the CPA9 (Motley).	
2-11 CPA 09	Nabors rush for no gain to the CPA9 (Maples).	
	End of game, clock 00:00.	
	2 plays, minus 1 yard, 0:28	

End of game, clock 00:00.											
	2 plays, minus 1 yard, 0:28										
			FIN	NAL :	SCOF	RE: A	Alcoa 2	D, CPA	0		
		Time		1st D	owns	5	Conve	rsions			
Quarter Summary	Score	Poss	R	Р	Х	Т	3rd	4th	Rushing	Passing	Penalties
CPA	0	03:49	0	1	0	1	0-2	0-1	9-(-27)	1-1-0-13	1-5
Alcoa	10	08:11	0	1	1	2	1-3	0-1	13-33	1-2-0-40	2-15

## Quickie Statistics (4th quarter) CPA vs Alcoa (Dec 04, 2015 at Cookeville, Tenn.)

	СРА	ALCOA
Score	0	20
FIRST DOWNS	4	19
RUSHES-YARDS (NET)	27-19	51-215
PASSING YDS (NET)	74	119
Passes Att-Comp-Int	4-4-0	16-9-1
TOTAL OFFENSE PLAYS-YARDS	31-93	67-334
Fumble Returns-Yards	0-0	0-0
Punt Returns-Yards	1-0	0-0
Kickoff Returns-Yards	4-21	1-7
Interception Returns-Yards	1-27	0-0
Punts (Number-Avg)	4-35.5	2-24.0
Fumbles-Lost	1-1	2-0
Penalties-Yards	6-43	3-25
Possession Time	15:25	32:35
Third-Down Conversions	1 of 8	5 of 14
Fourth-Down Conversions	0 of 1	2 of 3

Alcoa

## СРА

0177		/1000	
Rushing	No. Gain Loss Net TD Lg Avg	Rushing	No. Gain Loss Net TD Lg Avg
Chip Omer	10 39 2 37 0 12 3.7	Jaylen Myers	12 115 3 112 0 36 9.3
Wallace Barrett	3 5 3 2 0 5 0.7	Karim Shereef	19 63 19 44 0 12 2.3
John Orr	1 0 0 0 0 0.0	Malik Salter	10 23 1 22 2 8 2.2
Wright Nabors	2 0 1 -1 0 0 -0.5	Dustin Clabough	3 11 0 11 0 6 3.7
Passing	C-A-I Yds TD Long Sack	Passing	C-A-I Yds TD Long Sack
Zack Weatherly	4-4-0 74 0 45 4	Jaylen Myers	9-15-1 119 0 40 0
-		Dustin Clabough	0-1-0 0 0 0 0
Receiving	No. Yards TD Long	Receiving	No. Yards TD Long
Wallace Barrett	2 50 0 45	Dustin Clabough	5 39 0 10
Price Purdue	1 13 0 13	Tykee Ogle-Kellogg	2 74 0 40
John Orr	1 11 0 11	Larry Hodge	1 5 0 5
		Jack Warwick	1 1 0 1
Punting	No. Yds Avg Long In20 TB	Punting	No. Yds Avg Long In20 TB
Price Purdue	4 142 35.5 50 1 0	Mitchell McClurg	1 10 10.0 10 0 0
		Tykee Ogle-Kellogg	1 38 38.0 38 1 0
Punt Returns	No. Yards TD Long	Punt Returns	No. Yards TD Long
Wallace Barrett	1 0 0 0		No. Taras TD Long
Kick Returns	No. Yards TD Long	Kick Returns	No. Yards TD Long
Price Purdue	2 8 0 8 1 2 0 2	Cameron Woody	1 / 0 /
Bryce McCormick	1 2 0 2		
Tackles	UA-A Total Sacks TFL	Tackles	UA-A Total Sacks TFL
Chip Omer	9-2 11 0.0 1.0	Mitchell McClurg	3-4 7 0.0 1.0
John Orr	9-1 10 0.0 0.0	Jon Decker	3-3 6 1.0 1.0
Wallace Barrett	7-2 9 0.0 2.0	Terran Cox	4-0 4 0.0 0.0
Andrew Howard	6-1 7 0.0 0.0	Tristan Woody	3-1 4 0.0 0.0
Qtr Time	Scoring Play		V-H
2nd 04:51	ALCOA - Ben Smith 28 yd field goal, 15	-68 7:04	0 - 3
3rd 07:40	ALCOA - Malik Salter 2 yd run (Ben Smi	th kick), 11-76 4:20	) 0 - 10
4th 11:57	ALCOA - Malik Salter 1 yd run (Ben Smi		
06:36	ALCOA - Ben Smith 33 yd field goal, 8-4	40 3:59	0 - 20

## 2014 Class 3A Football Playoffs

November 7 - December 5, 2014





## 2014 TSSAA BlueCross Bowl Division I Class 3A Championship Game Alcoa HS vs Christ Presbyterian (Dec 05, 2014)

## **Scoring Summary**

Scoring Summary (Final) Alcoa HS (13-2) vs. Christ Presbyterian (15-0)

Date: Dec 05, 2014 • Site: Cookeville, Tenn. • Stadium: Tucker Stadium •

Attendance:									
Score by Quarters				1	2	3	4	Score	
Alcoa HS				0	0	0	0	0	
Christ Presbyterian					0	0	0	7	
SCORING SUMMARY								ALC -CPA	
1st	07:47	CPA	Hockaday 3	3 yd run (Osborn kick)					
10 plays, 83 yards, TOP 4:13								0 – 7	

Kickoff time: 3:07 PM • End of Game: 5:25 • Total elapsed time: 2:18 Referee: Ken Melton • Umpire: Ryan Aulds • Linesman: Robby Milliken • Line judge: Daniel Dilon • Back judge: Jimmy Melton • Field judge: Barry Blackwell • Side judge: Robert Springer • Alternate: Steven Webb •

Temperature: 66 • Wind: SSW@13 • Weather: Cloudy, very nice

Offensive MVP: Jay Hockaday (CPA)

Defensive MVP: Jonathan Decker (Alcoa)

## **Team Statistics**

## Team Statistics (Final)

Toom Totolo		I ea
Team Totals	ALC	CPA
FIRST DOWNS	10	12
Rushing	9	12
Passing	0	0
	1	0
NET YARDS RUSHING	169	252
Rushing Attempts	37	54
Average Per Rush	4.6	4.7
Rushing Touchdowns	0	1
Yards Gained Rushing	182	278
Yards Lost Rushing	13	26
NET YARDS PASSING	36	0
Completions-Attempts-Int	5-15-1	0-2-0
Average Per Attempt	2.4	0.0
Average Per Completion	7.2	0.0
Passing Touchdowns TOTAL OFFENSE YARDS	0	0 252
	205	252
Total offense plays	52	56
Average Gain Per Play	3.9	4.5
Fumbles: Number-Lost Penalties: Number-Yards	0-0 5-46	0-0 6-55
Penaities: Number-Yards PUNTS-YARDS	5-46 4-125	
	4-125	4-155 38.8
Average Yards Per Punt Net Yards Per Punt	31.2	38.8
Inside 20	31.2	33.8
50+ Yards	0	1
Touchbacks	0	1
Fair catch	4	0
KICKOFFS-YARDS	4 1-50	2-73
Average Yards Per Kickoff	50.0	36.5
Net Yards Per Kickoff	43.0	29.0
Touchbacks	43.0	29.0
Punt returns: Number-Yards-TD	0-0-0	0-0-0
Average Per Return	0.0	0.0
Kickoff returns: Number-Yds-TD	2-15-0	1-7-0
Average Per Return	7.5	7.0
Interceptions: Number-Yds-TD	0-0-0	1-0-0
Fumble Returns: Number-Yds-TD	0-0-0	0-0-0
Miscellaneous Yards	000	000
Possession Time	22:45	25:15
1 st Quarter	5:23	6:37
2nd Quarter	5:23	6:38
3rd Quarter	6:46	5:14
4th Quarter	5:14	6:46
Third-Down Conversions	3 of 11	5 of 13
Fourth-Down Conversions	1 of 4	1 of 3
Red-Zone Scores-Chances	0-0	1-2
Touchdowns	0-0	1-2
Field goals	0-0	0-2
Sacks By: Number-Yards	2-11	1-1
PAT Kicks	0-0	1-1
Field Goals	0-0	0-1
Points off turnovers	0	0
	Ŭ	Ŭ

## **Individual Statistics**

#### Individual Statistics (Final)

#### Alcoa HS

RUSHING	No.	Gain	Loss	Net	TD	Lg	Avg.
Tyson	27	149	7	142	0	32	5.3
Myers	5	22	1	21	0	8	4.2
Clabough	2	6	0	6	0	6	3.0
Woody, Cal.	1	5	0	5	0	5	5.0
Dockery, B.	1	0	2	-2	0	0	-2.0
Shereef	1	0	3	-3	0	0	-3.0
Totals	37	182	13	169	0	32	4.6

PASSING	Cmp-Att-Int	Yds	TD	Long	Sack
Myers	5-12-1	36	0	12	1
TEAM	0-3-0	0	0	0	0
Totals	5-15-1	36	0	12	1

RECEIVING	No.	Yds	TD	Lg
Clabough	3	13	0	6
Woody, Cal.	1	12	0	12
Teeter	1	11	0	11
Totals	5	36	0	12

PUNTING	No.	Yds	Avg	Long	In20	ТВ
Gist	4	125	31.2	40	1	0
Totals	4	125	31.2	40	1	0

		Punts			Kickoffs			Intercept		
ALL RETURNS	No	Yds	Lg	No	Yds	Lg	No	Yds	Lg	
Clabough	0	0	0	1	6	6	0	0	0	
Teeter	0	0	0	1	9	9	0	0	0	
Totals	0	0	0	2	15	9	0	0	0	

ALL PURPOSE	Rush	Rcv	KR	PR	IR	Total
Tyson	142	0	0	0	0	142
Clabough	6	13	6	0	0	25
Myers	21	0	0	0	0	21
Teeter	0	11	9	0	0	20
Woody, Cal.	5	12	0	0	0	17
Dockery, B.	-2	0	0	0	0	-2
Shereef	-3	0	0	0	0	-3
Totals	169	36	15	0	0	220

#### FIELD GOAL ATTEMPTS

KICKOFFS	No.	Yds	ΤВ	OB	Avg.
Posada	1	50	0	0	50.0

FUMBLES: Alcoa HS-None. Christ Presbyterian-None.

### **Christ Presbyterian**

RUSHING	No.	Gain	Loss	Net	TD	Lg	Avg.
Hockaday	27	131	7	124	1	24	4.6
Weatherly	17	96	17	79	0	29	4.6
Barrett	5	33	2	31	0	13	6.2
Omer	5	18	0	18	0	6	3.6
Totals	54	278	26	252	1	29	4.7

PASSING	Cmp-Att-Int	Yds	TD	Long	Sack
TEAM	0-1-0	0	0	0	0
Osborn	0-1-0	0	0	0	0
Weatherly	0-0-0	0	0	0	2
Totals	0-2-0	0	0	0	2

RECEIVING	No.	Yds	TD	Lg
Totals	0	0	0	0

PUNTING	No.	Yds	Avg	Long	ln20	ΤВ
Osborn	3	111	37.0	51	0	0
Weatherly	1	44	44.0	44	0	1
Totals	4	155	38.8	51	0	1

	Punts			Kickoffs			Intercept		
ALL RETURNS	No	Yds	Lg	No	Yds	Lg	No	Yds	Lg
Osborn	0	0	0	0	0	0	1	0	0
Omer	0	0	0	1	7	7	0	0	0
Totals	0	0	0	1	7	7	1	0	0

ALL PURPOSE	Rush	Rcv	KR	PR	IR	Total
Hockaday	124	0	0	0	0	124
Weatherly	79	0	0	0	0	79
Barrett	31	0	0	0	0	31
Omer	18	0	7	0	0	25
Totals	252	0	7	0	0	259

FIELD GOAL ATTEMPTS								
Osborn 2nd 06:37 37 yards Missed								
KICKOFFS	No.	Yds	ΤВ	OB	Avg.			
Osborn	2	73	0	0	36.5			

## **Drive Chart**

						[	Drive	Chart (F	inal)		
		Dr	ive Star	ted		Driv	e Endeo	k	Consu	med	
Team	Qtr	Spot	Time	Obtained	l Spo	t Time	Но	w Lost	PI-Yds	TOP	RZ
ALC	1st	A31	07:47	Kickoff	A43	06:05	Int	erception	4-12	1:42	
ALC	1st	A25	03:41	Punt	C35	11:55	Dov	wns	9-40	3:46	
ALC	2nd	A20	06:37	Missed FG	G C40	01:20	Pur	nt	11-40	5:17	
ALC	2nd	C41	00:00	Downs	C41	00:00	End	d of half	0-0	0:00	
ALC	3rd	A31	12:00	Kickoff	C22	08:22	Dov	wns	7-47	3:38	
ALC	3rd	A23	06:19	Punt	A25	05:18	Pur	nt	3-2	1:01	
ALC	3rd	A32	03:01	Punt	A32	00:54	Pur	nt	3-0	2:07	
ALC	4th	A20	08:06	Punt	C46	04:30	Pur	nt	7-34	3:36	
ALC	4th	A42	01:38	Downs	C39	00:00	Dov	wns	8-19	1:38	
CPA	1st	C17	12:00	Kickoff	A00	07:47	* TO	UCHDOWN	10-83	4:13	#
CPA	1st	C34	06:05	Intercepti	on C39	03:41	Pur	nt	3-5	2:24	
CPA	2nd	C35	11:55	Downs	A20	06:37	Mis	sed FG	12-45	5:18	#
CPA	2nd	C11	01:20	Punt	C41	00:00	Dov	wns	8-30	1:20	
CPA	3rd	C40	12:00	Possessio	n C40	12:00	Kic	koff	0-0	0:00	
CPA	3rd	C22	08:22	Downs	C26	06:19	Pur	nt	4-4	2:03	
CPA	3rd	C35	05:18	Punt	C44	03:01	Pur	nt	3-9	2:17	
CPA	3rd	C30	00:54	Punt	A44	08:06	Pur	nt	10-26	4:48	
CPA	4th	C43	04:30	Punt	A42	01:38	Dov	wns	7-15	2:52	
CPA	4th	C39	00:00	Downs	C39	00:00	End	d of half	0-0	0:00	
			1st	t 2nd	3rd	4th	1st	2nd			
Alcoa H	IS		Qti	r <mark>Qtr</mark>	Qtr	Qtr	Half	Half	Total		
Time of	posse	ession	05:2	23 05:22	06:46	05:14	10:45	12:00	22:45		
3rd Dov	vn Coi	nversior	ns 1/2	2 0/2	0/3	2/4	1/4	2/7	3/11		
Average	e field	positior	ר A28	B A20	A28	A31	A25	A29	A28		
4th Dov	vn Cor	nversior	ns 0/0	) 1/2	0/1	0/1	1/2	0/2	1/4		
			1st	t 2nd	3rd	4th	1st	2nd			
Christ	Presb	yteriar	n Qti	r Qtr	Qtr	Qtr	Half	Half	Total		
Time of	posse	ession	06:3	87 06:38	05:14	06:46	13:15	12:00	25:15		
3rd Dov	vn Coi	nversior	ns 1/3	3 1/3	0/2	3/5	2/6	3/7	5/13		
Average	e field	position	ר C2	5 C23	C29	C43	C24	C32	C28		
4th Dov	vn Cor	nversior	ns 1/1	0/1	0/0	0/1	1/2	0/1	1/3		

#### Drive Chart (By Quarter)

		Dr	ive Star	ted		Drive E	nded	Consumed		
Team	Qtr	Spot	Time	Obtained	Spot	Time	How Lost	PI-Yds	TOP	RZ
CPA	1st	C17	12:00	Kickoff	A00	07:47 *	TOUCHDOWN	10-83	4:13	#
ALC	1st	A31	07:47	Kickoff	A43	06:05	Interception	4-12	1:42	
CPA	1st	C34	06:05	Interception	C39	03:41	Punt	3-5	2:24	
ALC	1st	A25	03:41	Punt	C35	11:55	Downs	9-40	3:46	
CPA	2nd	C35	11:55	Downs	A20	06:37	Missed FG	12-45	5:18	#
ALC	2nd	A20	06:37	Missed FG	C40	01:20	Punt	11-40	5:17	
CPA	2nd	C11	01:20	Punt	C41	00:00	Downs	8-30	1:20	
ALC	2nd	C41	00:00	Downs	C41	00:00	End of half	0-0	0:00	
CPA	3rd	C40	12:00	Possession	C40	12:00	Kickoff	0-0	0:00	
ALC	3rd	A31	12:00	Kickoff	C22	08:22	Downs	7-47	3:38	
CPA	3rd	C22	08:22	Downs	C26	06:19	Punt	4-4	2:03	
ALC	3rd	A23	06:19	Punt	A25	05:18	Punt	3-2	1:01	
CPA	3rd	C35	05:18	Punt	C44	03:01	Punt	3-9	2:17	
ALC	3rd	A32	03:01	Punt	A32	00:54	Punt	3-0	2:07	
CPA	3rd	C30	00:54	Punt	A44	08:06	Punt	10-26	4:48	
ALC	4th	A20	08:06	Punt	C46	04:30	Punt	7-34	3:36	
CPA	4th	C43	04:30	Punt	A42	01:38	Downs	7-15	2:52	
ALC	4th	A42	01:38	Downs	C39	00:00	Downs	8-19	1:38	
CPA	4th	C39	00:00	Downs	C39	00:00	End of half	0-0	0:00	

## **Defensive Statistics**

	Defensive Statistics (Final)												
##	Alcoa HS	Solo	Ast	Total	TFL/Yds	FF	FR-Yds	Int-Yds	BrUp	Blkd	Sack/Yds	QBH	
30	Clabough	6	5	8.5	0.5/2								
8	Koko	6	3	7.5	1.5/4		•		•				
27	Warwick, Jak.	6	2	7.0	0.5/1		•		•				
40	Maples, K.	4	5	6.5			•		•				
91	Decker	5	2	6.0	2.5/12		•	•	•		1.0/10		
43	Hess	4	1	4.5			•	•	•		•		
7	McClurg, Ma.	3	1	3.5	1.5/5		•	•	•		•		
6	Dockery, B.	2	3	3.5	1.5/2		•	•	1		1.0/1		
85	Teeter	1	2	2.0			•	•	•		•		
20	Clark	1	1	1.5			•	•	•		•	1	
10	Woody, Cal.	1	1	1.5	•		•	•	•		•		
5	Gist	1		1.0			•	•	•		•		
##	Christ Presby	terian	Solo	Ast	Total TF	L/Yd	s FF F	R-Yds I	nt-Yds	BrUp	Blkd Sad	ck/Yds	QBH
12	Hockaday		10			0.5/1							
25			10	4	12.0	0.5/1	•	•	•	•		•	•
	Barrett		4	4		0.5/1 1.0/5				•			
10	Barrett Whitaker							• •	• •	· ·			
10 17			4	2 3	5.0 4.5	1.0/5				· · ·			· · ·
	Whitaker		4	2 3	5.0 4.5 4.5	1.0/5	· · · ·					1.0/1	· · · · ·
17	Whitaker Orr		4 3 3	2 3 3	5.0 4.5 4.5	1.0/5 0.5/1	· · · ·				• • • •	1.0/1	1
17 45	Whitaker Orr Omer		4 3 3 4	2 3 3	5.0 4.5 4.5 4.0	1.0/5 0.5/1			1-0	· · · · · ·		1.0/1	-
17 45 55	Whitaker Orr Omer Smith, Cole		4 3 3 4 3	2 3 3 1	5.0 4.5 4.5 4.0 3.5 3.0	1.0/5 0.5/1	• • • • • • •	· · · ·	1-0	· · · · ·		1.0/1	-
17 45 55 7	Whitaker Orr Omer Smith, Cole Osborn		4 3 3 4 3 3	2 3 1 4	5.0 4.5 4.5 4.0 3.5 3.0	1.0/5 0.5/1 2.0/4	- - - - - - - - - - - -	· · · · ·		· · · · · ·			1
17 45 55 7 4	Whitaker Orr Omer Smith, Cole Osborn Keck		4 3 4 3 3 1	2 3 1 4	5.0 4.5 4.5 4.0 3.5 3.0 3.0	1.0/5 0.5/1 2.0/4 0.5/1		· · · · · · ·	•	· · · · · · · · · · · · · · · · · · ·			1 1
17 45 55 7 4 1	Whitaker Orr Omer Smith, Cole Osborn Keck Nichols		4 3 4 3 3 4 3 3 1 2	2 3 1 4	5.0 4.5 4.5 4.5 4.0 5 3.5 3.0 3.0 0 2.0 4	1.0/5 0.5/1 2.0/4 0.5/1	· · · · · · · · · · · · · · · · · · ·	· · · · · · · · · · · · · · · · · · ·		· · · · ·			1 1 1

## **Participation Report**

#### Participation Report (Final)

Alcoa HS: 2-Tyson, 4-Woody, Cam., 5-Gist, 6-Dockery, B., 7-McClurg, Ma., 8-Koko, 10-Woody, Cal., 12-Hodge, 13-Myers, 20-Clark, 21-Woody, T., 25-McClanahan, 26-Shereef, 27-Warwick, Jak., 30-Clabough, 40-Maples, K., 43-Hess, 55-Evans, 85-Teeter, 91-Decker, 96-Posada.

**Christ Presbyterian**: 1-Nichols, 2-Weatherly, 4-Keck, 7-Osborn, 10-Whitaker, 12-Hockaday, 14-Hudson, 17-Orr, 21-Webster, 25-Barrett, 45-Omer, 46-Wright, 55-Smith, Cole.

### **Box Score**

Box Score (Final)

				Box	x Score (Final)
Score by Quarters	1 :	23	4	Score	1
Alcoa HS					
Christ Presbyterian.	7	0 0	0	- 7	Record: (15-0)
Scoring Summary:					
	dav	3 vd	run	(Osbor	n kick), 10-83 4:13, ALC 0 - CPA 7
		<i>1</i> a	- 0.11	(00201	
				ALC	CPA
FIRST DOWNS				10	12
RUSHES-YARDS (NET)				37-169	
PASSING YDS (NET)				36	0
Passes Att-Comp-Int TOTAL OFFENSE PLAYS-Y				15-5-1 52-205	2-0-0 <b>56-252</b>
Fumble Returns-Yards.				0-0	0-0
Punt Returns-Yards				0-0	0-0
Kickoff Returns-Yards				2-15	1-7
Interception Returns-	Yard	s		0-0	1-0
Punts (Number-Avg)				4-31.2	4-38.8
Fumbles-Lost				0-0	0-0
Penalties-Yards					6-55
Possession Time Third-Down Conversion					25:15 5 of 13
Fourth-Down Conversion			-		1 of 3
Red-Zone Scores-Chance				0-0	
Sacks By: Number-Yard				2-11	1-1
1-5; Dockery, B. 1-mi 27-124; Weatherly 17-	nus 1 79; 1	2; Sh Barre	ere tt	eef 1-mi 5-31; C	
<b>PASSING:</b> Alcoa HS-Mye 0-1-0-0; Osborn 0-1-0					0-3-0-0. Christ Presbyterian-TEAM 0-0.
<b>RECEIVING:</b> Alcoa HS-C Presbyterian	labo	ugh 3	8-13	; Woody	7, Cal. 1-12; Teeter 1-11. Christ
INTERCEPTIONS: Alcoa	HS-No	one.	Chr	ist Pre	esbyterian-Osborn 1-0.
FUMBLES: Alcoa HS-Nor	le. Cl	hrist	: Pr	resbyter	ian-None.
Stadium: Tucker Stadi Kickoff time: 3:07 PM				tendanc me: 5:2	
	lon; ring	Back er; A	: ju Alte	dge: Ji ernate:	Ryan Aulds; Linesman: Robby Milliken; mmy Melton; Field judge: Barry Blackwell; Steven Webb; Weather: Cloudy, very nice
Offensive MVP: Jay Ho Defesive MVP: Jonatha					
Alcoa HS vs Chr	ist 1	Presb	oyte	erian (I	ec 05, 2014 at Cookeville, Tenn.)
<b>SACKS (UA-A):</b> Alcoa H Presbyterian-Omer 1-0		ckery	, В	3. 1-0;	Decker 1-0. Christ

TACKLES (UA-A): Alcoa HS-Clabough 6-5; Koko 6-3; Warwick, Jak. 6-2;

Maples, K. 4-5; Decker 5-2; Hess 4-1; McClurg, Ma. 3-1; Dockery, B. 2-3; Teeter 1-2; Woody, Cal. 1-1; Clark 1-1; Gist 1-0. Christ Presbyterian-Hockaday 10-4; Barrett 4-2; Orr 3-3; Whitaker 3-3; Omer 4-0; Smith, Cole 3-1; Osborn 3-0; Keck 1-4; Nichols 2-0; Webster 1-1; Wright 0-1; Hudson 0-1.

#### Player participation:

Alcoa HS: 2-Tyson, 4-Woody, Cam., 5-Gist, 6-Dockery, B., 7-McClurg, Ma., 8-Koko, 10-Woody, Cal., 12-Hodge, 13-Myers, 20-Clark, 21-Woody, T., 25-McClanahan, 26-Shereef, 27-Warwick, Jak., 30-Clabough, 40-Maples, K., 43-Hess, 55-Evans, 85-Teeter, 91-Decker, 96-Posada.

Christ Presbyterian: 1-Nichols, 2-Weatherly, 4-Keck, 7-Osborn, 10-Whitaker, 12-Hockaday, 14-Hudson, 17-Orr, 21-Webster, 25-Barrett, 45-Omer, 46-Wright, 55-Smith, Cole.

## Play-by-Play Summary

### Play-by-Play Summary

### **1st Quarter**

			Captains for CPA: 66,12, 1, 7 and for Alcoa: 73,60,43,2
			CPA has won the toss and will recieve.
			Posada kickoff 50 yards to the CPA10, Omer return 7 yards to the CPA17 (Warwick, Jak.).
Сра	1- 10	at Cpa17	Hockaday rush for 4 yards to the CPA21 (Woody, Cal.; Clabough).
Сра	2-6	at Cpa21	Hockaday rush for 10 yards to the CPA31, <b>1ST DOWN CPA</b> (Maples, K.).
Сра	1- 10	at Cpa31	Hockaday rush for 24 yards to the ALC45, <b>1ST DOWN CPA</b> (Koko).
Сра	1- 10	at Alc45	Hockaday rush for 2 yards to the ALC43 (Clabough; Maples, K.).
Сра	2-8	at Alc43	Hockaday rush for 2 yards to the ALC41 (McClurg, Ma.).
Сра	3-6	at Alc41	Weatherly rush for 29 yards to the ALC12, <b>1ST DOWN CPA</b> , out-of-bounds (Koko).
Сра	1- 10	at Alc12	Hockaday rush for 4 yards to the ALC8 (Maples, K.).
Сра	2-6	at Alc08	Weatherly rush for 3 yards to the ALC5.
Сра	3-3	at Alc05	Hockaday rush for 2 yards to the ALC3 (Hess).
Сра	4-1	at Alc03	Hockaday rush for 3 yards to the ALCO, <b>1ST DOWN CPA</b> , TOUCHDOWN, clock 07:47.
			Osborn kick attempt good.
			Christ Presbyterian 7, Alcoa HS 0
			Drive: 10 plays, 83 yards, TOP 04:13
			Osborn kickoff 35 yards to the ALC25, Clabough return 6 yards to the ALC31 (Hudson; Webster).
Alc	1- 10	at Alc31	ALCOA HS drive start at 07:47.
Alc	1- 10	at Alc31	Clabough rush for 6 yards to the ALC37 (Barrett).
Alc	2-4	at Alc37	Woody, Cal. rush for 5 yards to the ALC42, <b>1ST DOWN ALC</b> (Barrett).
Alc	1- 10	at Alc42	Tyson rush for 1 yard to the ALC43 (Hockaday).
Alc	2-9	at Alc43	Myers pass intercepted by Osborn at the CPA34, Osborn return 0 yards to the CPA34, out-of-bounds, QB hurry by Keck, <i>PENALTY ALC holding declined</i> .
			Drive: 4 plays, 12 yards, TOP 01:42
Сра	1- 10	at Cpa34	CHRIST PRESBYTERIAN drive start at 06:05.
Сра	1- 10	at Cpa34	Omer rush for 2 yards to the CPA36 (Clark; Maples, K.).
Сра	2-8	at Cpa36	PENALTY ALC encroachment (Decker) 5 yards to the CPA41.
Сра	2-3	at Cpa41	Omer rush for 2 yards to the CPA43 (Clabough).
Сра	3-1	at Cpa43	Hockaday rush for loss of 4 yards to the CPA39 (McClurg, Ma.).
Сра	4-5	at Cpa39	Timeout Christ Presbyterian, clock 03:54.
Сра	4-5	at Cpa39	Osborn punt 36 yards to the ALC25, downed.
	1		Drive: 3 plays, 5 yards, TOP 02:24
Alc	1- 10	at Alc25	ALCOA HS drive start at 03:41.
Alc	1- 10	at Alc25	Myers pass incomplete to Clabough.
Alc	2- 10	at Alc25	Myers rush for 6 yards to the ALC31 (Osborn), <i>PENALTY CPA face mask (Johnson) 15 yards to the ALC46,</i> <b>1ST</b> <b>DOWN ALC</b> .

Alc	1- 10	at Alc46	1st and 10.
Alc	1- 10	at Alc46	Tyson rush for 6 yards to the CPA48 (Omer).
Alc	2-4	at Cpa48	Tyson rush for 3 yards to the CPA45 (Osborn).
Alc	3-1	at Cpa45	Tyson rush for 3 yards to the CPA42, <b>1ST DOWN ALC</b> (Keck; Whitaker).
Alc	1- 10	at Cpa42	Clabough rush for no gain to the CPA42 (Smith, Cole).
Alc		at Cpa42	Myers rush for 1 yard to the CPA41 (Barrett).
Alc	3-9	at Cpa41	Timeout Alcoa HS, clock 00:13.
Alc	3-9	at Cpa41	Myers pass complete to Clabough for 6 yards to the CPA35 (Whitaker).
			Drive: 8 plays, 40 yards, TOP 03:46
			Christ Presbyterian 7, Alcoa HS 0

## **2nd Quarter**

Alc	4-3	at Cpa35	Start of 2nd quarter, clock 12:00.
Alc	4-3	at Cpa35	Myers pass incomplete to Warwick, Jak., QB hurry by Smith, Cole.
			Drive: 9 plays, 40 yards, TOP 03:46
Сра	1- 10	at Cpa35	CHRIST PRESBYTERIAN drive start at 11:55.
Сра	1- 10	at Cpa35	Timeout Christ Presbyterian, clock 11:55.
Сра	1- 10	at Cpa35	Hockaday rush for 2 yards to the CPA37 (Maples, K.).
Сра	2-8	at Cpa37	Hockaday rush for 7 yards to the CPA44 (Clabough).
Сра	3-1	at Cpa44	Hockaday rush for 9 yards to the ALC47, <b>1ST DOWN CPA</b> (Koko).
Сра	1- 10	at Alc47	Hockaday rush for 2 yards to the ALC45 (Warwick, Jak.).
Сра	2-8	at Alc45	Barrett rush for 13 yards to the ALC32, 1ST DOWN CPA (Koko).
Сра	1- 10	at Alc32	Weatherly rush for 6 yards to the ALC26 (Dockery, B.).
Сра	2-4	at Alc26	Hockaday rush for 6 yards to the ALC20, <b>1ST DOWN CPA</b> (Decker).
Сра	1- 10	at Alc20	Hockaday rush for 3 yards to the ALC17 (Clark).
Сра	2-7	at Alc17	Hockaday rush for loss of 2 yards to the ALC19 (Dockery, B.; Warwick, Jak.), PENALTY CPA holding (Howell) 10 yards to the ALC29.
Сра	2- 19	at Alc29	2nd and 19.
Сра	2- 19	at Alc29	Weatherly rush for 1 yard to the ALC28 (Decker).
Сра	3- 18	at Alc28	Weatherly rush for 8 yards to the ALC20 (Hess).
Сра	4- 10	at Alc20	Osborn field goal attempt from 37 MISSED – wide right, spot at ALC20, clock 06:37.
			Drive: 12 plays, 45 yards, TOP 05:18
Alc	1- 10	at Alc20	ALCOA HS drive start at 06:37.
Alc	1- 10	at Alc20	Tyson rush for 9 yards to the ALC29 (Osborn).
Alc	2-1	at Alc29	Tyson rush for 5 yards to the ALC34, <b>1ST DOWN ALC</b> (Orr).
Alc	1- 10	at Alc34	Tyson rush for 9 yards to the ALC43 (Hockaday).
Alc			
7 110	2-1	at Alc43	Tyson rush for 3 yards to the ALC46, <b>1ST DOWN ALC</b> (Hockaday).
Alc	2-1 1- 10	at Alc43 at Alc46	Tyson rush for 3 yards to the ALC46, <b>1ST DOWN ALC</b> (Hockaday). Tyson rush for 3 yards to the ALC49 (Hockaday).
	1-		
Alc	1- 10	at Alc46	Tyson rush for 3 yards to the ALC49 (Hockaday).
Alc Alc	1- 10 2-7	at Alc46 at Alc49 at	Tyson rush for 3 yards to the ALC49 (Hockaday). Tyson rush for 2 yards to the CPA49 (Orr).
Alc Alc Alc	1- 10 2-7 3-5	at Alc46 at Alc49 at Cpa49 at	Tyson rush for 3 yards to the ALC49 (Hockaday). Tyson rush for 2 yards to the CPA49 (Orr). Myers pass complete to Clabough for 4 yards to the CPA45 (Whitaker).
Alc Alc Alc Alc	1- 10 2-7 3-5 4-1	at Alc46 at Alc49 at Cpa49 at Cpa45 at	Tyson rush for 3 yards to the ALC49 (Hockaday). Tyson rush for 2 yards to the CPA49 (Orr). Myers pass complete to Clabough for 4 yards to the CPA45 (Whitaker). Timeout Alcoa HS, clock 02:40.
Alc Alc Alc Alc Alc	1- 10 2-7 3-5 4-1 4-1 1-	at Alc46 at Alc49 at Cpa49 at Cpa45 at Cpa45 at	Tyson rush for 3 yards to the ALC49 (Hockaday).         Tyson rush for 2 yards to the CPA49 (Orr).         Myers pass complete to Clabough for 4 yards to the CPA45 (Whitaker).         Timeout Alcoa HS, clock 02:40.         Tyson rush for 5 yards to the CPA40, <b>1ST DOWN ALC</b> (Omer).
Alc Alc Alc Alc Alc Alc	1- 10 2-7 3-5 4-1 4-1 4-1 1- 10 2-	at Alc46 at Alc49 at Cpa49 at Cpa45 at Cpa45 at Cpa45 at Cpa40 at	Tyson rush for 3 yards to the ALC49 (Hockaday). Tyson rush for 2 yards to the CPA49 (Orr). Myers pass complete to Clabough for 4 yards to the CPA45 (Whitaker). Timeout Alcoa HS, clock 02:40. Tyson rush for 5 yards to the CPA40, <b>1ST DOWN ALC</b> (Omer). Tyson rush for no gain to the CPA40 (Barrett;Hockaday).
Alc Alc Alc Alc Alc Alc Alc	1- 10 2-7 3-5 4-1 4-1 4-1 1- 10 2- 10 3-	at Alc46 at Alc49 at Cpa49 at Cpa45 at Cpa45 at Cpa40 at Cpa40 at	Tyson rush for 3 yards to the ALC49 (Hockaday). Tyson rush for 2 yards to the CPA49 (Orr). Myers pass complete to Clabough for 4 yards to the CPA45 (Whitaker). Timeout Alcoa HS, clock 02:40. Tyson rush for 5 yards to the CPA40, <b>1ST DOWN ALC</b> (Omer). Tyson rush for no gain to the CPA40 (Barrett; Hockaday). Myers pass incomplete to Teeter, QB hurry by Nichols.

Alc	4- 10	at Cpa40	Gist punt 29 yards to the CPA11, fair catch by Osborn.
			Drive: 11 plays, 40 yards, TOP 05:17
Сра	1- 10	at Cpa11	CHRIST PRESBYTERIAN drive start at 01:20.
Сра	1- 10	at Cpa11	Hockaday rush for 7 yards to the CPA18 (Warwick, Jak.; Teeter).
Сра	2-3	at Cpa18	Weatherly rush for 9 yards to the CPA27, <b>1ST DOWN CPA</b> , out-of-bounds (Koko).
Сра	1- 10	at Cpa27	Weatherly rush for 9 yards to the CPA36 (Clabough).
Сра	2-1	at Cpa36	Weatherly rush for 14 yards to the 50 yardline, <b>1ST DOWN CPA</b> (McClurg, Ma.).
Сра	1- 10	at Cpa50	TEAM pass incomplete.
Сра	2- 10	at Cpa50	PENALTY CPA delay of game 5 yards to the CPA45.
Сра	2- 15	at Cpa45	Weatherly sacked for loss of 1 yard to the CPA44 (Dockery, B.), QB hurry by Clark.
Сра	3- 16	at Cpa44	Barrett rush for 7 yards to the ALC49 (Gist).
Сра	4-9	at Alc49	Weatherly sacked for loss of 10 yards to the CPA41 (Decker).
			Drive: 8 plays, 30 yards, TOP 01:20
Alc	1- 10	at Cpa41	ALCOA HS drive start at 00:00.
Alc	1- 10	at Cpa41	End of half, clock 00:00.
			Christ Presbyterian 7, Alcoa HS 0

## **3rd Quarter**

Alc	1- 10	at Cpa41	Start of 3rd quarter, clock 12:00.
Alc	1- 10	at Cpa41	Change of possession, CPA ball on CPA40, 1st and 10.
	10		Osborn kickoff 38 yards to the ALC22, Teeter return 9 yards to the ALC31 (Webster).
Alc	1-	at Alc31	ALCOA HS drive start at 12:00, ALC ball on ALC31.
AIC	10	at AICS I	
Alc	1- 10	at Alc31	Tyson rush for 25 yards to the CPA44, <b>1ST DOWN ALC</b> (Smith, Cole).
Alc	1- 10	at Cpa44	Tyson rush for 8 yards to the CPA36 (Whitaker; Barrett).
Alc	2-2	at Cpa36	Tyson rush for 5 yards to the CPA31, <b>1ST DOWN ALC</b> (Keck).
Alc	1- 10	at Cpa31	Tyson rush for 1 yard to the CPA30 (Hockaday).
Alc	2-9	at Cpa30	Tyson rush for 6 yards to the CPA24 (Orr; Hockaday).
Alc	3-3	at Cpa24	Tyson rush for no gain to the CPA24 (Hockaday).
Alc	4-3	at Cpa24	Tyson rush for 2 yards to the CPA22 (Keck; Whitaker).
			Drive: 7 plays, 47 yards, TOP 03:38
Сра	1- 10	at Cpa22	CHRIST PRESBYTERIAN drive start at 08:22, CPA ball on CPA22.
Сра	1- 10	at Cpa22	Omer rush for 5 yards to the CPA27 (Warwick, Jak.).
Сра	2-5	at Cpa27	Omer rush for 3 yards to the CPA30 (Clabough; Decker).
Сра	3-2	at Cpa30	PENALTY CPA false start 5 yards to the CPA25.
Сра	3-7	at Cpa25	Weatherly rush for 1 yard to the CPA26, out-of-bounds (Clabough), PENALTY CPA holding 10 yards to the CPA16.
Сра	3-	at Cpa16	Hockaday rush for 10 yards to the CPA26 (Clabough).
	16 4-6	at Cpa26	Osborn punt 51 yards to the ALC23, downed.
Сра	4-0		Drive: 4 plays, 4 yards, TOP 02:03
Alc	1- 10	at Alc23	ALCOA HS drive start at 06:19, 1st and 10.
Alc	1- 10	at Alc23	Tyson rush for 2 yards to the ALC25 (Hockaday).
Alc	2-8	at Alc25	Myers pass incomplete to Clabough.
Alc	3-8	at Alc25	Myers pass incomplete to Woody, Cal.
Alc	4-8	at Alc25	Gist punt 40 yards to the CPA35, fair catch by Osborn.
			Drive: 3 plays, 2 yards, TOP 01:01
	1-		
Сра	10	at Cpa35	CHRIST PRESBYTERIAN drive start at 05:18.
Сра	1- 10	at Cpa35	Hockaday rush for loss of 1 yard to the CPA34 (McClurg, Ma.; Koko).
Сра	2- 11	at Cpa34	Hockaday rush for 5 yards to the CPA39 (Maples, K.).
Сра	3-6	at Cpa39	Weatherly rush for 5 yards to the CPA44 (Clabough; Maples, K.).
Сра	4-1	at Cpa44	Timeout Christ Presbyterian, clock 03:07.
Сра	4-1	at Cpa44	Osborn punt 24 yards to the ALC32, downed.
			Drive: 3 plays, 9 yards, TOP 02:17
Alc	1- 10	at Alc32	ALCOA HS drive start at 03:01.
Alc	1- 10	at Alc32	Tyson rush for loss of 2 yards to the ALC30 (Keck; Hockaday).
Alc	2- 12	at Alc30	Myers sacked for loss of 1 yard to the ALC29 (Omer).
Alc	3- 13	at Alc29	Myers pass complete to Clabough for 3 yards to the ALC32 (Nichols).
Alc	4- 10	at Alc32	Gist punt 38 yards to the CPA30, fair catch by Osborn.

			Drive: 3 plays, 0 yards, TOP 02:07
Сра	1- 10	at Cpa30	CHRIST PRESBYTERIAN drive start at 00:54.
Сра	1- 10	at Cpa30	Barrett rush for 4 yards to the CPA34 (Dockery, B.; Teeter).
Сра	2-6	at Cpa34	Weatherly rush for 3 yards to the CPA37 (Dockery, B.; Maples, K.).
			Drive: 2 plays, 7 yards, TOP 04:48
			Christ Presbyterian 7, Alcoa HS 0

### 4th Quarter

Сра	3-3	at Cpa37	Start of 4th quarter, clock 12:00.
Сра	3-3	at Cpa37	Weatherly rush for 5 yards to the CPA42, <b>1ST DOWN CPA</b> , out-of-bounds (Woody, Cal.).
Сра	1-	at	Hockaday rush for 4 yards to the CPA46 (Hess).
Сра	10 2-6	Cpa42 at	Weatherly rush for 3 yards to the CPA49 (Teeter).
		Cpa46 at	Hockaday rush for 5 yards to the ALC46, <b>1ST DOWN CPA</b> (Clabough).
Сра	3-3 1-	Cpa49	
Сра	10	at Alc46	Barrett rush for loss of 2 yards to the ALC48 (Decker), PENALTY CPA holding (Howell) 10 yards to the CPA42.
Сра	1- 22	at Cpa42	1st and 22.
Сра	1- 22	at Cpa42	Barrett rush for 9 yards to the ALC49 (Koko).
Сра	2- 13	at Alc49	Omer rush for 6 yards to the ALC43 (Warwick, Jak.).
Сра	3-7	at Alc43	Weatherly rush for loss of 1 yard to the ALC44 (Koko; Decker).
Сра	4-8	at Alc44	Weatherly punt 44 yards to the ALCO, touchback.
			Drive: 10 plays, 26 yards, TOP 04:48
Alc	1- 10	at Alc20	ALCOA HS drive start at 08:06.
Alc	1- 10	at Alc20	Tyson rush for 3 yards to the ALC23 (Hockaday).
Alc	2-7	at Alc23	Tyson rush for 5 yards to the ALC28 (Keck; Smith, Cole).
Alc	3-2	at Alc28	Tyson rush for 32 yards to the CPA40, <b>1ST DOWN ALC</b> (Whitaker).
Alc	1- 10	at Cpa40	Tyson rush for 5 yards to the CPA35 (Hockaday).
Alc	2-5	at Cpa35	Tyson rush for loss of 5 yards to the CPA40 (Barrett), PENALTY ALC holding (Malik-Mitchell) 10 yards to the 50 yardline.
Alc	2- 20	at Alc50	Shereef rush for loss of 3 yards to the ALC47 (Omer).
Alc	3- 23	at Alc47	Myers rush for 7 yards to the CPA46 (Hockaday; Orr).
Alc	4- 16	at Cpa46	Gist punt 18 yards to the CPA28, fair catch by Osborn, <i>PENALTY ALC kick catching interference (Salter) 15 yards to the CPA43</i> , 1st and 10, CPA ball on CPA43.
		-	Drive: 7 plays, 34 yards, TOP 03:36
	1-		
Сра	10	at Cpa43	CHRIST PRESBYTERIAN drive start at 04:30.
Сра	1- 10	at Cpa43	Hockaday rush for 6 yards to the CPA49 (Warwick, Jak.).
Сра	2-4	at Cpa49	Timeout Christ Presbyterian, clock 03:48.
Сра	2-4	at Cpa49	Hockaday rush for 3 yards to the ALC48 (Hess; Maples, K.).
Сра	3-1	at Alc48	Hockaday rush for 3 yards to the ALC45, <b>1ST DOWN CPA</b> (Decker).
Сра	1- 10	at Alc45	Hockaday rush for 4 yards to the ALC41 (Hess).
Сра	2-6	at Alc41	Hockaday rush for 4 yards to the ALC37 (Warwick, Jak.).
Сра	3-2	at Alc37	Timeout Alcoa HS, clock 01:54.
Сра	3-2	at Alc37	Weatherly rush for loss of 5 yards to the ALC42 (Koko; Clabough).
Сра	4-7	at Alc42	Timeout Alcoa HS, clock 01:48.
Сра	4-7	at Alc42	Osborn pass incomplete to Keck (Dockery, B.).
			Drive: 7 plays, 15 yards, TOP 02:52
Alc	1- 10	at Alc42	ALCOA HS drive start at 01:38.

Alc	1- 10	at Alc42	Myers pass complete to Teeter for 11 yards to the CPA47 (Smith, Cole), <i>PENALTY ALC holding (Malik-Mitchell) 10 yards to the ALC43</i> .
Alc	1-9	at Alc43	1st and 9.
Alc	1-9	at Alc43	Myers rush for 8 yards to the CPA49 (Hockaday).
Alc	2-1	at Cpa49	TEAM pass incomplete.
Alc	3-1	at Cpa49	Tyson rush for 6 yards to the CPA43, 1ST DOWN ALC (Nichols).
Alc	1- 10	at Cpa43	PENALTY ALC delay of game 6 yards to the CPA49.
Alc	1- 16	at Cpa49	Myers pass complete to Woody, Cal. for 12 yards to the CPA37 (Orr).
Alc	2-4	at Cpa37	TEAM pass incomplete.
Alc	3-4	at Cpa37	Timeout Christ Presbyterian, clock 00:20.
Alc	3-4	at Cpa37	Dockery, B. rush for loss of 2 yards to the CPA39 (Orr; Wright).
Alc	4-6	at Cpa39	TEAM pass incomplete.
			Drive: 8 plays, 19 yards, TOP 01:38
Сра	1- 10	at Cpa39	CHRIST PRESBYTERIAN drive start at 00:00.
Сра	1- 10	at Cpa39	End of game, clock 00:00.
			FINAL SCORE
			Christ Presbyterian 7, Alcoa HS 0

## Play Breakdown Summary

#### Play Breakdown Summary (Final)

Play	Breakdown Summary (Final)
Alcoa HS	Christ Presbyterian
Down         RUN PASS         Total           OVERALL	Down         RUN PASS         Total           OVERALL         52         4         56           1ST DOWN         19         1         20           2ND DOWN-SHORT         3         0         3           2ND DOWN-MIDDLE         8         0         8           2ND DOWN-LONG         7         1         8           3RD DOWN-SHORT         4         0         4           3RD DOWN-SHORT         3         0         3           3RD DOWN-LONG         7         0         7           4TH DOWN         1         2         3
Alcoa HS	Christ Presbyterian
Formation RUN PASS Total	Formation RUN PASS Total
	52 4 56
Alcoa HS (Sorted by Play type) 1ST DOWN RUN (16 RUN, 3 PASS) 1-9 A43 #13 8 [ ] 1-10 A34 #2 9 [ ] 1-10 A46 #2 3 [ ] 1-10 C31 #2 1 [ ] 1-10 C31 #2 2 [ ] 1-10 C44 #2 8 [ ] 1-10 A31 #2 25 [ ] 1-10 A46 #2 6 [ ] 1-10 A46 #2 6 [ ] 1-10 C40 #2 0 [ ] 1-10 C40 #2 5 [ ] 1-10 A20 #2 9 [ ] 1-10 A42 #2 1 [ ] 1-10 A20 #2 3 [ ] 1-10 C42 #30 0 [ ] 1-10 A31 #30 6 [ ]	1ST DOWN PASS 1-16 C49 #13 to #10 12 [ ] 1-10 A25 #13 to #30 - [ ] 1-10 A42 #13 to #85 11 [ ]
2ND-SHORT RUN       (3 RUN, 1 PASS)         2-1       A29 #2       5 [         2-1       A43 #2       3 [         2-2       C36 #2       5 [	2ND-SHORT PASS 2-1 C49 #TM to # - [ ]
2ND-MIDDLE RUN (3 RUN, 1 PASS) 2-4 A37 #10 5 [ ] 2-4 C48 #2 3 [ ] 2-5 C35 #2 -5 [ ]	2ND-MIDDLE PASS 2-4 C37 #TM to # - [ ]
2ND-LONG RUN       (6 RUN, 4 PASS)         2-10 C42 #13       1 [         2-10 A25 #13       6 [         2-9 C30 #2       6 [         2-7 A49 #2       2 [         2-7 A23 #2       5 [         2-20 A50 #26       -3 [	2ND-LONG PASS 2-8 A25 #13 to #30 - [ ] 2-9 A43 #13 to #7 INT [ ] 2-10 C40 #13 to #85 - [ ] 2-12 A30 #13 to # SACK [ ]
3RD-SHORT RUN       (3 RUN, 0 PASS)         3-1       C49 #2       6 [ ]         3-1       C45 #2       3 [ ]         3-2       A28 #2       32 [ ]	3rd-short pass
3RD-MIDDLE RUN (2 RUN, 0 PASS) 3-3 C24 #2 0 [ ] 3-4 C37 #6 -2 [ ]	3RD-MIDDLE PASS

3RD-LONG RUN (1 RUN, 5 PASS) 3-23 A47 #13 7 [ ]	3RD-LONG PASS         3-8       A25       #13       to       #10       -       []]         3-9       C41       #13       to       #30       6       []]         3-13       A29       #13       to       #30       3       []]         3-5       C49       #13       to       #30       4       []]         3-10       C40       #13       to       #85       -       []]
4TH DOWN RUN (2 RUN, 2 PASS)         4-3       C24 #2       2 [ ]         4-1       C45 #2       5 [ ]	4TH DOWN PASS 4-3 C35 #13 to #27 - [ ] 4-6 C39 #TM to # - [ ]
Christ Presbyterian (Sorted by Play type)	
1ST DOWN RUN       (19 RUN, 1 PASS)         1-10 A12 #12       4 [         1-10 A45 #12       4 [         1-10 A20 #12       3 [         1-10 C11 #12       7 [         1-10 C31 #12       24 [         1-10 C43 #12       6 [         1-10 C31 #12       24 [         1-10 C42 #12       4 [         1-10 C47 #12       2 [         1-10 C35 #12       9 [         1-10 C37 #2       9 [         1-22 C42 #25       9 [         1-10 C30 #25       4 [         1-10 C34 #45       2 [         1-10 C22 #45       5 [	1ST DOWN PASS 1-10 C50 #TM to # - [ ]
2ND-SHORT RUN (3 RUN, 0 PASS)         2-3 C18 #2       9 [         2-1 C36 #2       14 [         2-3 C41 #45       2 [	2ND-SHORT PASS
2ND-MIDDLE RUN       (8 RUN, 0 PASS)         2-6       C21 #12       10 [       ]         2-6       A41 #12       4 [       ]         2-4       C49 #12       3 [       ]         2-4       A26 #12       6 [       ]         2-6       A08 #2       3 [       ]         2-6       C34 #2       3 [       ]         2-6       C46 #2       3 [       ]         2-5       C27 #45       3 [       ]	2ND-MIDDLE PASS
2ND-LONG RUN       (7 RUN, 1 PASS)         2-8       A43 #12       2 [ ]         2-7       A17 #12       -2 [ ]         2-11       C34 #12       5 [ ]         2-8       C37 #12       7 [ ]         2-19       A29 #2       1 [ ]         2-8       A45 #25       13 [ ]         2-13       A49 #45       6 [ ]	2ND-LONG PASS 2-15 C45 #2 to # SACK [ ]
3RD-SHORT RUN       (4 RUN, 0 PASS)         3-1       A48 #12       3 [         3-1       C43 #12       -4 [         3-1       C44 #12       9 [         3-2       A37 #2       -5 [	3RD-SHORT PASS
3RD-MIDDLE RUN       (3 RUN, 0 PASS)         3-3       A05 #12       2 [         3-3       C49 #12       5 [         3-3       C37 #2       5 [	3RD-MIDDLE PASS

3RD-LONG RUN       (7 RUN, 0 PASS)       3RD-LONG PASS         3-16 C16 #12       10 [       ]         3-7 C25 #2       1 [       ]         3-6 A41 #2       29 [       ]         3-6 C39 #2       5 [       ]         3-18 A28 #2       8 [       ]         3-7 A43 #2       -1 [       ]         3-16 C44 #25       7 [       ]         4TH DOWN RUN       (1 RUN, 2 PASS)       4TH DOWN PASS         4-1 A03 #12       3 [       ]       ]							
3-7       C25 #2       1       [       ]         3-6       A41 #2       29       [       ]         3-6       C39 #2       5       [       ]         3-18       A28 #2       8       [       ]         3-7       A43 #2       -1       [       ]         3-16       C44 #25       7       [       ]         4TH       DOWN       RUN       (1       RUN, 2       PASS)	3rd-i	LONG	RUN	(7	RUN,	0 PASS)	3rd-long pass
3-6       A41       #2       29       [       ]         3-6       C39       #2       5       [       ]         3-18       A28       #2       8       [       ]         3-7       A43       #2       -1       [       ]         3-16       C44       #25       7       [       ]         4TH       DOWN       RUN       (1       RUN, 2       PASS)       4TH       DOWN       PASS	3-16	C16	#12	10	[	]	
3-6       C39       #2       5       [       ]         3-18       A28       #2       8       [       ]         3-7       A43       #2       -1       [       ]         3-16       C44       #25       7       [       ]         4TH       DOWN       RUN       (1       RUN, 2       PASS)       4TH       DOWN       PASS	3-7	C25	#2	1	[	]	
3-18       A28       #2       8       [       ]         3-7       A43       #2       -1       [       ]         3-16       C44       #25       7       [       ]         4TH       DOWN       RUN       (1       RUN, 2       PASS)       4TH       DOWN       PASS	3-6	A41	#2	29	[	]	
3-7       A43 #2       -1       []         3-16       C44 #25       7       []         4TH DOWN RUN       (1 RUN, 2 PASS)       4TH DOWN PASS	3-6	C39	#2	5	[	]	
3-16 C44 #25 7 [ ] 4TH DOWN RUN (1 RUN, 2 PASS) 4TH DOWN PASS	3-18	A28	#2	8	[	]	
4TH DOWN RUN (1 RUN, 2 PASS) 4TH DOWN PASS	3-7	A43	#2	-1	[	]	
	3-16	C44	#25	7	[	]	
4-1 A03 #12 3 [ ] 4-7 A42 #7 to #	4TH I	DOWN	RUN	(1	RUN,	2 PASS)	4TH DOWN PASS
	4-1	A03	#12	3	[	]	4-7 A42 #7 to #4
4-9 A49 #2 to #							4-9 A49 #2 to #

November 8 - December 6, 2013





## 2013 TSSAA BlueCross Bowl Division I Class 3A Championship Game Christ Presbyterian vs Alcoa HS (Dec 06, 2013)

### **Scoring Summary**

Scoring Summary (Final) Christ Presbyterian (14-1) vs. Alcoa HS (14-1) Date: Dec 06, 2013 Site: Cookeville, Tenn. Stadium: Tucker Stadium

Attendance:

 Score by Quarters
 1
 2
 3
 4
 Score

 ----- ----- ----- ----- ----- ----- 

 Christ Presbyterian.
 7
 0
 0
 0
 7

 Alcoa HS.....
 7
 12
 0
 6
 25

Kickoff time: 4:24 End of Game: 6:49 Total elapsed time: 2:25 Officials: Temperature: 34 Wind: NNE@5 Weather: Heavy Rain Offensive MVP: Jaquez Tyson (Alcoa)

Defensive MVP: Braylon Young (Alcoa) Tyson sets record for most carries in Championship game.

## **Team Statistics**

Team	Statist	cics (Final) ALCOA 23 19 1 3 382 69 5.5	
i cuii	CPA		
	0111	1120011	
FIRST DOWNS	8	23	
Rushing	6	19	
Passing	1	1	
Penalty	1	3	
NET YARDS RUSHING	99	382	
Rushing Attempts	25	69	
Average Per Rush	4.0	5.5	
Rushing Touchdowns	1	4	
Yards Gained Rushing	135	390	
Yards Lost Rushing	36	8	
NET YARDS PASSING	44	10	
Completions-Attempts-Int	8-20-0	1-1-0	
Average Per Attempt	2.2	10.0	
Average Per Completion	5.5	10.0	
Passing Touchdowns	0	0	
TOTAL OFFENSE YARDS	143	392	
Total offense plays	45	70	
Average Gain Per Play	3.2	5.6	
Fumbles: Number-Lost	3-1	1-1	
Penalties: Number-Yards	4-54	4-59	
PUNTS-YARDS	4-206	2-67	
Average Yards Per Punt	51.5	33.5	
Net Yards Per Punt	42.5	33.5	
Inside 20	3	1	
50+ Yards	2	0	
Touchbacks	0	0	
Fair catch	0	1	
KICKOFFS-YARDS	2-87	5-202	
Average Yards Per Kickoff	43.5	40.4	
Net Yards Per Kickoff	32.0	21.0	
Touchbacks	0	0	
Punt returns: Number-Yards-TD.	0-0-0	1-36-0	
Average Per Return	0.0	36.0	
Kickoff returns: Number-Yds-TD	5-97-0	2-23-0	
Average Per Return	19.4	11.5	
Interceptions: Number-Yds-TD	0-0-0	0-0-0	
Fumble Returns: Number-Yds-TD.	0-0-0	0-0-0	
Miscellaneous Yards	0	0	
Possession Time	15:23	32:37	
1st Quarter	4:09	7:51	
2nd Quarter	3:32	8:28	
3rd Quarter	4:32	7:28	
4th Quarter	3:10	8:50	
	4 of 12	4 of 10	
Fourth-Down Conversions	1 of 3	2 of 3	
Red-Zone Scores-Chances	0-1	3-4	
Touchdowns	0-1	3-4	
Field goals	0-1	0-4	
Sacks By: Number-Yards	0-0	1-11	
PAT Kicks	1-1	1-2	
Field Goals	0-0	0-0	

# **Individual Statistics**

Individual Statistics (Final)

### **Christ Presbyterian**

Rushing	No Ga	in L	oss	Ne	t TD	Ъg	Ave	3
Chance Meier	9	66	9	5	 7 1	36	6.3	3
Jay Hockaday							2.7	
Zack Weatherly	5	24	15				1.8	
Max Pressley Totals	2	9 25	0	9			4.	
10tais	25 1		30	9	9 1	30	4.0	J
Passing	Cmp-A	tt-I	nt Y	ds '	TD L	ong	Sacl	c
Zack Weatherly	6-1	.8-0			0			1
Jay Hockaday	2-	2-0		16	0	10	(	C
Totals	8-2	20-0		44	0	10	-	1
Receiving	No.	Yds	Т	'D Lo	ong			
JR Osborn	5	23		0	8			
Jackson Krodel								
Thomas Richard								
Joe Trice	1 8							
Totals	0	44		0	10			
Punting	No.	Yds	A	vg 1	Long	In	20	тв
JR Osborn	4	206	51	.5	 67		3	0
Totals	4	206	51	.5	67		3	0
		lts						-
All Returns	No.Yo	ls.Lg	No.	Yds	.Lg	No.	/ds.1	Lg
JR Osborn	0							0
Thomas Richard	0	0 0						0
Totals	0	0 0	5	97	45	0	0	0
Field goal atte	mpts							
	No.	Yds	TE	s 01		Ava	-	

Kic	koffs	No.	Yds	тв	ОВ	Avg
JR	Osborn	2	87	0	0	43.5

## Alcoa HS

Rushing		Gain					-	-	
Jaquez Tyson		278							
Peyton Wall									
Malik Love									
Mi. McClurg									
		0							
Totals	69	390		8	382	2 4	1 28	5.5	
-		o-Att					-		
Peyton Wall		1-1-							
Totals									
Receiving						-			
Jaquez Tyson		1							
Totals									
-		<b>э.</b> Ү			-		-		тв
Kullen Wells		1							
Peyton Wall		1							0
Totals		2	67	33	.5	37	7	1	0
	1	Punts		Kic	kofi	fs	Inte	ercep	t
All Returns	No	.Yds.	Lg	No.	Yds	.Lg	No.3		
Malik Love		30				22			- 0
Caleb Woody									
Totals									
Field goal atter	-							_	
Kickoffs		<b>с.</b> Ү							

						5
Austin	Wallace	5	202	0	0	40.4

FUMBLES: Christ Presbyterian-Jay Hockaday 3-1. Alcoa HS-Jaquez Tyson 1-1.

## **Drive Chart**

		Drive S	tartod		Drive	Drive Chart (Final) Drive Ended				Congumod		
Team		Spot	Time	Obtair	ned			How L	ost	Pl-Yds	S TOP	
 CPA	1st	C45	12:00	Kickot	Ef	A48	08:57	Punt		 6-7		
CPA	1st	C37	03:12	Kickot	Ef	A00	02:06	*TOUCH	DOWN	5-63	1:06	
CPA	2nd	C14	11:54	Punt		C15	09:55	Punt		3-1	1:59	
CPA	2nd	C31	08:33	Kickot	Ef	C30	07:37	Punt		31	0:56	
CPA	2nd	C28	00:37	Kickot						2-18		
CPA	3rd	C14	06:27	Downs		C25	05:04	Fumble	e	3-11	1:23	
CPA	3rd	C13	04:56	Fumble	5	C40	01:47	Punt		10-27	3:09	
CPA			06:03	Kickot	E£	A07	04:02	Downs		9-39		
CPA		A41	02:13							47	1:09	
ALCOA	1st	A40	12:00	Posses	ssion	A40	12:00	Kicko	ff	0-0	0:00	
ALCOA	1st	A06	08:57	Punt		C00	03:12	*TOUCH	DOWN	12-94	5:45	
ALCOA	1st	A24	02:06	Kickot	Ef	A49	11:54	Punt		4-25	2:12	
ALCOA	2nd	C17	09:55						DOWN	4-17	1:22#	
ALCOA	2nd	A03	07:37	Punt		C00	00:37	*TOUCH	DOWN	17-97	7:00#	
ALCOA	3rd	A26	12:00	Kickot	Ef	C14	06:27	Downs		11-60	5:33#	
ALCOA	3rd	C25	05:04	Fumble	9	C13	04:56	Fumble	е	1-12		
ALCOA	3rd	A01	01:47	Punt		C00	06:03	*TOUCH	DOWN	16-99	7:44#	
ALCOA	4th	A07	04:02	Downs			02:13			3-4		
ALCOA	4th	A48							f half	26	1:04	
СРА				1st Qtr			4th Qtr		2nd Half	Total		
Time of												
3rd Down			ons	2/3	0/2	1/4 012	1/3	2/5	2/ / apr	4/12		
Avg Fiel 4th Down	u POS	51L10]		0.41	0/0	CT3	A44	0.0	1/2	1/2		
4th Down	Conv	versi	ons	0/0	0/0	1/1	0/2	0/0	1/3	1/3		
ALCOA				1st	2nd				2nd			
				Qtr 			Qtr	Half	Half	Total		
Time of												
3rd Down												
Avg Fiel									A31			
4th Down	Conv	versi	ons	0/0	1/1	0/1	1/1	1/1	1/2	2/3		

		Drive S	I Started	Drive C		Consumed		
Team	Qtr Spo	t Time	Obtained	Spot	Time	How Lost	Pl-Yds	TOP
alcoa	1st A40	12:00	Possession	 A40	12:00	Kickoff	0-0	0:00
CPA	1st C45	12:00	Kickoff	A48	08:57	Punt	6-7	3:03
ALCOA	1st A06	08:57	Punt	C00	03:12	*TOUCHDOWN	12-94	5:45
CPA	1st C37	03:12	Kickoff	A00	02:06	*TOUCHDOWN	5-63	1:06
ALCOA	1st A24	02:06	Kickoff	A49	11:54	Punt	4-25	2:12
CPA	2nd C14	11:54	Punt	C15	09:55	Punt	3-1	1:59
ALCOA	2nd C17	09:55	Punt	C00	08:33	*TOUCHDOWN	4-17	1:22#
CPA	2nd C31	08:33	Kickoff	C30	07:37	Punt	31	0:56
ALCOA	2nd A03	07:37	Punt	C00	00:37	*TOUCHDOWN	17-97	7:00#
CPA	2nd C28	00:37	Kickoff	C46	00:00	End of half	2-18	0:37
ALCOA	3rd A26	12:00	Kickoff	C14	06:27	Downs	11-60	5:33#
CPA	3rd C14	06:27	Downs	C25	05:04	Fumble	3-11	1:23
ALCOA	3rd C25	05:04	Fumble	C13	04:56	Fumble	1-12	0:08
CPA	3rd C13	04:56	Fumble	C40	01:47	Punt	10-27	3:09
ALCOA	3rd A01	01:47	Punt	C00	06:03	*TOUCHDOWN	16-99	7:44#
CPA	4th A46	06:03	Kickoff	A07	04:02	Downs	9-39	2:01#
ALCOA	4th A07	04:02	Downs	A11	02:13	Punt	3-4	1:49
CPA	4th A41	02:13	Punt	A48	01:04	Downs	47	1:09
ALCOA	4th A48	01:04	Downs	A42	00:00	End of half	26	1:04

## **Defensive Statistics**

Christ Presbyterian

## Player	Solo	Ast	Tot	TFL/Yds	FF	FR-Yd	Intc	BrUp	Blkd	Sack/Yds	QН
12 Jay Hockaday	 10	3	11.5				•		1	•	
55 Hunter Cross	7	2	8.0	•							
76 Sam Johnson	7	1	7.5		1						
4 Mac Keck	5	3	6.5								
1 Houston Nichols	5	1	5.5	•	•						•
74 Paul Adams	4	3	5.5	1.0/2							
5 Andrew Manuel	3	2	4.0	•		1-0					
9 Thomas Richard	3		3.0	•							
15 Xander Isaacs	3		3.0	•							
10 Will Whitaker	2	1	2.5	•	•						•
27 Joe Trice	2		2.0	•							
34 Chance Meier	2		2.0	•							
24 Cole Smith	1	1	1.5	•							
21 Jacob Webster	1		1.0	•							
45 Chip Omer	1		1.0								
35 Jake Ward	1		1.0								•
66 Parker Howell		2	1.0								•
60 Jake Brooks		1	0.5	•	•		•		•	•	•

Defensive Statistics (Final)

Solo	Ast	Tot	TFL/Yds	FF	FR-Yd	Intc	BrUp	Blkd	Sack/Yds	QH
4	2	5.0			•	•	2		•	•
4		4.0	•		1-0				•	•
3	2	4.0								•
2	3	3.5	2.5/14						0.5/6	
3		3.0	•						•	•
2	2	3.0	0.5/0	1					•	•
1	3	2.5	2.0/7						0.5/5	•
2		2.0	•						•	•
2		2.0	•				1		•	•
2		2.0	1.0/4				1			
1	2	2.0		1						
1		1.0								
1		1.0								
	4 4 3 2 3 2 1 2 2 2 2 1	$\begin{array}{cccccccccccccccccccccccccccccccccccc$								

## **Box Score**

Scoring Summary:

1st 03:12 ALCOA - Peyton Wall 28 yd run (Austin Wallace kick), 12-94 5:45, CPA 0 - ALCOA 7 02:06 CPA - Chance Meier 36 yd run (JR Osborn kick), 5-63 1:06, CPA 7 - ALCOA 7 2nd 08:33 ALCOA - Jaquez Tyson 1 yd run (Austin Wallace kick blockd), 4-17 1:22, CPA 7 -ALCOA 13 00:37 ALCOA - Jaquez Tyson 1 yd run (Peyton Wall pass failed), 17-97 7:00, CPA 7 - ALCOA 19 4th 06:03 ALCOA - Jaquez Tyson 1 yd run (Dylan Pratt rush failed), 16-99 7:44, CPA 7 - ALCOA 25

	CPA	ALCOA
FIRST DOWNS	8	23
RUSHES-YARDS (NET)	25-99	69-382
PASSING YDS (NET)	44	10
Passes Att-Comp-Int	20-8-0	1-1-0
TOTAL OFFENSE PLAYS-YARDS	45-143	70-392
Fumble Returns-Yards	0-0	0-0
Punt Returns-Yards	0-0	1-36
Kickoff Returns-Yards	5-97	2-23
Interception Returns-Yards	0-0	0-0
Punts (Number-Avg)	4-51.5	2-33.5
Fumbles-Lost	3-1	1-1
Penalties-Yards	4-54	4-59
Possession Time	15:23	32:37
Third-Down Conversions	4 of 12	4 of 10
Fourth-Down Conversions	1 of 3	2 of 3
Red-Zone Scores-Chances	0-1	3-4
Sacks By: Number-Yards	0-0	1-11

**RUSHING:** Christ Presbyterian-Chance Meier 9-57; Jay Hockaday 9-24; Max Pressley 2-9; Zack Weatherly 5-9. Alcoa HS-Jaquez Tyson 49-278; Peyton Wall 11-93; Malik Love 6-19; Mi. McClurg 1-minus 2; TEAM 2-minus 6.

**PASSING:** Christ Presbyterian-Zack Weatherly 6-18-0-28; Jay Hockaday 2-2-0-16. Alcoa HS-Peyton Wall 1-1-0-10.

**RECEIVING:** Christ Presbyterian-JR Osborn 5-23; Jackson Krodel 1-10; Thomas Richard 1-9; Joe Trice 1-2. Alcoa HS-Jaquez Tyson 1-10.

INTERCEPTIONS: Christ Presbyterian-None. Alcoa HS-None.

FUMBLES: Christ Presbyterian-Jay Hockaday 3-1. Alcoa HS-Jaquez Tyson 1-1.

Stadium: Tucker StadiumAttendance: 0Kickoff time: 4:24End of Game: 6:49Total elapsed time: 2:25

Officials: Temperature: 34 Wind: NNE@5 Weather: Heavy Rain

Offensive MVP: Jaquez Tyson (Alcoa) Defensive MVP: Braylon Young (Alcoa) Tyson sets record for most carries in Championship game. Christ Presbyterian vs Alcoa HS (Dec 06, 2013 at Cookeville, Tenn.)

**SACKS (UA-A):** Christ Presbyterian-None. Alcoa HS-Zac Wright 0-1; Braylon Young 0-1.

**TACKLES (UA-A):** Christ Presbyterian-Jay Hockaday 10-3; Hunter Cross 7-2; Sam Johnson 7-1; Mac Keck 5-3; Houston Nichols 5-1; Paul Adams 4-3; Andrew Manuel 3-2; Xander Isaacs 3-0; Thomas Richard 3-0; Will Whitaker 2-1; Joe Trice 2-0; Chance Meier 2-0; Cole Smith 1-1; Jacob Webster 1-0; Jake Ward 1-0; Chip Omer 1-0; Parker Howell 0-2; Jake Brooks 0-1. Alcoa HS-J. McLaughlin 4-2; Jake Warwick 4-0; Dustin Clabough 3-2; Braylon Young 2-3; Keller Maples 3-0; Jonathan Decker 2-2; Zac Wright 1-3; Caleb Woody 2-0; Mi. McClurg 2-0; Brenden Teeter 2-0; C. Burchfield 1-2; Austin Wallace 1-0; Braxton Dockery 1-0.

#### Player participation:

Christ Presbyterian: 1-Houston Nichols, 2-Zack Weatherly, 4-Mac Keck, 5-Andrew Manuel, 7-JR Osborn, 9-Thomas Richard, 10-Will Whitaker, 12-Jay Hockaday, 15-Xander Isaacs, 21-Jacob Webster, 23-Max Pressley, 24-Cole Smith, 27-Joe Trice, 34-Chance Meier, 35-Jake Ward, 42-Jackson Krodel, 45-Chip Omer, 55-Hunter Cross, 60-Jake Brooks, 66-Parker Howell, 74-Paul Adams, 76-Sam Johnson.

Alcoa HS: 1-Peyton Wall, 2-Jaquez Tyson, 3-Jon White, 5-Kullen Wells, 6-J. McLaughlin, 10-Caleb Woody, 11-Nick Miller, 17-Dylan Pratt, 18-Mi. McClurg, 23-Malik Love, 25-C. Burchfield, 27-Jake Warwick, 28-Braxton Dockery, 30-Dustin Clabough, 40-Keller Maples, 42-Zac Wright, 57-Braylon Young, 85-Brenden Teeter, 91-Jonathan Decker, 96-Austin Wallace.

# Play-by-Play Summary (1st Quarter)

	Play-by-Play Summary (1st quarter)
Th	e game is presently delayed for lightning. 3:50 p.m.
	ange of possession, ALCOA ball on ALCOA40, 1st and 10.
	Austin Wallace kickoff 37 yards to the CPA23, JR Osborn return 22 yards to the CPA45 (Mi. McClurg).
C 1-10 C45 CH	RIST PRESBYTERIAN drive start at 12:00.
C 1-10 C45 Ch	ance Meier rush for 1 yard to the CPA46 (Jake Warwick).
	ck Weatherly rush for 7 yards to the ALCOA47 (J. McLaughlin).
	y Hockaday rush for 3 yards to the ALCOA44, <b>1ST DOWN CPA</b> (Keller
	ples).
	y Hockaday rush for 6 yards to the ALCOA38 (C. Burchfield;Dustin abough).
	ance Meier rush for 1 yard to the ALCOA37 (Jake Warwick).
	y Hockaday rush for loss of 7 yards to the ALCOA44, fumble by Jay Hockaday
re	covered by CPA Chance Meier at ALCOA48.
	Osborn punt 42 yards to the ALCOA6, downed.
б	plays, 7 yards, TOP 03:03
A 1-10 A06	ALCOA HS drive start at 08:57.
A 1-10 A06 A 1-10 A06	Peyton Wall rush for 8 yards to the ALCOA14 (Xander Isaacs).
A 2-2 A14	Jaquez Tyson rush for 7 yards to the ALCOA21, <b>1ST DOWN ALCOA</b> (Jay
	Hockaday).
A 1-10 A21	Jaquez Tyson rush for 1 yard to the ALCOA22 (Cole Smith;Paul Adams).
A 2-9 A22	Jaquez Tyson rush for 21 yards to the ALCOA43, <b>1ST DOWN ALCOA</b>
A 1-10 A43	(Mac Keck;Andrew Manuel). PENALTY ALCOA sideline interference 15 yards to the ALCOA28.
A 1-10 A43 A 1-25 A28	1st and 10.
A 1-10 A28	Malik Love rush for 1 yard to the ALCOA29 (Mac Keck;Jake Brooks).
A 2-9 A29	Nick Miller pass incomplete to J. McLaughlin (Andrew Manuel), PENALTY
	CPA holding 11 yards to the ALCOA40, <b>1ST DOWN ALCOA</b> , NO PLAY.
A 1-10 A40	Jaquez Tyson rush for 2 yards to the ALCOA42 (Hunter Cross;Parker
	Howell).
A 2-8 A42 A 3-1 A49	Malik Love rush for 7 yards to the ALCOA49 (Jake Ward). Jaquez Tyson rush for 5 yards to the CPA46, <b>1ST DOWN ALCOA</b> (Jay
	Hockaday).
A 1-10 C46	Jaquez Tyson rush for 9 yards to the CPA37 (Houston Nichols).
A 2-1 C37	Jaquez Tyson rush for 4 yards to the CPA33, 1ST DOWN ALCOA
	(Hunter Cross).
A 1-10 C33 A 2-5 C28	Jaquez Tyson rush for 5 yards to the CPA28 (Andrew Manuel; Jay Hockaday).
A Z-5 CZ0	Peyton Wall rush for 28 yards to the CPA0, <b>1ST DOWN ALCOA</b> , TOUCHDOWN, clock 03:12.
	Austin Wallace kick attempt good.
	CHRIST PRESBYTERIAN 0, ALCOA HS 7
1	2 plays, 94 yards, TOP 05:45
	Austin Wallace kickoff 40 yards to the CPA20, JR Osborn return 17 yards
	to the CPA37 (Mi. McClurg).
	RIST PRESBYTERIAN drive start at 03:12. ance Meier rush for 6 yards to the CPA43 (Jake Warwick).
	y Hockaday rush for 15 yards to the ALCOA42, <b>1ST DOWN CPA</b> (J.
	Laughlin; Dustin Clabough).
	ance Meier rush for loss of 4 yards to the ALCOA46 (Braylon Young).
C 2-14 A46 Ja	y Hockaday pass complete to Jackson Krodel for 10 yards to the ALCOA36 (J.
	Laughlin).
C 3-4 A36 Ch	ance Meier rush for 36 yards to the ALCOA0, <b>1ST DOWN CPA</b> ,

TOUCHDOWN, clock 02:06. JR Osborn kick attempt good.

CHRIST PRESBYTERIAN 7, ALCOA HS 7

----- 5 plays, 63 yards, TOP 01:06 ------

JR Osborn kickoff 37 yards to the ALCOA23, Caleb Woody return 1 yards to the ALCOA24 (Chip Omer).

- A 1-10 A24 ALCOA HS drive start at 02:06.
- A 1-10 A24 Peyton Wall rush for 18 yards to the ALCOA42, **1ST DOWN ALCOA** (Thomas Richard).
- A 1-10 A42 Jaquez Tyson rush for 5 yards to the ALCOA47 (Hunter Cross).
- A 2-5 A47 Peyton Wall rush for no gain to the ALCOA47 (Sam Johnson).
- A 3-5 A47 Jaquez Tyson rush for 2 yards to the ALCOA49 (Mac Keck).

=====END OF 1st QUARTER====== CHRIST PRESBYTERIAN 7, ALCOA HS 7

# Play-by-Play Summary (2nd quarter)

A 4-3 A49 Start of 2nd quarter, clock 12:00. A 4-3 A49 Peyton Wall punt 37 yards to the CPA14, fair catch by JR Osborn. 4 plays, 25 yards, TOP 02:12
C 1-10 C14 CHRIST PRESBYTERIAN drive start at 11:54. C 1-10 C14 Jay Hockaday rush for loss of 1 yard to the CPA13 (Zac Wright). C 2-11 C13 Jay Hockaday pass complete to JR Osborn for 6 yards to the CPA19 (J. McLaughlin;Jonathan Decker). C 3-5 C19 Chance Meier rush for loss of 4 yards to the CPA15 (Braylon Young). C 4-9 C15 JR Osborn punt 38 yards to the ALCOA47, Caleb Woody return 6 yards to the CPA47, Malik Love for 30 yards to the CPA17 (Jacob Webster).
<ul> <li>A 1-10 C17 ALCOA HS drive start at 09:55, ALCOA ball on CPA17.</li> <li>A 1-10 C17 Peyton Wall rush for 6 yards to the CPA11 (Andrew Manuel).</li> <li>A 2-4 C11 Jaquez Tyson rush for 6 yards to the CPA5, <b>1ST DOWN ALCOA</b> (Paul Adams).</li> <li>A 1-G C05 Jaquez Tyson rush for 4 yards to the CPA1 (Jay Hockaday).</li> <li>A 2-G C01 Jaquez Tyson rush for 1 yard to the CPA0, TOUCHDOWN, clock 08:33. Austin Wallace kick attempt failed (blocked) (blocked by Jay Hockaday).</li> </ul>
CHRIST PRESBYTERIAN 7, ALCOA HS 13
4 plays, 17 yards, TOP 01:22
<ul> <li>Austin Wallace kickoff 39 yards to the CPA21, JR Osborn return 2 yards to the CPA23, Thomas Richard for 8 yards to the CPA31 (Caleb Woody).</li> <li>C 1-10 C31 CHRIST PRESBYTERIAN drive start at 08:33, CPA ball on CPA31.</li> <li>C 1-10 C31 Chance Meier rush for loss of 1 yard to the CPA30 (Zac Wright;Jonathan Decker).</li> <li>C 2-11 C30 Zack Weatherly pass incomplete to Jackson Krodel.</li> <li>C 3-11 C30 Zack Weatherly pass incomplete to Thomas Richard (Caleb Woody).</li> <li>C 4-11 C30 JR Osborn punt 67 yards to the ALCOA3, downed.</li> </ul>
<ul> <li>A 1-10 A03 ALCOA HS drive start at 07:37.</li> <li>A 1-10 A03 Jaquez Tyson rush for 6 yards to the ALCOA9 (Houston Nichols).</li> <li>A 2-4 A09 Jaquez Tyson rush for 14 yards to the ALCOA23, 1ST DOWN ALCOA (Thomas Richard).</li> <li>A 1-10 A23 Malik Love rush for 2 yards to the ALCOA25 (Will Whitaker;Jay Hockaday).</li> <li>A 2-8 A25 Jaquez Tyson rush for 4 yards to the ALCOA29 (Houston Nichols).</li> <li>A 3-4 A29 Jaquez Tyson rush for 12 yards to the ALCOA41, 1ST DOWN ALCOA (Sam Johnson).</li> <li>A 1-10 A41 Peyton Wall rush for 4 yards to the ALCOA45 (Jay Hockaday).</li> <li>A 2-6 A45 Jaquez Tyson rush for 5 yards to the CPA46, 1ST DOWN ALCOA (Mac Keck).</li> <li>A 1-10 C46 Jaquez Tyson rush for 5 yards to the CPA41 (Hunter Cross).</li> <li>A 2-5 C41 Peyton Wall rush for 6 yards to the CPA35, 1ST DOWN ALCOA (Xander Isaacs).</li> <li>A 1-10 C35 Timeout Christ Presbyterian, clock 02:35.</li> <li>A 1-10 C35 Jaquez Tyson rush for 4 yards to the CPA31 (Paul Adams; Parker Howell).</li> </ul>
<ul> <li>A 2-6 C31 Malik Love rush for no gain to the CPA31 (Mac Keck).</li> <li>A 3-6 C31 Timeout Alcoa HS, clock 01:50.</li> <li>A 3-6 C31 Jaquez Tyson rush for 2 yards to the CPA29 (Paul Adams).</li> <li>A 4-4 C29 Timeout Christ Presbyterian, clock 01:43.</li> <li>A 4-4 C29 Peyton Wall pass complete to Jaquez Tyson for 10 yards to the CPA19, 1ST DOWN ALCOA (Hunter Cross).</li> </ul>

A 1-10 C	(Andrew Manuel).
A 1-G C	
A 2-G C A 1-G C	
11 1 0 0	Peyton Wall pass attempt failed.
	CHRIST PRESBYTERIAN 7, ALCOA HS 19
	- 17 plays, 97 yards, TOP 07:00
	Austin Wallace kickoff 35 yards to the CPA25, Thomas Richard return 3 yards to the CPA28.
C 1-10 C28	CHRIST PRESBYTERIAN drive start at 00:37.
C 1-10 C28	Chance Meier rush for 3 yards to the CPA31 (Keller Maples).
C 2-7 C31	Zack Weatherly pass incomplete to Joseph Richard, PENALTY ALCOA roughing
	passer 15 yards to the CPA46, <b>1ST DOWN CPA</b> , NO PLAY.
C 1-10 C46	Zack Weatherly pass incomplete to Thomas Richard (Brenden Teeter).
C 2-10 C46	End of half, clock 00:00.

======END OF 2nd QUARTER====== CHRIST PRESBYTERIAN 7, ALCOA HS 19

## Play-by-Play Summary (3rd quarter)

	Start of 3rd quarter, clock 12:00.
	2 plays, 18 yards, TOP 00:37
	JR Osborn kickoff 50 yards to the ALCOA4, Malik Love return 22 yards to the
	ALCOA26 (Mac Keck).
A 1-10	
A 1-10	
A 2-1	
A 1-10	(Jay Hockaday).
A 1-10 A 2-1	
	Cross).
A 1-10	
A 2-8	
A 3-6	C39 Jaquez Tyson rush for 18 yards to the CPA21, <b>1ST DOWN ALCOA</b> , out-of-bounds (Andrew Manuel).
A 1-10	
A 2-8	
	holding 10 yards to the CPA29, NO PLAY.
A 2-18	
A 3-14	
A 3-14	-
A 4-3	
	11 plays, 60 yards, TOP 05:33
C 1-10 C14	CHRIST PRESBYTERIAN drive start at 06:27.
C 1-10 C14	
C 2-3 C21	
	McLaughlin).
C 3-2 C22	
	Decker, fumble by Jay Hockaday recovered by ALCOA Jake Warwick at CPA25.
	3 plays, 11 yards, TOP 01:23
A 1-10	C25 ALCOA HS drive start at 05:04.
A 1-10	
	Johnson, fumble by Jaquez Tyson recovered by CPA Andrew Manuel at CPA13.
	1 plays, 12 yards, TOP 00:08
C 1-10 C13	CHRIST PRESBYTERIAN drive start at 04:56.
C 1-10 C13	
C 2-10 C13	Zack Weatherly pass complete to Joe Trice for 2 yards to the CPA15 (Brenden
	Teeter).
C 3-8 C15	Zack Weatherly pass complete to JR Osborn for 8 yards to the CPA23, <b>1ST DOWN CPA</b> (J. McLaughlin).
C 1-10 C23	Zack Weatherly pass complete to JR Osborn for 7 yards to the CPA30 (Dustin Clabough).
C 2-3 C30	Zack Weatherly pass complete to JR Osborn for 1 yard to the CPA31 (Dustin
	Clabough).
C 3-2 C31	Jay Hockaday rush for no gain to the CPA31 (Dustin Clabough).
C 4-2 C31	
	Burchfield;Braylon Young).
C 1-10 C35	Jay Hockaday rush for 4 yards to the CPA39, fumble forced by C. Burchfield,
	fumble by Jay Hockaday recovered by CPA Sam Johnson at CPA40.
C 2-5 C40	Zack Weatherly pass incomplete to JR Osborn.
C 3-5 C40 C 4-5 C40	
	10 plays, 27 yards, TOP 03:09
A 1-10	
7 1 1 0	A01 Jacuar Turan with fam 2 would to the ALCOAL (Com Johnson)

A 1-10 A01 Jaquez Tyson rush for 3 yards to the ALCOA4 (Sam Johnson). A 2-7 A04 Jaquez Tyson rush for 2 yards to the ALCOA6 (Paul Adams).

- A 3-5 A06 Jaquez Tyson rush for 3 yards to the ALCOA9 (Jay Hockaday).
- A 4-2 A09 Timeout Christ Presbyterian, clock 00:03.
- A 4-2 A09 Peyton Wall punt 31 yards to the ALCOA40, downed, *PENALTY CPA illegal* participation 15 yards to the ALCOA24, **1ST DOWN ALCOA**, NO PLAY.
- A 1-10 A24 Jaquez Tyson rush for 3 yards to the ALCOA27 (Mac Keck; Jay Hockaday).

======END OF 3rd QUARTER====== CHRIST PRESBYTERIAN 7, ALCOA HS 19

# Play-by-Play Summary (4th quarter)

A 2-7	A27	Start of 4th quarter, clock 12:00.
A 2-7	A27	Jaquez Tyson rush for 2 yards to the ALCOA29 (Hunter Cross).
A 3-5	A29	Malik Love rush for 5 yards to the ALCOA34 (Jay Hockaday), PENALTY
		ALCOA illegal block 19 yards to the ALCOA15, PENALTY CPA personal
		foul 15 yards to the ALCOA30.
A 3-4	A30	3rd and 4.
A 3-4	A30	Jaquez Tyson rush for 3 yards to the ALCOA33 (Sam Johnson).
A 4-1		Jaquez Tyson rush for 4 yards to the ALCOA37, 1ST DOWN ALCOA
		(Thomas Richard).
A 1-10	A37	Timeout Alcoa HS, clock 10:00.
A 1-10		Jaquez Tyson rush for 8 yards to the ALCOA45 (Joe Trice).
A 2-2		Peyton Wall rush for 6 yards to the CPA49, <b>1ST DOWN ALCOA</b> (Joe
		Trice).
A 1-10	C49	Jaquez Tyson rush for 9 yards to the CPA40 (Hunter Cross; Paul Adams).
A 2-1		Jaquez Tyson rush for 10 yards to the CPA30, <b>1ST DOWN ALCOA</b> (Jay
		Hockaday).
A 1-10	C30	Jaquez Tyson rush for 2 yards to the CPA28 (Xander Isaacs), PENALTY
11 1 10	000	CPA face mask 13 yards to the CPA15, <b>1ST DOWN ALCOA</b> .
A 1-10	C15	Peyton Wall rush for 4 yards to the CPA11 (Hunter Cross).
A 2-6		Jaquez Tyson rush for 10 yards to the CPA1, <b>1ST DOWN ALCOA</b>
11 2 0	CII	(Houston Nichols; Sam Johnson).
A 1-G	C01	1st and 1.
A 1-G		Jaquez Tyson rush for 1 yard to the CPA0, TOUCHDOWN, clock 06:03.
AIG	COT	Dylan Pratt rush attempt failed.
		CHRIST PRESBYTERIAN 7, ALCOA HS 25
	16	plays, 99 yards, TOP 07:44
		Austin Wallace kickoff 51 yards to the CPA9. JR Osborn return 45 yards
		Austin Wallace kickoff 51 yards to the CPA9, JR Osborn return 45 yards to the ALCOA46 (Austin Wallace).
C 1-10 A46	CHR	to the ALCOA46 (Austin Wallace).
C 1-10 A46 C 1-10 A46		to the ALCOA46 (Austin Wallace). IST PRESBYTERIAN drive start at 06:03.
C 1-10 A46	Zacł	to the ALCOA46 (Austin Wallace). IST PRESBYTERIAN drive start at 06:03. & Weatherly rush for loss of 4 yards to the 50 yardline (Caleb Woody).
	Zacł Zacł	to the ALCOA46 (Austin Wallace). IST PRESBYTERIAN drive start at 06:03. & Weatherly rush for loss of 4 yards to the 50 yardline (Caleb Woody). & Weatherly pass complete to Thomas Richard for 9 yards to the ALCOA41
C 1-10 A46 C 2-14 C50	Zacł Zacł (Bre	to the ALCOA46 (Austin Wallace). IST PRESBYTERIAN drive start at 06:03. & Weatherly rush for loss of 4 yards to the 50 yardline (Caleb Woody). & Weatherly pass complete to Thomas Richard for 9 yards to the ALCOA41 enden Teeter).
C 1-10 A46	Zacł Zacł (Bre Char	to the ALCOA46 (Austin Wallace). IST PRESBYTERIAN drive start at 06:03. & Weatherly rush for loss of 4 yards to the 50 yardline (Caleb Woody). & Weatherly pass complete to Thomas Richard for 9 yards to the ALCOA41 enden Teeter). Ance Meier rush for 19 yards to the ALCOA22, <b>1ST DOWN CPA</b> (Braxton
C 1-10 A46 C 2-14 C50 C 3-5 A41	Zacł Zacł (Bre Char Docł	to the ALCOA46 (Austin Wallace). IST PRESBYTERIAN drive start at 06:03. & Weatherly rush for loss of 4 yards to the 50 yardline (Caleb Woody). & Weatherly pass complete to Thomas Richard for 9 yards to the ALCOA41 enden Teeter). hace Meier rush for 19 yards to the ALCOA22, <b>1ST DOWN CPA</b> (Braxton kery).
C 1-10 A46 C 2-14 C50 C 3-5 A41 C 1-10 A22	Zacł Zacł (Bre Char Docł Zacł	to the ALCOA46 (Austin Wallace). IST PRESBYTERIAN drive start at 06:03. K Weatherly rush for loss of 4 yards to the 50 yardline (Caleb Woody). K Weatherly pass complete to Thomas Richard for 9 yards to the ALCOA41 enden Teeter). Ance Meier rush for 19 yards to the ALCOA22, <b>1ST DOWN CPA</b> (Braxton Kery). K Weatherly pass incomplete to Thomas Richard.
C 1-10 A46 C 2-14 C50 C 3-5 A41	Zac Zac (Bre Char Doc Zac Zac	<pre>to the ALCOA46 (Austin Wallace). IST PRESBYTERIAN drive start at 06:03. k Weatherly rush for loss of 4 yards to the 50 yardline (Caleb Woody). k Weatherly pass complete to Thomas Richard for 9 yards to the ALCOA41 enden Teeter). nce Meier rush for 19 yards to the ALCOA22, <b>1ST DOWN CPA</b> (Braxton kery). k Weatherly pass incomplete to Thomas Richard. k Weatherly rush for 13 yards to the ALCOA9, <b>1ST DOWN CPA</b> (Keller</pre>
C 1-10 A46 C 2-14 C50 C 3-5 A41 C 1-10 A22	Zacł Zacł (Bre Char Docł Zacł Zacł Map	<pre>to the ALCOA46 (Austin Wallace). IST PRESBYTERIAN drive start at 06:03. k Weatherly rush for loss of 4 yards to the 50 yardline (Caleb Woody). k Weatherly pass complete to Thomas Richard for 9 yards to the ALCOA41 enden Teeter). nce Meier rush for 19 yards to the ALCOA22, <b>1ST DOWN CPA</b> (Braxton kery). k Weatherly pass incomplete to Thomas Richard. k Weatherly rush for 13 yards to the ALCOA9, <b>1ST DOWN CPA</b> (Keller les).</pre>
C 1-10 A46 C 2-14 C50 C 3-5 A41 C 1-10 A22 C 2-10 A22 C 1-G A09	Zacl Zacl (Bre Char Docl Zacl Zacl Map	<pre>to the ALCOA46 (Austin Wallace). IST PRESBYTERIAN drive start at 06:03. k Weatherly rush for loss of 4 yards to the 50 yardline (Caleb Woody). k Weatherly pass complete to Thomas Richard for 9 yards to the ALCOA41 enden Teeter). nce Meier rush for 19 yards to the ALCOA22, <b>1ST DOWN CPA</b> (Braxton kery). k Weatherly pass incomplete to Thomas Richard. k Weatherly rush for 13 yards to the ALCOA9, <b>1ST DOWN CPA</b> (Keller les). Pressley rush for 2 yards to the ALCOA7 (Zac Wright;Braylon Young).</pre>
C 1-10 A46 C 2-14 C50 C 3-5 A41 C 1-10 A22 C 2-10 A22 C 1-G A09 C 2-G A07	Zacl Zacl (Bre Char Docl Zacl Zacl Map Max Zacl	<pre>to the ALCOA46 (Austin Wallace). IST PRESBYTERIAN drive start at 06:03. k Weatherly rush for loss of 4 yards to the 50 yardline (Caleb Woody). k Weatherly pass complete to Thomas Richard for 9 yards to the ALCOA41 enden Teeter). nce Meier rush for 19 yards to the ALCOA22, <b>1ST DOWN CPA</b> (Braxton kery). k Weatherly pass incomplete to Thomas Richard. k Weatherly rush for 13 yards to the ALCOA9, <b>1ST DOWN CPA</b> (Keller les). Pressley rush for 2 yards to the ALCOA7 (Zac Wright;Braylon Young). k Weatherly pass incomplete to Thomas Richard.</pre>
C 1-10 A46 C 2-14 C50 C 3-5 A41 C 1-10 A22 C 2-10 A22 C 1-G A09 C 2-G A07 C 3-G A07	Zacl Zacl (Bre Char Docl Zacl Zacl Map Zacl Zacl Zacl	<pre>to the ALCOA46 (Austin Wallace). IST PRESBYTERIAN drive start at 06:03. &amp; Weatherly rush for loss of 4 yards to the 50 yardline (Caleb Woody). &amp; Weatherly pass complete to Thomas Richard for 9 yards to the ALCOA41 enden Teeter). nce Meier rush for 19 yards to the ALCOA22, <b>1ST DOWN CPA</b> (Braxton kery). &amp; Weatherly pass incomplete to Thomas Richard. &amp; Weatherly rush for 13 yards to the ALCOA9, <b>1ST DOWN CPA</b> (Keller les). Pressley rush for 2 yards to the ALCOA7 (Zac Wright;Braylon Young). &amp; Weatherly pass incomplete to Thomas Richard. &amp; Weatherly pass incomplete.</pre>
C 1-10 A46 C 2-14 C50 C 3-5 A41 C 1-10 A22 C 2-10 A22 C 1-G A09 C 2-G A07 C 3-G A07 C 4-G A07	Zacl Zacl (Bre Char Docl Zacl Zacl Map Zacl Zacl Zacl Zacl	<pre>to the ALCOA46 (Austin Wallace). IST PRESBYTERIAN drive start at 06:03. &amp; Weatherly rush for loss of 4 yards to the 50 yardline (Caleb Woody). &amp; Weatherly pass complete to Thomas Richard for 9 yards to the ALCOA41 enden Teeter). here Meier rush for 19 yards to the ALCOA22, <b>1ST DOWN CPA</b> (Braxton kery). &amp; Weatherly pass incomplete to Thomas Richard. &amp; Weatherly rush for 13 yards to the ALCOA9, <b>1ST DOWN CPA</b> (Keller les). Pressley rush for 2 yards to the ALCOA7 (Zac Wright;Braylon Young). &amp; Weatherly pass incomplete to Thomas Richard. &amp; Weatherly pass incomplete. &amp; Weatherly pass incomplete. &amp; Weatherly pass incomplete.</pre>
C 1-10 A46 C 2-14 C50 C 3-5 A41 C 1-10 A22 C 2-10 A22 C 1-G A09 C 2-G A07 C 3-G A07 C 4-G A07	Zacl Zacl (Bre Char Docl Zacl Zacl Map Zacl Zacl Zacl Zacl	<pre>to the ALCOA46 (Austin Wallace). IST PRESBYTERIAN drive start at 06:03. &amp; Weatherly rush for loss of 4 yards to the 50 yardline (Caleb Woody). &amp; Weatherly pass complete to Thomas Richard for 9 yards to the ALCOA41 enden Teeter). nce Meier rush for 19 yards to the ALCOA22, <b>1ST DOWN CPA</b> (Braxton kery). &amp; Weatherly pass incomplete to Thomas Richard. &amp; Weatherly rush for 13 yards to the ALCOA9, <b>1ST DOWN CPA</b> (Keller les). Pressley rush for 2 yards to the ALCOA7 (Zac Wright;Braylon Young). &amp; Weatherly pass incomplete to Thomas Richard. &amp; Weatherly pass incomplete.</pre>
C 1-10 A46 C 2-14 C50 C 3-5 A41 C 1-10 A22 C 2-10 A22 C 1-G A09 C 2-G A07 C 3-G A07 C 4-G A07	Zacl Zacl (Bre Char Docl Zacl Zacl Max Zacl Zacl Zacl Zacl	<pre>to the ALCOA46 (Austin Wallace). IST PRESBYTERIAN drive start at 06:03. &amp; Weatherly rush for loss of 4 yards to the 50 yardline (Caleb Woody). &amp; Weatherly pass complete to Thomas Richard for 9 yards to the ALCOA41 enden Teeter). nce Meier rush for 19 yards to the ALCOA22, <b>1ST DOWN CPA</b> (Braxton kery). &amp; Weatherly pass incomplete to Thomas Richard. &amp; Weatherly rush for 13 yards to the ALCOA9, <b>1ST DOWN CPA</b> (Keller les). Pressley rush for 2 yards to the ALCOA7 (Zac Wright;Braylon Young). &amp; Weatherly pass incomplete to Thomas Richard. &amp; Weatherly pass incomplete. &amp; Weatherly pass incomplete. &amp; Weatherly pass incomplete. &amp; Weatherly pass incomplete to Thomas Richard (J. McLaughlin). plays, 39 yards, TOP 02:01</pre>
C 1-10 A46 C 2-14 C50 C 3-5 A41 C 1-10 A22 C 2-10 A22 C 1-G A09 C 2-G A07 C 3-G A07 C 4-G A07	Zacl Zacl (Bre Char Docl Zacl Zacl Zacl Zacl Zacl Zacl Zacl 2acl	<pre>to the ALCOA46 (Austin Wallace). IST PRESBYTERIAN drive start at 06:03. k Weatherly rush for loss of 4 yards to the 50 yardline (Caleb Woody). k Weatherly pass complete to Thomas Richard for 9 yards to the ALCOA41 enden Teeter). nce Meier rush for 19 yards to the ALCOA22, <b>1ST DOWN CPA</b> (Braxton kery). k Weatherly pass incomplete to Thomas Richard. k Weatherly rush for 13 yards to the ALCOA9, <b>1ST DOWN CPA</b> (Keller les). Pressley rush for 2 yards to the ALCOA7 (Zac Wright;Braylon Young). k Weatherly pass incomplete to Thomas Richard. k Weatherly pass incomplete. k Weatherly pass incomplete. k Weatherly pass incomplete to Thomas Richard (J. McLaughlin). plays, 39 yards, TOP 02:01</pre>
C 1-10 A46 C 2-14 C50 C 3-5 A41 C 1-10 A22 C 2-10 A22 C 1-G A09 C 2-G A07 C 3-G A07 C 4-G A07 A 1-10	Zacl Zacl (Bre Char Docl Zacl Zacl Zacl Zacl Zacl Zacl Zacl Za	<pre>to the ALCOA46 (Austin Wallace). IST PRESBYTERIAN drive start at 06:03. &amp; Weatherly rush for loss of 4 yards to the 50 yardline (Caleb Woody). &amp; Weatherly pass complete to Thomas Richard for 9 yards to the ALCOA41 enden Teeter). nce Meier rush for 19 yards to the ALCOA22, <b>1ST DOWN CPA</b> (Braxton kery). &amp; Weatherly pass incomplete to Thomas Richard. &amp; Weatherly rush for 13 yards to the ALCOA9, <b>1ST DOWN CPA</b> (Keller les). Pressley rush for 2 yards to the ALCOA7 (Zac Wright;Braylon Young). &amp; Weatherly pass incomplete to Thomas Richard. &amp; Weatherly pass incomplete. &amp; Weatherly pass incomplete. &amp; Weatherly pass incomplete. &amp; Weatherly pass incomplete to Thomas Richard (J. McLaughlin). plays, 39 yards, TOP 02:01</pre>
C 1-10 A46 C 2-14 C50 C 3-5 A41 C 1-10 A22 C 2-10 A22 C 2-G A07 C 3-G A07 C 4-G A07 A 1-10 A 1-10 A 2-9	Zacl Zacl (Bre Char Docl Zacl Zacl Zacl Zacl Zacl Zacl Zacl Za	<pre>to the ALCOA46 (Austin Wallace). IST PRESBYTERIAN drive start at 06:03. &amp; Weatherly rush for loss of 4 yards to the 50 yardline (Caleb Woody). &amp; Weatherly pass complete to Thomas Richard for 9 yards to the ALCOA41 enden Teeter). nce Meier rush for 19 yards to the ALCOA22, <b>1ST DOWN CPA</b> (Braxton kery). &amp; Weatherly pass incomplete to Thomas Richard. &amp; Weatherly rush for 13 yards to the ALCOA9, <b>1ST DOWN CPA</b> (Keller les). Pressley rush for 2 yards to the ALCOA7 (Zac Wright;Braylon Young). &amp; Weatherly pass incomplete to Thomas Richard. &amp; Weatherly pass incomplete. &amp; Weatherly pass incomplete. &amp; Weatherly pass incomplete. &amp; Weatherly pass incomplete to Thomas Richard (J. McLaughlin). plays, 39 yards, TOP 02:01 ALCOA HS drive start at 04:02. Jaquez Tyson rush for 1 yard to the ALCOA8 (Chance Meier).</pre>
C 1-10 A46 C 2-14 C50 C 3-5 A41 C 1-10 A22 C 2-10 A22 C 1-G A09 C 2-G A07 C 3-G A07 C 4-G A07 A 1-10 A 1-10 A 2-9 A 3-4	Zacl Zacl (Bre Char Docl Zacl Zacl Map Zacl Zacl Zacl Zacl Zacl A07 A07	<pre>to the ALCOA46 (Austin Wallace). IST PRESBYTERIAN drive start at 06:03. &amp; Weatherly rush for loss of 4 yards to the 50 yardline (Caleb Woody). &amp; Weatherly pass complete to Thomas Richard for 9 yards to the ALCOA41 enden Teeter). here Meier rush for 19 yards to the ALCOA22, <b>1ST DOWN CPA</b> (Braxton kery). &amp; Weatherly pass incomplete to Thomas Richard. &amp; Weatherly rush for 13 yards to the ALCOA9, <b>1ST DOWN CPA</b> (Keller les). Pressley rush for 2 yards to the ALCOA7 (Zac Wright;Braylon Young). &amp; Weatherly pass incomplete to Thomas Richard. &amp; Weatherly pass incomplete. &amp; Weatherly pass incomplete. &amp; Weatherly pass incomplete. &amp; Weatherly pass incomplete. &amp; Weatherly pass incomplete. ALCOA HS drive start at 04:02. Jaquez Tyson rush for 1 yard to the ALCOA8 (Chance Meier). Jaquez Tyson rush for 5 yards to the ALCOA13 (Houston Nichols). Mi. McClurg rush for loss of 2 yards to the ALCOA11 (Paul Adams).</pre>
C 1-10 A46 C 2-14 C50 C 3-5 A41 C 1-10 A22 C 2-10 A22 C 1-G A09 C 2-G A07 C 3-G A07 C 4-G A07 C 4-G A07 A 1-10 A 1-10 A 2-9 A 3-4 A 4-6	Zacl Zacl (Bre Char Docl Zacl Zacl Map Zacl Zacl Zacl Zacl Zacl Zacl Zacl Zacl	<pre>to the ALCOA46 (Austin Wallace). IST PRESBYTERIAN drive start at 06:03. &amp; Weatherly rush for loss of 4 yards to the 50 yardline (Caleb Woody). &amp; Weatherly pass complete to Thomas Richard for 9 yards to the ALCOA41 enden Teeter). here Meier rush for 19 yards to the ALCOA22, <b>IST DOWN CPA</b> (Braxton kery). &amp; Weatherly pass incomplete to Thomas Richard. &amp; Weatherly rush for 13 yards to the ALCOA9, <b>IST DOWN CPA</b> (Keller les). Pressley rush for 2 yards to the ALCOA7 (Zac Wright;Braylon Young). &amp; Weatherly pass incomplete to Thomas Richard. &amp; Weatherly pass incomplete. &amp; Weatherly pass incomplete. &amp; Weatherly pass incomplete. &amp; Weatherly pass incomplete to Thomas Richard (J. McLaughlin). plays, 39 yards, TOP 02:01</pre>
C 1-10 A46 C 2-14 C50 C 3-5 A41 C 1-10 A22 C 2-10 A22 C 1-G A09 C 2-G A07 C 3-G A07 C 3-G A07 C 4-G A07 A 1-10 A 1-10 A 2-9 A 3-4 A 4-6 A 4-6 A 4-6	Zacl Zacl (Bre Char Docl Zacl Zacl Map Zacl Zacl Zacl Zacl Zacl A07 A07 A07 A07 A08 A13 A11 A11	<pre>to the ALCOA46 (Austin Wallace). IST PRESBYTERIAN drive start at 06:03. &amp; Weatherly rush for loss of 4 yards to the 50 yardline (Caleb Woody). &amp; Weatherly pass complete to Thomas Richard for 9 yards to the ALCOA41 enden Teeter). nee Meier rush for 19 yards to the ALCOA22, <b>1ST DOWN CPA</b> (Braxton &amp; very). &amp; Weatherly pass incomplete to Thomas Richard. &amp; Weatherly rush for 13 yards to the ALCOA9, <b>1ST DOWN CPA</b> (Keller les). Pressley rush for 2 yards to the ALCOA7 (Zac Wright;Braylon Young). &amp; Weatherly pass incomplete to Thomas Richard. &amp; Weatherly pass incomplete. &amp; Weatherly pass incomplete. &amp; Weatherly pass incomplete. &amp; Weatherly pass incomplete to Thomas Richard (J. McLaughlin). plays, 39 yards, TOP 02:01</pre>
C 1-10 A46 C 2-14 C50 C 3-5 A41 C 1-10 A22 C 2-10 A22 C 1-G A09 C 2-G A07 C 3-G A07 C 3-G A07 C 4-G A07 A 1-10 A 1-10 A 2-9 A 3-4 A 4-6 A 4-6 A 4-6	Zacl Zacl (Bre Char Docl Zacl Zacl Map Zacl Zacl Zacl Zacl Zacl A07 A07 A07 A07 A08 A13 A11 A11	<pre>to the ALCOA46 (Austin Wallace). IST PRESBYTERIAN drive start at 06:03. &amp; Weatherly rush for loss of 4 yards to the 50 yardline (Caleb Woody). &amp; Weatherly pass complete to Thomas Richard for 9 yards to the ALCOA41 enden Teeter). here Meier rush for 19 yards to the ALCOA22, <b>1ST DOWN CPA</b> (Braxton kery). &amp; Weatherly pass incomplete to Thomas Richard. &amp; Weatherly rush for 13 yards to the ALCOA9, <b>1ST DOWN CPA</b> (Keller les). Pressley rush for 2 yards to the ALCOA7 (Zac Wright;Braylon Young). &amp; Weatherly pass incomplete to Thomas Richard. &amp; Weatherly pass incomplete. &amp; Weatherly pass incomplete. &amp; Weatherly pass incomplete. &amp; Weatherly pass incomplete to Thomas Richard (J. McLaughlin). plays, 39 yards, TOP 02:01</pre>
C 1-10 A46 C 2-14 C50 C 3-5 A41 C 1-10 A22 C 2-10 A22 C 1-G A09 C 2-G A07 C 3-G A07 C 3-G A07 C 4-G A07 A 1-10 A 1-10 A 2-9 A 3-4 A 4-6 A 4-6 A 4-6	Zacl Zacl (Bre Char Docl Zacl Zacl Zacl Zacl Zacl Zacl A07 A07 A07 A07 A11 A11 A11	<pre>to the ALCOA46 (Austin Wallace). IST PRESBYTERIAN drive start at 06:03. &amp; Weatherly rush for loss of 4 yards to the 50 yardline (Caleb Woody). &amp; Weatherly pass complete to Thomas Richard for 9 yards to the ALCOA41 enden Teeter). nee Meier rush for 19 yards to the ALCOA22, <b>1ST DOWN CPA</b> (Braxton kery). &amp; Weatherly pass incomplete to Thomas Richard. &amp; Weatherly rush for 13 yards to the ALCOA9, <b>1ST DOWN CPA</b> (Keller les). Pressley rush for 2 yards to the ALCOA7 (Zac Wright;Braylon Young). &amp; Weatherly pass incomplete to Thomas Richard. &amp; Weatherly pass incomplete. &amp; Weatherly pass incomplete. &amp; Weatherly pass incomplete. &amp; Weatherly pass incomplete to Thomas Richard (J. McLaughlin). plays, 39 yards, TOP 02:01</pre>
C 1-10 A46 C 2-14 C50 C 3-5 A41 C 1-10 A22 C 2-10 A22 C 1-G A09 C 2-G A07 C 3-G A07 C 4-G A07 A 1-10 A 1-10 A 2-9 A 3-4 A 4-6 A 4-6	Zacl Zacl (Bre Char Docl Zacl Zacl Zacl Zacl Zacl Zacl A07 A07 A07 A07 A11 A11 A11 A11 CHR:	<pre>to the ALCOA46 (Austin Wallace). IST PRESBYTERIAN drive start at 06:03. k Weatherly rush for loss of 4 yards to the 50 yardline (Caleb Woody). k Weatherly pass complete to Thomas Richard for 9 yards to the ALCOA41 enden Teeter). nce Meier rush for 19 yards to the ALCOA22, <b>IST DOWN CPA</b> (Braxton kery). k Weatherly pass incomplete to Thomas Richard. k Weatherly rush for 13 yards to the ALCOA9, <b>IST DOWN CPA</b> (Keller les). Pressley rush for 2 yards to the ALCOA7 (Zac Wright;Braylon Young). k Weatherly pass incomplete to Thomas Richard. k Weatherly pass incomplete to Thomas Richard. k Weatherly pass incomplete to Thomas Richard. k Weatherly pass incomplete to Thomas Richard (J. McLaughlin). plays, 39 yards, TOP 02:01</pre>
C 1-10 A46 C 2-14 C50 C 3-5 A41 C 1-10 A22 C 2-10 A22 C 1-G A09 C 2-G A07 C 3-G A07 C 4-G A07 A 1-10 A 1-10 A 1-10 A 2-9 A 3-4 A 4-6 A 4-6 C 1-10 A41	Zacl Zacl (Bre Char Dock Zacl Zacl Zacl Zacl Zacl Zacl Zacl A07 A07 A07 A07 A07 A07 A07 A07 A07 A07	<pre>to the ALCOA46 (Austin Wallace). IST PRESBYTERIAN drive start at 06:03. &amp; Weatherly rush for loss of 4 yards to the 50 yardline (Caleb Woody). &amp; Weatherly pass complete to Thomas Richard for 9 yards to the ALCOA41 enden Teeter). make Meier rush for 19 yards to the ALCOA22, <b>IST DOWN CPA</b> (Braxton &amp; Kery). &amp; Weatherly pass incomplete to Thomas Richard. &amp; Weatherly rush for 13 yards to the ALCOA9, <b>IST DOWN CPA</b> (Keller les). Pressley rush for 2 yards to the ALCOA7 (Zac Wright;Braylon Young). &amp; Weatherly pass incomplete to Thomas Richard. &amp; Weatherly pass incomplete. &amp; Weatherly pass incomplete. &amp; Weatherly pass incomplete. &amp; Weatherly pass incomplete. ALCOA HS drive start at 04:02. Jaquez Tyson rush for 1 yard to the ALCOA8 (Chance Meier). Jaquez Tyson rush for 1 yards to the ALCOA13 (Houston Nichols). Mi. McClurg rush for loss of 2 yards to the ALCOA11 (Paul Adams). Timeout Christ Presbyterian, clock 02:26. Kullen Wells punt 30 yards to the ALCOA11, downed. plays, 4 yards, TOP 01:49</pre>
C 1-10 A46 C 2-14 C50 C 3-5 A41 C 1-10 A22 C 2-10 A22 C 2-10 A22 C 1-G A09 C 2-G A07 C 3-G A07 C 4-G A07 C 4-G A07 A 1-10 A 1-10 A 2-9 A 3-4 A 4-6 A 4-6 C 1-10 A41 C 1-10 A41	Zacl Zacl (Bre Char Dock Zacl Zacl Zacl Zacl Zacl Zacl Zacl A07 A07 A07 A07 A07 A07 A07 A07 A07 A07	<pre>to the ALCOA46 (Austin Wallace). IST PRESBYTERIAN drive start at 06:03. k Weatherly rush for loss of 4 yards to the 50 yardline (Caleb Woody). k Weatherly pass complete to Thomas Richard for 9 yards to the ALCOA41 enden Teeter). nce Meier rush for 19 yards to the ALCOA22, <b>1ST DOWN CPA</b> (Braxton kery). k Weatherly pass incomplete to Thomas Richard. k Weatherly rush for 13 yards to the ALCOA9, <b>1ST DOWN CPA</b> (Keller les). Pressley rush for 2 yards to the ALCOA7 (Zac Wright;Braylon Young). k Weatherly pass incomplete to Thomas Richard. k Weatherly pass incomplete. k Weatherly pass incomplete. k Weatherly pass incomplete to Thomas Richard (J. McLaughlin). eplays, 39 yards, TOP 02:01</pre>

CHRIST PRESBYTERIAN 7, ALCOA HS 25

November 2 - November 30, 2012





November 4 - December 2, 2011





November 5 - December 3, 2010





#### 2010 TSSAA BlueCross Bowl Division I Class 3A Championship Game Alcoa HS vs Goodpasture School (Dec 03, 2010)

#### Scoring Summary

Scoring Summary (Final) The Automated ScoreBook Alcoa HS vs Goodpasture School (Dec 03, 2010 at Cookeville, Tenn.)

Alcoa HS (15-0) vs. Goodpasture School (13-2) Date: Dec 03, 2010 Site: Cookeville, Tenn. Stadium: Tucker Stadium

Attendance:

Score by Quarters	1	2	3	4	Score
Alcoa HS	21	14	14	7	- 56
Goodpasture School	0	7	7	0	- 14

Scoring Summary: 1st 05:39 ALC - Warren, Darrell 1 yd run (Castro, Roberto kick) 6 plays, 93 yards, TOP 3:14, ALC 7 - GOOD 0 05:00 ALC - Isom, Steven 60 yd pass from Tallent, Austin (Castro, Roberto kick) 1 play, 60 yards, TOP 0:10, ALC 14 - GOOD 0 02:45 ALC - Warren, Darrell 1 yd run (Castro, Roberto kick) 5 plays, 17 yards, TOP 2:00, ALC 21 - GOOD 0 2nd 10:45 ALC - Warren, Darrell 16 yd run (Castro, Roberto kick) 6 plays, 56 yards, TOP 2:14, ALC 28 - GOOD 0 06:18 GOOD - Reynolds, Keenan 3 yd run (Kwak, Jacob kick) 10 plays, 82 yards, TOP 4:27, ALC 28 - GOOD 7 02:37 ALC - Isom, Steven 26 yd pass from Tallent, Austin (Castro, Roberto kick) 7 plays, 30 yards, TOP 3:41, ALC 35 - GOOD 7 3rd 06:49 ALC - Tyson, Taharin 2 yd run (Castro, Roberto kick) 10 plays, 65 yards, TOP 5:11, ALC 42 - GOOD 7 04:40 GOOD - Lynn, John Thoma 84 yd pass from Reynolds, Keenan (Kwak, Jacob kick) 2 plays, 82 yards, TOP 2:09, ALC 42 - GOOD 14 04:15 ALC - Isom, Steven 44 yd pass from Tallent, Austin (Castro, Roberto kick) 1 play, 44 yards, TOP 0:25, ALC 49 - GOOD 14 4th 08:50 ALC - Warren, Darrell 6 yd run (Castro, Roberto kick) 4 plays, 45 yards, TOP 2:49, ALC 56 - GOOD 14 Kickoff time: 3:30 pm End of Game: 5:52 Total elapsed time: 2:22 Officials: Referee: Ray Johnson; Umpire: Frank Becker; Linesman: Mark Chapman;

Line judge: Frank Johnson; Back judge: Mike Henderson; Field judge: D. Rudolph ECP; Scorer: Layman/Morris; Temperature: 50 Wind: NNW at 6 Weather: Sunny

Offensive MVP: Darrell Warren (Alcoa) Defensive MVP: Jarod Crenshaw (Alcoa)

## **Team Statistics**

Team Statistics (Final) The Automated ScoreBook Alcoa HS vs Goodpasture School (Dec 03, 2010 at Cookeville, Tenn.)

	ALC	GOOD
FIRST DOWNS	17	17
Rushing	14	
Passing	3	8
Penalty	0	1
NET YARDS RUSHING	312	138
Rushing Attempts	39	31
Average Per Rush	8.0	4.5
Rushing Touchdowns	5	1
Yards Gained Rushing	326	158
Yards Lost Rushing	14	20
NET YARDS PASSING.	130	212
Completions-Attempts-Int	3-5-0	12-23-1
Average Per Attempt	26.0	9.2
Average Per Completion	43.3	17.7
Passing Touchdowns	3	1
TOTAL OFFENSE YARDS	442	350
Total offense plays	44	54
Average Gain Per Play	10.0	6.5
Fumbles: Number-Lost	0-0	1-1
Penalties: Number-Yards	7-60	6-42
PUNTS-YARDS	0-0	2-67
Average Yards Per Punt	0.0	33.5
Net Yards Per Punt	0.0	33.5
Inside 20	0	0
50+ Yards	0	0
Touchbacks	0	0
Fair catch	0	1
KICKOFFS-YARDS	9-481	3-131
Average Yards Per Kickoff	53.4	43.7
Net Yards Per Kickoff	36.0	10.0
Touchbacks	1	0
Punt returns: Number-Yards-TD.	0-0-0	0-0-0
Average Per Return	0.0	0.0
Kickoff returns: Number-Yds-TD	2-101-0	8-137-0
Average Per Return	50.5	17.1
Interceptions: Number-Yds-TD	1-24-0	0-0-0
Fumble Returns: Number-Yds-TD.	1-13-0	0-0-0
Miscellaneous Yards	0	0
Possession Time	23:14	24:46
1st Quarter	6:23	5:37
2nd Quarter	4:56	7:04
3rd Quarter	5:36	6:24
4th Quarter	6:19	5:41
Third-Down Conversions Fourth-Down Conversions	4 of 6 1 of 2	4 of 11 2 of 5
	1 of 2 6-6	
Red-Zone Scores-Chances Touchdowns	6-6 6-6	1-3 1-3
Field goals Sacks By: Number-Yards	0-6 3-18	0-3 0-0
PAT Kicks	8-8	0-0
Field Goals	0-0	2-2
iicid Goarb	0-0	0-0

#### **Individual Statistics**

#### Individual Statistics (Final) The Automated ScoreBook Alcoa HS vs Goodpasture School (Dec 03, 2010 at Cookeville, Tenn.)

Goodpasture School

Alcoa	HS
-------	----

Rushing										ushing								
Hambrick,Vander										eynolds,Keenan								
Marren, Darrell	11 8	3	0	83	4	23	7.	5		ompkins,Carter								
yson,Taharin	10 5	0	1	49	1	14	4.	9	Ma	artin,Mitchell	4	9		1	8	3 0	5	2.
Fallent, Austin	3	6	3	3	0	4	1.	0		otals								
Chapman,Zach	1	2	0	2	0	2	2	0										
Crenshaw Jarod	1	0	2	- 2	0	0	-2.	0	Pa	assing	Cmp	-Att	-In	t Yo	ls I	DL	ong	Sac
ream	1	0	3	-3	0	0	-3.	0										
Totals	39 32	6 ]	14	312	5	68	8.	0		eynolds,Keenan								
										otals								
Passing	Cmp-At	t-Int	t Yd	s Ti	D Lo	ng	Sac	:k										
									Re	eceiving	No	. Y	ds	TI	D Lo	ong		
Tallent,Austin Totals	3-5-	-0	130	0	3	60 60		0 0		ynn,John Thoma								
100415	5-5	0	10	0	5	00		0	LL] N	ichole Trov		3 7	32	-	L J	16		
Receiving	No	Vde	סידי	T.O	na				т. Т.	ichols,Troy ompkins,Carter		2	26	, i	ן ר	16		
				<u>цо</u> .					T T	iseman,Carter		2	10	, i	ן ר	16		
Isom Steven	З	130	З		60				M:	artin,Mitchell		2	16	, (	ן ר	11		
Isom,Steven Totals	3	130	2		60 60				T-10	otals	1	∠ ລິວ	12		1	84		
.0tais	5	130	2		00				10	OLAIS	T	2 2	12	-	L	04		
Punting	No.	Yds	Ave	gĿ	ong	In	20	тв	P۱	unting	No	. Y	ds	A	vg I	ong	In2	20
Totals										umpkin,Josh								
										otals								
	Punt	s K	Kick	off	s ]	Inte	erce	ept										
All Returns	No.Yds	.Lg N	No.Y	ds.	Lg N	10.3	Yds.	Lg			Р	unts	1	Kicl	coff	s	Inte	erce
									A	ll Returns	No.	Yds.	Lg I	No.	ds.	Lg	No.3	ds.
Isom,Steven	0 0	0	1 (	60	60	0	0	0										
Warfield,LaJuar	ι Ο Ο	0	1 ·	41	41	0	0	0	$\mathbf{L}_{\mathbf{i}}$	ynn,John Thoma	0	0	0	1	8	8	0	0
Tallent,Austin									N:	ichols,Troy	0	0	0	2	37	24	0	0
Totals	0 0	0	2 10	01	60	1	24	24	Ma	artin,Mitchell	0	0	0	5	92	28	0	0
										otals								
Field goal atte	mpts																	
	-						-			ield goal atter	-							
																		-
	No.	Yds	тв	ов	7	lvg			77.	iakoffa	No		da	ΨĐ	01		2.1.0	
-									к:	ickoffs	No	. Y	ds	тв	OE	3	Avg	

FUMBLES: Alcoa HS-None. Goodpasture School-Tompkins, Carter 1-1.

## **Drive Chart**

#### Drive Chart (Final) The Automated ScoreBook Alcoa HS vs Goodpasture School (Dec 03, 2010 at Cookeville, Tenn.)

		I	Drive S	tarted			Drive 1	Ended		Consu	umed
Team					ned	Spot	: Time	How L	ost	Pl-Yds	TOP
ALC	 1st			Downs				*TOUCH			
ALC	1st	A40	05:10	Punt		G00	05:00	*TOUCH	DOWN	1-60	0:10
ALC	1st	G17	04:45	Fumble	2	G00	02:45	*TOUCH *TOUCH	DOWN	5-17 6-56	2:00#
ALC	1st	A44	00:59	Punt		G00	10:45	*TOUCH	DOWN	6-56	2:14#
ALC	2nd	G30	06:18	Kickot	Ef	G00	02:37	*TOUCH	DOWN	7-30	3:41#
ALC	2nd	A07	00:00	Downs		A07	00:00	End o	f half	0-0	0:00
ALC	3rd	A35	12:00	Kickot	Ef	G00					
ALC	3rd	G44	04:40	Kickot	Ef	G00	04:15	*TOUCH	DOWN	10-65 1-44	0:25
ALC	4th	G45	11:39	Inter	ception	n G00	08:50	*TOUCH	DOWN	4-45	2:49#
ALC			03:30			G44				45	
GOOD	1st	G21	12:00	Kickot	Ef	A07	08:53	Downs		9-72	3:07#
GOOD	1st	G22	05:39	Kickot	Ef	G25	05:10	Punt		3-3	0:29
GOOD	1st	G23	05:00	Kickot	Ef	G30	04:45	Fumbl	e	1-7	0:15
GOOD	1st	G20	02:45	Kickot	Ef	G24	00:59	Punt		3-4	1:46
GOOD	2nd	G18	10:45	Kickot	Ef	A00	06:18	*TOUCH	DOWN	10-82	4:27#
GOOD	2nd	G32	02:37	Kicko: Kicko:	Ef	A07	00:00	Downs		12-61	2:37#
GOOD	3rd	G40	12:00	Posses	ssion	G40	12:00	Kicko	ff	0-0	0:00
GOOD	3rd		06:49	Kickot	Ef	A00	04:40	*TOUCH	DOWN	2-82	2:09
GOOD	3rd	G19	04:15	Kickot	Ef	G43	11:39	Inter	ception	n 7-24	4:36
GOOD	4th	G28	08:50	Kickot	Ef	G39	03:30	Downs		n 7-24 7-11	5:20
GOOD	4th	G44	00:00	Downs		G44	00:00	Inter Downs End o	f half	0-0	0:00
ALC				1st Qtr	2nd Qtr	3rd Qtr	4th Otr	lst Half	2nd Half	Total	
Time of											
3rd Down	n Conv	versio	ons	1/2	2/2	0/0	1/2	3/4	1/2	4/6	
Avg Fiel 4th Down	ld Pos	sitior	ı	A43	G30	A45	G42	A48	G49	A50	
4th Down	n Conv	versio	ons	1/1	0/0	0/0	0/1	1/1	0/1	1/2	
GOOD				1st Qtr	2nd Qtr		4th Qtr		2nd Half	Total	
Time of											
3rd Down											
Avg Fie	ld Pos	sitior	l	G21	G25	G18	G28	G22	G21	G22	
4th Down	n Conv	versio	ons	0/1	2/3	0/0	0/1	2/4	0/1	2/5	

#### Drive Chart (By Quarter)

		Drive S	tarted	1	Drive H	Inded	Consu	med
Team	Qtr Spot	Time	Obtained		Time	How Lost	Pl-Yds	TOP
GOOD	1st G21	12:00	Kickoff			Downs	9-72	3:07#
ALC	1st A07		Downs			*TOUCHDOWN		
GOOD	1st G22	05:39	Kickoff	G25		Punt		0:29
ALC	1st A40	05:10	Punt	G00	05:00	*TOUCHDOWN	1-60	0:10
GOOD	1st G23	05:00	Kickoff	G30	04:45	Fumble	1-7	0:15
ALC	1st G17	04:45	Fumble	G00	02:45	*TOUCHDOWN	5-17	2:00#
GOOD	1st G20	02:45	Kickoff	G24	00:59	Punt	3-4	1:46
ALC	lst A44	00:59	Punt	G00	10:45	*TOUCHDOWN	6-56	2:14#
GOOD	2nd G18	10:45	Kickoff	A00	06:18	*TOUCHDOWN	10-82	4:27#
ALC	2nd G30	06:18	Kickoff	G00	02:37	*TOUCHDOWN	7-30	3:41#
GOOD	2nd G32	02:37	Kickoff	A07	00:00	Downs	12-61	2:37#
ALC	2nd A07	00:00	Downs	A07	00:00	End of half	0-0	0:00
GOOD	3rd G40	12:00	Possession	G40	12:00	Kickoff	0-0	0:00
ALC	3rd A35	12:00	Kickoff	G00	06:49	*TOUCHDOWN	10-65	5:11#
GOOD	3rd G18	06:49	Kickoff	A00	04:40	*TOUCHDOWN	2-82	2:09
ALC	3rd G44	04:40	Kickoff	G00	04:15	*TOUCHDOWN	1 - 44	0:25
GOOD	3rd G19	04:15	Kickoff	G43	11:39	Interception	7-24	4:36
ALC	4th G45	11:39	Interception	G00	08:50	*TOUCHDOWN	4-45	2:49#
GOOD	4th G28	08:50	Kickoff	G39		Downs		
ALC	4th G39	03:30	Downs	G44	00:00	Downs	45	3:30
GOOD	4th G44	00:00	Downs	G44	00:00	End of half	0-0	0:00

#### **Defensive Statistics**

#### Defensive Statistics (Final) The Automated ScoreBook Alcoa HS vs Goodpasture School (Dec 03, 2010 at Cookeville, Tenn.)

Alcoa HS ## Player	Solo	Ast	Tot	TFL/Yds	FF	FR-Yd	Intc	BrUp	Blkd	Sack/Yds	QН
16 Tallent, Austin	8	2	10			··	1-24	1		•	
33 Crenshaw, Jarod	8	2	10	1.0/9						1.0/9	
39 Patrick,Jordan	4	2	6	1.0/3						0.5/3	
29 Hambrick, Vander	3	1	4					2			
5 Henry,Jonivan	3	1	4	1.0/1							
1 Warren,Darrell	3		3					2			1
68 Tate,Colby	2	1	3	0.5/1						0.5/1	1
3 Turbyfill,Lando	1	2	3	1.0/4		1-13		1		0.5/3	
81 Warfield,LaJuan	2		2					1		•	
60 Johnson, Stanley	1	1	2								1
44 Chapman,Zach		2	2	0.5/2						0.5/2	
30 Lajuett,Caleb	1		1			•					
94 Revels,Devon	1		1			•				•	
4 Isom, Steven	1		1		1	•					
21 Strissel, Brando		1	1			•				•	
23 Love,Malik	•	1	1	•	•	•	•	•	•	•	•
Goodpasture School											
## Player	Solo	Ast	Tot	TFL/Yds	FF	FR-Yd	Intc	BrUp	Blkd	Sack/Yds	QН
59 Collins,Zach			 6								
35 Tompkins, Carter		2	5	•	•	•	•	•	•	•	·
5 Herchenhahn, Ben		2	5	•	•	·	·	•	•	•	·
54 Ryman, Matt	4	2	4	2.0/5	•	•	•	•	•	•	·
26 Erwin, Grayson	4	•	4	1.0/5	•	•	•	•	•	•	·
1 Williamson, Hunt	2	2	4	1.0/5	·	•	•	•	•	•	•
16 Jones, Cody	3	2	3	•	·	•	•	•	•	•	•
15 Walls,Robert	2	•	2	·	•	·	•	•	•	•	•
53 Haynes, Devin	1	•	1	1.0/1	•	·	•	•	•	•	•
66 Lumpkin, Josh	1	•	1		•	·	•	•	•	•	•
58 Cartwright, Chad		•	1	·	•	·	•	•	•	•	•
77 Kwak, Jacob	1	•	1	•	•	•	•	•	•	•	·
45 Hitch, Wilson	1	•	1	•	•	•	•	•	•	•	·
33 Batson, Drew	1	•	1	·	•	·	•	•	•	•	1
55 Carney, Dre	T	1	1	·	•	·	•	•	•	•	-
	•	1	1	•	•	•	•	•	•	•	•

#### **Participation Report**

Participation Report (Final) The Automated ScoreBook Alcoa HS vs Goodpasture School (Dec 03, 2010 at Cookeville, Tenn.)

Alcoa HS: 1-Warren, Darrell, 2-Tyson, Taharin, 3-Turbyfill, Lando, 4-Isom, Steven, 5-Henry, Jonivan, 16-Tallent, Austin,

21-Strissel, Brando, 23-Love, Malik, 29-Hambrick, Vander, 30-Lajuett, Caleb, 33-Crenshaw, Jarod, 39-Patrick, Jordan, 44-Chapman, Zach,

49-Castro,Roberto, 60-Johnson,Stanley, 68-Tate,Colby, 81-Warfield,LaJuan, 94-Revels,Devon.

Goodpasture School: 1-Williamson, Hunt, 3-Reynolds, Keenan, 5-Herchenhahn, Ben, 9-Nichols, Troy, 14-Lynn, John Thoma, 15-Walls, Robert,

16-Jones,Cody, 22-Martin,Mitchell, 26-Erwin,Grayson, 29-Wiseman,Carter, 33-Batson,Drew, 35-Tompkins,Carter, 45-Hitch,Wilson,

53-Haynes, Devin, 54-Ryman, Matt, 55-Carney, Dre, 58-Cartwright, Chad, 59-Collins, Zach, 66-Lumpkin, Josh, 77-Kwak, Jacob.

#### **Box Score**

Box Score (Final) Alcoa HS vs Goodpasture School (Dec 03, 2010 at Cookeville, Tenn.) 1234 Score by Quarters Score __ __ __ __ _ _ _ _ Alcoa HS..... 21 14 14 7 - 56 Record: (15-0) Goodpasture School.. 0 7 7 0 - 14 Record: (13-2) Scoring Summary: 1st 05:39 ALC - Warren, Darrell 1 yd run (Castro, Roberto kick), 6-93 3:14, ALC 7 - GOOD 0 05:00 ALC - Isom, Steven 60 yd pass from Tallent, Austin (Castro, Roberto kick), 1-60 0:10, ALC 14 -GOOD 0 02:45 ALC - Warren, Darrell 1 yd run (Castro, Roberto kick), 5-17 2:00, ALC 21 - GOOD 0 2nd 10:45 ALC - Warren, Darrell 16 yd run (Castro, Roberto kick), 6-56 2:14, ALC 28 - GOOD 0 06:18 GOOD - Reynolds, Keenan 3 yd run (Kwak, Jacob kick), 10-82 4:27, ALC 28 - GOOD 7 02:37 ALC - Isom, Steven 26 yd pass from Tallent, Austin (Castro, Roberto kick), 7-30 3:41, ALC 35 -GOOD 7 3rd 06:49 ALC - Tyson, Taharin 2 yd run (Castro, Roberto kick), 10-65 5:11, ALC 42 - GOOD 7 04:40 GOOD - Lynn, John Thoma 84 yd pass from Reynolds, Keenan (Kwak, Jacob kick), 2-82 2:09, ALC 42 GOOD 14 04:15 ALC - Isom, Steven 44 yd pass from Tallent, Austin (Castro, Roberto kick), 1-44 0:25, ALC 49 -GOOD 14 4th 08:50 ALC - Warren, Darrell 6 yd run (Castro, Roberto kick), 4-45 2:49, ALC 56 - GOOD 14

FIRST DOWNS RUSHES-YARDS (NET) PASSING YDS (NET)	ALC 17 39-312 130	GOOD 17 31-138 212
Passes Att-Comp-Int	5-3-0	23-12-1
TOTAL OFFENSE PLAYS-YARDS	44-442	54-350
Fumble Returns-Yards	1-13	0-0
Punt Returns-Yards	0-0	0-0
Kickoff Returns-Yards	2-101	8-137
Interception Returns-Yards	1-24	0-0
Punts (Number-Avg)	0-0.0	2-33.5
Fumbles-Lost	0-0	1-1
Penalties-Yards	7-60	6-42
Possession Time	23:14	24:46
Third-Down Conversions	4 of 6	4 of 11
Fourth-Down Conversions	1 of 2	2 of 5
Red-Zone Scores-Chances	6-6	1-3
Sacks By: Number-Yards	3-18	0-0

RUSHING: Alcoa HS-Hambrick, Vander 12-180; Warren, Darrell 11-83; Tyson, Taharin 10-49; Tallent, Austin 3-3; Chapman, Zach 1-2; Crenshaw, Jarod 1-minus 2; TEAM 1-minus 3. Goodpasture School-Reynolds, Keenan 18-100; Tompkins, Carter 9-30; Martin, Mitchell 4-8.

**PASSING:** Alcoa HS-Tallent, Austin 3-5-0-130. Goodpasture School-Reynolds, Keenan 12-23-1-212.

**RECEIVING:** Alcoa HS-Isom, Steven 3-130. Goodpasture School-Lynn, John Thoma 3-116; Nichols, Troy 3-35; Tompkins, Carter 2-26; Wiseman, Carter 2-19; Martin, Mitchell 2-16.

INTERCEPTIONS: Alcoa HS-Tallent, Austin 1-24. Goodpasture School-None.

FUMBLES: Alcoa HS-None. Goodpasture School-Tompkins, Carter 1-1.

Stadium: Tucker StadiumAttendance: 0Kickoff time: 3:30 pmEnd of Game: 5:52Total elapsed time: 2:22

Officials: Referee: Ray Johnson; Umpire: Frank Becker; Linesman: Mark Chapman; Line judge: Frank Johnson; Back judge: Mike Henderson; Field judge: D. Rudolph ECP; Scorer: Layman/Morris; Temperature: 50 Wind: NNW at 6 Weather: Sunny

Offensive MVP: Darrell Warren (Alcoa) Defensive MVP: Jarod Crenshaw (Alcoa) Alcoa HS vs Goodpasture School (Dec 03, 2010 at Cookeville, Tenn.)

**SACKS (UA-A):** Alcoa HS-Tate,Colby 0-1; Chapman,Zach 0-1; Crenshaw,Jarod 1-0; Patrick,Jordan 0-1; Turbyfill,Lando 0-1. Goodpasture School-None.

TACKLES (UA-A): Alcoa HS-Crenshaw, Jarod 8-2; Tallent, Austin 8-2;

Patrick,Jordan 4-2; Hambrick,Vander 3-1; Henry,Jonivan 3-1; Warren,Darrell 3-0; Tate,Colby 2-1; Turbyfill,Lando 1-2; Warfield,LaJuan 2-0; Johnson,Stanley 1-1; Chapman,Zach 0-2; Isom,Steven 1-0; Revels,Devon 1-0; Lajuett,Caleb 1-0;

Strissel,Brando 0-1; Love,Malik 0-1. Goodpasture School-Collins,Zach 3-3; Tompkins,Carter 3-2; Herchenhahn,Ben 3-2; Erwin,Grayson 4-0; Ryman,Matt 4-0; Williamson,Hunt 2-2; Jones,Cody 3-0; Walls,Robert 2-0; Lumpkin,Josh 1-0; Batson,Drew 1-0; Cartwright,Chad 1-0; Kwak,Jacob 1-0; Hitch,Wilson 1-0;

Haynes, Devin 1-0; Carney, Dre 0-1.

#### Player participation:

Alcoa HS: 1-Warren,Darrell, 2-Tyson,Taharin, 3-Turbyfill,Lando, 4-Isom,Steven, 5-Henry,Jonivan, 16-Tallent,Austin, 21-Strissel,Brando, 23-Love,Malik, 29-Hambrick,Vander, 30-Lajuett,Caleb, 33-Crenshaw,Jarod, 39-Patrick,Jordan, 44-Chapman,Zach, 49-Castro,Roberto, 60-Johnson,Stanley, 68-Tate,Colby, 81-Warfield,LaJuan, 94-Revels,Devon.

Goodpasture School: 1-Williamson,Hunt, 3-Reynolds,Keenan, 5-Herchenhahn,Ben, 9-Nichols,Troy, 14-Lynn,John Thoma, 15-Walls,Robert, 16-Jones,Cody, 22-Martin,Mitchell, 26-Erwin,Grayson, 29-Wiseman,Carter, 33-Batson,Drew, 35-Tompkins,Carter, 45-Hitch,Wilson, 53-Haynes,Devin, 54-Ryman,Matt, 55-Carney,Dre, 58-Cartwright,Chad, 59-Collins,Zach, 66-Lumpkin,Josh, 77-Kwak,Jacob.

# Play-by-Play Summary (1st Quarter)

	Castro,Roberto kickoff 55 yards to the GOOD5, Martin,Mitchell return 16
C 1 10	yards to the GOOD21 (Tallent, Austin).
G 1-10 G 2-6	
G 3-1	
0 0 1	(Patrick, Jordan).
G 1-10	
	GOOD41, 1ST DOWN GOOD (Warfield,LaJuan), PENALTY ALC face mask 15
	yards to the ALC44, <b>1ST DOWN GOOD</b> .
G 1-10	
G 1-10	
a 1 10	(Patrick, Jordan).
G 1-10 G 2-9	
G 2-9 G 3-9	
G 4-6	
	9 plays, 72 yards, TOP 03:07
A 1-10 A07	ALCOA HS drive start at 08:53.
A 1-10 A07	Hambrick, Vander rush for 14 yards to the ALC21, <b>1ST DOWN ALC</b>
	(Williamson, Hunt).
A 1-10 A21	Tyson,Taharin rush for 7 yards to the ALC28 (Carney,Dre), <i>PENALTY ALC illegal procedure 5 yards to the ALC16</i> , NO PLAY.
A 1-15 A16	Tallent, Austin pass incomplete to Isom, Steven, QB hurry by Batson, Drew.
A 2-15 A16	Hambrick, Vander rush for 10 yards to the ALC26 (Erwin, Grayson).
A 3-5 A26	Warren, Darrell rush for 15 yards to the ALC41, 1ST DOWN ALC
	(Williamson,Hunt).
A 1-10 A41	Warren,Darrell rush for 7 yards to the ALC48 (Collins,Zach;Tompkins,Carter),
- 1 00 - 01	PENALTY ALC holding 10 yards to the ALC31, NO PLAY.
A 1-20 A31	Hambrick, Vander rush for 68 yards to the GOOD1, <b>1ST DOWN ALC</b>
A 1-G G01	(Erwin,Grayson). Warren,Darrell rush for 1 yard to the GOODO, TOUCHDOWN, clock 05:39.
AIG GUI	Castro,Roberto kick attempt good.
	ALCOA HS 7, GOODPASTURE SCHOOL 0
	ALCOA HS 7, GOODPASTURE SCHOOL 0
	ALCOA HS 7, GOODPASTURE SCHOOL 0 ====================================
	ALCOA HS 7, GOODPASTURE SCHOOL 0 ====================================
 G 1-10	ALCOA HS 7, GOODPASTURE SCHOOL 0 ====================================
G 1-10	ALCOA HS 7, GOODPASTURE SCHOOL 0 ====================================
G 1-10	ALCOA HS 7, GOODPASTURE SCHOOL 0 ====================================
G 1-10 G 1-10 G 2-10 G 3-7	ALCOA HS 7, GOODPASTURE SCHOOL 0 ====================================
G 1-10 G 1-10 G 2-10 G 3-7 G 4-7	ALCOA HS 7, GOODPASTURE SCHOOL 0 
G 1-10 G 1-10 G 2-10 G 3-7 G 4-7	ALCOA HS 7, GOODPASTURE SCHOOL 0 ====================================
G 1-10 G 1-10 G 2-10 G 3-7 G 4-7	ALCOA HS 7, GOODPASTURE SCHOOL 0 
G 1-10 G 1-10 G 2-10 G 3-7 G 4-7 A 1-10 A40	ALCOA HS 7, GOODPASTURE SCHOOL 0 
G 1-10 G 1-10 G 2-10 G 3-7 G 4-7	ALCOA HS 7, GOODPASTURE SCHOOL 0 
G 1-10 G 1-10 G 2-10 G 3-7 G 4-7 A 1-10 A40	ALCOA HS 7, GOODPASTURE SCHOOL 0 
G 1-10 G 1-10 G 2-10 G 3-7 G 4-7 A 1-10 A40	ALCOA HS 7, GOODPASTURE SCHOOL 0 
G 1-10 G 1-10 G 2-10 G 3-7 G 4-7 A 1-10 A40	ALCOA HS 7, GOODPASTURE SCHOOL 0 
G 1-10 G 1-10 G 2-10 G 3-7 G 4-7 A 1-10 A40	ALCOA HS 7, GOODPASTURE SCHOOL 0 
G 1-10 G 1-10 G 2-10 G 3-7 G 4-7 A 1-10 A40	ALCOA HS 7, GOODPASTURE SCHOOL 0 
G 1-10 G 1-10 G 2-10 G 3-7 G 4-7 A 1-10 A40 A 1-10 A40	ALCOA HS 7, GOODPASTURE SCHOOL 0 
G 1-10 G 1-10 G 2-10 G 3-7 G 4-7 A 1-10 A40 A 1-10 A40	ALCOA HS 7, GOODPASTURE SCHOOL 0 
G 1-10 G 1-10 G 2-10 G 3-7 G 4-7 A 1-10 A40 A 1-10 A40	ALCOA HS 7, GOODPASTURE SCHOOL 0 
G 1-10 G 1-10 G 2-10 G 3-7 G 4-7 A 1-10 A40 A 1-10 A40	ALCOA HS 7, GOODPASTURE SCHOOL 0 
G 1-10 G 1-10 G 2-10 G 3-7 G 4-7 A 1-10 A40 A 1-10 A40	ALCOA HS 7, GOODPASTURE SCHOOL 0 
G 1-10 G 1-10 G 2-10 G 3-7 G 4-7 A 1-10 A40 A 1-10 A40 A 1-10 A40	ALCOA HS 7, GOODPASTURE SCHOOL 0 
G 1-10 G 1-10 G 2-10 G 3-7 G 4-7 A 1-10 A40 A 1-10 A40 A 1-10 A40	ALCOA HS 7, GOODPASTURE SCHOOL 0 

A 1-10 G17 ALCOA HS drive start at 04:45, ALC ball on GOOD17. A 1-10 G17 Tyson, Taharin rush for loss of 1 yard to the GOOD18 (Haynes, Devin). A 2-11 G18 Warren, Darrell rush for 2 yards to the GOOD16 (Walls, Robert). A 3-9 G16 Tallent, Austin pass incomplete to Warfield, LaJuan.
A 4-9 G16 PENALTY GOOD roughing passer 8 yards to the GOOD8.
A 4-1 G08 Timeout Alcoa HS, clock 03:13.
A 4-1 G08 Warren, Darrell rush for 7 yards to the GOOD1, 1ST DOWN ALC (Herchenhahn, Ben). A 1-G G01 Warren, Darrell rush for 1 yard to the GOOD0, TOUCHDOWN, clock 02:45. Castro, Roberto kick attempt good. -----ALCOA HS 21, GOODPASTURE SCHOOL 0 -----A 1-G A40 PENALTY GOOD personal foul 15 yards to the GOOD45. ----- 5 plays, 17 yards, TOP 02:00 ------Castro, Roberto kickoff 45 yards to the GOOD0, touchback. G 1-10 G20 GOODPASTURE SCHOOL drive start at 02:45. G 1-10 G20 Reynolds, Keenan pass complete to Walls, Robert for 53 yards to the ALC27 (Tallent, Austin), PENALTY GOOD illegal shift 5 yards to the GOOD15, NO PLAY. G 1-15 G15 Reynolds, Keenan pass complete to Tompkins, Carter for 10 yards to the GOOD25 (Warren, Darrell). G 2-5 G25 Martin, Mitchell rush for loss of 1 yard to the GOOD24 (Henry, Jonivan). G 3-6 G24 Reynolds, Keenan pass incomplete to Walls, Robert. G 4-6 G24 Lumpkin, Josh punt 32 yards to the ALC44, downed. ----- 3 plays, 4 yards, TOP 01:46 -----A 1-10 A44 ALCOA HS drive start at 00:59. A 1-10 A44 Hambrick, Vander rush for 7 yards to the GOOD49 (Jones, Cody). A 2-3 G49 Tyson, Taharin rush for 5 yards to the GOOD44, **1ST DOWN ALC** (Cartwright, Chad). A 1-10 G44 Hambrick, Vander rush for loss of 5 yards to the GOOD49 (Erwin, Grayson).

> =====END OF 1st QUARTER====== ALCOA HS 21, GOODPASTURE SCHOOL 0

# Play-by-Play Summary (2nd quarter)

A 2-15 G49	Sta	art of 2nd quarter, clock 12:00.
A 2-15 G49		brick, Vander rush for 10 yards to the GOOD39 (Jones, Cody).
A 3-5 G39		rren,Darrell rush for 23 yards to the GOOD16, <b>1ST DOWN ALC</b> .lls,Robert).
A 1-10 G16		rren,Darrell rush for 16 yards to the GOODO, <b>1ST DOWN ALC</b> ,
		CHDOWN, clock 10:45.
	Cas	tro,Roberto kick attempt good.
		ALCOA HS 28, GOODPASTURE SCHOOL 0
	c	
	6	plays, 56 yards, TOP 02:14
		tro,Roberto kickoff 55 yards to the GOOD5, Nichols,Troy return 13 yards the GOOD18 (Strissel,Brando;Crenshaw,Jarod).
G 1-10		GOODPASTURE SCHOOL drive start at 10:45.
G 1-10	G18	Reynolds,Keenan pass complete to Wiseman,Carter for 16 yards to the
G 1-10	C24	GOOD34, <b>1ST DOWN GOOD</b> (Tallent, Austin).
G 1-10	634	Reynolds,Keenan rush for 19 yards to the ALC47, <b>1ST DOWN GOOD</b> (Tallent,Austin;Hambrick,Vander).
G 1-10	A47	Reynolds, Keenan pass complete to Tompkins, Carter for 16 yards to the
<b>a</b> 1 10	201	ALC31, <b>1ST DOWN GOOD</b> (Crenshaw, Jarod).
G 1-10	A31	Reynolds,Keenan pass complete to Nichols,Troy for 9 yards to the ALC22 (Warfield,LaJuan).
G 2-1	A22	PENALTY GOOD false start 4 yards to the ALC26.
G 2-5	A26	Reynolds, Keenan rush for 7 yards to the ALC19, 1ST DOWN GOOD
G 1-10	710	(Johnson,Stanley;Tallent,Austin). Reynolds,Keenan pass complete to Martin,Mitchell for 11 yards to the
G 1-10	ALA	ALC8, <b>1ST DOWN GOOD</b> (Crenshaw, Jarod).
G 1-G	A08	Reynolds,Keenan sacked for loss of 6 yards to the ALC14
	714	(Turbyfill,Lando;Patrick,Jordan).
G 2-G G 3-G		Reynolds,Keenan rush for 9 yards to the ALC5 (Warren,Darrell). Tompkins,Carter rush for 2 yards to the ALC3 (Henry,Jonivan).
G 4-G		Timeout Goodpasture School, clock 06:22.
G 4-G	A03	Reynolds, Keenan rush for 3 yards to the ALCO, TOUCHDOWN, clock 06:18.
		Kwak,Jacob kick attempt good.
		ALCOA HS 28, GOODPASTURE SCHOOL 7
	10	plays, 82 yards, TOP 04:27
		Kwak,Jacob kickoff 50 yards to the ALC10, Isom,Steven return 60 yards to
- 1 10 000		the GOOD30 (Kwak, Jacob).
A 1-10 G30 A 1-10 G30		OA HS drive start at 06:18. brick,Vander rush for 9 yards to the GOOD21
11 1 10 050		erchenhahn, Ben; Collins, Zach).
A 2-1 G21		ren,Darrell rush for 2 yards to the GOOD19, 1ST DOWN ALC
N 1 10 010		ullins,Zach).
A 1-10 G19 A 2-6 G15		on,Taharin rush for 4 yards to the GOOD15 (Collins,Zach). lent,Austin rush for 2 yards to the GOOD13 (Tompkins,Carter), PENALTY
		holding 10 yards to the GOOD23.
A 2-14 G23		and 14.
A 2-14 G23 A 2-14 G23		eout Alcoa HS, clock 03:44. brick,Vander rush for 4 yards to the GOOD19, clock 03:33, <i>PENALTY ALC</i>
11 2 II G23		egal block 10 yards to the GOOD29.
A 2-20 G29	1st	and 29.
A 1-G G29		l and 20.
A 2-20 G29 A 3-17 G26	-	on,Taharin rush for 3 yards to the GOOD26 (Ryman,Matt). lent,Austin pass complete to Isom,Steven for 26 yards to the GOOD0,
11 0 17 020		DOWN ALC, TOUCHDOWN, clock 02:37.
	Cas	tro,Roberto kick attempt good.
		ALCOA HS 35, GOODPASTURE SCHOOL 7
	-	$r_{r}$
	- <b>-</b> /	plays, 30 yards, TOP 03:41

Castro, Roberto kickoff 56 yards to the GOOD4, Martin, Mitchell return 28 yards to the GOOD32 (Love, Malik; Crenshaw, Jarod). G 1-10 G32 GOODPASTURE SCHOOL drive start at 02:37. G 1-10 G32 Reynolds, Keenan pass complete to Martin, Mitchell for 5 yards to the GOOD37 (Crenshaw, Jarod). G 2-5 G37 Reynolds, Keenan rush for 6 yards to the GOOD43, 1ST DOWN GOOD. G 1-10 G43 Reynolds, Keenan pass complete to Lynn, John Thoma for 22 yards to the ALC35, 1ST DOWN GOOD (Hambrick, Vander), QB hurry by Johnson, Stanley. G 1-10 A35 Reynolds, Keenan rush for 11 yards to the ALC24, **1ST DOWN GOOD**. G 1-10 A24 Reynolds, Keenan pass incomplete to Lynn, John Thoma (Hambrick, Vander). Tompkins, Carter rush for loss of 1 yard to the ALC25 G 2-10 A24 (Turbyfill,Lando;Patrick,Jordan). G 3-11 A25 Timeout Goodpasture School, clock 01:05. G 3-11 A25 Reynolds,Keenan sacked for loss of 3 yards to the ALC28 (Chapman,Zach;Tate,Colby). G 4-14 A28 Reynolds, Keenan pass complete to Nichols, Troy for 16 yards to the ALC12, 1ST DOWN GOOD, QB hurry by Tate, Colby. PENALTY GOOD delay of game 5 yards to the ALC17. G 1-10 A12 G 1-15 A17 Reynolds, Keenan rush for 10 yards to the ALC7 (Tate, Colby). G 2-5 A07 Timeout Goodpasture School, clock 00:09. G 2-5 A07 G 3-5 A07 Reynolds, Keenan pass incomplete to Dyer, Jacob. Reynolds, Keenan pass incomplete to Nichols, Troy (Warfield, LaJuan). G 4-5 A07 Reynolds, Keenan pass incomplete to Walls, Robert (Tallent, Austin). ----- 12 plays, 61 yards, TOP 02:37 -----A 1-10 A07 ALCOA HS drive start at 00:00.

A 1-10 A07 End of half, clock 00:00.

=====END OF 2nd QUARTER====== ALCOA HS 35, GOODPASTURE SCHOOL 7

# Play-by-Play Summary (3rd quarter)

	y summary (sid quarter)
	Start of 3rd quarter, clock 12:00. Change of possession, GOOD ball on GOOD40, 1st and 10.
G 1-10 G4	0 GOODPASTURE SCHOOL drive start at 12:00.
	Kwak,Jacob kickoff 36 yards to the ALC24, out-of-bounds, ALC ball on ALC35.
A 1-10 A35	ALCOA HS drive start at 12:00.
	Hambrick,Vander rush for 5 yards to the ALC40 (Batson,Drew).
	Warren, Darrell rush for 7 yards to the ALC47, <b>1ST DOWN ALC</b>
	(Collins, Zach; Tompkins, Carter).
	Hambrick,Vander rush for 16 yards to the GOOD37, <b>1ST DOWN ALC</b> (Erwin,Grayson).
A 1-10 G37	Tyson, Taharin rush for 14 yards to the GOOD23, 1ST DOWN ALC
	(Williamson,Hunt;Tompkins,Carter). Tyson,Taharin rush for 7 yards to the GOOD16 (Jones,Cody).
A 2-3 G16	Tallent,Austin rush for 4 yards to the GOOD12, 1ST DOWN ALC
	(Ryman,Matt). Tyson,Taharin rush for 8 yards to the GOOD4
	(Williamson,Hunt;Herchenhahn,Ben).
	Tyson, Taharin rush for 3 yards to the GOOD1, 1ST DOWN ALC
	(Collins, Zach).
A 1-G G01	PENALTY ALC delay of game 5 yards to the GOOD6.
A 1-G G06	Tyson,Taharin rush for 4 yards to the GOOD2 (Tompkins,Carter).
	Tyson,Taharin rush for 2 yards to the GOODO, TOUCHDOWN, clock 06:49.
	Castro,Roberto kick attempt good.
	ALCOA HS 42, GOODPASTURE SCHOOL 7
	======================================
	IU PLAYS, 05 YALOS, IUP 05.11
	Castro,Roberto kickoff 57 yards to the GOOD3, Martin,Mitchell return 15
	yards to the GOOD18 (Tallent,Austin).
G 1-10 G1	
G 1-10 G1	
G 1-15 G1	
G 2-12 G1	GOOD16 (Hambrick,Vander). 6 Reynolds,Keenan pass complete to Lynn,John Thoma for 84 yards to the
G 2-12 G1	ALCO, <b>1ST DOWN GOOD</b> , TOUCHDOWN, clock 04:40. Kwak, Jacob kick attempt good.
	ALCOA HS 42, GOODPASTURE SCHOOL 14
	2 plays, 82 yards, TOP 02:09
	Kwak,Jacob kickoff 45 yards to the ALC15, Warfield,LaJuan return 41
	yards to the GOOD44 (Herchenhahn,Ben).
A 1-10 G44	ALCOA HS drive start at 04:40.
	Tallent,Austin pass complete to Isom,Steven for 44 yards to the GOODO,
	1ST DOWN ALC, TOUCHDOWN, clock 04:15.
	Castro,Roberto kick attempt good.
	======================================
	1 plays, 44 yards, TOP 00:25
	Castro,Roberto kickoff 57 yards to the GOOD3, Martin,Mitchell return 16
	yards to the GOOD19 (Henry, Jonivan).
G 1-10 G1	9 GOODPASTURE SCHOOL drive start at 04:15.
G 1-10 G1	9 Tompkins,Carter rush for 2 yards to the GOOD21 (Patrick,Jordan).
G 2-8 G2	
G 3-1 G2	8 Tompkins, Carter rush for 5 yards to the GOOD33, <b>1ST DOWN GOOD</b> (Tallent, Austin).
G 1-10 G3	
G 2-10 G3	
G 3-4 G3	9 Tompkins,Carter rush for 4 yards to the GOOD43, 1ST DOWN GOOD
	(Crenshaw, Jarod).
	======END OF 3rd QUARTER=======
	ALCOA HS 49, GOODPASTURE SCHOOL 14

# Play-by-Play Summary (4th quarter)

G 1-10 G43 Start of 4th quarter, clock 12:00. G 1-10 G43 Reynolds,Keenan pass intercepted by Tallent,Austin at the ALC31, Tallent,Austin return 24 yards to the GOOD45 (Lumpkin,Josh). 7 plays, 24 yards, TOP 04:36
<ul> <li>A 1-10 G45 ALCOA HS drive start at 11:39.</li> <li>A 1-10 G45 Tallent,Austin rush for loss of 3 yards to the GOOD48 (Ryman,Matt).</li> <li>A 2-13 G48 Hambrick,Vander rush for 4 yards to the GOOD44 (Hitch,Wilson).</li> <li>A 3-9 G44 Hambrick,Vander rush for 38 yards to the GOOD6, <b>1ST DOWN ALC</b> (Herchenhahn,Ben).</li> <li>A 1-G G06 Warren,Darrell rush for 6 yards to the GOOD0, TOUCHDOWN, clock 08:50. Castro,Roberto kick attempt good.</li> </ul>
ALCOA HS 56, GOODPASTURE SCHOOL 14
4 plays, 45 yards, TOP 02:49
<pre>Castro,Roberto kickoff 56 yards to the GOOD4, Nichols,Troy return 24 yards to the GOOD28 (Lajuett,Caleb). G 1-10 G28 GOODPASTURE SCHOOL drive start at 08:50. G 1-10 G28 Reynolds,Keenan rush for 3 yards to the GOOD31 (Tate,Colby). G 2-7 G31 Reynolds,Keenan rush for 1 yard to the GOOD32 (Crenshaw,Jarod). G 3-6 G32 Reynolds,Keenan pass complete to Lynn,John Thoma for 10 yards to the GOOD42, <b>1ST DOWN GOOD</b> (Tallent,Austin). G 1-10 G42 Reynolds,Keenan rush for 6 yards to the GOOD48 (Crenshaw,Jarod). G 2-4 G48 Reynolds,Keenan pass incomplete, QB hurry by Warren,Darrell. G 3-4 G48 Reynolds,Keenan rush for no gain to the GOOD48 (Revels,Devon). G 4-4 G48 Reynolds,Keenan sacked for loss of 9 yards to the GOOD39 (Crenshaw,Jarod).  7 plays, 11 yards, TOP 05:20</pre>
<pre>A 1-10 G39 ALCOA HS drive start at 03:30. A 1-10 G39 Warren,Darrell rush for 3 yards to the GOOD36 (Tompkins,Carter). A 2-7 G36 Timeout Alcoa HS, clock 02:32. A 2-7 G36 Chapman,Zach rush for 2 yards to the GOOD34 (Collins,Zach;Carney,Dre). A 3-5 G34 Crenshaw,Jarod rush for loss of 2 yards to the GOOD36 (Ryman,Matt). A 4-7 G36 PENALTY ALC delay of game 5 yards to the GOOD41. A 4-12 G41 TEAM rush for loss of 3 yards to the GOOD44.  4 plays, minus 5 yards, TOP 03:30 G 1-10 G44 GOODPASTURE SCHOOL drive start at 00:00. G 1-10 G44 End of game, clock 00:00.</pre>
========FINAL SCORE======== ALCOA HS 56, GOODPASTURE SCHOOL 14 ====================================

## Play Breakdown Summary

	Play Breakdown Summary (Final)								
	Alco	a HS '	vs Goodp	pasture School (Dec 03, 2010 at Cookeville, Tenn.)					
Alcoa HS				Goodpasture School					
Down	RUN	PASS	Total	Down RUN PASS Total					
OVERALL	39	5	44	OVERALL					
1ST DOWN	19	3	22	1ST DOWN 10 14 24					
2ND DOWN-SHORT	5	0	5	2ND DOWN-SHORT 0 0 0					
2ND DOWN-MIDDLE	2	0	2	2ND DOWN-MIDDLE 4 2 6					
2ND DOWN-LONG	7	0	7	2ND DOWN-LONG 6 2 8					
3RD DOWN-SHORT	0	0	0	3RD DOWN-SHORT 2 0 2					
3RD DOWN-MIDDLE	3	0	3	3RD DOWN-MIDDLE 3 3 6					
3RD DOWN-LONG	1	2	3	3RD DOWN-LONG 1 2 3					
4TH DOWN	2	0	2	4TH DOWN 2 3 5					
Alcoa HS				Goodpasture School					
Formation F	RUN PA	ASS 1	otal	Formation RUN PASS Total					
	39	5	44						

## **Play Breakdown**

Play Breakdown (Final) Alcoa HS vs Goodpasture School (Dec 03, 2010 at Cookeville, Tenn.)

Alcoa HS (Sorted by Play type)

1-1 G01 #1 1-10 G16 #1 1-6 G06 #1 1-1 G01 #1 1-10 G39 #1 1-10 G45 #16 1-10 G23 #2 1-10 G12 #2 1-10 G17 #2 1-6 G06 #2 1-10 G19 #2 1-10 A47 #29 1-10 A07 #29 1-10 G30 #29 1-10 G44 #29 1-10 A35 #29	9 [ ] -5 [ ] 5 [ ] 7 [ ]	1ST DOWN PASS 1-10 G44 #16 to #4 44 [ ] 1-10 A40 #16 to #4 60 [ ] 1-15 A16 #16 to #4 - [ ]
2-1 G21 #1 2-3 G16 #16 2-3 G49 #2 2-2 G04 #2	5 [ ]	2ND-SHORT PASS
2ND-MIDDLE RU 2-5 A40 #1 2-6 G15 #16	N (2 RUN, 0 PASS) 7 [ ] 2 [ ]	2ND-MIDDLE PASS
2-11 G18 #1 2-20 G29 #2 2-15 G49 #29 2-14 G23 #29	<pre>(7 RUN, 0 PASS) 2 [ ] 3 [ ] 10 [ ] 4 [ ] 10 [ ] 10 [ ] 2 [ ] 2 [ ]</pre>	2ND-LONG PASS

3RD-SHORT RUN (0 RUN, 0 PASS)	3RD-SHORT PASS
3RD-MIDDLE RUN       (3 RUN, 0 PASS)         3-5       A26 #1       15 [         3-5       G39 #1       23 [         3-5       G34 #33       -2 [	3RD-MIDDLE PASS
3RD-LONG RUN (1 RUN, 2 PASS) 3-9 G44 #29 38 [ ]	3RD-LONG PASS 3-17 G26 #16 to #4 26 [ ] 3-9 G16 #16 to #81 - [ ]
4TH DOWN RUN (2 RUN, 0 PASS) 4-1 G08 #1 7 [ ] 4-12 G41 #TM -3 [ ]	4TH DOWN PASS

## Play Breakdown

Play Breakdown (Final) Alcoa HS vs Goodpasture School (Dec 03, 2010 at Cookeville, Tenn.)

Goodpasture School (Sorted by Play type)

1ST DOWN RUN       (10 RUN, 14 PASS)         1-10 A15 #22       1 [         1-10 G28 #3       3 [         1-10 G34 #3       19 [         1-10 G35 #3       11 [         1-10 G42 #3       6 [         1-15 A17 #3       10 [         1-10 G19 #35       2 [         1-10 G23 #35       5 [         1-10 G21 #35       4 [	1ST DOWN PASS         1-10 G33 #3 to #14 - [         1-10 A24 #3 to #14 - [         1-10 G43 #3 to #14 22 [         1-10 G43 #3 to #16 INT [         1-10 G43 #3 to #16 INT [         1-10 G43 #3 to #22 11 [         1-10 G32 #3 to #22 11 [         1-10 G32 #3 to #22 5 [         1-10 G18 #3 to #29 16 [         1-15 G13 #3 to #29 3 [         1-15 G15 #3 to #35 10 [         1-10 G22 #3 to #4 - [         1-10 G31 #3 to #9 10 [         1-10 A31 #3 to #9 9 [         1-8 A08 #3 to # SACK [
2ND-SHORT RUN (0 RUN, 0 PASS)	2ND-SHORT PASS
2ND-MIDDLE RUN (4 RUN, 2 PASS) 2-6 G25 #22 5 [ ] 2-5 G25 #22 -1 [ ] 2-5 G37 #3 6 [ ] 2-5 A26 #3 7 [ ]	2ND-MIDDLE PASS 2-5 A07 #3 to #4 - [ ] 2-4 G48 #3 to # - [ ]
2ND-LONG RUN       (6 RUN, 2 PASS)         2-10 G22 #22       3 [         2-8 G21 #3       7 [         2-7 G31 #3       1 [         2-14 A14 #3       9 [         2-10 G33 #35       6 [         2-10 A24 #35       -1 [	2ND-LONG PASS 2-12 G16 #3 to #14 84 [ ] 2-9 A14 #3 to #9 - [ ]
3RD-SHORT RUN (2 RUN, 0 PASS) 3-1 G28 #35 5 [ ] 3-1 G30 #35 1 [ ]	3rd-short pass
3RD-MIDDLE RUN (3 RUN, 3 PASS) 3-4 G48 #3 0 [ ] 3-4 G39 #35 4 [ ] 3-5 A05 #35 2 [ ]	3RD-MIDDLE PASS         3-6       G32 #3       to #14       10       ]         3-6       G24 #3       to #15       -       ]         3-5       A07 #3       to #9       -       ]
3RD-LONG RUN (1 RUN, 2 PASS) 3-9 A14 #3 3 [ ]	3RD-LONG PASS 3-7 G25 #3 to #14 - [ ] 3-11 A25 #3 to # SACK [ ]
4TH DOWN RUN       (2 RUN, 3 PASS)         4-6       All #3       4 [         4-3       A03 #3       3 [	4TH DOWN PASS 4-5 A07 #3 to #15 - [ ] 4-14 A28 #3 to #9 16 [ ] 4-4 G48 #3 to # SACK [ ]

## 2009 Class 3A Football Playoffs

November 6 - December 4, 2009





Notes:

## 2009 TSSAA BlueCross Bowl Division I Class 3A Championship Game Milan H.S. vs Alcoa H.S. (Dec 04, 2009)

Scor	ing Su	ımr	nary	У		
Scoring The Auto				•		
Milan H.S. (14-	•				• •	
Date: Dec 04, 2009 Site: Cookeville		Sta	dium:	Tuck	ker Stadium	Attendance:
Score by Quarter	's 1	2	3	4	Score	
Milan H.S.	0	0	0	0	0	
Alcoa H.S.	7	7	0	7	21	
SCORING SUMMARY					MI	LAN -ALCOA
1st 01:30 ALCOA Toney, JaRon 1	yd run (	Cast	tro,R	obert	to kick)	
	1 pl	ay,	1 yar	d, TC	DP 0:03	0 - 7
2nd 11:49 ALCOA Toney, JaRon 1	yd run (	Cast	tro,R	obert	to kick)	
	2 play	rs, 5	yard	ls, TC	DP 0:13	0 - 14
4th 04:28 ALCOA Toney, JaRon 1	yd run (	Cast	tro,R	obert	to kick)	
1	2 plays	, 71	yard	ls, TC	OP 5:41	0 - 21
Kickoff time: 3:37 p.m ? End of Game: 5:43	p.m?To	otal el	apsed	time:	2:06	
Referee: Mike Hammontree ? Umpire: Chris	-		-			? Line judge:
Bradley Neas ? Back judge: Nathan Davis ?	Field jud	ge: E	CO Ri	icky F	ann? Scorer:	Layman/Morris?
Temperature: 40 ? Wind: NNW at 7 ? Weath	ner: Cloud	ły				

Offensive MVP: #15 JaRon Toney (Alcoa)

Defensive MVP: #28 Dee Herbert (Alcoa)

#### **Team Statistics**

#### Team Statistics (Final) The Automated ScoreBook Milan H.S. vs Alcoa H.S. (Dec 04, 2009 at Cookeville, Tenn.)

Milan	H.S. vs	
Team Totals	MILAN	ALCOA
FIRST DOWNS	11	9
Rushing	6	8
Passing	5	0
Penalty	0	1
NET YARDS RUSHING	88	171
Rushing Attempts	46	40
Average Per Rush	1.9	4.3
Rushing Touchdowns	0	3
Yards Gained Rushing	110	177
Yards Lost Rushing	22	6
NET YARDS PASSING	100	0
Completions-Attempts-Int	7-15-2	0-1-0
Average Per Attempt	6.7	0.0
Average Per Completion	14.3	0.0
Passing Touchdowns	0	0
TOTAL OFFENSE YARDS	188	171
Total offense plays	61	41
Average Gain Per Play	3.1	4.2
Fumbles: Number-Lost	3-2	1-1
Penalties: Number-Yards	3-12	0-0
PUNTS-YARDS	5-192	
Average Yards Per Punt	38.4	
Net Yards Per Punt	34.4	
Inside 20	1	2
50+ Yards	0	1
Touchbacks	1	0
Fair catch	0	0
KICKOFFS-YARDS	1-59	-
Average Yards Per Kickoff	59.0	
Net Yards Per Kickoff	22.0	
Touchbacks	22.0	0 0
Punt returns: Number-Yards-TE		-
	0.0	0-0-0
Average Per Return Kickoff returns: Number-Yds-TI		
Average Per Return	14.0	
Interceptions: Number-Yds-TD		2-13-0
Fumble Returns: Number-Yds-T		1-15-0
Miscellaneous Yards	0	0
Possession Time	27:58	
1st Quarter	7:00	
2nd Quarter	8:47	
3rd Quarter	6:53	
4th Quarter	5:18	
Third-Down Conversions	7 of 17	
Fourth-Down Conversions	2 of 3	
Red-Zone Scores-Chances	0-1	3-4
Sacks By: Number-Yards	0-0	
PAT Kicks	0-0	
Field Goals	0-0	0-0

## **Individual Statistics**

Individual Statistics (Final) The Automated ScoreBook

Milan H.S. vs Alcoa H.S. (Dec 04, 2009 at Cookeville, Tenn.)

RUSHING	No.	Gain	Loss	Net	TD	Lg	Avg.
Gilbert, Jobrons	34	86	7	79	0	8	2.3
Williamson, Aver	6	19	0	19	0	4	3.2
Adkisson, Tim	2	2	0	2	0	2	1.0
Nance,Rodney	1	2	0	2	0	2	2.0
Ryan, Zach	3	1	15	-14	0	1	-4.7
Totals	46	110	22	88	0	8	1.9

PASSING	Cmp-Att-Int	Yds TD	Long Sack

Ryan, Zach	7-1	5-2	1	00	0	37	2
Totals	7-1	5-2	1	00	0	37	2
RECEIVING		No.	Yds	TD	Lg		
Moore,Domini	que	2	51	0	37		
Adkisson, Tim		2	29	0	18		
Vandiver, Beau	L	1	14	0	14		
Williamson, Av	er	1	3	0	3		
Gilbert, Jobron	S	1	3	0	3		

PUNTING	No.	Yds	Avg	Long	In20	ТΒ
Moody,Rick	5	192	38.4	49	1	1
Totals	5	192	38.4	49	1	1

Totals... 7 100 0 37

	Punts			Ki	ckof	fs	Intercept		
ALL RETURNS	No	Yds	Lg	No	Yds	Lg	No	Yds	Lg
Adkisson, Tim	0	0	0	1	22	22	0	0	0
Milan,Trey	0	0	0	1	17	17	0	0	0
Nance,Rodney	0	0	0	2	17	17	0	0	0
Totals	0	0	0	4	56	22	0	0	0

ALL PURPOSE	Rush	Rcv	KR	PR	IR	Total
Gilbert, Jobrons	79	3	0	0	0	82
Adkisson, Tim	2	29	22	0	0	53
Moore, Dominique	0	51	0	0	0	51
Williamson, Aver	19	3	0	0	0	22
Nance,Rodney	2	0	17	0	0	19
Milan,Trey	0	0	17	0	0	17
Vandiver,Beau	0	14	0	0	0	14
Ryan, Zach	-14	0	0	0	0	-14
Totals	88	100	56	0	0	244

#### FIELD GOAL ATTEMPTS

KICKOFFS	No.	Yds	ΤВ	ΟВ	Avg.
Moody,Rick	1	59	0	0	59.0

Alcoa H.S.

RUSHING	No.	Gain	Loss	Net	TD	Lg	Avg.
Toney,JaRon	27	137	3	134	3	20	5.0
Tallent, Austin	5	25	0	25	0	20	5.0
Tyson,Taharin	6	15	0	15	0	7	2.5
Koko,Ezekial	1	0	0	0	0	0	0.0
TEAM	1	0	3	-3	0	0	-3.0
Totals	40	177	6	171	3	20	4.3
DASSING	Cmr	Λ_++	Int V	de T	ם ח	ond	n Sacl

PASSING	Cmp-Att-Int	ras	טו	Long	Sack
Tallent, Austin	0-1-0	0	0	0	0
Totals	0-1-0	0	0	0	0

RECEIVING	No.	Yds	TD	Lg
Totals	0	0	0	0

PUNTING	No.	Yds	Avg	Long	In20	ΤВ
Robinson, Tyler	5	177	35.4	58	2	0
Totals	5	177	35.4	58	2	0

	Punts			Ki	ckof	fs	Intercept		
ALL RETURNS	No	Yds	Lg	No	Yds	Lg	No	Yds	Lg
Robinson, Daniel	0	0	0	0	0	0	1	1	1
Isom,Steven	0	0	0	0	0	0	1	12	12
Toney,JaRon	0	0	0	1	37	37	0	0	0
Totals	0	0	0	1	37	37	2	13	12

ALL PURPOSE	Rush	Rcv	KR	PR	IR	Total
Toney,JaRon	134	0	37	0	0	171
Tallent,Austin	25	0	0	0	0	25
Tyson,Taharin	15	0	0	0	0	15
Isom,Steven	0	0	0	0	12	12
Robinson, Daniel	0	0	0	0	1	1
TEAM	-3	0	0	0	0	-3
Totals	171	0	37	0	13	221

#### FIELD GOAL ATTEMPTS

KICKOFFS	No.	Yds	ΤВ	OB Avg.
Castro, Roberto	4	192	0	0 48.0

FUMBLES: Milan H.S.-Gilbert, Jobrons 2-1; Ryan, Zach 1-1. Alcoa H.S.-Tallent, Austin 1-1.

## **Drive Chart**

#### Drive Chart (Final) The Automated ScoreBook vs Alcoa H.S. (Dec 04, 2009 at Cookeville, Tenn.)

				Mila	лЦС					, 2009 а		oka
		Dr	rive St			VSA		e Ende		, 2009 c Consu		υκε
Team	Otr		Time			Spot	Time		Lost			R7
		-	12:00			-	09:53	Punt	2031	3-6	2:07	NL
			07:44				04:58	Punt		6-40	2:46	
			02:12		ماد		01:33		ception		0:39	
MILAN							00:02	Fumb			1:28	
MILAN							09:30	Punt	iic	5-14		
MILAN					,,,,	A11	03:15	Dowr	ne -	11-30		#
MILAN							00:04	Punt	13	31	1:33	717
MILAN					occion		12:00	Kicko	ff		0:00	
MILAN					2551011	A22	02:20	Fumb		0-0 15-67		
MILAN							10:09					
MILAN					.ff		01:01	Punt	ception	7-15	3:27	
					ession			Kicko	TT	0-0	0:00	
ALCOA							07:44	Punt		3-4	2:09	
ALCOA							02:12	Fumb			2:46	
										N 1-1	0:03	
ALCOA					bie			* TOUC	,HDOW		0:13	#
ALCOA							08:10	Punt		3-2	1:20	
ALCOA					15		01:37		solon	3-9	1:38	
ALCOA							00:00		ession	13	0:04	
ALCOA							08:51	Punt		5-18	3:09	
ALCOA							00:22	Punt		3-3	1:58	
					ception					N 12-71		#
ALCOA	4111	A35	01:01	1st	2nd	A37 <b>3rd</b>	00:00 4th	1st	of half 2nd	2-2	1:01	
Milan	цε			Qtr	Qtr	Qtr	Qtr	Half	Half	Total		
Time of			on (					15:47		27:58		
3rd Do	•				1/5	4/4	1/4	2/9	5/8	7/17		
Averag				M17	M46	M29	M11	M29	M23	M27		
					1/2		1/1	1/2	1/1	2/3		
	wir c		1 310113							2/5		
Ale==				1st	2nd	3rd	4th	1st	2nd	Total		
				Qtr	Otr	Qtr	Qtr	Half	Half	Total		
Time of	•				03:13					20:02		
3rd Do				0/1	0/2	0/2	1/1	0/3	1/3	1/6		
Averag				M38	A14	A30	A32	A41	A31	A37		
4th Do	wn C	onve	ISIONS	0/0	0/0	0/0	0/0	0/0	0/0	0/0		

Drive Chart	(By Quarter)					
Dr	rive Started		Drive	Ended	Consu	med
Team Qtr Spot	Time Obtained	Spot	Time	How Lost	PI-Yds	TOP RZ
ALCOA 1st A40	12:00 Possession	A40	12:00	Kickoff	0-0	0:00
MILAN 1st M30	12:00 Kickoff	M36	09:53	Punt	3-6	2:07
ALCOA 1st A28	09:53 Punt	A32	07:44	Punt	3-4	2:09
MILAN 1st M10	07:44 Punt	M50	04:58	Punt	6-40	2:46
ALCOA 1st A29	04:58 Punt	M05	02:12	Fumble	6-66	2:46 #
MILAN 1st M05	02:12 Fumble	M08	01:33	Interception	2-3	0:39
ALCOA 1st M01	01:33 Interception	M00	01:30 *	TOUCHDOWN	1-1	0:03 #
MILAN 1st M24	01:30 Kickoff	M20	00:02	Fumble	34	1:28
ALCOA 1st M05	00:02 Fumble	M00	11:49 *	TOUCHDOWN	2-5	0:13 #
MILAN 2nd M39	11:49 Kickoff	A47	09:30	Punt	5-14	2:19
ALCOA 2nd A20	09: 30 Punt	A22	08:10	Punt	3-2	1:20
MILAN 2nd A41	08:10 Punt	A11	03:15	Downs	11-30	4:55 #
ALCOA 2nd A11	03:15 Downs	A20	01:37	Punt	3-9	1:38
MILAN 2nd M41	01:37 Punt	M40	00:04	Punt	31	1:33
ALCOA 2nd A11	00:04 Punt	A08	00:00	Possession	13	0:04
MILAN 3rd M40	12:00 Possession	M40	12:00	Kickoff	0-0	0:00
ALCOA 3rd A38	12:00 Kickoff	M44	08:51	Punt	5-18	3:09
MILAN 3rd M11	08:51 Punt	A22	02:20	Fumble	15-67	6:31
ALCOA 3rd A22	02:20 Fumble	A25	00:22	Punt	3-3	1:58
MILAN 3rd M47	00:22 Punt	A40	10:09	Interception	6-13	2:13
ALCOA 4th A29	10:09 Interception	M00	04:28 *	TOUCHDOWN	12-71	5:41 #
MILAN 4th M11	04:28 Kickoff	M26	01:01	Punt	7-15	3:27
ALCOA 4th A35	01:01 Punt	A37	00:00	End of half	2-2	1:01

#### **Defensive Statistics**

		Defensive Statistics (Final) The Automated ScoreBook										
	N	lilan	H.S.				c 04, 200			eville, T	Гenn.)	
## Milan H.S.							Int-Yds B				-	
19 Williamson, Aver	• 9	4	13	•	1							
33 Bledsoe, Chris	3	3	6									
34 Nance, Rodney	3	3	6			1-0						
20 Milan, Trey	4	1	5									
67 Crudup,Quan	3	2	5	1.0/3								
4 Hood,Will	2		2									
24 Vandiver, Beau	2		2									
32 Adkisson, Tim	2		2									
12 Denton, Zach		2	2									
10 Ryan,Zach	1		1									
88 Coleman, Christi	1		1									
85 Scates,Lavincer	ı.	1	1									
3 Moody, Rick		1	1									
29 Gilbert, Jobrons		1	1	•			•					
## Alcoa H.S.	Sol	o Ast	t Total	I TFL/Yd	ls FF	FR-Yds	s Int-Yds	BrUp B	lkd S	ack/Yd	s QBH	
28 Herbert, Dee		76	5 13	в.							•	
89 Robinson, Tyler		65	5 11									
58 Kerr,Darwin		6 4	1 IC	).								
1 Warren, Darrell	:	3 4	17	1.0/1								
5 Robinson, Danie	-	4 2	2 6	1.0/5	1		1-1			1/5		
6 Robinson, Natha	n !	5	. 5	5 3.0/9	1	1-15				1/5	1	
16 Tallent, Austin		2 2	2 4	ŀ.				1				
99 McGlothin, Tyler		2 2	2 4	ŀ.								
4 Isom, Steven	:	3	. 3	в.			1-12	2				
15 Toney, JaRon		2 1	1 3	в.								
85 Henry, Jonivan		1	. 1				•					
95 Cooper, Joe		1	. 1			1-0		•				
2 Tyson, Taharin		1	. 1									

## **Participation Report**

#### Participation Report (Final) The Automated ScoreBook Milan H.S. vs Alcoa H.S. (Dec 04, 2009 at Cookeville, Tenn.)

**Milan H.S.**: 3-Moody,Rick, 4-Hood,Will, 5-Moore,Dominique, 10-Ryan,Zach, 12-Denton,Zach, 19-Williamson,Aver, 20-Milan,Trey, 24-Vandiver,Beau, 29-Gilbert,Jobrons, 32-Adkisson,Tim, 33-Bledsoe,Chris, 34-Nance,Rodney, 67-Crudup,Quan, 85-Scates,Lavincen, 88-Coleman,Christi.

**Alcoa H.S.**: 1-Warren, Darrell, 2-Tyson, Taharin, 4-Isom, Steven, 5-Robinson, Daniel, 6-Robinson, Nathan, 12-Koko, Ezekial, 15-Toney, JaRon, 16-Tallent, Austin, 28-Herbert, Dee, 49-Castro, Roberto, 58-Kerr, Darwin, 85-Henry, Jonivan, 89-Robinson, Tyler, 95-Cooper, Joe, 99-McGlothin, Tyler.

#### **Box Score**

Box Score (Final) Milan H.S. vs Alcoa H.S. (Dec 04, 2009 at Cookeville, Tenn.)

Score by Quarters 1 2 3 4 Score
Milan H.S 0 0 0 0 - 0 Record: (14-1) Alcoa H.S 7 7 0 7 - 21 Record: (15-0)
<b>Scoring Summary:</b> 1st 01:30 ALCOA - Toney,JaRon 1 yd run (Castro,Roberto kick), 1-1 0:03, MILAN 0 - ALCOA 7 2nd 11:49 ALCOA - Toney,JaRon 1 yd run (Castro,Roberto kick), 2-5 0:13, MILAN 0 - ALCOA 14 4th 04:28 ALCOA - Toney,JaRon 1 yd run (Castro,Roberto kick), 12-71 5:41, MILAN 0 - ALCOA 21
MILAN ALCOA FIRST DOWNS 11 9
RUSHES-YARDS (NET)
PASSING: Milan H.SRyan,Zach 7-15-2-100. Alcoa H.STallent,Austin 0-1-0-0. RECEIVING: Milan H.SMoore,Dominique 2-51; Adkisson,Tim 2-29;
Vandiver,Beau 1-14; Williamson,Aver 1-3; Gilbert,Jobrons 1-3. Alcoa H.S INTERCEPTIONS: Milan H.SNone. Alcoa H.SIsom,Steven 1-12; Robinson,Daniel 1-1.
FUMBLES: Milan H.SGilbert,Jobrons 2-1; Ryan,Zach 1-1. Alcoa H.STallent,Austin 1-1.
Stadium:Attendance: 0Kickoff time: 3:37 p.mEnd of Game: 5:43 p.mTotal elapsed time: 2:06Officials:Referee:Mike Hammontree; Umpire: Chris Holloway; Linesman: Randy Ingram;Line judge:Bradley Neas; Back judge: Nathan Davis; Field judge: ECO Ricky Fann;Scorer:Layman/Morris;Temperature:40Wind: NNW at 7
Offensive MVP: #15 JaRon Toney (Alcoa) Defensive MVP: #28 Dee Herbert (Alcoa)

Milan H.S. vs Alcoa H.S. (Dec 04, 2009 at Cookeville, Tenn.) SACKS (UA-A): Milan H.S.-None. Alcoa H.S.-Robinson, Nathan 1-0; Robinson, Daniel 1-0. TACKLES (UA-A): Milan H.S.-Williamson, Aver 9-4; Nance, Rodney 3-3; Bledsoe, Chris 3-3; Milan, Trey 4-1; Crudup, Quan 3-2; Vandiver, Beau 2-0; Adkisson, Tim 2-0; Hood, Will 2-0; Denton, Zach 0-2; Ryan, Zach 1-0; Coleman, Christi 1-0; Scates,Lavincen 0-1; Moody,Rick 0-1; Gilbert,Jobrons 0-1. Alcoa H.S.-Herbert, Dee 7-6; Robinson, Tyler 6-5; Kerr, Darwin 6-4; Warren, Darrell 3-4; Robinson, Daniel 4-2; Robinson, Nathan 5-0; McGlothin, Tyler 2-2; Tallent, Austin 2-2; Isom, Steven 3-0; Toney, JaRon 2-1; Henry, Jonivan 1-0; Cooper, Joe 1-0; Tyson, Taharin 1-0. Player participation: Milan H.S.: 3-Moody,Rick, 4-Hood,Will, 5-Moore,Dominique, 10-Ryan,Zach, 12-Denton,Zach, 19-Williamson, Aver, 20-Milan, Trey, 24-Vandiver, Beau, 29-Gilbert, Jobrons, 32-Adkisson, Tim, 33-Bledsoe, Chris, 34-Nance, Rodney, 67-Crudup, Quan, 85-Scates, Lavincen, 88-Coleman, Christi. Alcoa H.S.: 1-Warren, Darrell, 2-Tyson, Taharin, 4-Isom, Steven, 5-Robinson, Daniel, 6-Robinson, Nathan, 12-Koko,Ezekial, 15-Toney, JaRon, 16-Tallent, Austin, 28-Herbert, Dee, 49-Castro, Roberto, 58-Kerr, Darwin, 85-Henry,Jonivan, 89-Robinson,Tyler, 95-Cooper, Joe, 99-McGlothin, Tyler.

#### **Play-by-Play Summary**

#### 1st Quarter

Milan 1-10 at Milan40 Change of possession, ALCOA ball on ALCOA40, 1st and 10. Castro, Roberto kickoff 52 yards to the MILAN8, Adkisson, Tim return 22 yards to the MILAN30 (Henry, Jonivan). Milan 1-10 at Milan30 MILAN H.S. drive start at 12:00. Milan 1-10 at Milan30 Ryan, Zach pass complete to Williamson, Aver for 3 yards to the MILAN33 (Herbert, Dee). at Milan33 Gilbert, Jobrons rush for 5 yards to the MILAN38 (Warren, Darrell). Milan 2-7 Milan 3-2 at Milan38 Gilbert, Jobrons rush for loss of 2 yards to the MILAN36 (Robinson, Nathan). Milan 4-4 at Milan36 Moody, Rick punt 36 yards to the ALCOA28, downed. Drive: 3 plays, 6 yards, TOP 02:07 Alcoa 1-10 at Alcoa28 ALCOA H.S. drive start at 09:53. Alcoa 1-10 at Alcoa28 Tyson, Taharin rush for no gain to the ALCOA28 (Williamson, Aver; Bledsoe, Chris). Alcoa 2-10 at Alcoa28 Tallent, Austin rush for 1 yard to the ALCOA29 (Hood, Will). Alcoa 3-9 at Alcoa29 Toney, JaRon rush for 3 yards to the ALCOA32 (Williamson, Aver). Alcoa 4-6 at Alcoa32 Robinson, Tyler punt 58 yards to the MILAN10, downed. Drive: 3 plays, 4 yards, TOP 02:09 Milan 1-10 at Milan10 MILAN H.S. drive start at 07:44. Milan 1-10 at Milan10 Gilbert, Jobrons rush for no gain to the MILAN10 (Robinson, Tyler). Milan 2-10 at Milan10 PENALTY MILAN false start 5 yards to the MILAN5. Milan 2-15 at Milan05 Williamson, Aver rush for 4 yards to the MILAN9 (Kerr, Darwin). Milan 3-11 at Milan09 Ryan, Zach pass complete to Moore, Dominique for 37 yards to the MILAN46, 1ST DOWN MILAN, out-of-bounds (Isom, Steven). Milan 1-10 at Milan46 Gilbert, Jobrons rush for 4 yards to the 50 yardline (Robinson, Tyler; Kerr, Darwin). Milan 2-6 at Milan50 Gilbert, Jobrons rush for no gain to the 50 yardline (Kerr, Darwin). Milan 3-6 at Milan50 Ryan, Zach pass incomplete to Vandiver, Beau, QB hurry by Robinson, Nathan. Milan 4-6 at Milan50 Moody, Rick punt 21 yards to the ALCOA29, downed. Drive: 6 plays, 40 yards, TOP 02:46 Alcoa 1-10 at Alcoa29 ALCOA H.S. drive start at 04:58. Alcoa 1-10 at Alcoa29 Toney, JaRon rush for 20 yards to the ALCOA49, **1ST DOWN ALCOA** (Milan, Trey). Alcoa 1-10 at Alcoa49 Toney, JaRon rush for 18 yards to the MILAN33, 1ST DOWN ALCOA (Nance, Rodney). Alcoa 1-10 at Milan33 Toney, JaRon rush for 4 yards to the MILAN29 (Bledsoe, Chris). Alcoa 2-6 at Milan29 Tallent, Austin rush for 20 yards to the MILAN9, **1ST DOWN ALCOA** (Adkisson, Tim). Alcoa 1-G at Milan09 Toney, JaRon rush for 2 yards to the MILAN7 (Williamson, Aver). Alcoa 2-G at Milan07 Tallent, Austin rush for 2 yards to the MILAN5, fumble forced by Williamson, Aver, fumble by Tallent, Austin recovered by MILAN Nance, Rodney at MILAN5. Drive: 6 plays, 66 yards, TOP 02:46 Milan 1-10 at Milan05 MILAN H.S. drive start at 02:12. Milan 1-10 at Milan05 Williamson, Aver rush for 3 yards to the MILAN8 (Robinson, Tyler). Milan 2-7 at Milan08 Ryan, Zach pass intercepted by Isom, Steven at the MILAN13, Isom, Steven return 12 yards to the MILAN1 (Adkisson, Tim). Drive: 2 plays, 3 yards, TOP 00:39 Alcoa 1-G at Milan01 ALCOA H.S. drive start at 01:33. Alcoa 1-G at Milan01 Timeout Milan H.S., clock 01:33. Alcoa 1-G at Milan01 Toney, JaRon rush for 1 yard to the MILANO, TOUCHDOWN, clock 01:30. Castro, Roberto kick attempt good. Alcoa H.S. 7, Milan H.S. 0 Drive: 1 plays, 1 yards, TOP 00:03 Castro, Roberto kickoff 53 yards to the MILAN7, Milan, Trey return 17 yards to the MILAN24 (Robinson, Daniel). Milan 1-10 at Milan24 MILAN H.S. drive start at 01:30. Milan 1-10 at Milan24 Gilbert, Jobrons rush for 4 yards to the MILAN28 (Robinson, Nathan). Milan 2-6 at Milan28 Gilbert, Jobrons rush for 2 yards to the MILAN30 (Warren, Darrell; McGlothin, Tyler). Milan 3-4 at Milan30 Ryan, Zach sacked for loss of 5 yards to the MILAN25 (Robinson, Daniel), fumble by Ryan, Zach recovered by ALCOA Robinson, Nathan at MILAN20, Robinson, Nathan for 15 yards to the MILAN5 (Ryan, Zach). Drive: 3 plays, minus 4 yards, TOP 01:28 Alcoa 1-G at Milan05 ALCOA H.S. drive start at 00:02, ALCOA ball on MILAN5. Alcoa 1-G at Milan05 Toney, JaRon rush for 2 yards to the MILAN3 (Nance, Rodney). Drive: 1 plays, 2 yards, TOP 00:13

Alcoa H.S. 7, Milan H.S. 0

#### 2nd Quarter

Alcoa 2-G at Milan03 Start of 2nd quarter, clock 12:00.

- Alcoa 2-G at Milan03 Tallent, Austin pass incomplete to Robinson, Tyler, *PENALTY MILAN pass interference 2 yards to the MILAN1*, NO PLAY.
- Alcoa 2-G at Milan01 Toney, JaRon rush for 1 yard to the MILANO, TOUCHDOWN, clock 11:49.
  - Castro, Roberto kick attempt good.

#### Alcoa H.S. 14, Milan H.S. 0

- Drive: 2 plays, 5 yards, TOP 00:13
- Castro, Roberto kickoff 38 yards to the MILAN22, Nance, Rodney return 17 yards to the MILAN39
- (Tallent, Austin).
- Milan 1-10 at Milan39 MILAN H.S. drive start at 11:49.
- Milan 1-10 at Milan39 Gilbert, Jobrons rush for 7 yards to the MILAN46 (Kerr, Darwin).
- Milan 2-3 at Milan46 Gilbert, Jobrons rush for 8 yards to the ALCOA46, 1ST DOWN
- MILAN (Tallent, Austin; Herbert, Dee).
- Milan 1-10 at Alcoa46 Gilbert, Jobrons rush for 2 yards to the ALCOA44 (Robinson, Tyler; Kerr, Darwin).
- Milan 2-8 at Alcoa44 Gilbert, Jobrons rush for loss of 2 yards to the ALCOA46, fumble forced by Robinson, Nathan,
- fumble by Gilbert, Jobrons recovered by MILAN Ryan, Zach at ALCOA47.
- Milan 3-11 at Alcoa47 Ryan, Zach pass incomplete to Moore, Dominique (Isom, Steven).
- Milan 4-11 at Alcoa47 Moody, Rick punt 47 yards to the ALCOA0, touchback.
  - Drive: 5 plays, 14 yards, TOP 02:19
- Alcoa 1-10 at Alcoa20 ALCOA H.S. drive start at 09:30.
- Alcoa 1-10 at Alcoa20 Toney, JaRon rush for 2 yards to the ALCOA22 (Bledsoe, Chris; Crudup, Quan).
- Alcoa 2-8 at Alcoa22 Tallent, Austin pass incomplete to Robinson, Tyler.
- Alcoa 3-8 at Alcoa22 Tallent, Austin rush for no gain to the ALCOA22 (Crudup, Quan).
- Alcoa 4-8 at Alcoa22 Robinson, Tyler punt 19 yards to the ALCOA41, downed.
  - Drive: 3 plays, 2 yards, TOP 01:20
- Milan 1-10 at Alcoa41 MILAN H.S. drive start at 08:10.
- Milan 1-10 at Alcoa41 Gilbert, Jobrons rush for 4 yards to the ALCOA37 (Herbert, Dee).
- Milan 2-6 at Alcoa37 Williamson, Aver rush for 4 yards to the ALCOA33 (Herbert, Dee; Robinson, Tyler).
- Milan 3-2 at Alcoa33 Gilbert, Jobrons rush for 1 yard to the ALCOA32 (Warren, Darrell; Kerr, Darwin).
- Milan 4-1 at Alcoa32 Gilbert, Jobrons rush for 2 yards to the ALCOA30, 1ST DOWN
- **MILAN** (Tallent, Austin; Robinson, Daniel).
- Milan 1-10 at Alcoa30 Gilbert, Jobrons rush for loss of 1 yard to the ALCOA31 (Warren, Darrell).
- Milan 2-11 at Alcoa31 Gilbert, Jobrons rush for 1 yard to the ALCOA30 (Toney, JaRon).
- Milan 3-10 at Alcoa30 Ryan, Zach pass complete to Vandiver, Beau for 14 yards to the ALCOA16, **1ST DOWN MILAN** (Isom, Steven).
- Milan 1-10 at Alcoa16 Gilbert, Jobrons rush for 3 yards to the ALCOA13 (Robinson, Tyler).
- Milan 2-7 at Alcoa13 Gilbert, Jobrons rush for no gain to the ALCOA13 (Kerr, Darwin).
- Milan 3-7 at Alcoa13 Nance, Rodney rush for 2 yards to the ALCOA11 (Herbert, Dee).
- Milan 4-5 at Alcoa11 Timeout Milan H.S., clock 03:20.
- Milan 4-5 at Alcoa11 Ryan, Zach pass incomplete to Moore, Dominique.
- Drive: 11 plays, 30 yards, TOP 04:55
- Alcoa 1-10 at Alcoa11 ALCOA H.S. drive start at 03:15.
- Alcoa 1-10 at Alcoa11 Toney, JaRon rush for 2 yards to the ALCOA13 (Williamson, Aver).
- Alcoa 2-8 at Alcoa13 Toney, JaRon rush for 5 yards to the ALCOA18 (Williamson, Aver).
- Alcoa 3-3 at Alcoa18 Tallent, Austin rush for 2 yards to the ALCOA20 (Williamson, Aver; Nance, Rodney).
- Alcoa 4-1 at Alcoa20 Timeout Alcoa H.S., clock 01:37.
- Alcoa 4-1 at Alcoa20 Timeout Milan H.S., clock 01:37.
- Alcoa 4-1 at Alcoa20 Timeout Alcoa H.S., clock 01:37.
- Alcoa 4-1 at Alcoa20 Robinson, Tyler punt 39 yards to the MILAN41, downed. Drive: 3 plays, 9 yards, TOP 01:38
- Milan 1-10 at Milan41 MILAN H.S. drive start at 01:37.
- Milan 1-10 at Milan41 Ryan, Zach sacked for loss of 5 yards to the MILAN36 (Robinson, Nathan).
- Milan 2-15 at Milan36 Williamson, Aver rush for 4 yards to the MILAN40 (Robinson, Tyler).
- Milan 3-11 at Milan40 Ryan, Zach pass incomplete to Vandiver, Beau.
- Milan 4-11 at Milan40 Moody, Rick punt 49 yards to the ALCOA11, downed.
- Drive: 3 plays, minus 1 yards, TOP 01:33
- Alcoa 1-10 at Alcoa11 ALCOA H.S. drive start at 00:04.
- Alcoa 1-10 at Alcoa11 TEAM rush for loss of 3 yards to the ALCOA8.
  - Drive: 1 plays, minus 3 yards, TOP 00:04
    - Alcoa H.S. 14, Milan H.S. 0

#### **3rd Quarter**

Alcoa 2-13 at Alcoa08 Start of 3rd quarter, clock 12:00.

Alcoa 2-13 at Alcoa08 Change of possession, MILAN ball on MILAN40, 1st and 10.

- Drive: 1 plays, minus 3 yards, TOP 00:04
- Milan 1-10 at Milan40 MILAN H.S. drive start at 12:00.

Moody,Rick kickoff 59 yards to the ALCOA1, Toney,JaRon return 37 yards to the ALCOA38 (Moody,Rick;Nance,Rodney).

Alcoa 1-10 at Alcoa38 ALCOA H.S. drive start at 12:00.

Alcoa 1-10 at Alcoa38 Toney, JaRon rush for 5 yards to the ALCOA43 (Bledsoe, Chris).

- Alcoa 2-5 at Alcoa43 Tyson, Taharin rush for 7 yards to the 50 yardline, **1ST DOWN ALCOA** (Vandiver, Beau).
- Alcoa 1-10 at Alcoa50 Toney, JaRon rush for 1 yard to the MILAN49 (Williamson, Aver).
- Alcoa 2-9 at Milan49 Toney, JaRon rush for 4 yards to the MILAN45 (Coleman, Christi).
- Alcoa 3-5 at Milan45 Toney, JaRon rush for 1 yard to the MILAN44 (Bledsoe, Chris).
- Alcoa 4-4 at Milan44 Robinson, Tyler punt 33 yards to the MILAN11, downed.
- Drive: 5 plays, 18 yards, TOP 03:09
- Milan 1-10 at Milan11 MILAN H.S. drive start at 08:51.

Milan 1-10 at Milan11 Gilbert, Jobrons rush for no gain to the MILAN11 (Kerr, Darwin).

Milan 2-10 at Milan11 Ryan, Zach pass complete to Adkisson, Tim for 11 yards to the MILAN22, **1ST DOWN MILAN** (Toney, JaRon).

Milan 1-10 at Milan22 Gilbert, Jobrons rush for 6 yards to the MILAN28 (Kerr, Darwin; Herbert, Dee).

Milan 2-4 at Milan28 Gilbert, Jobrons rush for 2 yards to the MILAN30 (Robinson, Tyler).

Milan 3-2 at Milan30 Williamson, Aver rush for 3 yards to the MILAN33, 1ST DOWN MILAN (Robinson, Nathan).

Milan 1-10 at Milan33 Adkisson, Tim rush for 2 yards to the MILAN35 (Herbert, Dee; Toney, JaRon).

Milan 2-8 at Milan35 Gilbert, Jobrons rush for no gain to the MILAN35 (Robinson, Tyler).

# Milan 3-8 at Milan35 Ryan, Zach pass complete to Adkisson, Tim for 18 yards to the ALCOA47, **1ST DOWN MILAN** (Tallent, Austin).

Milan 1-10 at Alcoa47 Williamson, Aver rush for 1 yard to the ALCOA46 (Herbert, Dee; Robinson, Tyler).

Milan 2-9 at Alcoa46 Ryan, Zach pass incomplete to Vandiver, Beau (Isom, Steven).

Milan 3-9 at Alcoa46 Ryan, Zach pass complete to Moore, Dominique for 14 yards to the ALCOA32, **1ST DOWN MILAN** (Isom, Steven).

Milan 1-10 at Alcoa32 Gilbert, Jobrons rush for 3 yards to the ALCOA29 (Herbert, Dee; Warren, Darrell).

Milan 2-7 at Alcoa29 Gilbert, Jobrons rush for 5 yards to the ALCOA24 (Herbert, Dee).

Milan 3-2 at Alcoa24 Gilbert, Jobrons rush for 3 yards to the ALCOA21, 1ST DOWN MILAN (Tyson, Taharin).

Milan 1-10 at Alcoa21 Gilbert, Jobrons rush for loss of 3 yards to the ALCOA24, fumble by Gilbert, Jobrons recovered by ALCOA Cooper, Joe at ALCOA22.

Drive: 15 plays, 67 yards, TOP 06:31

Alcoa 1-10 at Alcoa22 ALCOA H.S. drive start at 02:20.

Alcoa 1-10 at Alcoa22 Tyson, Taharin rush for 2 yards to the ALCOA24 (Hood, Will).

Alcoa 2-8 at Alcoa24 Toney, JaRon rush for loss of 3 yards to the ALCOA21 (Crudup, Quan), *PENALTY ALCOA holding declined*.

Alcoa 3-11 at Alcoa21 Toney, JaRon rush for 4 yards to the ALCOA25 (Nance, Rodney; Denton, Zach).

Alcoa 4-7 at Alcoa25 Robinson, Tyler punt 28 yards to the MILAN47, downed.

Drive: 3 plays, 3 yards, TOP 01:58

Milan 1-10 at Milan47 MILAN H.S. drive start at 00:22.

Milan 1-10 at Milan47 Gilbert, Jobrons rush for 6 yards to the ALCOA47 (Warren, Darrell).

Drive: 1 plays, 6 yards, TOP 02:13

Alcoa H.S. 14, Milan H.S. 0

#### 4th Quarter

Milan 2-4 at Alcoa47 Start of 4th guarter, clock 12:00. Milan 2-4 at Alcoa47 Gilbert, Jobrons rush for 2 yards to the ALCOA45 (McGlothin, Tyler; Warren, Darrell). Milan 3-2 at Alcoa45 Gilbert, Jobrons rush for 4 yards to the ALCOA41, **1ST DOWN MILAN** (Herbert, Dee). Milan 1-10 at Alcoa41 Gilbert, Jobrons rush for no gain to the ALCOA41 (Robinson, Daniel; Robinson, Tyler). Milan 2-10 at Alcoa41 Ryan, Zach rush for 1 yard to the ALCOA40 (McGlothin, Tyler). Milan 3-9 at Alcoa40 Timeout Milan H.S., clock 10:14. Milan 3-9 at Alcoa40 Ryan, Zach pass intercepted by Robinson, Daniel at the ALCOA28, Robinson, Daniel return 1 yards to the ALCOA29. Drive: 6 plays, 13 yards, TOP 02:13 Alcoa 1-10 at Alcoa29 ALCOA H.S. drive start at 10:09. Alcoa 1-10 at Alcoa29 Toney, JaRon rush for 4 yards to the ALCOA33 (Vandiver, Beau). Alcoa 2-6 at Alcoa33 Toney, JaRon rush for 10 yards to the ALCOA43, **1ST DOWN ALCOA** (Milan, Trey). Alcoa 1-10 at Alcoa43 Tyson, Taharin rush for no gain to the ALCOA43 (Crudup, Quan). Alcoa 2-10 at Alcoa43 Toney, JaRon rush for 16 yards to the MILAN41, **1ST DOWN ALCOA**, out-of-bounds (Milan, Trey). Alcoa 1-10 at Milan41 Tyson, Taharin rush for 2 yards to the MILAN39 (Williamson, Aver). Alcoa 2-8 at Milan39 Toney, JaRon rush for 5 yards to the MILAN34, out-of-bounds (Williamson, Aver), PENALTY MILAN face mask 5 yards to the MILAN29, 1ST DOWN ALCOA. Alcoa 1-10 at Milan29 1st and 10. Alcoa 1-10 at Milan29 Toney, JaRon rush for 14 yards to the MILAN15, **1ST DOWN ALCOA** (Milan, Trey). Alcoa 1-10 at Milan15 Timeout Milan H.S., clock 07:13. Alcoa 1-10 at Milan15 Tyson, Taharin rush for 4 yards to the MILAN11 (Gilbert, Jobrons; Williamson, Aver). Alcoa 2-6 at Milan11 Toney, JaRon rush for 5 yards to the MILAN6 (Williamson, Aver; Milan, Trey). at Milan06 Toney, JaRon rush for 3 yards to the MILAN3, **1ST DOWN ALCOA** (Williamson, Aver). Alcoa 3-1 Alcoa 1-G at Milan03 Toney, JaRon rush for 2 yards to the MILAN1 (Nance, Rodney). Alcoa 2-G at Milan01 Toney, JaRon rush for 1 yard to the MILANO, TOUCHDOWN, clock 04:28. Castro, Roberto kick attempt good. Alcoa H.S. 21, Milan H.S. 0 Drive: 12 plays, 71 yards, TOP 05:41 Castro, Roberto kickoff 49 yards to the MILAN11, Nance, Rodney return 0 yards to the MILAN11 (Cooper, Joe). Milan 1-10 at Milan11 MILAN H.S. drive start at 04:28. Milan 1-10 at Milan11 Gilbert, Jobrons rush for 2 yards to the MILAN13 (Herbert, Dee). Milan 2-8 at Milan13 Ryan, Zach pass complete to Gilbert, Jobrons for 3 yards to the MILAN16 (Robinson, Daniel). Milan 3-5 at Milan16 Gilbert, Jobrons rush for 4 yards to the MILAN20 (Kerr, Darwin). Milan 4-1 at Milan20 Gilbert, Jobrons rush for 3 yards to the MILAN23, **1ST DOWN MILAN** (Herbert, Dee). Milan 1-10 at Milan23 Gilbert, Jobrons rush for 3 yards to the MILAN26 (McGlothin, Tyler). Milan 2-7 at Milan26 Ryan, Zach pass incomplete to Moore, Dominique (Tallent, Austin). Milan 3-7 at Milan26 Adkisson, Tim rush for no gain to the MILAN26 (Robinson, Daniel). Milan 4-7 at Milan26 Timeout Milan H.S., clock 01:11. Milan 4-7 at Milan26 Moody, Rick punt 39 yards to the ALCOA35, downed. Drive: 7 plays, 15 yards, TOP 03:27 Alcoa 1-10 at Alcoa35 ALCOA H.S. drive start at 01:01. Alcoa 1-10 at Alcoa35 Toney, JaRon rush for 2 yards to the ALCOA37 (Denton, Zach; Bledsoe, Chris). Alcoa 2-8 at Alcoa37 Timeout Alcoa H.S., clock 00:37. Alcoa 2-8 at Alcoa37 Koko, Ezekial rush for no gain to the ALCOA37 (Scates, Lavincen; Crudup, Quan). Alcoa 3-8 at Alcoa37 End of game, clock 00:00. Drive: 2 plays, 2 yards, TOP 01:01 FINAL SCORE Alcoa H.S. 21, Milan H.S. 0

## 2008 Class 2A Football Playoffs

November 7 - December 5, 2008





			9	Scoring Su	ımn	nary	1			
			Sco	oring Summ	nary	(Fina	al)			
				008 Blue Ci		•	•			
			Alcoa vs Milan	(Dec 5, 200	)8 at	t Mur	free	sboro, T	N)	
				ba (14-1) vs.		•				
	[	Date: D	ec 5, 2008 • Site: N	lurfreesboro	ΤN	<ul> <li>Sta</li> </ul>	adium	n: Floyd	<ul> <li>Atter</li> </ul>	ndance:
			Score by Qu	arters 1	2	3	4	Score		
			Alcoa	7	6	15	0	28		
			Milan	0	0	7	7	14		
sco	RING	SUMMA	RY							ALCOA -MILAN
1st	00:05	ALCOA	Robinson, Tyler 3 yd	pass from Tor	ney, J	laron	(Thon	npson, Sa	m kick)	
				•	2		-	yards, TC	•	7 - 0
2nd	00:26	ALCOA	James, Chase 1 yd ru	in (Thompson				-		
2110	00.20	/LOON	sumos, onaso i gune					, vards, TC	DP 5.18	13 - 0
3rd	10.21		James, Chase 79 yd j	ount return (T						10 0
ord	10.21	NEOON	Sumes, onuse // yu		oney	, 50101	11031	''		21 - 0
	06.32	ΜΠΔΝ	Coleman, C. 30 yd bl	ocked nunt re	turn	(Mood	ly Ric	rk kick)		21 0
	00.52		coleman, e. se ya si		turri	(10000	iy, itic	SK KICK)		21 - 7
	01.22		Toney, Jaron 7 yd rui	n (Thompson	Sam	kick)				21 7
	01.23	ALCOA	Toney, Jaron 7 yu ru	r (mompson,	Jam		10 16	s yards, TC	סס בי סר	28 - 7
1+b	04.00		Colomon Justin 2 vd	rup (Maadu			/5, 40	yarus, ro	JF 5.09	20 - 7
411	04:08	WILAN	Coleman, Justin 2 yd	run (woody, i	RICK	-			2 2 4 4	20 14
								8 yards, TC	)P 3: 11	28 - 14
			e: 7:07 PM • End of Gam							<b>D</b> 1
			ilip Freels • Umpire: Joh							
			k judge: John Ward • Fie e: 30 • Wind: WNW at 2			• 0.02	Score	er: Layman	/WOTTIS	•
			IVP: #15 - Jaron Toney, A		u					
			/IVP: #19 - Avery Willian							
			-							

#### **Team Statistics**

# Team Statistics (Final)2008 Blue Cross BowlAlcoa vs Milan (Dec 5, 2008 at Murfreesboro, TN)Team TotalsALCOAFIRST DOWNS136

FIRST DOWNS	13	6
Rushing	10	6
Passing	1	0
Penalty	2	0
NET YARDS RUSHING	154	131
Rushing Attempts	54	28
Average Per Rush	2.9	4.7
Rushing Touchdowns	2	1
Yards Gained Rushing	185	143
Yards Lost Rushing	31	12
NET YARDS PASSING	18	4
Completions-Attempts-Int	3-6-0	2-11-2
Average Per Attempt	3.0	0.4
Average Per Completion	6.0	2.0
Passing Touchdowns	1	0
TOTAL OFFENSE YARDS	172	135
Total offense plays	60	39
Average Gain Per Play	2.9	3.5
Fumbles: Number-Lost	0-0	1-1
Penalties: Number-Yards	6-60	5-37
PUNTS-YARDS	5-146	5-161
Average Yards Per Punt	29.2	32.2
Net Yards Per Punt	20.2	16.6
Inside 20	1	0
50+ Yards	0	0
Touchbacks	0	0
Fair catch	1	0
KICKOFFS-YARDS	5-210	2-83
Average Yards Per Kickoff	42.0	41.5
Net Yards Per Kickoff	35.2	36.0
Touchbacks	1	0
Punt returns: Number-Yards-TD	2-78-1	3-45-1
Average Per Return	39.0	15.0
Kickoff returns: Number-Yds-TD	1-11-0	2-14-0
Average Per Return	11.0	7.0
Interceptions: Number-Yds-TD	2-0-0	0-0-0
Fumble Returns: Number-Yds-TD	1-3-0	0-0-0
Miscellaneous Yards	0	0
Possession Time	31:27	16:33
1st Quarter	9:51	2:09
2nd Quarter	7:33	4:27
3rd Quarter	8:32	3:28
4th Quarter	5:31	6:29
Third-Down Conversions	7 of 15	1 of 8
Fourth-Down Conversions	3 of 4	1 of 1
Red-Zone Scores-Chances	3-3	1-1
Sacks By: Number-Yards	1-5	3-18
PAT Kicks	2-3	2-2
Field Goals	0-0	0-0

#### **Individual Statistics**

#### **Individual Statistics (Final)** 2008 Blue Cross Bowl Alcoa vs Milan (Dec 5, 2008 at Murfreesboro, TN)

		Α	lcoa	a				•		•
RUSHING	No.	Gain	Lo	oss	Ne	et	TD	Lg	Avg.	
Toney, Jaron	25	106		2	10	)4	1	13	4.2	
Tyson, Taharin	10	41		4	3	37	0	12	3.7	
Foster, Cameron	9	14		5		9	0	9	1.0	
Thompson, Sam	1	7		0		7	0	7	7.0	
James, Chase	8	17		18	-	-1	1	8	-0.1	
TEAM	1	0	)	2	-	-2	0	0	-2.0	
Totals	54	185		31	15	64	2	13	2.9	
PASSING C	mp-A	tt-In	t Y	ˈds	TC		Long	g Sa	ack	
James, Chase	2-5	6-0		15	C	)	10	)	3	
Toney, Jaron	1-1	-0		3	1	I	3	3	0	
Totals	3-6	0-0		18	1	I	10	)	3	
RECEIVING	No.	Yds	TD	Lç	3					
Robinson, Tyler	2	13	1	1(	C					
Thompson, Sam	1	5	0	Ę	5					
Totals	3	18	1	1(	C					
PUNTING	No.	Yds	Av	gl	Lon	g	In2	от	в	
Thompson, Sam	4	146	36.	5	4	17		1	0	
TEAM	1	0	0.	0		0		0	0	
Totals	5	146	29.	2	4	17		1	0	
	Р	unts		K	lick	of	fs	In	nterce	pt
ALL RETURNS	No	Yds	Lg	No	Y	ds	Lg	No	Yds	Lg
Thompson, Sam	0	0	0	0		0	0	1	0	0
Foster, Cameron	0	0	0	1		11	11	0	0	0
Cline, Daniel	1	1	3	0		0	0	0	0	0
Toney, Jalik	0	0	0	0		0	0	1	0	0
James, Chase	1	77	79	0		0	0	0	0	0
Totals	2	78	79	1		11	11	2	0	0
ALL PURPOSE	Rus	h Rc	vК	R	PR	I	RT	otal		
Toney, Jaron	10	4	0	0	0		0	104		
James, Chase	-	1 (	0	0	77		0	76		
Tyson, Taharin	3	7 (	0	0	0		0	37		
Foster, Cameron		9 (	0 1	1	0		0	20		
Robinson, Tyler		0 1	3	0	0		0	13		
Thompson, Sam		7	5	0	0		0	12		
Cline, Daniel		0	0	0	1		0	1		
TEAM	-	2 (	0	0	0		0	-2		
Totals	15	4 1	8 1	1	78		0	261		
FIELD GOAL AT	ТЕМР	TS								

KICKOFFS	No.	Yds	ΤВ	ΟВ	Avg.
Thompson, Sam	5	210	1	0	42.0

FUMBLES: Alcoa-None. Milan-Williams, J.W. 1-1.

0 00 110			Mil	an						
RUSHING	No	. Ga	in	Los	s	Ne	t 1	٢D	Lg	Avg
Williamson, A.	!	5	64		0	6	4	0	25	12.8
Coleman, Justin	1	1	55		5	5	C	1	8	4.5
Williams, J.W.	:	3	15		4	1	1	0	13	3.7
Gilbert, J.	(	6	6		3		3	0	2	0.5
Bledsoe, Chris	:	2	3		0		3	0	3	1.5
Moore, Dominic		1	0		0	(	C	0	0	0.0
Totals	28	8 1	43	1	2	13	1	1	25	4.7
PASSING	Cm	p-At	t-Ir	nt `	۲d	ls T	D	Lo	ng	Sack
Coleman, Justin		2-11	-2			4	0		3	1
Totals		2-11	-2			4	0		3	1
RECEIVING	No.	Yds	TC	) L	g					
Williams, J.W.	2	4	(		3					
Totals	2	4	(	)	3					
		_		_			_		_	
	No.		_	-	Lo	-	In		_	
Postoak, Luke	5	161	32			42		0		
Totals	5	161	32	.2		42		0	0 0	)
		Punts			Vi.	cko	FFc		In	terce
ALL RETURNS								a		Yds
Williams, J.W.	0	0	<b>-9</b>		1	1 <b>u</b> a 3	_	3	0	0
Adkisson, Tim	2	7	9		0	0		0	0	0
Coleman, C.	1	, 38	30		0	0		0	0	0
Peoples, T.	0	0	0		1	11		1	0	0
Totals	3	45	30		2	14		' 1	0	0
- otalonn	•									
			50		-		• 1		0	Ū
ALL PURPOSE	Ru	sh R							-	J
ALL PURPOSE Williamson, A.		<b>sh R</b> 64			F				-	J
			cv	KR	F	PR	IR		otal	J
Williamson, A.		64	<b>cv</b>	<b>KR</b> 0	F	<b>PR</b> 0	<b>IR</b> 0		otal 64	J
Williamson, A. Coleman, Justin		64 50	с <b>v</b> 0	<b>KR</b> 0 0	F	<b>PR</b> 0	IR 0 0		<b>otal</b> 64 50	J
Williamson, A. Coleman, Justin Coleman, C.		64 50 0	0 0 0	<b>KR</b> 0 0	F	<b>PR</b> 0 0 38	IR 0 0 0		<b>otal</b> 64 50 38	J
Williamson, A. Coleman, Justin Coleman, C. Williams, J.W.		64 50 0 11	0 0 0 4	<b>KR</b> 0 0 3	F	<b>PR</b> 0 0 38 0	IR 0 0 0		<b>otal</b> 64 50 38 18	J
Williamson, A. Coleman, Justin Coleman, C. Williams, J.W. Peoples, T.		64 50 0 11 0	0 0 0 4 0	<b>KR</b> 0 0 3 11	F	<b>PR</b> 0 0 38 0 0	IR 0 0 0 0		otal 64 50 38 18 11	J

#### Totals... 131 4 14 45 0 194

#### FIELD GOAL ATTEMPTS

KICKOFFS	No.	Yds	ΤВ	ΟВ	Avg.
Moody, Rick	2	83	0	1	41.5

#### **Drive Chart**

#### Drive Chart (Final) 2008 Blue Cross Bowl Alcoa vs Milan (Dec 5, 2008 at Murfreesboro, TN)

						5, 200				5010,			
			ive Sta						Ended		Consu		
Team		-		Obtain	ed		Tim		How Lo	ost	PI-Yds		RZ
ALCOA	1st	A29		Kickoff		A33	08:2		Punt		6-4	3:38	
ALCOA		A48	06:18			M00	00:0		TOUCH	DOWN		6:13	#
ALCOA	2nd	A45	08:52	Punt		A35	06:3		Punt		310	2:15	
ALCOA	2nd	M47	05:44	Fumble		M00	00:2	6 *	TOUCH	DOWN	11-47	5:18	#
ALCOA	3rd	A40	12:00	Possess	ion	A40	12:0	0	Kickoff		0-0	0:00	
ALCOA	3rd	A21	10:21	Punt		A21	10:2	1 *	TOUCH	DOWN	0-0	0:00	
ALCOA	3rd	A38	09:24	Punt		A38	06:3	2	Punt		5-0	2:52	
ALCOA	3rd	M46	06:32	Kickoff		M00	01:2	3 *	TOUCH	DOWN	9-46	5:09	#
ALCOA	3rd	M42	00:31	Intercep	otion	M41	11:0	7	Punt		3-1	1:24	
ALCOA	4th	M36	09:34	Punt		M32	07:1	9	Downs		4-4	2:15	
ALCOA	4th	A20	04:08	Kickoff		A23	03:0	3	Punt		3-3	1:05	
ALCOA	4th	A19	01:18	Interce	otion	A29	00:00	0	End of l	half	3-10	1:18	
MILAN	1st	M40	12:00	Possess	ion	M40	12:0	0	Kickoff		0-0	0:00	
MILAN	1st	M18	08:22	Punt		M21	06:1	8	Punt		3-3	2:04	
MILAN	1st	M27	00:05	Kickoff		M31	08:5	2	Punt		7-4	3:13	
MILAN	2nd	M31	06:37	Punt		M47	05:4	4	Fumble		2-16	0:53	
MILAN	2nd	M26	00:26	Kickoff		M30	00:00	0	End of l	nalf	1-4	0:26	
MILAN	3rd	M36	12:00	Kickoff		M39	10:2	1	Punt		3-3	1:39	
MILAN	3rd	M20	10:21	Kickoff		M20	09:2	4	Punt		3-0	0:57	
MILAN	3rd	A30	06:32	Punt		A30	06:3	2 *	тоисн	DOWN	0-0	0:00	
MILAN	3rd	M20	01:23	Kickoff		M28	00:3	1	Interce	ption	2-8	0:52	
MILAN	4th	M17	11:07	Punt		M11	09:3	4	Punt		36	1:33	
MILAN	4th	M32	07:19	Downs		A00	04:0	8 *	тоисн	DOWN	8-68	3:11	#
MILAN	4th	M45	03:03	Punt		A35	01:1	8	Interce	ption	7-20	1:45	
				1st	2nd	d 3	rd	4th	1	st	2nd		
Alco	а			Qtr	Qtr		٥tr	Qtr			Half	Total	
Time	e of po	ossessi	on	09:51	07:3			05:3				31:27	
		Conve		3/5	2/4	2	/3	0/3	5/	/9	2/6	7/15	
Aver	age fi	ield po	sition	A38	A49	) A	50	A34	A	43	A42	A42	
		Conve		1/1	1/1	1	/1	0/1	2/	/2	1/2	3/4	
				1st	2nd	d 3	rd	4th	1	st	2nd		
Mila	n			Qtr	Qtr		٥tr	Qtr			Half	Total	
		ossessi	on	02:09	04:2			06:2			)9:57	16:33	
	-	Conve		0/1	0/2		/2	1/3	0,		1/5	1/8	
		ield po		M22	M28		25	M31			M28	M27	
		Conve		0/0	1/1		/0	0/0			0/0	1/1	
							-		.,				

				Drive Cha	art (l	By Qu	ıa	rter)			
		Dr	ive Sta	rted		Driv	e E	Ended	Consu	med	
Team	Qtr	Spot	Time	Obtained	Spot	Time		How Lost	PI-Yds	ТОР	RZ
MILAN	1st	M40	12:00	Possession	M40	12:00		Kickoff	0-0	0:00	
ALCOA	1st	A29	12:00	Kickoff	A33	08:22		Punt	6-4	3:38	
MILAN	1st	M18	08:22	Punt	M21	06:18		Punt	3-3	2:04	
ALCOA	1st	A48	06:18	Punt	M00	00:05	*	TOUCHDOWN	13-52	6:13	#
MILAN	1st	M27	00:05	Kickoff	M31	08:52		Punt	7-4	3:13	
ALCOA	2nd	A45	08:52	Punt	A35	06:37		Punt	310	2:15	
MILAN	2nd	M31	06:37	Punt	M47	05:44		Fumble	2-16	0:53	
ALCOA	2nd	M47	05:44	Fumble	M00	00:26	*	TOUCHDOWN	11-47	5:18	#
MILAN	2nd	M26	00:26	Kickoff	M30	00:00		End of half	1-4	0:26	
ALCOA	3rd	A40	12:00	Possession	A40	12:00		Kickoff	0-0	0:00	
MILAN	3rd	M36	12:00	Kickoff	M39	10:21		Punt	3-3	1:39	
ALCOA	3rd	A21	10:21	Punt	A21	10:21	*	TOUCHDOWN	0-0	0:00	
MILAN	3rd	M20	10:21	Kickoff	M20	09:24		Punt	3-0	0:57	
ALCOA	3rd	A38	09:24	Punt	A38	06:32		Punt	5-0	2:52	
MILAN	3rd	A30	06:32	Punt	A30	06:32	*	TOUCHDOWN	0-0	0:00	
ALCOA	3rd	M46	06:32	Kickoff	M00	01:23	*	TOUCHDOWN	9-46	5:09	#
MILAN	3rd	M20	01:23	Kickoff	M28	00:31		Interception	2-8	0:52	
ALCOA	3rd	M42	00:31	Interception	M41	11:07		Punt	3-1	1:24	
MILAN	4th	M17	11:07	Punt	M11	09:34		Punt	36	1:33	
ALCOA	4th	M36	09:34	Punt	M32	07:19		Downs	4-4	2:15	
MILAN	4th	M32	07:19	Downs	A00	04:08	*	TOUCHDOWN	8-68	3:11	#
ALCOA	4th	A20	04:08	Kickoff	A23	03:03		Punt	3-3	1:05	
MILAN	4th	M45	03:03	Punt	A35	01:18		Interception	7-20	1:45	
ALCOA	4th	A19	01:18	Interception	A29	00:00		End of half	3-10	1:18	

#### **Defensive Statistics**

#### Defensive Statistics (Final) 2008 Blue Cross Bowl Alcoa vs Milan (Dec 5, 2008 at Murfreesboro, TN)

					<b>x</b> ====					-		
##	Alcoa	Solo	Ast	Total	TFL/Yds	FF	FR-Yds	Int-Yds	BrUp	Blkd	Sack/Yds	QBH
89	Robinson, Tyler	3	5	8	0.5/3				•		0.5/3	
16	Talent, Austin	5	1	6					1			
28	Herbert, D.	4	2	6	1.5/5							
90	Womac, Adriane	3	1	4	1.0/1							
54	Miles, Connor	1	3	4								
52	Hickman, Jeff		4	4	•		•	•				
3	Thompson, Sam		3	3				1-0				
15	Toney, Jaron	2		2		1						
63	Burchfield, Jon	1	1	2								
58	Kerr, Darwin		2	2								
45	Hodge, Jesse		2	2	1.0/3						0.5/2	
9	Toney, Jalik	1		1			1-3	1-0	1			
2	Tyson, Taharin		1	1								
47	Coffin, Georgio		1	1								
8	James, Chase	•	•	•			•		1			•
8 ##	James, Chase Milan	Solo	Ast	Total	TFL/Yds	FF	· FR-Yds	Int-Yds	1 BrUp	Blkd	Sack/Yds	QBH
		<b>Solo</b> 14	<b>Ast</b> 8	<b>Total</b> 22	<b>TFL/Yds</b> 2.5/10	FF	FR-Yds	Int-Yds	1 BrUp	Blkd	<b>Sack/Yds</b> 1.0/7	QBH
##	<b>Milan</b> Williamson, A.					FF	FR-Yds	Int-Yds	1 BrUp	Blkd		QBH
## 19	<b>Milan</b> Williamson, A. Gilbert, J.	14	8	22	2.5/10	FF	FR-Yds	Int-Yds	1 BrUp	<b>Bikd</b> 1	1.0/7	QBH
## 19 29	<b>Milan</b> Williamson, A. Gilbert, J. Coleman, C.	14 3	8 7	22 10	2.5/10 1.0/4	FF	FR-Yds	Int-Yds	1 BrUp		1.0/7 0.5/4	QBH
## 19 29 88	<b>Milan</b> Williamson, A. Gilbert, J. Coleman, C.	14 3 3	8 7 4	22 10 7	2.5/10 1.0/4 3.0/9	FF	FR-Yds	Int-Yds	1 BrUp 1		1.0/7 0.5/4	QBH
## 19 29 88 73	Milan Williamson, A. Gilbert, J. Coleman, C. Rogers, Cody Peoples, T.	14 3 3 3	8 7 4 4	22 10 7 7	2.5/10 1.0/4 3.0/9	FF	FR-Yds	Int-Yds	· · ·		1.0/7 0.5/4	QBH
## 19 29 88 73 4	Milan Williamson, A. Gilbert, J. Coleman, C. Rogers, Cody Peoples, T. Wilson, Ty	14 3 3 3 4	8 7 4 4 2	22 10 7 7 6	2.5/10 1.0/4 3.0/9 1.0/2	FF	FR-Yds	Int-Yds	· · ·		1.0/7 0.5/4	OBH
## 19 29 88 73 4 58	Milan Williamson, A. Gilbert, J. Coleman, C. Rogers, Cody Peoples, T. Wilson, Ty	14 3 3 3 4 2	8 7 4 4 2 3	22 10 7 6 5	2.5/10 1.0/4 3.0/9 1.0/2	FF	FR-Yds	Int-Yds	· · ·		1.0/7 0.5/4	OBH
## 19 29 88 73 4 58 32	Milan Williamson, A. Gilbert, J. Coleman, C. Rogers, Cody Peoples, T. Wilson, Ty Adkisson, Tim Hart, Hakim	14 3 3 4 2 2	8 7 4 2 3 3	22 10 7 6 5 5	2.5/10 1.0/4 3.0/9 1.0/2	FF	FR-Yds	Int-Yds	· · ·		1.0/7 0.5/4	QBH
## 19 29 88 73 4 58 32 25	Milan Williamson, A. Gilbert, J. Coleman, C. Rogers, Cody Peoples, T. Wilson, Ty Adkisson, Tim Hart, Hakim Milan, Trey	14 3 3 4 2 2 2	8 7 4 2 3 3 2	22 10 7 6 5 5 4	2.5/10 1.0/4 3.0/9 1.0/2		FR-Yds	Int-Yds	· · ·		1.0/7 0.5/4	QBH
## 19 29 88 73 4 58 32 25 20	Milan Williamson, A. Gilbert, J. Coleman, C. Rogers, Cody Peoples, T. Wilson, Ty Adkisson, Tim Hart, Hakim Milan, Trey Wise, Matt	14 3 3 4 2 2 2 1	8 7 4 2 3 3 2 1	22 10 7 6 5 5 4 2	2.5/10 1.0/4 3.0/9 1.0/2 0.5/1	FF	FR-Yds	Int-Yds	· · ·		1.0/7 0.5/4	OBH
## 19 29 88 73 4 58 32 25 20 64	Milan Williamson, A. Gilbert, J. Coleman, C. Rogers, Cody Peoples, T. Wilson, Ty Adkisson, Tim Hart, Hakim Milan, Trey Wise, Matt Bledsoe, Chris	14 3 3 4 2 2 2 1	8 7 4 2 3 3 2 1 1	22 10 7 6 5 5 4 2 2	2.5/10 1.0/4 3.0/9 1.0/2 0.5/1 1.5/2	FF	FR-Yds	Int-Yds	· · ·		1.0/7 0.5/4	OBH
## 19 29 88 73 4 58 32 25 20 64 38	Milan Williamson, A. Gilbert, J. Coleman, C. Rogers, Cody Peoples, T. Wilson, Ty Adkisson, Tim Hart, Hakim Milan, Trey Wise, Matt Bledsoe, Chris	14 3 3 4 2 2 2 1 1	8 7 4 2 3 3 2 1 1	22 10 7 6 5 5 4 2 2 2	2.5/10 1.0/4 3.0/9 1.0/2 0.5/1 1.5/2	FF	FR-Yds	Int-Yds	· · ·		1.0/7 0.5/4	QBH

#### **Participation Report**

## Participation Report (Final) 2008 Blue Cross Bowl

#### Alcoa vs Milan (Dec 5, 2008 at Murfreesboro, TN)

Alcoa: 2-Tyson, Taharin, 3-Thompson, Sam, 8-James, Chase, 9-Toney, Jalik, 15-Toney, Jaron, 16-Talent, Austin, 23-Cline, Daniel, 28-Herbert, D., 36-Foster, Cameron, 45-Hodge, Jesse, 47-Coffin, Georgio, 52-Hickman, Jeff, 54-Miles, Connor, 58-Kerr, Darwin, 63-Burchfield, Jon, 88-Roy, John, 89-Robinson, Tyler, 90-Womac, Adriane.

**Milan**: 3-Moody, Rick, 4-Peoples, T., 5-Moore, Dominic, 7-Williams, J.W., 16-Coleman, Justin, 17-Postoak, Luke, 19-Williamson, A., 20-Milan, Trey, 24-Vandiver, Beau, 25-Hart, Hakim, 27-Anderson, Clay, 29-Gilbert, J., 32-Adkisson, Tim, 38-Bledsoe, Chris, 58-Wilson, Ty, 64-Wise, Matt, 73-Rogers, Cody, 88-Coleman, C..

#### **Box Score**

Box Score (Final) Alcoa vs Milan (Dec 5, 2008 at Murfreesboro, TN)

Score by Quarters 1 2 3 4 Score
Alcoa       7       6       15       0       -       28       Record: (14-1)         Milan       0       0       7       7       -       14       Record: (14-1)
<pre>Scoring Summary: lst 00:05 ALCOA - Robinson, Tyler 3 yd pass from Toney, Jaron (Thompson, Sam kick), 13-52 6:13, ALCOA 7 - MILAN 0 2nd 00:26 ALCOA - James, Chase 1 yd run (Thompson, Sam kick failed), 11-47 5:18, ALCOA 13 - MILAN 0 3rd 10:21 ALCOA - James, Chase 79 yd punt return (Toney, Jaron rush), , ALCOA 21 - MILAN 0 06:32 MILAN - Coleman, C. 30 yd blocked punt return (Moody, Rick kick), , ALCOA 21 - MILAN 7 01:23 ALCOA - Toney, Jaron 7 yd run (Thompson, Sam kick), 9-46 5:09, ALCOA 28 - MILAN 7 4th 04:08 MILAN - Coleman, Justin 2 yd run (Moody, Rick kick), 8-68 3:11, ALCOA 28 - MILAN 14</pre>
ALCOA       MILAN         FIRST DOWNS       13       6         RUSHES-YARDS (NET)       54-154       28-131         PASSING YDS (NET)       18       4
Passes Att-Comp-Int       6-3-0       11-2-2         TOTAL OFFENSE PLAYS-YARDS       60-172       39-135         Fumble Returns-Yards       1-3       0-0         Punt Returns-Yards       2-78       3-45         Kickoff Returns-Yards       1-11       2-14         Interception Returns-Yards       2-0       0-0         Punts (Number-Avg)       5-29.2       5-32.2         Fumbles-Lost       0-0       1-1         Penalties-Yards       0-0       1-1         Possession Time       0-0       1-1         Penalties-Yards       0-0       1-1         Possession Time
9-9; Thompson, Sam 1-7; James, Chase 8-minus 1; TEAM 1-minus 2. Milan-Williamson, A. 5-64; Coleman, Justin 11-50; Williams, J.W. 3-11; Bledsoe, Chris 2-3; Gilbert, J. 6-3; Moore, Dominic 1-0. PASSING: Alcoa-James, Chase 2-5-0-15; Toney, Jaron 1-1-0-3.
Milan-Coleman, Justin 2-11-2-4.
<b>RECEIVING:</b> Alcoa-Robinson, Tyler 2-13; Thompson, Sam 1-5. Milan-Williams, J.W. 2-4.
<b>INTERCEPTIONS:</b> Alcoa-Thompson, Sam 1-0; Toney, Jalik 1-0. Milan-None.
FUMBLES: Alcoa-None. Milan-Williams, J.W. 1-1.
Stadium: FloydAttendance: 0Kickoff time: 7:07 PMEnd of Game: 9:36 PMTotal elapsed time: 2:29Officials: Referee: Philip Freels; Umpire: Johnny Kidd; Linesman: G. Householder;Line judge: Rend Hall; Back judge: John Ward; Field judge: J. Johnson ECO;Scorer: Layman/Morris;Temperature: 30Wind: WNW at 2
Offensive MVP: #15 - Jaron Toney, Alcoa Defensive MVP: #19 - Avery Williamson, Milan
Alcoa vs Milan (Dec 5, 2008 at Murfreesboro, TN)

**SACKS (UA-A):** Alcoa-Hodge, Jesse 0-1; Robinson, Tyler 0-1. Milan-Coleman, C. 1-1; Gilbert, J. 0-1; Williamson, A. 1-0.

**TACKLES (UA-A):** Alcoa-Robinson, Tyler 3-5; Talent, Austin 5-1; Herbert, D. 4-2; Womac, Adriane 3-1; Miles, Connor 1-3; Hickman, Jeff 0-4; Thompson, Sam 0-3; Toney, Jaron 2-0; Burchfield, Jon 1-1; Kerr, Darwin 0-2; Hodge, Jesse 0-2; Toney, Jalik 1-0; Tyson, Taharin 0-1; Coffin, Georgio 0-1. Milan-Williamson, A. 14-8; Gilbert, J. 3-7; Coleman, C. 3-4; Rogers, Cody 3-4; Peoples, T. 4-2; Wilson, Ty 2-3; Adkisson, Tim 2-3; Hart, Hakim 2-2; Wise, Matt 1-1; Milan, Trey 1-1; Bledsoe, Chris 0-2; Postoak, Luke 1-0; Anderson, Clay 1-0; Vandiver, Beau 0-1.

#### Player participation:

Alcoa: 2-Tyson, Taharin, 3-Thompson, Sam, 8-James, Chase, 9-Toney, Jalik, 15-Toney, Jaron, 16-Talent, Austin, 23-Cline, Daniel,
28-Herbert, D., 36-Foster, Cameron, 45-Hodge, Jesse, 47-Coffin, Georgio, 52-Hickman, Jeff, 54-Miles, Connor, 58-Kerr, Darwin,
63-Burchfield, Jon, 88-Roy, John, 89-Robinson, Tyler, 90-Womac, Adriane.
Milan: 3-Moody, Rick, 4-Peoples, T., 5-Moore, Dominic, 7-Williams, J.W., 16-Coleman, Justin, 17-Postoak, Luke, 19-Williamson, A.,
20-Milan, Trey, 24-Vandiver, Beau, 25-Hart, Hakim, 27-Anderson, Clay, 29-Gilbert, J., 32-Adkisson, Tim, 38-Bledsoe, Chris,

58-Wilson, Ty, 64-Wise, Matt, 73-Rogers, Cody, 88-Coleman, C..

### Play-by-Play Summary

### Play-by-Play Summary 2008 Blue Cross Bowl Alcoa vs Milan (Dec 5, 2008 at Murfreesboro, TN) 1st Quarter

Alcoa 1-10 at Alcoa40 Change of possession, MILAN ball on MILAN40, 1st and 10. Moody, Rick kickoff 42 yards to the ALCOA18, Foster, Cameron return 11 yards to the ALCOA29 (Vandiver, Beau; Hart, Hakim). Alcoa 1-10 at Alcoa29 ALCOA drive start at 12:00. Alcoa 1-10 at Alcoa29 Tyson, Taharin rush for 3 yards to the ALCOA32 (Gilbert, J.). Alcoa 2-7 at Alcoa32 Toney, Jaron rush for 6 yards to the ALCOA38 (Adkisson, Tim; Rogers, Cody). Alcoa 3-1 at Alcoa38 Toney, Jaron rush for 3 yards to the ALCOA41, **1ST DOWN ALCOA** (Peoples, T.; Williamson, A.). Alcoa 1-10 at Alcoa41 James, Chase sacked for loss of 7 yards to the ALCOA34 (Gilbert, J.; Coleman, C.). Alcoa 2-17 at Alcoa34 Toney, Jaron rush for loss of 1 yard to the ALCOA33 (Rogers, Cody; Gilbert, J.). Alcoa 3-18 at Alcoa33 James, Chase pass incomplete to Thompson, Sam (Peoples, T.). Alcoa 4-18 at Alcoa33 Thompson, Sam punt 47 yards to the MILAN20, Adkisson, Tim return -2 yards to the MILAN18 (Toney, Jalik). Drive: 6 plays, 4 yards, TOP 03:38 Milan 1-10 at Milan18 MILAN drive start at 08:22. Milan 1-10 at Milan18 Coleman, Justin rush for 4 yards to the MILAN22 (Womac, Adriane; Miles, Connor). Milan 2-6 at Milan22 Williams, J.W. rush for loss of 4 yards to the MILAN18 (Herbert, D.). Milan 3-10 at Milan18 Coleman, Justin pass complete to Williams, J.W. for 3 yards to the MILAN21 (Robinson, Tyler). Milan 4-7 at Milan21 Postoak, Luke punt 31 yards to the ALCOA48, downed. Drive: 3 plays, 3 yards, TOP 02:04 Alcoa 1-10 at Alcoa48 ALCOA drive start at 06:18. Alcoa 1-10 at Alcoa48 James, Chase rush for 2 yards to the 50 yardline (Coleman, C.). Alcoa 2-8 at Alcoa50 Tyson, Taharin rush for 7 yards to the MILAN43 (Rogers, Cody). Alcoa 3-1 at Milan43 Toney, Jaron rush for 1 yard to the MILAN42, **1ST DOWN ALCOA** (Rogers, Cody). Alcoa 1-10 at Milan42 Tyson, Taharin rush for 9 yards to the MILAN33 (Adkisson, Tim; Rogers, Cody). Alcoa 2-1 at Milan33 Toney, Jaron rush for 13 yards to the MILAN20, **1ST DOWN ALCOA** (Peoples, T.). Alcoa 1-10 at Milan20 Toney, Jaron rush for 9 yards to the MILAN11 (Peoples, T.). Alcoa 2-1 at Milan11 Tyson, Taharin rush for loss of 2 yards to the MILAN13 (Williamson, A.). Alcoa 3-3 at Milan13 James, Chase rush for 4 yards to the MILAN9, **1ST DOWN ALCOA** (Williamson, A.). Alcoa 1-G at Milan09 Toney, Jaron rush for 4 yards to the MILAN5 (Gilbert, J.; Williamson, A.). Alcoa 2-G at Milan05 Toney, Jaron rush for loss of 1 yard to the MILAN6 (Wilson, Ty; Wise, Matt), PENALTY MILAN face mask 3 yards to the MILAN3. Alcoa 2-G at Milan03 2nd and 3. Alcoa 2-G at Milan03 Toney, Jaron rush for no gain to the MILAN3 (Gilbert, J.; Williamson, A.). Alcoa 3-G at Milan03 Toney, Jaron rush for no gain to the MILAN3 (Williamson, A.). Alcoa 4-G at Milan03 Toney, Jaron pass complete to Robinson, Tyler for 3 yards to the MILANO, TOUCHDOWN, clock 00:05. Thompson, Sam kick attempt good. Alcoa 7, Milan 0 Drive: 13 plays, 52 yards, TOP 06:13 Thompson, Sam kickoff 33 yards to the MILAN27, fair catch by Ryan, Zach. Milan 1-10 at Milan27 MILAN drive start at 00:05. Milan 1-10 at Milan27 Gilbert, J. rush for 2 yards to the MILAN29 (Herbert, D.). Drive: 1 plays, 2 yards, TOP 03:13

Alcoa 7, Milan 0

### 2nd Quarter

Milan 2-8 at Milan29 Start of 2nd guarter, clock 12:00. Milan 2-8 at Milan29 Coleman, Justin pass incomplete to Vandiver, Beau (James, Chase). Milan 3-8 at Milan29 Coleman, Justin rush for 7 yards to the MILAN36 (Miles, Connor; Herbert, D.). Milan 4-1 at Milan36 Coleman, Justin rush for 4 yards to the MILAN40, **1ST DOWN MILAN** (Robinson, Tyler). Milan 1-10 at Milan40 Moore, Dominic rush for no gain to the MILAN40 (Thompson, Sam; Miles, Connor). Milan 2-10 at Milan40 Coleman, Justin pass complete to Williams, J.W. for 1 yard to the MILAN41 (Thompson, Sam; Talent, Austin). Milan 3-9 at Milan41 Coleman, Justin pass incomplete to Moore, Dominic, PENALTY MILAN intentional grounding 10 yards to the MILAN31. Milan 4-19 at Milan31 Postoak, Luke punt 24 yards to the ALCOA45, downed. Drive: 7 plays, 4 yards, TOP 03:13 Alcoa 1-10 at Alcoa45 ALCOA drive start at 08:52. Alcoa 1-10 at Alcoa45 James, Chase sacked for loss of 4 yards to the ALCOA41 (Coleman, C.). Alcoa 2-14 at Alcoa41 Tyson, Taharin rush for 1 yard to the ALCOA42 (Williamson, A.). Alcoa 3-13 at Alcoa42 James, Chase sacked for loss of 7 yards to the ALCOA35 (Williamson, A.). Alcoa 4-20 at Alcoa35 Thompson, Sam punt 34 yards to the MILAN31, downed. Drive: 3 plays, minus 10 yards, TOP 02:15 Milan 1-10 at Milan31 MILAN drive start at 06:37. Milan 1-10 at Milan31 Gilbert, J. rush for 1 yard to the MILAN32 (Womac, Adriane). Milan 2-9 at Milan32 Williams, J.W. rush for 13 yards to the MILAN45, fumble forced by Toney, Jaron, fumble by Williams, J.W. recovered by ALCOA Toney, Jalik at MILAN47, Toney, Jalik for 3 yards to the MILAN44 (Anderson, Clay). Drive: 2 plays, 16 yards, TOP 00:53 Alcoa 1-10 at Milan44 ALCOA drive start at 05:44. Alcoa 1-10 at Milan44 Foster, Cameron rush for loss of 1 yard to the MILAN45 (Bledsoe, Chris; Coleman, C.). Alcoa 2-11 at Milan45 Thompson, Sam rush for 7 yards to the MILAN38 (Bledsoe, Chris; Peoples, T.). Alcoa 3-4 at Milan38 Toney, Jaron rush for 8 yards to the MILAN30, **1ST DOWN ALCOA** (Adkisson, Tim; Williamson, A.). Alcoa 1-10 at Milan30 Toney, Jaron rush for 3 yards to the MILAN27 (Wilson, Ty; Williamson, A.). Alcoa 2-7 at Milan27 James, Chase pass incomplete to Robinson, Tyler. Alcoa 3-7 at Milan27 Timeout Alcoa, clock 03:10. Alcoa 3-7 at Milan27 Toney, Jaron rush for 3 yards to the MILAN24 (Coleman, C.). Alcoa 4-4 at Milan24 James, Chase pass complete to Thompson, Sam for 5 yards to the MILAN19, **1ST DOWN** ALCOA (Williamson, A.). Alcoa 1-10 at Milan19 Toney, Jaron rush for 4 yards to the MILAN15 (Postoak, Luke), PENALTY ALCOA holding 10 yards to the MILAN25. Alcoa 1-16 at Milan25 1st and 16. Alcoa 1-16 at Milan25 James, Chase pass incomplete to Robinson, Tyler (Williams, J.W.), PENALTY MILAN pass interference 13 yards to the MILAN12, **1ST DOWN ALCOA**, NO PLAY. Alcoa 1-10 at Milan12 James, Chase pass incomplete to Robinson, Tyler (Vandiver, Beau), PENALTY MILAN pass interference 6 yards to the MILAN6, **1ST DOWN ALCOA**, NO PLAY. Alcoa 1-G at Milan06 Timeout Milan, clock 01:35. Alcoa 1-G at Milan06 Toney, Jaron rush for 5 yards to the MILAN1 (Wilson, Ty). Alcoa 2-G at Milan01 Toney, Jaron rush for no gain to the MILAN1 (Gilbert, J.; Williamson, A.). Alcoa 3-G at Milan01 James, Chase rush for 1 yard to the MILANO, TOUCHDOWN, clock 00:26. Thompson, Sam kick attempt failed. Alcoa 13, Milan 0 Drive: 11 plays, 44 yards, TOP 05:18 Thompson, Sam kickoff 34 yards to the MILAN26, fair catch by Ryan, Zach. Milan 1-10 at Milan26 MILAN drive start at 00:26. Milan 1-10 at Milan26 Timeout Alcoa, clock 00:26. Milan 1-10 at Milan26 Williamson, A. rush for 4 yards to the MILAN30 (Hickman, Jeff; Robinson, Tyler). Milan 2-6 at Milan30 End of half, clock 00:00.

Drive: 1 plays, 4 yards, TOP 00:26

Alcoa 13, Milan 0

### 3rd Quarter

Milan 2-6 at Milan30 Start of 3rd quarter, clock 12:00.

- Milan 2-6 at Milan30 Change of possession, ALCOA ball on ALCOA40, 1st and 10.
  - Drive: 1 plays, 4 yards, TOP 00:26

Alcoa 1-10 at Alcoa40 ALCOA drive start at 12:00.

Thompson, Sam kickoff 27 yards to the MILAN33, Williams, J.W. return 3 yards to the MILAN36

(Toney, Jaron).

Milan 1-10 at Milan36 MILAN drive start at 12:00.

Milan 1-10 at Milan36 Gilbert, J. rush for 1 yard to the MILAN37 (Herbert, D.).

Milan 2-9 at Milan37 Gilbert, J. rush for 2 yards to the MILAN39 (Robinson, Tyler; Hickman, Jeff).

Milan 3-7 at Milan39 Coleman, Justin pass incomplete to Williamson, A.

Milan 4-7 at Milan39 Postoak, Luke punt 38 yards to the ALCOA23, Cline, Daniel return -2 yards to the ALCOA21,

James, Chase for 79 yards to the MILANO, TOUCHDOWN, clock 10:21.

Drive: 3 plays, 3 yards, TOP 01:39

Toney, Jaron rush attempt good.

#### Alcoa 21, Milan 0

Thompson, Sam kickoff 60 yards to the MILANO, touchback.

Milan 1-10 at Milan20 MILAN drive start at 10:21.

Milan 1-10 at Milan20 Williams, J.W. rush for no gain to the MILAN20 (Thompson, Sam; Hickman, Jeff).

Milan 2-10 at Milan20 Coleman, Justin pass incomplete to Williams, J.W..

Milan 3-10 at Milan20 Coleman, Justin pass incomplete to Vandiver, Beau.

Milan 4-10 at Milan20 Postoak, Luke punt 42 yards to the ALCOA38, downed.

Drive: 3 plays, 0 yards, TOP 00:57

Alcoa 1-10 at Alcoa38 ALCOA drive start at 09:24.

Alcoa 1-10 at Alcoa38 James, Chase rush for 8 yards to the ALCOA46 (Williamson, A.).

Alcoa 2-2 at Alcoa46 Foster, Cameron rush for no gain to the ALCOA46 (Williamson, A.).

Alcoa 3-2 at Alcoa46 Toney, Jaron rush for 11 yards to the MILAN43, **1ST DOWN ALCOA** (Peoples, T.).

Alcoa 1-10 at Milan43 Timeout Milan, clock 07:57.

Alcoa 1-10 at Milan43 James, Chase rush for 2 yards to the MILAN41 (Gilbert, J.), *PENALTY ALCOA holding 10 yards to the ALCOA49*.

Alcoa 1-18 at Alcoa49 1st and 18.

Alcoa 1-18 at Alcoa49 James, Chase pass incomplete to Thompson, Sam, *PENALTY ALCOA pass interference 15 yards to the ALCOA34*, NO PLAY.

Alcoa 2-33 at Alcoa34 Toney, Jaron rush for 4 yards to the ALCOA38 (Milan, Trey; Gilbert, J.).

Alcoa 3-29 at Alcoa38 Thompson, Sam punt BLOCKED, recovered by MILAN Coleman, C. at ALCOA30, Coleman, C. for 30 yards to the ALCOA0, TOUCHDOWN, clock 06:32 (blocked by Coleman, C.).

Drive: 5 plays, 0 yards, TOP 02:52

Milan 1-G at Alcoa03 MILAN drive start at 06:32.

Moody, Rick kick attempt good.

#### Alcoa 21, Milan 7

Moody, Rick kickoff 6 yards to the MILAN46, on-side kick, recovered by ALCOA on MILAN46.

Alcoa 1-10 at Milan46 ALCOA drive start at 06:32.

Alcoa 1-10 at Milan46 Toney, Jaron rush for 9 yards to the MILAN37 (Williamson, A.).

Alcoa 2-1 at Milan37 Tyson, Taharin rush for 12 yards to the MILAN25, **1ST DOWN ALCOA** (Gilbert, J.).

Alcoa 1-10 at Milan25 Foster, Cameron rush for no gain to the MILAN25 (Williamson, A.).

Alcoa 2-10 at Milan25 Foster, Cameron rush for loss of 2 yards to the MILAN27 (Wise, Matt).

Alcoa 3-12 at Milan27 James, Chase pass complete to Robinson, Tyler for 10 yards to the MILAN17 (Adkisson, Tim).

Alcoa 4-2 at Milan17 Toney, Jaron rush for 4 yards to the MILAN13, **1ST DOWN ALCOA** (Williamson, A.).

Alcoa 1-10 at Milan13 Tyson, Taharin rush for 3 yards to the MILAN10 (Williamson, A.; Hart, Hakim).

Alcoa 2-7 at Milan10 Toney, Jaron rush for 3 yards to the MILAN7 (Milan, Trey).

Alcoa 3-4 at Milan07 Toney, Jaron rush for 7 yards to the MILANO, **1ST DOWN ALCOA**, TOUCHDOWN, clock 01:23.

Thompson, Sam kick attempt good.

#### Alcoa 28, Milan 7

Thompson, Sam kickoff 46 yards to the MILAN14, out-of-bounds, PENALTY ALCOA illegal

procedure 5 yards to the ALCOA35, NO PLAY. Drive: 9 plays, 46 yards, TOP 05:09

Thompson, Sam kickoff 56 yards to the MILAN9, Peoples, T. return 11 yards to the MILAN20

(Talent, Austin).

Milan 1-10 at Milan20 MILAN drive start at 01:23.

Milan 1-10 at Milan20 Coleman, Justin rush for 8 yards to the MILAN28 (Talent, Austin).

Milan 2-2 at Milan28 Coleman, Justin pass intercepted by Toney, Jalik at the MILAN42, Toney, Jalik return 0 yards to the MILAN42. Drive: 2 plays, 8 yards, TOP 00:52

Alcoa 1-10 at Milan42 ALCOA drive start at 00:31.

Alcoa 1-10 at Milan42 Tyson, Taharin rush for loss of 2 yards to the MILAN44 (Coleman, C.; Rogers, Cody).

Drive: 1 plays, minus 2 yards, TOP 01:24

Alcoa 28, Milan 7

### 4th Quarter

Alcoa 2-12 at Milan44 Start of 4th guarter, clock 12:00. Alcoa 2-12 at Milan44 Foster, Cameron rush for 3 yards to the MILAN41 (Wilson, Ty; Gilbert, J.). Alcoa 3-9 at Milan41 James, Chase pass incomplete to Thompson, Sam. Alcoa 4-9 at Milan41 Thompson, Sam punt 33 yards to the MILAN8, Adkisson, Tim return 9 yards to the MILAN17 (Tyson, Taharin; Coffin, Georgio). Drive: 3 plays, 1 yards, TOP 01:24 Milan 1-10 at Milan17 MILAN drive start at 11:07. Milan 1-10 at Milan17 Coleman, Justin sacked for loss of 5 yards to the MILAN12 (Robinson, Tyler; Hodge, Jesse). Milan 2-15 at Milan12 Gilbert, J. rush for loss of 1 yard to the MILAN11 (Womac, Adriane). Milan 3-16 at Milan11 Coleman, Justin pass incomplete to Moore, Dominic (Talent, Austin). Milan 4-16 at Milan11 Postoak, Luke punt 26 yards to the MILAN37, James, Chase return -2 yards to the MILAN39, Cline, Daniel for 3 yards to the MILAN36 (Williamson, A.). Drive: 3 plays, minus 6 yards, TOP 01:33 Alcoa 1-10 at Milan36 ALCOA drive start at 09:34, ALCOA ball on MILAN36. Alcoa 1-10 at Milan36 Tyson, Taharin rush for 4 yards to the MILAN32 (Hart, Hakim). Alcoa 2-6 at Milan32 Foster, Cameron rush for 2 yards to the MILAN30 (Rogers, Cody). Alcoa 3-4 at Milan30 Foster, Cameron rush for no gain to the MILAN30 (Wilson, Ty). Alcoa 4-4 at Milan30 Foster, Cameron rush for loss of 2 yards to the MILAN32 (Williamson, A.; Coleman, C.). Drive: 4 plays, 4 yards, TOP 02:15 Milan 1-10 at Milan32 MILAN drive start at 07:19. Milan 1-10 at Milan32 Gilbert, J. rush for loss of 2 yards to the MILAN30 (Hodge, Jesse; Herbert, D.). Milan 2-12 at Milan30 Williamson, A. rush for 25 yards to the ALCOA45, **1ST DOWN MILAN** (Talent, Austin). Milan 1-10 at Alcoa45 Coleman, Justin rush for 6 yards to the ALCOA39 (Miles, Connor). Milan 2-4 at Alcoa39 Williamson, A. rush for 23 yards to the ALCOA16, **1ST DOWN MILAN** (Talent, Austin). Milan 1-10 at Alcoa16 Coleman, Justin rush for 8 yards to the ALCOA8 (Talent, Austin). Milan 2-2 at Alcoa08 Bledsoe, Chris rush for 3 yards to the ALCOA5, **1ST DOWN MILAN** (Burchfield, Jon). Milan 1-G at Alcoa05 Coleman, Justin rush for 3 yards to the ALCOA2 (Robinson, Tyler; Burchfield, Jon). Milan 2-G at Alcoa02 Coleman, Justin rush for 2 yards to the ALCOA0, TOUCHDOWN, clock 04:08. Moody, Rick kick attempt good, PENALTY ALCOA personal foul 15 yards to the ALCOA45. Alcoa 28, Milan 14 Milan 1-G at Alcoa45 1st and 10. Drive: 8 plays, 68 yards, TOP 03:11 Moody, Rick kickoff 41 yards to the ALCOA4, out-of-bounds, ALCOA ball on ALCOA20. Alcoa 1-10 at Alcoa20 ALCOA drive start at 04:08. Alcoa 1-10 at Alcoa20 Toney, Jaron rush for 3 yards to the ALCOA23 (Williamson, A.). Alcoa 2-7 at Alcoa23 Tyson, Taharin rush for 2 yards to the ALCOA25 (Williamson, A.). Alcoa 3-5 at Alcoa25 Timeout Milan, clock 03:18. Alcoa 3-5 at Alcoa25 Toney, Jaron rush for 3 yards to the ALCOA28 (Hart, Hakim). at Alcoa28 PENALTY ALCOA false start 5 yards to the ALCOA23. Alcoa 4-2 Alcoa 4-7 at Alcoa23 Thompson, Sam punt 32 yards to the MILAN45, fair catch by Adkisson, Tim. Drive: 3 plays, 3 yards, TOP 01:05 Milan 1-10 at Milan45 MILAN drive start at 03:03. Milan 1-10 at Milan45 Williamson, A. rush for 11 yards to the ALCOA44, **1ST DOWN MILAN** (Robinson, Tyler). Milan 1-10 at Alcoa44 Coleman, Justin rush for 8 yards to the ALCOA36 (Womac, Adriane). Milan 2-2 at Alcoa36 Williamson, A. rush for 1 yard to the ALCOA35 (Kerr, Darwin; Hickman, Jeff). at Alcoa35 Coleman, Justin rush for 5 yards to the ALCOA30, **1ST DOWN MILAN** (Herbert, D.). Milan 3-1 Milan 1-10 at Alcoa30 PENALTY MILAN IS 5 yards to the ALCOA35. Milan 1-15 at Alcoa35 Bledsoe, Chris rush for no gain to the ALCOA35 (Kerr, Darwin; Robinson, Tyler). Milan 2-15 at Alcoa35 Coleman, Justin pass incomplete to Vandiver, Beau (Toney, Jalik), PENALTY MILAN ineligible downfield on pass declined. Milan 3-15 at Alcoa35 Coleman, Justin pass intercepted by Thompson, Sam at the ALCOA19, Thompson, Sam return 0 yards to the ALCOA19. Drive: 7 plays, 20 yards, TOP 01:45 Alcoa 1-10 at Alcoa19 ALCOA drive start at 01:18. Alcoa 1-10 at Alcoa19 Toney, Jaron rush for 3 yards to the ALCOA22 (Adkisson, Tim). Alcoa 2-7 at Alcoa22 Foster, Cameron rush for 9 yards to the ALCOA31, 1ST DOWN ALCOA (Peoples, T.). Alcoa 1-10 at Alcoa31 TEAM rush for loss of 2 yards to the ALCOA29. Alcoa 2-12 at Alcoa29 End of game, clock 00:00. Drive: 3 plays, 10 yards, TOP 01:18 FINAL SCORE Alcoa 28, Milan 14

# Play Breakdown Summary

# Play Breakdown Summary (Final) Alcoa vs Milan (Dec 5, 2008 at Murfreesboro, TN)

Alcod V3 Mildi	(Dec 5, 2008 at Multileesbord, Thy
Alcoa	Milan
Down RUN PASS Total	Down RUN PASS Total
OVERALL 51 9 60	OVERALL
1ST DOWN 19 2 21	1ST DOWN 15 1 16
2ND DOWN-SHORT 6 0 6	
2ND DOWN-SHORT6062ND DOWN-MIDDLE202	2ND DOWN-SHORT3142ND DOWN-MIDDLE202
2ND DOWN-LONG 11 1 12	2ND DOWN-LONG 4 4 8
3RD DOWN-SHORT 4 0 4	3RD DOWN-SHORT 1 0 1
3RD DOWN-SHORT4043RD DOWN-MIDDLE5053RD DOWN-LONG246	3RD DOWN-MIDDLE 0 0 0
3RD DOWN-LONG 2 4 6	3RD DOWN-LONG 1 6 7
4TH DOWN	
41H DOWN 2 2 4	4TH DOWN 1 0 1
Alcoa	Milan
Formation RUN PASS Total	Formation RUN PASS Total
Alcoa (Sorted by Play type)	
1ST DOWN RUN (19 RUN, 2 PASS)	1ST DOWN PASS
1-10 A20 #15 3 [ ]	1-10 A45 #8 to # SACK [ ]
1-10 M19 #15 4 [ ]	1-10 A41 #8 to # SACK [ ]
1-10 M30 #15 3 [ ]	
1-10 M20 #15 9 [ ]	
1-9 M09 #15 4 [ ]	
1-10 M46 #15 9 [ ]	
1-10 A19 #15 3 [ ]	
1-6 M06 #15 5 [ ]	
1-10 M42 #2 -2 [ ]	
1-10 A29 #2 3 [ ]	
1-10 M42 #2 9 [ ]	
1-10 M36 #2 4 [ ]	
1-10 M13 #2 3 [ ]	
1-10 M44 #36 -1 [ ]	
1-10 M25 #36 0 [ ]	
1-10 A48 #8 2 [ ]	
1-10 M43 #8 2 [ ]	
1-10 A38 #8 8 [ ]	
1-10 A31 #TM -2 [ ]	
2ND-SHORT RUN (6 RUN, 0 PASS)	2ND-SHORT PASS
2-1 M33 #15 13 [ ]	
2-3 M03 #15 0 [ ]	
2-1 M01 #15 0 [ ]	
2-1 M37 #2 12 [ ]	
2-1 M11 #2 -2 [ ]	
2-2 A46 #36 0 [ ]	
2ND-MIDDLE RUN (2 RUN, 0 PASS)	2ND-MIDDLE PASS
2-5 M05 #15 -1 [ ]	
2-6 M32 #36 2 [ ]	
2ND-LONG RUN (11 RUN, 1 PASS)	2ND-LONG PASS
2-17 A34 #15 -1 [ ]	2-7 M27 #8 to #89 - [ ]
2-7 M10 #15 3 [ ]	
2-33 A34 #15 4 [ ]	
2-33 A34 #15 4 [ ] 2-7 A32 #15 6 [ ]	
2-7 A32 #15 6 [ ]	
2-7 A32 #15 6 [ ] 2-8 A50 #2 7 [ ]	
2-7       A32       #15       6       [       ]         2-8       A50       #2       7       [       ]         2-7       A23       #2       2       [       ]	
2-7       A32       #15       6       [       ]         2-8       A50       #2       7       [       ]         2-7       A23       #2       2       [       ]         2-14       A41       #2       1       [       ]	
2-7       A32       #15       6       [       ]         2-8       A50       #2       7       [       ]         2-7       A23       #2       2       [       ]	
2-7       A32       #15       6       [       ]         2-8       A50       #2       7       [       ]         2-7       A23       #2       2       [       ]         2-14       A41       #2       1       [       ]         2-11       M45       #3       7       [       ]	
2-7       A32       #15       6       [       ]         2-8       A50       #2       7       [       ]         2-7       A23       #2       2       [       ]         2-14       A41       #2       1       [       ]         2-11       M45       #3       7       [       ]         2-10       M25       #36       -2       [       ]	
2-7       A32       #15       6       [       ]         2-8       A50       #2       7       [       ]         2-7       A23       #2       2       [       ]         2-14       A41       #2       1       [       ]         2-11       M45       #3       7       [       ]         2-10       M25       #36       -2       [       ]	
2-7       A32       #15       6       [       ]         2-8       A50       #2       7       [       ]         2-7       A23       #2       2       [       ]         2-14       A41       #2       1       [       ]         2-11       M45       #3       7       [       ]         2-10       M25       #36       -2       [       ]	
2-7       A32       #15       6       [       ]         2-8       A50       #2       7       [       ]         2-7       A23       #2       2       [       ]         2-14       A41       #2       1       [       ]         2-11       M45       #3       7       [       ]         2-10       M25       #36       -2       [       ]	
2-7       A32       #15       6       [       ]         2-8       A50       #2       7       [       ]         2-7       A23       #2       2       [       ]         2-14       A41       #2       1       [       ]         2-11       M45       #3       7       [       ]         2-10       M25       #36       -2       [       ]	
2-7       A32       #15       6       [       ]         2-8       A50       #2       7       [       ]         2-7       A23       #2       2       [       ]         2-14       A41       #2       1       [       ]         2-11       M45       #3       7       [       ]         2-10       M25       #36       -2       [       ]         2-12       M44       #36       3       [       ]         2-7       A22       #36       9       [       ]	3PD-SHOPT DASS
2-7 A32 #15 6 [ ] 2-8 A50 #2 7 [ ] 2-7 A23 #2 2 [ ] 2-14 A41 #2 1 [ ] 2-11 M45 #3 7 [ ] 2-10 M25 #36 -2 [ ] 2-12 M44 #36 3 [ ] 2-7 A22 #36 9 [ ] 3RD-SHORT RUN (4 RUN, 0 PASS)	3rd-short pass
2-7       A32       #15       6       [       ]         2-8       A50       #2       7       [       ]         2-7       A23       #2       2       [       ]         2-14       A41       #2       1       [       ]         2-11       M45       #3       7       [       ]         2-10       M25       #36       -2       [       ]         2-12       M44       #36       3       [       ]         2-7       A22       #36       9       [       ]	3RD-SHORT PASS

3-1       M43 #15       1       [       ]         3-2       A46 #15       11       [       ]         3-1       M01 #8       1       [       ]	
3RD-MIDDLE RUN       (5 RUN, 0 PASS)         3-4       M38 #15       8 [ ]         3-3       M03 #15       0 [ ]         3-4       M07 #15       7 [ ]         3-4       M30 #36       0 [ ]         3-3       M13 #8       4 [ ]	3rd-Middle pass
3RD-LONG RUN (2 RUN, 4 PASS) 3-5 A25 #15 3 [ ] 3-7 M27 #15 3 [ ]	3RD-LONG PASS         3-18 A33 #8 to #3 - [ ]         3-9 M41 #8 to #3 - [ ]         3-12 M27 #8 to #89 10 [ ]         3-13 A42 #8 to # SACK [ ]
4TH DOWN RUN (2 RUN, 2 PASS) 4-2 M17 #15 4 [ ] 4-4 M30 #36 -2 [ ]	4TH DOWN PASS 4-4 M24 #8 to #3 5 [ ] 4-3 M03 #15 to #89 3 [ ]
Milan (Sorted by Play type)	
1ST DOWN RUN       (15 RUN, 1 PASS)         1-10 M18 #16       4 [         1-10 A16 #16       8 [         1-10 M20 #16       8 [         1-5 A05 #16       3 [         1-10 A45 #16       6 [         1-10 A45 #16       8 [         1-10 A45 #16       6 [         1-10 A45 #17       1         1-10 M26 #19       4 [         1-10 M36 #29       1 [         1-10 M36 #29       1 [         1-10 M31 #29       1 [         1-10 M27 #29       2 [         1-15 A35 #38       0 [	1ST DOWN PASS 1-10 M17 #16 to # SACK [ ]
1-10 M40 #5 0 [ ] 1-10 M20 #7 0 [ ] 2ND-SHORT RUN (3 RUN, 1 PASS) 2-2 A02 #16 2 [ ]	2ND-SHORT PASS 2-2 M28 #16 to #9 INT [ ]
2-2 A36 #19 1 [ ] 2-2 A08 #38 3 [ ]	
2ND-MIDDLE RUN (2 RUN, 0 PASS) 2-4 A39 #19 23 [ ] 2-6 M22 #7 -4 [ ]	2ND-MIDDLE PASS
2ND-LONG RUN       (4 RUN, 4 PASS)         2-12 M30 #19       25 [         2-15 M12 #29       -1 [         2-9 M37 #29       2 [         2-9 M32 #7       13 [	2ND-LONG PASS 2-15 A35 #16 to #24 - [ ] 2-8 M29 #16 to #24 - [ ] 2-10 M40 #16 to #7 1 [ ] 2-10 M20 #16 to #7 - [ ]
3RD-SHORT RUN (1 RUN, 0 PASS) 3-1 A35 #16 5 [ ]	3RD-SHORT PASS
3RD-MIDDLE RUN (0 RUN, 0 PASS)	3RD-MIDDLE PASS
3RD-LONG RUN (1 RUN, 6 PASS) 3-8 M29 #16 7 [ ]	3RD-LONG       PASS         3-7       M39       #16       to       #19       -       []]         3-10       M20       #16       to       #24       -       []]         3-15       A35       #16       to       #3       INT       []]         3-9       M41       #16       to       #5       -       []]         3-16       M11       #16       to       #5       -       []]         3-10       M18       #16       to       #7       3       []]
4TH DOWN RUN         (1 RUN, 0 PASS)           4-1         M36 #16         4 [         ]	4TH DOWN PASS

# 2007 Class 2A Football Playoffs

November 9 - December 7, 2007





### Scoring Summary

Scoring Summary (Final) 2007 Blue Cross Bowl Goodpasture vs Alcoa (Dec 7, 2007 at Murfreesboro, TN) Goodpasture (13-2) vs. Alcoa (14-1) Date: Dec 7, 2007 Site: Murfreesboro, TN Stadium: Floyd Attendance: 1234 Score by Quarters Score _____ __ __ __ __ _ _ _ _ _ Goodpasture..... 0 0 3 0 - 3 Alcoa..... 13 8 7 7 - 35 Scoring Summary: 1st 07:38 AHS - Robinson, Tyler 14 yd pass from Cobb, Randall (Brodus, Derrick kick) 10 plays, 62 yards, TOP 4:22, GHS 0 - AHS 7 05:27 AHS - Cobb, Randall 2 yd run (Brodus, Derrick kick failed) 4 plays, 11 yards, TOP 2:00, GHS 0 - AHS 13 2nd 07:10 AHS - Cobb, Randall 4 yd run (Cobb, Randall rush) 11 plays, 92 yards, TOP 4:40, GHS 0 - AHS 21 3rd 09:22 AHS - Hodge, Troy 10 yd run (Brodus, Derrick kick) 2 plays, 13 yards, TOP 0:44, GHS 0 - AHS 28 01:41 GHS - Nabors, Glenn 27 yd field goal 16 plays, 70 yards, TOP 7:41, GHS 3 - AHS 28 4th 06:27 AHS - Hodge, Troy 2 yd run (Brodus, Derrick kick) 17 plays, 88 yards, TOP 7:14, GHS 3 - AHS 35

Kickoff time: 7:06 PM End of Game: 9:31 Total elapsed time: 2:25
Officials: Referee: Richard Hensley; Umpire: Danny Baylor; Linesman: Tom Collins;
Line judge: John Hansel; Back judge: Robert Putnam; Field judge: ECO James Davis;
Scorer: Layman/Morris;
Temperature: 44 Wind: SSE 4mph Weather: Mostly Cloudy

Offensive MVP: Randall Cobb (Alcoa) Defensive MVP: Tyler Robinson (Alcoa)

# **Team Statistics**

Team Statistics (Final) 2007 Blue Cross Bowl Goodpasture vs Alcoa (Dec 7, 2007 at Murfreesboro, TN)

	GHS	AHS
FIRST DOWNS	13	21
Rushing		18
Passing	5	2
Penalty	1	1
NET YARDS RUSHING	115	273
Rushing Attempts	38	50
Average Per Rush	3.0	5.5
Rushing Touchdowns	0	4
Yards Gained Rushing	141	277
Yards Lost Rushing	26	4
NET YARDS PASSING	54	44
Completions-Attempts-Int	6-14-1	4-8-0
Average Per Attempt	3.9	5.5
Average Per Completion	9.0	11.0
Passing Touchdowns	0	1
TOTAL OFFENSE YARDS	169	317
Total offense plays	52	58
Average Gain Per Play	3.2	5.5
Fumbles: Number-Lost	1-1	0-0
Penalties: Number-Yards	5-32	5-55
PUNTS-YARDS	2-55	1-36
Average Yards Per Punt	27.5	36.0
Net Yards Per Punt	26.0	8.0
Inside 20	1	0
50+ Yards	0	0
Touchbacks	0	0
Fair catch	0	0
KICKOFFS-YARDS	2-72	6-352
Average Yards Per Kickoff	36.0	58.7
Net Yards Per Kickoff	30.0	42.0
Touchbacks	0	4
Punt returns: Number-Yards-TD.	1-28-0	1-3-0
Average Per Return	28.0	3.0
Kickoff returns: Number-Yds-TD	1-20-0	1-12-0
Average Per Return	20.0	12.0
Interceptions: Number-Yds-TD	0-0-0	1-29-0
Fumble Returns: Number-Yds-TD.	0-0-0	0-0-0
Miscellaneous Yards	0	0
Possession Time	20:47	31:13
1st Quarter	5:38 4:20	6:22 7:40
2nd Quarter	4.20 9:35	• = •
3rd Quarter		2:25
4th Quarter Third-Down Conversions	1:14 8 of 14	10:46 8 of 11
Fourth-Down Conversions	1 of 2	2 of 2
Red-Zone Scores-Chances	1-2	2 OI 2 5-6
Sacks By: Number-Yards	1-2	1-4
PAT Kicks	0-0	3-4
Field Goals	1-1	0-0
11014 GOULD		0 0

### **Individual Statistics**

Individual Statistics (Final) 2007 Blue Cross Bowl Goodpasture vs Alcoa (Dec 7, 2007 at Murfreesboro, TN)

Alcoa

### Goodpasture

Rushing	No	Gain	Loss	Ne	t TD	Ъg	Avg
Gillaspie, A. Mayes, Tracy Cunningham, B. Goodloe, Thomas Mahan, Whit Rogan, Michael Hambrick, John Totals	10 8 4 4 3 1	40 27 21 12 5 0	1 0 4 2 10	3 2 2 -1	1 0 6 0 1 0 8 0 3 0 0 0	8 11 16 9 5 0	3.1 3.2 5.2 2.0 1.0 -10.0
Passing							
Mahan, Whit Totals		4-6-1 4-6-1					
Receiving	No	<b>.</b> Ya		TD L			
Hambrick, John Cripps, Turner Cunningham, B. Totals		4 : 1 : 6 !	34	0	13		
Punting	No	<b>).</b> Yo	is .	Avg	Long	In2	0 ТВ
Rushing, Andrew Totals		2 ! 2 !	552 552	7.5 7.5	28 28		1 0 1 0
All Returns	I No.	Punts Yds.1	Ki Lg No	ckof .Yds	fs .Lg ]	Inte No.Y	rcept ds.Lg
Lovell, Tyler Mayes, Tracy Totals	1	28 2	28 0	0	0	0 0 0	0 0
Field goal atter	-						
Nabors, Glenn	3rc	a 01:4	41 2	7 yd	s - (	Good	l
Kickoffs	Nc	р. Yo	ds T	B 0	в 2	Avg	

Rushing No Gain Loss Net TD Lg Avg _____ Cobb, Randall1813031272187.1Hodge, Troy14740742105.3Toney, Jaron8390390154.9 Tyson, Taharin 5 25 0 25 0 8 5.0 Warren, Darryl 5 9 1 8 0 7 1.6 Totals... 50 277 4 273 4 18 5.5 Passing Att-Cmp-Int Yds TD Long Sack -----Cobb, Randall 8-4-0 44 1 25 1 Totals... 8-4-0 44 1 25 1 Receiving No. Yds TD Long _____ Hodge, Troy 1 25 0 25 Robinson, Tyler 1 14 1 14 

 Thompson, Sam
 1
 3
 0
 3

 Tyson, Taharin
 1
 2
 0
 2

 Totals...
 4
 44
 1
 25

Punting	No.	Yds	Avg	Long	In20	тв
Thompson, Sam	1		36.0	36	0	0
Totals	1		36.0	36	0	0

All Returns	Pu No.Y	nts ds.			kofi Yds				-
Thompson, Sam Cobb, Randall Totals	0 1 1	3	3	0 1 1	12	12	0	0	0

#### Field goal attempts

-----

Kickoff	5	No.	Yds	тв	ОВ	Avg
Brodus,	Derrick	 6	352	4	1	58.7

FUMBLES: Goodpasture-Mayes, Tracy 1-1. Alcoa-None.

Nabors, Glenn 2 72 0 0 36.0

# **Drive Chart**

			Goo	odpastu	re vs A		(Dec 7,			reesboro,	TN)
Drive Started							Drive 1	Cons	Consumed		
		Spot	Time	Obtain	ned	Spo	t Time	How L	ost	Pl-Yds	TOP
GHS	1st	G20	07:38	Kicko:	 ££	G11	07:27	Fumbl	e	19 16-58 9-42 n 5-12 16-70 34	0:11
GHS	1st	G35	05:27	Kicko:	££	A07	11:50	Downs		16-58	5:37‡
GHS	2nd	G20	07:10	Kicko:	E£	A38	03:00	Punt		9-42	4:10
GHS	3rd	G20	12:00	Kicko	££	G32	10:06	Inter	ception	n 5-12	1:54
GHS	3rd	G20	01:41	Kicko:	ff	A10	01:41	*FIELD	GOAL	16-70	0:00‡
GHS	4th	G24	06:27	Kicko:	Ef	G20	05:13	Punt		34	1:14
AHS	1st	A38	12:00	Kicko:	E£	G00	07:38	*TOUCH	DOWN	10-62	4:22‡
AHS	1st	G11	07:27	Fumble	e	G00	05:27	*TOUCH	DOWN	4-11	2:00‡
AHS	2nd	A08	11:50	Downs		G00	07:10	*TOUCH	DOWN	4-11 11-92 5-17	4:40‡
AHS	2nd	A10	03:00	Punt		A27	00:45	Punt		5-17 3-0	2:15
AHS	2na	A40	00:45	Punt		A40	00:00	End o	I NAII	3-0	12:45
AHS	3rd	G13	10:06	Inter	ception	n G00	09:22	*TOUCH	DOWN	2-13	0:44‡
AHS	3rd	A12	01:41	Kicko:	ff	G00	06:27	*TOUCH	DOWN	17-88	7:14‡
			05:13							9-16	
GHS				1st	2nd	3rd	4th	1st	2nd		
					Qtr	Qtr	Qtr	Half	Half	Total	
Time of											
3rd Down	n Conv	versi	ons	4/5	1/3	3/5	0/1	5/8	3/6	8/14	
Avg Fiel	d Pos	sitio	n	G27	G20	G20	G24	G25	G21	G23	
4th Down	n Conv	versi	ons	0/0	0/1	1/1	0/0	0/1	1/1	1/2	
AHS				1st	2nd		4th				
				Qtr			Qtr				
Time of	posse	essio	 n								
3rd Down											
Avg Fiel											
				1/1							

Drive Chart (Final) 2007 Blue Cross Bowl Goodpasture vs Alcoa (Dec 7, 2007 at Murfreesboro, TN)

#### Drive Chart (By Quarter)

Team	Qtr Spo					Ended How Lost		
AHS	 1st A38	 12:00	Kickoff	 G00		*TOUCHDOWN	10-62	4:22#
GHS	1st G20	07:38	Kickoff	G11	07:27	Fumble	19	0:11
AHS	1st G11	07:27	Fumble	G00	05:27	*TOUCHDOWN	4-11	2:00#
GHS	1st G35	05:27	Kickoff	A07	11:50	Downs	16-58	5:37#
AHS	2nd A08	11:50	Downs	G00	07:10	*TOUCHDOWN	11-92	4:40#
GHS	2nd G20	07:10	Kickoff	A38	03:00	Punt	9-42	4:10
AHS	2nd A10	03:00	Punt	A27	00:45	Punt	5-17	2:15
AHS	2nd A40	00:45	Punt	A40	00:00	End of half	3-0	12:45
GHS	3rd G20	12:00	Kickoff	G32	10:06	Interception	5-12	1:54
AHS	3rd G13		Interception	G00	09:22	*TOUCHDOWN	2-13	0:44#
GHS	3rd G20	09:22	Kickoff	A10	01:41	*FIELD GOAL	16-70	7:41#
AHS	3rd A12	01:41	Kickoff	G00	06:27	*TOUCHDOWN	17-88	7:14#
GHS AHS	4th G24 4th G44		Kickoff Punt	G20 G28	05:13 00:00	Punt End of half	34 9-16	1:14 5:13#

### **Defensive Statistics**

Defensive Statistics (Final) 2007 Blue Cross Bowl Goodpasture vs Alcoa (Dec 7, 2007 at Murfreesboro, TN)

Goodpasture ## Player	Solo	Ast	Tot	TFL/Yds	FF	FR-Yd	Intc	BrUp	Blkd	Sack/Yds	QН
30 Gillaspie, A.	 14		15								
24 Cunningham, B.	6		6	•	•					•	•
22 Mayes, Tracy	6		6								
45 Harris, William	5		5								
5 Lovell, Tyler	3	1	4	0.5/1						0.5/1	
4 Goodloe, Thomas	2	2	4	1.0/1							
9 Rogan, Michael	3		3	•							•
77 Emebunor, W.	2	1	3	1.0/1							•
55 Meador, Eric	2	1	3	•							•
61 Griggs, Chase	1	1	2	0.5/1						0.5/1	
32 Dawson, S.	1	1	2								
44 Oubre, Justin		2	2		•						
75 Kelley, Nathan	1	•	1	•	•	•	•	•	•	•	•
ALCOA											
Alcoa ## Player	Solo	Ast	Tot	TFL/Yds	FF	FR-Yd	Intc	BrUp	Blkd	Sack/Yds	QН
## Player		Ast			FF	FR-Yd	Intc	BrUp	Blkd	Sack/Yds	QH
<b>## Player</b> 28 Herbert, D.	 9	Ast 	9	1.0/10	•	FR-Yd	Intc		Blkd 	·	QН 
<pre>## Player 28 Herbert, D. 89 Robinson, Tyler</pre>	 9 6	Ast  1	9 6		<b>FF</b> 1	FR-Yd	Intc		Blkd	Sack/Yds 1.0/4	QH
<pre>## Player 28 Herbert, D. 89 Robinson, Tyler 54 Miles, Connor</pre>	 9	·	9	1.0/10	•	FR-Yd 	Intc		Blkd 	·	QH
<pre>## Player 28 Herbert, D. 89 Robinson, Tyler 54 Miles, Connor 21 Hodge, Troy</pre>	 9 6 5	·	9 6 6	1.0/10	•	FR-Yd	Intc		Blkd	·	QH
<pre>## Player 28 Herbert, D. 89 Robinson, Tyler 54 Miles, Connor</pre>	 9 6 5 4	·	9 6 6 4	1.0/10	•	FR-Yd	Intc		Blkd	·	QH 
<pre>## Player 28 Herbert, D. 89 Robinson, Tyler 54 Miles, Connor 21 Hodge, Troy 55 Coulter, Seth</pre>	 9 6 5 4 4	· · 1 ·	9 6 6 4 4	1.0/10	•	FR-Yd	Intc	 1	Blkd	·	QH
<pre>## Player 28 Herbert, D. 89 Robinson, Tyler 54 Miles, Connor 21 Hodge, Troy 55 Coulter, Seth 8 James, Chase</pre>	9 6 5 4 4 3	· · 1 · 1	9 6 6 4 4 4	1.0/10	•	FR-Yd	 - - - - - -	· · · · · · · · · · · · · · · · · · ·	B1kd	·	QH
<pre>## Player 28 Herbert, D. 89 Robinson, Tyler 54 Miles, Connor 21 Hodge, Troy 55 Coulter, Seth 8 James, Chase 3 Thompson, Sam</pre>	9 6 5 4 4 3 3	· · · · · · · · · · · · · · · · · · ·	9 6 4 4 4 4	1.0/10	•	 - - - - - - - -	 - - - - - -	· · · · · · · · · · · · · · · · · · ·	Blkd	·	QH
<pre>## Player 28 Herbert, D. 89 Robinson, Tyler 54 Miles, Connor 21 Hodge, Troy 55 Coulter, Seth 8 James, Chase 3 Thompson, Sam 7 Cobb, Randall</pre>	9 6 5 4 4 3 3 2	· · · · · · · · · · · · · · · · · · ·	9 6 4 4 4 4 3	1.0/10 3.0/7	•	 - - - - - - - - - - - -	 - - - - - -	· · · · · · · · · · · · · · · · · · ·	Blkd 	·	QH
<pre>## Player 28 Herbert, D. 89 Robinson, Tyler 54 Miles, Connor 21 Hodge, Troy 55 Coulter, Seth 8 James, Chase 3 Thompson, Sam 7 Cobb, Randall 86 Dossett, Josh</pre>	9 6 5 4 4 3 3 2 2	· · · · · · · · · · · · · · · · · · ·	9 6 4 4 4 4 3 2	1.0/10 3.0/7	•	 - - - - - - - - - - - -	 - - - - - -	· · · · · · · · · · · · · · · · · · ·	Blkd	·	QH
<pre>## Player 28 Herbert, D. 89 Robinson, Tyler 54 Miles, Connor 21 Hodge, Troy 55 Coulter, Seth 8 James, Chase 3 Thompson, Sam 7 Cobb, Randall 86 Dossett, Josh 15 Toney, Jaron</pre>	9 6 5 4 4 3 3 2 2 1	· · · · · · · · · · · · · · · · · · ·	9 6 4 4 4 4 3 2 1	1.0/10 3.0/7	•	 - - - - - - - - - - - -	 - - - - - -	· · · · · · · · · · · · · · · · · · ·	Blkd 	·	QH
<pre>## Player 28 Herbert, D. 89 Robinson, Tyler 54 Miles, Connor 21 Hodge, Troy 55 Coulter, Seth 8 James, Chase 3 Thompson, Sam 7 Cobb, Randall 86 Dossett, Josh 15 Toney, Jaron 52 Hickman, Jeff</pre>	9 6 5 4 4 3 3 2 2 2 1 1 1	· · · · · · · · · · · · · · · · · · ·	9 6 4 4 4 3 2 1 1	1.0/10 3.0/7	•	 - - - - - - - - - - - -	 - - - - - - -	· · · · · · · · · · · · · · · · · · ·	Blkd 	·	QH

### **Participation Report**

Participation Report (Final) 2007 Blue Cross Bowl Goodpasture vs Alcoa (Dec 7, 2007 at Murfreesboro, TN)

Goodpasture: 4-Goodloe, Thomas, 5-Lovell, Tyler, 9-Rogan, Michael, 12-Mahan, Whit, 17-Hambrick, John, 22-Mayes, Tracy, 24-Cunningham, B., 30-Gillaspie, A., 32-Dawson, S., 44-Oubre, Justin, 45-Harris, William, 46-Nabors, Glenn, 52-Rushing, Andrew, 55-Meador, Eric, 61-Griggs, Chase, 75-Kelley, Nathan, 77-Emebunor, W., 81-Cripps, Turner.

Alcoa: 1-Warren, Darryl, 2-Tyson, Taharin, 3-Thompson, Sam, 7-Cobb, Randall, 8-James, Chase, 9-Toney, Jalik, 15-Toney, Jaron,

21-Hodge, Troy, 28-Herbert, D., 30-Brodus, Derrick, 36-Foster, Cameron, 52-Hickman, Jeff, 54-Miles, Connor, 55-Coulter, Seth, 65-Kincannon, Josh, 86-Dossett, Josh, 89-Robinson, Tyler.

### **Box Score**

Box Score (Final) Goodpasture vs Alcoa (Dec 7, 2007 at Murfreesboro, TN)

Score by Quarters	1	2	3	4	Score	
Goodpasture	0	0	3	0	- 3	Record: (13-2)
Alcoa	13	8	7	7	- 35	Record: (14-1)

Scoring Summary:

1st 07:38 AHS - Robinson, Tyler 14 yd pass from Cobb, Randall (Brodus, Derrick kick), 10-62 4:22, GHS
0 - AHS 7
05:27 AHS - Cobb, Randall 2 yd run (Brodus, Derrick kick failed), 4-11 2:00, GHS 0 - AHS 13
2nd 07:10 AHS - Cobb, Randall 4 yd run (Cobb, Randall rush), 11-92 4:40, GHS 0 - AHS 21
3rd 09:22 AHS - Hodge, Troy 10 yd run (Brodus, Derrick kick), 2-13 0:44, GHS 0 - AHS 28
01:41 GHS - Nabors, Glenn 27 yd field goal, 16-70 7:41, GHS 3 - AHS 28
4th 06:27 AHS - Hodge, Troy 2 yd run (Brodus, Derrick kick), 17-88 7:14, GHS 3 - AHS 35

FIRST DOWNS	GHS 13	AHS <b>21</b>
RUSHES-YARDS (NET)	38-115	50-273
PASSING YDS (NET)	54	44
Passes Att-Comp-Int	14-6-1	8-4-0
TOTAL OFFENSE PLAYS-YARDS	52-169	58-317
Fumble Returns-Yards	0-0	0-0
Punt Returns-Yards	1-28	1-3
Kickoff Returns-Yards	1-20	1-12
Interception Returns-Yards	0-0	1-29
Punts (Number-Avg)	2-27.5	1-36.0
Fumbles-Lost	1-1	0-0
Penalties-Yards	5-32	5-55
Possession Time	20:47	27 <b>:</b> 13
Third-Down Conversions	8 of 14	8 of 11
Fourth-Down Conversions	1 of 2	2 of 2
Red-Zone Scores-Chances	1-2	5-6
Sacks By: Number-Yards	1-2	1-4

**RUSHING:** Goodpasture-Gillaspie, A. 8-36; Mayes, Tracy 10-31; Cunningham, B. 8-26; Goodloe, Thomas 4-21; Mahan, Whit 4-8; Rogan, Michael 3-3; Hambrick, John 1-minus 10. Alcoa-Cobb, Randall 18-127; Hodge, Troy 14-74; Toney, Jaron 8-39; Tyson, Taharin 5-25; Warren, Darryl 5-8.

PASSING: Goodpasture-Mahan, Whit 6-14-1-54. Alcoa-Cobb, Randall 4-8-0-44.

**RECEIVING:** Goodpasture-Hambrick, John 4-34; Cripps, Turner 1-15; Cunningham, B. 1-5. Alcoa-Hodge, Troy 1-25; Robinson, Tyler 1-14; Thompson, Sam 1-3; Tyson, Taharin 1-2.

**INTERCEPTIONS:** Goodpasture-None. Alcoa-Thompson, Sam 1-29.

FUMBLES: Goodpasture-Mayes, Tracy 1-1. Alcoa-None.

Stadium: FloydAttendance: 0Kickoff time: 7:06 PMEnd of Game: 9:31Total elapsed time: 2:25Officials: Referee: Richard Hensley; Umpire: Danny Baylor; Linesman: Tom Collins;Line judge: John Hansel; Back judge: Robert Putnam; Field judge: ECO James Davis;Scorer: Layman/Morris;Temperature: 44Wind: SSE 4mph Weather: Mostly Cloudy

Offensive MVP: Randall Cobb (Alcoa) Defensive MVP: Tyler Robinson (Alcoa) Goodpasture vs Alcoa (Dec 7, 2007 at Murfreesboro, TN)

**SACKS (UA-A):** Goodpasture-Lovell, Tyler 0-1; Griggs, Chase 0-1. Alcoa-Robinson, Tyler 1-0.

TACKLES (UA-A): Goodpasture-Gillaspie, A. 14-1; Cunningham, B. 6-0; Mayes, Tracy 6-0; Harris, William 5-0; Lovell, Tyler 3-1; Goodloe, Thomas 2-2; Rogan, Michael 3-0; Emebunor, W. 2-1; Meador, Eric 2-1; Griggs, Chase 1-1; Dawson, S. 1-1; Oubre, Justin 0-2; Kelley, Nathan 1-0. Alcoa-Herbert, D. 9-0; Robinson, Tyler 6-0; Miles, Connor 5-1; Hodge, Troy 4-0; Coulter, Seth 4-0; James, Chase 3-1; Thompson, Sam 3-1; Cobb, Randall 2-1; Dossett, Josh 2-0; Toney, Jaron 1-0; Hickman, Jeff 1-0; Foster, Cameron 1-0; Toney, Jalik 1-0; Kincannon, Josh 1-0.

#### Player participation:

Goodpasture: 4-Goodloe, Thomas, 5-Lovell, Tyler, 9-Rogan, Michael, 12-Mahan, Whit, 17-Hambrick, John, 22-Mayes, Tracy, 24-Cunningham, B., 30-Gillaspie, A., 32-Dawson, S., 44-Oubre, Justin, 45-Harris, William, 46-Nabors, Glenn, 52-Rushing, Andrew, 55-Meador, Eric, 61-Griggs, Chase, 75-Kelley, Nathan, 77-Emebunor, W., 81-Cripps, Turner.

Alcoa: 1-Warren, Darryl, 2-Tyson, Taharin, 3-Thompson, Sam, 7-Cobb, Randall, 8-James, Chase, 9-Toney, Jalik, 15-Toney, Jaron, 21-Hodge, Troy, 28-Herbert, D., 30-Brodus, Derrick, 36-Foster, Cameron, 52-Hickman, Jeff, 54-Miles, Connor, 55-Coulter, Seth, 65-Kincannon, Josh, 86-Dossett, Josh, 89-Robinson, Tyler.

# Play-by-Play Summary (1st Quarter)

Nabors, Glenn kickoff 22 yards to the AHS38, fair catch by Warren, Darryl.
A 1-10 A38 Hodge, Troy rush for 8 yards to the AHS46 (Gillaspie, A.).
A 2-2 A46 Cobb, Randall rush for 8 yards to the GHS46, <b>1ST DOWN AHS</b> (Gillaspie, A.).
A 1-10 G46 Hodge, Troy rush for 8 yards to the GHS38 (Gillaspie, A.).
A 2-2 G38 Cobb, Randall sacked for loss of 2 yards to the GHS40 (Griggs, Chase;Lovell, Tyler).
A 3-4 G40 Hodge, Troy rush for 9 yards to the GHS31, <b>1ST DOWN AHS</b> (Cunningham, B.).
A 1-10 G31 Tyson, Taharin rush for 3 yards to the GHS28 (Meador, Eric).
A 2-7 G28 Hodge, Troy rush for 3 yards to the GHS25 (Goodloe, Thomas).
A 3-4 G25 Cobb, Randall rush for 13 yards to the GHS12 (Mayes, Tracy), PENALTY
AHS holding 10 yards to the GHS22.
A $3-1$ G22 3rd and 1.
A 3-1 G22 Timeout Alcoa, clock 08:15.
A 3-1 G22 Hodge, Troy rush for 8 yards to the GHS14, <b>1ST DOWN AHS</b> (Meador, Eric).
A 1-10 G14 Timeout Alcoa, clock 07:43.
A 1-10 G14 Cobb, Randall pass complete to Robinson, Tyler for 14 yards to the GHS0,
1ST DOWN AHS, TOUCHDOWN, clock 07:38.
Brodus, Derrick kick attempt good.
=======================================
GOODPASTURE 0, ALCOA 7
10 plays, 62 yards, TOP 04:22
Brodus, Derrick kickoff 60 yards to the GHS0, touchback.
G 1-10 G20 GOODPASTURE drive start at 07:38. G 1-10 G20 Mayes, Tracy rush to the GHS18, fumble forced by Robinson, Tyler, fumble by
Mayes, Tracy recovered by AHS Dossett, Josh at GHS11.
i plajo, milao y jarao, for oo ir
A 1-10 G11 ALCOA drive start at 07:27.
A 1-10 G11 Hodge, Troy rush for 3 yards to the GHS8 (Rogan, Michael).
A 2-7 G08 Cobb, Randall rush for loss of 1 yard to the GHS9 (Goodloe, Thomas).
A 3-8 G09 Hodge, Troy rush for 7 yards to the GHS2 (Kelley, Nathan).
A 4-1 G02 Cobb, Randall rush for 2 yards to the GHS0, <b>1ST DOWN AHS</b> ,
TOUCHDOWN, clock 05:27.
Brodus, Derrick kick attempt failed.
GOODPASTURE 0, ALCOA 13
======================================
i piajo, ii jaido, ioi oz.co
Brodus, Derrick kickoff 56 yards to the GHS4, out-of-bounds, GHS ball on
GHS35.
G 1-10 G35 GOODPASTURE drive start at 05:27.
G 1-10 G35 Gillaspie, A. rush for 1 yard to the GHS36 (Coulter, Seth).
G 2-9 G36 Mayes, Tracy rush for 1 yard to the GHS37 (Herbert, D.).
G 3-8 G37 Mahan, Whit pass complete to Hambrick, John for 9 yards to the GHS46, ${f 1ST}$
DOWN GHS (Thompson, Sam; James, Chase).
G 1-10 G46 Cunningham, B. rush for 1 yard to the GHS47 (Hodge, Troy).
G 2-9 G47 Mahan, Whit rush for 2 yards to the GHS49.
G 3-7 G49 Mahan, Whit pass complete to Cripps, Turner for 15 yards to the AHS36,
<b>1ST DOWN GHS</b> (James, Chase).
G 1-10 A36 Gillaspie, A. rush for 3 yards to the AHS33 (Dossett, Josh).
G 2-7 A33 Mayes, Tracy rush for 4 yards to the AHS29 (Thompson, Sam). G 3-3 A29 Rogan, Michael rush for 5 yards to the AHS24, <b>1ST DOWN GHS</b> (Robinson, Tyler).
G 1-10 A24 Mayes, Tracy rush for 4 yards to the AHS20 (Miles, Connor).
G 1-10 A24 Mayes, flacy fush for 4 yards to the Anszo (Miles, Connor). G 2-6 A20 Mahan, Whit pass incomplete to Gillaspie, A
G 3-6 A20 Mahan, Whit pass incomplete to Gillaspie, A G 3-6 A20 Mahan, Whit pass complete to Hambrick, John for 7 yards to the AHS13, <b>1ST</b>
DOWN GHS (Toney, Jalik).
G 1-10 A13 Gillaspie, A. rush for 3 yards to the AHS10 (Hodge, Troy).
G 2-7 Alo Mayes, Tracy rush for 5 yards to the AHS5 (Hickman, Jeff).
G 3-2 A05 Rogan, Michael rush for no gain to the AHS5 (Miles, Connor).
==END OF 1st QUARTER===

GOODPASTURE 0, ALCOA 13

### Play-by-Play Summary (2nd quarter)

```
G 4-2 A05
              Start of 2nd quarter, clock 12:00.
             Rogan, Michael rush for loss of 2 yards to the AHS7 (Dossett, Josh).
 G 4-2 A05
 ----- 16 plays, 58 yards, TOP 05:37 ------
     A 1-10 A07
                  ALCOA drive start at 11:50.
     A 1-10 A07
                  AHS ball on AHS8.
     A 1-10 A08
                  Toney, Jaron rush for 1 yard to the AHS9 (Harris, William).
     A 2-9 A09
                  Cobb, Randall pass incomplete to Thompson, Sam.
     A 3-9 A09
                  Cobb, Randall rush for 11 yards to the AHS20, 1ST DOWN AHS (Lovell, Tyler).
     A 1-10 A20
                  Toney, Jaron rush for 3 yards to the AHS23 (Lovell, Tyler).
                  Cobb, Randall rush for 16 yards to the AHS39, 1ST DOWN AHS (Gillaspie, A.).
     A 2-7 A23
                  Tyson, Taharin rush for 6 yards to the AHS45 (Emebunor, W.).
     A 1-10 A39
     A 2-4 A45
                  Cobb, Randall rush for 16 yards to the GHS39, 1ST DOWN AHS
                  (Mayes, Tracy).
     A 1-10 G39
                  Toney, Jaron rush for 15 yards to the GHS24, 1ST DOWN AHS (Mayes,
                  Tracy), PENALTY GHS face mask 12 yards to the GHS12, 1ST DOWN AHS.
     A 1-10 G12
                  1st and 10.
     A 1-10 G12
                  Cobb, Randall rush for 5 yards to the GHS7 (Gillaspie, A.).
     A 2-5 G07
                  Hodge, Troy rush for 3 yards to the GHS4 (Gillaspie, A.).
     A 3-2 G04
                  Cobb, Randall rush for 4 yards to the GHS0, 1ST DOWN AHS,
                  TOUCHDOWN, clock 07:10.
                  Cobb, Randall rush attempt good.
                                  _____
                                  GOODPASTURE 0, ALCOA 21
                                  ------
----- 11 plays, 92 yards, TOP 04:40 -----
                  Brodus, Derrick kickoff 60 yards to the GHS0, touchback.
 G 1-10 G20
              GOODPASTURE drive start at 07:10.
 G 1-10 G20
              Goodloe, Thomas rush for 16 yards to the GHS36, 1ST DOWN GHS (Toney, Jaron).
 G 1-10 G36
              Cunningham, B. rush for 8 yards to the GHS44 (Thompson, Sam).
 G 2-2 G44
              Goodloe, Thomas rush for 1 yard to the GHS45 (Coulter, Seth).
 G 3-1 G45
              Cunningham, B. rush for 1 yard to the GHS46, 1ST DOWN GHS (Hodge,
              Troy).
 G 1-10 G46
              Mahan, Whit pass incomplete to Hambrick, John, PENALTY GHS illegal
              formation 5 yards to the GHS41, NO PLAY.
 G 1-15 G41
              Cunningham, B. rush for 11 yards to the AHS48 (Miles, Connor).
 G 2-4 A48
              Mayes, Tracy rush for 8 yards to the AHS40, 1ST DOWN GHS (James, Chase).
 G 1-10 A40
             Cunningham, B. rush for 4 yards to the AHS36 (Coulter, Seth).
             Goodloe, Thomas rush for 3 yards to the AHS33 (Herbert, D.).
 G 2-6 A36
 G 3-3 A33
             PENALTY GHS delay of game 5 yards to the AHS38.
             Mahan, Whit pass incomplete to Goodloe, Thomas.
 G 3-8 A38
 G 4-8 A38
             Rushing, Andrew punt 28 yards to the AHS10, out-of-bounds.
 ----- 9 plays, 42 yards, TOP 04:10 -----
     A 1-10 A10
                  ALCOA drive start at 03:00.
     A 1-10 A10
                  Tyson, Taharin rush for 8 yards to the AHS18 (Cunningham, B.).
     A 2-2 A18
                  Hodge, Troy rush for 5 yards to the AHS23, 1ST DOWN AHS (Mayes, Tracy).
     A 1-10 A23
                  Cobb, Randall pass incomplete to Thompson, Sam.
     A 2-10 A23
                  Cobb, Randall rush for 4 yards to the AHS27 (Goodloe, Thomas; Emebunor, W.).
                  Cobb, Randall pass incomplete to Robinson, Tyler.
     A 3-6 A27
     A 4-6 A27
                  Thompson, Sam punt 36 yards to the GHS37, Mayes, Tracy return 28 yards
                  to the AHS35 (Thompson, Sam).
----- 5 plays, 17 yards, TOP 02:15 ------
 G 1-10 A35
              GOODPASTURE drive start at 00:45.
 G 1-10 A35
              Mahan, Whit pass incomplete to Hambrick, John.
 G 2-10 A35
              Hambrick, John rush for loss of 10 yards to the AHS45 (Herbert, D.).
 G 3-20 A45
              Timeout Goodpasture, clock 00:26.
 G 3-20 A45
              Mahan, Whit pass complete to Cunningham, B. for 5 yards to the AHS40
              (Herbert, D.).
                                  ==END OF 2nd QUARTER===
                                  GOODPASTURE 0, ALCOA 21
```

_____

### Play-by-Play Summary (3rd quarter)

G 4-15 A40 End of half, clock 00:00, start of 3rd quarter, clock 12:00. G 4-15 A40 Start of 3rd guarter, clock 12:00. G 4-15 A40 AHS ball on AHS40. ----- 3 plays, 0 yards, TOP 12:45 ------Brodus, Derrick kickoff 60 yards to the GHSO, touchback. G 1-10 G20 GOODPASTURE drive start at 12:00. G 1-10 G20 Mayes, Tracy rush for 8 yards to the GHS28 (Robinson, Tyler). Mayes, Tracy rush for no gain to the GHS28 (Kincannon, Josh). G 2-2 G28 G 3-2 G28 Mayes, Tracy rush for 4 yards to the GHS32, 1ST DOWN GHS (Hodge, Troy). G 1-10 G32 Mahan, Whit pass incomplete to Goodloe, Thomas. G 2-10 G32 Mahan, Whit pass intercepted by Thompson, Sam at the GHS42, Thompson, Sam return 29 yards to the GHS13. ----- 5 plays, 12 yards, TOP 01:54 ------A 1-10 G13 ALCOA drive start at 10:06. Cobb, Randall rush for 3 yards to the GHS10 (Goodloe, Thomas; Gillaspie, A.). A 1-10 G13 A 2-7 G10 Hodge, Troy rush for 10 yards to the GHS0, 1ST DOWN AHS, TOUCHDOWN, clock 09:22. Brodus, Derrick kick attempt good. ------GOODPASTURE 0, ALCOA 28 ----- 2 plays, 13 yards, TOP 00:44 ------Brodus, Derrick kickoff 60 yards to the GHSO, touchback. G 1-10 G20 GOODPASTURE drive start at 09:22. G 1-10 G20 Gillaspie, A. rush for 5 yards to the GHS25 (Robinson, Tyler). G 2-5 G25 Mahan, Whit rush for 1 yard to the GHS26 (Herbert, D.). Mahan, Whit pass complete to Hambrick, John for 13 yards to the GHS39, G 3-4 G26 **1ST DOWN GHS** (Cobb, Randall). Mahan, Whit pass incomplete to Mahan, Whit, PENALTY AHS pass interference G 1-10 G39 15 yards to the AHS46, **1ST DOWN GHS**, NO PLAY. G 1-10 A46 Mahan, Whit pass incomplete to Mayes, Tracy (Thompson, Sam). G 2-10 A46 Cunningham, B. rush for loss of 1 yard to the AHS47 (Robinson, Tyler). G 3-11 A47 Timeout Alcoa, clock 06:55. G 3-11 A47 Gillaspie, A. rush for 10 yards to the AHS37 (Herbert, D.). G 4-1 A37 Timeout Goodpasture, clock 06:23. G 4-1 A37 Mahan, Whit pass complete to Hambrick, John for 5 yards to the AHS32, 1ST DOWN GHS (Cobb, Randall). G 1-10 A32 Cunningham, B. rush for no gain to the AHS32 (Coulter, Seth). G 2-10 A32 Mahan, Whit rush for 9 yards to the AHS23 (Herbert, D.). G 3-1 A23 Mayes, Tracy rush for 6 yards to the AHS17, 1ST DOWN GHS (Herbert, D.). G 1-10 A17 Gillaspie, A. rush for 6 yards to the AHS11 (James, Chase). G 2-4 A11 Gillaspie, A. rush for 7 yards to the AHS4, 1ST DOWN GHS (Miles, Connor; Cobb, Randall). G 1-G A04 Cunningham, B. rush for 2 yards to the AHS2 (Miles, Connor). G 2-G A02 Gillaspie, A. rush for 1 yard to the AHS1 (Miles, Connor). G 3-G A01 Mahan, Whit rush for 1 yard to the AHSO, clock 02:31, PENALTY GHS illegal motion 5 yards to the AHS6, NO PLAY. G 3-G A06 Mahan, Whit sacked for loss of 4 yards to the AHS10 (Robinson, Tyler). G 4-G A10 Nabors, Glenn field goal attempt from 27 GOOD, clock 01:41. ------GOODPASTURE 3, ALCOA 28 G 1-G G40 GOODPASTURE drive start at 01:41. ----- 16 plays, 70 yards, TOP 00:00 ------Nabors, Glenn kickoff 50 yards to the AHS10, Cobb, Randall return 12 yards to the AHS22 (Gillaspie, A.), PENALTY AHS illegal block 10 yards to the AHS12, 1st and 10, AHS ball on AHS12. A 1-10 A12 ALCOA drive start at 01:41. A 1-10 A12 Tyson, Taharin rush for 4 yards to the AHS16 (Gillaspie, A.). A 2-6 A16 Cobb, Randall rush for 6 yards to the AHS22, 1ST DOWN AHS (Cunningham, B.). A 1-10 A22 Hodge, Troy rush for 1 yard to the AHS23 (Cunningham, B.). ==END OF 3rd QUARTER===

GOODPASTURE 3, ALCOA 28

# Play-by-Play Summary (4th quarter)

	-9 A	.23	Start of 4th quarter, clock 12:00.
A 2-	-9 A	23	Cobb, Randall rush for 5 yards to the AHS28 (Harris, William).
A 3-		28	Cobb, Randall pass complete to Thompson, Sam for 3 yards to the AHS31
			(Cunningham, B.).
д 4-	-1 A	31	Timeout Goodpasture, clock 10:26.
	-1 A		Cobb, Randall rush for 2 yards to the AHS33, 1ST DOWN AHS
			(Harris, William).
<b>λ</b> 1_	-10 A	22	Timeout Alcoa, clock 10:03.
	-10 A		Cobb, Randall rush for 12 yards to the AHS45, <b>1ST DOWN AHS</b>
A 1-	-10 A	222	-
	10 7	4 -	(Cunningham, B.).
	-10 A		Tyson, Taharin rush for 4 yards to the AHS49 (Gillaspie, A.).
	-6 A		Hodge, Troy rush for 3 yards to the GHS48 (Dawson, S.; Oubre, Justin).
A 3-	-3 G	48	Cobb, Randall rush for 5 yards to the GHS43, <b>1ST DOWN AHS</b>
			(Harris, William).
A 1-	-10 G	43	Toney, Jaron rush for 2 yards to the GHS41 (Griggs, Chase), PENALTY
			AHS holding 10 yards to the AHS49.
A 1-	-18 A	49	1st and 18.
A 1-	-18 A	49	Cobb, Randall pass complete to Hodge, Troy for 25 yards to the GHS26,
			1ST DOWN AHS (Mayes, Tracy).
A 1-	-10 G	26	Toney, Jaron rush for 4 yards to the GHS22 (Gillaspie, A.).
	-6 G		Cobb, Randall pass incomplete to Thompson, Sam.
	-6 G		Cobb, Randall rush for 18 yards to the GHS4, <b>1ST DOWN AHS</b> (Mayes,
11 5	0 0	122	Tracy).
A 1-	a a	10.4	-
A 1-	-G G	804	Cobb, Randall pass complete to Tyson, Taharin for 2 yards to the GHS2
	~ ~		(Rogan, Michael).
A 2-	-G G		Hodge, Troy rush for 2 yards to the GHS0, TOUCHDOWN, clock 06:27.
			Brodus, Derrick kick attempt good.
			GOODPASTURE 3, ALCOA 35
			=======================================
		- 17	plays, 88 yards, TOP 07:14
			Brodus, Derrick kickoff 56 yards to the GHS4, Lovell, Tyler return 20
			BLOUUS, DEFITICK KICKOTT 30 VALUS LO LITE GRS4, LOVETT, TYTET FELUTIT 20
G 1-10 0	324		yards to the GHS24 (Foster, Cameron).
G 1-10 C		GOOE	yards to the GHS24 (Foster, Cameron). DPASTURE drive start at 06:27.
G 1-10 0	G24	GOOD Maha	yards to the GHS24 (Foster, Cameron). DPASTURE drive start at 06:27. an, Whit pass incomplete to Hambrick, John (Miles, Connor).
G 1-10 0 G 2-10 0	324 324	GOOD Maha Good	yards to the GHS24 (Foster, Cameron). DPASTURE drive start at 06:27. nn, Whit pass incomplete to Hambrick, John (Miles, Connor). Bloe, Thomas rush for 1 yard to the GHS25 (Herbert, D.).
G 1-10 C G 2-10 C G 3-9 C	324 324 325	GOOD Maha Good PENA	yards to the GHS24 (Foster, Cameron). DPASTURE drive start at 06:27. an, Whit pass incomplete to Hambrick, John (Miles, Connor). Hloe, Thomas rush for 1 yard to the GHS25 (Herbert, D.). ALTY GHS delay of game 5 yards to the GHS20.
G 1-10 C G 2-10 C G 3-9 C G 3-14 C	G24 G24 G25 G20	GOOD Maha Good <i>PENA</i> Maha	yards to the GHS24 (Foster, Cameron). PASTURE drive start at 06:27. an, Whit pass incomplete to Hambrick, John (Miles, Connor). Hoe, Thomas rush for 1 yard to the GHS25 (Herbert, D.). ALTY GHS delay of game 5 yards to the GHS20. an, Whit pass incomplete to Rogan, Michael (James, Chase).
G 1-10 C G 2-10 C G 3-9 C	G24 G24 G25 G20	GOOD Maha Good <i>PENA</i> Maha Rush	yards to the GHS24 (Foster, Cameron). DPASTURE drive start at 06:27. an, Whit pass incomplete to Hambrick, John (Miles, Connor). Aloe, Thomas rush for 1 yard to the GHS25 (Herbert, D.). ALTY GHS delay of game 5 yards to the GHS20. an, Whit pass incomplete to Rogan, Michael (James, Chase). and the GHS47, Cobb, Randall return 3 yards to
G 1-10 C G 2-10 C G 3-9 C G 3-14 C	G24 G24 G25 G20	GOOD Maha Good <i>PENA</i> Maha Rush	yards to the GHS24 (Foster, Cameron). PASTURE drive start at 06:27. an, Whit pass incomplete to Hambrick, John (Miles, Connor). Hoe, Thomas rush for 1 yard to the GHS25 (Herbert, D.). ALTY GHS delay of game 5 yards to the GHS20. an, Whit pass incomplete to Rogan, Michael (James, Chase).
G 1-10 C G 2-10 C G 3-9 C G 3-14 C G 4-14 C	G24 G24 G25 G20 G20	GOOD Maha Good <i>PENA</i> Maha Rush the	yards to the GHS24 (Foster, Cameron). DPASTURE drive start at 06:27. an, Whit pass incomplete to Hambrick, John (Miles, Connor). Aloe, Thomas rush for 1 yard to the GHS25 (Herbert, D.). ALTY GHS delay of game 5 yards to the GHS20. an, Whit pass incomplete to Rogan, Michael (James, Chase). ang, Andrew punt 27 yards to the GHS47, Cobb, Randall return 3 yards to
G 1-10 C G 2-10 C G 3-9 C G 3-14 C G 4-14 C	G24 G24 G25 G20 G20	GOOD Maha Good <i>PENA</i> Maha Rush the	yards to the GHS24 (Foster, Cameron). DPASTURE drive start at 06:27. an, Whit pass incomplete to Hambrick, John (Miles, Connor). Aloe, Thomas rush for 1 yard to the GHS25 (Herbert, D.). ALTY GHS delay of game 5 yards to the GHS20. an, Whit pass incomplete to Rogan, Michael (James, Chase). ang, Andrew punt 27 yards to the GHS47, Cobb, Randall return 3 yards to GHS44 (Harris, William).
G 1-10 C G 2-10 C G 3-9 C G 3-14 C G 4-14 C	G24 G24 G25 G20 G20	GOOD Maha Good <i>PENA</i> Maha Rush the - 3 p	yards to the GHS24 (Foster, Cameron). DPASTURE drive start at 06:27. an, Whit pass incomplete to Hambrick, John (Miles, Connor). Aloe, Thomas rush for 1 yard to the GHS25 (Herbert, D.). ALTY GHS delay of game 5 yards to the GHS20. an, Whit pass incomplete to Rogan, Michael (James, Chase). ang, Andrew punt 27 yards to the GHS47, Cobb, Randall return 3 yards to GHS44 (Harris, William).
G 1-10 C G 2-10 C G 3-9 C G 3-14 C G 4-14 C	G24 G24 G25 G20 G20	GOOD Maha Good <i>PENA</i> Maha Rush the 3 p	yards to the GHS24 (Foster, Cameron). DPASTURE drive start at 06:27. an, Whit pass incomplete to Hambrick, John (Miles, Connor). Aloe, Thomas rush for 1 yard to the GHS25 (Herbert, D.). ALTY GHS delay of game 5 yards to the GHS20. an, Whit pass incomplete to Rogan, Michael (James, Chase). ang, Andrew punt 27 yards to the GHS47, Cobb, Randall return 3 yards to GHS44 (Harris, William). Delays, minus 4 yards, TOP 01:14 ALCOA drive start at 05:13.
G 1-10 C G 2-10 C G 3-9 C G 3-14 C G 4-14 C A 1- A 1-	324 324 325 320 320 -10 G -10 G	GOOD Maha Good <i>PENA</i> Maha Rush the 3 p 344	yards to the GHS24 (Foster, Cameron). DPASTURE drive start at 06:27. an, Whit pass incomplete to Hambrick, John (Miles, Connor). Aloe, Thomas rush for 1 yard to the GHS25 (Herbert, D.). ALTY GHS delay of game 5 yards to the GHS20. an, Whit pass incomplete to Rogan, Michael (James, Chase). Andrew punt 27 yards to the GHS47, Cobb, Randall return 3 yards to GHS44 (Harris, William). Delays, minus 4 yards, TOP 01:14 ALCOA drive start at 05:13. Hodge, Troy rush for 4 yards to the GHS40 (Lovell, Tyler).
G 1-10 C G 2-10 C G 3-9 C G 3-14 C G 4-14 C  A 1- A 1- A 2-	324 324 325 320  -10 G -10 G -6 G	GOOD Maha Good <i>PENA</i> Maha Rush the - 3 p 344 344	yards to the GHS24 (Foster, Cameron). DPASTURE drive start at 06:27. an, Whit pass incomplete to Hambrick, John (Miles, Connor). Aloe, Thomas rush for 1 yard to the GHS25 (Herbert, D.). ALTY GHS delay of game 5 yards to the GHS20. an, Whit pass incomplete to Rogan, Michael (James, Chase). Andrew punt 27 yards to the GHS47, Cobb, Randall return 3 yards to GHS44 (Harris, William). Delays, minus 4 yards, TOP 01:14 ALCOA drive start at 05:13. Hodge, Troy rush for 4 yards to the GHS40 (Lovell, Tyler). Toney, Jaron rush for 5 yards to the GHS35 (Gillaspie, A.).
G 1-10 C G 2-10 C G 3-9 C G 3-14 C G 4-14 C  A 1- A 1- A 2-	324 324 325 320 320 -10 G -10 G	GOOD Maha Good <i>PENA</i> Maha Rush the - 3 p 44 44 44	yards to the GHS24 (Foster, Cameron). DPASTURE drive start at 06:27. an, Whit pass incomplete to Hambrick, John (Miles, Connor). Aloe, Thomas rush for 1 yard to the GHS25 (Herbert, D.). ALTY GHS delay of game 5 yards to the GHS20. an, Whit pass incomplete to Rogan, Michael (James, Chase). Andrew punt 27 yards to the GHS47, Cobb, Randall return 3 yards to GHS44 (Harris, William). Delays, minus 4 yards, TOP 01:14 ALCOA drive start at 05:13. Hodge, Troy rush for 4 yards to the GHS40 (Lovell, Tyler). Toney, Jaron rush for 5 yards to the GHS35 (Gillaspie, A.). Toney, Jaron rush for 5 yards to the GHS30, <b>1ST DOWN AHS</b> (Rogan,
G 1-10 C G 2-10 C G 3-9 C G 3-14 C G 4-14 C A 1- A 1- A 2- A 3-	324 324 325 320 320 -10 G -10 G -6 G -1 G	GOOD Maha Good <i>PENA</i> Maha Rush the - 3 p 44 44 44 44 35	yards to the GHS24 (Foster, Cameron). DPASTURE drive start at 06:27. an, Whit pass incomplete to Hambrick, John (Miles, Connor). Aloe, Thomas rush for 1 yard to the GHS25 (Herbert, D.). ALTY GHS delay of game 5 yards to the GHS20. an, Whit pass incomplete to Rogan, Michael (James, Chase). Andrew punt 27 yards to the GHS47, Cobb, Randall return 3 yards to GHS44 (Harris, William). Delays, minus 4 yards, TOP 01:14 ALCOA drive start at 05:13. Hodge, Troy rush for 4 yards to the GHS40 (Lovell, Tyler). Toney, Jaron rush for 5 yards to the GHS35 (Gillaspie, A.). Toney, Jaron rush for 5 yards to the GHS30, <b>1ST DOWN AHS</b> (Rogan, Michael).
G 1-10 C G 2-10 C G 3-9 C G 3-14 C G 4-14 C A 1- A 1- A 2- A 3- A 1-	324 324 325 320 -10 G -10 G -6 G -1 G -1 G	GOOD Maha Good <i>PENA</i> Maha Rush the - 3 p 44 44 44 35	yards to the GHS24 (Foster, Cameron). DPASTURE drive start at 06:27. an, Whit pass incomplete to Hambrick, John (Miles, Connor). Alloe, Thomas rush for 1 yard to the GHS25 (Herbert, D.). ALTY GHS delay of game 5 yards to the GHS20. an, Whit pass incomplete to Rogan, Michael (James, Chase). Andrew punt 27 yards to the GHS47, Cobb, Randall return 3 yards to GHS44 (Harris, William). Delays, minus 4 yards, TOP 01:14 ALCOA drive start at 05:13. Hodge, Troy rush for 4 yards to the GHS40 (Lovell, Tyler). Toney, Jaron rush for 5 yards to the GHS35 (Gillaspie, A.). Toney, Jaron rush for 5 yards to the GHS30, <b>1ST DOWN AHS</b> (Rogan, Michael). Warren, Darryl rush for loss of 1 yard to the GHS31 (Emebunor, W.).
G 1-10 C G 2-10 C G 3-9 C G 3-14 C G 4-14 C 	324 325 320  -10 G -10 G -1 G -1 G -11 G	GOOD Maha Good <i>PENA</i> Maha Rush the - 3 p 44 44 44 35 30 31	yards to the GHS24 (Foster, Cameron). DPASTURE drive start at 06:27. an, Whit pass incomplete to Hambrick, John (Miles, Connor). Alloe, Thomas rush for 1 yard to the GHS25 (Herbert, D.). ALTY GHS delay of game 5 yards to the GHS20. an, Whit pass incomplete to Rogan, Michael (James, Chase). ang, Andrew punt 27 yards to the GHS47, Cobb, Randall return 3 yards to GHS44 (Harris, William). Delays, minus 4 yards, TOP 01:14 ALCOA drive start at 05:13. Hodge, Troy rush for 4 yards to the GHS40 (Lovell, Tyler). Toney, Jaron rush for 5 yards to the GHS35 (Gillaspie, A.). Toney, Jaron rush for 5 yards to the GHS30, <b>1ST DOWN AHS</b> (Rogan, Michael). Warren, Darryl rush for 1 oss of 1 yard to the GHS31 (Emebunor, W.). Warren, Darryl rush for 7 yards to the GHS24 (Gillaspie, A.).
G 1-10 C G 2-10 C G 3-9 C G 3-14 C G 4-14 C 	324 324 325 320 -10 G -10 G -6 G -1 G -1 G	GOOD Maha Good <i>PENA</i> Maha Rush the - 3 p 44 44 44 35 30 31	yards to the GHS24 (Foster, Cameron). DPASTURE drive start at 06:27. an, Whit pass incomplete to Hambrick, John (Miles, Connor). Alloe, Thomas rush for 1 yard to the GHS25 (Herbert, D.). ALTY GHS delay of game 5 yards to the GHS20. an, Whit pass incomplete to Rogan, Michael (James, Chase). ang, Andrew punt 27 yards to the GHS47, Cobb, Randall return 3 yards to GHS44 (Harris, William). Delays, minus 4 yards, TOP 01:14 ALCOA drive start at 05:13. Hodge, Troy rush for 4 yards to the GHS40 (Lovell, Tyler). Toney, Jaron rush for 5 yards to the GHS35 (Gillaspie, A.). Toney, Jaron rush for 5 yards to the GHS30, <b>1ST DOWN AHS</b> (Rogan, Michael). Warren, Darryl rush for 1 oss of 1 yard to the GHS31 (Emebunor, W.). Warren, Darryl rush for 7 yards to the GHS24 (Gillaspie, A.). Toney, Jaron rush for 7 yards to the GHS24 (Gillaspie, A.).
G 1-10 C G 2-10 C G 3-9 C G 3-14 C G 4-14 C 	324 325 320  -10 G -10 G -1 G -1 G -11 G	GOOD Maha Good <i>PENA</i> Maha Rush the - 3 p 44 44 44 35 30 31	yards to the GHS24 (Foster, Cameron). DPASTURE drive start at 06:27. an, Whit pass incomplete to Hambrick, John (Miles, Connor). Alloe, Thomas rush for 1 yard to the GHS25 (Herbert, D.). ALTY GHS delay of game 5 yards to the GHS20. an, Whit pass incomplete to Rogan, Michael (James, Chase). ang, Andrew punt 27 yards to the GHS47, Cobb, Randall return 3 yards to GHS44 (Harris, William). Delays, minus 4 yards, TOP 01:14 ALCOA drive start at 05:13. Hodge, Troy rush for 4 yards to the GHS40 (Lovell, Tyler). Toney, Jaron rush for 5 yards to the GHS35 (Gillaspie, A.). Toney, Jaron rush for 5 yards to the GHS30, <b>1ST DOWN AHS</b> (Rogan, Michael). Warren, Darryl rush for 1 oss of 1 yard to the GHS31 (Emebunor, W.). Warren, Darryl rush for 7 yards to the GHS24 (Gillaspie, A.).
G 1-10 C G 2-10 C G 3-9 C G 3-14 C G 4-14 C 	324 325 320  -10 G -10 G -1 G -1 G -11 G	GOOD Maha Good <i>PENA</i> Maha Rush the - 3 p 44 44 44 35 30 31 31 32	yards to the GHS24 (Foster, Cameron). DPASTURE drive start at 06:27. an, Whit pass incomplete to Hambrick, John (Miles, Connor). Alloe, Thomas rush for 1 yard to the GHS25 (Herbert, D.). ALTY GHS delay of game 5 yards to the GHS20. an, Whit pass incomplete to Rogan, Michael (James, Chase). ang, Andrew punt 27 yards to the GHS47, Cobb, Randall return 3 yards to GHS44 (Harris, William). Delays, minus 4 yards, TOP 01:14 ALCOA drive start at 05:13. Hodge, Troy rush for 4 yards to the GHS40 (Lovell, Tyler). Toney, Jaron rush for 5 yards to the GHS35 (Gillaspie, A.). Toney, Jaron rush for 5 yards to the GHS30, <b>1ST DOWN AHS</b> (Rogan, Michael). Warren, Darryl rush for 1 oss of 1 yard to the GHS31 (Emebunor, W.). Warren, Darryl rush for 7 yards to the GHS24 (Gillaspie, A.). Toney, Jaron rush for 7 yards to the GHS24 (Gillaspie, A.).
G 1-10 C G 2-10 C G 3-9 C G 3-14 C G 4-14 C A 1- A 1- A 2- A 3- A 1- A 2- A 3- A 1- A 2- A 3- A 1- A 2- A 3- A 1- A 1- A 2- A 3- A 1- A 1- A 2- A 3- A 1- A 2- A 3- A 1- A 2- A 3- A 1- A 1- A 1- A 1- A 1- A 1- A 1- A 1	324 325 320 320 -10 G -10 G -1 G -11 G -11 G -11 G -4 G	GOOD Maha Good <i>PENA</i> Maha Rush the - 3 p 44 44 44 44 35 30 31 31 32 31 32	yards to the GHS24 (Foster, Cameron). DPASTURE drive start at 06:27. an, Whit pass incomplete to Hambrick, John (Miles, Connor). Alloe, Thomas rush for 1 yard to the GHS25 (Herbert, D.). ALTY GHS delay of game 5 yards to the GHS20. an, Whit pass incomplete to Rogan, Michael (James, Chase). Andrew punt 27 yards to the GHS47, Cobb, Randall return 3 yards to GHS44 (Harris, William). Delays, minus 4 yards, TOP 01:14 ALCOA drive start at 05:13. Hodge, Troy rush for 4 yards to the GHS40 (Lovell, Tyler). Toney, Jaron rush for 5 yards to the GHS35 (Gillaspie, A.). Toney, Jaron rush for 5 yards to the GHS30, <b>1ST DOWN AHS</b> (Rogan, Michael). Warren, Darryl rush for 1 oss of 1 yard to the GHS31 (Emebunor, W.). Warren, Darryl rush for 7 yards to the GHS24 (Gillaspie, A.). Toney, Jaron rush for 7 yards to the GHS24 (Gillaspie, A.).
G 1-10 C G 2-10 C G 3-9 C G 3-14 C G 4-14 C A 1- A 1- A 2- A 3- A 1- A 2- A 3- A 1- A 2- A 3- A 1- A 2- A 3- A 1- A 1- A 2- A 3- A 1- A 1- A 2- A 3- A 1- A 2- A 3- A 1- A 2- A 3- A 1- A 1- A 1- A 1- A 1- A 1- A 1- A 1	324 324 325 320  -10 G -10 G -10 G -11 G -11 G -11 G -11 G	GOOD Maha Good <i>PENA</i> Maha Rush the - 3 p 44 44 44 44 35 30 31 31 32 31 32 31 32 31 32 31 32 31 32 31 32 31 32 31 32 31 32 31 32 31 32 31 32 31 32 31 32 31 32 31 32 31 32 32 31 32 32 32 33 33 33 33 33 33 33 33 33 33	yards to the GHS24 (Foster, Cameron). DPASTURE drive start at 06:27. an, Whit pass incomplete to Hambrick, John (Miles, Connor). Hoe, Thomas rush for 1 yard to the GHS25 (Herbert, D.). ALTY GHS delay of game 5 yards to the GHS20. an, Whit pass incomplete to Rogan, Michael (James, Chase). ALTY GHS delay of yards to the GHS47, Cobb, Randall return 3 yards to GHS44 (Harris, William). blays, minus 4 yards, TOP 01:14 ALCOA drive start at 05:13. Hodge, Troy rush for 4 yards to the GHS40 (Lovell, Tyler). Toney, Jaron rush for 5 yards to the GHS35 (Gillaspie, A.). Toney, Jaron rush for 5 yards to the GHS30, <b>1ST DOWN AHS</b> (Rogan, Michael). Warren, Darryl rush for 1 oss of 1 yard to the GHS31 (Emebunor, W.). Warren, Darryl rush for 4 yards to the GHS20, <b>1ST DOWN AHS</b> (Gillaspie, A.). Warren, Darryl rush for 2 yards to the GHS18 (Gillaspie, A.).
G 1-10 C G 2-10 C G 3-9 C G 3-14 C G 4-14 C A 1- A 1- A 2- A 3- A 3- A 1- A 2- A 3- A 3- A 3- A 3- A 3- A 3- A 3- A 3	324 324 325 320 320 -10 G -10 G -1 G -11 G -11 G -11 G -11 G -1 G -1	GOOD Maha Good <i>PENA</i> Maha Rush the - 3 p 44 44 44 35 30 31 31 32 31 32 31 32 31 32 31 32 31 32 31 32 31 32 31 32 31 32 31 32 31	<pre>yards to the GHS24 (Foster, Cameron). DPASTURE drive start at 06:27. un, Whit pass incomplete to Hambrick, John (Miles, Connor). Hloe, Thomas rush for 1 yard to the GHS25 (Herbert, D.). ALTY GHS delay of game 5 yards to the GHS20. un, Whit pass incomplete to Rogan, Michael (James, Chase). hing, Andrew punt 27 yards to the GHS47, Cobb, Randall return 3 yards to GHS44 (Harris, William). Delays, minus 4 yards, TOP 01:14 ALCOA drive start at 05:13. Hodge, Troy rush for 4 yards to the GHS40 (Lovell, Tyler). Toney, Jaron rush for 5 yards to the GHS35 (Gillaspie, A.). Toney, Jaron rush for 5 yards to the GHS30, <b>1ST DOWN AHS</b> (Rogan, Michael). Warren, Darryl rush for 1 oss of 1 yard to the GHS31 (Emebunor, W.). Warren, Darryl rush for 7 yards to the GHS20, <b>1ST DOWN AHS</b> (Gillaspie, A.). Warren, Darryl rush for 2 yards to the GHS18 (Gillaspie, A.). Warren, Darryl rush for 2 yards to the GHS18 (Dawson, S.), PENALTY AHS illegal block 10 yards to the GHS28.</pre>
G 1-10 C G 2-10 C G 3-9 C G 3-14 C G 4-14 C A 1- A 1- A 2- A 3- A 3- A 1- A 2- A 3- A 3- A 3- A 3- A 3- A 3- A 3- A 3	324 324 325 320 320  -10 G -10 G -11 G -11 G -11 G -11 G -18 G	GOOD Maha Good <i>PENA</i> Maha Rush the - 3 p 44 44 44 40 35 30 31 32 31 32 31 32 31 32 31 32 33 31 32 33 33 33 33 33 33 33 33 33 33 33 33	<pre>yards to the GHS24 (Foster, Cameron). DPASTURE drive start at 06:27. un, Whit pass incomplete to Hambrick, John (Miles, Connor). Hloe, Thomas rush for 1 yard to the GHS25 (Herbert, D.). LLTY GHS delay of game 5 yards to the GHS20. un, Whit pass incomplete to Rogan, Michael (James, Chase). hing, Andrew punt 27 yards to the GHS47, Cobb, Randall return 3 yards to GHS44 (Harris, William). olays, minus 4 yards, TOP 01:14 ALCOA drive start at 05:13. Hodge, Troy rush for 4 yards to the GHS40 (Lovell, Tyler). Toney, Jaron rush for 5 yards to the GHS35 (Gillaspie, A.). Toney, Jaron rush for 5 yards to the GHS30, <b>1ST DOWN AHS</b> (Rogan, Michael). Warren, Darryl rush for loss of 1 yard to the GHS31 (Emebunor, W.). Warren, Darryl rush for 7 yards to the GHS24 (Gillaspie, A.). Toney, Jaron rush for 2 yards to the GHS20, <b>1ST DOWN AHS</b> (Gillaspie, A.). Warren, Darryl rush for 2 yards to the GHS18 (Gillaspie, A.). Warren, Darryl rush for 2 yards to the GHS18 (Dawson, S.), PENALTY AHS illegal block 10 yards to the GHS28. 2nd and 18.</pre>
G 1-10 C G 2-10 C G 3-9 C G 3-14 C G 4-14 C A 1- A 1- A 2- A 3- A 3- A 1- A 2- A 3- A 3- A 3- A 3- A 3- A 3- A 3- A 3	324 324 325 320 320 -10 G -10 G -1 G -11 G -11 G -11 G -11 G -1 G -1	GOOD Maha Good <i>PENA</i> Maha Rush the - 3 p 44 44 44 40 35 30 31 32 31 32 31 32 31 32 31 32 33 31 32 33 33 33 33 33 33 33 33 33 33 33 33	<pre>yards to the GHS24 (Foster, Cameron). DPASTURE drive start at 06:27. nn, Whit pass incomplete to Hambrick, John (Miles, Connor). Hoe, Thomas rush for 1 yard to the GHS25 (Herbert, D.). ALTY GHS delay of game 5 yards to the GHS20. nn, Whit pass incomplete to Rogan, Michael (James, Chase). hing, Andrew punt 27 yards to the GHS47, Cobb, Randall return 3 yards to GHS44 (Harris, William). Delays, minus 4 yards, TOP 01:14 ALCOA drive start at 05:13. Hodge, Troy rush for 4 yards to the GHS40 (Lovell, Tyler). Toney, Jaron rush for 5 yards to the GHS35 (Gillaspie, A.). Toney, Jaron rush for 5 yards to the GHS30, <b>1ST DOWN AHS</b> (Rogan, Michael). Warren, Darryl rush for loss of 1 yard to the GHS31 (Emebunor, W.). Warren, Darryl rush for 7 yards to the GHS24 (Gillaspie, A.). Toney, Jaron rush for 2 yards to the GHS20, <b>1ST DOWN AHS</b> (Gillaspie, A.). Warren, Darryl rush for 2 yards to the GHS18 (Gillaspie, A.). Warren, Darryl rush for no gain to the GHS18 (Dawson, S.), <i>PENALTY</i> <i>AHS illegal block 10 yards to the GHS28</i>. 2nd and 18. Warren, Darryl rush for no gain to the GHS28 (Oubre, Justin;Meador,</pre>
G 1-10 C G 2-10 C G 3-9 C G 3-14 C G 4-14 C A 1- A 1- A 2- A 3- A 2- A 3- A 1- A 2- A 3- A 2- A 3- A 2- A 3- A 2- A 3- A 3- A 2- A 3- A 3- A 2- A 3- A 3- A 2- A 3- A 3- A 3- A 3- A 3- A 3- A 3- A 3	324 324 325 320 320  -10 G -10 G -11 G -11 G -11 G -11 G -18 G -18 G	GOOD Maha Good <i>PENA</i> Maha Rush the - 3 p 44 44 44 44 35 30 31 32 31 32 31 32 31 32 32 31 32 32 32 32 33 33 32 32 33 33 32 33 33	<pre>yards to the GHS24 (Foster, Cameron). DPASTURE drive start at 06:27. m, Whit pass incomplete to Hambrick, John (Miles, Connor). Hoe, Thomas rush for 1 yard to the GHS25 (Herbert, D.). ALTY GHS delay of game 5 yards to the GHS20. m, Whit pass incomplete to Rogan, Michael (James, Chase). hing, Andrew punt 27 yards to the GHS47, Cobb, Randall return 3 yards to GHS44 (Harris, William). blays, minus 4 yards, TOP 01:14 ALCOA drive start at 05:13. Hodge, Troy rush for 4 yards to the GHS40 (Lovell, Tyler). Toney, Jaron rush for 5 yards to the GHS36 (Gillaspie, A.). Toney, Jaron rush for 5 yards to the GHS30, <b>1ST DOWN AHS</b> (Rogan, Michael). Warren, Darryl rush for loss of 1 yard to the GHS31 (Emebunor, W.). Warren, Darryl rush for 7 yards to the GHS20, <b>1ST DOWN AHS</b> (Gillaspie, A.). Warren, Darryl rush for 2 yards to the GHS18 (Gillaspie, A.). Warren, Darryl rush for no gain to the GHS18 (Dawson, S.), PENALTY AHS illegal block 10 yards to the GHS28. Warren, Darryl rush for no gain to the GHS28 (Oubre, Justin;Meador, Eric).</pre>
G 1-10 C G 2-10 C G 3-9 C G 3-14 C G 4-14 C A 1- A 1- A 2- A 3- A 2- A 3- A 1- A 2- A 3- A 2- A 3- A 2- A 3- A 2- A 3- A 3- A 2- A 3- A 3- A 2- A 3- A 3- A 2- A 3- A 3- A 3- A 3- A 3- A 3- A 3- A 3	324 324 325 320 320 -10 G -10 G -1 G -11 G -11 G -11 G -11 G -18 G -18 G -18 G -18 G	GOOD Maha Good <i>PENA</i> Maha Rush the 44 44 44 35 30 31 32 31 32 4 32 32 32 32 32 32 32 32 32 32 32 32 32	<pre>yards to the GHS24 (Foster, Cameron). DPASTURE drive start at 06:27. nn, Whit pass incomplete to Hambrick, John (Miles, Connor). Hoe, Thomas rush for 1 yard to the GHS25 (Herbert, D.). ULTY GHS delay of game 5 yards to the GHS20. nn, Whit pass incomplete to Rogan, Michael (James, Chase). hing, Andrew punt 27 yards to the GHS47, Cobb, Randall return 3 yards to GHS44 (Harris, William). olays, minus 4 yards, TOP 01:14 ALCOA drive start at 05:13. Hodge, Troy rush for 4 yards to the GHS40 (Lovell, Tyler). Toney, Jaron rush for 5 yards to the GHS35 (Gillaspie, A.). Toney, Jaron rush for 5 yards to the GHS30, <b>1ST DOWN AHS</b> (Rogan, Michael). Warren, Darryl rush for loss of 1 yard to the GHS31 (Emebunor, W.). Warren, Darryl rush for 7 yards to the GHS24 (Gillaspie, A.). Toney, Jaron rush for 4 yards to the GHS20, <b>1ST DOWN AHS</b> (Gillaspie, A.). Warren, Darryl rush for 2 yards to the GHS18 (Gillaspie, A.). Warren, Darryl rush for no gain to the GHS18 (Dawson, S.), PENALTY AHS illegal block 10 yards to the GHS28. 2nd and 18. Warren, Darryl rush for no gain to the GHS28 (Oubre, Justin;Meador, Eric). End of game, clock 00:00.</pre>
G 1-10 C G 2-10 C G 3-9 C G 3-14 C G 4-14 C A 1- A 1- A 2- A 3- A 2- A 3- A 1- A 2- A 3- A 2- A 3- A 2- A 3- A 2- A 3- A 3- A 2- A 3- A 3- A 2- A 3- A 3- A 2- A 3- A 3- A 3- A 3- A 3- A 3- A 3- A 3	324 324 325 320 320 -10 G -10 G -1 G -11 G -11 G -11 G -11 G -18 G -18 G -18 G -18 G	GOOD Maha Good <i>PENA</i> Maha Rush the 44 44 44 35 30 31 32 31 32 4 32 32 32 32 32 32 32 32 32 32 32 32 32	<pre>yards to the GHS24 (Foster, Cameron). DPASTURE drive start at 06:27. m, Whit pass incomplete to Hambrick, John (Miles, Connor). Hoe, Thomas rush for 1 yard to the GHS25 (Herbert, D.). ALTY GHS delay of game 5 yards to the GHS20. m, Whit pass incomplete to Rogan, Michael (James, Chase). hing, Andrew punt 27 yards to the GHS47, Cobb, Randall return 3 yards to GHS44 (Harris, William). blays, minus 4 yards, TOP 01:14 ALCOA drive start at 05:13. Hodge, Troy rush for 4 yards to the GHS40 (Lovell, Tyler). Toney, Jaron rush for 5 yards to the GHS36 (Gillaspie, A.). Toney, Jaron rush for 5 yards to the GHS30, <b>1ST DOWN AHS</b> (Rogan, Michael). Warren, Darryl rush for loss of 1 yard to the GHS31 (Emebunor, W.). Warren, Darryl rush for 7 yards to the GHS20, <b>1ST DOWN AHS</b> (Gillaspie, A.). Warren, Darryl rush for 2 yards to the GHS18 (Gillaspie, A.). Warren, Darryl rush for no gain to the GHS18 (Dawson, S.), PENALTY AHS illegal block 10 yards to the GHS28. Warren, Darryl rush for no gain to the GHS28 (Oubre, Justin;Meador, Eric).</pre>
G 1-10 C G 2-10 C G 3-9 C G 3-14 C G 4-14 C A 1- A 1- A 2- A 3- A 3- A 1- A 2- A 3- A 3- A 1- A 2- A 3- A 3- A 2- A 3- A 3- A 3- A 3- A 3- A 3- A 3- A 3	324 324 325 320 320 -10 G -10 G -1 G -11 G -11 G -11 G -11 G -18 G -18 G -18 G -18 G	GOOD Maha Good <i>PENA</i> Maha Rush the 44 44 44 35 30 31 32 31 32 4 32 32 32 32 32 32 32 32 32 32 32 32 32	<pre>yards to the GHS24 (Foster, Cameron). DPASTURE drive start at 06:27. nn, Whit pass incomplete to Hambrick, John (Miles, Connor). Hoe, Thomas rush for 1 yard to the GHS25 (Herbert, D.). ULTY GHS delay of game 5 yards to the GHS20. nn, Whit pass incomplete to Rogan, Michael (James, Chase). hing, Andrew punt 27 yards to the GHS47, Cobb, Randall return 3 yards to GHS44 (Harris, William). olays, minus 4 yards, TOP 01:14 ALCOA drive start at 05:13. Hodge, Troy rush for 4 yards to the GHS40 (Lovell, Tyler). Toney, Jaron rush for 5 yards to the GHS35 (Gillaspie, A.). Toney, Jaron rush for 5 yards to the GHS30, <b>1ST DOWN AHS</b> (Rogan, Michael). Warren, Darryl rush for loss of 1 yard to the GHS31 (Emebunor, W.). Warren, Darryl rush for 7 yards to the GHS24 (Gillaspie, A.). Toney, Jaron rush for 4 yards to the GHS20, <b>1ST DOWN AHS</b> (Gillaspie, A.). Warren, Darryl rush for 2 yards to the GHS18 (Gillaspie, A.). Warren, Darryl rush for no gain to the GHS18 (Dawson, S.), PENALTY AHS illegal block 10 yards to the GHS28. 2nd and 18. Warren, Darryl rush for no gain to the GHS28 (Oubre, Justin;Meador, Eric). End of game, clock 00:00.</pre>

GOODPASTURE 3, ALCOA 35

# Play Breakdown Summary

		Good	lpasture	Play Breakdown Summary (Final) 2007 Blue Cross Bowl vs Alcoa (Dec 7, 2007 at Murfreesboro, TN)
Goodpasture				Alcoa
Down	RUN	PASS	Total	Down RUN PASS Total
OVERALL	37	15	52	OVERALL 49 9 58
1ST DOWN	15	4	19	1ST DOWN 20 4 24
2ND DOWN-SHORT	3	0	3	2ND DOWN-SHORT 3 1 4
2ND DOWN-MIDDLE	4	1	5	2ND DOWN-MIDDLE 5 1 6
2ND DOWN-LONG	8	1	9	2ND DOWN-LONG 9 1 10
3RD DOWN-SHORT	4	0	4	3RD DOWN-SHORT 3 0 3
3RD DOWN-MIDDLE	1	1	2	3RD DOWN-MIDDLE 4 1 5
3RD DOWN-LONG	1	7	8	3RD DOWN-LONG 3 1 4
4TH DOWN	1	1	2	4TH DOWN 2 0 2
Goodpasture				Alcoa
Formation R	UN PA	SS T	otal	Formation RUN PASS Total
	37	15	52	49 9 58

# Play Breakdown

Play Breakdown (Final) 2007 Blue Cross Bowl Goodpasture vs Alcoa (Dec 7, 2007 at Murfreesboro, TN)

Goodpasture (Sorted by Play type)

1ST DOWN RUN       (15 RUN, 4 PASS)         1-10 G20 #22       -2 [         1-10 A24 #22       4 [         1-10 G20 #22       8 [         1-10 A40 #24       4 [         1-10 A40 #24       4 [         1-10 A40 #24       4 [         1-10 A40 #24       1 [         1-10 A32 #24       0 [         1-15 G41 #24       11 [         1-10 G36 #24       8 [         1-10 G36 #24       8 [         1-10 A36 #30       3 [         1-10 G35 #30       1 [         1-10 A17 #30       6 [         1-10 G20 #30       5 [         1-10 G20 #4       16 [	1ST DOWN PASS 1-10 G24 #12 to #17 - [ ] 1-10 A35 #12 to #17 - [ ] 1-10 A46 #12 to #22 - [ ] 1-10 G32 #12 to #4 - [ ]
2ND-SHORT RUN (3 RUN, 0 PASS) 2-2 G28 #22 0 [ ] 2-2 A02 #30 1 [ ] 2-2 G44 #4 1 [ ]	2ND-SHORT PASS
2ND-MIDDLE RUN       (4 RUN, 1 PASS)         2-5       G25 #12       1 [ ]         2-4       A48 #22       8 [ ]         2-4       A11 #30       7 [ ]         2-6       A36 #4       3 [ ]	2ND-MIDDLE PASS 2-6 A20 #12 to #30 - [ ]
2ND-LONG       RUN       (8       RUN,       1       PASS)         2-10       A32       #12       9       [       ]         2-9       G47       #12       2       [       ]         2-10       A35       #17       -10       [       ]         2-10       A35       #17       -10       [       ]         2-7       A33       #22       4       [       ]         2-7       A10       #22       5       [       ]         2-9       G36       #22       1       [       ]         2-10       A46       #24       -1       [       ]         2-10       G24       #4       1       [       ]	2ND-LONG PASS 2-10 G32 #12 to #3 INT [ ]

3RD-SHORT RUN	(4 RUN, 0 PASS)	3rd-short pass
3-2 G28 #22	4 [ ]	
3-1 A23 #22	6 [ ]	
3-1 G45 #24	1 [ ]	
3-2 A05 #9	0 [ ]	
3RD-MIDDLE RUN	(1 RUN, 1 PASS)	3RD-MIDDLE PASS
3-3 A29 #9	5 [ ]	3-4 G26 #12 to #17 13 [ ]
3rd-long run (	(1 RUN, 7 PASS)	3RD-LONG PASS
3-11 A47 #30 1	LO [ ]	3-6 A20 #12 to #17 7 [ ]
		3-8 G37 #12 to #17 9 [ ]
		3-20 A45 #12 to #24 5 [ ]
		3-8 A38 #12 to #4 - [ ]
		3-7 G49 #12 to #81 15 [ ]
		3-14 G20 #12 to #9 - [ ]
		3-6 A06 #12 to # SACK [ ]
4TH DOWN RUN (	(1 RUN, 1 PASS)	4TH DOWN PASS
4-2 A05 #9 -	-2 [ ]	4-1 A37 #12 to #17 5 [ ]

# Play Breakdown

#### Play Breakdown (Final) 2007 Blue Cross Bowl Goodpasture vs Alcoa (Dec 7, 2007 at Murfreesboro, TN)

Alcoa (Sorted by Play type)

1ST DOWN RUN       (20 RUN, 4 PASS)         1-10 G30 #1       -1 [         1-10 G20 #1       2 [         1-10 G39 #15       15 [         1-10 G43 #15       2 [         1-10 G43 #15       2 [         1-10 G26 #15       1         1-10 G26 #15       4 [         1-10 A20 #15       3 [         1-10 A20 #15       3 [         1-10 A39 #2       6 [         1-10 A10 #2       8 [         1-10 A45       2         1-10 A21 #2       4 [         1-10 A22 #21       1         1-10 G11 #21       3 [         1-10 G46 #21       8 [         1-10 G44 #21       4 [	1ST DOWN PASS 1-4 G04 #7 to #2 2 [ ] 1-18 A49 #7 to #21 25 [ ] 1-10 A23 #7 to #3 - [ ] 1-10 G14 #7 to #89 14 [ ]
1-10 G12 #7 5 [ ]	
2ND-SHORT RUN (3 RUN, 1 PASS) 2-2 G02 #21 2 [ ] 2-2 A18 #21 5 [ ] 2-2 A46 #7 8 [ ]	2ND-SHORT PASS 2-2 G38 #7 to # SACK [ ]
2ND-MIDDLE RUN (5 RUN, 1 PASS)         2-6       G40 #15       5 [         2-6       A49 #21       3 [         2-5       G07 #21       3 [         2-6       A16 #7       6 [         2-4       A45 #7       16 [	2ND-MIDDLE PASS 2-6 G22 #7 to #3 - [ ]
2ND-LONG       RUN       (9       RUN, 1       PASS)         2-18       G28       #1       0       [       ]         2-11       G31       #1       7       [       ]         2-8       G18       #1       0       [       ]         2-7       G10       #21       10       [       ]         2-7       G28       #21       3       [       ]         2-7       A23       #7       16       [       ]	2ND-LONG PASS 2-9 A09 #7 to #3 - [ ]

2-10 A23 #7 4 [ ]	
2-9 A23 #7 5 [ ]	
2-7 G08 #7 -1 [ ]	
3RD-SHORT RUN (3 RUN, 0 PASS)	3RD-SHORT PASS
3-1 G35 #15 5 [ ]	
3-1 G22 #21 8 [ ]	
3-2 G04 #7 4 [ ]	
3RD-MIDDLE RUN (4 RUN, 1 PASS)	3RD-MIDDLE PASS
3-4 G24 #15 4 [ ]	3-4 A28 #7 to #3 3 [ ]
3-4 G40 #21 9 [ ]	
3-4 G25 #7 13 [ ]	
3-3 G48 #7 5 [ ]	
3RD-LONG RUN (3 RUN, 1 PASS)	3RD-LONG PASS
3-8 G09 #21 7 [ ]	3-6 A27 #7 to #89 - [ ]
3-9 A09 #7 11 [ ]	
3-6 G22 #7 18 [ ]	
4TH DOWN RUN (2 RUN, 0 PASS)	4TH DOWN PASS
4-1 A31 #7 2 [ ]	
4-1 G02 #7 2 [ ]	

# 2006 Class 2A Football Playoffs

November 3 - December 1, 2006





Notes:

Scoring Summary (Final) 2006 Blue Cross Bowl Alcoa vs Goodpasture (Dec 01, 2006 at Murfreesboro, Tenn.) Alcoa (13-2) vs. Goodpasture (14-1) Date: Dec 01, 2006 Site: Murfreesboro, Tenn. Stadium: Floyd Stadium Attendance: 2022 1234 Score by Quarters Score _____ ____ Alcoa..... 7 3 7 14 - 31 Goodpasture..... 3 0 0 0 - 3 Scoring Summary: 1st 08:49 AHS - Lanxter, Kyrus 51 yd pass from Cobb, Randall (Guzzo, Reed kick) 6 plays, 70 yards, TOP 3:11, AHS 7 - GHS 0 02:19 GHS - Paul, Clay 22 yd field goal 15 plays, 73 yards, TOP 6:30, AHS 7 - GHS 3 2nd 11:14 AHS - Guzzo, Reed 27 yd field goal 7 plays, 70 yards, TOP 3:05, AHS 10 - GHS 3 3rd 07:38 AHS - Shiverdecker, C 8 yd run (Guzzo, Reed kick) 6 plays, 41 yards, TOP 2:49, AHS 17 - GHS 3 4th 11:45 AHS - Lanxter, Kyrus 23 yd pass from Cobb, Randall (Guzzo, Reed kick) 10 plays, 95 yards, TOP 3:25, AHS 24 - GHS 3 06:21 AHS - Shiverdecker, C 5 yd run (Guzzo, Reed kick) 4 plays, 75 yards, TOP 1:46, AHS 31 - GHS 3

Kickoff time: 7:07 End of Game: 9:32 Total elapsed time: 2:25 Officials: Referee: Bob Mayes; Umpire: Jim Victory; Linesman: Bart Fite; Line judge: Rob Gideon; Back judge: John Young; Field judge: ECO Hester Gibb; Scorer: Layman/Morris; Temperature: 31 Wind: NW 6 mph Weather: Fair

Offensive MVP: Kyrus Laxter (AHS) Defensive MVP: Bart Hicks (AHS) Record: Most tackles in championship game:18 Aaron Gillespie (GCS) Team Statistics (Final) 2006 Blue Cross Bowl Alcoa vs Goodpasture (Dec 01, 2006 at Murfreesboro, Tenn.)

	AHS	GHS
FIRST DOWNS	19	20
Rushing	13	14
Passing	6	4
Penalty	0	2
NET YARDS RUSHING	224	199
Rushing Attempts	39	45
Average Per Rush	5.7	4.4
Yards Gained Rushing	254	204
Yards Lost Rushing	30	5
NET YARDS PASSING	199	74
Completions-Attempts-Int	9-13-0	5-11-2
Average Per Attempt	15.3	6.7
Average Per Completion	22.1	14.8
TOTAL OFFENSE YARDS	423	273
Total offense plays	52	56
Average Gain Per Play	8.1	4.9
Fumbles: Number-Lost	1-0	2-0
Penalties: Number-Yards	7-50	2-15
PUNTS-YARDS	3-122	2-38
Average Yards Per Punt	40.7	19.0 19.0
Net Yards Per Punt	40.7	19.0
Inside 20	2	0
50+ Yards Touchbacks	0 0	0
Fair catch	0	0
KICKOFFS-YARDS	6-264	2-70
Average Yards Per Kickoff	44.0	35.0
Net Yards Per Kickoff	29.2	35.0
Touchbacks	0	0
Punt returns: Number-Yards-TD.	0-0-0	0-0-0
Average Per Return	0.0	0.0
Kickoff returns: Number-Yds-TD	1-0-0	5-89-0
Average Per Return	0.0	17.8
Interceptions: Number-Yds-TD	2-9-0	0-0-0
Fumble Returns: Number-Yds-TD.	0 - 0 - 0	0 - 0 - 0
Miscellaneous Yards	0	0
Possession Time	24:13	22:14
1st Quarter	5:30	6:30
2nd Quarter	8:18	3:42
3rd Quarter	5:59	4:28
4th Quarter	4:26	7:34
Third-Down Conversions	4 of 8	3 of 9
Fourth-Down Conversions	0 of 0	1 of 3
Red-Zone Scores-Chances	4-4	1-2
Sacks By: Number-Yards	0-0	3-22
PAT Kicks	4-4	0-0
Field Goals	1-1	1-1

# Individual Statistics

Individual Statistics (Final) 2006 Blue Cross Bowl Alcoa vs Goodpasture (Dec 01, 2006 at Murfreesboro, Tenn.)

Goodpasture

### Alcoa

Rushing	No	Gain	Lo	oss	Net	: TI	) Lg	A	vg
Shiverdecker, C				8			43		
Tate, Darrell									
Sommer, Brian	2	27		0	27	7 C	25	13	.5
Cobb, Randall Totals	7	24		22	2	2 0	8 (	0	.3
Totals	39	254		30	224	1 2	43	5	.7
Passing									
Cobb, Randall	1	L3-9-	0	1	99	2	64		3
Totals	1	L3-9-	0	1	99	2	64		3
Receiving						ong			
Lanxter. Kvrus		6 1	73		2	64			
Sommer, Brian		3	26		0	15			
Totals		9 1							
Punting		<b>э.</b> Ү					[ In:	20	TB
Thompson, Sam							2	2	0
Totals		3 1	22	40	.7	42	2	2	0
	I	Punts		Kic	koff	s	Inte	erce	ept
All Returns	I No .	Punts Yds.	Lg	Kic No.	koff Yds.	s Lg	Into.	erce Yds	ept .Lg
	No .	Yds.	Lg	No.	Yds.	Lg	No.	Yds	.Lg
Lanxter, Kyrus	<b>NO</b> . 0	. <b>Yds.</b>	<b>Lg</b> 	No.	<b>Yds.</b> 	. <b>Lg</b> 	<b>No.</b>	<b>Yds</b> 	. <b>Lg</b>  0
Lanxter, Kyrus Sommer, Brian	<b>NO</b> . 0 0	Yds.	<b>Lg</b>  0 0	No. 1 0	<b>Yds.</b>  0 0	. <b>Lg</b>  0 0	No.: 0 1	<b>Yds</b>  0 -1	• <b>Lg</b>  0 0
Lanxter, Kyrus	<b>No</b> 0 0 0	Yds.	<b>Lg</b> 0 0 0	No. 1 0 0	<b>Yds.</b>  0 0 0	. <b>Lg</b> 0 0 0	No.: 0 1	<b>Yds</b>  0 -1 10	• <b>Lg</b>  0 0 10
Lanxter, Kyrus Sommer, Brian Thompson, Sam Totals Field goal attem	<b>No</b> . 0 0 0 0	.Yds. 0 0 0 0	<b>Lg</b> 0 0 0	No. 1 0 0	<b>Yds.</b>  0 0 0	. <b>Lg</b> 0 0 0	No.3	<b>Yds</b>  0 -1 10	• <b>Lg</b>  0 0 10
Lanxter, Kyrus Sommer, Brian Thompson, Sam Totals	<b>No</b> 0 0 0 0 0	.Yds. 0 0 0 0	<b>Lg</b> 0 0 0	No. 1 0 1	Yds.	Lg 0 0 0	No. 7	<b>Yds</b>  -1 10 9	• <b>Lg</b>  0 0 10
Lanxter, Kyrus Sommer, Brian Thompson, Sam Totals Field goal atter Guzzo, Reed Kickoffs	No. 0 0 0 0 0 2nc	.Yds. 0 0 0 0	Lg 0 0 0 0	No. 1 0 1 27	Yds. 0 0 0 0 9 0 9 0 9 0 8	. <b>Lg</b> 0 0 0 0	No.3 0 1 2 Good <b>Avg</b>	<b>Yds</b>  -1 10 9	• <b>Lg</b>  0 0 10
Lanxter, Kyrus Sommer, Brian Thompson, Sam Totals <b>Field goal atten</b> Guzzo, Reed	No. 0 0 0 0 0 0 0 0 0 0 0 0 0 0 0 0 0 0 0	.Yds. 0 0 0 0 5 1 11: <b>2</b> <b>Y</b>	Lg 0 0 0 0 14 ds	No. 1 0 1 27 <b>TB</b>	<b>Yds</b> . 0 0 0 0 0 yds <b>OE</b>	<b>Lg</b> 0 0 0 0 3 	No.3 0 1 2 Good <b>Avg</b>	<b>Yds</b>  -1 10 9	• <b>Lg</b>  0 0 10
Lanxter, Kyrus Sommer, Brian Thompson, Sam Totals Field goal atter Guzzo, Reed Kickoffs	No. 0 0 0 0 0 0 0 0 0 0 0 0 0 0 0 0 0 0 0	.Yds. 0 0 0 0 5 1 11: <b>2</b> <b>Y</b>	Lg 0 0 0 0 14 ds	No. 1 0 1 27 <b>TB</b>	<b>Yds</b> . 0 0 0 0 0 yds <b>OE</b>	<b>Lg</b> 0 0 0 0 3 	No.3 0 1 2 Good <b>Avg</b>	<b>Yds</b>  -1 10 9	• <b>Lg</b>  0 0 10
Lanxter, Kyrus Sommer, Brian Thompson, Sam Totals Field goal atter Guzzo, Reed Kickoffs	No. 0 0 0 0 0 0 0 0 0 0 0 0 0 0 0 0 0 0 0	.Yds. 0 0 0 0 5 1 11: <b>2</b> <b>Y</b>	Lg 0 0 0 0 14 ds	No. 1 0 1 27 <b>TB</b>	<b>Yds</b> . 0 0 0 0 0 yds <b>OE</b>	<b>Lg</b> 0 0 0 0 3 	No.3 0 1 2 Good <b>Avg</b>	<b>Yds</b>  -1 10 9	• <b>Lg</b>  0 0 10

Rushing	No	Gain	Los	s	Net	TD	Гâ	Avg	-
Lovell, Reece	15			0				5.3	3
Harris, Dwain		39		0		0			
Medley, Shantz				0	27	0	14	4.5	5
Mayes, Tracy	6	23						3.7	
Stroud, Coleman	7	23		4	19	0	12	2.7	7
Anglea, B.	1	6		0	6	0	6	6.(	)
Rogan, M.	1 1 2	5		0	5	0	5	5.0	)
	-	-							
Totals	45	204		5	199	0	16	4.4	1
Passing						DЬ	ong	Sack	c
Stroud, Coleman			 1			· 0	26		-
Mahan, Whit								(	-
Totals	-	11-5-2	2	7	4	0		(	
Receiving		<b>5.</b> Yo	ls	TD	Lo	ng			
Beavers, KJ		3 !	 57	0		 26			
Darnell, Logan			10	0		10			
Medley, Shantz		1	7	0		7			
Medley, Shantz Totals		5 '	74	0		26			
Punting	No	<b>5.</b> Yo	ls	Av	gь	ong	In	20	тв
Stroud, Coleman		2 3	 38	19.	0	24		0	0
Totals		2 3	38	19.	0	24		0	0
		Punts							
All Returns									
Lovell, Tyler	0	0	0	2	23	15	0	0	
Cunningham, B.	0	0	0	2	48	38	0	0	0
Mayes, Tracy	0	0	0	1	18	18	0	0	0
Totals	0	0	0	5	89	38	0	0	
Field goal atter									

Paul, Clay	1st	02:19	22	yds	- Good
Kickoffs	No.	Yds	тв	ОВ	Avg
Paul, Clay	2	70	0	0	35.0

FUMBLES: Alcoa-Tate, Darrell 1-0. Goodpasture-Mahan, Whit 2-0.

Drive Chart (Final) 2006 Blue Cross Bowl Alcoa vs Goodpasture (Dec 01, 2006 at Murfreesboro, Tenn.)

Team	Qtr							Ended How Lo		Cons Pl-Yds	
	 1et		12:00				08:49	*TOUCHI		6-70	 3:11
AHS				Kickof				*FIELD		7-70	
AHS				Punt				Punt			
AHS				Interd						10-26	
AHS										0-0	
AHS			10:27	Punt		G00	07:38	*TOUCH	DOWN	6-41	2:49#
AHS			03:10	Downs		G00	11:45	*TOUCH	DOWN	6-41 10-95 4-75	3:25#
AHS			08:07	Downs		G00	06:21	*TOUCH	DOWN	4-75	1:46#
AHS			04:01	Intero	eption	n A13	01:36	Punt		3-3	2:25
GHS	1st	G40	12:00	Posses	sion	G40	12:00	Kicko:	Ef	0-0	0:00
GHS	1st	G22	08:49	Kickof	f	A05				15-73	
GHS	2nd	G38	11:14	Kickof				Dunt		7 11	2.20
GHS	2nd	G14	05:08	Punt		G49 A38 G11	04:05			n 4-48	
GHS	2nd	G11	00:00	Punt			00:00	End of	E half	0-0	0:00
GHS	3rd	G23		Kickof			10:27	Punt		3-4	0:00
GHS	3rd	G23	07:29	Kickof	f	A04				13-73	4:19#
GHS	4th		11:45	Kickof	f	A26	08:07	Downs		7-26	3:38
GHS	4th	G31	06:21	Kickof	f	A38	04:01	Inter	ception	7-26 n 5-31 3-17	2:20
GHS	4th	G48	01:36	Punt		A35	00:00	End of	E half	3-17	1:36
AHS				1st Qtr				lst Half	2nd	Total	
Time of											
3rd Down											
			n	A25	A24	A32	A17	A24	A24	A24	
Avg Fiel	d Pos	SILLIO	.1	1125							
Avg Fiel 4th Down							0/0		0/0	0/0	
-				0/0 <b>1st</b>	0/0 <b>2nd</b>	0/0 <b>3rd</b>	0/0 <b>4th</b>	0/0 <b>1st</b>	0/0 <b>2nd</b>		
4th Down				0/0 <b>1st</b> Qtr	0/0 2nd Qtr	0/0 <b>3rd</b> Qtr	0/0 4th Qtr	0/0 <b>1st</b>	0/0 2nd Half	Total	
4th Down GHS Time of	Conv	versio	ons 	0/0 <b>1st</b> <b>Qtr</b> 06:30	0/0 2nd Qtr 03:42	0/0 3rd Qtr 04:28	0/0 4th Qtr 07:34	0/0 <b>1st</b> Half 10:12	0/0 2nd Half 12:02	<b>Total</b> 22:14	
4th Down GHS Time of 3rd Down	posse Conv	versio  ession versio	ons  n ons	0/0 <b>1st</b> <b>Qtr</b> 06:30 1/2	0/0 2nd Qtr 03:42 0/1	0/0 3rd Qtr 04:28 0/3	0/0 4th Qtr 07:34 2/3	0/0 <b>1st</b> <b>Half</b> 10:12 1/3	0/0 2nd Half 12:02 2/6	<b>Total</b> 22:14 3/9	
4th Down GHS Time of	posse Conv .d Pos	versio ession versio	ons  n ons n	0/0 <b>1st</b> <b>Qtr</b> 06:30 1/2 G22	0/0 2nd Qtr 03:42 0/1 G26	0/0 3rd Qtr 04:28 0/3 G23	0/0 4th Qtr 07:34 2/3 G42	0/0 <b>1st</b> <b>Half</b> 10:12 1/3 G24	0/0 2nd Half 12:02 2/6	<b>Total</b> 22:14 3/9 G32	

### Drive Chart (By Quarter)

		Drive S	tarted	1	Drive H	Inded	Consumed		
	Qtr Spot			_		How Lost			
						Kickoff			
AHS	1st A30					*TOUCHDOWN			
GHS	1st G22	08:49	Kickoff	A05	02:19	*FIELD GOAL	15-73	6:30#	
AHS	1st A20	02:19	Kickoff	G10	11:14	*FIELD GOAL	7-70	3:05#	
GHS	2nd G38	11:14	Kickoff	G49	08:35	Punt	7-11	2:39	
AHS	2nd A27	08:35	Punt	A45	05:08	Punt	7-18	3:27	
GHS	2nd G14	05:08	Punt	A38	04:05	Interception	4-48	1:03	
AHS	2nd A22	04:05	Interception	A48	00:00	Punt	10-26	4:05	
GHS	2nd G11	00:00	Punt	G11	00:00	End of half	0-0	0:00	
AHS	3rd A40	12:00	Possession	A40	10:27	Kickoff	0-0	1:33	
GHS	3rd G23	00:00	Kickoff	G27	10:27	Punt	3-4	0:00	
AHS	3rd G41	10:27	Punt	G00	07:38	*TOUCHDOWN	6-41	2:49#	
GHS	3rd G23	07:29	Kickoff	A04	03:10	Downs	13-73	4:19#	
AHS	3rd A05	03:10	Downs	G00	11:45	*TOUCHDOWN	10-95	3:25#	
GHS	4th G48	11:45	Kickoff	A26	08:07	Downs	7-26	3:38	
AHS	4th A25	08:07	Downs	G00	06:21	*TOUCHDOWN	4-75	1:46#	
GHS	4th G31	06:21	Kickoff	A38	04:01	Interception	5-31	2:20	
AHS	4th A10	04:01	Interception	A13	01:36	Punt	3-3	2:25	
GHS	4th G48				00:00	End of half	3-17	1:36	

# Defensive Statistics

# Defensive Statistics (Final) 2006 Blue Cross Bowl

Alcoa vs Goodpasture (Dec 01, 2006 at Murfreesboro, Tenn.)

## Player	Solo	Ast	Tot	TFL/Yds	FF	FR-Yd	Intc	BrUp	Blkd	Sack/Yds	QН
2 Hicks, Bart	10	7	17								
21 Hodge, Troy	9	3	12	1.0/3							
5 Green, Alex	6	1	7	•							
54 Dunkin, Justin	5	1	6	1.0/1							
90 Sykes, Rae	2	3	5								
4 Lanxter, Kyrus	3	1	4	1.0/1					•	•	
3 Thompson, Sam	3		3				1-10		•	•	
56 Marsh, Cody	1	1	2						•		
6 Sommer, Brian	1	1	2				11		•		
95 Cooper, Neil	1	1	2						•		
89 Robinson, T.	1		1		•						
88 Keller, Bobby	1		1		•	•			•	•	•
60 Brewer, Corey	•	1	1	•	•	•	•	•	•	•	•

Goo	odpasture	٤
шш	<b>D</b> 1	

## Player	Solo	Ast	Tot	TFL/Yds	FF	FR-Yd	Intc	BrUp	Blkd	Sack/Yds	QH
30 Gillaspie, A.	 9	9	18	0.5/0			•	•			
7 Darnell, Logan	4	3	7	0.5/1						•	
56 Groves, Q.	2	4	б	•						•	
9 Rogan, M.	4		4								
24 Cunningham, B.	4		4	1.0/2	1						
74 Fisher, Mark	3	1	4	1.0/3						1/3	
33 Harris, Dwain	2	2	4	2.0/15						1/12	
44 Lovell, Reece	2	2	4	1.0/7						1/7	
1 Stroud, Coleman	2		2	1.0/3							
25 Clary, Josh		2	2								
5 Lovell, Tyler	1		1								
28 Anglea, B.	1		1								
42 Sutton, Jon.		1	1								

### Play-by-Play Summary (1st Quarter)

A 1-10 A40	Change of possession, GHS ball on GHS40, 1st and 10.								
	Paul, Clay kickoff 30 yards to the AHS30, fair catch by Tate, Darrell. A 1-10 A30 ALCOA drive start at 12:00 (1st). A 1-10 A30 Cobb, Randall pass complete to Lanxter, Kyrus for 8 yards to the AHS38 (Stroud, Coleman).								
A 2-2 A38	Shiverdecker, C rush for 3 yards to the AHS41, <b>1ST DOWN AHS</b> (Darnell, Logan).								
A 1-10 A41 A 2-5 A46 A 3-2 A49 A 1-10 G46	Shiverdecker, C rush for 5 yards to the GHS46, 1ST DOWN AHS (Gillaspie, A.).								
A 1-15 A49									
	ALCOA 7, GOODPASTURE 0								
	6 plays, 70 yards, TOP 03:11								
G 1 10	Guzzo, Reed kickoff 38 yards to the GHS22, fair catch by Lovell, Tyler.								
G 1-10 G 1-10									
G 2-8									
G 3-2									
G 1-10	G33 Lovell, Reece rush for 16 yards to the GHS49, <b>1ST DOWN GHS</b> (Hicks, Bart;Hodge, Troy).								
G 1-10									
G 2-6	A47 Stroud, Coleman rush for 12 yards to the AHS35, <b>1ST DOWN GHS</b> (Sykes, Rae).								
G 1-10									
G 2-2	A27 Lovell, Reece rush for 9 yards to the AHS18, <b>1ST DOWN GHS</b> (Hicks, Bart;Hodge, Troy).								
G 1-10	A18 Stroud, Coleman rush for 4 yards to the AHS14 (Hicks, Bart;Sykes, Rae), PENALTY AHS face mask 5 yards to the AHS9.								
G 1-1									
G 1-1 G 2-1									
G 2-1	Bart;Cooper, Neil).								
G 1-G	A02 Lovell, Reece rush for 1 yard to the AHS1 (Brewer, Corey;Dunkin, Justin).								
G 2-G									
G 3-G G 4-G	A02 Stroud, Coleman rush for loss of 3 yards to the AHS5 (Hodge, Troy).								
	ALCOA 7, GOODPASTURE 3								
	15 plays, 73 yards, TOP 06:30								
. 1 10	Paul, Clay kickoff 40 yards to the AHS20, Lanxter, Kyrus return 0 yards to the AHS20 (Lovell, Tyler).								
A 1-10 A20 A 1-10 A20	ALCOA drive start at 02:19 (1st). Shiverdecker, C rush for 3 yards to the AHS23 (Gillaspie, A.).								
A 2-7 A23									
A 3-7 A23	Cobb, Randall pass complete to Lanxter, Kyrus for 64 yards to the GHS13,								
N 1 10 010	1ST DOWN AHS (Rogan, M.).								
A 1-10 G13 A 2-3 G06	Cobb, Randall rush for 7 yards to the GHS6 (Anglea, B.). Shiverdecker, C rush for loss of 3 yards to the GHS9 (Stroud, Coleman).								
	==END OF 1st QUARTER==								
	ALCOA 7, GOODPASTURE 3								

```
Play-by-Play Summary (2nd quarter)
  A 3-6 G09
              Start of 2nd guarter, clock 12:00.
  A 3-6 G09
              Cobb, Randall pass complete to Sommer, Brian for loss of 1 yard to the GHS10
              (Darnell, Logan; Gillaspie, A.).
  A 4-7 G10
              Guzzo, Reed field goal attempt from 27 GOOD, clock 11:14.
                                  _____
                                  ALCOA 10, GOODPASTURE 3
                                  ------
----- 7 plays, 70 yards, TOP 03:05 ------
              Guzzo, Reed kickoff 37 yards to the GHS23, Lovell, Tyler return 15 yards to
              the GHS38 (Hicks, Bart).
     G 1-10 G38
                GOODPASTURE drive start at 11:14 (2nd).
                  Harris, Dwain rush for 12 yards to the 50 yardline, 1ST DOWN GHS
     G 1-10 G38
                  (Sommer, Brian; Sykes, Rae).
     G 1-10 G50
                  Mayes, Tracy rush for 8 yards to the AHS42 (Green, Alex).
     G 2-2 A42
                  Harris, Dwain rush for 4 yards to the AHS38, 1ST DOWN GHS (Green, Alex).
     G 1-10 A38
                  Mayes, Tracy rush for loss of 1 yard to the AHS39 (Lanxter, Kyrus),
                  PENALTY GHS illegal block 10 yards to the AHS49.
     G 1-21 A49
                  1st and 21.
     G 1-21 A49
                  Stroud, Coleman pass incomplete to Mayes, Tracy.
     G 2-21 A49
                  Stroud, Coleman pass incomplete to Beavers, KJ.
     G 3-21 A49
                  Mayes, Tracy rush for 3 yards to the AHS46 (Hicks, Bart).
     G 4-18 A46
                PENALTY GHS delay of game 5 yards to the GHS49.
     G 4-23 G49
                Stroud, Coleman punt 24 yards to the AHS27, downed.
----- 7 plays, 11 yards, TOP 02:39 ------
  A 1-10 A27 ALCOA drive start at 08:35 (2nd).
 A 1-10 A27 Shiverdecker, C rush for 3 yards to the AHS30 (Gillaspie, A.;Lovell, Reece).
 A 2-7 A30 Cobb, Randall rush for 8 yards to the AHS38, 1ST DOWN AHS.
 A 1-10 A38 Cobb, Randall pass complete to Lanxter, Kyrus for 9 yards to the AHS47 (Gillaspie, A.).
 A 2-1 A47
             Shiverdecker, C rush for 5 yards to the GHS48, 1ST DOWN AHS (Gillaspie, A.).
             Shiverdecker, C rush for 2 yards to the GHS46 (Fisher, Mark).
 A 1-10 G48
 A 2-8 G46
              Cobb, Randall rush for 3 yards to the GHS43 (Darnell, Logan; Gillaspie, A.).
 A 3-5 G43
A 3-5 G43
              Timeout Alcoa, clock 05:56.
             Cobb, Randall sacked for loss of 12 yards to the AHS45 (Harris, Dwain).
 A 4-17 A45 Thompson, Sam punt 42 yards to the GHS13, downed.
----- 7 plays, 18 yards, TOP 03:27 ------
     G 1-10 G13
                 GOODPASTURE drive start at 05:08 (2nd).
     G 1-10 G13
                  GHS ball on GHS14.
     G 1-10 G14
                  Stroud, Coleman pass complete to Beavers, KJ for 26 yards to the GHS40,
                  1ST DOWN GHS (Green, Alex).
     G 1-10 G40
                  Stroud, Coleman pass complete to Darnell, Logan for 10 yards to the 50
                  yardline, 1ST DOWN GHS (Hicks, Bart).
     G 1-10 G50
                  Lovell, Reece rush for 12 yards to the AHS38, 1ST DOWN GHS (Thompson, Sam).
     G 1-10 A38
                  Stroud, Coleman pass intercepted by Thompson, Sam at the AHS12,
                  Thompson, Sam return 10 yards to the AHS22 (Cunningham, B.).
 ----- 4 plays, 48 yards, TOP 01:03 ------
 A 1-10 A22 ALCOA drive start at 04:05 (2nd).
  A 1-10 A22
              Shiverdecker, C rush for 4 yards to the AHS26 (Clary, Josh; Gillaspie, A.).
  A 2-6 A26
              Cobb, Randall pass incomplete to Lanxter, Kyrus, PENALTY AHS pass
              interference declined.
 A 3-6 A26
              Cobb, Randall rush for 6 yards to the AHS32, 1ST DOWN AHS (Fisher,
              Mark;Gillaspie, A.).
              Shiverdecker, C rush for 3 yards to the AHS35 (Groves, Q.;Lovell, Reece).
  A 1-10 A32
  A 2-7 A35
              Cobb, Randall pass incomplete to Lanxter, Kyrus.
  A 3-7 A35
              Cobb, Randall pass complete to Lanxter, Kyrus for 18 yards to the GHS47,
              1ST DOWN AHS (Cunningham, B.).
 A 1-10 G47
              Cobb, Randall pass complete to Sommer, Brian for 15 yards to the GHS32,
              1ST DOWN AHS (Gillaspie, A.).
 A 1-10 G32
              Cobb, Randall sacked for loss of 7 yards to the GHS39 (Lovell, Reece),
              PENALTY AHS intentional grounding 5 yards to the GHS44.
  A 2-22 G44
              2nd and 22.
 A 2-22 G44
              Cobb, Randall sacked for loss of 3 yards to the GHS47 (Fisher, Mark).
  A 3-25 G47
              PENALTY AHS false start 5 yards to the AHS48.
             Cobb, Randall pass incomplete to Sommer, Brian.
 A 3-30 A48
 A 4-30 A48 Thompson, Sam punt 41 yards to the GHS11, downed.
    ----- 10 plays, 26 yards, TOP 04:05 ------
     G 1-10 G11 GOODPASTURE drive start at 00:00 (2nd).
     G 1-10 G11 End of half, clock 00:00.
                                   ==END OF 2nd QUARTER===
                                  ALCOA 10, GOODPASTURE 3
```

#### Play-by-Play Summary (3rd quarter)

G 1-10 G11 Start of 3rd quarter, clock 12:00. G 1-10 G11 Change of possession, AHS ball on AHS40, 1st and 10. Guzzo, Reed kickoff 55 yards to the GHS5, Mayes, Tracy return 18 yards to the GHS23 (Dunkin, Justin). G 1-10 G23 Lovell, Reece rush for 3 yards to the GHS26 (Hicks, Bart). G 2-7 G26 Lovell, Reece rush for 1 yard to the GHS27 (Marsh, Cody; Hicks, Bart). G 3-6 G27 Stroud, Coleman pass incomplete to Beavers, KJ. G 4-6 G27 Stroud, Coleman punt 14 yards to the GHS41, out-of-bounds. ----- 3 plays, 4 yards, TOP 00:00 ------A 1-10 G41 ALCOA drive start at 10:27 (3rd), AHS ball on GHS41. A 1-10 G41 Shiverdecker, C rush for 5 yards to the GHS36 (Gillaspie, A.). A 2-5 G36 Tate, Darrell rush for 12 yards to the GHS24, 1ST DOWN AHS (Rogan, M.). A 1-10 G24 Tate, Darrell rush for 4 yards to the GHS20 (Clary, Josh; Harris, Dwain). Shiverdecker, C rush for 9 yards to the GHS11, 1ST DOWN AHS (Lovell, Reece). A 2-6 G20 A 1-10 G11 Tate, Darrell rush for 3 yards to the GHS8 (Groves, Q.; Gillaspie, A.). A 2-7 G08 Shiverdecker, C rush for 8 yards to the GHS0, 1ST DOWN AHS, TOUCHDOWN, clock 07:38. Guzzo, Reed kick attempt good. ------ALCOA 17, GOODPASTURE 3 _____ ----- 6 plays, 41 yards, TOP 02:49 -----Guzzo, Reed kickoff 47 yards to the GHS13, Cunningham, B. return 10 yards to the GHS23 (Robinson, T.). G 1-10 G23 GOODPASTURE drive start at 07:29 (3rd). G 1-10 G23 Medley, Shantz rush for 14 yards to the GHS37, 1ST DOWN GHS (Hicks, Bart), PENALTY AHS personal foul 15 yards to the AHS48, 1ST DOWN GHS. G 1-10 A48 1st and 10. G 1-10 A48 Rogan, M. rush for 5 yards to the AHS43 (Lanxter, Kyrus). G 2-5 A43 Harris, Dwain rush for 1 yard to the AHS42 (Hodge, Troy). G 3-4 A42 Timeout Goodpasture, clock 06:00. G 3-4 A42 Medley, Shantz rush for 3 yards to the AHS39 (Hicks, Bart). G 4-1 A39 Stroud, Coleman rush for 2 yards to the AHS37, 1ST DOWN GHS (Hodge, Troy;Sykes, Rae). G 1-10 A37 Harris, Dwain rush for 9 yards to the AHS28 (Green, Alex). G 2-1 A28 Harris, Dwain rush for 3 yards to the AHS25, 1ST DOWN GHS (Hicks, Bart). Medley, Shantz rush for 7 yards to the AHS18 (Hodge, Troy). G 1-10 A25 G 2-3 A18 Harris, Dwain rush for 5 yards to the AHS13, 1ST DOWN GHS (Green, Alex;Hicks, Bart). G 1-10 A13 Medley, Shantz rush for no gain to the AHS13 (Sykes, Rae). Harris, Dwain rush for 5 yards to the AHS8 (Cooper, Neil). G 2-10 A13 G 3-5 A08 Stroud, Coleman pass incomplete to Rogan, M.. G 4-5 A08 Timeout Goodpasture, clock 03:16. G 4-5 A08 Stroud, Coleman rush for 4 yards to the  $\ensuremath{\mathsf{AHS4}}$  (Hodge, Troy). ----- 13 plays, 73 yards, TOP 04:19 -----A 1-10 A04 ALCOA drive start at 03:10 (3rd). A 1-10 A04 AHS ball on AHS5. A 1-10 A05 Shiverdecker, C rush for 4 yards to the AHS9 (Fisher, Mark). A 2-6 A09 Shiverdecker, C rush for 16 yards to the AHS25, 1ST DOWN AHS (Gillaspie, A.). Tate, Darrell rush to the AHS35, fumble forced by Cunningham, B., fumble by A 1-10 A25 Tate, Darrell recovered by AHS Lanxter, Kyrus at AHS45, **1ST DOWN AHS**. A 1-10 A45 Shiverdecker, C rush for 2 yards to the AHS47 (Groves, Q.). Sommer, Brian rush for 25 yards to the GHS28, 1ST DOWN AHS (Darnell, A 2-8 A47 Logan;Groves, Q.). A 1-10 G28 Shiverdecker, C rush for loss of 2 yards to the GHS30 (Cunningham, B.). A 2-12 G30 Cobb, Randall pass complete to Sommer, Brian for 12 yards to the GHS18, **1ST DOWN AHS** (Darnell, Logan). Tate, Darrell rush for 3 yards to the GHS15 (Groves, Q.;Gillaspie, A.). A 1-10 G18 ==END OF 3rd QUARTER=== ALCOA 17, GOODPASTURE 3 _____

#### Play-by-Play Summary (4th quarter)

```
A 2-7 G15
             Start of 4th quarter, clock 12:00.
 A 2-7 G15
             Sommer, Brian rush for 2 yards to the GHS13 (Darnell, Logan), PENALTY AHS
             holding 10 yards to the GHS23.
 A 2-15 G23
             2nd and 15.
 A 2-15 G23
             Cobb, Randall pass complete to Lanxter, Kyrus for 23 yards to the GHSO,
             1ST DOWN AHS, TOUCHDOWN, clock 11:45.
             Guzzo, Reed kick attempt good.
                                 ALCOA 24, GOODPASTURE 3
                                 ------
----- 10 plays, 95 yards, TOP 03:25 ------
             Guzzo, Reed kickoff 50 yards to the GHS10, Cunningham, B. return 38 yards to
             the GHS48 (Green, Alex).
     G 1-10 G48
                GOODPASTURE drive start at 11:45 (4th).
     G 1-10 G48
                Stroud, Coleman rush for 1 yard to the GHS49 (Hodge, Troy).
     G 2-9 G49
                 Lovell, Reece rush for 6 yards to the AHS45 (Dunkin, Justin).
     G 3-3 A45
                Lovell, Reece rush for 10 yards to the AHS35, 1ST DOWN GHS (Hodge, Troy).
     G 1-10 A35
                 Lovell, Reece rush for no gain to the AHS35 (Marsh, Cody).
     G 2-10 A35
                 Stroud, Coleman pass complete to Medley, Shantz for 7 yards to the AHS28
                 (Lanxter, Kyrus; Hicks, Bart).
     G 3-3 A28
                Lovell, Reece rush for 1 yard to the AHS27 (Dunkin, Justin).
                Mayes, Tracy rush for 1 yard to the AHS26 (Keller, Bobby).
     G 4-2 A27
----- 7 plays, 26 yards, TOP 03:38 ------
 A 1-10 A26
            ALCOA drive start at 08:07 (4th).
 A 1-10 A26 AHS ball on AHS25.
 A 1-10 A25
            Shiverdecker, C rush for 43 yards to the GHS32, 1ST DOWN AHS (Rogan, M.).
            Tate, Darrell rush for 2 yards to the GHS30 (Groves, Q.).
 A 1-10 G32
             Shiverdecker, C rush for 25 yards to the GHS5, 1ST DOWN AHS (Rogan, M.).
 A 2-8 G30
 A 1-G G05
             Shiverdecker, C rush for 5 yards to the GHS0, TOUCHDOWN, clock 06:21.
             Guzzo, Reed kick attempt good.
                                 ALCOA 31, GOODPASTURE 3
                                 _____
------ 4 plays, 75 yards, TOP 01:46 ------
             Guzzo, Reed kickoff 37 yards to the GHS23, Lovell, Tyler return 8 yards to
             the GHS31 (Hodge, Troy).
                GOODPASTURE drive start at 06:21 (4th).
     G 1-10 G31
     G 1-10 G31
                 Mahan, Whit pass complete to Beavers, KJ for 20 yards to the AHS49,
                 1ST DOWN GHS (Hodge, Troy).
     G 1-10 A49
                 Lovell, Reece rush for 3 yards to the AHS46 (Hodge, Troy).
     G 2-7 A46
                 Mayes, Tracy rush for 3 yards to the AHS43 (Hicks, Bart).
     G 3-4 A43
                 Lovell, Reece rush for 5 yards to the AHS38, 1ST DOWN GHS (Dunkin, Justin).
     G 1-10 A38
                 Mahan, Whit pass intercepted by Sommer, Brian at the AHS11, Sommer,
                 Brian return -1 yards to the AHS10 (Darnell, Logan).
----- 5 plays, 31 yards, TOP 02:20 ------
            ALCOA drive start at 04:01 (4th).
 A 1-10 A10
 A 1-10 A10
            Shiverdecker, C rush for 3 yards to the AHS13 (Sutton, Jon.; Gillaspie, A.).
 A 2-7 A13 Tate, Darrell rush for 3 yards to the AHS16 (Gillaspie, A.).
 A 3-4 Al6 Shiverdecker, C rush for loss of 3 yards to the AHS13 (Harris, Dwain).
 A 4-7 A13
A 4-7 A13
             Timeout Alcoa, clock 01:48.
            Thompson, Sam punt 39 yards to the GHS48, downed.
----- 3 plays, 3 yards, TOP 02:25 ------
     G 1-10 G48
                 GOODPASTURE drive start at 01:36 (4th).
     G 1-10 G48
                 Mahan, Whit pass complete to Beavers, KJ for 11 yards to the AHS41,
                 1ST DOWN GHS (Lanxter, Kyrus), PENALTY AHS pass interference 5
                 yards to the AHS36, 1ST DOWN GHS.
     G 1-10 A36
                 1st and 10.
     G 1-10 A36
                 Mahan, Whit rush to the AHS37, fumble by Mahan, Whit recovered by GHS
                 Mahan, Whit at AHS35.
     G 2-9 A35
                 Mahan, Whit rush to the AHS36, fumble by Mahan, Whit recovered by GHS
                 Mahan, Whit at AHS35.
     G 3-9 A35 End of game, clock 00:00.
 ----- 3 plays, 17 yards, TOP 01:36 ------
                                 =====FINAL SCORE======
                                 ALCOA 31, GOODPASTURE 3
```

#### Play Breakdown Summary

#### Play Breakdown Summary (Final) 2006 Blue Cross Bowl Alcoa vs Goodpasture (Dec 01, 2006 at Murfreesboro, Tenn.) Goodpasture RUN PASS Total RUN PASS Total Down OVERALL..... 36 16 52 OVERALL..... 45 11 56 1ST DOWN..... 28 б 2 8 2 4

3RD DOWN-LONG 4TH DOWN		1 0	5 0	6 0	3RD DOWN-LONG 4TH DOWN		1 3	2 0
1111 DOMIN	•	0	0	0	1111 Domini	•	5	0
Alcoa					Goodpasture			
Formation	RUN	PASS	Total		Formation	RUN	PASS	Total
	36	16	52			45	11	56

#### Play Breakdown

Alcoa

Down

Play Breakdown (Final) 2006 Blue Cross Bowl Alcoa vs Goodpasture (Dec 01, 2006 at Murfreesboro, Tenn.)

3 3

Alcoa (Sorted by Play type)

1-10 G13 #7 7 [ ] 2ND-SHORT RUN (3 RUN, 0 PASS) 2ND-SHORT PASS	1-10 G13 #7 7 [ ] 2ND-SHORT RUN (3 RUN, 0 PASS) 2-1 A47 #20 5 [ ] 2-2 A38 #20 3 [ ] 2-3 G06 #20 -3 [ ]	1ST DOWN RUN       (19 RUN, 5 PASS)         1-10 A32 #20       3 [         1-10 A27 #20       3 [         1-10 A10 #20       3 [         1-10 A25 #20       43 [         1-10 A25 #20       43 [         1-10 A20 #20       3 [         1-10 A41 #20       5 [         1-10 G41 #20       5 [         1-5 G05 #20       5 [         1-10 A45 #20       2 [         1-10 A45 #20       2 [         1-10 A45 #20       2 [         1-10 G28 #20       2 [         1-10 G32 #24       2 [         1-10 G32 #24       2 [         1-10 G32 #24       2 [         1-10 G31 #24       3 [         1-10 G11 #24       3 [	1ST DOWN PASS 1-15 A49 #7 to #4 51 [ ] 1-10 A38 #7 to #4 9 [ ] 1-10 A30 #7 to #4 8 [ ] 1-10 G47 #7 to #6 15 [ ] 1-10 G32 #7 to # SACK [ ]
	2-2 A38 #20 3 [ ] 2-3 G06 #20 -3 [ ]	1-10 G13 #7 7 [ ] 2ND-SHORT RUN (3 RUN, 0 PASS)	2ND-SHORT PASS
2ND-MIDDLE RUN (4 RUN, 1 PASS)       2ND-MIDDLE PASS         2-6 G20 #20 9 [ ]       2-6 A26 #7 to #4 - [ ]         2-5 A46 #20 3 [ ]       2-6 A09 #20 16 [ ]         2-5 G36 #24 12 [ ]       3		2ND-LONG       RUN       (7       RUN,       5       PASS)         2-7       G08       #20       8       [       ]         2-8       G30       #20       25       [       ]         2-7       A13       #24       3       [       ]         2-8       A47       #6       25       [       ]         2-7       G15       #6       2       [       ]         2-8       G46       #7       3       [       ]         2-7       A30       #7       8       [       ]	2ND-LONG       PASS         2-15       G23       #7       to       #4       23       [       ]         2-7       A23       #7       to       #4       -       [       ]         2-7       A35       #7       to       #4       -       [       ]         2-12       G30       #7       to       #6       12       [       ]         2-22       G44       #7       to       #       SACK       [       ]

Play Breakdown	
4TH DOWN RUN (0 RUN, 0 PASS)	4TH DOWN PASS
	3-5 G43 #7 to # SACK [ ]
	3-30 A48 #7 to #6 - [ ]
	3-6 G09 #7 to #6 -1 [ ]
	3-7 A35 #7 to #4 18 [ ]
3-6 A26 #7 6 [ ]	3-7 A23 #7 to #4 64 [ ]
3RD-LONG RUN (1 RUN, 5 PASS)	3RD-LONG PASS
3RD-MIDDLE RUN (1 RUN, 0 PASS) 3-4 A16 #20 -3 [ ]	3RD-MIDDLE PASS
3RD-SHORT RUN (1 RUN, 0 PASS) 3-2 A49 #20 5 [ ]	3RD-SHORT PASS

#### Play Breakdown (Final) 2006 Blue Cross Bowl Alcoa vs Goodpasture (Dec 01, 2006 at Murfreesboro, Tenn.)

Goodpasture (Sorted by Play type)

1ST DOWN RUN (21 RUN, 7 PASS)         1-10 A18 #1       4 [         1-10 G48 #1       1 [         1-10 A36 #12       -1 [         1-10 A36 #12       -1 [         1-10 A35 #22       8 [         1-10 A35 #22       8 [         1-10 A37 #33       9 [         1-10 A38 #33       12 [         1-10 A38 #33       12 [         1-10 A38 #38       0 [         1-10 A13 #38       0 [         1-10 A25 #38       7 [         1-10 G23 #38       14 [         1-10 G23 #44       3 [         1-10 G23 #44       [         1-10 A35 #44       [         1-10 G33 #44       [         1-10 G33 #44       [         1-10 G49 #44       [         1-10 G49 #44       [         1-10 A35 #44       [         1-10 G50 #44       [         1-10 G33 #44       [         1-10 G33 #44       [         1-10 A48 #9       5 [	<pre>1ST DOWN PASS 1-21 A49 #1 to #22 - [ ] 1-10 A38 #1 to #3 INT [ ] 1-10 A38 #12 to #6 INT [ ] 1-10 G40 #1 to #7 10 [ ] 1-10 G14 #1 to #85 26 [ ] 1-10 G31 #12 to #85 20 [ ] 1-10 G48 #12 to #85 11 [ ]</pre>
2ND-SHORT RUN       (6 RUN, 0 PASS)         2-1       A01 #1       -1 [       ]         2-1       A28 #33       3 [       ]         2-3       A18 #33       5 [       ]         2-2       A42 #33       4 [       ]         2-2       A27 #44       9 [       ]         2-1       A09 #44       7 [       ]	2ND-SHORT PASS
2ND-MIDDLE RUN (2 RUN, 0 PASS) 2-6 A47 #1 12 [ ] 2-5 A43 #33 1 [ ]	2ND-MIDDLE PASS
2ND-LONG       RUN       (6       RUN, 2       PASS)         2-9       A35       #12       -1       [       ]         2-7       A46       #22       3       [       ]         2-8       G24       #28       6       [       ]         2-10       A13       #33       5       [       ]         2-7       G26       #44       1       [       ]         2-9       G49       #44       6       [       ]	2ND-LONG PASS 2-10 A35 #1 to #38 7 [ ] 2-21 A49 #1 to #85 - [ ]
3RD-SHORT RUN (2 RUN, 0 PASS) 3-2 A02 #1 -3 [ ] 3-2 G30 #38 3 [ ]	3RD-SHORT PASS

3RD-MIDDLE RUN (4 RUN, 0 PASS)	3RD-MIDDLE PASS
3-4 A42 #38 3 [ ]	
3-4 A43 #44 5 [ ]	
3-3 A45 #44 10 [ ]	
3-3 A28 #44 1 [ ]	
3RD-LONG RUN (1 RUN, 2 PASS)	3RD-LONG PASS
3-21 A49 #22 3 [ ]	3-6 G27 #1 to #85 - [ ]
	3-5 A08 #1 to #9 - [ ]
4TH DOWN RUN (3 RUN, 0 PASS)	4TH DOWN PASS
4-5 A08 #1 4 [ ]	
4-1 A39 #1 2 [ ]	
4-2 A27 $#22$ 1 [ ]	

### 2005 Class 2A Football Playoffs

November 4 - December 2, 2005





### Scoring Summary

Scoring Summary (Final) 2005 Blue Cross Bowl Goodpasture vs Alcoa (12/2/05 at Murfreesboro, TN) Goodpasture (11-4) vs. Alcoa (14-1) Date: 12/2/05 Site: Murfreesboro, TN Stadium: Floyd Stadium Attendance: 3540 1234 Score by Quarters Score _____ -- -- -- --____ Goodpasture..... 0 0 13 0 - 13 Alcoa..... 7 27 7 14 - 55 Scoring Summary: 1st 05:47 AHS - Lindsey, Dustin 1 yd run (Guzzo, Reed kick) 6 plays, 26 yards, TOP 2:45, GCHS 0 - AHS 7 2nd 10:52 AHS - Lindsey, Dustin 27 yd pass from Feigler, Joei (Guzzo, Reed kick) 3 plays, 53 yards, TOP 0:45, GCHS 0 - AHS 14  $\,$ 06:52 AHS - Lanxter, Kyrus 6 yd pass from Feigler, Joei (Guzzo, Reed kick) 5 plays, 32 yards, TOP 1:42, GCHS 0 - AHS 21 05:32 AHS - Lanxter, Kyrus 26 yd pass from Feigler, Joei (TEAM rush failed) 1 play, 26 yards, TOP 0:08, GCHS 0 - AHS 27 01:05 AHS - Lindsey, Dustin 47 yd pass from Feigler, Joei (Guzzo, Reed kick) 3 plays, 79 yards, TOP 1:25, GCHS 0 - AHS 34 3rd 04:45 GCHS - Medley, Shantz 17 yd run (Paul, Clay kick) 13 plays, 74 yards, TOP 4:56, GCHS 7 - AHS 34 02:48 GCHS - Lovell, Reece 6 yd run (Paul, Clay kick failed) 2 plays, 24 yards, TOP 0:15, GCHS 13 - AHS 34 02:31 AHS - Shiverdecker, C 86 yd kickoff return (Guzzo, Reed kick) GCHS 13 - AHS 41 4th 07:15 AHS - Shiverdecker, C 2 yd run (Guzzo, Reed kick) 10 plays, 48 yards, TOP 5:45, GCHS 13 - AHS 48 06:25 AHS - Shiverdecker, C 8 yd run (Guzzo, Reed kick) 2 plays, 26 yards, TOP 0:43, GCHS 13 - AHS 55

Kickoff time: 7:06 PM End of Game: 9:35 Total elapsed time: 2:29 Officials: Referee: Al Simmons; Umpire: Eric Bradford; Linesman: Bill Marbet; Line judge: Mike Salas; Back judge: John Troy; Field judge: Ira Spence ECO; Scorer: Morris/Layman; Temperature: 32 Wind: 6mph NE Weather: Cold Partly Cloudy

Offensive MVP:Chris Shiverdecker (AHS) Defensive MVP:Bart Hicks (AHS) Alcoa sets new state record - Most Points in Playoffs 252 Alcoa - 2nd team to avg >50 ppg in playoffs (1st-Tenn.HS)

## **Team Statistics**

Team Statistics (Final) 2005 Blue Cross Bowl Goodpasture vs Alcoa (12/2/05 at Murfreesboro, TN)

	GCHS	AHS
FIRST DOWNS	17	15
Rushing	14	9
Passing	3	5
Penalty	0	1
NET YARDS RUSHING	205	255
Rushing Attempts	44	40
Average Per Rush	4.7	6.4
Yards Gained Rushing	227	262
Yards Lost Rushing	22	7
NET YARDS PASSING	64	140
Completions-Attempts-Int	4-18-1	9-11-0
Average Per Attempt	3.6	12.7
Average Per Completion	16.0	15.6
TOTAL OFFENSE YARDS	269	395
Total offense plays	62	_51
Average Gain Per Play	4.3	7.7
Fumbles: Number-Lost	4-3	1-1
Penalties: Number-Yards	2-6	6-45
PUNTS-YARDS	3-79	3-123
Average Yards Per Punt	26.3	41.0
Net Yards Per Punt	26.3	40.0
Inside 20 50+ Yards	0 0	0 0
Touchbacks	0	0
Fair catch	0	1
KICKOFFS-YARDS	4-143	8-385
Average Yards Per Kickoff	35.8	48.1
Net Yards Per Kickoff	12.8	40.2
Touchbacks	0	0
Punt returns: Number-Yards-TD.	2-3-0	0-0-0
Average Per Return	1.5	0.0
Kickoff returns: Number-Yds-TD	7-63-0	3-92-1
Average Per Return	9.0	30.7
Interceptions: Number-Yds-TD	0-0-0	1-18-0
Fumble Returns: Number-Yds-TD.	0-0-0	0-0-0
Miscellaneous Yards	0	0
Possession Time	22:45	25:15
lst Quarter	4:42	7:18
2nd Quarter	8:00	4:00
3rd Quarter	6:49	5:11
4th Quarter	3:14	8:46
Third-Down Conversions	8 of 15	4 of 10
Fourth-Down Conversions	1 of 3	0 of 1
Red-Zone Scores-Chances	2-2	4-5
Sacks By: Number-Yards	0-0	2-19
PAT Kicks	1-2	7-7
Field Goals	0-0	0-0

### **Individual Statistics**

#### Individual Statistics (Final) 2005 Blue Cross Bowl Goodpasture vs Alcoa (12/2/05 at Murfreesboro, TN)

### Goodpasture

### Alcoa

Rushing	No	Gain	Los	s N	let	TD	Ъg	Avg
Medley, Shantz	16	117		1 1	.16	1	18	7.2
Lovell, Reece	18	58		0	58	1	9	3.2
Perry, Alex								4.7
Beavers, K.J.								
Cunningham, B.								
Stroud, Coleman								
Totals	44	227	2	2 2	205	2	18	4.7
Passing	Att	-Cmp	-Int	Yds	; TI	с Г	ong	Sack
Stroud, Coleman	1	18-4-1	1	64	. (	)	30	2
Totals	1	8-4-3	1	64	. (	)	30	2
Receiving	No	<b>.</b> Yo	ds	TD	Loi	ng		
House, Tyler		3	 42	0	3	30		
Beavers, K.J.		1 2	22	0	2	22		
Totals		4	64	0		30		
-	No	<b>э.</b> Ү		Avg		-		20
Stroud, Coleman								0
Totals				26.3				0
	I	Punts	к	icko	ffs	3	Inte	ercept
All Returns	No	Yds.	Lg N	io.Yd	ls.1	ja j	No.	/ds.Lg
House, Tyler	0	0	0	2 1	.5	8	0	0 C
Anglea, Brigham				3 3				0 0
Harris, Mark				2 1				0 0
Totals	2	3	0	76	3 1	14	0	0 0
Field goal atter	mpts	3						

-----

Rushing	No	Gain	Ъ	oss	Ne	t Ti	D Lg	A٦	7g
Shiverdecker, C	13	126		0		б .	2 31	9.	.7
Lindsey, Dustin	16	55		0	5	5	1 15	3.	. 4
Hodge, Troy	2	41		0	4	1	0 34	20.	. 5
Sommer, Brian	1	28		0	2		0 28		
Battles, C.	2	7		3		4	07	2.	. 0
Gibson, Brett	1	3		0			03		
Hicks, Bart		2		-			0 2		
Cline, Daniel	1	0		0		0	0 0	0.	. 0
Stultz, James	1	0		0		0	0 0	0.	. 0
Feigler, Joei	2	0		4		4	0 0	-2.	.0
Totals	40	0 262		7	25	5	3 34	6.	. 4
Passing	Att	-Cmp	-Ir	nt Y	'ds '	TD 1	Long	Sac	:k
Feigler, Joei				1	.40	4	47		0
Totals	-	L1-9-	0	1	40	4	47		0
Receiving	No	<b>с.</b> У	ds	Т	'D Lo	ong			
Lanxter, Kyrus		3	 36		2	26			
Sommer, Brian		3	24		0	13			
Lindsey, Dustin		2	74		2	47			
Shiverdecker, C		1	б		0	6			
Totals		9 1	40		4	47			
Punting	No	<b>с.</b> У	ds	A	vg 1	Long	g In	20	
Feigler, Joei		3 1	23	41	.0	4	9	0	
Totals		3 1	23	41	.0	4	9	0	
		Punts							_
All Returns	No	Yds.	Гđ	No.	Yds	.Lg	No.	rds.	Lg
Lanxter, Kyrus	0	0	0	2	6	9	0	0	0
Sommer, Brian	0	0					1	18	18
	0	0	Ω	1	86	86	0	0	0
Shiverdecker, C	0	0	0			86			0

#### Field goal attempts

-----

FUMBLES: Goodpasture-Anglea, Brigham 3-2; Stroud, Coleman 1-1. Alcoa-Feigler, Joei 1-1.

## **Drive Chart**

				Goodpas	ture v			ross Bo /05 at 1		esboro, Ti	N )
		,	Drive	Started			Drive	Ended		Cons	umed
Team										Cons Pl-Yds	
GCHS	1st	G21	00:00	Punt		G26	08:32	Fumble	е	0-5	00:00
GCHS	1st	G25	05:47	Kicko	ff	A29	02:39	Downs		10-46	03:08
GCHS	1st	G21	01:34	Punt		G38	11:37	Punt		6-17	01:57
GCHS	2nd	G25	10:52	Kicko	ff	G39	08:34	Inter	ception	n 5-14 4-16	02:18
GCHS	2nd	G10	06:52	Kicko	ff	G26	05:40	Fumble	e	4-16	01:12
GCHS	2nd	G28	05:32	Kicko	ff	A21	02:30	Downs		10-51 2-13 13-74 2-24	03:02
GCHS	2nd	G35	01:05	Kicko	ff	G48	00:00	End of	f half	2-13	01:05
SCHS	3rd	G26	09:41	Punt		A00	04:45	*TOUCH	DOWN	13-74	04:56#
CHS	3rd	A24	03:03	Fumbl	е	A00	02:48	*TOUCH	DOWN	2-24	00:15#
CHS		G20	02:31	Kicko	ff	G07	00:53	Punt		313	01:38
CHS	4+h	G24	07:15	Kicko	ff	G26	07:08	Punt Fumble	е	313 0-2	00:07
SCHS	4th	G23	06:25	Kicko	ff	G45	03:40	Punt		6-22 1-10	02:45
SCHS	4th	G18	00:29	Downs		G28	00:00	End o	f half	1-10	00:29
AHS	1st	A29	12:00	Kicko	ff	A47	08:32	Punt		5-18	03:28
AHS		G26	08:32	Fumbl	 e	G00	05:47	*TOUCH	DOWN	6-26	02:45#
AHS		A29	02:39	Downs	0	∆37	01:34	Punt		6-26 3-8 3-53	01:05
HS		A47	11:37	Punt		G00	10:52	*TOUCH	DOWN	3-53	00:45
HS	2nd	G32	08:34	Inter	cention	n G00	06:52	*TOUCH	DOWN	5-32	01:42#
AHS	2110 2nd	C26	05.40	Fumbl	0 0	C000	05.32	*TOUCHI *TOUCHI Punt		1-26	
AHS	2110 2nd	G20 ⊼21	02.30	Downg	e	G00	01.05	*TOUCIII		3-79	01:25
AHS	2110	AZI A17	12.00	Vicko	ff	300	01.00	Dunt	DOMIN	3-6	
AHS	220	A1 /	12.00	Kicko		A23	02.02	Func	-	3-0	02.19
	220	AZU COO	04.40	Kicko		A24	03.03			3-4	01.42
AHS	220	G00	02.31	Dunt	LL	GOO	02.31	*TOUCH	DOWIN	10 49	00.00
HS	31U 4=b	G40	00.55	Punt	-	GOO	07.00	*TOUCH	DOWIN	10-40	00.42#
HS	4tn	GZ6	07:08	Fumbl	e	G00	06:25	^TOUCH	DOWN	2-26	00:43#
HS	4th	A32	03:40	Punt		GI8	00:29	Downs		3-4 0-0 10-48 2-26 7-50	03:11#
CHS				1st			4th	1st			
				Qtr				Half	Half		
ime of	poss	essio	n	04:42	08:00	06:49	03:14	12:42	10:03	22:45	
rd Down	n Con	versi	ons	2/3	1/5	4/5	1/2	3/8 G24	5/7	8/15	
vg Fie	ld Po	sitio	n	G23	G24	G40	G20	G24	G32	G27	
th Down	n Con	versi	ons	0/1	1/2	0/0	0/0	1/3	0/0	1/3	
HS				1st	2nd	3rd	4th	1st	2nd		
				Qtr			Qtr		Half	Total	
ime of	poss							11:18			
vg Fie	ld Po	sitio	n	A44	G48	A47	G47	2/4 A48	A49	A49	
th Down	n Con	versi	ons	0/0	0/0	0/0	0/1	0/0	0/1	0/1	
				570	0,0	0/0	U, T	0,0	U / I	0/1	

Drive Chart (Final) 2005 Blue Cross Bowl podpasture vs Alcoa (12/2/05 at Murfreesboro, T

#### Drive Chart (By Quarter)

		Drive S	tarted		Drive 1	Inded	Const	umed
Team	Qtr Spot	Time	Obtained	Spot	Time	How Lost	Pl-Yds	TOP
AHS	1st A29	12:00	Kickoff	A47	08:32	Punt	5-18	03:28
GCHS	1st G21	00:00	Punt	G26	08:32	Fumble	0-5	00:00
AHS	1st G26	08:32	Fumble	G00	05:47	*TOUCHDOWN	6-26	02:45#
GCHS	1st G25	05:47	Kickoff	A29	02:39	Downs	10-46	03:08
AHS	lst A29	02:39	Downs	A37	01:34	Punt	3-8	01:05
GCHS	1st G21	01:34	Punt	G38	11:37	Punt	6-17	01:57
AHS	2nd A47	11:37	Punt	G00	10:52	*TOUCHDOWN	3-53	00:45
GCHS	2nd G25	10:52	Kickoff	G39	08:34	Interception	5-14	02:18
AHS	2nd G32	08:34	Interception	G00	06:52	*TOUCHDOWN	5-32	01:42#
GCHS	2nd G10	06:52	Kickoff	G26	05:40	Fumble	4-16	01:12
AHS	2nd G26	05:40	Fumble	G00	05:32	*TOUCHDOWN	1-26	00:08
GCHS	2nd G28	05:32	Kickoff	A21	02:30	Downs	10-51	03:02
AHS	2nd A21	02:30	Downs	G00	01:05	*TOUCHDOWN	3-79	01:25
GCHS	2nd G35	01:05	Kickoff	G48	00:00	End of half	2-13	01:05
AHS	3rd A17	12:00	Kickoff	A23	09:41	Punt	3-6	02:19
GCHS	3rd G26	09:41	Punt	A00	04:45	*TOUCHDOWN	13-74	04:56#
AHS	3rd A20	04:45	Kickoff	A24	03:03	Fumble	3-4	01:42
GCHS	3rd A24	03:03	Fumble	A00	02:48	*TOUCHDOWN	2-24	00:15#
AHS	3rd G00	02:31	Kickoff	G00	02:31	*TOUCHDOWN	0-0	00:00
GCHS	3rd G20	02:31	Kickoff	G07	00:53	Punt	313	01:38
AHS	3rd G48	00:53	Punt	G00	07:08	*TOUCHDOWN	10-48	05:45#
GCHS	4th G24	07:15	Kickoff	G26	07:08	Fumble	0-2	00:07
AHS	4th G26	07:08	Fumble	G00	06:25	*TOUCHDOWN	2-26	00:43#
GCHS	4th G23	06:25	Kickoff	G45	03:40	Punt	6-22	02:45
AHS	4th A32	03:40	Punt	G18	00:29	Downs	7-50	03:11#
GCHS	4th G18	00:29	Downs	G28	00:00	End of half	1-10	00:29

## **Defensive Statistics**

Defensive Statistics (Final) 2005 Blue Cross Bowl Goodpasture vs Alcoa (12/2/05 at Murfreesboro, TN)

Goodpasture ## Player	Solo	Nat	Tot	TEL /Vda	PP	ED-V4	Tata	Priin	plkd	Sack/Vda 0	
## Player		ASL								Sack/Yds Q	'n 
30 Gillaspie, A.	4	5	9							/	
10 Collins, Tyler	2	5	7			•				/	•
55 Jenkins, Blake	2	3	5							/	
56 Groves, Quinton	1	4	5							/	
81 House, Tyler	3	1	4							/	
9 Rogan, Michael	2	2	4							/	
54 Tinnell, Blake	1	3	4							/	
3 Wood, Kacy	3		3			1-0				/	
51 Locke, Lance	1	2	3							/	
74 Fisher, Mark	1	2	3							/	
40 Taylor, Samuel	1	2	3							/	
83 London, Jared	1	1	2								
25 Clary, Josh	1	1	2	•							
28 Anglea, Brigham	1	-	1	•							
38 Medley, Shantz	1		1	•	·					,	
24 Perry, Alex	1		1		•	•	•	•	•	,	•
73 McClurkan, D.	1	•	1	1.0/3	•	•	•	•	•	,	•
33 Harris, Dwain	-	1	1	1.0/5	·	•	•	•	•	/	•
Alcoa											
## Player	Solo	Ast	Tot	TFL/Yds	FF	FR-Yd	Intc	BrUp	Blkd	Sack/Yds Q	H
				TFL/Yds 	FF 	FR-Yd	Intc	BrUp	Blkd	Sack/Yds Q	)H 
44 Hicks, Bart		4	9	TFL/Yds 	FF 	FR-Yd 	Intc 	BrUp 	Blkd 	/	)H 
44 Hicks, Bart 24 Tate, Darrell	 5 5	 4 1	9 6	TFL/Yds 	FF 	FR-Yd 	Intc 	BrUp 	Blkd 	/ / /	)H 
44 Hicks, Bart 24 Tate, Darrell 12 Walker, Jamar	 5 5 4	 4 1 1	9 6 5		FF 	FR-Yd 	Intc 	•	Blkd 	/ / /	9H 
44 Hicks, Bart 24 Tate, Darrell 12 Walker, Jamar 63 Miller, Drew	 5 5 4 2	 4 1 3	9 6 5 5	TFL/Yds 	FF 	FR-Yd 	Intc 	•	Blkd 	/ / /	9H 
44 Hicks, Bart 24 Tate, Darrell 12 Walker, Jamar 63 Miller, Drew 5 Green, Alex	 5 4 2 3	4 1 1 3 1	9 6 5 5 4		FF 	FR-Yd 	Intc 	•	B1kd 	/ / /	9H 
44 Hicks, Bart 24 Tate, Darrell 12 Walker, Jamar 63 Miller, Drew 5 Green, Alex 50 Avery, Mark	5 5 4 2 3 3	4 1 1 3 1 1	9 6 5 5 4 4			FR-Yd 	Intc	•	B1kd 	/ / / 1/12	)H  - - - - - - - - - - - -
44 Hicks, Bart 24 Tate, Darrell 12 Walker, Jamar 63 Miller, Drew 5 Green, Alex 50 Avery, Mark 25 Thompson, Sam	5 5 4 2 3 3 2	4 1 3 1 1 2	9 6 5 5 4		FF  1	FR-Yd 	Intc  - - - - - - - - - - - - - - -	•	Blkd 	/ / / 1/12	)H  - - - - - - - - - - - -
44 Hicks, Bart 24 Tate, Darrell 12 Walker, Jamar 63 Miller, Drew 5 Green, Alex 50 Avery, Mark 25 Thompson, Sam	5 5 4 2 3 3	4 1 1 3 1 1	9 6 5 5 4 4			FR-Yd 	Intc 	•	Blkd  - - - - - - - - - - - - -	/ / / 1/12	)H  - - - - - - - - - - - - - - -
44 Hicks, Bart 24 Tate, Darrell 12 Walker, Jamar 63 Miller, Drew 5 Green, Alex 50 Avery, Mark 25 Thompson, Sam 77 White, Martin	5 5 4 2 3 3 2 1 3	4 1 3 1 1 2	9 6 5 4 4 4 4 3			FR-Yd	Intc 	•	Blkd 	/ / / 1/12	)H  - - - - - - - - - - - - - - -
44 Hicks, Bart 24 Tate, Darrell 12 Walker, Jamar 63 Miller, Drew 5 Green, Alex 50 Avery, Mark 25 Thompson, Sam 77 White, Martin 4 Lanxter, Kyrus	5 5 4 2 3 3 2 1 3 3 3 3	4 1 3 1 1 2	9 6 5 4 4 4 4		· · · · · · · · ·	 - - - - - - - - - - -	Inte	•	Blkd 	/ / / 1/12	2H  - - - - - - - - - - - - - - -
44 Hicks, Bart 24 Tate, Darrell 12 Walker, Jamar 63 Miller, Drew 5 Green, Alex 50 Avery, Mark 25 Thompson, Sam 77 White, Martin 4 Lanxter, Kyrus 8 Love, Logan	5 5 4 2 3 3 2 1 3	4 1 3 1 2 3	9 6 5 4 4 4 4 3	1.0/12	· · · · · · · · · ·		Intc	•	Blkd 	/ / / 1/12	H  - - - - - - - - - - - - - - -
44 Hicks, Bart 24 Tate, Darrell 12 Walker, Jamar 63 Miller, Drew 5 Green, Alex 50 Avery, Mark 25 Thompson, Sam 77 White, Martin 4 Lanxter, Kyrus 8 Love, Logan 6 Sommer, Brian	5 5 4 2 3 3 2 1 3 3 3 3	4 1 3 1 2 3	9 6 5 4 4 4 4 3 3	1.0/12	· · · · · · · · · ·		· · · · · · · · · · · · · · · · · · ·	•	Blkd	/ / 1/12 / / / / /	H  - - - - - - - - - - - - - - -
44 Hicks, Bart 24 Tate, Darrell 12 Walker, Jamar 63 Miller, Drew 5 Green, Alex 50 Avery, Mark 25 Thompson, Sam 77 White, Martin 4 Lanxter, Kyrus 8 Love, Logan 6 Sommer, Brian 60 Brewer, Carey	5 5 4 2 3 3 2 1 3 3 2 2	4 1 3 1 2 3 1	9 6 5 4 4 4 4 3 3 3 3	1.0/12	· · · · · · · · · ·		· · · · · · · · · · · · · · · · · · ·	•	Blkd	/ / 1/12 / / / / /	H  - - - - - - - - - - - - - - -
44 Hicks, Bart 24 Tate, Darrell 12 Walker, Jamar 63 Miller, Drew 5 Green, Alex 50 Avery, Mark 25 Thompson, Sam 77 White, Martin 4 Lanxter, Kyrus 8 Love, Logan 6 Sommer, Brian 60 Brewer, Carey 54 Dunkin, Justin	5 5 4 2 3 3 2 1 3 3 2 2 2	4 1 3 1 2 3 1 1	9 6 5 4 4 4 4 3 3 3 3 3	1.0/12	· · · · · · · · · ·		· · · · · · · · · · · · · · · · · · ·	 - - - - - - - - - - - - - - - -	Blkd	/ / 1/12 / / / / /	H  - - - - - - - - - - - - - - -
50 Avery, Mark 25 Thompson, Sam 77 White, Martin 4 Lanxter, Kyrus 8 Love, Logan 6 Sommer, Brian 60 Brewer, Carey 54 Dunkin, Justin 52 Hickman, Jeff	5 5 4 2 3 3 2 1 3 3 2 2 2 2 2	4 1 3 1 2 3 1 1 1	9 6 5 4 4 4 3 3 3 3 3 3 3	1.0/12	· · · · · · · · · ·		· · · · · · · · · · · · · · · · · · ·	 - - - - - - - - - - - - - - - -	Blkd	/ / 1/12 / / / / /	H  - - - - - - - - - - - - - - -
44 Hicks, Bart 24 Tate, Darrell 12 Walker, Jamar 63 Miller, Drew 5 Green, Alex 50 Avery, Mark 25 Thompson, Sam 77 White, Martin 4 Lanxter, Kyrus 8 Love, Logan 6 Sommer, Brian 60 Brewer, Carey 54 Dunkin, Justin 52 Hickman, Jeff 21 Hodge, Troy	5 5 4 2 3 3 2 1 3 3 2 2 2 2 2 2	4 1 3 1 2 3 1 1 1	9 6 5 4 4 4 3 3 3 3 3 3 2	1.0/12	· · · · · · · · · ·		· · · · · · · · · · · · · · · · · · ·	 - - - - - - - - - - - - - - - -	Blkd	/ / 1/12 / / / / /	H  - - - - - - - - - - - - - - -
44 Hicks, Bart 24 Tate, Darrell 12 Walker, Jamar 63 Miller, Drew 5 Green, Alex 50 Avery, Mark 25 Thompson, Sam 77 White, Martin 4 Lanxter, Kyrus 8 Love, Logan 6 Sommer, Brian 60 Brewer, Carey 54 Dunkin, Justin 52 Hickman, Jeff 21 Hodge, Troy 88 Keller, Bobby	5 5 4 2 3 3 2 1 3 3 2 2 2 2 2 2 1 1	4 1 3 1 2 3 1 1 1	9 6 5 4 4 4 3 3 3 3 3 2 1	1.0/12	· · · · · · · · · ·	1-0	· · · · · · · · · · · · · · · · · · ·	 - - - - - - - - - - - - - - - -	Blkd	/ / / 1/12 / / / / / / / / / / /	H  - - - - - - - - - - - - - - -
44 Hicks, Bart 24 Tate, Darrell 12 Walker, Jamar 63 Miller, Drew 5 Green, Alex 50 Avery, Mark 25 Thompson, Sam 77 White, Martin 4 Lanxter, Kyrus 8 Love, Logan 6 Sommer, Brian 60 Brewer, Carey 54 Dunkin, Justin 52 Hickman, Jeff 21 Hodge, Troy 88 Keller, Bobby	5 5 4 2 3 3 2 1 3 3 2 2 2 2 2 2 1 1	4 1 3 1 2 3 1 1 1	9 6 5 4 4 4 3 3 3 3 3 2 1 1	1.0/12	· · · · · · · · · ·	1-0	· · · · · · · · · · · · · · · · · · ·	· · · · · · · · · · · · · · · · · · ·	B1kd	/ / / 1/12 / / / / / / / / / / / / / / /	H

## **Quickie Statistics**

	Qu:	ickie S	Statistics	5 (l	Final)	
Goodpasture	vs	Alcoa	(12/2/05	at	Murfreesboro,	TN)

	GCHS	AHS
Score	13	55
FIRST DOWNS	17	15
RUSHES-YARDS (NET)	44-205	40-255
PASSING YDS (NET)	64	140
Passes Att-Comp-Int	18-4-1	11-9-0
TOTAL OFFENSE PLAYS-YARDS	62-269	51-395
Fumble Returns-Yards	0-0	0-0
Punt Returns-Yards	2-3	0-0
Kickoff Returns-Yards	7-63	3-92
Interception Returns-Yards	0-0	1-18
Punts (Number-Avg)	3-26.3	3-41.0
Fumbles-Lost	4-3	1-1
Penalties-Yards	2-6	6-45
Possession Time	22:45	25:15
Third-Down Conversions	8 of 15	4 of 10
Fourth-Down Conversions	1 of 3	0 of 1
Red-Zone Scores-Chances	2-2	4-5

dpasture	Alcoa		
No         Yds         TD         Lg         Avg           16         116         1         18         7.2           18         58         1         9         3.2           3         14         0         7         4.7           1         10         0         10         10.0	RushingNoYdsTDLgAvgShiverdecker, C131262319.7Lindsey, Dustin16551153.4Hodge, Troy24103420.5Sommer, Brian12802828.0		
AttCmpInt Yds TD Lng 18-4-1 64 0 30			
No. Yds TD Long 3 42 0 30 1 22 0 22	ReceivingNo.YdsTD LongLanxter, Kyrus336226Sommer, Brian324013Lindsey, Dustin274247Shiverdecker, C1606		
No. Avg Long I20 3 26.3 41 0	Punting No. Avg Long I20 Feigler, Joei 3 41.0 49 0		
No. Yds TD Long 2 3 0 0	Punt returns No. Yds TD Long		
No. Yds TD Long 3 33 0 14 2 15 0 8	Kick returns No. Yds TD Long Lanxter, Kyrus 2 6 0 9 Shiverdecker, C 1 86 1 86		
Scoring play	Conversion	Plays-Yards TOP	GCHS -
Lindsey, Dustin 27 yd pa Lanxter, Kyrus 6 yd pas Lanxter, Kyrus 26 yd pas Lindsey, Dustin 47 yd pa Medley, Shantz 17 yd run Lovell, Reece 6 yd run Shiverdecker, C 86 yd ki Shiverdecker, C 2 yd run	ss from Feigler, Joei from Feigler, Joei s from Feigler, Joei ss from Feigler, Joei ckoff return Guzzo, Reed kick Paul, Clay kick Guzzo, Reed kick Guzzo, Reed kick Guzzo, Reed kick	10-48 5:45	$\begin{array}{rrrrrrrrrrrrrrrrrrrrrrrrrrrrrrrrrrrr$
	No Yds TD Lg Avg 16 116 1 18 7.2 18 58 1 9 3.2 3 14 0 7 4.7 1 10 0 10 10.0 AttCmpInt Yds TD Lng 18-4-1 64 0 30 No. Yds TD Long 3 42 0 30 1 22 0 22 No. Avg Long I20 3 26.3 41 0 No. Yds TD Long 2 3 0 0 No. Yds TD Long 2 3 0 0 No. Yds TD Long 3 33 0 14 2 15 0 8 Scoring play 	No       Yds TD Lg Avg       Rushing       No       Yds TD Lg Avg       Rushing       No       Yds TD Lg Avg       Avg         16       116       1       8       7.2       Shiverdecker, C 13       126       2       31       9.7         18       58       1       9       3.2       Lindsey, Dustin 16       55       1       53       1.4       0       7       4.7       Hodge, Troy       2       41       0       34       20.5       1       10       0       10       10       0       10       10       0       10       10       10       10       10       10       10       10       10       10       10       10       10       10       10       10       10       10       10       10       10       10       10       10       10       10       11       10       14       11       11       9       12       12       13       14       13       14       13       14       13       12       13       13       12       13       13       14       13       14       13       14       13       14       13       14       13       14       13	No. Yds TD Lg Avg       Rushing       No. Yds TD Lg Avg         16       116       118       7.2       Shiverdecker, C 13       126       2 31       9.7         18       58       1       9       3.2       Lindsey, Dustin       16       55       1 15       3.4         3       14       0       7       4.7       Hodge, Troy       2       41       0.34       20.5         1       10       0       10.0       Sommer, Brian       1       28       0.80         AttCmpInt Yds TD Long       Paesing       AttCmpInt Yds TD Long       Receiving       No. Yds TD Long         3       42       0       30       Lanxter, Kyrus       3       36       2       26         1       2.0       22       Sommer, Brian       3       24       0       13         Lindsey, Dustin       2       74       2       47       Shiverdecker, C       1       6       0       6         No.       Avg Long I20       Punting       No. Avg Long I20       3       41.0       49       0         No.       Yds       TD Long       Kick returns       No. Yds       TD Long       2       6       9

# Play-by-Play Summary (1st Quarter)

Par	ul, Clay kickoff 31 yards to the AHS29, fair catch by Love, Logan.
A 1-10 A29	AHS ball on AHS29.
A 1-10 A29	Shiverdecker, C rush for 8 yards to the AHS37 (Collins, Tyler).
A 2-2 A37	Feigler, Joei pass complete to Lanxter, Kyrus for 4 yards to the AHS41,
	1ST DOWN AHS (Jenkins, Blake; Fisher, Mark).
A 1-10 A41	Stultz, James rush for no gain to the AHS41 (Wood, Kacy).
A 2-10 A41	Shiverdecker, C rush for no gain to the AHS41 (Jenkins, Blake).
A 3-10 A41	Feigler, Joei pass complete to Shiverdecker, C for 6 yards to the AHS47
A 4-4 A47	(Gillaspie, A.). Feigler, Joei punt 32 yards to the GCHS21, Anglea, Brigham return 0 yards to the GCHS21, fumble by Anglea, Brigham recovered by AHS Love, Logan at GCHS26.
5	plays, 18 yards, TOP 03:28
N 1 10 G2C	
A 1-10 G26 A 1-10 G26	ALCOA drive start at 08:32 (1st). PENALTY AHS false start 5 yards to the GCHS31.
A 1-15 G31	Lindsey, Dustin rush for 6 yards to the GCHS25 (Gillaspie, A.; Jenkins, Blake).
A 2-9 G25	PENALTY GCHS offside 5 yards to the GCHS20.
A 2-4 G20	Feigler, Joei pass incomplete to Sommer, Brian.
A 3-4 G20	Lindsey, Dustin rush for 15 yards to the GCHS5, <b>1ST DOWN AHS</b>
	(Collins, Tyler;Locke, Lance).
A 1-G G05	Lindsey, Dustin rush for 3 yards to the GCHS2 (Groves, Quinton).
A 2-G G02 A 3-G G01	Lindsey, Dustin rush for 1 yard to the GCHS1 (Groves, Quinton; Rogan, Michael). Lindsey, Dustin rush for 1 yard to the GCHS0, TOUCHDOWN, clock 05:47. Guzzo, Reed kick attempt good.
	GOODPASTURE 0, ALCOA 7
б	plays, 26 yards, TOP 02:45
	Guzzo, Reed kickoff 43 yards to the GCHS17, House, Tyler return 8 yards
	to the GCHS25 (Avery, Mark).
G 1-10 G25 GO	ODPASTURE drive start at 05:47 (lst).
G 1-10 G25 Med	dley, Shantz rush for 11 yards to the GCHS36, <b>1ST DOWN GCHS</b> (Sommer, Brian).
G 1-10 G36 Lo	vell, Reece rush for 1 yard to the GCHS37 (Hicks, Bart;Miller, Drew).
G 2-9 G37 Pe:	rry, Alex rush for 7 yards to the GCHS44 (Walker, Jamar).
G 3-2 G44 Med	dley, Shantz rush for 5 yards to the GCHS49, <b>1ST DOWN GCHS</b> (Walker, Jamar).
G 1-10 G49 Lo	vell, Reece rush for 9 yards to the AHS42 (Tate, Darrell).
G 2-1 A42 Med	dley, Shantz rush for 11 yards to the AHS31, <b>1ST DOWN GCHS</b> (Lanxter, Kyrus).
G 1-10 A31 Lo	vell, Reece rush for 2 yards to the AHS29 (Avery, Mark;White, Martin).
G 2-8 A29 Mee	dley, Shantz rush for no gain to the AHS29 (Brewer, Carey;Miller, Drew).
G 3-8 A29 St	roud, Coleman pass incomplete to Medley, Shantz (Lindsey, Dustin).
G 4-8 A29 St	roud, Coleman pass incomplete to Beavers, K.J
1	0 plays, 46 yards, TOP 03:08
A 1-10 A29	ALCOA drive start at 02:39 (1st).
A 1-10 A29	Feigler, Joei pass incomplete to Lanxter, Kyrus.
A 2-10 A29	Lindsey, Dustin rush for 1 yard to the AHS30 (Gillaspie, A.; Jenkins, Blake).
A 3-9 A30	Feigler, Joei pass complete to Sommer, Brian for 7 yards to the AHS37
	(House, Tyler).
A 4-2 A37	Feigler, Joei punt 42 yards to the GCHS21, fair catch by Anglea, Brigham. plays, 8 yards, TOP 01:05
3	Prays, 0 Yarus, 10F 01.05
G 1-10 G21 GO	ODPASTURE drive start at 01:34 (1st).
	vell, Reece rush for 7 yards to the GCHS28 (Green, Alex).
G 2-3 G28 Lor	vell, Reece rush for 7 yards to the GCHS28 (Green, Alex). vell, Reece rush for 1 yard to the GCHS29 (Lindsey, Dustin;Dunkin, Justin).
G 2-3 G28 Lov G 3-2 G29 Lov	vell, Reece rush for 7 yards to the GCHS28 (Green, Alex). vell, Reece rush for 1 yard to the GCHS29 (Lindsey, Dustin;Dunkin, Justin). vell, Reece rush for 3 yards to the GCHS32, <b>1ST DOWN GCHS</b> (Avery,
G 2-3 G28 Lo [.] G 3-2 G29 Lo [.] Ma:	vell, Reece rush for 7 yards to the GCHS28 (Green, Alex). vell, Reece rush for 1 yard to the GCHS29 (Lindsey, Dustin;Dunkin, Justin).
G 2-3 G28 Lov G 3-2 G29 Lov Ma: G 1-5 G37 1st	vell, Reece rush for 7 yards to the GCHS28 (Green, Alex). vell, Reece rush for 1 yard to the GCHS29 (Lindsey, Dustin;Dunkin, Justin). vell, Reece rush for 3 yards to the GCHS32, <b>1ST DOWN GCHS</b> (Avery, rk), <i>PENALTY AHS face mask 5 yards to the GCHS37</i> . t and 10.
G 2-3 G28 Lov G 3-2 G29 Lov Ma: G 1-5 G37 1st	vell, Reece rush for 7 yards to the GCHS28 (Green, Alex). vell, Reece rush for 1 yard to the GCHS29 (Lindsey, Dustin;Dunkin, Justin). vell, Reece rush for 3 yards to the GCHS32, <b>1ST DOWN GCHS</b> (Avery, rk), <i>PENALTY AHS face mask 5 yards to the GCHS37</i> .
G 2-3 G28 Lov G 3-2 G29 Lov Ma: G 1-5 G37 1st	vell, Reece rush for 7 yards to the GCHS28 (Green, Alex). vell, Reece rush for 1 yard to the GCHS29 (Lindsey, Dustin;Dunkin, Justin). vell, Reece rush for 3 yards to the GCHS32, <b>1ST DOWN GCHS</b> (Avery, rk), <i>PENALTY AHS face mask 5 yards to the GCHS37</i> . t and 10.

# Play-by-Play Summary (2nd quarter)

G 2-9 G38 Start of 2nd quarter, clock 12:00. G 2-9 G38 Stroud, Coleman pass incomplete to Beavers, K.J G 3-9 G38 Stroud, Coleman pass incomplete to Beavers, K.J G 4-9 G38 Stroud, Coleman punt 15 yards to the AHS47, out-of-bounds. 6 plays, 17 yards, TOP 01:57
<ul> <li>A 1-10 A47 ALCOA drive start at 11:37 (2nd).</li> <li>A 1-10 A47 Shiverdecker, C rush for 11 yards to the GCHS42, 1ST DOWN AHS (Rogan, Michael).</li> <li>A 1-10 G42 Shiverdecker, C rush for 15 yards to the GCHS27, 1ST DOWN AHS (Locke, Lance;Gillaspie, A.).</li> <li>A 1-10 G27 Feigler, Joei pass complete to Lindsey, Dustin for 27 yards to the GCHS0, 1ST DOWN AHS, TOUCHDOWN, clock 10:52. Guzzo, Reed kick attempt good.</li> </ul>
GOODPASTURE 0, ALCOA 14
3 plays, 53 yards, TOP 00:45
<ul> <li>Guzzo, Reed kickoff 39 yards to the GCHS21, Harris, Mark return 4 yards to the GCHS25 (Love, Logan).</li> <li>G 1-10 G25 GOODPASTURE drive start at 10:52 (2nd).</li> <li>G 1-10 G25 Lovell, Reece rush for 3 yards to the GCHS28 (Tate, Darrell).</li> <li>G 2-7 G28 Stroud, Coleman rush for 9 yards to the GCHS37, 1ST DOWN GCHS (Lanxter, Kyrus).</li> <li>G 1-10 G37 Lovell, Reece rush for 2 yards to the GCHS39 (Hicks, Bart).</li> </ul>
G 2-8 G39 Lovell, Reece rush for no gain to the GCHS39 (Tate, Darrell;White, Martin). G 3-8 G39 Stroud, Coleman pass intercepted by Sommer, Brian at the 50 yardline, Sommer, Brian return 18 yards to the GCHS32 (Perry, Alex). 5 plays, 14 yards, TOP 02:18
<ul> <li>A 1-10 G32 ALCOA drive start at 08:34 (2nd).</li> <li>A 1-10 G32 Lindsey, Dustin rush for no gain to the GCHS32 (Wood, Kacy), PENALTY AHS holding 10 yards to the GCHS42.</li> <li>A 1-20 G42 1st and 20.</li> <li>A 1-20 G42 Shiverdecker, C rush for 10 yards to the GCHS32 (House, Tyler).</li> <li>A 2-10 G32 PENALTY AHS false start 5 yards to the GCHS37.</li> <li>A 2-15 G37 Shiverdecker, C rush for 31 yards to the GCHS6, 1ST DOWN AHS (Rogan, Michael).</li> <li>A 1-G G06 Lindsey, Dustin rush for no gain to the GCHS6 (House, Tyler).</li> <li>A 2-G G06 Feigler, Joei pass complete to Lanxter, Kyrus for 6 yards to the GCHS0, TOUCHDOWN, clock 06:52. Guzzo, Reed kick attempt good.</li> </ul>
GOODPASTURE 0, ALCOA 21
<ul> <li>Guzzo, Reed kickoff 57 yards to the GCHS3, Anglea, Brigham return 7 yards to the GCHS10 (Tate, Darrell).</li> <li>G 1-10 G10 GOODPASTURE drive start at 06:52 (2nd).</li> <li>G 1-10 G10 Lovell, Reece rush for no gain to the GCHS10 (Avery, Mark).</li> <li>G 2-10 G10 Stroud, Coleman pass incomplete to House, Tyler.</li> <li>G 3-10 G10 Medley, Shantz rush for 18 yards to the GCHS28, <b>1ST DOWN GCHS</b> (Walker, Jamar).</li> <li>G 1-10 G28 Stroud, Coleman rush to the GCHS28, fumble by Stroud, Coleman recovered by AHS Lindsey, Dustin at GCHS26.</li> <li> 4 plays, 16 yards, TOP 01:12</li> </ul>
A 1-10 G26 ALCOA drive start at 05:40 (2nd). A 1-10 G26 Feigler, Joei pass complete to Lanxter, Kyrus for 26 yards to the GCHS0, <b>1ST DOWN AHS</b> , TOUCHDOWN, clock 05:32. TEAM rush attempt failed.

#### GOODPASTURE 0, ALCOA 27 _____ ----- 1 plays, 26 yards, TOP 00:08 ------Guzzo, Reed kickoff 43 yards to the GCHS17, Harris, Mark return 11 yards to the GCHS28 (Dunkin, Justin). G 1-10 G28 GOODPASTURE drive start at 05:32 (2nd). G 1-10 G28 Stroud, Coleman pass incomplete to Medley, Shantz. G 2-10 G28 Stroud, Coleman pass complete to House, Tyler for 30 yards to the AHS42, 1ST DOWN GCHS (Green, Alex). G 1-10 A42 Lovell, Reece rush for 4 yards to the AHS38 (Brewer, Carey). G 2-6 A38 Stroud, Coleman pass incomplete to Akins, Thomas (Dunkin, Justin). G 3-6 A38 Stroud, Coleman pass incomplete to Beavers, K.J.. G 4-6 A38 Medley, Shantz rush for 8 yards to the AHS30, 1ST DOWN GCHS (Hicks, Bart). G 1-10 A30 Stroud, Coleman rush for 9 yards to the AHS21 (Tate, Darrell). G 2-1 A21 Stroud, Coleman pass incomplete to House, Tyler. G 3-1 A21 Lovell, Reece rush for no gain to the AHS21 (Brewer, Carey). G 4-1 A21 Medley, Shantz rush for no gain to the AHS21 (Walker, Jamar). ----- 10 plays, 51 yards, TOP 03:02 -----A 1-10 A21 ALCOA drive start at 02:30 (2nd). A 1-10 A21 Shiverdecker, C rush for 4 yards to the AHS25 (Gillaspie, A.). A 2-6 A25 Sommer, Brian rush for 28 yards to the GCHS47, 1ST DOWN AHS (Wood, Kacy). A 1-10 G47 Feigler, Joei pass complete to Lindsey, Dustin for 47 yards to the GCHS0, 1ST DOWN AHS, TOUCHDOWN, clock 01:05. Guzzo, Reed kick attempt good. _____ GOODPASTURE 0, ALCOA 34 ----------- 3 plays, 79 yards, TOP 01:25 ------Guzzo, Reed kickoff 59 yards to the GCHS1, out-of-bounds, GCHS ball on GCHS35. G 1-10 G35 GOODPASTURE drive start at 01:05 (2nd). G 1-10 G35 Lovell, Reece rush for 4 yards to the GCHS39 (Miller, Drew). G 2-6 G39 Medley, Shantz rush for 9 yards to the GCHS48, 1ST DOWN GCHS (Hicks, Bart). G 1-10 G48 End of 1st half, clock 00:00.

_____

==END OF 2nd QUARTER=== GOODPASTURE 0, ALCOA 34

#### Play-by-Play Summary (3rd quarter)

G 1-10 G48 Start of 3rd quarter, clock 12:00. ----- 2 plays, 13 yards, TOP 01:05 -------Paul, Clay kickoff 32 yards to the AHS20, Lanxter, Kyrus return -3 yards to the AHS17. A 1-10 A17 ALCOA drive start at 12:00 (3rd). A 1-10 A17 Lindsey, Dustin rush for 1 yard to the AHS18 (Groves, Quinton; Tinnell, Blake). A 2-9 A18 Lindsey, Dustin rush for 5 yards to the AHS23 (Jenkins, Blake). A 3-4 A23 Lindsey, Dustin rush for no gain to the AHS23 (Harris, Dwain; Tinnell, Blake). A 4-4 A23 Feigler, Joei punt 49 yards to the GCHS28, Anglea, Brigham return 0 yards to the GCHS28, fumble by Anglea, Brigham recovered by GCHS Anglea, Brigham at GCHS26. ----- 3 plays, 6 yards, TOP 02:19 ------G 1-10 G26 GOODPASTURE drive start at 09:41 (3rd), GCHS ball on GCHS26. G 1-10 G26 Medley, Shantz rush for 4 yards to the GCHS30 (Sommer, Brian). G 2-6 G30 Lovell, Reece rush for 5 yards to the GCHS35 (Walker, Jamar; Miller, Drew). G 3-1 G35 Medley, Shantz rush for 9 yards to the GCHS44, 1ST DOWN GCHS (Hicks, Bart). G 1-10 G44 Lovell, Reece rush for 3 yards to the GCHS47 (Hicks, Bart; Green, Alex). G 2-7 G47 Stroud, Coleman pass complete to House, Tyler for 6 yards to the AHS47 (Green, Alex). G 3-1 A47 Medley, Shantz rush for 2 yards to the AHS45, 1ST DOWN GCHS (Love, Logan). G 1-10 A45 Stroud, Coleman pass incomplete to House, Tyler. G 2-10 A45 Medley, Shantz rush for 4 yards to the AHS41 (Hickman, Jeff). G 3-6 A41 Stroud, Coleman pass complete to House, Tyler for 6 yards to the AHS35, 1ST DOWN GCHS. G 1-10 A35 Beavers, K.J. rush for 10 yards to the AHS25, 1ST DOWN GCHS (Lanxter, Kyrus). G 1-10 A25 Lovell, Reece rush for 7 yards to the AHS18 (Hickman, Jeff). Medley, Shantz rush for 1 yard to the AHS17 (White, Martin). G 2-3 A18 G 3-2 A17 Medley, Shantz rush for 17 yards to the AHSO, 1ST DOWN GCHS, TOUCHDOWN, clock 04:45. Paul, Clay kick attempt good. GOODPASTURE 7, ALCOA 34 _____ G 1-G G40 PENALTY AHS roughing the kicker 15 yards to the AHS45. ----- 13 plays, 74 yards, TOP 04:56 ------Paul, Clay kickoff 34 yards to the AHS11, Lanxter, Kyrus return 9 yards to the AHS20 (Clary, Josh; Taylor, Samuel). A 1-10 A20 ALCOA drive start at 04:45 (3rd). Shiverdecker, C rush for 4 yards to the AHS24 (Fisher, Mark). A 1-10 A20 A 2-6 A24 Feigler, Joei pass complete to Sommer, Brian for 4 yards to the AHS28 (Anglea, Brigham). A 3-2 A28 Feigler, Joei rush to the AHS25, fumble by Feigler, Joei recovered by GCHS Wood, Kacy at AHS24. ----- 3 plays, 4 yards, TOP 01:42 ------GOODPASTURE drive start at 03:03 (3rd). G 1-10 A24 G 1-10 A24 Medley, Shantz rush for 18 yards to the AHS6, 1ST DOWN GCHS (Tate, Darrell). Lovell, Reece rush for 6 yards to the AHSO, TOUCHDOWN, clock 02:48. G 1-G A06 Paul, Clay kick attempt failed. _____ GOODPASTURE 13, ALCOA 34 ----- 2 plays, 24 yards, TOP 00:15 ------

Paul, Clay kickoff 46 yards to the AHS14, Shiverdecker, C return 86 yards to

the GCHS0, TOUCHDOWN, clock 02:31. Guzzo, Reed kick attempt good.

GOODPASTURE 13, ALCOA 41

Guzzo, Reed kickoff 47 yards to the GCHS13, House, Tyler return 7 yards to the GCHS20 (Hicks, Bart). G 1-10 G20 GOODPASTURE drive start at 02:31 (3rd). G 1-10 G20 Medley, Shantz rush for loss of 1 yard to the GCHS19 (Dunkin, Justin). G 2-11 G19 Stroud, Coleman pass incomplete to Beavers, K.J.. G 3-11 G19 Stroud, Coleman sacked for loss of 12 yards to the GCHS7 (Miller, Drew). G 4-23 G07 Stroud, Coleman punt 41 yards to the GCHS48, out-of-bounds, PENALTY GCHS IF declined. ----- 3 plays, minus 13 yards, TOP 01:38 -----A 1-10 G48 ALCOA drive start at 00:53 (3rd). A 1-10 G48 Lindsey, Dustin rush for 3 yards to the GCHS45 (Fisher, Mark; Tinnell, Blake). A 2-7 G45 Lindsey, Dustin rush for 6 yards to the GCHS39 (Gillaspie, A.; Collins, Tyler).

> ===END OF 3rd QUARTER=== GOODPASTURE 13, ALCOA 41

# Play-by-Play Summary (4th quarter)

<ul> <li>A 3-1 G39 Start of 4th quarter, clock 12:00.</li> <li>A 3-1 G39 Lindsey, Dustin rush for 8 yards to the GCHS31, 1ST DOWN AHS (Gillaspie, A.;Groves, Quinton).</li> <li>A 1-10 G31 Feigler, Joei pass complete to Sommer, Brian for 13 yards to the GCHS18, 1ST DOWN AHS (Medley, Shantz).</li> <li>A 1-10 G18 Timeout Alcoa, clock 11:13.</li> <li>A 1-10 G18 Shiverdecker, C rush for 9 yards to the GCHS9 (Collins, Tyler;House, Tyler).</li> <li>A 2-1 G09 Lindsey, Dustin rush for 2 yards to the GCHS1 (Gillaspie, A.).</li> <li>A 2-G G01 Feigler, Joei rush for no gain to the GCHS1 (Locke, Lance).</li> <li>A 3-G G01 <i>PENALTY AHS delay of game 5 yards to the GCHS3</i> (Groves, Quinton;Collins, Tyler)</li> <li>A 4-G G03 Feigler, Joei pass incomplete to Thompson, Sam, <i>PENALTY GCHS pass</i> <i>interference 1 yards to the GCHS2</i>, IST DOWN AHS, NO PLAY.</li> <li>A 1-G G02 Shiverdecker, C rush for 2 yards to the GCHS0, TOUCHDOWN, clock 07:15. Guzzo, Reed kick attempt good.</li> </ul>	
GOODPASTURE 13, ALCOA 48	
10 plays, 48 yards, TOP 05:45	
<ul> <li>Guzzo, Reed kickoff 46 yards to the GCHS14, Anglea, Brigham return 10 yards to the GCHS24, fumble forced by Thompson, Sam, fumble by Anglea, Brigham recovered by AHS Battles, C. at GCHS26.</li> <li>A 1-10 G26 ALCOA drive start at 07:08 (4th).</li> <li>A 1-10 G26 Shiverdecker, C rush for 18 yards to the GCHS8, <b>1ST DOWN AHS</b> (Gillaspie, A.).</li> <li>A 1-G G08 Shiverdecker, C rush for 8 yards to the GCHS0, TOUCHDOWN, clock 06:25. Guzzo, Reed kick attempt good.</li> </ul>	
GOODPASTURE 13, ALCOA 55	
2 plays, 26 yards, TOP 00:43	
<ul> <li>Guzzo, Reed kickoff 51 yards to the GCHS9, Anglea, Brigham return 14 yards to the GCHS23 (Thompson, Sam;Hicks, Bart).</li> <li>G 1-10 G23 GOODPASTURE drive start at 06:25 (4th).</li> <li>G 1-10 G23 Timeout Goodpasture, clock 06:17.</li> <li>G 1-10 G23 Perry, Alex rush for 3 yards to the GCHS26 (Hodge, Troy).</li> <li>G 2-7 G26 Perry, Alex rush for 4 yards to the GCHS30 (Thompson, Sam;Sommer, Brian).</li> <li>G 3-3 G30 Stroud, Coleman pass complete to Beavers, K.J. for 22 yards to the AHS48, 1ST DOWN GCHS (Love, Logan).</li> <li>G 1-10 A48 Stroud, Coleman pass incomplete to Lovell, Reece.</li> <li>G 2-10 A48 Stroud, Coleman pass incomplete to Beavers, K.J</li> <li>G 4-17 G45 Stroud, Coleman put 23 yards to the AHS32, out-of-bounds.</li> <li> 6 plays, 22 yards, TOP 02:45</li> </ul>	
<pre>A 1-10 A32 ALCOA drive start at 03:40 (4th). A 1-10 A32 Timeout Alcoa, clock 03:40. A 1-10 A32 Hodge, Troy rush for 7 yards to the AHS39 (Collins, Tyler;Taylor, Samuel). A 2-3 A39 Hicks, Bart rush for 2 yards to the AHS41 (Rogan, Michael;London, Jared). A 3-1 A41 Hodge, Troy rush for 34 yards to the GCHS25, <b>1ST DOWN AHS</b> (Collins, Tyler). A 1-10 G25 Battles, C. rush for 7 yards to the GCHS18 (London, Jared). A 2-3 G18 Battles, C. rush for loss of 3 yards to the GCHS21 (McClurkan, D.). A 3-6 G21 Cline, Daniel rush for no gain to the GCHS18 (Clary, Samuel). A 4-6 G21 Gibson, Brett rush for 3 yards to the GCHS18 (Clary, Josh).  7 plays, 50 yards, TOP 03:11</pre>	
G 1-10 G18 Cunningham, B. rush for 10 yards to the GCHS28, <b>1ST DOWN GCHS</b> (Thompson, Sam). G 1-10 G28 End of 2nd half, clock 00:00. 1 plays, 10 yards, TOP 00:29	
GOODPASTURE 13, ALCOA 55	

### Play Breakdown Summary

				Play Breakdown Summar 2005 Blue Cross	- ·	inal)	
		Go	podpastur	e vs Alcoa (12/2/05 a	at Mur	frees	boro, TN)
Goodpasture				Alcoa			
Down	RUN	PASS	Total	Down	RUN	PASS	Total
OVERALL	42	20	62	OVERALL	40	11	51
1ST DOWN	22	3	25	1ST DOWN	20	5	25
2ND DOWN-SHORT	3	1	4	2ND DOWN-SHORT	5	1	6
2ND DOWN-MIDDLE	2	1	3	2ND DOWN-MIDDLE	1	3	4
2ND DOWN-LONG	6	6	12	2ND DOWN-LONG	5	0	5
3RD DOWN-SHORT	6	0	6	3RD DOWN-SHORT	4	0	4
3RD DOWN-MIDDLE	0	1	1	3RD DOWN-MIDDLE	2	0	2
3RD DOWN-LONG	1	7	8	3RD DOWN-LONG	2	2	4
4TH DOWN	2	1	3	4TH DOWN	1	0	1
Goodpasture				Alcoa			
Formation R	UN PA	ASS I	otal	Formation R	UN PA	SS T	otal
	42	20	62		40	11	51

## **Play Breakdown**

Play Breakdown (Final) 2005 Blue Cross Bowl Goodpasture vs Alcoa (12/2/05 at Murfreesboro, TN)

Goodpasture (Sorted by Play type)

1ST DOWN RUN 1-10 A30 #1 1-10 G28 #1 1-10 G23 #24 1-10 A24 #38	(22 RUN, 3 PASS) 9 [ ] 0 [ ] 3 [ ] 18 [ ]	1ST DOWN PASS 1-10 G28 #1 to #38 - [ ] 1-10 A48 #1 to #44 - [ ] 1-10 A45 #1 to #81 - [ ]
1-10 G25 #38 1-10 G26 #38 1-10 G20 #38 1-10 G37 #44 1-10 G25 #44 1-10 G35 #44 1-6 A06 #44	11 [ ] 4 [ ] -1 [ ] 2 [ ] 3 [ ] 4 [ ] 6 [ ]	
1-10 G49 #44 1-10 G10 #44 1-10 G21 #44 1-10 A25 #44 1-10 G36 #44 1-10 A42 #44 1-10 A31 #44 1-10 G44 #44 1-10 G37 #44 1-10 G18 #47	9       [       ]         0       [       ]         7       [       ]         7       [       ]         1       [       ]         4       [       ]         3       [       ]         1       [       ]         3       [       ]         10       [       ]	
1-10 A35 #85	10 [ ] (3 RUN, 1 PASS) 1 [ ] 11 [ ] 1 [ ]	2ND-SHORT PASS 2-1 A21 #1 to #81 - [ ]
2ND-MIDDLE RU 2-6 G39 #38 2-6 G30 #44	N (2 RUN, 1 PASS) 9 [ ] 5 [ ]	2ND-MIDDLE PASS 2-6 A38 #1 to #88 - [ ]
2ND-LONG RUN 2-7 G28 #1 2-7 G26 #24 2-9 G37 #24 2-8 A29 #38 2-10 A45 #38	(6 RUN, 6 PASS) 9 [ ] 4 [ ] 7 [ ] 0 [ ] 4 [ ]	2ND-LONG       PASS         2-10       G10       #1       to       #81       -       [       ]         2-10       G28       #1       to       #81       30       [       ]         2-7       G47       #1       to       #81       6       [       ]         2-9       G38       #1       to       #85       -       [       ]         2-11       G19       #1       to       #85       -       [       ]

2-8 G39 #44 0 [ ]	2-10 A48 #1 to # SACK [ ]
3RD-SHORT RUN       (6 RUN, 0 PASS)         3-2       G44 #38       5 [         3-2       A17 #38       17 [         3-1       A47 #38       2 [         3-1       G35 #38       9 [         3-2       G29 #44       3 [         3-1       A21 #44       0 [	3RD-SHORT PASS
3RD-MIDDLE RUN (0 RUN, 1 PASS)	3RD-MIDDLE PASS 3-3 G30 #1 to #85 22 [ ]
3RD-LONG RUN (1 RUN, 7 PASS) 3-10 G10 #38 18 [ ]	3RD-LONG       PASS         3-8       A29       #1       to       #38       -       [       ]         3-8       G39       #1       to       #6       INT       [       ]         3-6       A41       #1       to       #81       6       [       ]         3-6       A38       #1       to       #85       -       [       ]         3-17       G45       #1       to       #85       -       [       ]         3-9       G38       #1       to       #85       -       [       ]         3-11       G19       #1       to       #       SACK       [       ]
4TH DOWN RUN (2 RUN, 1 PASS) 4-1 A21 #38 0 [ ] 4-6 A38 #38 8 [ ]	4TH DOWN PASS 4-8 A29 #1 to #85 - [ ]

## Play Breakdown

#### Play Breakdown (Final) 2005 Blue Cross Bowl Goodpasture vs Alcoa (12/2/05 at Murfreesboro, TN)

#### Alcoa (Sorted by Play type)

1ST DOWN RUN       (20 RUN, 5 PASS)         1-10 G25 #11       7 [         1-5 G05 #2       3 [         1-10 A17 #2       1 [         1-6 G06 #2       0 [         1-15 G31 #2       6 [         1-10 G32 #2       0 [         1-10 G48 #2       3 [         1-2 G02 #20       2 [         1-10 A21 #20       4 [         1-20 G42 #20       10 [         1-10 A29 #20       8 [         1-10 G42 #20       15 [         1-10 G47 #20       11 [         1-10 G48 #20       9 [         1-10 G48 #20       15 [         1-10 G42 #20       15 [         1-10 G42 #20       15 [         1-10 G43 #20       9 [         1-10 G44 #20       11 [         1-10 G45 #20       8 [         1-10 G48 #20       9 [         1-10 G48 #20       9 [         1-10 G48 #20       8 [         1-10 G44       31       0 [	1ST DOWN PASS 1-10 G47 #3 to #2 47 [ ] 1-10 G27 #3 to #2 27 [ ] 1-10 A29 #3 to #4 - [ ] 1-10 G26 #3 to #4 26 [ ] 1-10 G31 #3 to #6 13 [ ]
2ND-SHORT RUN       (5 RUN, 1 PASS)         2-3       G18 #11       -3 [       ]         2-2       G02 #2       1 [       ]         2-1       G09 #2       2 [       ]         2-1       G01 #3       0 [       ]         2-3       A39 #44       2 [       ]	2ND-SHORT PASS 2-2 A37 #3 to #4 4 [ ]
2ND-MIDDLE RUN (1 RUN, 3 PASS) 2-6 A25 #6 28 [ ]	2ND-MIDDLE PASS 2-6 G06 #3 to #4 6 [ ] 2-4 G20 #3 to #6 - [ ] 2-6 A24 #3 to #6 4 [ ]
2ND-LONG RUN (5 RUN, 0 PASS) 2-10 A29 #2 1 [ ] 2-9 A18 #2 5 [ ]	2ND-LONG PASS

2-7 G45 #2 6 [ ] 2-10 A41 #20 0 [ ] 2-15 G37 #20 31 [ ]	
3RD-SHORT RUN (4 RUN, 0 PASS)	3rd-short pass
3-1 G01 #2 1 [ ]	
3-1 G39 #2 8 [ ]	
3-1 A41 #21 34 [ ]	
3-2 A28 #3 -3 [ ]	
3RD-MIDDLE RUN (2 RUN, 0 PASS)	3rd-middle pass
3-4 A23 #2 0 [ ]	
3-4 G20 #2 15 [ ]	
3RD-LONG RUN (2 RUN, 2 PASS)	3RD-LONG PASS
3-6 G06 #2 3 [ ]	3-10 A41 #3 to #20 6 [ ]
3-6 G21 #35 0 [ ]	3-9 A30 #3 to #6 7 [ ]
4TH DOWN RUN (1 RUN, 0 PASS)	4TH DOWN PASS
4-6 G21 #38 3 [ ]	

### 2004 Class 2A Football Playoffs

November 5 - December 4, 2004





Notes:

### **Box Score**

Box Score (Final) Alcoa vs Huntingdon (Dec 3, 2004 at Murfreesboro, TN)
Score by Quarters 1 2 3 4 Score
Alcoa       20       6       14       12       -       52       Record: (14-1)         Huntingdon       14       20       7       0       -       41       Record: (12-3)
Scoring Summary:
<pre>1st 09:13 AHS - Warren, Brandon 13 yd pass from Fiegler, Joei (Guzzo, Reed kick failed), 8-69 2:47, AHS 6 - HHS 0 06:56 AHS - Lindsay, Dustin 61 yd pass from Fiegler, Joei (Guzzo, Reed kick), 2-73 0:44, AHS 13 - HHS 0 06:03 HHS - Hampton, Scott 56 yd pass from Crocker, Cody (Hampton, Scott kick failed), 2-60 0:53, AHS 13 - HHS</pre>
6 03:16 AHS - Lindsay, Dustin 1 yd run (Guzzo, Reed kick), 6-73 2:47, AHS 20 - HHS 6 01:11 HHS - Weathers, P. 56 yd run (Crocker, Cody rush), 4-69 2:05, AHS 20 - HHS 14
<pre>2nd 08:23 HHS - Weathers, P. 69 yd pass from Donald, Chris (Hampton, Scott kick), 3-97 1:22, AHS 20 - HHS 21 06:05 AHS - Lindsay, Dustin 20 yd run (Fiegler, Joei pass failed), 6-73 2:18, AHS 26 - HHS 21 03:39 HHS - Weathers, P. 8 yd run (Hampton, Scott kick blockd), 6-62 2:26, AHS 26 - HHS 27 00:12 HHS - Donald, Chris 8 yd run (Hampton, Scott kick), 7-61 1:57, AHS 26 - HHS 34</pre>
3rd 09:57 HHS - Weathers, P. 50 yd pass from Crocker, Cody (Hampton, Scott kick), 5-63 2:03, AHS 26 - HHS 41 07:04 AHS - Bell, Richeon 86 yd punt return (Lindsay, Dustin rush), , AHS 34 - HHS 41 02:36 AHS - Love, Logan 30 yd run (Guzzo, Reed kick failed), 3-55 0:52, AHS 40 - HHS 41
4th 04:22 AHS - Guzzo, Reed 28 yd field goal, 13-60 5:03, AHS 43 - HHS 41 03:20 AHS - TEAM safety, , AHS 45 - HHS 41
01:15 AHS - Love, Logan 18 yd run (Guzzo, Reed kick), 4-37 1:56, AHS 52 - HHS 41
AHS HHS
FIRST DOWNS

FIRST DOWNS	24	13
RUSHES-YARDS (NET)	33-249	37-163
PASSING YDS (NET)	345	280
Passes Att-Comp-Int	30-20-1	16-8-1
TOTAL OFFENSE PLAYS-YARDS	63-594	53-443
Fumble Returns-Yards	0-0	0-0
Punt Returns-Yards	4-98	0-0
Kickoff Returns-Yards	7-113	7-155
Interception Returns-Yards	1-36	1-29
Punts (Number-Avg)	1-42.0	4-29.8
Fumbles-Lost	4-2	1-0
Penalties-Yards	6-108	3-22
Possession Time	25:21	22:39
Third-Down Conversions	5 of 9	4 of 10
Fourth-Down Conversions	1 of 2	1 of 2
Red-Zone Scores-Chances	5-5	2-2
Sacks By: Number-Yards	1-12	1-7

RUSHING: Alcoa-Lindsay, Dustin 20-137; Love, Logan 9-102; Lanxter, Kyrus 1-15; Fiegler, Joei 3-minus 5. Huntingdon-Donald, Chris 19-93; Weathers, P. 10-79; Hampton, Scott 3-11; Townes, Desmond 1-0; Crocker, Cody 4-minus 20.

**PASSING:** Alcoa-Fiegler, Joei 20-29-0-345; Lindsay, Dustin 0-1-1-0. Huntingdon-Crocker, Cody 7-15-1-211; Donald, Chris 1-1-0-69.

**RECEIVING:** Alcoa-Lindsay, Dustin 6-144; Love, Logan 6-69; Warren, Brandon 5-68; Lanxter, Kyrus 2-52; Sommer, Brian 1-12. Huntingdon-Weathers, P. 3-127; Hampton, Scott 2-84; Donald, Chris 1-55; Powell, J.P. 1-7; Townes, Desmond 1-7.

INTERCEPTIONS: Alcoa-Lanxter, Kyrus 1-36. Huntingdon-Weathers, P. 1-29.

**FUMBLES:** Alcoa-Lanxter, Kyrus 1-1; Love, Logan 1-0; Fiegler, Joei 1-1; Lindsay, Dustin 1-0. Huntingdon-Crocker, Cody 1-0.

Stadium: FloydAttendance: 3486Kickoff time: 7:35 PMEnd of Game: 10:41Total elapsed time: 3:06Officials: Referee: H. Galyean; Umpire: Greg Jarrell; Linesman: Jim Kincaid; Line judge: KeithShadowens; Back judge: Jeff Jennings; Field judge: R Chitwood ECO; Scorer: Layman/Morris;Temperature: 46Wind: CalmWeather: Clear

Offensive MVP Dustin Lindsay (AHS) Defensive MVP Phillip Weathers (HHS) Alcoa vs Huntingdon (Dec 3, 2004 at Murfreesboro, TN)

SACKS (UA-A): Alcoa-Lindsay, Dustin 1-0. Huntingdon-Donald, Chris 1-0.

TACKLES (UA-A): Alcoa-Sykes, Ray 7-4; Warren, Brandon 4-5; Bell, Richeon 5-1; Love, Logan 4-1; Brown, D. 3-2; Lindsay, Dustin 3-1; White, Martin 2-2; Lewis, Dante 2-2; Green, Alex 1-1; Adkins, Robert 1-0; Sommer, Brian 1-0; Cobb, Randall 1-0; Lanxter, Kyrus 1-0; Avery, Mark 0-1. Huntingdon-Snyder, Brandon 4-5; Hastings, H. 6-2; McClerkin, J. 7-0; Hampton, Scott 4-3; Baker, Cody 4-3; Ball, Keegan 2-4; Weathers, P. 4-1; Donald, Chris 4-0; Townes, Desmond 3-1; Taylor, Brent 2-1; Noles, Josh 2-0; Belew, Cale 1-0; Crocker, Cody 1-0; Williams, M. 0-1; Nellett, Tony 0-1.

#### Player participation:

Alcoa: 1-Warren, Brandon, 2-Lindsay, Dustin, 3-Fiegler, Joei, 4-Lanxter, Kyrus, 5-Green, Alex, 6-Sommer, Brian, 7-Cobb, Randall, 8-Love, Logan, 20-Bell, Richeon, 30-Guzzo, Reed, 33-Lewis, Dante, 34-Adkins, Robert, 45-Brown, D., 50-Avery, Mark, 58-Sykes, Ray, 77-White, Martin.

Huntingdon: 11-Powell, J.P., 12-Baker, Cody, 13-Hastings, H., 14-McClerkin, J., 18-Crocker, Cody, 19-Donald, Chris, 21-Hampton, Scott, 23-Weathers, P., 31-Noles, Josh, 33-Ball, Keegan, 40-Townes, Desmond, 44-Snyder, Brandon, 53-Beal, Marcus, 55-Kelley, Drew, 60-Nellett, Tony, 61-Williams, M., 75-Belew, Cale, 84-Taylor, Brent.

### Scoring Summary

Scoring Summary (Final) 2004 Blue Cross Bowl Alcoa vs Huntingdon (Dec 3, 2004 at Murfreesboro, TN) Alcoa (14-1) vs. Huntingdon (12-3) Date: Dec 3, 2004 Site: Murfreesboro, TN Stadium: Floyd Attendance: 3486 Score by Quarters 1234 Score _____ _ _ -- -- --____ Alcoa..... 20 6 14 12 - 52 Huntingdon..... 14 20 7 0 - 41 Scoring Summary: 1st 09:13 AHS - Warren, Brandon 13 yd pass from Fiegler, Joei (Guzzo, Reed kick failed) 8 plays, 69 yards, TOP 2:47, AHS 6 - HHS 0 06:56 AHS - Lindsay, Dustin 61 yd pass from Fiegler, Joei (Guzzo, Reed kick) 2 plays, 73 yards, TOP 0:44, AHS 13 - HHS 0 06:03 HHS - Hampton, Scott 56 yd pass from Crocker, Cody (Hampton, Scott kick failed) 2 plays, 60 yards, TOP 0:53, AHS 13 - HHS 6 03:16 AHS - Lindsay, Dustin 1 yd run (Guzzo, Reed kick) 6 plays, 73 yards, TOP 2:47, AHS 20 - HHS 6 01:11 HHS - Weathers, P. 56 yd run (Crocker, Cody rush) 4 plays, 69 yards, TOP 2:05, AHS 20 - HHS 14 2nd 08:23 HHS - Weathers, P. 69 yd pass from Donald, Chris (Hampton, Scott kick) 3 plays, 97 yards, TOP 1:22, AHS 20 - HHS 21 06:05 AHS - Lindsay, Dustin 20 yd run (Fiegler, Joei pass failed) 6 plays, 73 yards, TOP 2:18, AHS 26 - HHS 21 03:39 HHS - Weathers, P. 8 yd run (Hampton, Scott kick blockd) 6 plays, 62 yards, TOP 2:26, AHS 26 - HHS 27 00:12 HHS - Donald, Chris 8 yd run (Hampton, Scott kick) 7 plays, 61 yards, TOP 1:57, AHS 26 - HHS 34 3rd 09:57 HHS - Weathers, P. 50 yd pass from Crocker, Cody (Hampton, Scott kick) 5 plays, 63 yards, TOP 2:03, AHS 26 - HHS 41 07:04 AHS - Bell, Richeon 86 yd punt return (Lindsay, Dustin rush) AHS 34 - HHS 41 02:36 AHS - Love, Logan 30 yd run (Guzzo, Reed kick failed) 3 plays, 55 yards, TOP 0:52, AHS 40 - HHS 41 4th 04:22 AHS - Guzzo, Reed 28 yd field goal 13 plays, 60 yards, TOP 5:03, AHS 43 - HHS 41 03:20 AHS - TEAM safety AHS 45 - HHS 41 01:15 AHS - Love, Logan 18 yd run (Guzzo, Reed kick) 4 plays, 37 yards, TOP 1:56, AHS 52 - HHS 41

Kickoff time: 7:35 PM End of Game: 10:41 Total elapsed time: 3:06
Officials: Referee: H. Galyean; Umpire: Greg Jarrell; Linesman: Jim Kincaid;
Line judge: Keith Shadowens; Back judge: Jeff Jennings; Field judge: R Chitwood ECO;
Scorer: Layman/Morris;
Temperature: 46 Wind: Calm Weather: Clear

Offensive MVP Dustin Lindsay (AHS) Defensive MVP Phillip Weathers (HHS)

## **Team Statistics**

Team Statistics (Final) 2004 Blue Cross Bowl Alcoa vs Huntingdon (Dec 3, 2004 at Murfreesboro, TN)

	AHS	HHS
FIRST DOWNS	24	13
Rushing	11	8
Passing	12	5
Penalty	1	0
NET YARDS RUSHING	249	163
Rushing Attempts	33	37
Average Per Rush	7.5	4.4
Yards Gained Rushing	265	200
Yards Lost Rushing	16	37
NET YARDS PASSING	345	280
Completions-Attempts-Int	20-30-1	8-16-1
Average Per Attempt	11.5	17.5
Average Per Completion	17.2	35.0
TOTAL OFFENSE YARDS	594	443
Total offense plays	63	53
Average Gain Per Play	9.4	8.4
Fumbles: Number-Lost	4-2	1-0
Penalties: Number-Yards	6-108	3-22
PUNTS-YARDS	1-42	4-119
Average Yards Per Punt	42.0 42.0	29.8
Net Yards Per Punt	42.0 1	5.2
Inside 20 50+ Yards	1	0
Touchbacks	0	0
Fair catch	0	0
KICKOFFS-YARDS	9-420	8-334
Average Yards Per Kickoff	46.7	41.8
Net Yards Per Kickoff	29.4	27.6
Touchbacks	2212	0
Punt returns: Number-Yards-TD.	4-98-1	0-0-0
Average Per Return	24.5	0.0
Kickoff returns: Number-Yds-TD	7-113-0	7-155-0
Average Per Return	16.1	22.1
Interceptions: Number-Yds-TD	1-36-0	1-29-0
Fumble Returns: Number-Yds-TD.	0-0-0	0-0-0
Miscellaneous Yards	0	0
Possession Time	25:21	22:39
lst Quarter	7:29	4:31
2nd Quarter	6:15	5:45
3rd Quarter	2:52	9:08
4th Quarter	8:45	3:15
Third-Down Conversions	5 of 9	4 of 10
Fourth-Down Conversions	1 of 2	1 of 2
Red-Zone Scores-Chances	5-5	2-2
Sacks By: Number-Yards	1-12	1-7
PAT Kicks	5-3	5-3
Field Goals	1-1	0-0

### **Individual Statistics**

Individual Statistics (Final) 2004 Blue Cross Bowl Alcoa vs Huntingdon (Dec 3, 2004 at Murfreesboro, TN)

### Alcoa

Rushing	No	Gain		oss	Ne	et 1	۳D	Ъg	A	⁄g
Lindsay, Dustin										
Love, Logan										
Lanxter, Kyrus	1	15		0	]	15	0	15	15.	.0
Fiegler, Joei Totals										
IOLAIS	33	205		10	24	£9	4	45	1.	. ว
Passing		t-Cmp								ck
Fiegler, Joei										1
Lindsay, Dustin		1-0-	1		0	0		0		0
Totals		30-20	-1		345	2		61		1
Receiving	No	з <b>.</b> Ү					J			
Lindsay, Dustin		 6 1			1		- L			
Love, Logan		6	69		0	25	5			
Warren Brandon		5	68		1	25	7			
Lanxter, Kyrus Sommer, Brian Totals		2	52		0	42	2			
Sommer, Brian		1	12		0	12	2			
Totals	2	20 3	45		2	61	L			
Punting	No	о <b>.</b> ч	ds	i	Avg	Loi	ŋg	In	20	
Fiegler, Joei		1	42	4	2.0	4	 12		1	
Totals		1	42	4	2.0	4	12		1	
	1	Punts		Ki	ckof	fs	-	Inte	erce	מפ
All Returns										
Lindsay, Dustin	1	 1	1	1	22	2 22	2	0	0	(
Lanxter, Kyrus									36	31
Bell, Richeon										
Totals	4	98	86	7	113	3 22	2	1	36	3

#### Field goal attempts

Guzzo,	Reed	4th 04:22	28 yds - Good

## Huntingdon

Rushing	No	Gain	Lo	ss	Net	= TI	) Lg	Avg
Donald, Chris					93			4.9
Weathers, P.					79	9 2	2 56	7.9
Hampton, Scott					11	1 (	) 8	3.7
Townes, Desmond	1	0		0				0.0
Crocker, Cody								-5.0
Totals	37	200		37	163	3	3 56	4.4
Passing	Ati	-Cmp-	-In	t Y	ds 1	rd I	Long	Sack
Crocker, Cody	:	L5-7-1	1	2	11	2	56	1
Donald, Chris		1-1-0	0		69	1	69	0
Totals	-	L6-8-1	1	2	80	3	69	1
Receiving	No	<b>.</b> Yo	ls	Т	D Lo	ong		
Weathers, P.		3 12	 27		2	69		
Hampton, Scott		2 8	84		1	56		
Donald, Chris		1 5	55		0	55		
Powell, J.P.		1	7		0	7		
Townes, Desmond					0	7		
Totals		8 28	80		3	69		
-	No	o. Yo	ls	A	vg I	Long	g In:	20
Kelley, Drew		4 11	 19	29	.8	33	3	0
Totals		4 11						0
	1	Punts		Kic	kofi	Es	Inte	ercept
All Returns								
Weathers, P.	0	0	0	2	58	30	1	29 29
Hampton, Scott				3	68	37	0	0 0
McClerkin, J.	0		0	2	29	18	0	0 0
Totals	0	0	0		155			29 29

Field goal attempts

-----

**FUMBLES:** Alcoa-Lanxter, Kyrus 1-1; Fiegler, Joei 1-1; Love, Logan 1-0; Lindsay, Dustin 1-0. Huntingdon-Crocker, Cody 1-0.

### **Drive Chart**

Alcoa vs Huntingdon (Dec 3, 2004 at Murfreesboro, TN) Drive Started Drive Ended Consumed Qtr Spot Time Obtained Spot Time How Lost Pl-Yds TOP Team AHS1st A3112:00KickoffH0009:13*TOUCHDOWN8-6902:47#AHS1st A2707:40PuntH0006:56*TOUCHDOWN2-7300:44AHS1st A2706:03KickoffH0003:16*TOUCHDOWN6-7302:47#AHS1st A3801:11KickoffH4509:45Punt7-1703:26AHS2nd A2708:23KickoffH0006:05*TOUCHDOWN6-7302:18#AHS2nd A2903:39KickoffH4202:09Interception4-2901:30AHS2nd A3300:12KickoffH1812:00End of half2-4900:12AHS3rd A3109:57KickoffA4208:09Fumble4-1101:48AHS3rd A605:17PuntH0007:04*TOUCHDOWN0-000:00AHS3rd A4503:28PuntH0002:36*TOUCHDOWN3-5500:52AHS4th A5011:55DownsH4210:18Downs4-801:37AHS4th A2909:25InterceptionH1104:22*FIELD GOAL13-6005:03#AHS4th H3703:11KickoffH0001:15*TOUCHDOWN4-3701:56# _____ 

 1st H40
 12:00
 Possession
 H40
 12:00
 Kickoff

 1st H41
 09:13
 Kickoff
 H47
 07:40
 Punt

 1st H40
 06:56
 Kickoff
 A00
 06:03
 *TOUCHDOWN

 1st H31
 03:16
 Kickoff
 A00
 01:11
 *TOUCHDOWN

 2nd H03
 09:45
 Punt
 A00
 08:23
 *TOUCHDOWN

 2nd H38
 06:05
 Kickoff
 A00
 03:39
 *TOUCHDOWN

 0-0 00:00 HHS 3-6 01:33 HHS 2-60 00:53 HHS 4-69 02:05 HHS 3-97 01:22 HHS HHS 6-62 02:26# 2nd H39 02:09 Interception A00 00:12 *TOUCHDOWN HHS 7-61 01:57# 2nd H3902:09InterceptionA0000:12*TOUCHDOWN7-6101:573rd H3712:00KickoffA0009:57*TOUCHDOWN5-6302:033rd A4208:09FumbleA4507:04Punt3--301:053rd H3507:04KickoffH4105:17Punt3-601:473rd H2305:05FumbleH2803:28Punt3-501:373rd H2002:36KickoffH5011:55Downs8-3002:414th H4210:18DownsH4109:25Interception2--100:534th H1104:22KickoffH0003:20*SAFETY2--1101:024th H2001:15KickoffH1200:00End of half2--801:15 HHS HHS HHS HHS HHS HHS HHS HHS 1st 2nd 3rd 4th AHS 1st 2nd Qtr Qtr Qtr Qtr Half Half Total _____ Time of possession 07:29 06:15 02:52 08:45 13:44 11:37 25:21 

 3rd Down Conversions
 0/1
 2/3
 1/1
 2/4
 2/4
 3/5
 5/9

 Avg Field Position
 A30
 A29
 A37
 A47
 A30
 A42
 A35

 4th Down Conversions
 1/1
 0/0
 0/0
 0/1
 1/1
 0/1
 1/2

 lst 2nd 3rd 4th 1st 2nd Qtr Qtr Qtr Qtr Half Half Total HHS _____ Time of possession04:31 05:45 09:08 03:1510:16 12:23 22:393rd Down Conversions1/2 2/3 1/5 0/03/5 1/5 4/10Avg Field PositionH37 H26 H34 H24H32 H30 H314th Down Conversions0/0 1/1 0/0 0/11/1 0/1 1/2

Drive Chart (Final) 2004 Blue Cross Bowl 1coa vs Huntingdon (Dec 3, 2004 at Murfreesboro, TN

#### Drive Chart (By Quarter)

Drive StartedDrive EndedConsumedTeamQtr Spot TimeObtainedSpot TimeHow Lost $Pl-Yds$ TOPHHS1st H4012:00PossessionH4012:00Kickoff0-000:00AHS1st A3112:00KickoffH0009:13*TOUCHDOWN8-6902:47#HHS1st H4109:13KickoffH4707:40Punt3-601:33AHS1st A2707:40PuntH0006:56*TOUCHDOWN2-7300:44HHS1st H4006:56KickoffA0006:03*TOUCHDOWN2-6000:53AHS1st A2706:03KickoffH0003:16*TOUCHDOWN2-6000:53AHS1st A2706:03KickoffA0001:11*TOUCHDOWN4-6902:05AHS1st H3103:16KickoffA0001:11*TOUCHDOWN4-6902:05AHS1st H3103:16KickoffM0001:11*TOUCHDOWN4-6902:05	
HHS         1st H40         12:00         Possession         H40         12:00         Kickoff         0-0         00:00           AHS         lst A31         12:00         Kickoff         000         09:13         *TOUCHDOWN         8-69         02:47#	
AHS       1st A31       12:00       Kickoff       H00       09:13       *TOUCHDOWN       8-69       02:47#         HHS       1st H41       09:13       Kickoff       H47       07:40       Punt       3-6       01:33         AHS       1st A27       07:40       Punt       H00       06:56       *TOUCHDOWN       2-73       00:44         HHS       1st H40       06:56       Kickoff       A00       06:03       *TOUCHDOWN       2-60       00:53         AHS       1st A27       06:03       Kickoff       H00       03:16       *TOUCHDOWN       6-73       02:47#         HHS       1st A27       06:03       Kickoff       H00       03:16       *TOUCHDOWN       6-73       02:47#	
HHS         1st H41         09:13         Kickoff         H47         07:40         Punt         3-6         01:33           AHS         1st A27         07:40         Punt         H00         06:56         *TOUCHDOWN         2-73         00:44           HHS         1st H40         06:56         Kickoff         A00         06:03         *TOUCHDOWN         2-60         00:53           AHS         1st A27         06:03         Kickoff         H00         03:16         *TOUCHDOWN         6-73         02:47#           HHS         1st H21         02:16         Kickoff         H00         01:11         *TOUCHDOWN         4.60         02:05	
AHS         1st A27         07:40         Punt         H00         06:56         *TOUCHDOWN         2-73         00:44           HHS         1st H40         06:56         Kickoff         A00         06:03         *TOUCHDOWN         2-60         00:53           AHS         1st A27         06:03         Kickoff         H00         03:16         *TOUCHDOWN         6-73         02:47#           HHS         1st H21         02:16         Kickoff         H00         01:11         *TOUCHDOWN         6-73         02:47#	
HHS         1st H40         06:56         Kickoff         A00         06:03         *TOUCHDOWN         2-60         00:53           AHS         1st A27         06:03         Kickoff         H00         03:16         *TOUCHDOWN         6-73         02:47#           HHS         1st H21         02:16         Kickoff         D00         01:11         *TOUCHDOWN         4.60         02:05	
AHS         1st A27         06:03         Kickoff         H00         03:16         *TOUCHDOWN         6-73         02:47#           HHS         lat H21         02:16         Kickoff         000         01:11         *TOUCHDOWN         6-73         02:47#	
$uuc = 1 + u^{2} + 0^{2} + 6  v_{1} + v_{2} + 0^{2} + 6  v_{1} + v_{2} + 0^{2} + 0^{2} + 0^{2} + 0^{2} + 0^{2} + 0^{2} + 0^{2} + 0^{2} + 0^{2} + 0^{2} + 0^{2} + 0^{2} + 0^{2} + 0^{2} + 0^{2} + 0^{2} + 0^{2} + 0^{2} + 0^{2} + 0^{2} + 0^{2} + 0^{2} + 0^{2} + 0^{2} + 0^{2} + 0^{2} + 0^{2} + 0^{2} + 0^{2} + 0^{2} + 0^{2} + 0^{2} + 0^{2} + 0^{2} + 0^{2} + 0^{2} + 0^{2} + 0^{2} + 0^{2} + 0^{2} + 0^{2} + 0^{2} + 0^{2} + 0^{2} + 0^{2} + 0^{2} + 0^{2} + 0^{2} + 0^{2} + 0^{2} + 0^{2} + 0^{2} + 0^{2} + 0^{2} + 0^{2} + 0^{2} + 0^{2} + 0^{2} + 0^{2} + 0^{2} + 0^{2} + 0^{2} + 0^{2} + 0^{2} + 0^{2} + 0^{2} + 0^{2} + 0^{2} + 0^{2} + 0^{2} + 0^{2} + 0^{2} + 0^{2} + 0^{2} + 0^{2} + 0^{2} + 0^{2} + 0^{2} + 0^{2} + 0^{2} + 0^{2} + 0^{2} + 0^{2} + 0^{2} + 0^{2} + 0^{2} + 0^{2} + 0^{2} + 0^{2} + 0^{2} + 0^{2} + 0^{2} + 0^{2} + 0^{2} + 0^{2} + 0^{2} + 0^{2} + 0^{2} + 0^{2} + 0^{2} + 0^{2} + 0^{2} + 0^{2} + 0^{2} + 0^{2} + 0^{2} + 0^{2} + 0^{2} + 0^{2} + 0^{2} + 0^{2} + 0^{2} + 0^{2} + 0^{2} + 0^{2} + 0^{2} + 0^{2} + 0^{2} + 0^{2} + 0^{2} + 0^{2} + 0^{2} + 0^{2} + 0^{2} + 0^{2} + 0^{2} + 0^{2} + 0^{2} + 0^{2} + 0^{2} + 0^{2} + 0^{2} + 0^{2} + 0^{2} + 0^{2} + 0^{2} + 0^{2} + 0^{2} + 0^{2} + 0^{2} + 0^{2} + 0^{2} + 0^{2} + 0^{2} + 0^{2} + 0^{2} + 0^{2} + 0^{2} + 0^{2} + 0^{2} + 0^{2} + 0^{2} + 0^{2} + 0^{2} + 0^{2} + 0^{2} + 0^{2} + 0^{2} + 0^{2} + 0^{2} + 0^{2} + 0^{2} + 0^{2} + 0^{2} + 0^{2} + 0^{2} + 0^{2} + 0^{2} + 0^{2} + 0^{2} + 0^{2} + 0^{2} + 0^{2} + 0^{2} + 0^{2} + 0^{2} + 0^{2} + 0^{2} + 0^{2} + 0^{2} + 0^{2} + 0^{2} + 0^{2} + 0^{2} + 0^{2} + 0^{2} + 0^{2} + 0^{2} + 0^{2} + 0^{2} + 0^{2} + 0^{2} + 0^{2} + 0^{2} + 0^{2} + 0^{2} + 0^{2} + 0^{2} + 0^{2} + 0^{2} + 0^{2} + 0^{2} + 0^{2} + 0^{2} + 0^{2} + 0^{2} + 0^{2} + 0^{2} + 0^{2} + 0^{2} + 0^{2} + 0^{2} + 0^{2} + 0^{2} + 0^{2} + 0^{2} + 0^{2} + 0^{2} + 0^{2} + 0^{2} + 0^{2} + 0^{2} + 0^{2} + 0^{2} + 0^{2} + 0^{2} + 0^{2} + 0^{2} + 0^{2} + 0^{2} + 0^{2} + 0^{2} + 0^{2} + 0^{2} + 0^{2} + 0^{2} + 0^{2} + 0^{2} + 0^{2} + 0^{2} + 0^{2} + 0^{2} + 0^{2} + 0^{2} + 0^{2} + 0^{2} + 0^$	
THE ISCHEST USING ATCRUIT AND UTIT TOUCHDOWN 4-09 U2:05	
AHS 1st A38 01:11 Kickoff H45 09:45 Punt 7-17 03:26	
HHS 2nd H03 09:45 Punt A00 08:23 *TOUCHDOWN 3-97 01:22	
AHS 2nd A27 08:23 Kickoff H00 06:05 *TOUCHDOWN 6-73 02:18#	
HHS 2nd H38 06:05 Kickoff A00 03:39 *TOUCHDOWN 6-62 02:26#	
AHS 2nd A29 03:39 Kickoff H42 02:09 Interception 4-29 01:30	
HHS 2nd H39 02:09 Interception A00 00:12 *TOUCHDOWN 7-61 01:57#	
AHS 2nd A33 00:12 Kickoff H18 12:00 End of half 2-49 00:12	
HHS 3rd H37 12:00 Kickoff A00 09:57 *TOUCHDOWN 5-63 02:03	
AHS 3rd A31 09:57 Kickoff A42 08:09 Fumble 4-11 01:48	
HHS 3rd A42 08:09 Fumble A45 07:04 Punt 33 01:05	
HHS         3rd A42         08:09         Fumble         A45         07:04         Punt         33         01:05           AHS         3rd H00         07:04         Punt         H00         07:04         *TOUCHDOWN         0-0         00:00	
HHS 3rd H35 07:04 Kickoff H41 05:17 Punt 3-6 01:47	
AHS 3rd A36 05:17 Punt H23 05:05 Fumble 1-41 00:12	
HHS 3rd H23 05:05 Fumble H28 03:28 Punt 3-5 01:37	
HHS3rd H2305:05FumbleH2803:28Punt3-501:37AHS3rd A4503:28PuntH0002:36*TOUCHDOWN3-5500:52	
HHS 3rd H20 02:36 Kickoff H50 11:55 Downs 8-30 02:41	
AHS4th A5011:55DownsH4210:18Downs4-801:37HHS4th H4210:18DownsH4109:25Interception2100:53	
HHS 4th H42 10:18 Downs H41 09:25 Interception 21 00:53	
AHS 4th A29 09:25 Interception H11 04:22 *FIELD GOAL 13-60 05:03#	
HHS 4th H11 04:22 Kickoff H00 03:20 *SAFETY 211 01:02	
AHS 4th H37 03:11 Kickoff H00 01:15 *TOUCHDOWN 4-37 01:56#	
HHS 4th H20 01:15 Kickoff H12 00:00 End of half 28 01:15	

### **Defensive Statistics**

#### Defensive Statistics (Final) 2004 Blue Cross Bowl Alcoa vs Huntingdon (Dec 3, 2004 at Murfreesboro, TN)

Alcoa

## Player	Solo	Ast	Tot	TFL/Yds	FF	FR-Yd	Intc	BrUp	Blkd	Sack/N	Ids QI	I
58 Sykes, Ray	7	4	11	0.5/0	•	•	•	•	•	,	/	
1 Warren, Brandon	4	5	9	3.5/16	•					,	/	•
20 Bell, Richeon	5	1	6		•			•		,	/	•
8 Love, Logan	4	1	5			•	•	•		,	/	
45 Brown, D.	3	2	5	1.0/2		•	•	•		,	/	
2 Lindsay, Dustin	. 3	1	4	2.0/13		•	•	•		1,	/12	
77 White, Martin	2	2	4	1.0/3		•	•	•		,	/	
33 Lewis, Dante	2	2	4					•		,	/	
5 Green, Alex	1	1	2							,	/	
34 Adkins, Robert	1		1							,	/	
7 Cobb, Randall	1		1							,	/	
6 Sommer, Brian	1		1						1	,	/	
4 Lanxter, Kyrus	1		1				1-36	1		,	/	
50 Avery, Mark		1	1							,	/	
TM TEAM										,	/	
Huntingdon												
Huntingdon ## Player	Solo	Ast	Tot	TFL/Yds	FF	FR-Yd	Intc	BrUp	Blkd	Sack/1	ïds QH	I
## Player		<b>Ast</b> 5	<b>Tot</b> 9	TFL/Yds 	FF 	FR-Yd 	Intc	BrUp	Blkd	Sack/	Yds Qf 	I 
## Player				<b>TFL/Yds</b>  1.0/4	FF 	FR-Yd 	Intc 	BrUp 	B1kd 	Sack/!	řds Qf  / /	I 
<b>## Player</b> 44 Snyder, Brandon 13 Hastings, H. 14 McClerkin, J.	4	 5	9 8 7	·	•	FR-Yd	Intc	BrUp 	Blkd	Sack/1	Yds QF  / /	I 
<b>## Player</b> 44 Snyder, Brandon 13 Hastings, H. 14 McClerkin, J. 21 Hampton, Scott	 4 6	 5 2 3	9 8 7 7	1.0/4		FR-Yd 	Intc	BrUp	Blkd	Sack/1	<b>řds Q</b> H  / / /	I 
<b>## Player</b> 44 Snyder, Brandon 13 Hastings, H. 14 McClerkin, J. 21 Hampton, Scott 12 Baker, Cody	4 6 7 4 4	5 2 3 3	9 8 7 7 7 7	·		FR-Yd	Intc	BrUp 1	Blkd	Sack/1	<b>rds Q</b>  / / / /	I  - - - -
<b>## Player</b> 44 Snyder, Brandon 13 Hastings, H. 14 McClerkin, J. 21 Hampton, Scott	 6 7 4	 5 2 3 3 4	9 8 7 7	1.0/4		FR-Yd  - - - - - - - - - - -	Intc	 • • •	Blkd	Sack/	<b>rds Q</b>  / / / / /	I 
<b>## Player</b> 44 Snyder, Brandon 13 Hastings, H. 14 McClerkin, J. 21 Hampton, Scott 12 Baker, Cody	4 6 7 4 4	5 2 3 3	9 8 7 7 7 6 5	1.0/4		FR-Yd 1-0	Intc	 • • •	Blkd	Sack/	<b>rds Q</b> / / / / / / /	I  - - - - - - -
<b>## Player</b> 44 Snyder, Brandom 13 Hastings, H. 14 McClerkin, J. 21 Hampton, Scott 12 Baker, Cody 33 Ball, Keegan 23 Weathers, P. 19 Donald, Chris	4 6 7 4 4 2 4 4	 5 2 3 3 4	9 8 7 7 7 6 5 4	1.0/4 0.5/2 2.0/8	1	 - - - - - -	 - - - - - -	1	Blkd		<b>řds QF</b> / / / / / / / / / / / / /	I  - - - - - - - -
<b>## Player</b> 44 Snyder, Brandom 13 Hastings, H. 14 McClerkin, J. 21 Hampton, Scott 12 Baker, Cody 33 Ball, Keegan 23 Weathers, P. 19 Donald, Chris 40 Townes, Desmond	4 6 7 4 4 2 4 4 4 4 3	5 2 3 3 4 1 1	9 8 7 7 7 6 5 4 4	1.0/4 0.5/2	1	 - - - - - -	 - - - - - -	1	Blkd		 / / / / / /	I - - - - - - - - - -
<b>## Player</b> 44 Snyder, Brandom 13 Hastings, H. 14 McClerkin, J. 21 Hampton, Scott 12 Baker, Cody 33 Ball, Keegan 23 Weathers, P. 19 Donald, Chris	4 6 7 4 4 2 4 4	5 2 3 3 4 1	9 8 7 7 7 6 5 4	1.0/4 0.5/2 2.0/8	1	 - - - - - -	 - - - - - -	1	Blkd		 / / / / / /	I - - - - - - - - - -
<b>## Player</b> 44 Snyder, Brandom 13 Hastings, H. 14 McClerkin, J. 21 Hampton, Scott 12 Baker, Cody 33 Ball, Keegan 23 Weathers, P. 19 Donald, Chris 40 Townes, Desmond 84 Taylor, Brent 31 Noles, Josh	4 6 7 4 4 2 4 4 4 4 3	5 2 3 3 4 1 1	9 8 7 7 7 6 5 4 4	1.0/4 0.5/2 2.0/8	1	 - - - - - -	 - - - - - -	1	Blkd		 / / / / / /	I  - - - - - - - - - - - -
<b>## Player</b> 44 Snyder, Brandom 13 Hastings, H. 14 McClerkin, J. 21 Hampton, Scott 12 Baker, Cody 33 Ball, Keegan 23 Weathers, P. 19 Donald, Chris 40 Townes, Desmond 84 Taylor, Brent	4 6 7 4 4 2 4 4 4 4 3 2	5 2 3 3 4 1 1	9 8 7 7 7 6 5 4 4 3	1.0/4 0.5/2 2.0/8	1	 - - - - - -	 - - - - - -	1	B1kd		 / / / / / /	I  - - - - - - - - - - - - - - - -
<pre>## Player 44 Snyder, Brandom 13 Hastings, H. 14 McClerkin, J. 21 Hampton, Scott 12 Baker, Cody 33 Ball, Keegan 23 Weathers, P. 19 Donald, Chris 40 Townes, Desmond 84 Taylor, Brent 31 Noles, Josh 18 Crocker, Cody 75 Belew, Cale</pre>	4 6 7 4 4 2 4 4 3 2 2	5 2 3 3 4 1 1 1	9 8 7 7 6 5 4 4 3 2	1.0/4 0.5/2 2.0/8	1	 - - - - - -	 - - - - - -	1	B1kd		 / / / / / /	I  - - - - - - - - - - - - - - - -
## Player 44 Snyder, Brandom 13 Hastings, H. 14 McClerkin, J. 21 Hampton, Scott 12 Baker, Cody 33 Ball, Keegan 23 Weathers, P. 19 Donald, Chris 40 Townes, Desmond 84 Taylor, Brent 31 Noles, Josh 18 Crocker, Cody	4 6 7 4 4 2 4 4 3 2 2 2 1	5 2 3 4 1 1 1	9 8 7 7 6 5 4 4 3 2 1	1.0/4 0.5/2 2.0/8	1	 - - - - - -	 - - - - - -	1	B1kd		 / / / / / /	I  - - - - - - - - - - - - - - - -
<pre>## Player 44 Snyder, Brandom 13 Hastings, H. 14 McClerkin, J. 21 Hampton, Scott 12 Baker, Cody 33 Ball, Keegan 23 Weathers, P. 19 Donald, Chris 40 Townes, Desmond 84 Taylor, Brent 31 Noles, Josh 18 Crocker, Cody 75 Belew, Cale</pre>	4 6 7 4 4 2 4 4 3 2 2 1 1	5 2 3 3 4 1 1 1	9 8 7 7 7 6 5 4 4 3 2 1 1	1.0/4 0.5/2 2.0/8	1	 - - - - - -	 - - - - - -	1	B1kd		 / / / / / /	I

# Play-by-Play Summary (1st Quarter)

A 1-10 A40 Change of possession, HHS ball on HHS40, 1st and 10.							
<ul> <li>Hastings, H. kickoff 48 yards to the AHS12, Lanxter, Kyrus return 19 yards to the AHS31 (Hastings, H.).</li> <li>A 1-10 A31 ALCOA drive start at 12:00 (1st).</li> <li>A 1-10 A31 Lindsay, Dustin rush for 6 yards to the AHS37 (Snyder, Brandon).</li> <li>A 2-4 A37 Fiegler, Joei pass complete to Warren, Brandon for 27 yards to the HHS36, IST DOWN AHS (Weathers, P.).</li> <li>A 1-10 H36 Lindsay, Dustin rush for 7 yards to the HHS29 (Snyder, Brandon;Weathers, P.).</li> <li>A 1-10 H36 Love, Logan rush for 15 yards to the HHS14, IST DOWN AHS (Baker, Cody).</li> <li>A 1-10 H14 Lindsay, Dustin rush for 1 yard to the HHS13 (Baker, Cody;Snyder, Brandon).</li> <li>A 2-9 H13 Fiegler, Joei pass incomplete to Warren, Brandon.</li> <li>A 3-9 H13 Fiegler, Joei pass complete to Warren, Brandon for 13 yards to the HHS0, IST DOWN AHS, TOUCHDOWN, clock 09:13. Guzzo, Reed kick attempt failed.</li> </ul>							
ALCOA 6, HUNTINGDON 0							
8 plays, 69 yards, TOP 02:47							
<pre>Warren, Brandon kickoff 56 yards to the HHS4, Hampton, Scott return 37 yard to the HHS41 (Adkins, Robert). H 1-10 H41 HUNTINGDON drive start at 09:13 (1st). H 1-10 H41 Weathers, P. rush for loss of 3 yards to the HHS38 (White, Martin). H 2-13 H38 Donald, Chris rush for 3 yards to the HHS41 (White, Martin;Lewis, Dante). H 3-10 H41 Donald, Chris rush for 6 yards to the HHS47 (Love, Logan). H 4-4 H47 Kelley, Drew punt 31 yards to the AHS22, Bell, Richeon return 5 yards to the AHS27 (Nellett, Tony;Williams, M.).</pre>							
<ul> <li>A 1-10 A27 ALCOA drive start at 07:40 (1st).</li> <li>A 1-10 A27 Fiegler, Joei pass complete to Love, Logan for 12 yards to the AHS39, 1ST DOWN AHS (Baker, Cody;Ball, Keegan).</li> <li>A 1-10 A39 Fiegler, Joei pass complete to Lindsay, Dustin for 61 yards to the HHS0, 1ST DOWN AHS, TOUCHDOWN, clock 06:56. Guzzo, Reed kick attempt good.</li> </ul>							
ALCOA 13, HUNTINGDON 0							
2 plays, 73 yards, TOP 00:44							
<ul> <li>Warren, Brandon kickoff 38 yards to the HHS22, McClerkin, J. return 18 yard to the HHS40 (Cobb, Randall).</li> <li>H 1-10 H40 HUNTINGDON drive start at 06:56 (1st).</li> <li>H 1-10 H40 Donald, Chris rush for 4 yards to the HHS44 (Sykes, Ray).</li> <li>H 2-6 H44 Crocker, Cody pass complete to Hampton, Scott for 56 yards to the AHS0, 1ST DOWN HHS, TOUCHDOWN, clock 06:03. Hampton, Scott kick attempt failed.</li> </ul>							
ALCOA 13, HUNTINGDON 6							
ALCOA IS, HUNTINGDON 6							
2 plays, 60 yards, TOP 00:53							
Hastings, H. kickoff 40 yards to the AHS20, Lanxter, Kyrus return 7 yards to the AHS27 (Baker, Cody). A 1-10 A27 ALCOA drive start at 06:03 (1st).							

A 1-10 A27 Lindsay, Dustin rush for 8 yards to the AHS35 (Hampton, Scott). A 2-2 A35 Love, Logan rush for 10 yards to the AHS45, 1ST DOWN AHS (Donald, Chris). A 1-10 A45 Fiegler, Joei pass incomplete to Lanxter, Kyrus (Weathers, P.). A 2-10 A45 Fiegler, Joei pass complete to Warren, Brandon for 27 yards to the HHS28, clock 04:30, PENALTY AHS illegal block 17 yards to the HHS38, NO PLAY. A 2-27 H38 1st and 10. A 1-10 H38 Love, Logan rush for loss of 1 yard to the HHS39 (Donald, Chris). Fiegler, Joei pass complete to Lindsay, Dustin to the HHS8, fumble forced by A 2-11 H39 Weathers, P., fumble by Lindsay, Dustin recovered by AHS Lindsay, Dustin at HHS1, 1ST DOWN AHS (Weathers, P.). A 1-G H01 Lindsay, Dustin rush for 1 yard to the HHS0, TOUCHDOWN, clock 03:16. Guzzo, Reed kick attempt good. _____ ALCOA 20, HUNTINGDON 6 _____ ------ 6 plays, 39 yards, TOP 02:47 ------Warren, Brandon kickoff 40 yards to the HHS20, McClerkin, J. return 11 yards to the HHS31 (Sykes, Ray). H 1-10 H31 HUNTINGDON drive start at 03:16 (1st). H 1-10 H31 Hampton, Scott rush for 8 yards to the HHS39 (Love, Logan; Sykes, Ray). Н 2-2 Н39 Townes, Desmond rush for no gain to the HHS39 (Brown, D.; Green, Alex). Н 3-2 Н39 Donald, Chris rush for 5 yards to the HHS44, 1ST DOWN HHS (Sykes, Rav). H 1-10 H44 Weathers, P. rush for 56 yards to the AHSO, 1ST DOWN HHS, TOUCHDOWN, clock 01:11. H 1-G A03 Timeout Alcoa, clock 01:11. Crocker, Cody rush attempt good. ALCOA 20, HUNTINGDON 14 _____ ----- 4 plays, 69 yards, TOP 02:05 ------Hastings, H. kickoff 42 yards to the AHS18, Lanxter, Kyrus return 20 yards to the AHS38 (Snyder, Brandon). A 1-10 A38 ALCOA drive start at 01:11 (1st). Lindsay, Dustin rush for 1 yard to the AHS39 (Snyder, Brandon), PENALTY A 1-10 A38 AHS illegal block 10 yards to the AHS29. A 1-19 A29 1st and 19. A 1-19 A29 Lindsay, Dustin rush for 1 yard to the AHS30 (Harris, Cedric), PENALTY AHS holding 11 yards to the AHS18, NO PLAY. A 1-30 A18 Fiegler, Joei pass incomplete to Lanxter, Kyrus. A 2-30 A18 Love, Logan rush to the AHS38, fumble forced by Weathers, P., fumble by Love, Logan recovered by AHS Standridge, J. at AHS37.

==END OF 1st QUARTER=== ALCOA 20, HUNTINGDON 14

#### Play-by-Play Summary (2nd quarter)

A 3-11 A37 Start of 2nd quarter, clock 12:00. A 3-11 A37 Fiegler, Joei pass complete to Love, Logan for 20 yards to the HHS43, 1ST DOWN AHS (McClerkin, J.). Lindsay, Dustin rush for loss of 4 yards to the HHS47 (Hastings, H.). A 1-10 H43 Fiegler, Joei pass complete to Love, Logan for 2 yards to the HHS45 (Donald, A 2-14 H47 Chris). A 3-12 H45 Fiegler, Joei pass incomplete to Warren, Brandon. A 4-12 H45 Fiegler, Joei punt 42 yards to the HHS3, downed, PENALTY HHS roughing the kicker declined. ----- 7 plays, 17 yards, TOP 03:26 -----HUNTINGDON drive start at 09:45 (2nd). H 1-10 H03 H 1-10 H03 PENALTY HHS false start 2 yards to the HHS1. н 1-12 н01 Crocker, Cody rush for 2 yards to the HHS3 (White, Martin). H 2-10 H03 Crocker, Cody pass complete to Hampton, Scott for 28 yards to the HHS31, 1ST DOWN HHS (Lanxter, Kyrus). H 1-10 H31 Donald, Chris pass complete to Weathers, P. for 69 yards to the AHSO, 1ST DOWN HHS, TOUCHDOWN, clock 08:23. Hampton, Scott kick attempt good. _____ ALCOA 20, HUNTINGDON 21 ----------- 3 plays, 97 yards, TOP 01:22 ------Hastings, H. kickoff 40 yards to the AHS20, Lanxter, Kyrus return 7 yards to the AHS27 (Ball, Keegan). A 1-10 A27 ALCOA drive start at 08:23 (2nd). A 1-10 A27 Lindsay, Dustin rush for loss of 4 yards to the AHS23 (Townes, Desmond; Baker, Cody). A 2-14 A23 Fiegler, Joei pass complete to Sommer, Brian for 12 yards to the AHS35 (McClerkin, J.). A 3-2 A35 Fiegler, Joei pass complete to Warren, Brandon for 7 yards to the AHS42, 1ST DOWN AHS. A 1-10 A42 Lindsay, Dustin rush for 3 yards to the AHS45 (Belew, Cale). A 2-7 A45 Lindsay, Dustin rush for 45 yards to the HHS10, 1ST DOWN AHS, PENALTY AHS illegal block 10 yards to the HHS20. A 1-G H20 1st and 20. A 1-G H20 Lindsay, Dustin rush for 20 yards to the HHS0, TOUCHDOWN, clock 06:05. A 1-G H03 PENALTY AHS personal foul 15 yards to the HHS18. Fiegler, Joei pass attempt failed. ------ALCOA 26, HUNTINGDON 21 ----------- 6 plays, 73 yards, TOP 02:18 -----Warren, Brandon kickoff 52 yards to the HHS8, Weathers, P. return 30 yards to the HHS38 (Sykes, Ray). HUNTINGDON drive start at 06:05 (2nd). H 1-10 H38 H 1-10 H38 Weathers, P. rush for 7 yards to the HHS45 (Sykes, Ray). H 2-3 H45 Donald, Chris rush for 26 yards to the AHS29, 1ST DOWN HHS (Bell, Richeon). H 1-10 A29 Donald, Chris rush for 1 yard to the AHS28 (Brown, D.). H 2-9 A28 Crocker, Cody pass complete to Townes, Desmond for 7 yards to the AHS21, out-of-bounds. Donald, Chris rush for 13 yards to the AHS8, 1ST DOWN HHS (Love, H 3-2 A21 Logan). H 1-G A08 Weathers, P. rush for 8 yards to the AHSO, TOUCHDOWN, clock 03:39, PENALTY AHS 12 men on the field declined. Hampton, Scott kick attempt failed (blocked), clock 03:39 (blocked by Sommer, Brian). 

----- 6 plays, 62 yards, TOP 02:26 -----Hastings, H. kickoff 51 yards to the AHS9, Lanxter, Kyrus return 20 yards to the AHS29 (Hastings, H.; Taylor, Brent). A 1-10 A29 ALCOA drive start at 03:39 (2nd). A 1-10 A29 Love, Logan rush for 7 yards to the AHS36 (Townes, Desmond). A 2-3 A36 Lindsay, Dustin rush for 7 yards to the AHS43, 1ST DOWN AHS (Hampton, Scott). A 1-10 A43 Lanxter, Kyrus rush for 15 yards to the HHS42, 1ST DOWN AHS (Baker, Cody). A 1-10 H42 Lindsay, Dustin pass intercepted by Weathers, P. at the HHS10, Weathers, P. return 29 yards to the HHS39 (Love, Logan). ----- 4 plays, 29 yards, TOP 01:30 ------H 1-10 H39 HUNTINGDON drive start at 02:09 (2nd). Н 1-10 НЗ9 Crocker, Cody rush for loss of 7 yards to the HHS32 (Warren, Brandon). H 2-17 H32 Donald, Chris rush for 1 yard to the HHS33 (Brown, D.; Sykes, Ray). Timeout Alcoa, clock 01:06. H 3-16 H33 Н 3-16 НЗЗ Crocker, Cody pass complete to Donald, Chris for 55 yards to the AHS12, **1ST DOWN HHS** (Love, Logan). H 1-10 A12 Weathers, P. rush for 3 yards to the AHS9 (Brown, D.), PENALTY HHS illegal formation 5 yards to the AHS17, NO PLAY. H 1-15 A17 Crocker, Cody pass complete to Weathers, P. for 8 yards to the AHS9 (Bell, Richeon). H 2-7 A09 Timeout Huntingdon, clock 00:33. H 2-7 A09 Crocker, Cody pass incomplete to Donald, Chris. H 3-7 A09 Weathers, P. rush for 1 yard to the AHS8 (Warren, Brandon). H 4-6 A08 Timeout Huntingdon, clock 00:18. H 4-6 A08 Donald, Chris rush for 8 yards to the AHSO, 1ST DOWN HHS, TOUCHDOWN, clock 00:12. Hampton, Scott kick attempt good. ALCOA 26, HUNTINGDON 34 _____ ----- 7 plays, 61 yards, TOP 01:57 ------Hastings, H. kickoff 27 yards to the AHS33, downed. A 1-10 A33 ALCOA drive start at 00:12 (2nd). A 1-10 A33 Timeout Alcoa, clock 00:10. Fiegler, Joei pass complete to Warren, Brandon for 9 yards to the AHS42 A 1-10 A33 (McClerkin, J.), PENALTY HHS personal foul 15 yards to the HHS43, 1ST DOWN AHS. A 1-10 H43 1st and 10. Fiegler, Joei pass complete to Love, Logan for 25 yards to the HHS18, 1ST A 1-10 H43 DOWN AHS (Snyder, Brandon). A 1-10 H18 End of 1st half, clock 00:00. ==END OF 2nd QUARTER===

ALCOA 26, HUNTINGDON 34

#### Play-by-Play Summary (3rd quarter)

A 1-10 H18 Start of 3rd quarter, clock 12:00. ----- 2 plays, 49 yards, TOP 00:12 ------Warren, Brandon kickoff 6 yards to the HHS12, Hampton, Scott return 25 yards to the HHS37 (Lindsay, Dustin). HUNTINGDON drive start at 12:00 (3rd). Н 1-10 Н37 H 1-10 H37 Hampton, Scott rush for 4 yards to the HHS41 (Bell, Richeon). Н 2-6 Н41 Weathers, P. rush for 7 yards to the HHS48, 1ST DOWN HHS (Bell, Richeon). H 1-10 H48 Donald, Chris rush for 2 yards to the 50 yardline (Lindsay, Dustin; White, Martin). H 2-8 H50 Crocker, Cody pass incomplete to Weathers, P.. H 3-8 H50 Crocker, Cody pass complete to Weathers, P. for 50 yards to the  $\ensuremath{\texttt{AHS0}}\xspace$  , 1ST DOWN HHS, TOUCHDOWN, clock 09:57. Hampton, Scott kick attempt good. _____ ALCOA 26, HUNTINGDON 41 ------ 5 plays, 63 yards, TOP 02:03 ------Hastings, H. kickoff 47 yards to the AHS13, Lanxter, Kyrus return 18 yards to the AHS31 (Noles, Josh). A 1-10 A31 ALCOA drive start at 09:57 (3rd). A 1-10 A31 Love, Logan rush for 1 yard to the AHS32 (Hastings, H.). A 2-9 A32 Fiegler, Joei pass complete to Lindsay, Dustin for 8 yards to the AHS40 (Hampton, Scott). Fiegler, Joei rush for 2 yards to the AHS42, 1ST DOWN AHS (Ball, A 3-1 A40 Keegan). A 1-10 A42 Fiegler, Joei rush to the AHS38, fumble by Fiegler, Joei recovered by HHS Beal, Marcus at AHS42. ----- 4 plays, 11 yards, TOP 01:48 ------HUNTINGDON drive start at 08:09 (3rd). H 1-10 A42 H 1-10 A42 Crocker, Cody pass incomplete to Hampton, Scott. H 2-10 A42 Crocker, Cody pass incomplete to Powell, J.P. (Lanxter, Kyrus). Crocker, Cody rush to the AHS46, fumble by Crocker, Cody recovered by H 3-10 A42 HHS Crocker, Cody at AHS45. H 4-13 A45 Kelley, Drew punt 31 yards to the AHS14, Bell, Richeon return 86 yards to the HHSO, TOUCHDOWN, clock 07:04. ----- 3 plays, minus 3 yards, TOP 01:05 ------A 1-G H03 Timeout Huntingdon, clock 07:04. Lindsay, Dustin rush attempt good. _____ ALCOA 34, HUNTINGDON 41 ------Warren, Brandon kickoff 53 yards to the HHS7, Weathers, P. return 28 yards to the HHS35 (Bell, Richeon). Н 1-10 Н35 HUNTINGDON drive start at 07:04 (3rd). H 1-10 H35 Hampton, Scott rush for loss of 1 yard to the HHS34 (Lindsay, Dustin). Н 2-11 Н34 Crocker, Cody pass complete to Powell, J.P. for 7 yards to the HHS41 (Green, Alex). H 3-4 H41 Crocker, Cody pass incomplete to Townes, Desmond. H 4-4 H41 Kelley, Drew punt 24 yards to the AHS35, Lindsay, Dustin return 1 yards to the AHS36 (Townes, Desmond). ----- 3 plays, 6 yards, TOP 01:47 ------ALCOA drive start at 05:17 (3rd). A 1-10 A36 Fiegler, Joei pass complete to Lanxter, Kyrus to the HHS22, fumble forced by A 1-10 A36 McClerkin, J., fumble by Lanxter, Kyrus recovered by HHS Weathers, P. at HHS23. ----- 1 plays, 41 yards, TOP 00:12 ------

H 1-10 H23 HUNTINGDON drive start at 05:05 (3rd). H 1-10 H23 Donald, Chris rush for 5 yards to the HHS28 (Warren, Brandon; Bell, Richeon). H 2-5 H28 Donald, Chris rush for no gain to the HHS28 (Brown, D.). H 3-5 H28 Crocker, Cody pass incomplete to Weathers, P.. Kelley, Drew punt 33 yards to the AHS39, Bell, Richeon return 6 yards to H 4-5 H28 the AHS45 (Baker, Cody). ----- 3 plays, 5 yards, TOP 01:37 ------A 1-10 A45 ALCOA drive start at 03:28 (3rd). A 1-10 A45 Fiegler, Joei pass complete to Warren, Brandon for 12 yards to the HHS43, 1ST DOWN AHS (McClerkin, J.). A 1-10 H43 Fiegler, Joei pass complete to Lindsay, Dustin for 13 yards to the HHS30, 1ST DOWN AHS (Hastings, H.). A 1-10 H30 Love, Logan rush for 30 yards to the HHS0, 1ST DOWN AHS, TOUCHDOWN, clock 02:36. Guzzo, Reed kick attempt failed. ------ALCOA 40, HUNTINGDON 41 ----------- 3 plays, 55 yards, TOP 00:52 ------Warren, Brandon kickoff 60 yards to the HHSO, touchback. H 1-10 H20 HUNTINGDON drive start at 02:36 (3rd). Н 1-10 Н20 Weathers, P. rush for 5 yards to the HHS25 (Sykes, Ray). Н 2-5 Н25 Donald, Chris rush for 7 yards to the HHS32, 1ST DOWN HHS (Lewis, Dante). H 1-10 H32 Donald, Chris rush for 9 yards to the HHS41 (Sommer, Brian).

H 2-1 H41 Donald, Chris rush for 3 yards to the HHS44, **1ST DOWN HHS** 

(Warren, Brandon;Avery, Mark).

H 1-10 H44 Weathers, P. rush for 2 yards to the HHS46 (Lewis, Dante;Warren, Brandon).

H 2-8 H46 Crocker, Cody pass incomplete to Townes, Desmond.

H 3-8 H46 Donald, Chris rush for 6 yards to the AHS48 (Lewis, Dante).

==END OF 3rd QUARTER=== ALCOA 40, HUNTINGDON 41

# Play-by-Play Summary (4th quarter)

H 4-2 A48 Start of 4th quarter, clock 12:00. H 4-2 A48 Timeout Huntingdon, clock 12:00. H 4-2 A48 Donald, Chris rush for loss of 2 yards to the 50 yardline (Brown, D.).	
A 1-10 A50 ALCOA drive start at 11:55 (4th). A 1-10 A50 Fiegler, Joei pass incomplete to Lanxter, Kyrus. A 2-10 A50 Lindsay, Dustin rush for 5 yards to the HHS45 (Townes, Desmond). A 3-5 H45 Love, Logan rush for 3 yards to the HHS42 (Hastings, H.;Ball, Keegan). A 4-2 H42 Fiegler, Joei pass incomplete to Sommer, Brian.	
H 1-10 H42 HUNTINGDON drive start at 10:18 (4th). H 1-10 H42 Donald, Chris rush for loss of 1 yard to the HHS41 (Warren, Brandon;Sykes, Ray).	
H 2-11 H41 Crocker, Cody pass intercepted by Lanxter, Kyrus at the AHS38, Lanxter Kyrus return 36 yards to the HHS26 (Crocker, Cody), <i>PENALTY AHS illega</i> block 45 yards to the AHS29, 1st and 10, AHS ball on AHS29, <i>PENALTY</i> AHS clipping declined. 2 plays, minus 1 yards, TOP 00:53	
2 plays, minus i yards, 10P 00.53	
A 1-10 A29 ALCOA drive start at 09:25 (4th). A 1-10 A29 Lindsay, Dustin rush for 4 yards to the AHS33 (Ball, Keegan;Snyder,	
Brandon). A 2-6 A33 Fiegler, Joei pass complete to Love, Logan for 4 yards to the AHS37	
(Hastings, H.). A 3-2 A37 Lindsay, Dustin rush for 9 yards to the AHS46, <b>1ST DOWN AHS</b> (Taylor,	
Brent).	
A 1-10 A46 Fiegler, Joei pass incomplete to Love, Logan (Baker, Cody). A 2-10 A46 Fiegler, Joei pass complete to Lanxter, Kyrus for 11 yards to the HHS43,	
1ST DOWN AHS (Hampton, Scott).	
A 1-10 H43 Fiegler, Joei pass complete to Lindsay, Dustin for 20 yards to the HHS23, 1ST DOWN AHS.	
A 1-10 H23 Lindsay, Dustin rush for 5 yards to the HHS18 (Hampton, Scott;Ball, Keegan A 2-5 H18 Fiegler, Joei pass complete to Lindsay, Dustin for 4 yards to the HHS14 (McClerkin, J.).	).
A 3-1 H14 Lindsay, Dustin rush for 4 yards to the HHS10, <b>1ST DOWN AHS</b> (Hampton, Scott;Snyder, Brandon).	
A 1-G H10 Fiegler, Joei sacked for loss of 7 yards to the HHS17 (Donald, Chris). A 2-G H17 Fiegler, Joei pass complete to Love, Logan for 6 yards to the HHS11 (Hampton, Scott;Snyder, Brandon).	
A 3-G H11 Timeout Alcoa, clock 04:36.	
A 3-G H11 Fiegler, Joei pass incomplete to Lindsay, Dustin. A 4-G H11 Guzzo, Reed field goal attempt from 28 GOOD, clock 04:22.	
A 4-G AII Guzzo, Reed Held goal accempt Hom zo GOOD, Clock 04.22.	
ALCOA 43, HUNTINGDON 41	
13 plays, 15 yards, TOP 05:03	
<ul> <li>Warren, Brandon kickoff 55 yards to the HHS5, Hampton, Scott return 6 yard to the HHS11 (Sykes, Ray).</li> <li>H 1-10 H11 HUNTINGDON drive start at 04:22 (4th).</li> <li>H 1-10 H11 Weathers, P. rush for 1 yard to the HHS12 (Sykes, Ray;Warren, Brandon)</li> <li>H 2-9 H12 Crocker, Cody sacked for loss of 12 yards to the HHS0 (Lindsay, Dustin TEAM safety, clock 03:20.</li> </ul>	
======================================	
2 plays, minus 11 yards, TOP 01:02	
Kelley, Drew kickoff 39 yards to the AHS41, Lindsay, Dustin return 22 vards to the HHS37 (Noles Josh)	

- yards to the HHS37 (Noles, Josh). A 1-10 H37 ALCOA drive start at 03:11 (4th).
- A 1-10 H37 ALCOA drive start at 03:11 (4th). A 1-10 H37 Lindsay, Dustin rush for 8 yards to the HHS29 (Hastings, H.).

A 2-2 H29 Lindsay, Dustin rush for 9 yards to the HHS20, 1ST DOWN AHS (McClerkin, J.). A 1-10 H20 Lindsay, Dustin rush for 2 yards to the HHS18 (Taylor, Brent). Love, Logan rush for 18 yards to the HHS0, 1ST DOWN AHS, TOUCHDOWN, A 2-8 H18 clock 01:15. Guzzo, Reed kick attempt good. ------ALCOA 52, HUNTINGDON 41 _____ ------ 4 plays, 37 yards, TOP 01:56 ------Warren, Brandon kickoff 60 yards to the HHSO, touchback. H 1-10 H20 HUNTINGDON drive start at 01:15 (4th). H 1-10 H20 Donald, Chris rush for loss of 3 yards to the HHS17 (Warren, Brandon). H 2-13 H17 Weathers, P. rush for loss of 5 yards to the HHS12 (Warren, Brandon). H 3-18 H12 End of 2nd half, clock 00:00. ------ 2 plays, minus 8 yards, TOP 01:15 ------=====FINAL SCORE======

ALCOA 52, HUNTINGDON 41

### 2003 Class 2A Football Playoffs

November 7 - December 5, 2003





Notes:

November 2 - November 30, 2001





November 3 - December 1, 2000





### **Box Score**

Box Score (Final) Alcoa vs Union City (Dec. 1, 2000 at Murfreesboro, TN)

#### Score by Quarters 1 2 3 4 Score

Alcoa	12	15	0	0	- 27	Record: (15-0)
Union City	0	0	12	8	- 20	Record: (14-1)

#### Scoring Summary:

1st 05:02 ALCOA - HARRIS, J. 21 yd interception return (HILL, D. kick failed), , ALCOA 6 - UC 0
 01:01 ALCOA - RAINER, J. 71 yd run (GEORGE, M. pass failed), 3-79 1:39, ALCOA 12 - UC 0
2nd 06:47 ALCOA - GARNER, T. 12 yd pass from GEORGE, M. (TAYLOR, K. pass), 6-76 2:16, ALCOA 20 - UC 0
 01:56 ALCOA - RAINER, J. 39 yd pass from GEORGE, M. (HILL, D. kick), 4-64 0:44, ALCOA 27 - UC 0
3rd 04:47 UC - HARRELSON, K. 7 yd run (EVANS, G. kick failed), 7-48 3:04, ALCOA 27 - UC 6
 02:39 UC - MCELRATH, M. 64 yd run (HARRELSON, K. rush failed), 1-64 0:13, ALCOA 27 - UC 12
4th 11:06 UC - INGRAM, L. 5 yd run (INGRAM, L. rush), 8-40 2:40, ALCOA 27 - UC 20

	ALCOA	UC
FIRST DOWNS	15	18
RUSHES-YARDS (NET)	29-96	48-286
PASSING YDS (NET)	245	46
Passes Att-Comp-Int	23-13-0	13-5-2
TOTAL OFFENSE PLAYS-YARDS	52-341	61-332
Fumble Returns-Yards	0-0	1-0
Punt Returns-Yards	0-0	1-1
Kickoff Returns-Yards	4-33	5-29
Interception Returns-Yards	2-21	0-0
Punts (Number-Avg)	2-40.0	2-40.5
Fumbles-Lost	4-3	2-2
Penalties-Yards	6-60	7-65
Possession Time	23:09	24:51
Sacks By: Number-Yards	0-0	2-10

**RUSHING:** Alcoa-RAINER, J. 4-74; HARRIS, J. 6-23; MESCHENDORF, J. 2-10; DAVIS, J. 6-6; SANKEY, J. 3-4; ROBINSON, J. 2-4; GEORGE, M. 6-minus 25. Union City-MCELRATH, M. 21-152; INGRAM, L. 22-115; EVANS, A. 4-12; HARRELSON, K. 1-7.

**PASSING:** Alcoa-GEORGE, M. 13-23-0-245. Union City-HARRELSON, K. 5-13-2-46.

**RECEIVING:** Alcoa-TAYLOR, K. 4-77; MESCHENDORF, J. 4-71; RAINER, J. 2-86; HARRIS, J. 2-16; GARNER, T. 1-12. Union City-JACKSON, W. 2-23; MCELRATH, M. 2-18; FOUSE, K. 1-5.

**INTERCEPTIONS:** Alcoa-MESCHENDORF, J. 1-0; HARRIS, J. 1-21. Union City-None.

**FUMBLES:** Alcoa-SANKEY, J. 1-0; HARRIS, J. 1-1; GEORGE, M. 1-1. Union City-MCELRATH, M. 1-1; INGRAM, L. 1-1.

Stadium: FloydAttendance: 6117Kickoff time: 7:34End of Game: 10:11Total elapsed time: 2:37Officials: Referee: Doug Renz; Umpire: Leon Fuller; Linesman: John Campbell;Line judge: Dwayne Ammons; Back judge: Jim Cash; Scorer: Morris & Layman;Temperature: 40Wind: E 3Weather: Cloudy

Offensive MVP: Mario McElrath, Union City Defensive MVP: Tremayne Garner, Alcoa

Alcoa vs Union City (Dec. 1, 2000 at Murfreesboro, TN)

SACKS (UA-A): Alcoa-None. Union City-None.

**TACKLES (UA-A):** Alcoa-GARNER, T. 10-3; PIERCE, D. 6-1; HARRIS, J. 3-4; HILL, D. 4-0; BERRY, T. 4-0; WILLIAMS, S. 3-1; STARKS, P.K. 2-2; QUILTY, Z. 2-2; RAINER, J. 3-0; MESCHENDORF, J. 3-0; GIBSON, R. 1-0; WATTS, M. 1-0; GARLAND, J. 1-0; MARTIN, G. 1-0; TAYLOR, K. 1-0; MAYES, I. 1-0; SANKEY, J. 1-0; WHITE, J. 0-1. Union City-EVANS, G. 6-0; INGRAM, L. 4-2; EVANS, A. 5-0; GOODRICH, M. 4-0; NORTH, T. 3-1; PING, G. 1-2; BONDS, J. 2-0; LOCKRIDGE, M. 2-0; PRATHER, S. 2-0; LANAHAM, S. 1-0; MOBLEY, M. 1-0; SLAYTON, J. 1-0; FOUSE, K. 1-0; REHMERT, T.J. 1-0; GOODRICH, T. 0-1.

#### Player participation:

Alcoa: 1-MAYES, I., 2-ROBINSON, J., 3-WILLIAMS, S., 4-STARKS, P.K., 5-RAINER, J., 6-MESCHENDORF, J., 7-GEORGE, M., 8-PIERCE, D., 9-TAYLOR, K., 10-GARNER, T., 15-GARLAND, J., 16-MARTIN, G., 20-DAVIS, J., 21-HILL, D., 23-WHITE, J., 24-HARRIS, J., 30-OGLE, R., 44-SANKEY, J., 60-QUILTY, Z., 62-GIBSON, R., 78-WATTS, M., 80-BERRY, T..

Union City: 1-BONDS, J., 8-LOCKRIDGE, M., 10-HARRELSON, K., 11-EVANS, A., 12-EVANS, G., 15-PRATHER, S., 18-FOUSE, K., 23-SLAYTON, J., 30-INGRAM, L., 40-MCELRATH, M., 42-NORTH, T., 45-PING, G., 51-MOBLEY, M., 55-GOODRICH, T., 73-GOODRICH, M., 75-LANAHAM, S., 84-REHMERT, T.J., 85-BURRESS, B., 88-JACKSON, W..

### **Scoring Summary**

Scoring Summary (Final) 2000 BLUECROSS BOWL Alcoa vs Union City (Dec. 1, 2000 at Murfreesboro, TN) Alcoa (15-0) vs. Union City (14-1) Date: Dec. 1, 2000 Site: Murfreesboro, TN Stadium: Floyd Attendance: 6117 Score by Quarters 1 2 3 4 Score _____ -- -- -- --____ Alcoa..... 12 15 0 0 - 27 Union City..... 0 0 12 8 - 20 Scoring Summary: 1st 05:02 ALCOA - HARRIS, J. 21 yd interception return (HILL, D. kick failed) ALCOA 6 - UC 0 01:01 ALCOA - RAINER, J. 71 yd run (GEORGE, M. pass failed) 3 plays, 79 yards, TOP 1:39, ALCOA 12 - UC 0 2nd 06:47 ALCOA - GARNER, T. 12 yd pass from GEORGE, M. (TAYLOR, K. pass) 6 plays, 76 yards, TOP 2:16, ALCOA 20 - UC 0 01:56 ALCOA - RAINER, J. 39 yd pass from GEORGE, M. (HILL, D. kick) 4 plays, 64 yards, TOP 0:44, ALCOA 27 - UC 0 3rd 04:47 UC - HARRELSON, K. 7 yd run (EVANS, G. kick failed) 7 plays, 48 yards, TOP 3:04, ALCOA 27 - UC 6 02:39 UC - MCELRATH, M. 64 yd run (HARRELSON, K. rush failed) 1 play, 64 yards, TOP 0:13, ALCOA 27 - UC 12 4th 11:06 UC - INGRAM, L. 5 yd run (INGRAM, L. rush) 8 plays, 40 yards, TOP 2:40, ALCOA 27 - UC 20

Kickoff time: 7:34 End of Game: 10:11 Total elapsed time: 2:37 Officials: Referee: Doug Renz; Umpire: Leon Fuller; Linesman: John Campbell; Line judge: Dwayne Ammons; Back judge: Jim Cash; Scorer: Morris & Layman; Temperature: 40 Wind: E 3 Weather: Cloudy

Offensive MVP: Mario McElrath, Union City Defensive MVP: Tremayne Garner, Alcoa

## **Team Statistics**

Team Statistics (Final) 2000 BLUECROSS BOWL Alcoa vs Union City (Dec. 1, 2000 at Murfreesboro, TN)

	ALCOA	UC
FIRST DOWNS	15	18
Rushing	4	14
Passing	8	2
Penalty	3	2
Rushing Attempts	29	48
Yards Gained Rushing	141	287
Yards Lost Rushing	45	1
NET YARDS RUSHING	96	286
NET YARDS PASSING	245	46
Passes Attempted	23	13
Passes Completed	13	5
Had Intercepted	0	2
TOTAL OFFENSIVE PLAYS	52	61
TOTAL NET YARDS	341	332
Average Gain Per Play	6.6	5.4
Fumbles: Number-Lost	4-3	2-2
Penalties: Number-Yards	6-60	7-65
Number of Punts-Yards	2-80	2-81
Average Per Punt	40.0	40.5
Punt Returns: Number-Yards	0-0	1-1
Kickoff Returns: Number-Yards.	4-33	5-29
Interceptions: Number-Yards	2-21	0-0
Fumble Returns: Number-Yards	0-0	1-0
Miscellaneous Yards	0	18
Possession Time	23:09	24:51
Third-Down Conversions	4 of 9	5 of 12
Fourth-Down Conversions	1 of 2	1 of 4
Sacks By: Number-Yards	0-0	2-10

## **Individual Statistics**

#### Individual Statistics (Final) 2000 BLUECROSS BOWL Alcoa vs Union City (Dec. 1, 2000 at Murfreesboro, TN)

#### Alcoa

#### Union City

Rubiiziig	110	Guin	1000	110		9		9	Rubiili	9	110	ourn		55			-9	
RAINER, J.	4	 79	5		4	 1 71	18.	5	MCELRA	 ТН, М.	21	152		0	152	21	64	
HARRIS, J.	6	25	2	2	23 (	0 14	3.	8	INGRAM	, L.	22	116		1	115	51	15	
MESCHENDORF, J.	2	10	0	1	.0	) 7	5.	0	EVANS,	Α.	4	12		0	12	2 0	7	
DAVIS, J.	6	11	5		6	) 4	1.	0	HARREL	SON, K.	1	7		0		71	. 7	
SANKEY, J.	3	10	6		4 (	) 9	1.	3	Totals		48	287		1	286	53	64	
ROBINSON, J.	2	4	0		4 (	) 4	2.	0										
GEORGE, M.	6	2	27	-2	25 (	) 2	-4.	2	Passin	g	Att	-Cmp	-In	t Yo	ls 1	TD L	ong	S
Totals	29	141	45	9	6	1 71	3.	3										
										SON, K.					16		16	
Passing	Att	-Cmp-	-Int	Yds	TD 1	Long	Sck	:	Totals	• • •	1	.3-5-	2	4	16	0	16	
GEORGE, M.				245		47				ing		. ч	ds	TI	) Lo	ong		
Totals	2	3-13-	-0	245	2	47	2			 N, W.		2	 23		 )	16		
Receiving	Nc	. Ye	ls	TD I	onq					ТΗ, М.					)			
										ĸ.					)	5		
TAYLOR, K.		4 7	77	0	44				Totals			5	46	C	)	16		
MESCHENDORF, J.		4 7	71	0	42													
RAINER, J.		2 8	36	1	47				Puntin	g	Nc	. ч	ds	A٦	7g 1	Long	In	20
HARRIS, J.		2 1	L6	0	8													
GARNER, T.			L2	1	12					N, W.			81			48		1
Totals	1	.3 26	52	2	47				Totals	• • •		2	81	40.	. 5	48		1
Punting	Nc	. Yc	ls	Avg	Long	g In	20					unts		Kick				
 HILL, D.		2 8	 30 4	 0.0		 1			All Re	turns	No.	Yds.	Lg	No.3	(ds	.Lg	No.	۲d
Totals				0.0			0			 СН, М.	0	0	0	1	0	0	0	
100415		2 (	- UC	0.0	J.	L	0			сп, м. Т, Т.J.	0	0	-	1		0		
	F	unts	кi	ckof	fs	Int	erce	ot.		S, B.	0	0			5		0	
All Returns		Yds.I						-		DGE, M.		1			0	0	0	
									BONDS,		0	0			18	18	0	
MESCHENDORF, J.	0	0	0 2	13	5 7	1	0	0		, L.	0	0	0	1	10	0	0	
RAINER, J.	0	0	0 1	-2	2 0	0	0	0			1	1	1	5	29	18	0	
HARRIS, J.	0	0	0 0	C	0 (	1	21	21										
ROBINSON, J.	0	0	0 1	22	22	0	0	0	Field	goal att	empts	5						
Totals	0	0	0 4	33	3 22	2	21	21										-

Rushing No Gain Loss Net TD Lg Avg

Rushing	No G	ain L	oss	Net	TD	Ъg	Avg
MCELRATH, M. INGRAM, L. EVANS, A. HARRELSON, K.	22 4 1	116 12 7	1 0 0	115 12 7	1 0 1	15 7 7	5.2 3.0 7.0
Totals Passing	48 <b>Att-</b>						
HARRELSON, K. Totals							
Receiving	No.	Yds	т	D Lo	ng		
JACKSON, W. MCELRATH, M. FOUSE, K. Totals	2 1	23 18 5 46		0 0	14 5		
Punting	No.			-	ong	In	20
JACKSON, W. Totals		81 81		.5			
All Returns							ercept Yds.Lg
	0 0 1	0 0 0 0 1 1 0 0 0 0	1 1 0 1	-4 5 0 18 10	0 5 0 18	0 0 0 0	0 0 0 0 0 0 0 0 0 0

#### Field goal attempts

_____ ------

HILL, D. 2nd 05:36 40 yds - Blocked

FUMBLES: Alcoa-HARRIS, J. 1-1; SANKEY, J. 1-0; GEORGE, M. 1-1. Union City-INGRAM, L. 1-1; MCELRATH, M. 1-1.

## **Drive Chart**

2000 BLUECROSS BOWL Alcoa vs Union City (Dec. 1, 2000 at Murfreesboro, TN) Drive Ended Drive Started Consumed Drive StartedDrive EndedConsumedQtr Spot TimeObtainedSpot TimeHow LostPl-YdsTOP Team _____ ALCOA 1st U31 11:54 Fumble U02 06:55 Downs 11-29 04:59 0-0 00:00 ALCOA 1st U00 05:02 Interception U00 05:02 *TOUCHDOWN ALCOA1st U0005:02InterceptionU0005:02*TOUCHDOWN0-000:00ALCOA1st A2102:40PuntU0001:01*TOUCHDOWN3-7901:39ALCOA2nd A2409:03DownsU0006:47*TOUCHDOWN6-7602:16ALCOA2nd A3006:35InterceptionU2305:36Missed FG6-4700:59ALCOA2nd A3602:40FumbleU0001:56*TOUCHDOWN4-6400:44ALCOA2nd A0700:33PuntA0500:00End of half1--200:33ALCOA3rd A0512:00PossessionA0512:00Kickoff0-000:00ALCOA3rd A1412:00KickoffA4807:51Fumble8-3404:09ALCOA3rd A4302:39KickoffA4001:46Fumble2--300:53ALCOA4th A1711:06KickoffA4009:05Punt4-2302:01ALCOA4th A3604:52DownsU4902:04Fumble5-1502:48ALCOA4th A0100:13DownsA0100:00End of half1-000:13 UC1st U2112:00KickoffU3111:54Fumble0-1000:06UC1st U0206:55DownsU2505:02Interception4-2301:53UC1st U3705:02KickoffU4602:40Punt3-902:22UC1st U3801:01KickoffA2409:03Downs9-3803:58UC2nd U4406:47KickoffU4006:35Interception1--400:12UC2nd U0605:36Missed FGA3602:40Fumble8-5802:56UC2nd U4101:56KickoffU4500:33Punt3-401:23UC3rd A4807:51FumbleA0004:47*TOUCHDOWN7-4803:04UC3rd U3602:52PuntA0002:39*TOUCHDOWN1-6400:13UC3rd A4001:46FumbleA0011:06*TOUCHDOWN8-4002:40UC4th U3209:05PuntA3604:52Downs9-3204:13UC4th U4902:04FumbleA0100:13Downs9-5001:51 lst 2nd 3rd 4th 1st 2nd Qtr Qtr Qtr Qtr Half Half Total ALCOA _____ Time of possession06:3804:3206:5705:0211:1011:5923:093rd Down Conversions2/41/20/11/23/61/34/9Avg Field PositionA45A24A22A18A31A20A254th Down Conversions1/20/00/00/01/20/01/2 lst 2nd 3rd 4th 1st 2nd Qtr Qtr Qtr Qtr Half Half Total UC _____ Time of possession05:22 07:28 05:03 06:5812:50 12:01 24:51 3rd Down Conversions0/12/52/21/42/63/65/12Avg Field PositionU24U30U49U40U27U45U344th Down Conversions0/00/10/01/30/11/31/4

Drive Chart (Final)

Drive	Chart	(By	Quarter)
-------	-------	-----	----------

Team	Qtr Spot	Drive S Time	tarted Obtained	Spot	Drive 1 Time	Ended How Lost	Cons [.] Pl-Yds	umed TOP
		10.00	77	7701	11	 Fumble	0 1 0	00.00
	1st U31	11:54	Fumble	U02	06:55	Fumble Downs Interception *TOUCHDOWN Punt *TOUCHDOWN	11-29	04:59
	1st U02	06:55	Downs	U25	05:02	Interception	4-23	01:53
ALCOA	1st U00	05:02	Interception	U00	05:02	*TOUCHDOWN	0-0	00:00
UC	1st U37	05:02	Kickoff	U46	02:40	Punt	3-9	02:22
	1st A21	02:40	Punt	U00	01:01	*TOUCHDOWN	3-79	01:39
UC	1st U38	01:01	Kickoff	A24	09:03	Downs	9-38	03:58
ALCOA	2nd A24	09:03	Downs	1100	06:47	*TOUCHDOWN	6-76	02:16
UC	2nd U44	06:47	Kickoff	t140	06:35	*TOUCHDOWN Interception	14	00:12
	2nd A30	06:35	Intercention	1123	05:36	Migged FC	6-47	00:59
		05:36	Missed FG	A36	02:40	Fumble *TOUCHDOWN Punt	8-58	02:56
	2nd A36	02:40	Fumble	U00	01:56	*TOUCHDOWN	4-64	00:44
	2nd U41	01:56	Kickoff	U45	00:33	Punt	3-4	01:23
ALCOA	2nd A07	00:33	Punt	A05	00:00	End of half	12	00:33
ALCOA	3rd A05	12:00	Possession	A05	12:00	Kickoff	0-0	00:00
	3rd A14	12:00	Kickoff	710 J	07:51	Fumble	8-34	04:09
	3rd A48	07:51	Fumble	AU0	04:47	Fumble *TOUCHDOWN Punt	7-48	03:04
	3rd A09	04:47	Kickoff	A13	02:52	Punt	3-4	01:55
	3rd U36	02:52	Punt	A00	02:39	*TOUCHDOWN	1-64	00:13
		02:39	Kickoff	A40	01:46	Fumble	23	00:53
	3rd A40	01:46	Kickoff Fumble	A00	11:06	Fumble *TOUCHDOWN	8-40	02:40
	4+6 317		Kickoff			Punt		
	4th A17		KICKOII Dumb	A40	09:05	Punt	4-23 9-32	02:01
	4th U32	09:05	Punt Downs	A30	04.52			
	4th A36	04:52						
UC	4th U49	02:04	Fumble Downs	AUL NO1	00:13	Downs End of half		
AUCUA	HUI AUI	00.13	DOMIIS	AUI	00.00	LING OF HALL	T-0	00.12

## **Defensive Statistics**

Defensive Statistics (Final) 2000 BLUECROSS BOWL Alcoa vs Union City (Dec. 1, 2000 at Murfreesboro, TN)

Alcoa ## Player	UT	AT	Total	ForLoss	FF	FR-Yd	Intc	PD	Blkd	Sack/Yds	QН
10 GARNER, T.	 10		13		1			·			
8 PIERCE, D.	6	1	7	1-1							
24 HARRIS, J.	3	4	7				1-21	1			
21 HILL, D.	4		4							/	
80 BERRY, T.	4		4							. /	
3 WILLIAMS, S.	3	1	4							/	
4 STARKS, P.K.	2	2	4							/	
60 QUILTY, Z.	2	2	4							/	
6 MESCHENDORF, J.	3		3			1-0	1-0	1		/	
5 RAINER, J.	3									. /	
9 TAYLOR, K.	1			•		•			•		
15 GARLAND, J.	1				1					. /	
16 MARTIN, G.	1		1								
44 SANKEY, J.	1		1								
62 GIBSON, R.	1									,	
78 WATTS, M.	1	•	1	•	•	•	•	•	•	/	•
1 MAYES, I.	1		=	•	•	•	•	1	•	/	•
23 WHITE, J.	-	1	1	•	•	•	•	-	•	/	•
30 OGLE, R.	•	-	-	•	•	1-0	•	•	•	,	•
Union City	•			·		1 0	•	•	·	,	
## Player	UT	AT	Total	ForLoss	FF	FR-Yd	Intc	PD	Blkd	Sack/Yds	QН
12 EVANS, G.	 6	• • • •	 б	1-6	•	•			•	/	
30 INGRAM, L.	4	2	б	2-7		•				/	
11 EVANS, A.	5		5	1-5		•				/	
73 GOODRICH, M.	4		4			1-0				/	
42 NORTH, T.	3	1	4		1	•				/	
45 PING, G.	1	2	3							/	
15 PRATHER, S.	2		2							/	
1 BONDS, J.	2		2	•					•	/	
8 LOCKRIDGE, M.	2		2	•				2			
51 MOBLEY, M.	1			-							
18 FOUSE, K.	1			•	•			•	•	,	
75 LANAHAM, S.	1	•	1	•	•	•	•	•	•	,	•
84 REHMERT, T.J.	1	•	1	•	·	2-0	•	•	1	,	•
23 SLAYTON, J.	1	•	1	•	·	2 0	•	•	-	,	•
55 GOODRICH, T.	-	1	1	1-2	•	•	•	•	•	,	•
JJ GOUDRICH, I.	•	Т	T	⊥-Z	•	•	•	•	•	/	•

## Quickie Statistics

Al		e Statistics (Fina (Dec. 1, 2000 at M	
Score FIRST DOWNS RUSHES-YARDS (NE PASSING YDS (NE Passes Att-Comp TOTAL OFFENSE P Fumble Returns- Punt Returns-Yar Kickoff Returns Interception Re Punts (Number-Ar Fumbles-Lost Penalties-Yards Possession Time	ET)	ALCOA       UC         27       20         15       18         29-96       48-286         245       46         3-13-0       13-5-2         52-341       61-332         0-0       1-1         4-33       5-29         2-21       0-0         2-40.0       2-40.5         4-3       2-2         6-60       7-65         23:09       24:51	
	Alcoa		Union City
Rushing RAINER, J. HARRIS, J. MESCHENDORF, J. DAVIS, J. Passing GEORGE, M.	6 6 0 4 1. AttCmpInt Yds TD	5 MCELRATH, M. 8 INGRAM, L. 0 EVANS, A.	
Receiving TAYLOR, K. MESCHENDORF, J. RAINER, J. HARRIS, J.	4 71 0	ng Receiving 44 JACKSON, W. 42 MCELRATH, M. 47 FOUSE, K. 8	No. Yds TD Long 2 23 0 16 2 18 0 14 1 5 0 5
Punting HILL, D.	No. Avg Long I 2 40.0 51	20 Punting 0 JACKSON, W.	No. Avg Long I20 2 40.5 48 1
Punt returns	No. Yds TD Lo	ng Punt returns LOCKRIDGE, M.	No. Yds TD Long 1 1 0 1
Kick returns MESCHENDORF, J. RAINER, J.	No. Yds TD Lo 2 13 0 1 -2 0	ng Kick returns 7 BURRESS, B. 0 BONDS, J.	No. Yds TD Long 1 5 0 5 1 18 0 18

Team	Qtr Time	Scoring play	Conversion	Plays-Yards	TOP	ALCOA - UC
ALCOA	1st 05:02	HARRIS, J. 21 yd interception return	HILL, D. kick failed			б – О
ALCOA	1st 01:01	RAINER, J. 71 yd run	GEORGE, M. pass failed	3-79	1:39	12 - 0
ALCOA	2nd 06:47	GARNER, T. 12 yd pass from GEORGE, M.	TAYLOR, K. pass	6-76	2:16	20 - 0
ALCOA	2nd 01:56	RAINER, J. 39 yd pass from GEORGE, M.	HILL, D. kick	4-64	0:44	27 - 0
UC	3rd 04:47	HARRELSON, K. 7 yd run	EVANS, G. kick failed	7-48	3:04	27 - 6
UC	3rd 02:39	MCELRATH, M. 64 yd run	HARRELSON, K. rush failed	l 1-64	0:13	27 - 12
UC	4th 11:06	INGRAM, L. 5 yd run	INGRAM, L. rush	8-40	2:40	27 - 20

#### **Play-by-Play Summary (1st Quarter)**

```
HILL, D. kickoff 39 yards to the UC21, INGRAM, L. return 0 yards to the
              UC21, fumble forced by GARLAND, J., fumble by INGRAM, L. recovered by ALCOA
              OGLE, R. at UC31.
 A 1-10 U31
              ALCOA drive start at 11:54 (1st).
 A 1-10 U31
              SANKEY, J. rush to the UC22, fumble by SANKEY, J. recovered by ALCOA SANKEY,
              J. at UC22 (NORTH, T.).
              RAINER, J. rush for loss of 5 yards to the UC27 (EVANS, A.).
 A 2-1 U22
 A 3-6 U27
              GEORGE, M. pass complete to MESCHENDORF, J. for 12 yards to the UC15, 1ST
              DOWN ALCOA (PING, G.; INGRAM, L.).
 A 1-10 U15
             HARRIS, J. rush for 2 yards to the UC13 (EVANS, A.).
 A 2-8 U13
             MESCHENDORF, J. rush for 7 yards to the UC6 (EVANS, G.).
 A 3-1 U06
             DAVIS, J. rush for no gain to the UC6 (GOODRICH, M.).
 A 4-1 U06
             Timeout Alcoa, clock 08:30.
             DAVIS, J. rush for 4 yards to the UC2, {\tt 1ST}\ {\tt DOWN}\ {\tt ALCOA} (GOODRICH, M.).
 A 4-1 U06
 A 1-G U02
              SANKEY, J. rush for loss of 6 yards to the UC8 (EVANS, G.).
 A 2-G U08
             GEORGE, M. pass incomplete to WILLIAMS, S. (LOCKRIDGE, M.).
             RAINER, J. rush for 6 yards to the UC2 (EVANS, A.).
 A 3-G U08
 A 4-G U02
             GEORGE, M. pass incomplete to GARNER, T..
----- 11 plays, 29 yards, TOP 04:59 -----
     U 1-10 UO2
                 UNION CITY drive start at 06:55 (1st).
     U 1-10 U02
                 MCELRATH, M. rush for 13 yards to the UC15, 1ST DOWN UC (HARRIS, J.;
                 GARNER, T.).
     U 1-10 U15
                MCELRATH, M. rush for 8 yards to the UC23 (RAINER, J.).
                 INGRAM, L. rush for 2 yards to the UC25, 1ST DOWN UC (MAYES, I.).
     U 2-2 U23
     U 1-10 U25
                 HARRELSON, K. pass intercepted by HARRIS, J. at the UC21, HARRIS, J.
                 return 21 yards to the UCO, TOUCHDOWN, clock 05:02.
              HILL, D. kick attempt failed.
                                  ALCOA 6, UNION CITY 0
                                  _____
----- 4 plays, 23 yards, TOP 01:53 ------
             HILL, D. kickoff 41 yards to the UC19, BONDS, J. return 18 yards to the UC37
              (TAYLOR, K.).
     U 1-10 U37
                UNION CITY drive start at 05:02 (1st).
     U 1-10 U37
                 MCELRATH, M. rush for 4 yards to the UC41 (HARRIS, J.).
     U 2-6 U41 MCELRATH, M. rush for 3 yards to the UC44 (WHITE, J.;GARNER, T.).
     U 3-3 U44 MCELRATH, M. rush for 2 yards to the UC46 (HARRIS, J.;QUILTY, Z.).
     U 4-1 U46 Timeout Union City, clock 02:48.
     U 4-1 U46
                JACKSON, W. punt 33 yards to the ALCOA21, out-of-bounds.
 ----- 3 plays, 9 yards, TOP 02:22 ------
 A 1-10 A21
            ALCOA drive start at 02:40 (1st).
 A 1-10 A21
             GEORGE, M. pass complete to HARRIS, J. for 8 yards to the ALCOA29 (INGRAM, L.).
             ROBINSON, J. rush for no gain to the ALCOA29 (GOODRICH, M.).
 A 2-2 A29
 A 3-2 A29
             RAINER, J. rush for 71 yards to the UC0, 1ST DOWN ALCOA, TOUCHDOWN,
              clock 01:01.
 A 1-G U03
             Timeout Alcoa, clock 01:01.
              GEORGE, M. pass attempt failed.
                                  _____
                                  ALCOA 12, UNION CITY 0
                                  ----- 3 plays, 79 yards, TOP 01:39 ------
             HILL, D. kickoff 22 yards to the UC38, REHMERT, T.J. return 0 yards to the
             UC38.
     U 1-10 U38
                UNION CITY drive start at 01:01 (1st).
     U 1-10 U38
                EVANS, A. rush for 1 yard to the UC39 (GARNER, T.).
     U 2-9 U39 INGRAM, L. rush for 6 yards to the UC45.
                                  ==END OF 1st QUARTER==
                                  ALCOA 12, UNION CITY 0
```

## Play-by-Play Summary (2nd quarter)

<ul> <li>D.).</li> <li>U 1-10 A49 MCELRATH, M. rush for 5 yards to the ALCOA44 (GARNER, T.).</li> <li>U 2-5 A44 INGRAM, L. rush for 11 yards to the ALCOA33, <b>1ST DOWN UC</b> (MESCHENDORF, J.).</li> <li>U 1-10 A33 EVANS, A. rush for 1 yard to the ALCOA32 (GARNER, T.).</li> <li>U 2-9 A32 MCELRATH, M. rush for 3 yards to the ALCOA29 (QUILTY, Z.)STARKS, P.K.)</li> <li>U 3-6 A29 MCELRATH, M. rush for 1 yard to the ALCOA28 (RAINER, J.).</li> <li>U 4-5 A28 Timeout Union City, clock 09:10.</li> <li>U 4-5 A28 MCELRATH, M. rush for 4 yards to the ALCOA24 (QUILTY, Z.).</li> <li></li></ul>
<pre>U 1-10 A33 EVANS, A. rush for 1 yard to the ALCOA32 (GARNER, T.). U 2-9 A32 MCELRATH, M. rush for 3 yards to the ALCOA29 (QUILTY, Z.:STARKS, P.K.) U 3-6 A29 MCELRATH, M. rush for 1 yard to the ALCOA28 (RAINER, J.). U 4-5 A28 Timeout Union City, clock 09:10. U 4-5 A28 MCELRATH, M. rush for 4 yards to the ALCOA24 (QUILTY, Z.). </pre>
<pre>U 4-5 A28 MCELRATH, M. rush for 4 yards to the ALCOA24 (QUILTY, Z.). </pre>
<ul> <li>A 1-10 A24 GEORGE, M. pass incomplete to TAYLOR, K</li> <li>A 2-10 A24 ROBINSON, J. rush for 4 yards to the ALCOA28 (EVANS, G.).</li> <li>A 3-6 A28 GEORGE, M. pass complete to TAYLOR, K. for 21 yards to the ALCOA49, 1ST DOWN ALCOA (BONDS, J.).</li> <li>A 1-10 A49 GEORGE, M. pass complete to MESCHENDORF, J. for 42 yards to the UC9, 1ST DOWN ALCOA.</li> <li>A 1-G U09 PENALTY ALCOA false start 5 yards to the UC14.</li> <li>A 1-G U14 GEORGE, M. rush for 2 yards to the UC12 (EVANS, G.).</li> <li>A 2-G U12 GEORGE, M. pass complete to GARNER, T. for 12 yards to the UC0, TOUCHDOWN, clock 06:47.</li> <li>A 1-G U03 Timeout Alcoa, clock 06:47.</li> <li>GEORGE, M. pass attempt to TAYLOR, K. good.</li> </ul>
<pre>A 1-10 A49 GEORGE, M. pass complete to MESCHENDORF, J. for 42 yards to the UC9, 1ST DOWN ALCOA. A 1-G U09 PENALTY ALCOA false start 5 yards to the UC14. A 1-G U14 GEORGE, M. rush for 2 yards to the UC12 (EVANS, G.). A 2-G U12 GEORGE, M. pass complete to GARNER, T. for 12 yards to the UC0, TOUCHDOWN, clock 06:47. A 1-G U03 Timeout Alcoa, clock 06:47. GEORGE, M. pass attempt to TAYLOR, K. good.</pre>
<pre>A 1-G U09 PENALTY ALCOA false start 5 yards to the UC14. A 1-G U14 GEORGE, M. rush for 2 yards to the UC12 (EVANS, G.). A 2-G U12 GEORGE, M. pass complete to GARNER, T. for 12 yards to the UC0, TOUCHDOWN, clock 06:47. A 1-G U03 Timeout Alcoa, clock 06:47. GEORGE, M. pass attempt to TAYLOR, K. good.</pre>
GEORGE, M. pass attempt to TAYLOR, K. good. ===================================
ALCOA 20, UNION CITY 0
=======================================
6 plays, 76 yards, TOP 02:16
HILL, D. kickoff 16 yards to the UC44, GOODRICH, M. return 0 yards to the UC44, REHMERT, T.J. for loss of 4 yards to the UC40. U 1-10 U40 UNION CITY drive start at 06:47 (2nd), UC ball on UC40. U 1-10 U40 HARRELSON, K. pass intercepted by MESCHENDORF, J. at the ALCOA30, MESCHENDORF, J. return 0 yards to the ALCOA30. 1 plays, 0 yards, TOP 00:12
A 1-10 A30 ALCOA drive start at 06:35 (2nd).
A 1-10 A30 PENALTY UC offside 5 yards to the ALCOA35. A 1-5 A35 GEORGE, M. pass incomplete to GARNER, T
A 2-5 A35 GEORGE, M. pass incomplete to GAINER, J. for 47 yards to the UC18, 1ST DOWN ALCOA (PING, G.).
A 1-10 U18 DAVIS, J. rush for loss of 5 yards to the UC23 (INGRAM, L.). A 2-15 U23 GEORGE, M. pass incomplete to MESCHENDORF, J A 3-15 U23 GEORGE, M. pass incomplete to RAINER, J
<ul> <li>A 2-15 U23 GEORGE, M. pass incomplete to MESCHENDORF, J</li> <li>A 3-15 U23 GEORGE, M. pass incomplete to RAINER, J</li> <li>A 4-15 U23 HILL, D. field goal attempt from 40 BLOCKED, recovered by UC LOCKRIDGE, M. at UC6 spot at UC6, clock 05:36 (blocked by REHMERT, T.J.), LOCKRIDGE, M. for 18 yards to the UC24 (WATTS, M.).</li> </ul>
<ul> <li>A 2-15 U23 GEORGE, M. pass incomplete to MESCHENDORF, J</li> <li>A 3-15 U23 GEORGE, M. pass incomplete to RAINER, J</li> <li>A 4-15 U23 HILL, D. field goal attempt from 40 BLOCKED, recovered by UC LOCKRIDGE, M. at UC6 spot at UC6, clock 05:36 (blocked by REHMERT, T.J.), LOCKRIDGE, M.</li> </ul>
<ul> <li>A 2-15 U23 GEORGE, M. pass incomplete to MESCHENDORF, J</li> <li>A 3-15 U23 GEORGE, M. pass incomplete to RAINER, J</li> <li>A 4-15 U23 HILL, D. field goal attempt from 40 BLOCKED, recovered by UC LOCKRIDGE, M. at UC6 spot at UC6, clock 05:36 (blocked by REHMERT, T.J.), LOCKRIDGE, M. for 18 yards to the UC24 (WATTS, M.).</li> </ul>

U 3-4 A44 MCELRATH, M. rush to the ALCOA36, fumble forced by GARNER, T., fumble by MCELRATH, M. recovered by ALCOA MESCHENDORF, J. at ALCOA36. 8 plays, 40 yards, TOP 02:56
A 1-10 A36 ALCOA drive start at 02:40 (2nd). A 1-10 A36 GEORGE, M. sacked for loss of 4 yards to the ALCOA32. A 2-14 A32 PENALTY UC personal foul 15 yards to the ALCOA47, <b>1ST DOWN</b> ALCOA.
A 1-10 A47 A 1-10 U39 A 1-10 U39 HARRIS, J. rush for 14 yards to the UC39, <b>1ST DOWN ALCOA</b> (EVANS, G.). GEORGE, M. pass complete to RAINER, J. for 39 yards to the UC0, <b>1ST DOWN</b> <b>ALCOA</b> , TOUCHDOWN, clock 01:56. HILL, D. kick attempt good.
======================================
4 plays, 64 yards, TOP 00:44
<pre>HILL, D. kickoff 24 yards to the UC36, BURRESS, B. return 5 yards to the UC41 (GARNER, T.). U 1-10 U41 UNION CITY drive start at 01:56 (2nd). U 1-10 U41 HARRELSON, K. pass incomplete to FOUSE, K. (MAYES, I.). U 2-10 U41 HARRELSON, K. pass complete to MCELRATH, M. for 4 yards to the UC45 (WILLIAMS, S.). U 3-6 U45 HARRELSON, K. pass incomplete to FOUSE, K U 4-6 U45 JACKSON, W. punt 48 yards to the ALCOA7, downed. </pre>
A 1-10 A07 ALCOA drive start at 00:33 (2nd). A 1-10 A07 GEORGE, M. rush for loss of 2 yards to the ALCOA5. A 2-12 A05 End of 1st half, clock 00:00.
==END OF 2nd QUARTER== ALCOA 27, UNION CITY 0

## Play-by-Play Summary (3rd quarter)

A 2-12 A05 Ch	art of 3rd quarter, clock 12:00. ange of possession, UC ball on UC40, 1st and 60. plays, minus 2 yards, TOP 00:33
U 1-G U40	UNION CITY drive start at 12:00 (3rd).
	EVANS, G. kickoff 44 yards to the ALCOA16, RAINER, J. return -2 yards to the ALCOA14 (EVANS, A.).
A 1-10 A14 AL	COA drive start at 12:00 (3rd).
	SCHENDORF, J. rush for 3 yards to the ALCOA17 (EVANS, G.).
DO	ORGE, M. pass complete to HARRIS, J. for 8 yards to the ALCOA25, <b>1ST</b> WN ALCOA (PRATHER, S.).
	RRIS, J. rush for loss of 2 yards to the ALCOA23 (GOODRICH, T.;INGRAM,
G.	). ORGE, M. pass complete to TAYLOR, K. for 7 yards to the ALCOA30 (PING, ;NORTH, T.), <i>PENALTY UC pass interference 15 yards to the ALCOA45,</i> <b>T DOWN ALCOA</b> .
	t and 10.
	ORGE, M. sacked for loss of 6 yards to the ALCOA39, PENALTY ALCOA IB 15
A 1-31 A24 GE	rds to the ALCOA24. ORGE, M. pass complete to TAYLOR, K. for 44 yards to the UC32, <b>1ST DOWN</b> COA (LOCKRIDGE, M.).
	ORGE, M. pass incomplete to GARNER, T
	NALTY ALCOA delay of game 5 yards to the UC37.
	ORGE, M. rush to the UC41, fumble by GEORGE, M. recovered by UC REHMERT,
	J. at ALCOA48, REHMERT, T.J. for no gain to the ALCOA48. plays, 34 yards, TOP 04:09
0	plays, 34 yalds, 10P 04.09
U 1-10 A48	UNION CITY drive start at 07:51 (3rd).
U 1-10 A48	MCELRATH, M. rush for 5 yards to the ALCOA43 (PIERCE, D.).
U 2-5 A43	EVANS, A. rush for 7 yards to the ALCOA36, <b>1ST DOWN UC</b> (PIERCE,
U 1-10 A36	D.). HARRELSON, K. pass complete to JACKSON, W. for 7 yards to the ALCOA29 (RAINER, J.).
U 2-3 A29 U 3-1 A27	MCELRATH, M. rush for 2 yards to the ALCOA27 (MARTIN, G.). INGRAM, L. rush for 15 yards to the ALCOA12, <b>1ST DOWN UC</b> (STARKS,
	P.K.).
U 1-10 A12 U 2-5 A07	INGRAM, L. rush for 5 yards to the ALCOA7 (WILLIAMS, S.;PIERCE, D.). HARRELSON, K. rush for 7 yards to the ALCOA0, <b>1ST DOWN UC</b> , TOUCHDOWN, clock 04:47.
U 1-G A03	PENALTY UC false start 5 yards to the ALCOA8.
0 I G A05	EVANS, G. kick attempt failed.
	ALCOA 27, UNION CITY 6
	=======================================
7	plays, 48 yards, TOP 03:04
	EVANS, G. kickoff 48 yards to the ALCOA12, MESCHENDORF, J. return 6 yards to the ALCOA18 (SLAYTON, J.), PENALTY ALCOA clipping 9 yards to the
	ALCOA9, 1st and 10, ALCOA ball on ALCOA9.
	COA drive start at 04:47 (3rd).
	NKEY, J. rush for 1 yard to the ALCOA10 (INGRAM, L.).
	VIS, J. rush for 3 yards to the ALCOA13 (REHMERT, T.J.).
	ORGE, M. pass incomplete to GARNER, T LL, D. punt 51 yards to the UC36, out-of-bounds.
	plays, 4 yards, TOP 01:55
U 1-10 U36	UNION CITY drive start at 02:52 (3rd).
	UNION CITE drive Start at $02.52$ (SEC). MCELEATH M rugh for 64 words to the ALCOAD <b>1ST DOWN HC</b>

U 1-10 U36 MCELRATH, M. rush for 64 yards to the ALCOAO, 1ST DOWN UC,

TOUCHDOWN, clock 02:39. HARRELSON, K. rush attempt failed. ALCOA 27, UNION CITY 12 _____ ------ 1 plays, 64 yards, TOP 00:13 ------EVANS, G. kickoff 39 yards to the ALCOA21, ROBINSON, J. return 22 yards to the ALCOA43 (FOUSE, K.). A 1-10 A43 ALCOA drive start at 02:39 (3rd). A 1-10 A43 GEORGE, M. pass incomplete to TAYLOR, K.. A 2-10 A43 GEORGE, M. pass complete to MESCHENDORF, J. for 14 yards to the UC43, 1ST DOWN ALCOA. A 1-10 U43 Fumble by recovered by UC REHMERT, T.J. at ALCOA40. ----- 2 plays, minus 3 yards, TOP 00:53 ------U 1-10 A40 UNION CITY drive start at 01:46 (3rd). U 1-10 A40 MCELRATH, M. rush for 2 yards to the ALCOA38 (HARRIS, J.). U 2-8 A38 HARRELSON, K. pass complete to FOUSE, K. for 5 yards to the ALCOA33 (PIERCE, D.). U 3-3 A33 INGRAM, L. rush for 4 yards to the ALCOA29, 1ST DOWN UC (MESCHENDORF, J.). U 1-10 A29 MCELRATH, M. rush for 3 yards to the ALCOA26 (HARRIS, J.). ==END OF 3rd QUARTER=== ALCOA 27, UNION CITY 12 _____

#### Play-by-Play Summary (4th quarter)

U 2-7 A26 Start of 4th quarter, clock 12:00. U 2-7 A26 MCELRATH, M. rush for 3 yards to the ALCOA23 (BERRY, T.). U 3-4 A23 PENALTY ALCOA personal foul 11 yards to the ALCOA12, 1ST DOWN UC. U 1-10 A12 INGRAM, L. rush for 7 yards to the ALCOA5 (MESCHENDORF, J.). INGRAM, L. rush for 5 yards to the ALCOA0, 1ST DOWN UC, U 2-3 A05 TOUCHDOWN, clock 11:06. INGRAM, L. rush attempt good. ALCOA 27, UNION CITY 20 _____ ----- 8 plays, 40 yards, TOP 02:40 ------EVANS, G. kickoff 50 yards to the ALCOA10, MESCHENDORF, J. return 7 yards to the ALCOA17 (LOCKRIDGE, M.). ALCOA drive start at 11:06 (4th). A 1-10 A17 A 1-10 A17 GEORGE, M. pass complete to TAYLOR, K. for 5 yards to the ALCOA22 (PRATHER, S.), PENALTY UC pass interference 15 yards to the ALCOA37, 1ST DOWN ALCOA. A 1-10 A37 1st and 10. A 1-10 A37 GEORGE, M. pass complete to MESCHENDORF, J. for 3 yards to the ALCOA40 (NORTH, T.). A 2-7 A40 DAVIS, J. rush for no gain to the ALCOA40 (INGRAM, L.). A 3-7 A40 GEORGE, M. pass incomplete to TAYLOR, K. (LOCKRIDGE, M.). A 4-7 A40 HILL, D. punt 29 yards to the UC31, LOCKRIDGE, M. return 1 yards to the UC32 (BERRY, T.). ----- 4 plays, 23 yards, TOP 02:01 ------U 1-10 U32 UNION CITY drive start at 09:05 (4th). U 1-10 U32 EVANS, A. rush for 3 yards to the UC35 (GIBSON, R.). U 2-7 U35 MCELRATH, M. rush for 4 yards to the UC39 (HARRIS, J.;STARKS, P.K.). U 3-3 U39 INGRAM, L. rush for 8 yards to the UC47, 1ST DOWN UC (STARKS, P.K.). U 1-10 U47 INGRAM, L. rush for 5 yards to the ALCOA48 (WILLIAMS, S.). U 2-5 A48 PENALTY UC false start 5 yards to the UC47. U 2-10 U47 INGRAM, L. rush for 11 yards to the ALCOA42, 1ST DOWN UC (SANKEY, J.). U 1-10 A42 INGRAM, L. rush for 2 yards to the ALCOA40 (HARRIS, J.;GARNER, T.). U 2-8 A40 INGRAM, L. rush for 6 yards to the ALCOA34 (PIERCE, D.). U 3-2 A34 PENALTY UC false start 5 yards to the ALCOA39. U 3-7 A39 INGRAM, L. rush for 3 yards to the ALCOA36 (QUILTY, Z.). U 4-4 A36 Timeout Union City, clock 05:00. U 4-4 A36 HARRELSON, K. pass incomplete. ----- 9 plays, 32 yards, TOP 04:13 ------A 1-10 A36 ALCOA drive start at 04:52 (4th). A 1-10 A36 DAVIS, J. rush for 4 yards to the ALCOA40 (BONDS, J.). HARRIS, J. rush for 5 yards to the ALCOA45 (GOODRICH, M.). A 2-6 A40 A 3-1 A45 HARRIS, J. rush for 2 yards to the ALCOA47, 1ST DOWN ALCOA (EVANS, A.). A 1-10 A47 RAINER, J. rush for 2 yards to the ALCOA49 (MOBLEY, M.). A 2-8 A49 HARRIS, J. rush to the UC49, fumble forced by NORTH, T., fumble by HARRIS, J. recovered by UC GOODRICH, M. at UC49. ----- 5 plays, 15 yards, TOP 02:48 ------U 1-10 U49 UNION CITY drive start at 02:04 (4th). HARRELSON, K. pass complete to JACKSON, W. for 16 yards to the ALCOA35, U 1-10 U49 1ST DOWN UC (WILLIAMS, S.). U 1-10 A35 PENALTY ALCOA personal foul 15 yards to the ALCOA20, **1ST DOWN** 

UC. U 1-10 A20 INGRAM, L. rush for 5 yards to the ALCOA15 (GARNER, T.). U 2-5 A15 MCELRATH, M. rush for 4 yards to the ALCOA11 (GARNER, T.). U 3-1 All INGRAM, L. rush for no gain to the ALCOAll (PIERCE, D.). U 4-1 All Timeout Union City, clock 00:49. U 4-1 All INGRAM, L. rush for 6 yards to the ALCOA5, 1ST DOWN UC (GARNER, т.). U 1-G A05 HARRELSON, K. pass incomplete. U 2-G A05 Timeout Alcoa, clock 00:44. U 2-G A05 INGRAM, L. rush for loss of 1 yard to the ALCOA6 (PIERCE, D.). U 3-G A06 INGRAM, L. rush for 3 yards to the ALCOA3 (HILL, D.). U 4-G A03 Timeout Union City, clock 00:19. U 4-G A03 Timeout Alcoa, clock 00:19. U 4-G A03 MCELRATH, M. rush for 2 yards to the ALCOA1 (HILL, D.). ----- 9 plays, 50 yards, TOP 01:51 -----A 1-10 A01 ALCOA drive start at 00:13 (4th). A 1-10 A01 Timeout Alcoa, clock 00:13. A 1-10 A01 GEORGE, M. rush for no gain to the ALCOA1 (LANAHAM, S.). A 2-10 A01 End of 2nd half, clock 00:00. ------ 1 plays, 0 yards, TOP 00:13 ------=====FINAL SCORE====== ALCOA 27, UNION CITY 20 _____

November 5 - December 3, 1999





November 6 - December 4, 1998





November 7 - December 5, 1997





November 8 - December 6, 1996





November 3 - December 1, 1995





November 12 - December 10, 1993





November 13 - December 12, 1992





November 15 - December 14, 1991





November 9 - November 9, 1990





November 10 - December 9, 1989





NCA	A QUIC	KIE STATIS	TICS										
First Quarter	Half	Third Quarter	Final										
	_ <b>(</b> Ci	rcle One)	$\bigcirc$										
		BRENTWOOD ALAD	17 LLOA										
		Visitors	Home										
Score			34										
First Downs		<u>2(</u>	24										
Rushes—Yardage (No		26 51	41-368										
Passing Yardage (Ne		162	93										
Rushing-Yardage Lo		(-36)	(-12)										
*Return Yardage (Net)		$\sim$	77										
Passes-AttCompli	nt	21-11-2	10 - 5 - 1										
Total Offense-Yards		246	461										
Punts (Number-Avera	ge)	4 _ 36.3	-33.0										
Fumbles-Lost		2 7	2 - 2										
Penalties-Yards		3 -15	5-45										
Possession Time		23:26	24:34										

עמאל<u>ה אולא א</u>רי מארעאל א<u>ר אלי האבל אל אול</u> אולי באלל

8

18 2412

*Return of Punts, Intercepted Passes and Fumbles (not kickoffs).

BRENTWOOD A	INDIVIDUAL	HLLOA
Visitors Rushing Att. Yards ANDY OGLES 16 48 JOE PASLEY 5 23	TD Long <u>0 13</u> <u>0</u> 7	Home Rushing Att. Yards TD Long <u>CHADSMITH</u> <u>19</u> <u>2/1</u> <u>2</u> <u>65</u> JAMIE HENNY <u>13</u> <u>112</u> <u>1</u> <u>55</u> <u>KEVIN JACKSON</u> <u>9</u> <u>45</u> <u>1</u> <u>13</u>
Passing AttCompInt. Yds.		Passing AttCompInt. Yds. TD Sacks JACKSON 1951 930
Pass Receiving No. Yards BRODERAN 8 139 Jac PASLEV 1 26 CORCOS JAYNER 1	<u>i 38</u>	Pass Receiving No. Yards TD Long SHANNON MITCHELL 3 39 0 25 RUSS WIMPLEY 2 54 0 47
Punting No. SLOTT HOLMES Y	Avg. Long 36.3 45	Punting No. Avg. Long RUSS WEMBLEY 1 33.0 33
Copyright 1984 National Collegiate Athletic Association	H 11.0	100 MVP- Chad Smith (Ale

TEAMS	1	2	3	4	TOTAL
ALCOA	12	0	7	20	39
RRENTWOOD ALAD.	7	8	7	0	22

## -SCORING SUMMARY-

TEAM SCORING	PLAYER SCORING AND HOW	QUARTER	EXTRA PT.	TIME REMAINING	KEY PLAY IN DRIVE-	SCORE NOW
A	CHAD SMITH 65 YARD RUN	l	KICK FAILED	7:09	81 YARAS 4 plays Time of Drive 1:53	60
BA	CARLOS JOYNER 6 YARN PORS From RYAN YOUNG		BRIAN BXRD KICK	3:05	7 Q YARds	7-6
A	JAMIE HENRY 20 YARD RUN	1	RUN FAILED	0:24	83 yards 6 plays Time + 2:+1	12-7
BA	JOE PASLEY 26 YARA PAN FROM RYAN YOUNG	2	YOUNG	3:12	53 yards 7 plays Time -> 3:20	15-12
A	SMITH 62 yard run	3	CHRIS CLARK JCICK	10:49	60 yandı 2 plays Time = 1:11	19-15
BA	BRAD PERRY 38 YORN PON from RYAN YOUNG	3	BYRD	1:00	3 plays Time = 1:36	22-19
A	RUSS WIMBLEY 52 YARD PUNT RETURN	4	KICK FAILED	7:32		25=22
A	WILLIAM ISOM 1 YARD INTERCEPTION RETURN	4	KICIC	7:00	-	32-22
A	KEVIN JACKSON 9 YARD NUM	4	CLANK ICICIC	3:16	28 Yds 6 PLRYS TIME 3:16	39-22
		- Fi				
	E,	G.				

## 1988

# NCAA QUICKIE STATISTICS

First Quarter	(Half )	Third Quarter	Final
	. (Circ	le One)	
3	TE	EAM	Δ
		BRENTWOOD ALAD.	ALCOA
		Visitors	Home
Score			12
First Downs			9
Rushes-Yardage (N		16 - 40	18 - 218
Passing Yardage (N	et)	126	68
Rushing-Yardage L	•	(-14)	(-1)
*Return Yardage (Ne	)	O	7
Passes-AttComp	-	15 - 8-0	8-4-0
Total Offense-Yard	5	166	286
Punts (Number-Aver	age)	2-41.0	1 33.0
Fumbles-Lost			0-0
Penalties-Yards		2 - 10	3 - 35
Possession Time		13:01	10:59
*Boturn	of Punts, Intercented F	asses and Eumblos (not kicks	0He)

'unts, Intercepted Passes and Fumbles (not kickoffs). Helum of

Recurrence	Aco	IND	VIDUAL	LEADERS	ALCO	A		
BRENTWOOD Visitor	s (Citt			/	Home			
Rushing Att. ANDY OGLES 12 JOE PASLEY 2	Net Yards 28 12		Long 	Rushing CHAD SMITH JAMIE HENRY	Att. 9 (6	Net Yards 49 91	td I I	Long 65 55
· · · · · · · · · · · · · · · · · · ·	<u> </u>				<u> </u>			
Passing AttCompInt. RYAN YOUNG 15-8-0		.TD 2	Sacks	Passing AttCo Kevin Jackson 8-		Yds. 68	TD O	Sacks
Pass Receiving No. BRAD PERNY 5 JOE PAREY 1 CARLOS JOYNER 1	Yards 73 26	TD 0 	Long 26 26	Pass Receiving Russ Wimpley	No. 2	Yards 54	TD 	Long 47
Punting Scott Holmes	No. 2_	Avg. 41.0	Long YS	Punting Russ WIMBLEY		No. İ	Avg. 33.0	Long 33、Ø

Copyright 1984 National Collegiate Athletic Association

	0																				
S	SACK																				
L A L	FR																				
TOT	INT																				
	A	16	r	0	-	1	5	m	0	0	T	0	$\sim$	0		7	0				
	4	4	5	3	9		S	7	Ц	8	3	n	3	γ		n	-				
	OTHER	-																			
)	QB SACKS																				
	FUMBLE RECOVERY																				
	INT.													-							
- - -	ASSISTS	н	. 11		-		11	1/11			11/11	~	11		- 1	1111					
	TACKLES	1 M	III III	11	11 1/11		1111	11 Å	اد		1 1	111	1 1	_	_	11	-				
	NO.	45	14	1 44		Qi	611	÷.	<u> </u>	20	25	1	1 28	73 .	67	50	.66				
5	4		,		·	<b>v</b> 0	~	2	-												
BRENTWOOD ALADEMY	PLAYER	BRIAN BYRD	de druen	CLAR LEHD	Signen MILLER	JAY HENDERSIN	PAGE ROBOLE	Joe Passer	JERE STELOY	CARLOS JOYNER	Amor Ocies	CAREY ALEXANDER	Scort HIDLARS	BILL NJOLTH	Tomar BetHel	נדוען לאוש	burch Brivler			4	

**Defensive Statistics** 


-				-1		1				1	T	_	T							T			
	0	_									-	-	-	-					-	+			
S	SACK		С С															-					
AL	FR									-							(4)	-		_	_	 	
L O	INT									<u>-</u>							((+)) - 1 (+))	1					
H	٩	0	n r	n -	- 1		6	5		8	0	0	-	0	0	0	-	+	_	_		 	
	⊢	8	-   r	υr	x 1	Г	J	v ا	) (	<u>`</u> ۱	0	R	R	_	-	2						 	
	OTHER																						
	QB SACKS			1/2/1	2,																		
Defensive Statistics	FUMBLE RECOVERY										4							-					
sive S	INT.										1 10 10 5 61)			4		-	(inda)						
Defen	ASSISTS			r/11				-	11	1			-	-									
	TACKLES			1111	•		111 111	hi li	11 11	11	H	A		z			11						
	ON	-		ea	74	CL	2	5	0	=	Q	4		2 1	-	81	Şα	12					
			m	-														- 4 (					
	ALCOA	REATEN Gaine Municip	WALTER HENRY	WILLIAM HENDERSON	MARLON HODGE	ShERWOOD FOSTER	SHANNON MITCHELL	JAMIE HENZY	Russ Wimbler	DERERCE FOSTER	LT IN THE	110 CH1	BILLY WILLIAM	Scott BOYD	Jason Hamicton	Mike Long	Scott Live	WILLIAN 130M					

November 4 - December 3, 1988

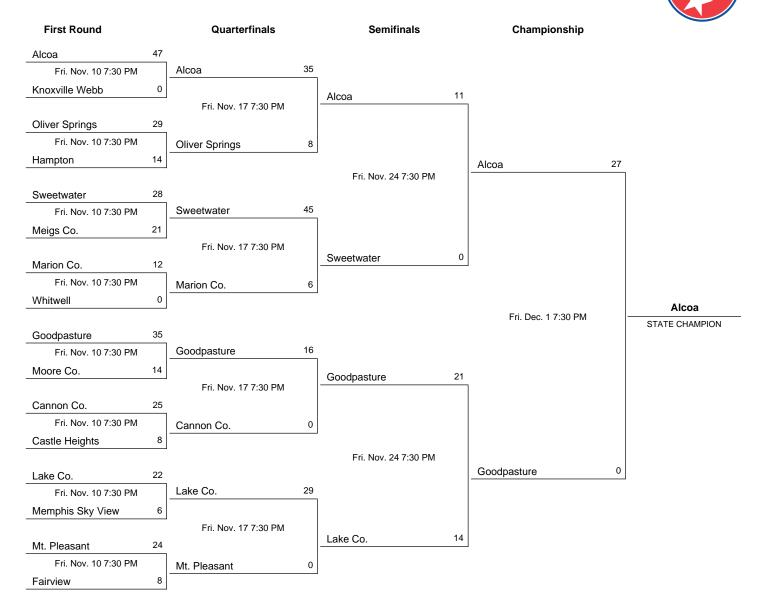




November 16 - December 7, 1979



November 10 - December 1, 1978



November 11 - December 2, 1977

