

Hunters Lane High School Boys' Basketball Nashville, TN



POSTSEASON HISTORY REPORT GENERATED APRIL 27, 2025

# Summary

Championship Record: 1-3 Appearances (3): 2006, 1999, 1992

# **Finals Appearances**


None found.

# Awards

None found.

## 2006 Class AAA State Boys' Basketball Tournament March 15 - March 18, 2006 · Murphy Center - MTSU - Murfreesboro, TN





Official Basketball Box Score Shelbyville vs Hunters Lane 03/16/06 5:15 PM at Murfreesboro, Tenn. (Murphy Center) VISITORS: Shelbyville 33-3

VISITORS: Shelbyville 33-3						
	DT-FG 3-PI	RE	EBOUNDS			
## Player Name FG	G-FGA FG-FG	A FT-FTA OF	F DE TOT	PF TP	Α ΤΟ	BLK S MIN
	1-4 0-2	1-2 0		2 3	1 4	0 1 31
21 Twilley, Dequan * 4	4-6 1-1	5-6 (		4 14	4 6	0 1 17
22 Stewart, Barry * 9	9-21 2-6	5-7 4	459	2 25	33	0 0 32
23 Johnson, Matt * 0	0-0 0-0	0-0 0		4 0	0 0	0 0 12
, 1	2-3 0-0		246	3 4	0 2	0 0 27
, 1	0-0		0 0 0	0 0	0 0	0 0 0+
,	0-0 0-0	0-0 0		0 0	0 0	0 0 0+
	L-1 0-0		0 0 0	0 3	1 2	0 1 16
1,	0-0 0-0		0 0 0	0 0	0 0	0 0 0+
•	$0 - 0 \qquad 0 - 0$		0 0 0	0 0	0 0 0 0	0 0 0+
· _	1-1 $0-0$		000 369	0 2 4 18	0 0 2 0	0 0 2 3 0 23
44 Gross, Chandler 8 TEAM	3-12 0-0		246	4 18	2 0	3 0 23
	6-48 3-9	14-21 11		19 69	11 17	3 3 160
100015	5 10 5 5		1 21 33	1) 0)	±± ± /	5 5 100
TOTAL FG% 1st Half: 12-24 50	0.0% 2nd	Half: 14-24	4 58.3%	Game:	54.2%	DEADB
		Half: 1-2	50.0%	Game:		REBS
F Throw % 1st Half: 5-5 10	)0 % 2nd	Half: 9-16	6 56.3%	Game:	66.7%	3
LIONE TEAM. Huntors Long 29						
HOME TEAM: Hunters Lane 28-6	D DT-FG 3-PI	י סם	EBOUNDS			
-		1/1				
## Plaver Name FC	2-FCA FC-FC	A FT-FTA OF	ה שב השטר	ਹਦਾ ਸ਼ੁਹ		BIK S MIN
<b>∠</b>		A FT-FTA OB				BLK S MIN 0 1 25
12 Jones, Michael * 2	2-4 0-1	5-6 2	2 1 3	4 9	0 2	0 1 25
12 Jones, Michael * 2 14 Crutcher, Jeremiah * 9	2-4 0-1 9-23 1-8	5-6 2 4-5 2	2 1 3 2 3 5	4 9 3 23	0 2 0 5	0 1 25 0 2 32
12 Jones, Michael * 2 14 Crutcher, Jeremiah * 9 20 Yarbrough, Lindal * 1	2-4 0-1	5-6 2 4-5 2 2-5 0	2 1 3	4 9	0 2	0 1 25
12 Jones, Michael * 2 14 Crutcher, Jeremiah * 9 20 Yarbrough, Lindal * 1 34 Henley, Joshua * 7	2-4     0-1       9-23     1-8       1-4     0-1	5-6 2 4-5 2 2-5 0 1-2 2	2 1 3 2 3 5 0 1 1	4 9 3 23 5 4	0 2 0 5 0 3	0 1 25 0 2 32 0 2 28
12 Jones, Michael * 2 14 Crutcher, Jeremiah * 9 20 Yarbrough, Lindal * 1 34 Henley, Joshua * 7 42 Scales, Uryan * 2	2-4     0-1       9-23     1-8       1-4     0-1       7-13     0-1	5-6 2 4-5 2 2-5 0 1-2 2	2 1 3 2 3 5 0 1 1 2 7 9 0 0 0	4 9 3 23 5 4 4 15	0 2 0 5 0 3 0 2	0 1 25 0 2 32 0 2 28 1 1 29
12 Jones, Michael * 2 14 Crutcher, Jeremiah * 9 20 Yarbrough, Lindal * 1 34 Henley, Joshua * 7 42 Scales, Uryan * 2 10 Lippe, Anthony 1	2-4     0-1       9-23     1-8       1-4     0-1       7-13     0-1       2-8     1-3	5-6 2 4-5 2 2-5 0 1-2 2 2-2 0	$\begin{array}{cccccccccccccccccccccccccccccccccccc$	$\begin{array}{ccc} 4 & 9 \\ 3 & 23 \\ 5 & 4 \\ 4 & 15 \\ 4 & 7 \end{array}$	0 2 0 5 0 3 0 2 0 2	$\begin{array}{cccccc} 0 & 1 & 25 \\ 0 & 2 & 32 \\ 0 & 2 & 28 \\ 1 & 1 & 29 \\ 0 & 2 & 31 \end{array}$
12 Jones, Michael *214 Crutcher, Jeremiah *920 Yarbrough, Lindal *134 Henley, Joshua *742 Scales, Uryan *210 Lippe, Anthony130 Donaldson, Casanova.0	2-4       0-1         9-23       1-8         1-4       0-1         7-13       0-1         2-8       1-3         1-1       0-0	$\begin{array}{cccccccccccccccccccccccccccccccccccc$	$\begin{array}{cccccccccccccccccccccccccccccccccccc$	4 9 3 23 5 4 4 15 4 7 0 2 0 0 0 0	0 2 0 5 0 3 0 2 0 2 0 0 2 0 0 0 2 0 0 0	$\begin{array}{cccccccccccccccccccccccccccccccccccc$
12 Jones, Michael *214 Crutcher, Jeremiah *920 Yarbrough, Lindal *134 Henley, Joshua *742 Scales, Uryan *210 Lippe, Anthony130 Donaldson, Casanova.032 Lillard, Byron040 Daniels, Don0	2-4       0-1         9-23       1-8         1-4       0-1         7-13       0-1         2-8       1-3         1-1       0-0         0-2       0-2         0-0       0-0         0-0       0-0	$\begin{array}{cccccccccccccccccccccccccccccccccccc$	$\begin{array}{cccccccccccccccccccccccccccccccccccc$	4 9 3 23 5 4 4 15 4 7 0 2 0 0 0 0 0 0 0 0	0 2 0 5 0 3 0 2 0 2 0 0 2 0 0 0 2 0 0 0 0 0	$\begin{array}{cccccccccccccccccccccccccccccccccccc$
12Jones, Michael *214Crutcher, Jeremiah *920Yarbrough, Lindal *134Henley, Joshua *742Scales, Uryan *210Lippe, Anthony *130Donaldson, Casanova.032Lillard, Byron *040Daniels, Don *052Green, Michael *0	2-4       0-1         9-23       1-8         1-4       0-1         7-13       0-1         2-8       1-3         1-1       0-0         0-2       0-2         0-0       0-0	$\begin{array}{cccccccccccccccccccccccccccccccccccc$	$\begin{array}{cccccccccccccccccccccccccccccccccccc$	4 9 3 23 5 4 4 15 4 7 0 2 0 0 0 0	0 2 0 5 0 3 0 2 0 2 0 0 2 0 0 0 2 0 0 0	$\begin{array}{cccccccccccccccccccccccccccccccccccc$
12Jones, Michael *214Crutcher, Jeremiah *920Yarbrough, Lindal *134Henley, Joshua *742Scales, Uryan *210Lippe, Anthony *130Donaldson, Casanova.032Lillard, Byron *040Daniels, Don *052Green, Michael *0TEAM*********************************	2-4       0-1         9-23       1-8         1-4       0-1         7-13       0-1         2-8       1-3         1-1       0-0         0-2       0-2         0-0       0-0         0-0       0-0         0-0       0-0	$ \begin{array}{cccccccccccccccccccccccccccccccccccc$	$\begin{array}{cccccccccccccccccccccccccccccccccccc$	4 9 3 23 5 4 4 15 4 7 0 2 0 0 0 0 0 0 0 0 0 0 0 0	0 2 0 5 0 2 0 2 0 0 2 0 0 0 2 0 0 0 0 0 0 0	$\begin{array}{cccccccccccccccccccccccccccccccccccc$
12 Jones, Michael *214 Crutcher, Jeremiah *920 Yarbrough, Lindal *134 Henley, Joshua *742 Scales, Uryan *210 Lippe, Anthony130 Donaldson, Casanova.032 Lillard, Byron040 Daniels, Don052 Green, Michael0TEAM0	$\begin{array}{cccccccccccccccccccccccccccccccccccc$	$ \begin{array}{cccccccccccccccccccccccccccccccccccc$	$\begin{array}{cccccccccccccccccccccccccccccccccccc$	4 9 3 23 5 4 4 15 4 7 0 2 0 0 0 0 0 0 0 0	0 2 0 5 0 3 0 2 0 2 0 0 2 0 0 0 2 0 0 0 0 0	$\begin{array}{cccccccccccccccccccccccccccccccccccc$
12Jones, Michael *214Crutcher, Jeremiah *920Yarbrough, Lindal *134Henley, Joshua *742Scales, Uryan *210Lippe, Anthony *130Donaldson, Casanova.032Lillard, Byron *040Daniels, Don *052Green, Michael *0TeAM	$\begin{array}{cccccccccccccccccccccccccccccccccccc$	$ \begin{array}{cccccccccccccccccccccccccccccccccccc$	$\begin{array}{cccccccccccccccccccccccccccccccccccc$	4 9 3 23 5 4 4 15 4 7 0 2 0 0 0 0 0 0 0 0 0 0 20 60	0 2 0 5 0 2 0 2 0 0 2 0 0 0 2 0 0 0 0 0 0 0 2 14	$\begin{array}{cccccccccccccccccccccccccccccccccccc$
12 Jones, Michael *214 Crutcher, Jeremiah *920 Yarbrough, Lindal *134 Henley, Joshua *742 Scales, Uryan *210 Lippe, Anthony *130 Donaldson, Casanova.032 Lillard, Byron 0040 Daniels, Don 0052 Green, Michael 00Totals 2222	2-4       0-1         9-23       1-8         1-4       0-1         7-13       0-1         2-8       1-3         1-1       0-0         0-2       0-2         0-0       0-0         0-0       0-0         0-0       0-0         2-55       2-16         6.4%       2nd	5-6 2 4-5 2 2-5 0 1-2 2 2-2 0 0-0 0 0 0	$\begin{array}{cccccccccccccccccccccccccccccccccccc$	4 9 3 23 5 4 4 15 4 7 0 2 0 0 0 0 0 0 0 0 0 0 20 60 Game:	0 2 0 5 0 3 0 2 0 2 0 0 2 0 0 0 2 0 0 0 0 0 2 14 40.0%	0 1 25 0 2 32 0 2 28 1 1 29 0 2 31 0 0 4 0 0 11 0 0 0+ 0 0 0+ 1 8 160 DEADB
12 Jones, Michael *214 Crutcher, Jeremiah *920 Yarbrough, Lindal *134 Henley, Joshua *742 Scales, Uryan *210 Lippe, Anthony130 Donaldson, Casanova.032 Lillard, Byron040 Daniels, Don052 Green, Michael052 Green, Michael22TOTAL FG% 1st Half:8-223-Pt. FG% 1st Half:2-728	2-4       0-1         9-23       1-8         1-4       0-1         7-13       0-1         2-8       1-3         1-1       0-0         0-2       0-2         0-0       0-0         0-0       0-0         0-0       0-0         2-55       2-16         5.4%       2nd         3.6%       2nd	5-6 2 4-5 2 2-5 0 1-2 2 2-2 0 0-0 0 00000000	$\begin{array}{cccccccccccccccccccccccccccccccccccc$	4 9 3 23 5 4 4 15 4 7 0 2 0 0 0 0 0 0 0 0 0 0 20 60 Game: Game:	0 2 0 5 0 2 0 2 0 0 2 0 0 0 2 0 0 0 0 0 2 14 40.0% 12.5%	0 1 25 0 2 32 0 2 28 1 1 29 0 2 31 0 0 4 0 0 11 0 0 0+ 0 0 0+ 1 8 160 DEADB REBS
12 Jones, Michael *214 Crutcher, Jeremiah *920 Yarbrough, Lindal *134 Henley, Joshua *742 Scales, Uryan *210 Lippe, Anthony *130 Donaldson, Casanova.032 Lillard, Byron 0040 Daniels, Don 0052 Green, Michael 00Totals 2222	2-4       0-1         9-23       1-8         1-4       0-1         7-13       0-1         2-8       1-3         1-1       0-0         0-2       0-2         0-0       0-0         0-0       0-0         0-0       0-0         2-55       2-16         5.4%       2nd         3.6%       2nd	5-6 2 4-5 2 2-5 0 1-2 2 2-2 0 0-0 0 0 0	$\begin{array}{cccccccccccccccccccccccccccccccccccc$	4 9 3 23 5 4 4 15 4 7 0 2 0 0 0 0 0 0 0 0 0 0 20 60 Game:	0 2 0 5 0 2 0 2 0 0 2 0 0 0 2 0 0 0 0 0 2 14 40.0% 12.5%	0 1 25 0 2 32 0 2 28 1 1 29 0 2 31 0 0 4 0 0 11 0 0 0+ 0 0 0+ 1 8 160 DEADB
12 Jones, Michael * 2         14 Crutcher, Jeremiah * 9         20 Yarbrough, Lindal * 1         34 Henley, Joshua * 7         42 Scales, Uryan * 2         10 Lippe, Anthony 1         30 Donaldson, Casanova.         32 Lillard, Byron 0         32 Green, Michael 0         52 Green, Michael 22         TOTAL FG% 1st Half: 8-22 36         3-Pt. FG% 1st Half: 2-7 28         F Throw % 1st Half: 9-11 81	2-4       0-1         9-23       1-8         1-4       0-1         7-13       0-1         2-8       1-3         1-1       0-0         0-2       0-2         0-0       0-0         0-0       0-0         0-0       0-0         2-55       2-16         6.4%       2nd         1.8%       2nd	5-6 2 4-5 2 2-5 0 1-2 2 2-2 0 0-0 0 0	$\begin{array}{cccccccccccccccccccccccccccccccccccc$	4 9 3 23 5 4 4 15 4 7 0 2 0 0 0 0 0 0 0 0 0 0 20 60 Game: Game:	0 2 0 5 0 2 0 2 0 0 2 0 0 0 2 0 0 0 0 0 2 14 40.0% 12.5%	0 1 25 0 2 32 0 2 28 1 1 29 0 2 31 0 0 4 0 0 11 0 0 0+ 0 0 0+ 1 8 160 DEADB REBS
<pre>12 Jones, Michael * 2 14 Crutcher, Jeremiah * 9 20 Yarbrough, Lindal * 1 34 Henley, Joshua * 7 42 Scales, Uryan * 2 10 Lippe, Anthony * 1 30 Donaldson, Casanova. 0 32 Lillard, Byron 0 40 Daniels, Don 0 52 Green, Michael 0 52 Green, Michael 22 TOTAL FG% 1st Half: 8-22 36 3-Pt. FG% 1st Half: 2-7 28 F Throw % 1st Half: 9-11 81 Officials: James Blevins, Ph</pre>	2-4       0-1         9-23       1-8         1-4       0-1         7-13       0-1         2-8       1-3         1-1       0-0         0-2       0-2         0-0       0-0         0-0       0-0         0-0       0-0         2-55       2-16         6.4%       2nd         1.8%       2nd         1.8%       2nd         1.11       Hest	5-6 2 4-5 2 2-5 0 1-2 2 2-2 0 0-0 0 0 0	$\begin{array}{cccccccccccccccccccccccccccccccccccc$	4 9 3 23 5 4 4 15 4 7 0 2 0 0 0 0 0 0 0 0 0 0 20 60 Game: Game:	0 2 0 5 0 2 0 2 0 0 2 0 0 0 2 0 0 0 0 0 2 14 40.0% 12.5%	0 1 25 0 2 32 0 2 28 1 1 29 0 2 31 0 0 4 0 0 11 0 0 0+ 0 0 0+ 1 8 160 DEADB REBS
12 Jones, Michael * 2         14 Crutcher, Jeremiah * 9         20 Yarbrough, Lindal * 1         34 Henley, Joshua * 7         42 Scales, Uryan * 2         10 Lippe, Anthony 1         30 Donaldson, Casanova.         32 Lillard, Byron 0         32 Green, Michael 0         52 Green, Michael 22         TOTAL FG% 1st Half: 8-22 36         3-Pt. FG% 1st Half: 2-7 28         F Throw % 1st Half: 9-11 81	2-4       0-1         9-23       1-8         1-4       0-1         7-13       0-1         2-8       1-3         1-1       0-0         0-2       0-2         0-0       0-0         0-0       0-0         0-0       0-0         2-55       2-16         6.4%       2nd         1.8%       2nd         1.8%       2nd         1.11       Hest	5-6 2 4-5 2 2-5 0 1-2 2 2-2 0 0-0 0 0 0	$\begin{array}{cccccccccccccccccccccccccccccccccccc$	4 9 3 23 5 4 4 15 4 7 0 2 0 0 0 0 0 0 0 0 0 0 20 60 Game: Game:	0 2 0 5 0 2 0 2 0 0 2 0 0 0 2 0 0 0 0 0 2 14 40.0% 12.5%	0 1 25 0 2 32 0 2 28 1 1 29 0 2 31 0 0 4 0 0 11 0 0 0+ 0 0 0+ 1 8 160 DEADB REBS

necendance.						
Score by Periods	1st	2nd	3rd	4th	Τc	otal
Shelbyville	18	13	18	20	-	69
Hunters Lane	6	21	11	22	-	60

Play-by-Play Shelbyville vs Hunters Lane 03/16/06 5:15 PM at Murfreesboro, Tenn. (Murphy Center)

1st PERIOD Play-by-Play (Page 1) א רידוח י

1st PERIOD Play-by-Play (Page 1) HOME TEAM: Hunters Lane	TIME	SCORE	MAR	VISITORS: Shelbyville
	07:38			FOUL by Twilley, Dequan
	07:38			TURNOVR by Twilley, Dequan
TURNOVR by Henley, Joshua	07:16		11.0	COOL TIMPER has Dealerd Dabha
	06:50 06:50	0-2	V Z	GOOD! JUMPER by Rowland, Robby ASSIST by Twilley, Dequan
TURNOVR by Yarbrough, Lindal	06:36			ASSISI Dy IWIILEY, Dequan
IOKNOVK by Tarbrough, Lindar	06:15		V 5	GOOD! 3 PTR by Stewart, Barry
TURNOVR by Jones, Michael	06:04	0 0	v 5	GOOD. S TIK BY SECWARE, Barry
	06:03			STEAL by Ragland, Demario
	05:54	0-7		GOOD! JUMPER by Stewart, Barry
FOUL by Scales, Uryan	05:54			
TIMEOUT 30sec	05:54			
	05:54	0-8	V 8	GOOD! FT SHOT by Stewart, Barry
TURNOVR by Crutcher, Jeremiah	05:50			
	05:49			STEAL by Twilley, Dequan
	05:47	0-10	V 10	GOOD! LAYUP by Twilley, Dequan [FB/PNT]
MISSED 3 PTR by Scales, Uryan	05:35			
REBOUND (OFF) by Crutcher, Jeremiah	05:35			
TURNOVR by Crutcher, Jeremiah	05:30 05:17			TURNOVR by Twilley, Dequan
STEAL by Crutcher, Jeremiah	05:16			TORNOVR Dy IWIIIey, Dequan
MISSED JUMPER by Crutcher, Jeremiah	05:10			REBOUND (DEF) by Twilley, Dequan
REBOUND (DEF) by Henley, Joshua	05:05			MISSED 3 PTR by Ragland, Demario
MISSED JUMPER by Scales, Uryan	04:50			REBOUND (DEF) by Johnson, Matt
REBOUND (DEF) by Henley, Joshua	04:40			MISSED JUMPER by Stewart, Barry
GOOD! 3 PTR by Crutcher, Jeremiah	04:29		V 7	
REBOUND (DEF) by Henley, Joshua	03:53			MISSED 3 PTR by Ragland, Demario
	03:51			FOUL by Rowland, Robby
MISSED FT SHOT by Yarbrough, Lindal	03:37			FOUL by Rowland, Robby
REBOUND (OFF) by (DEADBALL)	03:37			
GOOD! FT SHOT by Yarbrough, Lindal	03:37	4-10	V 6	
SUB IN : Gross, Chandler	03:37			
SUB OUT: Johnson, Matt	03:37	4 1 0	0	
	03:20 03:20		V 8	GOOD! LAYUP by Stewart, Barry [PNT]
TURNOVR by Crutcher, Jeremiah	03:20			ASSIST by Gross, Chandler
TORMOVR By Clutcher, belemian	02:59			MISSED JUMPER by Gross, Chandler
	02:59			REBOUND (OFF) by Gross, Chandler
	02:55		V 10	GOOD! JUMPER by Gross, Chandler [PNT]
TURNOVR by Jones, Michael	02:47			1, 1, 1, 1, 1, 1, 1, 1, 1, 1, 1, 1, 1, 1
FOUL by Yarbrough, Lindal	02:34			
SUB IN : Johnson, Matt	02:34			
SUB OUT: Rowland, Robby	02:34			
	02:29			MISSED JUMPER by Gross, Chandler
	02:29			REBOUND (OFF) by Stewart, Barry
FOUL by Henley, Joshua	02:26			
STEAL by Scales, Uryan	02:24			TURNOVR by Ragland, Demario
	02:23			FOUL by Twilley, Dequan
MISSED JUMPER by Jones, Michael	02:13			
REBOUND (OFF) by Jones, Michael GOOD! FT SHOT by Jones, Michael	02:13 02:09	5 1 /	17 0	FOUL by Johnson, Matt
GOOD! FT SHOT by Jones, Michael	02:09		V 9 V 8	FOOL by Johnson, Matt
REBOUND (DEF) by Crutcher, Jeremiah	01:54	0 11	vo	MISSED JUMPER by Gross, Chandler
TURNOVR by Scales, Uryan	01:47			
	01:32	6-16	V 10	GOOD! JUMPER by Gross, Chandler
	01:32			ASSIST by Twilley, Dequan
MISSED JUMPER by Henley, Joshua	01:02			REBOUND (DEF) by (TEAM)
FOUL by Jones, Michael	00:49	6-17	V 11	GOOD! FT SHOT by Twilley, Dequan
	00:49	6-18	V 12	GOOD! FT SHOT by Twilley, Dequan
SUB IN : Twilley, Deonta	00:49			
SUB OUT: Twilley, Dequan	00:49			
MISSED 3 PTR by Crutcher, Jeremiah	00:41			
REBOUND (OFF) by Crutcher, Jeremiah	00:41			
MISSED JUMPER by Scales, Uryan	00:31			REBOUND (DEF) by Gross, Chandler

2nd PERIOD Play-by-Play (Page 1)				
HOME TEAM: Hunters Lane	TIME	SCORE	MAR	VISITORS: Shelbyville
SUB IN : Gross, Chandler	08:00			
SUB OUT: Rowland, Robby	08:00			
FOUL by Henley, Joshua	07:54			
TURNOVR by Henley, Joshua	07:54			
	07:28			TURNOVR by Stewart, Barry
	07:28			SUB IN : Donaldson, Casanova
	07:28			SUB OUT: Henley, Joshua
GOOD! JUMPER by Crutcher, Jeremiah	07:15		V 10	
ASSIST by Donaldson, Casanova	07:15			
CUID IN . Deberteen Teru	07:13 07:13			TIMEOUT 30sec
SUB IN : Robertson, Tory SUB OUT: Gross, Chandler	07:13			
Sob ool. Gloss, chandler	07:06		V 12	GOOD! JUMPER by Robertson, Tory
				ASSIST by Twilley, Dequan
GOOD! 3 PTR by Scales, Uryan		11-20		
ASSIST by Donaldson, Casanova	06:53			
REBOUND (DEF) by Jones, Michael	06:43			MISSED JUMPER by Twilley, Dequan
	06:40			FOUL by Twilley, Dequan
SUB IN : Twilley, Deonta	06:40			
SUB OUT: Twilley, Dequan	06:40			
GOOD! FT SHOT by Scales, Uryan				FOUL by Johnson, Matt
GOOD! FT SHOT by Scales, Uryan		13-20	V 7	
	06:14			MISSED 3 PTR by Stewart, Barry REBOUND (OFF) by (TEAM)
SUB IN : Rowland, Robby	06:14			REBOUND (OFF) Dy (IEAM)
SUB OUT: Robertson, Tory	06:11			
Sob ool. Robertson, lory	05:56			TURNOVR by Ragland, Demario
STEAL by Yarbrough, Lindal	05:55			Torato (III 27 Tragitana, Domarito
MISSED 3 PTR by Crutcher, Jeremiah	05:47			REBOUND (DEF) by (TEAM)
- · ·	05:30	13-22		GOOD! LAYUP by Twilley, Deonta [PNT]
GOOD! FT SHOT by Crutcher, Jeremiah				FOUL by Johnson, Matt
GOOD! FT SHOT by Crutcher, Jeremiah	05:09	15-22	V 7	
SUB IN : Robertson, Tory	05:09			
SUB OUT: Johnson, Matt	05:09			
	04:51			MISSED 3 PTR by Stewart, Barry
	04:51			REBOUND (OFF) by Rowland, Robby
	04:36 04:36			FOUL by Stewart, Barry
	04:36			TURNOVR by Stewart, Barry SUB IN : Henley, Joshua
	04:36			SUB OUT: Donaldson, Casanova
GOOD! JUMPER by Crutcher, Jeremiah [PNT]		17-22	V 5	ood oor. Donarabon, oabanova
MISSED FT SHOT by Crutcher, Jeremiah	04:30			FOUL by Rowland, Robby
REBOUND (OFF) by (TEAM)	04:30			
SUB IN : Gross, Chandler	04:27			
SUB OUT: Robertson, Tory	04:27			
MISSED JUMPER by Henley, Joshua	04:25			REBOUND (DEF) by Rowland, Robby
			V 7	GOOD! JUMPER by Ragland, Demario [PNT]
MISSED JUMPER by Yarbrough, Lindal	03:55			REBOUND (DEF) by Rowland, Robby
	03:48			MISSED JUMPER by Stewart, Barry
FOUL by Jones, Michael	03:48		T7 0	REBOUND (OFF) by Stewart, Barry GOOD! FT SHOT by Stewart, Barry
FOOL by Jones, Michael				GOOD! FI SHOT by Stewart, Barry GOOD! FT SHOT by Stewart, Barry
GOOD! JUMPER by Henley, Joshua		19-26		GOOD. IT SHOT BY BEEWATE, Barry
				GOOD! JUMPER by Stewart, Barry
MISSED 3 PTR by Henley, Joshua	02:47			······································
REBOUND (OFF) by (TEAM)	02:47			
MISSED JUMPER by Henley, Joshua	02:42			BLOCK by Gross, Chandler
REBOUND (OFF) by (TEAM)	02:41			
MISSED 3 PTR by Crutcher, Jeremiah	02:37			REBOUND (DEF) by Rowland, Robby
				GOOD! 3 PTR by Stewart, Barry
GOOD! FT SHOT by Jones, Michael				FOUL by Ragland, Demario
GOOD! FT SHOT by Jones, Michael		21-31	v 10	
REBOUND (DEF) by Henley, Joshua GOOD! JUMPER by Jones, Michael	01:37	23-31	ζ <i>τ</i> Ω	MISSED JUMPER by Stewart, Barry
STEAL by Crutcher, Jeremiah	01:28		V Ö	TURNOVR by Twilley, Deonta
MISSED JUMPER by Henley, Joshua	01:13			BLOCK by Gross, Chandler
REBOUND (OFF) by (TEAM)	01:04			, eller, onanalor
GOOD! JUMPER by Henley, Joshua		25-31	V 6	
	00:56			TURNOVR by Rowland, Robby
	00:56			TIMEOUT 30sec
GOOD! JUMPER by Henley, Joshua		27-31	V 4	
REBOUND (DEF) by (TEAM)	00:03			MISSED 3 PTR by Stewart, Barry

3rd PERIOD Play-by-Play (Page 1) HOME TEAM: Hunters Lane			MAR	VISITORS: Shelbyville
GOOD! JUMPER by Scales, Uryan		29-31		
GOOD! JUMPER by Scales, Uryan				GOOD! JUMPER by Twilley, Dequan
GOOD! JUMPER by Yarbrough, Lindal		31-33		GOOD. COMPLEX By IWITTEY, Dequal
MISSED FT SHOT by Yarbrough, Lindal	07:21			FOUL by Johnson, Matt
				REBOUND (DEF) by Stewart, Barry
			V 5	GOOD! 3 PTR by Twilley, Dequan
MISSED 3 PTR by Crutcher, Jeremiah	06:59			REBOUND (DEF) by Stewart, Barry
GOOD! JUMPER by Henley, Joshua		31-38 33-38		GOOD! JUMPER by Stewart, Barry
GOOD! JUMPER BY HEILEY, JUSHua	06:09		v J	MISSED JUMPER by Stewart, Barry
	06:09			REBOUND (OFF) by Stewart, Barry
	06:06			MISSED JUMPER by Stewart, Barry
	06:06			REBOUND (OFF) by (TEAM)
SUB IN : Gross, Chandler	06:05			
SUB OUT: Johnson, Matt	06:05			
STEAL by Yarbrough, Lindal	05:56 05:55			TURNOVR by Twilley, Dequan
MISSED JUMPER by Crutcher, Jeremiah	05:50			BLOCK by Gross, Chandler
REBOUND (OFF) by (TEAM)	05:50			
	05:50			SUB IN : Donaldson, Casanova
	05:50			SUB OUT: Yarbrough, Lindal
MISSED JUMPER by Crutcher, Jeremiah	05:47			REBOUND (DEF) by Stewart, Barry
			V 7	GOOD! DUNK by Stewart, Barry [PNT]
MISSED 3 PTR by Jones, Michael TIMEOUT TEAM	05:29 05:28			REBOUND (DEF) by (TEAM)
IIMEOUI IEAM	05:28			SUB IN : Yarbrough, Lindal
	05:28			SUB OUT: Donaldson, Casanova
FOUL by Jones, Michael	05:19			
	05:18			TURNOVR by Twilley, Dequan
STEAL by Henley, Joshua	05 <b>:</b> 17			
MISSED JUMPER by Crutcher, Jeremiah	05:02		0	REBOUND (DEF) by Gross, Chandler
	04:46 04:42		V 9	GOOD! JUMPER by Rowland, Robby ASSIST by Stewart, Barry
MISSED 3 PTR by Crutcher, Jeremiah	04:42			REBOUND (DEF) by Twilley, Dequan
FOUL by Jones, Michael	04:11			REBOORD (DEL) by Intilley, bequan
<u> </u>	04:11			SUB IN : Donaldson, Casanova
	04:11			SUB OUT: Jones, Michael
FOUL by Yarbrough, Lindal	04:07			MISSED FT SHOT by Gross, Chandler
		22.42		REBOUND (OFF) by (DEADBALL)
MISSED JUMPER by Henley, Joshua	04:07	33-43	V 10	GOOD! FT SHOT by Gross, Chandler
REBOUND (OFF) by (TEAM)	04:00			
FOUL by Yarbrough, Lindal	03:56			
TURNOVR by Yarbrough, Lindal	03:56			
	03:44			FOUL by Twilley, Dequan
	03:44			TURNOVR by Twilley, Dequan
TURNOVR by Yarbrough, Lindal SUB IN : Twilley, Deonta	03:36 03:36			
SUB OUT: Twilley, Decuta	03:30			
bob ool. Iwilley, bequan	03:21			TURNOVR by Stewart, Barry
MISSED JUMPER by Crutcher, Jeremiah	03:09			- ·
REBOUND (OFF) by Henley, Joshua	03:09			
GOOD! JUMPER by Henley, Joshua	03:06	35-43	V 8	
	02:53			FOUL by Ragland, Demario
MISSED 3 PTR by Donaldson, Casanova	02:53 02:37			TURNOVR by Ragland, Demario REBOUND (DEF) by Stewart, Barry
MISSED 5 TIK by Donatuson, Casanova	02:30		V 10	GOOD! JUMPER by Gross, Chandler
	02:30			ASSIST by Stewart, Barry
MISSED 3 PTR by Scales, Uryan	02:24			REBOUND (DEF) by Gross, Chandler
	02:02			SUB IN : Lippe, Anthony
	02:02			SUB OUT: Scales, Uryan
	01:54 01:54			MISSED JUMPER by Ragland, Demario REBOUND (OFF) by Rowland, Robby
	01:54			MISSED JUMPER by Rowland, Robby
	01:50			REBOUND (OFF) by Gross, Chandler
	01:47		V 12	GOOD! JUMPER by Gross, Chandler
MISSED FT SHOT by Yarbrough, Lindal	01:29			FOUL by Gross, Chandler
REBOUND (OFF) by (DEADBALL)	01:29	0.6		
GOOD! FT SHOT by Yarbrough, Lindal		36-47	V 11	
	01:29 01:29			SUB IN : Scales, Uryan SUB OUT: Lippe, Anthony
FOUL by Yarbrough, Lindal	01:29			Ser out. http://menoliy
	01:21			SUB IN : Lippe, Anthony

01:21SUB OUT: Yarbrough, Lindal01:0736-49V 13 GOOD! JUMPER by Gross, Chandler01:07ASSIST by Twilley, Deonta01:0038-49V 1100:04MISSED 3 PTR by Stewart, Barry00:00REBOUND (DEF) by (TEAM)

GOOD! LAYUP by Crutcher, Jeremiah [PNT] REBOUND (DEF) by Donaldson, Casanova MISSED 3 PTR by Donaldson, Casanova

Shelbyville 49, Hunters Lane 38

4th PERIOD Play-by-Play (Page 1) HOME TEAM: Hunters Lane	TIME	SCORE	MAR	VISITORS: Shelbyville
SUB IN : Gross, Chandler	08:00			SUB IN : Donaldson, Casanova
SUB IN : Twilley, Deonta	08:00			SUB IN : Lippe, Anthony
SUB OUT: Johnson, Matt	08:00			SUB OUT: Yarbrough, Lindal
SUB OUT: Twilley, Dequan	08:00			SUB OUT: Jones, Michael
MISSED JUMPER by Crutcher, Jeremiah	07:51			REBOUND (DEF) by Gross, Chandler
REBOUND (DEF) by Crutcher, Jeremiah	07:32			MISSED JUMPER by Stewart, Barry
TURNOVR by Crutcher, Jeremiah	07:23			
	07:22			STEAL by Twilley, Deonta
FOUL by Crutcher, Jeremiah	07:22			
	06:57 06:57	38-51	V 13	3 GOOD! JUMPER by Stewart, Barry ASSIST by Ragland, Demario
TURNOVR by Scales, Uryan	06:48			
	06:35	38-53	V 1	5 GOOD! JUMPER by Gross, Chandler
	06:35	40 50	** 1	ASSIST by Stewart, Barry
GOOD! JUMPER by Henley, Joshua [PNT] TIMEOUT 30sec	06:22 06:20	40-53	V I.	3
TIMEOUI SUSEC	06:20			SUB IN : Yarbrough, Lindal
	06:20			SUB IN : Jones, Michael
	06:20			SUB OUT: Donaldson, Casanova
	06:20			SUB OUT: Lippe, Anthony
	06:16			TURNOVR by Rowland, Robby
STEAL by Jones, Michael	06:15			
MISSED JUMPER by Scales, Uryan	06:08			
REBOUND (OFF) by Henley, Joshua	06:08			
GOOD! JUMPER by Henley, Joshua	06:05	42-53	V 11	1
FOUL by Crutcher, Jeremiah	06:02	42-54	V 12	2 GOOD! FT SHOT by Twilley, Deonta
	06:02			MISSED FT SHOT by Twilley, Deonta
	06:02			REBOUND (OFF) by Gross, Chandler
	05:58	42-56	V 14	4 GOOD! JUMPER by Gross, Chandler
FOUL by Crutcher, Jeremiah	05:48			
TURNOVR by Crutcher, Jeremiah	05:48			
SUB IN : Twilley, Dequan	05:48 05:48			
SUB OUT: Twilley, Deonta		12-58	V 1	6 GOOD! JUMPER by Gross, Chandler
	05:36	42-30	V I	ASSIST by Twilley, Dequan
GOOD! FT SHOT by Crutcher, Jeremiah	05:24	43-58	V 1	5 FOUL by Stewart, Barry
GOOD! FT SHOT by Crutcher, Jeremiah	05:24			
REBOUND (DEF) by Henley, Joshua	05:08			MISSED JUMPER by Twilley, Dequan
GOOD! LAYUP by Crutcher, Jeremiah [PNT]	04:59	46-58	V 12	2
REBOUND (DEF) by Yarbrough, Lindal	04:48			MISSED JUMPER by Stewart, Barry
	04:48			FOUL by Gross, Chandler
	04:48			TIMEOUT TEAM
GOOD! LAYUP by Crutcher, Jeremiah [PNT]		48-58	V 10	)
	04:11			TURNOVR by Twilley, Dequan
GOOD! JUMPER by Crutcher, Jeremiah		50-58	V 8	
BLOCK by Henley, Joshua	03:33 03:32			MISSED JUMPER by Gross, Chandler
REBOUND (DEF) by Crutcher, Jeremiah MISSED 3 PTR by Crutcher, Jeremiah	03:32			REBOUND (DEF) by Ragland, Demario
MISSED 5 PIR by Cluccher, Jeremian			V 10	) GOOD! LAYUP by Twilley, Dequan [PNT]
GOOD! JUMPER by Crutcher, Jeremiah	02:35			GOOD: INTOL DY INITIEY, Dequain [INI]
FOUL by Henley, Joshua	02:29	02 00	• 0	MISSED FT SHOT by Twilley, Dequan
2002 x1 101101, 000100	02:29			REBOUND (OFF) by (DEADBALL)
		52-61	V 9	GOOD! FT SHOT by Twilley, Dequan
SUB IN : Twilley, Deonta	02:29			
SUB OUT: Ragland, Demario	02:29			
MISSED 3 PTR by Crutcher, Jeremiah	02:21			
REBOUND (OFF) by Jones, Michael	02:21			
MISSED FT SHOT by Jones, Michael	02:17			FOUL by Gross, Chandler
REBOUND (OFF) by (DEADBALL)	02:17	F 2 6 7		
GOOD! FT SHOT by Jones, Michael	02:17 02:17	53-61	v 8	
	02:17			SUB IN : Donaldson, Casanova SUB OUT: Jones, Michael
	02:17			TIMEOUT TEAM
	01.00			

MICCED 2 DWD by Verbrough Linds	01:48TURNOVR by Twilley, Deonta01:48SUB IN : Jones, Michael01:48SUB OUT: Donaldson, Casanova01:40DEDOUND (DEE) by Create Deprese
MISSED 3 PTR by Yarbrough, Lindal FOUL by Scales, Uryan	01:40REBOUND (DEF) by Stewart, Barry01:36MISSED FT SHOT by Stewart, Barry01:36REBOUND (OFF) by (DEADBALL)
SUB IN : Ragland, Demario SUB OUT: Twilley, Deonta	01:36 53-62 V 9 GOOD! FT SHOT by Stewart, Barry 01:36 01:36
GOOD! JUMPER by Jones, Michael TIMEOUT TEAM	01:36 01:28 55-62 V 7 01:27
	01:27SUB IN : Donaldson, Casanova01:27SUB OUT: Jones, Michael01:21TURNOVR by Ragland, Demario
STEAL by Scales, Uryan MISSED LAYUP by Yarbrough, Lindal	01:20 01:17 REBOUND (DEF) by Ragland, Demario
FOUL by Scales, Uryan REBOUND (DEF) by Henley, Joshua	01:1455-63V 8GOOD! FT SHOT by Ragland, Demario01:14MISSED FT SHOT by Ragland, Demario01:14SUB IN : Jones, Michael01:14SUB OUT: Donaldson, Casanova
GOOD! FT SHOT by Henley, Joshua	01:14 SUB OUT: Donardson, Casanova 01:13 56-63 V 7 FOUL by Gross, Chandler
MISSED FT SHOT by Henley, Joshua	01:13 REBOUND (DEF) by Rowland, Robby
SUB IN : Twilley, Deonta SUB OUT: Ragland, Demario	01:13 SUB IN : Donaldson, Casanova
SUB UUI: Ragiand, Demario	01:13 SUB OUT: Jones, Michael 00:56 56-65 V 9 GOOD! JUMPER by Stewart, Barry
	00:56 ASSIST by Gross, Chandler
MISSED LAYUP by Scales, Uryan	00:46 REBOUND (DEF) by Gross, Chandler
FOUL by Scales, Uryan	00:41 56-66 V 10 GOOD! FT SHOT by Twilley, Dequan
	00:41 56-67 V 11 GOOD! FT SHOT by Twilley, Dequan
SUB IN : Ragland, Demario	00:41 SUB IN : Jones, Michael
SUB OUT: Twilley, Deonta	00:41 SUB OUT: Donaldson, Casanova
GOOD! LAYUP by Crutcher, Jeremiah [PNT] TIMEOUT TEAM	00:36 58-67 V 9 00:35
	00:35 SUB IN : Donaldson, Casanova
	00:35 SUB OUT: Jones, Michael
FOUL by Yarbrough, Lindal	00:31 58-68 V 10 GOOD! FT SHOT by Stewart, Barry
	00:31 MISSED FT SHOT by Stewart, Barry
	00:31 REBOUND (OFF) by Stewart, Barry
	00:31 SUB IN : Jones, Michael
REBOUND (DEF) by Henley, Joshua	00:31 SUB OUT: Yarbrough, Lindal 00:28 MISSED JUMPER by Stewart, Barry
MISSED LAYUP by Crutcher, Jeremiah	00:20 MISSED JOMPER by Stewart, Barry 00:21 REBOUND (DEF) by Gross, Chandler
FOUL by Henley, Joshua	00:19 58-69 V 11 GOOD! FT SHOT by Gross, Chandler
REBOUND (DEF) by Daniels, Don	00:19 MISSED FT SHOT by Gross, Chandler
SUB IN : France, Michael	00:19 SUB IN : Lillard, Byron
SUB IN : Ransom, Stephon	00:19 SUB IN : Daniels, Don
SUB IN : Haile, Jullian	00:19 SUB IN : Green, Michael
SUB IN : Cooper, Jordan	00:19 SUB IN : Lippe, Anthony
SUB OUT: Twilley, Dequan	00:19 SUB OUT: Henley, Joshua
SUB OUT: Rowland, Robby SUB OUT: Stewart, Barry	00:19 SUB OUT: Scales, Uryan 00:19 SUB OUT: Crutcher, Jeremiah
SUB OUT: Ragland, Demario	00:19 SUB OUT: Jones, Michael
GOOD! LAYUP by Lippe, Anthony [PNT]	00:12 60-69 V 9

Shelbyville 69, Hunters Lane 60

Official Basketball Box Score -- 1st Half Shelbyville vs Hunters Lane 03/16/06 5:15 PM at Murfreesboro, Tenn. (Murphy Center) \_\_\_\_\_ VISITORS: Shelbyville 33-3 TOT-FG 3-PT REBOUNDS ## Player Name FG-FGA FG-FGA FT-FTA OF DE TOT PF TP A TO BLK S MIN 20 Ragland, Demario.... \* 1-3 0-2 0-0 0 0 1 2 0 2 0 1 16 

 20
 Ragland, Demario.... \*
 1-3
 0-2
 0-0
 0
 0
 1
 2
 0
 2
 0
 1
 16

 21
 Twilley, Dequan..... \*
 1-2
 0-0
 2-2
 0
 1
 1
 3
 4
 3
 2
 0
 1
 8

 22
 Stewart, Barry..... \*
 5-11
 2-5
 3-3
 2
 0
 2
 1
 15
 0
 2
 0
 16

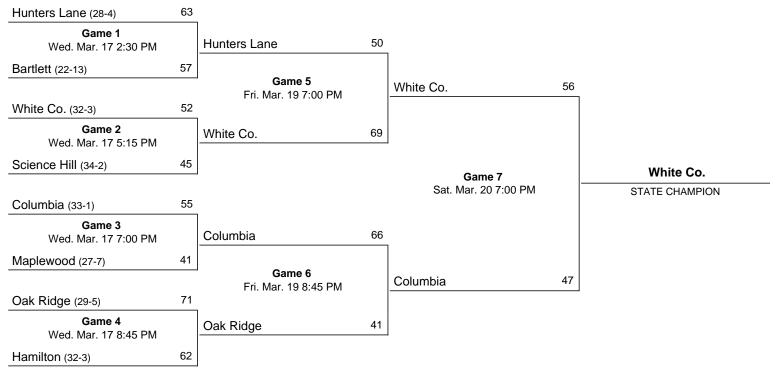
 23
 Johnson, Matt...... \*
 0-0
 0-0
 0-0
 0
 1
 1
 3
 0
 0
 0
 0
 10

 33
 Rowland, Robby...... \*
 1-1
 0-0
 0-0
 1
 3
 4
 3
 2
 0
 1
 10
 0
 11

 01
 Ransom, Stephon.....
 0-0
 0-0
 0
 0
 0
 0
 0
 0
 0
 0
 0
 0
 0
 0
 0
 0
 0
 0
 0
 0
 0
 0
 0
 0
 0
 0
 0
 0
 0
 TEAM..... 1 2 3 12-24 2-7 5-5 5 8 13 11 31 4 8 2 2 80 Totals.... TOTAL FG% 1st Half: 12-24 50.0% 3-Pt. FG% 1st Half: 2-7 28.6% F Throw % 1st Half: 5-5 100 % \_\_\_\_\_ HOME TEAM: Hunters Lane 28-6 TOT-FG3-PTREBOUNDS##Player NameFG-FGAFG-FGAFT-FTAOFDETOTPFTPATOBLKSMIN12Jones, Michael.....\*1-20-04-41122602001614Crutcher, Jeremiah...\*3-71-42-32130903021620Yarbrough, Lindal...\*0-10-01-200110111634Henley, Joshua.....\*3-80-10-00442602001342Scales, Uryan....\*1-41-22-20001501011610Lippe, Anthony....\*1-41-22-2000000000030Donaldson, Casanova.0-00-00-00</t TOT-FG 3-PT REBOUNDS 4 1 5 TEAM..... 8-22 2-7 9-11 7 7 14 6 27 2 9 0 4 80 Totals.... TOTAL FG% 1st Half: 8-22 36.4% 3-Pt. FG% 1st Half: 2-7 28.6% F Throw % 1st Half: 9-11 81.8% \_\_\_\_\_ Officials: James Blevins, Phillip Hester, Brent Warner Technical fouls: Shelbyville-None. Hunters Lane-None. Attendance: Score by Periods 1st 2nd Shelbyville..... 18 13 Hunters Lane..... 6 21

# **1999 Class AAA State Boys' Basketball Tournament** March 16 - March 20, 1999 · Murphy Center - MTSU - Murfreesboro, TN





### OFFICIAL NCAA BASKETBALL BOX SCORE BARLETT HIGH SCHOOL (22-14)

## Site: MURFREESBORO, TENNESSEE Date: March 17, 1999

BARLETT HIGH SCHOOL (22-14)		-							-		Dat	ce	: Ma	arch	n 11	7, 3	1999
BART (VISITORS)	-Tot FG							DF			TP		A	то	BK	ST	MIN
42 JENKINS, TROY f 44 TUCKER, GREG f 40 HOOVER, DUSTIN c 23 O'BRIEN, JOHN g 33 WALLACE, BRANDON g 32 SLATE, JORDAN 20 COLLINS, BRETT 22 HOPSON, BRIAN 34 MURPHY, BRANDON 24 LOCKETT, DONALD 15 STUART, CHRIS 50 DUGGIN, KEITH	8 2 0 2 1 0 0 1 	12 14 4 0 5 2 1 3 1 1 1 	3 4 0 0 0 0 0 0 1 	7 6 0 2 0 0 0 1 1 	0 0 1 0 4 0 0	2 2 0 0 2 0 4 0 0 	1 0 0 	0 5 5 0 2 3 1 2 1 	0 6 5 1 2 3 2 2 1 	5 2 1 3 1 4 1 2 1	15 21 0 5 2 4 0 3 		0 0 2 4 0 4 0 4 0 1 	2 2 4 1 0 1 2 0 0 	0 2 0 0 0 0 0 0 0 0 0	0 1 0 0 0 0 0 0 0 	30 26 23 21 15 10 14 12 8 1 DNP DNP
Team Totals							0	2	2					0			
TOTALS	21	44	9	18	6	10	4	26	30	20	57	7	11	12	2	2	160
Tot FG %: 1st Half: 11-22 3-Pt FG %: 1st Half: 5- 7 FT % : 1st Half: 5- 8 HUNTERS LANE HIGH SCHOOL (29	.7	00 14 25		2r	nd H	Half	E:	I LO-2 4-3 1-	22 L1	.45 .36	55 54			ame : ame :	: . : .	2, ( 477 50( 60(	)
HUNT (HOME)	-Tot FG		-3 - I	ets	יחים			our			TTD		٨	то	BK	CTT	MINT
34       SPRINGER, ORLANDO       f         40       WADE, JOHN       f         50       ANDERSON, JEFF       c         10       GUTHRIE, ANTHONY       g         32       JENKINS, STERLING       g         20       JOLLEY, VANDY       g         42       WHITESIDE, RAMON       12         12       DOWELL, FRED       14         8       UCHANAN, DASHAUN         22       WADE, JONATHON         24       BLACKMAN, DARYL         44       WHITESIDE, SEAN	6 4 5 1 8 0 1 	11 8 9 5 14 3 3    	0 1 0 0	2	4 0 3 1 3 0	7 2 5 4	1 2 5 0 1 0	6 0 4 3 4 3 0   	7 2 9 3	1 1 3 4 1 2	16 9 13 3 20 0		2 3 1 3 0 0 0 	0 0 1 0 1 0  	0 0 1 0 0 0 0   	0 0 1 5	32 30 28 23 30 12 5 DNP DNP DNP DNP DNP
Team Totals							0	1	1			_		1			
TOTALS	25	53	2	13	11	23	10	21	31	13	63	3	9	4	1	8	160
Tot FG %: 1st Half: 11-31 3-Pt FG %: 1st Half: 1-9 FT % : 1st Half: 0-2 OFFICIALS: Technical Fouls: none Attendance:	.1	55 11 00		21 21	nd I	Halt	E:	I 14-2 1- 11-2	22 4	. 63 . 29 . 52 BI	36 50		Ga Ga	ame : ame : ame :	: .	472	1

#### OFFICIAL NCAA BASKETBALL BOX SCORE - FIRST HALF BARLETT HIGH SCHOOL

Date: March 17, 1999

[	TOT	tal	T3-I	Pts <sub>T</sub>			Rel	oour	1ds1			Г					
BART (VISITORS)	FG	AT	FG	AT	FT	AT	OF	DF	То	PF	TP		A	то	вк	ST	MN
42 JENKINS, TROY 44 TUCKER, GREG 40 HOOVER, DUSTIN 23 O'BRIEN, JOHN 33 WALLACE, BRANDON 32 SLATE, JORDAN 20 COLLINS, BRETT 22 HOPSON, BRIAN 34 MURPHY, BRANDON 24 LOCKETT, DONALD 15 STUART, CHRIS 50 DUGGIN, KEITH	4	6 7 2 0 3 1 0 3 0 0 0 0	3 2 0 0 0 0 0 0 0 0 0 0	3 0 0 1 0 0 0 0 0 0 0	0 1 0 0 0 0 4 0 0 0 0	2 2 0 0 0 0 0 4 0 0 0 0	1 0 0 0 1 0	0 4 3 0 2 2 0 0 0 0 0	0 5 4 3 0 2 2 1 0 0 0 0		0 2 0 4 0 0		0 0 2 1 0 0 2 0 0 0 0 0	1 0 3 0 1 1 0 0 0	0 0 2 0 0 0 0 0 0 0 0 0 0 0 0 0 0 0 0 0	010010000000000000000000000000000000000	14 12 10 11 6 7 8 5  
Team Totals							0	2	2					0			
TOTALS	11	22	5	7	5	8	3	16	19	5	32		5	7	2	2	80
								I	Dead	lbal	l R	eb	our	nds :	: 2	2, (	): 2

Tot FG %: 1st Half: 11-22 .500 3-Pt FG %: 1st Half: 5-7 .714 FT %: 1st Half: 5-8 .625

HINTERS LANE HIGH SCHOOL

HUNTERS LANE HIGH SCHOOL	<u></u> то	tal	-3-1				-Rot	oour	าปุธา								
HUNT (HOME)		AT									TP		A	то	вк	ST	MN
<pre>34 SPRINGER, ORLANDO 40 WADE, JOHN 50 ANDERSON, JEFF 10 GUTHRIE, ANTHONY 32 JENKINS, STERLING 20 JOLLEY, VANDY 42 WHITESIDE, RAMON 12 DOWELL, FRED 14 BUCHANAN, DASHAUN 22 WADE, JONATHON 24 BLACKMAN, DARYL 44 WHITESIDE, SEAN</pre>	f 2 f 2 g 1 g 2 0 1 0 0 0 0 0	4 4 7 3 3 0 0 0 0	0 0 0 0 0 0 0 0 0	1 2 3 1 0 0 0 0 0 0	0 0 0 0 0 0 0 0 0	0 1 1 0 0 0 0 0 0 0 0 0	1 2 2 0 0 0 1 0 0 0 0 0	3 0 2 1 2 1 0 0 0 0 0 0	4 2 4 1 2 1 1 0 0 0 0 0	2 1 1 2 0 0 0	6 2 4 0 2 0 0 0 0		2 2 0 1 0 0 0 0 0 0 0 0	0 0 0 1 1 0 0 0 0 0		0 0 1 2 0 1 0 0 0 0 0 0 0	16 14 13 12 14 6 5    
Team Totals							0	0	0					1			
TOTALS	11	31	1	9	0	2	6	9	15	9	2:	3	5	3	0	4	80
Tot FG %: 1st Half: 11 3-Pt FG %: 1st Half: 1 FT % : 1st Half: 0	- 9	.1	11					I	Dead	dba:	11 1					·	0: ( -Tot

.

Technical Fouls: Attendance: ALLEMUALLE.

[	-1st-	-2nd-	-OT-	-TO	Tot
BART	32				32
HUNT	23				23

OFFICIAL NCAA BASKETBALL BOX SCORE WHITE COUNTY HIGH SCHOOL (34-2)

#### Site: MURFREESBORO, TENNESSEE Date: March 19, 1999

HITE COUNTY HIGH SCHOOL (3-		L - 1	2 1														
WICO (VISITORS)	FG	tal-  AT	FG	AT	FT	AT			nds To		TP		A	то	BK	ST	MN
23 GRIBBLE, KYLE f 33 MITCHELL, CAMERON f 3 AUSTIN, JARED c 10 JOLLY, BRENT g 20 JONES, BILL g 32 HOLMAN, BRANT 5 RICHMOND, CRAIG 34 CUNNINGHAM, MICHAEL 15 COLE, DANIEL 31 MASTERS, DEREK 22 SIMS, STAN 41 SORRELL, JUSTIN 45 BAILEY, MATT	6 2 6	7 2 16 4 1 0 0 0 	2 0 2 1 0 0 0 0 0	2 3 0 6 2 0 0 0 0 0 	2 6 0 2 0 0 0 0 0 0 1 1 1	1 2 6 8 0 4 0 0 0 0 0  	0 1 1 0 0 0 0 0 	0 7 5 1 3 1 3 0 0		0 3 1 1 0 0 0 0	2		4 1 3 2 0 0 0 0 0 0 		0 0 1 0 0 0 0 0 0 0 0 0	1 0 1 0 0 0 0	29 26 30 27 12 1 2 1 1 DNP DNP
Team Totals		1					0	1	1			L		0		J	J
TOTALS	23	40	6	13	17	21	6	26	32	7	69	, [	13	15	1	4	160
Tot FG %: 1st Half: 15-24 3-Pt FG %: 1st Half: 5-11		455		2r	nd H	Ialf	:	8-1 1-	16 2	.5( .5(	L1 R 00 00 33		Ga Ga	ame : ame :	: .	2, 0 .575 .462 .810	5
Tot FG %: 1st Half: 15-24 3-Pt FG %: 1st Half: 5-11		455 500		2r 2r	nd H nd H	Ialf Ialf	: : 1	8-1 1- 14-1	16 2 15	.5( .5( .93	)0 )0 3.3		Ga Ga Ga	ame : ame : ame :	: .	.575	5
Tot FG %: 1st Half: 15-24 3-Pt FG %: 1st Half: 5-11 FT % : 1st Half: 3-6 TUNTERS LANE HIGH SCHOOL (2)	9-5 To FG 5 1 9	455 500 ) tal AT 11 5 16 4 10	3-I FG 1 0 1 1 0 1 	2r 2r AT 3 0 3 4 5	FT 0 2 0 0 2 0 0 2 0 0 2 0 0 0 	AT 0 4 0 2 0	Reb OF 0 0 3 1 2 0 1 	8-1 1- L4-1 DF 1 1 3 3 2 0	L6 2 L5 To 1 1 6 4 4 0 1 	.50 .50 .97 .97 .97 .97 .97 .97 .97 .97 .97 .97	00 00 33 TP 11 4 18 3 7		Ga Ga Ga	TO TO 1 2 1 1	BK 0 0 0 1 0 0	.575 .462 .810 .810 .0 .1 .2 .1 .0 .1   	2 MN 31 15 32 30 24 14 14 14 DNP DNP DNP DNP
Tot FG %: 1st Half: 15-24 3-Pt FG %: 1st Half: 5-11 FT % : 1st Half: 3- 6 UNTERS LANE HIGH SCHOOL (2) HUNT (HOME) 40 WADE, JOHN f 50 ANDERSON, JEFF f 34 SPRINGER, ORLANDO c 10 GUTHRIE, ANTHONY g 32 JENKINS, STERLING g 42 WHITESIDE, RAMON 20 JOLLEY, VANDY 12 DOWELL, FRED 14 BUCHANAN, DASHAUN 22 WADE, JONATHON 24 BLACKMAN, DARYL	9-5 FG 5 1 9 1 2 2 1 	455 500 ) tal 11 5 16 4 10 3 3 	3-I FG 1 0 1 1 0 1 	2r 2r AT 3 0 3 4 5 0 3  	FT 0 2 0 0 2 0 0 2 0 0  	AT 0 4 0 2 0 0    	Reb OF 0 0 3 1 2 0 1 	8-1 1- 14-1 DF 1 1 3 2 0 0  	L6 2 L5 To 1 1 6 4 4 0 1 	.50 .50 .97 .97 .97 .97 .97 .97 .97 .97 .97 .97	D0 D0 B3 TP 11 4 18 3 7 4 3 		Ga Ga Ga A 3 1 0 4 5 0 2 	TO 1 2 1 1 1 1 1	BK 0 0 1 0 0 0  	.575 .462 .810 .810 .0 .1 .2 .1 .0 .1   	MN 31 15 32 30 24 14 14 14 DNP DNP DNP DNP DNP

us. 2nd Half: 9-26 .346 2nd Half: 2-11 .182 2nd Half: 2- 2 1.000 TotFG %:1st Half:12-28.4293-PtFG %:1st Half:2-8.250 Game: .389 Game: .211 FT % : 1st Half: 2-4 .500 Game: .667 1st-2nd-OT-OT-Tot-WICO 38 31 69 OFFICIALS: HUNT 28 22 50

Technical Fouls: none Attendance:

OFFICIAL NCAA BASKETBALL BOX SCORE - FIRST HALF WHITE COUNTY HIGH SCHOOL

Date: March 19, 1999

			Tot	al	-3-1	Dt St			Ret	oour	าปรา							
WI	CO (VISITORS)		FG	AT	FG	AT	FT						TP	A	то	вк	ST	MN
33 3 10 20 32 5 15 22 31 34 41		f f g g	6 1 2 4 2 0 0 0 0 0 0 0 0 0 0 0 0 0 0 0 0 0	7 2 10 3 0 0 0 0 0 0 0 0	1 1 0 2 1 0 0 0 0 0 0 0 0 0	220520000000000000000000000000000000000	002001000000000000000000000000000000000	0 0 2 2 0 0 0 0 0 0 0 0 0 0 0 0 0 0 0 0	0 1 1 0 0 0 0 0 0 0 0	4 0 4 3 1 0 0 0 0 0 0 0 0 0	6054200000000	0 1 0 1 0 0 0 0 0 0 0	13 3 6 10 5 1 0 0 0 0 0 0 0 0 0	1 1 2 2 2 0 0 0 0 0 0 0 0 0 0 0 0 0	3 0 1 1 0 0 0 0 0 0 0 0 0 0	0 0 1 0 0 0 0 0 0 0 0 0 0	000000000000000000000000000000000000000	
	Team Totals								0	0	0			L	0			
	TOTALS		15	24	5	11	3	6	5	12	17	4	38	8	5	1	0	80

Tot FG %: 1st Half: 15-24 .625 3-Pt FG %: 1st Half: 5-11 .455 FT %: 1st Half: 3-6 .500 Deadball Rebounds: 1, 0: 1

HUNTERS LANE HIGH SCHOOL

	TERS LANE HIGH SCHOOL	-To	tal-	π3-1	Pts	,		Reb	oour	nds-			ſ					
HU	NT (HOME)	FG	AT	FG	AT	FT						TP		A	TO	вк	ST	MN
50 34 10 32 42 20 12 14 22 24	ANDERSON, JEFF SPRINGER, ORLANDO GUTHRIE, ANTHONY JENKINS, STERLING WHITESIDE, RAMON JOLLEY, VANDY DOWELL, FRED BUCHANAN, DASHAUN	4 1 5 7 0 1 1 0 0 0 0 0 0 0 0 0 0 0 0	4 10 1 4 2 1 0 0 0 0	0 0 1 0 0 0 0 0 0 0	1 0 3 1 2 0 1 0 0 0 0 0	000000000000000000000000000000000000000	0 2 0 0 2 0 0 0 0 0 0 0	0	1 0 2 0 0 0 0 0 0 0 0	1 0 4 3 1 0 0 0 0 0 0 0 0	2 1 0 1 1 0 0 0 0 0	2 10 5 2 0 0 0 0 0 0		2 1 0 4 1 0 1 0 0 0 0 0	0 0 0 1 0 0 0 0 0 0 0		0 0 1 0 0 0 0 0 0 0 0 0	16 8 16 11 8 5   
	Team Totals							1	1	2					0			
	TOTALS	12	28	2	8	2	4	5	6	11	5	28		9	1	0	1	8
	Fot FG %: 1st Half: 12 3-Pt FG %: 1st Half: 2 FT % : 1st Half: 2	- 8	.2	50					Ι	Dead	iba:	ll F	let	oour	nds	: :	1, (	):

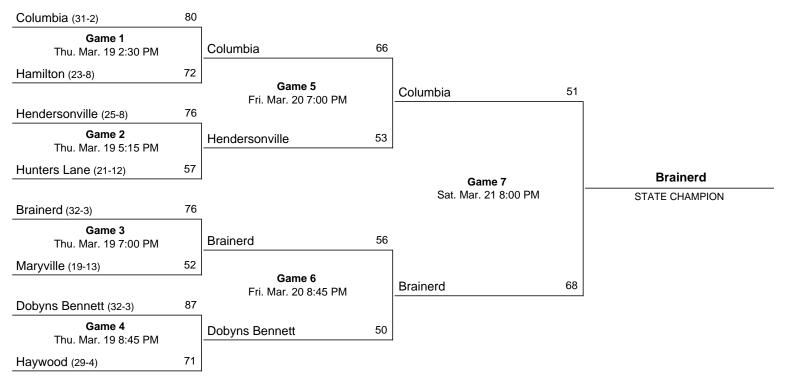
OFFICIALS: Technical Fouls:

Attendance:

1st-2nd-OT-OT-Tot-WICO38HUNT2828

## **1992 Class AAA State Boys' Basketball Tournament** March 18 - March 21, 1992 · Murphy Center - MTSU - Murfreesboro, TN

CHAMPIONSHIPS



Boys AAA

OFFICIAL NCAA BASKETBALL BOX SCORE 03-19-92 MURFREESBORD TN Licensed To: Middle Tennessee

1

,

#3- Glenn Norwood

### FINAL BOX

VISITORS: HENDERSONVIL NO PLAYER			3P	3PA	FT	FTA	0R	DR	тот	pF	PTS	A	TO	BFK	S	MIN
20 Mark St. Amour	1	3	0	 ()	0	 ()	······································	 0		 4	2	<u>-</u>	 Ö	 0		12
21 Kerry West	7	16	5	12	2	4	2	7	9	Ó	21	4	2	0	2	30
22 Terry Thornton	4	1	0	O	2	2	3	1.	4	3	10	1	0	0	1	14
23 Kevin Fields	4		2	10	4	4	1.	3	4	1	14	4	1	0	1	29
34 Terry White	2	5	0	0	3	á.	0	3	3	5	7				1	23
32 Chris Nye	0		0	0	2			0				Ő	1	0	Ō	.i.
42 Jonathan Rhyne	1		0	0	0		1				2		1	Ö	$\langle \rangle$	14
30 Bubba Smith	0		Õ		Ő				1			Ó	Ô	0	0	1
10 Ryan Thompson	1	1	0	0	1	2	1	1	2	.1.	3	0	1	O	0	3
33 Jimmy Egli	0	1	0	0	0	0	0	Ũ	0	0	0	Ó	Ó	Ö	0	2
24 Tony Vincenti	0	0	0	$\langle \rangle$		0				0	0	Õ	Ō	Ó	0	2
45 Brian Waller	<b>1</b>	6	0	0	5	6	2	1	3	2	15	1	Ő	Õ	6	
05 Brad Bowen	0		0	0	Ó	0	0	1	1	Ő	Ö	0				
04 Jamie Hicks	Ö					ő						Ő				1
TEAM	Ŭ		Ū.	U.	v	v	Õ	0	Õ	Ū	v	v	õ	V	v	.1.
TOTALS	25	57	7	22	19	24	12	20	32	18	76	12	 9	1	13	160
TOTAL FG % 1st Half	35.3	2nd	Ha	L+ 5	56.5	Οĩ			Game	4.	5.9	DEAD	DRAI	1		
3 PT FG % ist Half									Game						2	
FT % 1st Half		2nd							Game			1.1.4.1.1.1.1		· 166.	4.	
HOME: HUNTERS LANE	21-13															
NO PLAYER		FGA	3P	3PA	FT	FTA	ÛR	DR	TOT	PF	PTS	Α	TO	BLK	S	MIN
12 Scott Dunlap	0	Δ	0	0	0	 0	• ••• ••• ••• •							-4	···· ··· ··· ···	
			-								0					29
14 Okpara Zaimah	ن.	نی سی		0	4	0	<u>م</u> د	<u></u>	4	4	1.0	4.	4 <u>-</u>	v	.1	27
20 Kevin Sizemore	4.	J. /	<u>ن</u>	1	0		24	5	7	4	11	1.	3	Q	3	28
24 Adrian Scott	6							5	10	2	17	-	ą.		1	
50 Terrance Hannah	5	9	0	0	Ö	0	1	1	2	4	10	1	3	1	0	16
54 Brad Epps 10 Eric Fisher 42 Carter Griggs	DNP- DNP- DNP-	СС														
40 Marvin Blumhoefer	DNP-															
22 Bobby Joyner	DNP		~	~			·									
34 Fred Northern	4		Q	Q	1	2	3	3	6	5	9	0	2	0	0	22
52 Jonathan Davis	DNP-															
32 Ramon Clay	DNP-															
30 Jason Smith	Ō		0	2	0	0	20) 21.	1	3	2	Ô	0	1	Ö	O	12
44 Jonathan Carver TEAM	DNP-	СС					А	~	A				~			
							0 	0 	0				0			
TOTALS	22	55	3	14	10	16	16	23	39	20	57	12	19	3	6	160
	45 O	2nd							Game Game						3	
TOTAL FG % 1st Half 3 FT FG % 1st Half FT % 1st Half	16.7	2nd 2nd				OT			Game			1 ' kan di ' i	TAICIT	/ (D	Ċ,	
3 PT FG % 1st Half	16.7											I the day of a	10147	/ W	0	
3 PT FG % 1st Half FT % 1st Half Technical Fouls: 0 Attendance: OFFICIALS	16.7	2nd SCO	Ha] RE E	:4 E	74.5 RIOI	OT S	1	2	Game M	4 9	2.5	FINA		/ W	0	
3 FT FG % 1st Half FT % 1st Half Technical Fouls: 0	16.7	2nd SCOI HEN	Hal RE E DERS	f E	RIOI	от )s <b>8</b>			Game	4 20	2.5	FINA		/ 10	٥ ١	

OFFICIAL NCAA BASKETBALL BOX SCORE 03-19-92 MURFREESBORD TN Licensed To: Middle Tennessee

FIRST HALF

### VISITORS: HENDERSONVILLE

• a

NO PLAYER	FG	FGA	3P	SPA	FT	FTA	0R	DR	тот	FF	PTS	A		BL.K		MIN
20 Mark St. Amour	1 4 3 2	2 11 4 9	0 3 0	0 8 5	2	0	2 1	3 1 2	5	3 0	11 6	2 1 3	0 2 0 0	0 0 0		4 16 10 14 13
30 Bubba Smith		2	0	0	. 0	0	1	1	2	0	0	0	1	0	0	5
10 Ryan Thompson 33 Jimmy Egli 24 Janu Missenti	Ó	1	0	0	0	0	Õ	0	0	0	Ô	0	0	0	()	1.
<pre>24 Tony Vincenti 45 Brian Waller 05 Brad Bowen 04 Jamie Hicks TEAM</pre>	2 0 DNP-	2 0	0 0	0 0	3	3		1	1.		7 0	1 0	0 0 0		4 0	11 2
TOTALS	12			13	7			 10					v  5			80
TOTAL FG % 1st Half 3 FT FG % 1st Half FT % 1st Half	23.1		Ha] Ha] Ha]	, f		от от от			Game Game Game	35 23	5.3 3.1 7.5	DEAI	DBAI	<b> L</b>	0	
HOME: HUNTERS LANE NO PLAYER		FGA		3PA	FT	FTA	0R	DR	TOT	FF	PTS	A	70	BLK	S	MIN
24 Adrian Scott	· 0 2 1	0 2 8 5	0 0	0 0 5	0	0	1 0	0 5 5	5 1 5 1	0 1	6 3 6	1 1 1	2	0 0 1	1 2 0	14
	DNP DNP DNP DNP DNP DNP														_	
34 Fred Northern 52 Jonathan Davis			0	Ô	0	0	3	2	5	2	8	0	1	0	0	10
32 Ramon Clay 30 Jason Smith 44 Jonathan Carver	DNP 0 DNP	3	0	1	0	0	2	4).	3	0	0	0	0	0	0	7
TEAM							0	0	<u>ن</u>				0			
TOTALS	12	28	1	6	4	E,	7	14	21	8	29	6	11	1	ζļ.	80
TOTAL FG % 1st Half 3 PT FG % 1st Half F7 % 1st Half	16.7		Ha 1	÷		ОТ ОТ ОТ			Game Game Game	16	7				0	
Technical Fouls: O Attendance:																
OFFICIALS #0- Dan Friar #1- Major Shelton #3- Glenn Norwood		HEN	DERS	Y PE ONVI Lani	LLE	¢	1 15 15	19	OT (	37	OT	3	4 9			
TECHNICAL FOULS:																