

Goodpasture Christian School Girls' Basketball Madison, TN



POSTSEASON HISTORY REPORT GENERATED AUGUST 1, 2025

Summary

Championship Record: 3-6 Appearances (6): 2024, 2020, 1996, 1987, 1985, 1981 Finals Appearances/Runners-up (1): 2024

Finals Appearances

Year	Class	Award	Detail
2024	Division II A	Team Runner-Up	(25-4)

Awards

None found.

2024 Division II Class A State Girls' Basketball Tournament



February 29 - March 2, 2024 · TN Tech University - Hooper Eblen Center





Official Basketball Box Score - Final The King's Academy at Goodpasture Christian

03/01/24 Eblen Center, Cookeville, TN King's Academy vs. Goodpasture HS Girls'

Officials: Travis Kiestler, AJ Mason, Adam Buckles

The I	King's Academy - 47	R	ecord:	23-9													
			FG	3P	FT	Re	bou	Inds	Fo	uls	ΤР	10	то	ет	Blo	ocks	+/
NO.	Name	Min	M-A	M-A	M-A	OR	DR	тот	PF	FD	15	AS	10	31	BS	BA	- 7/
15	Emily Atchley	F 26:43	2-3	0-1	0-0	2	4	6	1	0	4	0	1	0	1	0	-8
21	Olivia Loveday	F 20:42	2-2	0-0	1-1	1	2	3	1	1	5	0	3	0	0	0	0
52	Brady Branam	24:16	3-9	0-1	1-2	3	4	7	5	3	7	2	3	0	1	0	-6
2	Tiana Branam	G 29:07	2-3	1-1	5-7	0	2	2	2	4	10	1	2	1	0	0	-9
14	Skylar Walden	G 32:00	4-15	2-8	7-8	0	7	7	3	7	17	2	8	1	0	0	-1
5	Lillian Sims	15:46	0-1	0-1	1-2	0	0	0	2	1	1	1	2	0	0	0	-1
20	Kyle Young	11:26	1-1	1-1	0-0	0	1	1	1	0	3	0	2	1	0	0	-8
Tea	m					1	4	5			0		0				
Tota	als		14-34	4-13	15-20	7	24	31	15	16	47	6	21	3	2	0	-1
												-			-		<u>.</u>

Technical Fouls: NON

1 st FG% 3PT% FT% 2 nd FG% 3PT% FT%	5-9 1-3 0-0 2-6 0-2 5-7	55.6% 33.3% 0% 33.3% 0.0%
FT% 2 nd FG% 3PT% FT%	0-0 2-6 0-2	0% 33.3%
2 nd FG% 3PT% FT%	2-6 0-2	33.3%
3PT% FT%	0-2	
FT%		0.0%
	57	
	5-7	71.4%
3 rd FG%	2-8	25.0%
3PT%	1-2	50.0%
FT%	8-10	80%
4 th FG%	5-11	45.5%
3PT%	2-6	33.3%
FT%	2-3	66.7%
GMFG%	14-34	41.2%
3PT%	4-13	30.8%
FT%	15-20	75.0%
	3PT% FT% 4 th FG% 3PT% FT% GMFG% 3PT% FT%	3PT% 1-2 FT% 8-10 4 th FG% 5-11 3PT% 2-6 FT% 2-3 GM FG% 14-34 3PT% 4-13

Good	oodpasture Christian - 58 Record: 25-3																	
				FG	3P	FT	Re	bou	Inds	Fo	uls	ТР	46	то	ет	Blo	cks	+/-
NO.	Name		Min	M-A	M-A	M-A	OR	DR	тот	PF	FD	IF	AS	10	31	BS	BA	T /-
10	Sarah Purkey	F	18:36	0-3	0-1	0-0	0	4	4	0	0	0	2	0	2	0	1	8
00	Brooklyn Jones	G	28:21	3-8	2-4	2-2	1	2	3	2	4	10	1	1	3	0	0	14
2	Harper Kate Miles	G	23:19	3-9	1-5	0-0	1	0	1	4	1	7	2	1	3	0	0	9
3	Addi Ruffin	G	30:10	5-14	3-10	0-0	2	0	2	2	1	13	0	2	1	0	1	11
11	Ona Hawkins	G	31:55	8-14	0-1	3-4	0	4	4	2	4	19	3	2	1	0	0	13
23	Madison Sanders		08:31	1-2	0-1	0-0	0	2	2	1	1	2	0	0	1	0	0	1
33	Madi Crocker		12:38	3-4	0-0	1-1	3	1	4	3	4	7	0	1	2	0	0	-5
35	Terrian Lewis		06:30	0-1	0-0	0-0	0	0	0	2	0	0	1	0	0	0	0	4
Team								2	3			0		0				
Tota	als			23-55	6-22	6-7	8	15	23	16	15	58	9	7	13	0	2	11
	Technical Fouls: NONE																	

_	Shootir	ng By Po	eriod
	1 st FG%	3-11	27.3%
	3PT%	2-6	33.3%
	FT%	0-0	0%
	2 nd FG%	7-16	43.8%
	3PT%	2-6	33.3%
	FT%	1-2	50%
	3 rd FG%	5-13	38.5%
Ŀ	3PT%	2-7	28.6%
	FT%	3-3	100%
	4 th FG%	8-15	53.3%
	3PT%	0-3	0.0%
_	FT%	2-2	100%
Ξ	GMFG%	23-55	41.8%
	3PT%	6-22	27.3%
	FT%	6-7	85.7%

Dead Ball Rebounds: 1,0

	TKA	GPC
Biggest lead	6 (2 nd 4:40)	11 (3 rd 3:51)
Best Scoring Run	7 (1 st 2:01)	7 (3 rd 4:40)
Lead Changes		3
Times Tied		2
Time with Lead	09:26	19:20

Points from	TKA	GPC
Turnovers	6	22
Paint	20	34
Second Chance	7	9
Fast Breaks	4	15
Bench	4	9

Perio	od b	y Pe	riod	Sco	oring
	1st	2nd	3rd	4th	тот
ТКА	11	9	13	14	47
GPC	8	17	15	18	58





Official Basketball PlaybyPlay- 1st Period The King's Academy at Goodpasture Christian

03/01/24 Eblen Center, Cookeville, TN King's Academy vs. Goodpasture HS Girls'

Officials: Travis Kiestler, AJ Mason, Adam Buckles

GPC	00 Jones B 2 Mi	les H 3 Rut	fin A	10 Purkey S	11 Hawkins O
TKA	2 Branam T 14 V	Valden S 15 At	chleyE	21 Loveday O	52 Branam B
Game Time	GPC	Score	Diff		ТКА
08:00	10 PURKEY S jumpball lost			52 BRANAMB jumpbal	lwon
07:42				14 WALDEN S 2pt FG c	outside the paint, jump shot missed
07:38	10 PURKEYS defensive rebound (1)				
07:31	2 MLES H turnover bad pass (1)				
07:16		0-2	-2	52 BRANAM B 2pt FG fr (2)	om turnover in the paint, layup mac
07:04	10 PURKEY S 2pt FG in the paint, jump shot m	nissed			
07:01				15 ATCHLEY E defensi	ve rebound (1)
06:56				14 WALDEN S 3pt FG,	jump shot missed
06:49	00 JONES B defensive rebound (1)				
06:40	3 RUFFIN A 3pt FG , jump shot missed				
06:36				defensive rebound (2)	
06:25	2 MLES H steal (1)			14 WALDEN S turnover	bad pass (1)
06:20	2 MLES H 2pt FG fast break from turnover in th driving layup made (2)	ne paint, 2-2	0		
06:06	jump ball situation				
06:06	2 MLES H steal (2)			21 LOVEDAY O turnove	r lost ball (1)
05:43	2 MLES H 3pt FG from turnover, jump shot ma	ade (5) 5-2	3		
05:22	10 PURKEY S steal (1)			15 ATCHLEY E turnove	r bad pass (1)
05:13	2 MLES H 3pt FG fast break from turnover, jun missed	np shot			
05:09				14 WALDEN S defensiv	ve rebound (1)
04:50		5-4	1	21 LOVEDAY O 2pt FG made (2)	in the paint, turnaround jump shot
04:37	3 RUFFIN A 3pt FG , jump shot made (3)	8-4	4		
04:37	2 MLES H assist (1)				
04:14		8-6	2	15 ATCHLEY E 2pt FG i	in the paint, layup made (2)
04:14				52 BRANAMB assist (1)
04:04	2 MLES H 3pt FG, jump shot missed				
04:01				52 BRANAMB defensiv	e rebound (1)
03:54		8-8	0	15 ATCHLEY E 2pt FG 1 (4)	fast break in the paint, layup made
03:54				52 BRANAMB assist (2	2)
03:51				Timeout 30 Sec	
03:51	00 JONES B substitution out				
03:51	10 PURKEY S substitution out				
03:51	23 SANDERS Msubstitution in				
03:51	33 CROCKER Msubstitution in				
03:25	11 HAWKINS O 2pt FG outside the paint, step shot missed	back jump			
03:20				2 BRANAMT defensive	rebound (1)
03:06				52 BRANAMB 2pt FG ir	n the paint, layup missed
03:01	33 CROCKER Mdefensive rebound (1)				
03:06	33 CROCKER Mfoul drawn (1)			52 BRANAMB foul pers	sonal (1 - 1)
03:06	2 MLES H substitution out				





Official Basketball Play by Play- 1st Period The King's Academy at Goodpasture Christian

Officials: Travis Kiestler, AJ Mason, Adam Buckles

03/01/24 Eblen Center, Cookeville, TN King's Academy vs. Goodpasture HS Girls'

Game Time	GPC	Score	Diff	ТКА
03:06	00 JONES B substitution in			
02:48	11 HAWKINS O turnover bad pass (1)			14 WALDEN S steal (1)
02:38				52 BRANAMB 3pt FG from turnover, jump shot missed
02:34				21 LOVEDAY O offensive rebound (1)
02:31	23 SANDERS Msteal (1)			21 LOVEDAY O turnover lost ball (2)
02:19	23 SANDERS M3pt FG from turnover, jump shot missed			
02:15				52 BRANAMB defensive rebound (2)
02:01		8-11	-3	2 BRANAMT 3pt FG , jump shot made (3)
02:01				14 WALDEN Sassist (1)
01:31	11 HAWKINS O 2pt FG outside the paint, pull up jump shot missed			
01:28				15 ATCHLEY E defensive rebound (2)
01:23	11 HAWKINS O foul personal (1 - 1)			14 WALDEN S foul drawn (1)
01:23	23 SANDERS M substitution out			
01:23	35 LEWS T substitution in			
01:23				2 BRANAMT substitution out
01:23				21 LOVEDAY O substitution out
01:23				5 SIMS L substitution in
01:23				20 YOUNG K substitution in
01:19	33 CROCKER Mfoul personal (1 - 2)			52 BRANAMB foul drawn (1)
01:03	33 CROCKER Msteal (1)			52 BRANAMB turnover bad pass (1)
00:55	3 RUFFIN A2pt FG from turnover in the paint, floating jump shot missed			
00:52	33 CROCKER Moffensive rebound (2)			
00:52	33 CROCKER Mfoul drawn (2)			5 SIMS L foul personal (1 - 2)
00:50	33 CROCKER Mturnover travel (1)			
00:33	3 RUFFIN A foul drawn (1)			52 BRANAMB foul offensive (2 - 3)
00:33				52 BRANAMB turnover offensive (2)
00:02	jump ball situation			
00:02	3 RUFFIN Aturnover lost ball (1)			20 YOUNG K steal (1)
	EN	D OF PERIOD		
	G	PC 8-11 TKA		





Official Basketball Box Score - 1st Period The King's Academy at Goodpasture Christian

03/01/24 Eblen Center, Cookeville, TN King's Academy vs. Coodpasture HS Girls'

Officials: Travis Kiestler, AJ Mason, Adam Buckles

The King's Academy - 11

				FG	3P	FT	Re	bou	nds	Fo	uls	ТР	٨٩	то	ет	Blo	cks	+/-
NO.	Name	Mi	in	M-A	M-A	M-A	OR	DR	тот	PF	FD	IF	AS	10	31	BS	BA	
15	Emily Atchley	= 08:	00	2-2	0-0	0-0	0	2	2	0	0	4	0	1	0	0	0	3
21	Olivia Loveday	= 06:	37	1-1	0-0	0-0	1	0	1	0	0	2	0	2	0	0	0	3
52	Brady Branam	08:	00	1-3	0-1	0-0	0	2	2	2	1	2	2	2	0	0	0	3
2	Tiana Branam	G 06:	37	1-1	1-1	0-0	0	1	1	0	0	3	0	0	0	0	0	3
14	Skylar Walden	G 08:	00	0-2	0-1	0-0	0	1	1	0	1	0	1	1	1	0	0	3
5	Lillian Sims	01:	23	0-0	0-0	0-0	0	0	0	1	0	0	0	0	0	0	0	0
20	Kyle Young	01:	23	0-0	0-0	0-0	0	0	0	0	0	0	0	0	1	0	0	0
Tear	n						0	1	1			0		0				
Tota	ls			5-9	1-3	0-0	1	7	8	3	2	11	3	6	2	0	0	3
												Т	ech	nical	Fou	ls: N	ONE	

Shooting By Period 1st FG% 5-9 55.6% 3PT% 33.3% 1-3 0-0 0% FT% GMFG% 5-9 55.6% **3PT%** 1-3 33.3% 0.0% FT% 0-0 Dead Ball Rebounds: 0, 0

0

Goodpasture Christian - 8

			FG	3P	FT	Re	bou	Inds	Fo	uls	ΤР	٨C	то	ет	Blo	cks	+/-
NO.	Name	Min	M-A	M-A	M-A	OR	DR	тот	PF	FD	IF	2	10	31	BS	BA	+ /-
10	Sarah Purkey F	04:09	0-1	0-0	0-0	0	1	1	0	0	0	0	0	1	0	0	0
00	Brooklyn Jones G	07:15	0-0	0-0	0-0	0	1	1	0	0	0	0	0	0	0	0	-3
2	Harper Kate Miles G	04:54	2-4	1-3	0-0	0	0	0	0	0	5	1	1	2	0	0	0
3	Addi Ruffin G	08:00	1-3	1-2	0-0	0	0	0	0	1	3	0	1	0	0	0	-3
11	Ona Hawkins G	08:00	0-2	0-0	0-0	0	0	0	1	0	0	0	1	0	0	0	-3
23	Madison Sanders	02:28	0-1	0-1	0-0	0	0	0	0	0	0	0	0	1	0	0	-3
33	Madi Crocker	03:51	0-0	0-0	0-0	1	1	2	1	2	0	0	1	1	0	0	-3
35	Terrian Lewis	01:23	0-0	0-0	0-0	0	0	0	0	0	0	0	0	0	0	0	0
Tear	n					0	0	0			0		0				
Tota	ls		3-11	2-6	0-0	1	3	4	2	3	8	1	4	5	0	0	-3
												Т	echr	nical	Fou	ls: N	ONE

Shootin	ng By P	eriod
1 st FG%	3-11	27.3%
3PT%	2-6	33.3%
FT%	0-0	0%
GMFG%	3-11	27.3%
3PT%	2-6	33.3%
FT%	0-0	0.0%
	1 st FG% 3PT% FT% GMFG% 3PT%	3PT% 2-6 FT% 0-0 GMFG% 3-11 3PT% 2-6

Dead Ball Rebounds: 0, 0

	TKA	GPC		
Biggest lead	3 (1 st 2:01)	4 (1 st 4:37)		
Best Scoring Run	7 (1 st 2:01)	5 (1 st 5:43)		
Lead Changes	4	2		
Times Tied	2			
Time with Lead	02:57	01:49		

Points from	TKA	GPC	Pe
Turnovers	2	5	
Paint	8	2	_
Second Chance	0	0	T
Fast Breaks	2	2	GI
Bench	0	0	G

Period by Period Scoring									
	1st	2nd	3rd	4th	тот				
TKA	11	9	13	14	47				
GPC	8	17	15	18	58				

by Genius



Official Basketball Playby Play - 2nd Period **The King's Academy at Goodpasture Christian** 0//01/24 Elan Caster Conferille Th

03/01/24 Eblen Center, Cookeville, TN King's Academy vs. Goodpasture HS Girls'

Officials: Travis Kiestler, AJ Mason, Adam Buckles

GPC	00 Jones B 2 Mil	es H 3 F	Ruffin A	10 Purkey S	11 Hawkins O	
TKA	5 Sims L 14 W	lalden S 15	Atchley E	20 Young K	52 Branam B	
Game Time	GPC	Score	Diff		ТКА	
08:00	33 CROCKER Msubstitution out					
08:00	35 LEWIS T substitution out					
08:00	2 MLES H substitution in					
08:00	10 PURKEYS substitution in					
07:33	3 RUFFIN A 3pt FG , jump shot missed					
07:30				14 WALDEN S defensiv	e rebound (2)	
07:25				5 SIMS L 3pt FG , jump	shot missed	
07:22				15 ATCHLEY E offensiv	e rebound (3)	
07:17				14 WALDEN S 2pt FG s floating jump shot miss	econd chance outside the paint, ed	
07:14				offensive rebound (11)		
07:09				14 WALDEN S 3pt FG s	econd chance, jump shot missed	
07:05	10 PURKEYS defensive rebound (2)					
07:00	11 HAWKINS O 2pt FG fast break in the paint, d made (2)	riving layup 10-11	-1			
06:37	00 JONES B steal (1)			5 SIMS L turnover lost b	all (1)	
06:34	00 JONES B 2pt FG from turnover in the paint, c missed	Iriving layup				
06:30				14 WALDEN S defensiv	e rebound (3)	
06:30	jump ball situation					
06:30				15 ATCHLEY E substitu	tion out	
06:30				20 YOUNG K substitutio	on out	
06:30				2 BRANAMT substitutio	n in	
06:30				21 LOVEDAY O substitu	ition in	
06:09	3 RUFFIN A foul personal (1 - 1)			14 WALDEN S foul drav	vn (2)	
06:02		10-13	-3	52 BRANAMB 2pt FG in	the paint, hook shot made (4)	
06:02				2 BRANAMT assist (1)		
05:52	11 HAWKINS O 2pt FG fast break in the paint, d made (4)	riving layup 12-13	-1			
05:35	2 MLES H foul shooting (1 - 2)			14 WALDEN S foul drav	vn (3)	
05:35		12-14	-2	14 WALDEN S free thro	w 1 - 2 made (1)	
05:35	00 JONES B substitution out					
05:35	10 PURKEYS substitution out					
05:35	23 SANDERS M substitution in					
05:35	33 CROCKER Msubstitution in					
05:35		12-15	-3	14 WALDEN S free thro	w 2 - 2 made (2)	
05:10	11 HAWKINS O 2pt FG in the paint, driving layur	o missed				
05:07				21 LOVEDAY O defensi	ve rebound (2)	
04:41		12-17	-5	21 LOVEDAY O 2pt FG i (4)	n the paint, pull up jump shot ma	
04:41				5 SIMS L assist (1)		
04:40	33 CROCKER Mfoul shooting (2 - 3)			21 LOVEDAY O foul dra	wn (1)	
04:40	2 MLES H substitution out					
04:40	00 JONES B substitution in					
04:40		12-18	-6	21 LOVEDAY O free thro	ow 1 - 1 made (5)	



Official Basketball Playby Play- 2nd Period The King's Academy at Goodpasture Christian

Officials: Travis Kiestler, AJ Mason, Adam Buckles

Game Time	GPC	Score	Diff	ТКА
04:40	33 CROCKER Msubstitution out			
04:40	10 PURKEYS substitution in			
04:18	11 HAWKINS O 3pt FG , jump shot missed			
04:15				21 LOVEDAY O defensive rebound (3)
04:02	11 HAWKINS O steal (1)			14 WALDEN S turnover lost ball (2)
03:57	11 HAWKINS O 2pt FG fast break from turnover in the paint, driving layup made (6)	14-18	-4	
03:42				2 BRANAMT turnover bad pass (1)
03:30	3 RUFFIN A 3pt FG from turnover, jump shot made (6)	17-18	-1	
03:30	11 HAWKINS O assist (1)			
03:07	23 SANDERS M foul shooting (1 - 4)			5 SIMS L foul drawn (1)
03:07				5 SIMS L free throw 1 - 2 missed
03:07				offensive dead ball rebound (1)
03:07	23 SANDERS Msubstitution out			
03:07	2 MLES H substitution in			
03:07		17-19	-2	5 SIMS L free throw 2 - 2 made (1)
02:47	2 MLES H 3pt FG , jump shot missed			
02:43				defensive rebound (15)
02:22	3 RUFFIN A steal (1)			21 LOVEDAY O turnover lost ball (3)
02:22	00 JONES B foul drawn (1)			21 LOVEDAT O full over lost ball (0) 21 LOVEDAY O foul personal (1 - 1)
02:20				21 LOVEDATO Iour personal (1-1)
02:20				20 YOUNG K substitution in
	11 LIMAKING Oferil drouge (1)			
02:09 02:09	11 HAWKINS O foul drawn (1)	40.40		52 BRANAMB foul shooting (3 - 2)
	11 HAWKINS O free throw 1 - 2 made (7) 11 HAWKINS O free throw 2 - 2 missed	18-19	-1	
02:09	11 HAWKINS O free throw 2 - 2 missed			50 DDANANAD defense in released (2)
02:08	Server by U. Storffer			52 BRANAMB defensive rebound (3)
01:54	jump ball situation			
01:54	00 JONES B steal (2)			5 SIMS L turnover lost ball (2)
01:54	10 PURKEYS substitution out			
01:54	35 LEWS T substitution in	04.40		
01:31	00 JONES B 3pt FG from turnover, jump shot made (3)	21-19	2	
01:31	2 MLES H assist (2)			
01:15				52 BRANAMB 2pt FG in the paint, layup missed
01:13	defensive rebound (6)			
01:13				52 BRANAMB substitution out
01:13				15 ATCHLEY E substitution in
00:50	3 RUFFIN A 3pt FG , jump shot missed			
00:45				defensive rebound (17)
00:45				5 SIMS L substitution out
00:45				52 BRANAMB substitution in
00:42	00 JONES B steal (3)			14 WALDEN S turnover bad pass (3)
00:38	00 JONES B 2pt FG from turnover in the paint, pull up jump shot missed			
00:35	2 MLES H offensive rebound (1)			
00:36	2 MLES H 2pt FG from turnover second chance in the paint, layup missed			
00:35				defensive rebound (18)
00:35	2 MLES H foul drawn (1)			14 WALDEN S foul offensive (1 - 3)
00:35				14 WALDEN S turnover offensive (4)
00:35				52 BRANAMB substitution out

by Genius



Official Basketball Play by Play- 2nd Period The King's Academy at Goodpasture Christian

03/01/24 Eblen Center, Cookeville, TN King's Academy vs. Goodpasture HS Girls'

Officials: Travis Kiestler, AJ Mason, Adam Buckles

Game Time	GPC	Score	Diff	ТКА				
00:35				5 SIMS L substitution in				
00:30	35 LEWIS T 2pt FG from turnover in the paint, layup missed							
00:27	3 RUFFIN A offensive rebound (1)							
00:26	3 RUFFIN A 2pt FG from turnover second chance in the paint, layup made (8)	23-19	4					
00:10	35 LEWS T foul personal (1 - 5)			2 BRANAMT foul drawn (1)				
00:10				2 BRANAMT free throw 1 - 2 missed				
00:10				offensive dead ball rebound (2)				
00:10		23-20	3	2 BRANAMT free throw 2 - 2 made (4)				
00:01	3 RUFFIN A 2pt FG in the paint, layup made (10)	25-20	5					
00:01	11 HAWKINS O assist (2)							
	END OF PERIOD							
	GPC 25-20 TKA							





Official Basketball Box Score - 2nd Period The King's Academy at Goodpasture Christian

03/01/24 Eblen Center, Cookeville, TN King's Academy vs. Goodpasture HS Girls'

Officials: Travis Kiestler, AJ Mason, Adam Buckles

The King's Academy - 9

				FG	3P	FT	Re	bou	nds	Fo	uls	ΤР	10	то	ет	Blo	cks	+/-
NO.	Name		Min	M-A	M-A	M-A	OR	DR	тот	PF	FD	IF	2	10	51	BS	BA	- /-
15	Emily Atchley	F	02:43	0-0	0-0	0-0	1	0	1	0	0	0	0	0	0	0	0	-5
21	Olivia Loveday	F	04:10	1-1	0-0	1-1	0	2	2	1	1	3	0	1	0	0	0	1
52	Brady Branam	С	06:57	1-2	0-0	0-0	0	1	1	1	0	2	0	0	0	0	0	-5
2	Tiana Branam	G	06:30	0-0	0-0	1-2	0	0	0	0	1	1	1	1	0	0	0	-6
14	Skylar Walden	G	08:00	0-2	0-1	2-2	0	2	2	1	2	2	0	3	0	0	0	-8
20	Kyle Young		03:50	0-0	0-0	0-0	0	0	0	0	0	0	0	0	0	0	0	-9
5	Lillian Sims		07:50	0-1	0-1	1-2	0	0	0	0	1	1	1	2	0	0	0	-8
Tear	n						1	3	4			0		0				
Tota	als			2-6	0-2	5-7	2	8	10	3	5	9	2	7	0	0	0	-8
	Technical Fouls: NONE									ONE								

Shooting By Period 33.3% 2nd FG% 2-6 0.0% 3PT% 0-2 5-7 71.4% FT% GMFG% 2-6 33.3% **3PT%** 0-2 0.0% 5-7 71.4% FT% Dead Ball Rebounds: 2, 0

Goodpasture Christian - 17

				FG	3P	FT	Re	bou	Inds	Fo	uls	ΤР	10	то	ет	Blo	cks	+/-
NO.	Name		Min	M-A	M-A	M-A	OR	DR	тот	PF	FD	IF	AS	10	31	BS	BA	-/-
10	Sarah Purkey	F	05:11	0-0	0-0	0-0	0	1	1	0	0	0	0	0	0	0	0	6
00	Brooklyn Jones	G	07:05	1-3	1-1	0-0	0	0	0	0	1	3	0	0	3	0	0	11
2	Harper Kate Miles	G	06:27	0-2	0-1	0-0	1	0	1	1	1	0	1	0	0	0	0	4
3	Addi Ruffin	G	08:00	3-5	1-3	0-0	1	0	1	1	0	7	0	0	1	0	0	8
11	Ona Hawkins	G	08:00	3-5	0-1	1-2	0	0	0	0	1	7	2	0	1	0	0	8
23	Madison Sanders		02:28	0-0	0-0	0-0	0	0	0	1	0	0	0	0	0	0	0	1
33	Madi Crocker		00:55	0-0	0-0	0-0	0	0	0	1	0	0	0	0	0	0	0	-4
35	Terrian Lewis		01:54	0-1	0-0	0-0	0	0	0	1	0	0	0	0	0	0	0	6
Tean	n						0	1	1			0		0				
Tota	ls			7-16	2-6	1-2	2	2	4	5	3	17	3	0	5	0	0	8
	Technical Fouls: NONE																	

1	Shootin	ng By P	eriod
	2 nd FG%	7-16	43.8%
	3PT%	2-6	33.3%
	FT%	1-2	50%
	GMFG%	7-16	43.8%
	3PT%	2-6	33.3%
	FT%	1-2	50.0%

Dead Ball Rebounds: 0, 0

	TKA	GPC
Biggest lead	6 (2 nd 4:40)	5 (2 nd 0:01)
Best Scoring Run	5 (2 nd 4:40)	6 (2 nd 0:26)
Lead Changes		1
Times Tied	()
Time with Lead	06:02	01:31

-		
Points from	TKA	GPC
Turnovers	0	11
Paint	4	10
Second Chance	0	2
Fast Breaks	0	6
Bench	1	0

Perio	Period by Period Scoring										
	1st 2nd 3rd 4th										
ТКА	11	9	13	14	47						
GPC	8	17	15	18	58						

by Genius



Official Basketball Box Score - First Half The King's Academy at Goodpasture Christian

03/01/24 Eblen Center, Cookeville, TN King's Academy vs. Goodpasture HS Girls'

Officials: Travis Kiestler, AJ Mason, Adam Buckles

The King's Academy - 20

			FG	3P	FT	Re	ebou	Inds	Fo	uls	ΤР	40	то	c T	Blo	cks		Sho
NO.	Name	Min	M-A	M-A	M-A	OR	DR	тот	PF	FD	IP	AS	10	31	BS	BA	+/-	1 st FG
15	Emily Atchley F	10:43	2-2	0-0	0-0	1	2	3	0	0	4	0	1	0	0	0	-2	3P ⁻
21	Olivia Loveday F	10:47	2-2	0-0	1-1	1	2	3	1	1	5	0	3	0	0	0	4	FT
52	Brady Branam C	14:57	2-5	0-1	0-0	0	3	3	3	1	4	2	2	0	0	0	-2	2 nd FG
2	Tiana Branam G	13:07	1-1	1-1	1-2	0	1	1	0	1	4	1	1	0	0	0	-3	3P ⁻
14	Skylar Walden G	16:00	0-4	0-2	2-2	0	3	3	1	3	2	1	4	1	0	0	-5	FT
5	Lillian Sims	09:13	0-1	0-1	1-2	0	0	0	1	1	1	1	2	0	0	0	-8	GMFG
20	Kyle Young	05:13	0-0	0-0	0-0	0	0	0	0	0	0	0	0	1	0	0	-9	3P'
Tear	n					1	4	5			0		0					FT
Tota	ls		7-15	1-5	5-7	3	15	18	6	7	20	5	13	2	0	0	-5	De
P			•									Т	echr	nical	Fou	ls: N	ONE	

nooting By Period G% 5-9 55.6% PT% 33.3% 1-3 т% 0-0 0% G% 33.3% 2-6 PT% 0.0% 0-2 Т% 5-7 71.4% G% 7-15 46.7% PT% 20.0% 1-5 5-7 71.4% Т%

ead Ball Rebounds: 2, 0

Goodpasture Christian - 25

			FG	3P	FT	Re	bοι	Inds	Fo	uls	ΤР	٨C	то	ет	Blo	cks	+/-
NO.	Name	Min	M-A	M-A	M-A	OR	DR	тот	PF	FD	IF	AS	10	51	BS	BA	T /-
10	Sarah Purkey F	09:20	0-1	0-0	0-0	0	2	2	0	0	0	0	0	1	0	0	6
00	Brooklyn Jones G	14:20	1-3	1-1	0-0	0	1	1	0	1	3	0	0	3	0	0	8
2	Harper Kate Miles G	11:21	2-6	1-4	0-0	1	0	1	1	1	5	2	1	2	0	0	4
3	Addi Ruffin G	16:00	4-8	2-5	0-0	1	0	1	1	1	10	0	1	1	0	0	5
11	Ona Hawkins G	16:00	3-7	0-1	1-2	0	0	0	1	1	7	2	1	1	0	0	5
23	Madison Sanders	04:56	0-1	0-1	0-0	0	0	0	1	0	0	0	0	1	0	0	-2
33	Madi Crocker	04:46	0-0	0-0	0-0	1	1	2	2	2	0	0	1	1	0	0	-7
35	Terrian Lewis	03:17	0-1	0-0	0-0	0	0	0	1	0	0	0	0	0	0	0	6
Tear	n					0	1	1			0		0				
Tota	ls		10-27	4-12	1-2	3	5	8	7	6	25	4	4	10	0	0	5
												Te	echn	ical	Fou	s: N	ONE

Shooting By Period +/-1st FG% 3-11 27.3% 6 **3PT%** 2-6 33.3% 8 FT% 0-0 0% 2nd FG% 7-16 43.8% 4 5 3PT% 2-6 33.3% 1-2 50% FT% 5 10-27 37.0% -2 GMFG% 3PT% 4-12 33.3% -7 1-2 50.0% FT% 6

Dead Ball Rebounds: 0, 0

	TKA	GPC					
Biggest lead	6 (2 nd 4:40)	5 (2 nd 0:01)					
Best Scoring Run	7 (1 st 2:01)	6 (2 nd 0:26)					
Lead Changes	3	3					
Times Tied	2						
Time with Lead	09:26	03:20					

Points from	TKA	GPC
Turnovers	2	16
Paint	12	12
Second Chance	0	2
Fast Breaks	2	8
Bench	1	0

	Period by Period Scoring									
	1st	2nd	3rd	4th	тот					
ТКА	11	9	13	14	47					

17 15 18 58

GPC 8

by G Genius



Official Basketball Playby Play- 3rd Period The King's Academy at Goodpasture Christian

03/01/24 Eblen Center, Cookeville, TN King's Academy vs. Goodpasture HS Girls'

Officials: Travis Kiestler, AJ Mason, Adam Buckles

Period Starte GPC		2 Miles H	3 Ruffi	~ A		11 Hawkins O
					10 Purkey S	
TKA	2 Branam T	14 Walden S	15 Atch	ney⊨	21 Loveday O	52 Branam B
Game Time	GPC		Score	Diff		TKA
08:00	35 LEWIS T substitution out					
08:00	10 PURKEY S substitution in					
08:00					5 SIMS L substitution ou	
08:00					20 YOUNG K substitutio	
08:00					21 LOVEDAY O substitu	
08:00					52 BRANAMB substituti	
07:40					52 BRANAMB 2pt FG in	
07:36					52 BRANAMB offensive	()
07:36			25-22	3	52 BRANAMB 2pt FG se made (6)	econd chance in the paint, layup
07:19	00 JONES B foul drawn (2)				2 BRANAMT foul persor	nal (1 - 1)
06:58	3 RUFFIN A 3pt FG , jump shot missed					
06:53					14 WALDEN S defensive	
06:47	10 PURKEYS steal (2)				14 WALDEN S turnover	bad pass (5)
06:42	2 MLES H 2pt FG fast break from turnover driving layup made (7)	in the paint,	27-22	5		
06:42	10 PURKEY S assist (1)					
06:33					14 WALDEN S 2pt FG or missed	utside the paint, pull up jump shot
06:28	10 PURKEYS defensive rebound (3)					
06:25	00 JONES B 3pt FG fast break, jump shot	made (6)	30-22	8		
06:25	11 HAWKINS O assist (3)					
05:53					52 BRANAMB 2pt FG in	the paint, hook shot missed
05:51	defensive rebound (10)					
05:51	10 PURKEYS substitution out					
05:51	33 CROCKER Msubstitution in					
05:34	11 HAWKINS O 2pt FG in the paint, pull up missed	jump shot				
05:31	33 CROCKER Moffensive rebound (3)					
05:29	3 RUFFIN A 3pt FG second chance, jump	shot missed				
05:26					14 WALDEN S defensive	e rebound (5)
05:21	2 MILES H foul personal (2 - 1)				14 WALDEN S foul draw	<i>v</i> n (4)
05:12	jump ball situation					
05:12	33 CROCKER Msteal (2)				14 WALDEN S turnover	lost ball (6)
04:40	11 HAWKINS O 2pt FG from turnover in the layup made (9)	e paint, driving	32-22	10		
04:33					14 WALDEN S 3pt FG,	pull up jump shot missed
04:29					52 BRANAMB offensive	rebound (5)
04:29	33 CROCKER Mfoul personal (3 - 2)				52 BRANAMB foul draw	n (2)
04:29	33 CROCKER Msubstitution out					
04:29	35 LEWIS T substitution in					
04:24	00 JONES B foul shooting (1 - 3)				2 BRANAMT foul drawn	(2)
04:24			32-23	9	2 BRANAMT free throw	1 - 2 made (5)
04:24	2 MLES H substitution out					
04:24	10 PURKEYS substitution in					





Official Basketball Playby Play- 3rd Period The King's Academy at Goodpasture Christian

03/01/24 Eblen Center, Cookeville, TN King's Academy vs. Goodpasture HS Girls'

Officials: Travis Kiestler, AJ Mason, Adam Buckles

Game Time	GPC	Score	Diff	ТКА
04:24		32-24	8	2 BRANAMT free throw 2 - 2 made (6)
04:08	10 PURKEY S 3pt FG, jump shot missed			
04:02	offensive rebound (12)			
03:51	3 RUFFIN A 3pt FG second chance, jump shot made (13)	35-24	11	
03:51	35 LEWIS T assist (1)			
03:48	Timeout 60 Sec			
03:31				52 BRANAMB 2pt FG in the paint, layup missed
03:28				52 BRANAMB offensive rebound (6)
03:27	35 LEWS T foul shooting (2 - 4)			52 BRANAMB foul drawn (3)
03:27				52 BRANAMB free throw 1 - 2 missed
03:27				offensive dead ball rebound (3)
03:27		35-25	10	52 BRANAMB free throw 2 - 2 made (7)
03:02	10 PURKEY S 2pt FG in the paint, driving layup blocked			
03:02				52 BRANAMB block (1)
02:59				52 BRANAMB defensive rebound (7)
02:52		35-28	7	14 WALDEN S 3pt FG , jump shot made (5)
02:28	11 HAWKINS O foul drawn (2)			14 WALDEN S foul shooting (2 - 2)
02:28	11 HAWKINS O free throw 1 - 2 made (10)	36-28	8	
02:28	00 JONES B substitution out	00 20		
02:28	10 PURKEY S substitution out			
02:28	35 LEWS T substitution out			
02:28	2 MLES H substitution in			
02:28	23 SANDERS Msubstitution in			
02:28	33 CROCKER Msubstitution in			
02:28		27.20	9	
	11 HAWKINS O free throw 2 - 2 made (11)	37-28	9	14 WALDEN S ant EC in the point driving low proceed
02:19				14 WALDEN S 2pt FG in the paint, driving layup missed
02:16	23 SANDERS M defensive rebound (1)			50 DDANIANAD faul nomenal (4 - 2)
02:15	23 SANDERS M foul drawn (1)			52 BRANAMB foul personal (4 - 3)
02:15				52 BRANAMB substitution out
02:15				20 YOUNG K substitution in
01:54	3 RUFFIN A 3pt FG , jump shot missed			
01:51				15 ATCHLEY E defensive rebound (4)
01:41	2 MLES H foul shooting (3 - 5)		-	14 WALDEN S foul drawn (5)
01:41		37-29	8	14 WALDEN S free throw 1 - 2 made (6)
01:41	3 RUFFIN A substitution out			
01:41	00 JONES B substitution in			
01:41		37-30	7	14 WALDEN S free throw 2 - 2 made (7)
01:08	33 CROCKER M2pt FG in the paint, driving layup made (2)	39-30	9	
01:08	33 CROCKER Mfoul drawn (3)			15 ATCHLEY E foul shooting (1 - 4)
01:08	2 MLES H substitution out			
01:08	23 SANDERS M substitution out			
01:08	3 RUFFIN A substitution in			
01:08	10 PURKEYS substitution in			
01:08	33 CROCKER Mfree throw 1 - 1 made (3)	40-30	10	
00:51				20 YOUNG K turnover travel (1)
00:23	00 JONES B turnover travel (1)			
00:23	3 RUFFIN A foul personal (2 - 6)			14 WALDEN S foul drawn (6)
00:23		40-31	9	14 WALDEN S free throw 1 - 2 made (8)
00:23				14 WALDEN S free throw 2 - 2 missed





Official Basketball Play by Play - 3rd Period **The King's Academy at Goodpasture Christian** 0//01/24 Elan Conter Confermile Th

03/01/24 Eblen Center, Cookeville, TN King's Academy vs. Goodpasture HS Girls'

Officials: Travis Kiestler, AJ Mason, Adam Buckles

Game Time	GPC	Score	Diff	ТКА
00:22	11 HAWKINS O defensive rebound (1)			
00:08	11 HAWKINS O 2pt FG in the paint, driving layup missed			
00:05				2 BRANAMT defensive rebound (2)
00:05	11 HAWKINS O foul personal (2 - 7)			2 BRANAMT foul drawn (3)
00:05	11 HAWKINS O substitution out			
00:05	2 MLES H substitution in			
00:05		40-32	8	2 BRANAMT free throw 1 - 2 made (7)
00:05		40-33	7	2 BRANAMT free throw 2 - 2 made (8)
00:00	00 JONES B 3pt FG , pull up jump shot missed			
00:00	offensive dead ball rebound (1)			
	B	ND OF PERIOD		·
	G	PC 40-33 TKA		





Official Basketball Box Score - 3rd Period The King's Academy at Goodpasture Christian

03/01/24 Eblen Center, Cookeville, TN King's Academy vs. Coodpasture HS Girls'

Officials: Travis Kiestler, AJ Mason, Adam Buckles

The King's Academy - 13

			FG	3P	FT	Re	bou	Inds	Fo	uls	TPAS		то	ет	Blo	cks	+/-
NO.	Name	Min	M-A	M-A	M-A	OR	DR	TOT	PF	FD	IF	2	10	31	BS	BA	+/-
15	Emily Atchley F	08:00	0-0	0-0	0-0	0	1	1	1	0	0	0	0	0	0	0	-2
21	Olivia Loveday F	08:00	0-0	0-0	0-0	0	0	0	0	0	0	0	0	0	0	0	-2
52	Brady Branam C	05:45	1-4	0-0	1-2	3	1	4	1	2	3	0	0	0	1	0	-4
2	Tiana Branam G	08:00	0-0	0-0	4-4	0	1	1	1	2	4	0	0	0	0	0	-2
14	Skylar Walden G	08:00	1-4	1-2	3-4	0	2	2	1	3	6	0	2	0	0	0	-2
5	Lillian Sims	00:00	0-0	0-0	0-0	0	0	0	0	0	0	0	0	0	0	0	0
20	Kyle Young	02:15	0-0	0-0	0-0	0	0	0	0	0	0	0	1	0	0	0	2
Tear	n					0	0	0			0		0				
Tota	ls		2-8	1-2	8-10	3	5	8	4	7	13	0	3	0	1	0	-2
												Т	echr	nical	Fou	ls: N	ONE

Shooting By Period 3rd FG% 2-8 25.0% 50.0% 3PT% 1-2 8-10 80% FT% GMFG% 2-8 25.0% **3PT%** 1-2 50.0% 8-10 80.0% FT%

Dead Ball Rebounds: 1, 0

Goodpasture Christian - 15

			FG	3P	FT	Re	bou	Inds	Fo	uls	TPAS		то	ет	Blo	cks	+/-
NO.	Name	Min	M-A	M-A	M-A	OR	DR	тот	PF	FD	IF	2	10	5	BS	BA	+ /-
10	Sarah Purkey F	05:13	0-2	0-1	0-0	0	1	1	0	0	0	1	0	1	0	1	0
00	Brooklyn Jones G	07:13	1-2	1-2	0-0	0	0	0	1	1	3	0	1	0	0	0	2
2	Harper Kate Miles G	05:01	1-1	0-0	0-0	0	0	0	2	0	2	0	0	0	0	0	3
3	Addi Ruffin G	07:27	1-4	1-4	0-0	0	0	0	1	0	3	0	0	0	0	0	1
11	Ona Hawkins G	07:55	1-3	0-0	2-2	0	1	1	1	1	4	1	0	0	0	0	4
33	Madi Crocker	03:50	1-1	0-0	1-1	1	0	1	1	1	3	0	0	1	0	0	1
35	Terrian Lewis	02:01	0-0	0-0	0-0	0	0	0	1	0	0	1	0	0	0	0	-2
23	Madison Sanders	01:20	0-0	0-0	0-0	0	1	1	0	1	0	0	0	0	0	0	1
Tear	n					1	1	2			0		0				
Tota	ls		5-13	2-7	3-3	2	4	6	7	4	15	3	1	2	0	1	2
												Т	echr	nical	Fou	ls: N	ONE

	Shootin	ng By P	eriod
	3 rd FG%	5-13	38.5%
	3PT%	2-7	28.6%
	FT%	3-3	100%
Ŀ	GM FG%	5-13	38.5%
	3PT%	2-7	28.6%
Ŀ	FT%	3-3	100.0%

Dead Ball Rebounds: 1,0

	TKA GPC						
Biggest lead	0 (1 st 8:00)	11 (3 rd 3:51)					
Best Scoring Run	4 (3 rd 2:52)	7 (3 rd 4:40)					
Lead Changes		0					
Times Tied		0					
Time with Lead	00:00	07:40					

Points from	TKA	GPC
Turnovers	1	4
Paint	2	6
Second Chance	5	3
Fast Breaks	0	5
Bench	0	3

Period by Period Scoring										
	1st	1st 2nd 3rd 4th TO								
ТКА	11	9	13	14	47					
GPC	8	17	15	18	58					

by Genius



Official Basketball PlaybyPlay- 4th Period The King's Academy at Goodpasture Christian

03/01/24 Eblen Center, Cookeville, TN King's Academy vs. Goodpasture HS Girls'

Officials: Travis Kiestler, AJ Mason, Adam Buckles

Period Starte	rs:					
GPC	00 Jones B 2	Miles H	3 Ruffi	nA	10 Purkey S	11 Hawkins O
ТКА	2 Branam T 14	Walden S	15 Atcl	hleyE	21 Loveday O	52 Branam B
Game Time	GPC		Score	Diff		ТКА
08:00	33 CROCKER Msubstitution out					
08:00	11 HAWKINS O substitution in					
08:00					20 YOUNG K substitution	on out
08:00					52 BRANAMB substitut	ion in
07:47					15 ATCHLEY E 3pt FG,	jump shot missed
07:43	11 HAWKINS O defensive rebound (2)					
07:37	11 HAWKINS O 2pt FG fast break in the pair made (13)	nt, driving layup	42-33	9		
07:17					14 WALDEN S turnover	(7)
06:46	2 MLES H 2pt FG from turnover in the paint, missed	driving layup				
06:43					15 ATCHLEY E defensiv	ve rebound (5)
06:37					14 WALDEN S 3pt FG,	jump shot missed
06:33					15 ATCHLEY E offensiv	e rebound (6)
06:33					21 LOVEDAY O substitu	tion out
06:33					5 SIMS L substitution in	
06:29			42-35	7	14 WALDEN S 2pt FG s layup made (10)	econd chance in the paint, driving
06:14	11 HAWKINS O 2pt FG in the paint, pull up ju (15)	ump shot made	44-35	9		
05:59			44-38	6	14 WALDEN S 3pt FG,	jump shot made (13)
05:44	11 HAWKINS O 2pt FG in the paint, driving la	ayup made (17)	46-38	8		
05:29					14 WALDEN S turnover	travel (8)
05:29	2 MLES H substitution out					
05:29	10 PURKEYS substitution out					
05:29	23 SANDERS M substitution in					
05:29	33 CROCKER Msubstitution in					
05:18	3 RUFFIN A 3pt FG from turnover, jump sho	tmissed				
05:15					14 WALDEN S defensiv	
05:05					2 BRANAMT 2pt FG out	side the paint, jump shot missed
05:00	00 JONES B defensive rebound (2)					
04:45	23 SANDERS M2pt FG in the paint, pull up j (2)	ump shot made	48-38	10		
04:45	00 JONES B assist (1)					
04:26	33 CROCKER Mfoul drawn (4)				52 BRANAMB foul offer	isive (5 - 1)
04:26					52 BRANAMB turnover	offensive (3)
04:26	00 JONES B substitution out					
04:26	33 CROCKER Msubstitution out					
04:26	2 MILES H substitution in					
04:26	35 LEWIS T substitution in					
04:26					52 BRANAMB substitut	ion out
04:26					21 LOVEDAY O substitu	tion in
04:07	3 RUFFIN A2pt FG from turnover in the pain shot blocked	t, floating jump				
04:07					15 ATCHLEY E block (1)





Game Time

04:01

GPC

3 RUFFIN A offensive rebound (2)

Official Basketball Playby Play-4th Period The King's Academy at Goodpasture Christian

Officials: Travis Kiestler, AJ Mason, Adam Buckles

TKA

20 YOUNG K foul personal (1 - 3)

03/01/24 Eblen Center, Cookeville, TN King's Academy vs. Goodpasture HS Girls'

Diff

Score

04:01	3 RUFFIN A offensive rebound (2)			
03:58	jump ball situation			
03:58				21 LOVEDAY O substitution out
03:58				20 YOUNG K substitution in
03:47	3 RUFFIN Aturnover lost ball (2)			2 BRANAMT steal (1)
03:30				14 WALDEN S 2pt FG from turnover outside the paint, jump shot missed
03:27	11 HAWKINS O defensive rebound (3)			
03:26	11 HAWKINS O turnover dribbling violation (2)			
03:26	3 RUFFIN Asubstitution out			
03:26	23 SANDERS M substitution out			
03:26	35 LEWIS T substitution out			
03:26	00 JONES B substitution in			
03:26	10 PURKEYS substitution in			
03:26	33 CROCKER Msubstitution in			
03:23		48-41	7	20 YOUNG K 3pt FG from turnover, jump shot made (3)
03:23				14 WALDEN S assist (2)
03:05	2 MLES H 3pt FG, jump shot missed			
03:02	33 CROCKER Moffensive rebound (4)			
03:01	33 CROCKER M2pt FG second chance in the paint, layup made (5)	50-41	9	
02:48				14 WALDEN S 3pt FG , jump shot missed
02:45	10 PURKEYS defensive rebound (4)			
02:33	33 CROCKER M2pt FG in the paint, layup made (7)	52-41	11	
02:33	10 PURKEY S assist (2)			
02:22		52-43	9	2 BRANAMT 2pt FG in the paint, driving layup made (10)
02:21	00 JONES B foul shooting (2 - 1)			2 BRANAMT foul drawn (4)
02:21	10 PURKEYS substitution out			
02:21	3 RUFFIN Asubstitution in			
02:21				2 BRANAMT free throw 1 - 1 missed
02:20	11 HAWKINS O defensive rebound (4)			
02:13	00 JONES B 3pt FG fast break, jump shot missed			
02:10				20 YOUNG K defensive rebound (1)
02:09	2 MLES H steal (3)			20 YOUNG K turnover lost ball (2)
02:01	00 JONES B 2pt FG from turnover in the paint, driving layup missed			
01:59				14 WALDEN S defensive rebound (7)
01:54	2 MLES H foul shooting (4 - 2)			14 WALDEN S foul drawn (7)
01:54		52-44	8	14 WALDEN S free throw fast break 1 - 2 made (14)
01:54		52-45	7	14 WALDEN S free throw fast break 2 - 2 made (15)
01:38	11 HAWKINS O foul drawn (3)			14 WALDEN S foul personal (3 - 2)
01:33	Timeout 30 Sec			
01:19	11 HAWKINS O 2pt FG in the paint, driving layup made (19)	54-45	9	
01:07		54-47	7	14 WALDEN S 2pt FG in the paint, floating jump shot made (17)
00:50	33 CROCKER M2pt FG in the paint, layup missed			
00:47	00 JONES B offensive rebound (3)			
00:46	00 JONES B 2pt FG second chance in the paint, driving layup made (8)	56-47	9	
00:34				2 BRANAMT turnover travel (2)
00.00				



00:26

00 JONES B foul drawn (3)



Official Basketball Play by Play- 4th Period **The King's Academy at Goodpasture Christian** 0//01/24 Elen Center Conferrille Th

03/01/24 Eblen Center, Cookeville, TN King's Academy vs. Goodpasture HS Girls'

Officials: Travis Kiestler, AJ Mason, Adam Buckles

Game Time	GPC	Score	Diff	ТКА					
00:26	33 CROCKER Msubstitution out	out							
00:26	10 PURKEYS substitution in								
00:23	11 HAWKINS O foul drawn (4)			5 SIMS L foul personal (2 - 4)					
00:11	00 JONES B foul drawn (4)			2 BRANAMT foul personal (2 - 5)					
00:11	00 JONES B free throw 1 - 2 made (9)	57-47	10						
00:11	00 JONES B free throw 2 - 2 made (10)	58-47	11						
00:11	3 RUFFIN Asubstitution out								
00:11	23 SANDERS Msubstitution in								
00:11	35 LEWIS T substitution in								
00:11	00 JONES B substitution out								
00:02				14 WALDEN S 3pt FG, jump shot missed					
00:00	23 SANDERS M defensive rebound (2)								
	END OF GAME								
	GPC 58-47 TKA								





Official Basketball Box Score - 4th Period The King's Academy at Goodpasture Christian

03/01/24 Eblen Center, Cookeville, TN King's Academy vs. Goodpasture HS Girls'

Officials: Travis Kiestler, AJ Mason, Adam Buckles

The King's Academy - 14

			FG	3P	FT	Re	bou	Inds	Fo	uls	ΤР		то	ет	Blo	cks	+/-
NO.	Name	Min	M-A	M-A	M-A	OR	DR	тот	PF	FD	IF	2	10	31	BS	BA	+/-
15	Emily Atchley F	08:00	0-1	0-1	0-0	1	1	2	0	0	0	0	0	0	1	0	-4
21	Olivia Loveday F	01:55	0-0	0-0	0-0	0	0	0	0	0	0	0	0	0	0	0	-2
52	Brady Branam C	03:34	0-0	0-0	0-0	0	0	0	1	0	0	0	1	0	0	0	-3
2	Tiana Branam G	08:00	1-2	0-0	0-1	0	0	0	1	1	2	0	1	1	0	0	-4
14	Skylar Walden G	08:00	3-7	1-4	2-2	0	2	2	1	1	9	1	2	0	0	0	-4
5	Lillian Sims	06:33	0-0	0-0	0-0	0	0	0	1	0	0	0	0	0	0	0	-2
20	Kyle Young	03:58	1-1	1-1	0-0	0	1	1	1	0	3	0	1	0	0	0	-1
Tear	n					0	0	0			0		0				
Tota	ls		5-11	2-6	2-3	1	4	5	5	2	14	1	5	1	1	0	-4
	Technical Fouls: NONE								ONE								

Shooting By Period 4th FG% 5-11 45.5% 33.3% 3PT% 2-6 2-3 66.7% FT% GM FG% 5-11 45.5% 3PT% 2-6 33.3% FT% 2-3 66.7% Dead Ball Rebounds: 0, 0

Goodpasture Christian - 18

				FG	3P	FT	Re	bou	Inds	Fo	uls	ТР		то	ет	Blo	cks	+/-
NO.	Name		Min	M-A	M-A	M-A	OR	DR	тот	PF	FD	IF	2	10	31	BS	BA	-/-
10	Sarah Purkey	F	04:03	0-0	0-0	0-0	0	1	1	0	0	0	1	0	0	0	0	2
00	Brooklyn Jones	G	06:48	1-3	0-1	2-2	1	1	2	1	2	4	1	0	0	0	0	4
2	Harper Kate Miles	G	06:57	0-2	0-1	0-0	0	0	0	1	0	0	0	0	1	0	0	2
3	Addi Ruffin	G	06:43	0-2	0-1	0-0	1	0	1	0	0	0	0	1	0	0	1	5
11	Ona Hawkins	G	08:00	4-4	0-0	0-0	0	3	3	0	2	8	0	1	0	0	0	4
23	Madison Sanders		02:15	1-1	0-0	0-0	0	1	1	0	0	2	0	0	0	0	0	2
33	Madi Crocker		04:02	2-3	0-0	0-0	1	0	1	0	1	4	0	0	0	0	0	1
35	Terrian Lewis		01:12	0-0	0-0	0-0	0	0	0	0	0	0	0	0	0	0	0	0
Tear	n						0	0	0			0		0				
Tota	ls			8-15	0-3	2-2	3	6	9	2	5	18	2	2	1	0	1	4
	Technical Fouls: NONE																	

_			
	Shootin	ng By P	eriod
4	th FG%	8-15	53.3%
	3PT%	0-3	0.0%
	FT%	2-2	100%
C	SMFG%	8-15	53.3%
	3PT%	0-3	0.0%
	FT%	2-2	100.0%

Dead Ball Rebounds: 0, 0

	TKA	GPC
Biggest lead	0 (1 st 8:00)	11 (4 th 2:33)
Best Scoring Run	4 (4 th 1:54)	4 (4 th 4:45)
Lead Changes		0
Times Tied		0
Time with Lead	00:00	07:47

	-	-
Points from	TKA	GPC
Turnovers	3	2
Paint	6	16
Second Chance	2	4
Fast Breaks	2	2
Bench	3	6

Perio	Period by Period Scoring										
	1st 2nd 3rd 4th TO										
ТКА	11	9	13	14	47						
GPC	8	17	15	18	58						

by Genius



Official Basketball Box Score - Second Half The King's Academy at Goodpasture Christian

03/01/24 Eblen Center, Cookeville, TN King's Academy vs. Goodpasture HS Girls'

Officials: Travis Kiestler, AJ Mason, Adam Buckles

The King's Academy - 27

			FG	3P	FT	Re	bou	Inds	Fo	uls	тп	40	то	ст	Blo	cks	.,	S
NO.	Name	Min	M-A	M-A	M-A	OR	DR	тот	PF	FD	IP	AS	10	31	BS	BA	+/-	3rd
15	Emily Atchley F	16:00	0-1	0-1	0-0	1	2	3	1	0	0	0	0	0	1	0	-6	:
21	Olivia Loveday F	09:55	0-0	0-0	0-0	0	0	0	0	0	0	0	0	0	0	0	-4	
52	Brady Branam C	09:19	1-4	0-0	1-2	3	1	4	2	2	3	0	1	0	1	0	-7	4 th
2	Tiana Branam G	16:00	1-2	0-0	4-5	0	1	1	2	3	6	0	1	1	0	0	-6	;
14	Skylar Walden G	16:00	4-11	2-6	5-6	0	4	4	2	4	15	1	4	0	0	0	-6	
20	Kyle Young	06:13	1-1	1-1	0-0	0	1	1	1	0	3	0	2	0	0	0	1	GM
5	Lillian Sims	06:33	0-0	0-0	0-0	0	0	0	1	0	0	0	0	0	0	0	-2	
Tear	n					0	0	0			0		0					
Tota	als		7-19	3-8	10-13	4	9	13	9	9	27	1	8	1	2	0	-6	I
												Te	echn	ical	Foul	s: N	ONE	

Shooting By Period 2-8 25.0% FG% 3PT% 50.0% 1-2 8-10 80% FT% 5-11 45.5% FG% 3PT% 2-6 33.3% FT% 2-3 66.7% FG% 7-19 36.8% 3PT% 3-8 37.5% FT% 10-13 76.9%

Dead Ball Rebounds: 1, 0

Goodpasture Christian - 33

			FG	3P	FT	Re	bou	unds	Fo	uls	тр	76	то	ет	Blo	cks	+/-
NO.	Name	Min	M-A	M-A	M-A	OR	DR	тот	PF	FD	IF	2	10	31	BS	BA	-/-
10	Sarah Purkey F	09:16	0-2	0-1	0-0	0	2	2	0	0	0	2	0	1	0	1	2
00	Brooklyn Jones G	14:01	2-5	1-3	2-2	1	1	2	2	3	7	1	1	0	0	0	6
2	Harper Kate Miles	11:58	1-3	0-1	0-0	0	0	0	3	0	2	0	0	1	0	0	5
3	Addi Ruffin G	14:10	1-6	1-5	0-0	1	0	1	1	0	3	0	1	0	0	1	6
11	Ona Hawkins G	15:55	5-7	0-0	2-2	0	4	4	1	3	12	1	1	0	0	0	8
33	Madi Crocker	07:52	3-4	0-0	1-1	2	0	2	1	2	7	0	0	1	0	0	2
35	Terrian Lewis	03:13	0-0	0-0	0-0	0	0	0	1	0	0	1	0	0	0	0	-2
23	Madison Sanders	03:35	1-1	0-0	0-0	0	2	2	0	1	2	0	0	0	0	0	3
Tear	n					1	1	2			0		0				
Tota	als		13-28	2-10	5-5	5	10	15	9	9	33	5	3	3	0	2	6

+/-	Shootin	ig By P	eriod
T/-	3 rd FG%	5-13	38.5%
2	3PT%	2-7	28.6%
6	FT%	3-3	100%
5	4 th FG%	8-15	53.3%
6	3PT%	0-3	0.0%
8	FT%	2-2	100%
2	GMFG%	13-28	46.4%
-2	3PT%	2-10	20.0%
3	FT%	5-5	100.0%

Dead Ball Rebounds: 1,0

	TKA	GPC
Biggest lead	0 (1 st 8:00)	11 (3 rd 3:51)
Best Scoring Run	4 (3 rd 2:52)	7 (3 rd 4:40)
Lead Changes		0
Times Tied		0
Time with Lead	00:00	15:40

Points from	TKA	GPC
Turnovers	4	6
Paint	8	22
Second Chance	7	7
Fast Breaks	2	7
Bench	3	9

Technical Fouls: NONE

Peric	Period by Period Scoring												
	1st	2nd	3rd	4th	тот								
ТКА	11	9	13	14	47								
GPC	8	17	15	18	58								

by G Genius



Official Basketball Box Score - Final University School of Jackson at Goodpasture Christian School 03/02/24

University School of Jackson vs Goodpasture Christian School

Officials: Adam Buckles, Stacey Rymer, A.J. Mason

University School of Jackson - 70 Record: 1-0

			FG	3P	FT	Re	bou	Inds	Fo	uls	тр	46	то	ет	Blo	cks	_ب
NO.	Name	Min	M-A	M-A	M-A	OR	DR	тот	PF	FD	IP	AS	10	51	BS	BA	+/-
3	Ellen Driver	42:40	2-4	1-2	3-4	2	5	7	3	4	8	0	3	0	0	0	13
5	Lilly Teague	37:24	5-6	5-6	1-2	1	3	4	4	1	16	1	1	1	0	0	14
10	Mia Spellings	15:40	2-5	1-4	0-0	1	0	1	1	1	5	1	2	0	0	0	3
15	Sophie King	42:10	2-6	1-4	2-2	0	4	4	3	2	7	1	2	0	0	1	16
20	Haylen Ayers	44:00	9-25	3-5	9-12	4	8	12	4	10	30	6	5	4	1	0	12
21	Ava Barham	36:46	2-9	0-0	0-1	6	11	17	1	2	4	2	4	0	0	0	3
22	Jesse Via	01:20	0-0	0-0	0-0	0	0	0	0	0	0	0	0	0	0	0	-1
Tean	n					0	3	3			0		0				
Tota	ls		22-55	11-21	15-21	14	34	48	16	20	70	11	17	5	1	1	12

Technical Fouls: NONE

3PT% 4-8 50.09 FT% 0-0 09 2nd FG% 1-7 14.39 3PT% 0-1 0.09 3rd FG% 1-7 14.39 3PT% 0-1 0.09 3rd FG% 5-14 35.79 3PT% 3-5 60.09 FT% 0-1 09 4th FG% 3-8 37.59 3PT% 1-3 33.39 FT% 3-4 759 OT FG% 7-12 58.39 3PT% 3-4 75.09 FT% 12-16 759 GMFG% 22-55 40.09 3PT% 11-21 52.49	-			
3PT% 4-8 50.09 FT% 0-0 09 2 nd FG% 1-7 14.39 3PT% 0-1 0.09 FT% 0-0 09 3 rd FG% 5-14 35.79 3PT% 3-5 60.09 FT% 0-1 09 4 th FG% 3-8 37.59 3PT% 1-3 33.39 FT% 3-4 759 OT FG% 7-12 58.39 3PT% 3-4 75.09 FT% 3-4 75.99 GM FG% 22-55 40.09 3PT% 11-21 52.49 FT% 15-21 71.49	Sho	ootir	ng By P	eriod
FT% 0-0 09 2 nd FG% 1-7 14.39 3PT% 0-1 0.09 FT% 0-0 09 3rd FG% 5-14 35.79 3PT% 3-5 60.09 FT% 0-1 09 4 th FG% 3-8 37.59 3PT% 1-3 33.39 FT% 3-4 759 OT FG% 7-12 58.39 3PT% 3-4 75.09 FT% 3-4 75.90 GM FG% 22-55 40.09 3PT% 11-21 52.49 FT% 15-21 71.49	1 st FG	i%	6-14	42.9%
2 nd FG% 1-7 14.39 3PT% 0-1 0.09 FT% 0-0 09 3 rd FG% 5-14 35.79 3PT% 3-5 60.09 FT% 0-1 09 4 th FG% 3-8 37.59 3PT% 1-3 33.39 FT% 3-4 759 OT FG% 7-12 58.39 3PT% 3-4 75.09 FT% 12-16 759 GMFG% 22-55 40.09 3PT% 11-21 52.49 FT% 15-21 71.49	3P	Т%	4-8	50.0%
3PT% 0-1 0.09 FT% 0-0 09 3rd FG% 5-14 35.79 3PT% 3-5 60.09 FT% 0-1 09 4th FG% 3-8 37.59 3PT% 1-3 33.39 FT% 3-4 759 OT FG% 7-12 58.39 3PT% 3-4 75.09 FT% 12-16 759 GM FG% 22-55 40.09 3PT% 11-21 52.49 FT% 15-21 71.49	FT	%	0-0	0%
FT% 0-0 09 3rd FG% 5-14 35.79 3PT% 3-5 60.09 FT% 0-1 09 4 th FG% 3-8 37.59 3PT% 1-3 33.39 FT% 3-4 759 OT FG% 7-12 58.39 3PT% 3-4 75.09 FT% 12-16 759 GMFG% 22-55 40.09 3PT% 11-21 52.49 FT% 15-21 71.49	2 nd FG	i%	1-7	14.3%
3rd FG% 5-14 35.79 3PT% 3-5 60.09 FT% 0-1 09 4 th FG% 3-8 37.59 3PT% 1-3 33.39 FT% 3-4 759 OT FG% 7-12 58.39 3PT% 3-4 75.09 FT% 12-16 759 GM FG% 22-55 40.09 3PT% 11-21 52.49 FT% 15-21 71.49	3P	Т%	0-1	0.0%
3PT% 3-5 60.09 FT% 0-1 09 4 th FG% 3-8 37.59 3PT% 1-3 33.39 FT% 3-4 759 OT FG% 7-12 58.39 3PT% 3-4 75.09 FT% 12-16 759 GMFG% 22-55 40.09 3PT% 11-21 52.49 FT% 15-21 71.49	FT	%	0-0	0%
FT% 0-1 0% 4 th FG% 3-8 37.5% 3PT% 1-3 33.3% FT% 3-4 75% OT FG% 7-12 58.3% 3PT% 3-4 75.0% FT% 3-4 75.0% FT% 12-16 75% GMFG% 22-55 40.0% 3PT% 11-21 52.4% FT% 15-21 71.4%	3 rd FG	i%	5-14	35.7%
4th FG% 3-8 37.5% 3PT% 1-3 33.3% FT% 3-4 75% OT FG% 7-12 58.3% 3PT% 3-4 75.0% FT% 12-16 75% GMFG% 22-55 40.0% 3PT% 11-21 52.4% FT% 15-21 71.4%	3P	Т%	3-5	60.0%
3PT% 1-3 33.39 FT% 3-4 759 OT FG% 7-12 58.39 3PT% 3-4 75.09 FT% 12-16 759 GMFG% 22-55 40.09 3PT% 11-21 52.49 FT% 15-21 71.49	FT	%	0-1	0%
FT% 3-4 75% OT FG% 7-12 58.3% 3PT% 3-4 75.0% FT% 12-16 75% GM FG% 22-55 40.0% 3PT% 11-21 52.4% FT% 15-21 71.4%	4 th FG	i%	3-8	37.5%
OT FG% 7-12 58.39 3PT% 3-4 75.09 FT% 12-16 759 GM FG% 22-55 40.09 3PT% 11-21 52.49 FT% 15-21 71.49	3P	Т%	1-3	33.3%
3PT% 3-4 75.09 FT% 12-16 759 GMFG% 22-55 40.09 3PT% 11-21 52.49 FT% 15-21 71.49	FT	%	3-4	75%
FT% 12-16 75% GMFG% 22-55 40.0% 3PT% 11-21 52.4% FT% 15-21 71.4%	OT FG	i%	7-12	58.3%
GMFG% 22-55 40.09 3PT% 11-21 52.49 FT% 15-21 71.49	3P	Т%	3-4	75.0%
3PT% 11-21 52.49 FT% 15-21 71.49	FT	%	12-16	75%
FT% 15-21 71.4%	GMFG	i%	22-55	40.0%
	3P	Т%	11-21	52.4%
Dead Ball Rebounds: 1	FT	%	15-21	71.4%
	De	ad B	all Rebo	unds: 1, (

Good	lpasture Christian School - 5	58 R	ecord: ()-1															
			FG	3P	FT	Re	bou	Inds	Fo	uls	ΤР	29	то	ет	Blo	ocks	+/-	Shoot	ing By I
NO.	Name	Min	M-A	M-A	M-A	OR	DR	тот	PF	FD	IF	AS	10	31	BS	BA		1 st FG%	4-14
00	Brooklyn Jones	40:55	7-18	2-8	2-4	1	2	3	1	7	18	1	1	2	0	0	-14	3PT%	1-5
2	Harper Kate Miles	16:50	1-9	1-4	0-0	1	2	3	2	0	3	0	0	0	0	0	-16	FT%	0-0
3	Addi Ruffin	35:17	4-6	1-2	0-0	2	2	4	5	0	9	1	1	3	0	0	0	2 nd FG%	3-11
10	Sarah Purkey	37:37	4-5	1-2	0-0	2	3	5	5	0	9	0	0	2	1	0	-1	3PT%	1-5
11	La'zaviona Hawkins	43:54	5-16	0-4	9-11	0	3	3	3	8	19	1	1	4	0	0	-10	FT%	3-4
23	Madison Sanders	08:10	0-0	0-0	0-0	0	1	1	1	0	0	0	1	0	0	0	-4	3 rd FG%	8-13
33	Madi Crocker	35:45	0-5	0-2	0-0	0	6	6	3	1	0	0	3	0	0	1	-12	3PT%	. – .
35	Terrian Lewis	01:26	0-0	0-0	0-0	0	1	1	0	0	0	0	0	0	0	0	-1	FT%	0-0
15	Ava Hayes	00:06	0-0	0-0	0-0	0	0	0	0	0	0	0	0	0	0	0	-2	4 th FG%	2-8
Tear	n					1	4	5			0		0					3PT%	
Tota	als		21-59	5-22	11-15	7	24	31	20	16	58	3	7	11	1	1	-12	FT%	0-0
. 54			2.00	0 LL		'	- 1	01	20	.0	00		chn		Fou	le · N	ONE	OT FG%	4-13
												16		icai	i ou	13.14		3PT%	1-6

Shootir	ng By Po	eriod
1 st FG%	4-14	28.6%
3PT%	1-5	20.0%
FT%	0-0	0%
2 nd FG%	3-11	27.3%
3PT%	1-5	20.0%
FT%	3-4	75%
3 rd FG%	8-13	61.5%
3PT%	2-4	50.0%
FT%	0-0	0%
4 th FG%	2-8	25.0%
3PT%	0-2	0.0%
FT%	0-0	0%
OT FG%	4-13	30.8%
3PT%	1-6	16.7%
FT%	8-11	72.7%
GMFG%	21-59	35.6%
	5-22	22.7%
FT%	11-15	73.3%

Dead Ball Rebounds: 1,0

	USJ	GCS
Biggest lead	12 (1 st 1:07)	8 (3 rd 0:38)
Best Scoring Run	13 (1 st 3:35)	8 (2 nd 0:02)
Lead Changes	1	3
Times Tied	1	0
Time with Lead	18:26	14:53

Points from	USJ	GCS
Turnovers	4	13
Paint	22	30
Second Chance	13	10
Fast Breaks	11	9
Bench	4	0

	Period by Period Scoring														
	1st	1st 2nd 3rd 4th OT1 OT2 OT3 TOT													
USJ	16	2	13	10	7	8	14	70							
GCS	9	10	18	4	7	8	2	58							

All Tournament Team: Haylen Ayers, USJ (MVP); Lily Teague, USJ; Ava Barham, USJ; Ellen Driver, USJ; Brooklyn Jones, Goodpasture; Addi Ruffin, Goodpasture; Ona Hawkins, Goodpasture.



Official Basketball Play by Play- 1st Period **University School of Jackson at Goodpasture Christian School** 03/02/24 University School of Jackson vs Goodpasture Christian School

Officials: Adam Buckles, Stacey Rymer, A.J. Mason

GCS	00 Jones B 2 M	í les H	3 Ruffin A	λ	10 Purkey S	11 Hawkins L
USJ	3 Driver E 5 T	eague L	10 Spelli	ngs M	15 King S	20 Ayers H
Game Time	GCS		Score	Diff		USJ
08:00	10 PURKEY S jumpball lost				20 AYERS H jumpball w	
07:38					20 AYERS H 2pt FG outs	ide the paint, jump shot missed
07:37	defensive rebound (1)					
07:34	11 HAWKINS L 2pt FG in the paint, layup mis	sed				
07:30					3 DRIVER E defensive re	()
07:20	11 HAWKINS L steal (1)				10 SPELLINGS Mturnov	er bad pass (1)
07:13	11 HAWKINS L 2pt FG fast break from turnow driving layup made (2)	er in the paint,	2-0	2		
06:38			2-3	-1	5 TEAGUE L 3pt FG, jun	np shot made (3)
06:38					20 AYERS H assist (1)	
06:21	2 MILES H 2pt FG in the paint, layup missed					
06:17					3 DRIVER E defensive re	()
06:10			2-5	-3	20 AYERS H 2pt FG in th	,
06:01	11 HAWKINS L foul drawn (1)				5 TEAGUE L foul person	al (1 - 1)
06:01	2 MILES H 3pt FG , jump shot missed					
06:01					20 AYERS H defensive r	()
06:01			2-7	-5	10 SPELLINGS M2pt FG (2)	Sfast break in the paint, layup made
06:01					20 AYERS H assist (2)	
05:55	00 JONES B 2pt FG outside the paint, jump s	hot missed				
05:51					5 TEAGUE L defensive r	ebound (1)
05:11	10 PURKEY S foul personal (1 - 1)				3 DRIVER E foul drawn ((1)
05:11	2 MILES H substitution out					
05:11	10 PURKEYS substitution out					
05:11	23 SANDERS M substitution in					
05:11	33 CROCKER Msubstitution in					
05:02					20 AYERS H 3pt FG, jun	
04:57					10 SPELLINGS Moffens	()
04:54			2-10	-8		ond chance, jump shot made (6)
04:54					20 AYERS H assist (3)	
04:35	11 HAWKINS L 3pt FG, jump shot missed					
04:33					defensive rebound (6)	
04:33			Timeou	t media		
04:22					20 AYERS H 2pt FG in th	e paint, layup missed
04:14	3 RUFFIN A defensive rebound (1)					
04:14	11 HAWKINS L foul drawn (2)				5 TEAGUE L foul person	al (2 - 2)
04:14	23 SANDERS M substitution out					
04:14	2 MILES H substitution in					
04:14					5 TEAGUE L substitution	
04:14					21 BARHAMA substitutio	on in
04:00	2 MLES H 2pt FG in the paint, jump shot mis	sed				
03:56	3 RUFFIN A offensive rebound (2)					
03:53	3 RUFFIN A2pt FG second chance in the pai missed	nt, layup				



Official Basketball PlaybyPlay- 1st Period University School of Jackson at Goodpasture Christian School 03/02/24 University School of Jackson vs Goodpasture Christian School

Officials: Adam Buckles, Stacey Rymer, A.J. Mason

Game Time	GCS	Score	Diff	USJ
03:50				21 BARHAMA defensive rebound (1)
03:35		2-13	-11	20 AYERS H 3pt FG , jump shot made (5)
03:16	00 JONES B 3pt FG , jump shot missed			
03:12				21 BARHAMA defensive rebound (2)
03:04				20 AYERS H 3pt FG , jump shot missed
03:00	2 MLES H defensive rebound (1)			
02:49	33 CROCKER M3pt FG , jump shot missed			
02:43	2 MLES H offensive rebound (2)			
02:43	2 MLES H 2pt FG second chance in the paint, layup missed			
02:42				20 AYERS H defensive rebound (2)
02:38				10 SPELLINGS M3pt FG , jump shot missed
02:35				3 DRIVER E offensive rebound (3)
02:35	2 MLES H foul personal (1 - 2)			3 DRIVER E foul drawn (2)
02:27	00 JONES B steal (1)			21 BARHAMA turnover lost ball (1)
02:27	00 JONES B foul drawn (1)			21 BARHAMA foul personal (1 - 3)
02:27	2 MLES H substitution out			
02:27	10 PURKEY S substitution in			
02:04	33 CROCKER Mfoul offensive (1 - 3)			10 SPELLINGS Mfoul drawn (1)
02:04	33 CROCKER Mturnover offensive (1)			
01:42	11 HAWKINS L foul personal (1 - 4)			15 KING S foul drawn (1)
01:33				10 SPELLINGS M3pt FG from turnover, jump shot missed
01:26				21 BARHAMA offensive rebound (3)
01:26				21 BARHAMA2pt FG from turnover second chance in the paint, layup missed
01:23				21 BARHAMA offensive rebound (4)
01:23				21 BARHAMA2pt FG from turnover second chance in the paint, layup missed
01:22	33 CROCKER Mdefensive rebound (1)			
01:18	00 JONES B 2pt FG fast break in the paint, layup made (2)	4-13	-9	
01:07		4-16	-12	10 SPELLINGS M3pt FG , jump shot made (5)
01:07				21 BARHAMA assist (1)
00:54	3 RUFFIN A 3pt FG , jump shot made (3)	7-16	-9	
00:13	3 RUFFIN Asteal (1)			20 AYERS H turnover lost ball (1)
00:08	3 RUFFIN A2pt FG fast break from turnover in the paint, driving layup made (5)	9-16	-7	
00:00	33 CROCKER Mfoul drawn (1)			3 DRIVER E foul offensive (1 - 4)
00:00				3 DRIVER E turnover offensive (1)
	ENC	OF PERIOD		



Official Basketball Box Score - 1st Period University School of Jackson at Goodpasture Christian School 03/02/24

University School of Jackson vs Goodpasture Christian School

University School of Jackson - 16

			FG	3P	FT	Re	bou	Inds	Fo	uls	ΤР	46	то	ет	Blo	cks	1
NO.	Name	Min	M-A	M-A	M-A	OR	DR	тот	PF	FD	16	AS	10	31	BS	BA	+/-
3	Ellen Driver	08:00	0-0	0-0	0-0	1	2	3	1	2	0	0	1	0	0	0	7
5	Lilly Teague	03:46	2-2	2-2	0-0	0	1	1	2	0	6	0	0	0	0	0	8
10	Mia Spellings	08:00	2-4	1-3	0-0	1	0	1	0	1	5	0	1	0	0	0	7
15	Sophie King	08:00	0-0	0-0	0-0	0	0	0	0	1	0	0	0	0	0	0	7
20	Haylen Ayers	08:00	2-6	1-3	0-0	0	2	2	0	0	5	3	1	0	0	0	7
21	Ava Barham	04:14	0-2	0-0	0-0	2	2	4	1	0	0	1	1	0	0	0	-1
Tean	n					0	1	1			0		0				
Tota	ls		6-14	4-8	0-0	4	8	12	4	4	16	4	4	0	0	0	7
												Т	echr	nical	Fou	Is: N	ONE

Officials: Adam Buckles, Stacey Rymer, A.J. Mason

. /	Shootin	ig By P	eriod
⊦/-	1 st FG%	6-14	42.9%
7	3PT%	4-8	50.0%
8	FT%	0-0	0%
7	GMFG%	6-14	42.9%
7	3PT%	4-8	50.0%
7	FT%	0-0	0.0%
	Dead B	all Rebo	unds:0.0

Goodpasture Christian School - 9

			FG	3P	FT	Re	bou	inds	Fo	uls	ΤР	20	то	ст	Blo	cks	+/-
NO.	Name	Min	M-A	M-A	M-A	OR	DR	тот	PF	FD	IP	2	10	31	BS	BA	+/-
00	Brooklyn Jones	08:00	1-3	0-1	0-0	0	0	0	0	1	2	0	0	1	0	0	-7
2	Harper Kate Miles	04:36	0-4	0-1	0-0	1	1	2	1	0	0	0	0	0	0	0	-8
3	Addi Ruffin	08:00	2-3	1-1	0-0	1	1	2	0	0	5	0	0	1	0	0	-7
10	Sarah Purkey	05:16	0-0	0-0	0-0	0	0	0	1	0	0	0	0	0	0	0	-1
11	La'zaviona Hawkins	08:00	1-3	0-1	0-0	0	0	0	1	2	2	0	0	1	0	0	-7
23	Madison Sanders	00:57	0-0	0-0	0-0	0	0	0	0	0	0	0	0	0	0	0	-3
33	Madi Crocker	05:11	0-1	0-1	0-0	0	1	1	1	1	0	0	1	0	0	0	-2
Tear	Team					0	1	1			0		0				
Tota	Totals		4-14	1-5	0-0	2	4	6	4	4	9	0	1	3	0	0	-7

Shooting By Period 1st FG% 4-14 28.6% 20.0% 3PT% 1-5 FT% 0-0 0% GMFG% 4-14 28.6% 3PT% 20.0% 1-5 FT% 0-0 0.0%

Dead Ball Rebounds: 0, 0

	USJ	GCS
Biggest lead	12 (1 st 1:07)	2 (1 st 7:13)
Best Scoring Run	13 (1 st 3:35)	5 (1 st 0:08)
Lead Changes	1	
Times Tied	0	
Time with Lead	06:38	00:35

Points from	USJ	GCS
Turnovers	0	4
Paint	4	6
Second Chance	3	0
Fast Breaks	2	6
Bench	0	0

Technical Fouls: NONE

	Period by Period Scoring														
1st 2nd 3rd 4th OT1 OT2 OT3 TOT															
USJ	16	2	13	10	7	8	14	70							
GCS	9	10	18	4	7	8	2	58							



Official Basketball Play by Play - 2nd Period **University School of Jackson at Goodpasture Christian School** 03/02/24 University School of Jackson vs Goodpasture Christian School

Officials: Adam Buckles, Stacey Rymer, A.J. Mason

Period Starte		10 D	· C		22 Creation M
GCS	2 Miles H 3 Ruffin A	10 Purkey		11 Hawkins L	33 Crocker M
USJ	3 Driver E 5 Teague L	15 King S		20 Ayers H	21 Barham A
Game Time	GCS	Score	Diff		USJ
08:00	00 JONES B substitution out				
08:00	2 MLES H substitution in				
08:00				10 SPELLINGS Msubs	
08:00				5 TEAGUE L substitutio	
07:43	11 HAWKINS L foul drawn (3)			15 KING S foul shootin	ıg (1 - 1)
07:43	11 HAWKINS L free throw 1 - 2 made (3)	10-16	-6		
07:43	11 HAWKINS L free throw 2 - 2 made (4)	11-16	-5		
07:20		11-18	-7	3 DRIVER E 2pt FG in t	the paint, driving layup made (2)
06:55	11 HAWKINS L 2pt FG in the paint, layup missed				
06:51				3 DRIVER E defensive	rebound (4)
06:51	jump ball situation				
06:51	10 PURKEY S substitution out				
06:51	00 JONES B substitution in				
06:39				20 AYERS H 2pt FG ou	tside the paint, jump shot missed
06:35	2 MLES H defensive rebound (3)				
06:26	33 CROCKER M2pt FG in the paint, layup missed				
06:22				3 DRIVER E defensive	rebound (5)
05:57				3 DRIVER E 2pt FG in t	the paint, layup missed
05:56	defensive rebound (8)				
05:15	2 MLES H 3pt FG , jump shot missed				
05:10	3 RUFFIN A offensive rebound (3)				
05:08	00 JONES B 3pt FG second chance, jump shot made (5)	14-18	-4		
05:08	3 RUFFIN Aassist (1)				
04:51	11 HAWKINS L steal (2)			15 KING S turnover los	t ball (1)
04:47	2 MLES H 2pt FG from turnover in the paint, layup missed				
04:45				defensive rebound (15)
04:45		Timeou	t media		·
04:45	2 MLES H substitution out				
04:45	10 PURKEYS substitution in				
04:45				15 KING S substitution	out
04:45				10 SPELLINGS Msubs	stitution in
04:17	00 JONES B foul drawn (2)			20 AYERS H foul offens	
04:17				20 AYERS H turnover o	()
04:00	10 PURKEY S 2pt FG from turnover in the paint, driving layup made (2)	16-18	-2		(_)
03:47	10 PURKEY S steal (1)			10 SPELLINGS Mturno	over bad pass (2)
03:38	00 JONES B 2pt FG from turnover in the paint, driving layup made (7)	18-18	0		
03:26				20 AYERS H 2pt FG in	the paint, driving layup missed
03:21	33 CROCKER Mdefensive rebound (2)			· · ·	/
03:03	3 RUFFIN A 3pt FG , jump shot missed				
02:59				21 BARHAMA defensiv	e rebound (5)
02:55	3 RUFFIN A foul personal (1 - 1)			20 AYERS H foul drawn	()
02:55	, ,			10 SPELLINGS Msubs	()



Official Basketball Play by Play - 2nd Period University School of Jackson at Goodpasture Christian School 03/02/24 University School of Jackson vs Goodpasture Christian School

Officials: Adam Buckles, Stacey Rymer, A.J. Mason

Game Time	GCS	Score	Diff	USJ
02:55				15 KING S substitution in
02:47				15 KING S 3pt FG , jump shot missed
02:42	10 PURKEYS defensive rebound (1)			
02:34	33 CROCKER Mturnover lost ball (2)			5 TEAGUE L steal (1)
02:22				3 DRIVER E turnover bad pass (2)
02:22				5 TEAGUE L substitution out
02:22				10 SPELLINGS M substitution in
02:02	33 CROCKER M3pt FG from turnover, jump shot missed			
01:58				20 AYERS H defensive rebound (3)
01:54				20 AYERS H 2pt FG outside the paint, jump shot missed
01:52				21 BARHAMA offensive rebound (6)
01:52	jump ball situation			
01:52	3 RUFFIN Asteal (2)			21 BARHAMA turnover lost ball (2)
01:28	00 JONES B 3pt FG from turnover, jump shot missed			
01:24				21 BARHAMA defensive rebound (7)
01:20	00 JONES B foul drawn (3)			3 DRIVER E foul offensive (2 - 3)
01:20				3 DRIVER E turnover offensive (3)
01:20	33 CROCKER Msubstitution out			
01:20	35 LEWS T substitution in			
01:20				3 DRIVER E substitution out
01:20				22 VIAJ substitution in
00:40	00 JONES B 2pt FG from turnover outside the paint, jump shot missed			
00:36				21 BARHAMA defensive rebound (8)
00:14				20 AYERS H 2pt FG in the paint, driving layup missed
00:10	35 LEWIS T defensive rebound (1)			
00:02	11 HAWKINS L foul drawn (4)			10 SPELLINGS Mfoul shooting (1 - 4)
00:02	11 HAWKINS L free throw 1 - 2 made (5)	19-18	1	
00:02	11 HAWKINS L free throw 2 - 2 missed			
00:02	offensive rebound (13)			
	B	D OF PERIOD		
	G	CS 19-18 USJ		



Official Basketball Box Score - 2nd Period University School of Jackson at Goodpasture Christian School 03/02/24 University School of Jackson vs Goodpasture Christian School

University School of Jackson - 2

			FG	3P	FT	Re	bou	nds	Fo	uls	ΤР	10	то	ет	Blo	cks	+/-
NO.	Name	Min	M-A	M-A	M-A	OR	DR	тот	PF	FD	16	AS	10	51	BS	BA	- /-
3	Ellen Driver	06:40	1-2	0-0	0-0	0	2	2	1	0	2	0	2	0	0	0	-7
5	Lilly Teague	05:38	0-0	0-0	0-0	0	0	0	0	0	0	0	0	1	0	0	-7
10	Mia Spellings	04:12	0-0	0-0	0-0	0	0	0	1	0	0	0	1	0	0	0	-5
15	Sophie King	06:10	0-1	0-1	0-0	0	0	0	1	0	0	0	1	0	0	0	-4
20	Haylen Ayers	08:00	0-4	0-0	0-0	0	1	1	1	1	0	0	1	0	0	0	-8
21	Ava Barham	08:00	0-0	0-0	0-0	1	3	4	0	0	0	0	1	0	0	0	-8
22	Jesse Via	01:20	0-0	0-0	0-0	0	0	0	0	0	0	0	0	0	0	0	-1
Tean	n					0	1	1			0		0				
Tota	ls		1-7	0-1	0-0	1	7	8	4	1	2	0	6	1	0	0	-8
												Т	ech	nical	Fou	ls: N	ONE

Officials: Adam Buckles, Stacey Rymer, A.J. Mason

. ,	Shootin	g By P	eriod
+/-	2 nd FG%	1-7	14.3%
-7	3PT%	0-1	0.0%
-7	FT%	0-0	0%
-5	GMFG%	1-7	14.3%
-4	3PT%	0-1	0.0%
-8	FT%	0-0	0.0%
0	Dead Ba	all Rebo	unds:0.0

ad Ball Rebounds: 0, 0

Goodpasture Christian School - 10

			FG	3P	FT	Re	bou	Inds	Fo	uls	тр	10	то	ст	Blo	cks	+/-
NO.	Name	Min	M-A	M-A	M-A	OR	DR	тот	PF	FD	IF	A3	10	31	BS	BA	-/-
00	Brooklyn Jones	06:51	2-4	1-2	0-0	0	0	0	0	2	5	0	0	0	0	0	8
2	Harper Kate Miles	03:15	0-2	0-1	0-0	0	1	1	0	0	0	0	0	0	0	0	3
3	Addi Ruffin	08:00	0-1	0-1	0-0	1	0	1	1	0	0	1	0	1	0	0	8
10	Sarah Purkey	05:54	1-1	0-0	0-0	0	1	1	0	0	2	0	0	1	0	0	5
11	La'zaviona Hawkins	08:00	0-1	0-0	3-4	0	0	0	0	2	3	0	0	1	0	0	8
33	Madi Crocker	06:40	0-2	0-1	0-0	0	1	1	0	0	0	0	1	0	0	0	7
35	Terrian Lewis	01:20	0-0	0-0	0-0	0	1	1	0	0	0	0	0	0	0	0	1
Team					1	1	2			0		0					
Tota	Totals		3-11	1-5	3-4	2	5	7	1	4	10	1	1	3	0	0	8

	Shootin	ng By P	eriod
-	2 nd FG%	3-11	27.3%
	3PT%	1-5	20.0%
	FT%	3-4	75%
	GMFG%	3-11	27.3%
	3PT%	1-5	20.0%
	FT%	3-4	75.0%

Dead Ball Rebounds: 0, 0

	USJ	GCS
Biggest lead	7 (2 nd 7:20)	1 (2 nd 0:02)
Best Scoring Run	2 (2 nd 7:20)	8 (2 nd 0:02)
Lead Changes		1
Times Tied		1
Time with Lead	04:05	00:03

Points from	USJ	GCS
Turnovers	0	4
Paint	2	4
Second Chance	0	3
Fast Breaks	0	0
Bench	0	0

Technical	Fouls: NONE
I COMICAI	

Period by Period Scoring												
	1st	2nd	3rd	4th	OT1	OT2	ОТ3	тот				
USJ	16	2	13	10	7	8	14	70				
GCS	9	10	18	4	7	8	2	58				



Official Basketball Box Score - First Half University School of Jackson at Goodpasture Christian School 03/02/24

University School of Jackson vs Goodpasture Christian School

University School of Jackson - 18

Officials: Adam Buckles, Stacey Rymer, A.J. Mason

			FG	3P	FT	Re	bou	Inds	Fo	uls	тр	40	то	ст	Blo	cks		Shooti	ng By P	eriod
NO.	Name	Min	M-A	M-A	M-A	OR	DR	тот	PF	FD	IP	AS	то	51	BS	BA	+/-	1 st FG%	6-14	42.9%
3	Ellen Driver	14:40	1-2	0-0	0-0	1	4	5	2	2	2	0	3	0	0	0	0	3PT%	4-8	50.0%
5	Lilly Teague	09:24	2-2	2-2	0-0	0	1	1	2	0	6	0	0	1	0	0	1	FT%	0-0	0%
10	Mia Spellings	12:12	2-4	1-3	0-0	1	0	1	1	1	5	0	2	0	0	0	2	2 nd FG%	1-7	14.3%
15	Sophie King	14:10	0-1	0-1	0-0	0	0	0	1	1	0	0	1	0	0	0	3	3PT%	0-1	0.0%
20	Haylen Ayers	16:00	2-10	1-3	0-0	0	3	3	1	1	5	3	2	0	0	0	-1	FT%	0-0	0%
21	Ava Barham	12:14	0-2	0-0	0-0	3	5	8	1	0	0	1	2	0	0	0	-9	GMFG%	7-21	33.3%
22	Jesse Via	01:20	0-0	0-0	0-0	0	0	0	0	0	0	0	0	0	0	0	-1	3PT%	4-9	44.4%
Tear	n		<u> </u>			0	2	2			0		0					FT%	0-0	0.0%
Tota			7-21	4-9	0-0	-	15	20	8	5	18	4	10	1	0	0	-1	Dead E	Ball Rebo	ounds: 0
L			1	1								Т	echr	nical	Fou	ls: N	ONE			

42.9% 50.0% 4-8 0-0 0% 1-7 14.3% 0.0% 0-1 0-0 0% 7-21 33.3% 4-9 44.4% 0-0 0.0%

Rebounds: 0, 0

Goodpasture Christian School - 19

			FG	3P	FT	Re	bou	Inds	Fo	uls	ΤР	20	то	ст	Blo	cks	+/
NO.	Name	Min	M-A	M-A	M-A	OR	DR	тот	PF	FD	16	2	10	31	BS	BA	τ/
00	Brooklyn Jones	14:51	3-7	1-3	0-0	0	0	0	0	3	7	0	0	1	0	0	1
2	Harper Kate Miles	07:51	0-6	0-2	0-0	1	2	3	1	0	0	0	0	0	0	0	-5
3	Addi Ruffin	16:00	2-4	1-2	0-0	2	1	3	1	0	5	1	0	2	0	0	1
10	Sarah Purkey	11:10	1-1	0-0	0-0	0	1	1	1	0	2	0	0	1	0	0	4
11	La'zaviona Hawkins	16:00	1-4	0-1	3-4	0	0	0	1	4	5	0	0	2	0	0	1
23	Madison Sanders	00:57	0-0	0-0	0-0	0	0	0	0	0	0	0	0	0	0	0	-3
33	Madi Crocker	11:51	0-3	0-2	0-0	0	2	2	1	1	0	0	2	0	0	0	5
35	Terrian Lewis	01:20	0-0	0-0	0-0	0	1	1	0	0	0	0	0	0	0	0	1
Tear	n					1	2	3			0		0				
Tota	als		7-25	2-10	3-4	4	9	13	5	8	19	1	2	6	0	0	1

Shooting By Period ⊦/-1st FG% 4-14 28.6% 1 3PT% 1-5 20.0% -5 FT% 0-0 0% 2nd FG% 3-11 27.3% 1 3PT% 1-5 20.0% 4 3-4 75% FT% 1 7-25 28.0% .3 5 GM FG% 3PT% 2-10 20.0% 3-4 75.0% FT% 1

Dead Ball Rebounds: 0, 0

	USJ	GCS
Biggest lead	12 (1 st 1:07)	2 (1 st 7:13)
Best Scoring Run	13 (1 st 3:35)	8 (2 nd 0:02)
Lead Changes	2	2
Times Tied	1	
Time with Lead	11:00	00:38

Points from	USJ	GCS
Turnovers	0	8
Paint	6	10
Second Chance	3	3
Fast Breaks	2	6
Bench	0	0

Technical Fouls: NONE

	Period by Period Scoring												
	1st	2nd	3rd	4th	OT1	OT2	OT3	тот					
USJ	16	2	13	10	7	8	14	70					
GCS	9	10	18	4	7	8	2	58					



Official Basketball Playby Play - 3rd Period University School of Jackson at Goodpasture Christian School 03/02/24 University School of Jackson vs Goodpasture Christian School

Officials: Adam Buckles, Stacey Rymer, A.J. Mason

GCS	00 Jones B 3 Ruffin A	10 Purkey	S	11 Hawkins L	33 Crocker M
USJ	3 Driver E 5 Teague L	10 Spelling	gs M	15 King S	20 Ayers H
Game Time	GCS	Score	Diff		USJ
08:00	35 LEWIS T substitution out				
08:00	33 CROCKER Msubstitution in				
08:00				21 BARHAMA substitution	nout
08:00				22 VIAJ substitution out	
08:00				3 DRIVER E substitution i	n
08:00				5 TEAGUE L substitution i	in
07:48		19-21	-2	20 AYERS H 3pt FG , jump	p shot made (8)
07:48				10 SPELLINGS Massist ([1]
07:20	00 JONES B 2pt FG in the paint, layup made (9)	21-21	0		
07:09				10 SPELLINGS M3pt FG	, jump shot missed
07:04				20 AYERS H offensive reb	oound (4)
07:04				20 AYERS H 2pt FG secon missed	nd chance in the paint, layup
07:03	11 HAWKINS L defensive rebound (1)				
07:00	10 PURKEY S 3pt FG , jump shot missed				
06:49	00 JONES B offensive rebound (1)				
06:44	00 JONES B 3pt FG second chance, jump shot made (12)	24-21	3		
06:29		24-24	0	5 TEAGUE L 3pt FG, jump	p shot made (9)
06:29				15 KING Sassist (1)	
06:15	10 PURKEYS 2pt FG in the paint, layup made (4)	26-24	2		
05:34		26-27	-1	5 TEAGUE L 3pt FG, turna	around jump shot made (12)
05:08	10 PURKEY S 3pt FG, jump shot made (7)	29-27	2		
05:08	11 HAWKINS L assist (1)				
04:57		29-29	0	20 AYERS H 2pt FG in the	paint, driving layup made (10)
04:39	33 CROCKER M2pt FG in the paint, layup blocked				
04:39				20 AYERS H block (1)	
04:32				20 AYERS H defensive rel	bound (5)
04:32				10 SPELLINGS Msubstitu	ution out
04:32				21 BARHAMA substitution	nin
04:32		Timeou	t media		
04:32	00 JONES B substitution out				
04:32	2 MLES H substitution in				
04:21	10 PURKEY S steal (2)			20 AYERS H turnover bad	pass (3)
03:59	11 HAWKINS L 3pt FG from turnover, jump shot missed				
03:55				20 AYERS H defensive rel	bound (6)
03:44				21 BARHAMA 2pt FG outs shot missed	side the paint, turnaround jump
03:40	10 PURKEY S defensive rebound (2)				
03:25	3 RUFFIN A 2pt FG in the paint, driving layup made (7)	31-29	2		
03:04				20 AYERS H 2pt FG outsid	de the paint, jump shot misse
03:00	33 CROCKER Mdefensive rebound (3)				
02:56	2 MLES H 2pt FG in the paint, layup missed				
02:52				15 KING S defensive rebo	ound (1)
02:36				21 BARHAMA turnover ba	d pass (3)



Official Basketball Playby Play - 3rd Period University School of Jackson at Goodpasture Christian School 03/02/24

University School of Jackson vs Goodpasture Christian School

Game Time	GCS	Score	Diff	USJ
02:36	2 MLES H substitution out			
02:36	33 CROCKER Msubstitution out			
02:36	00 JONES B substitution in			
02:36	23 SANDERS M substitution in			
02:05	00 JONES B 2pt FG from turnover outside the paint, turnaround jump shot made (14)	33-29	4	
01:43				20 AYERS H 2pt FG outside the paint, jump shot missed
01:37				21 BARHAM A offensive rebound (9)
01:37				21 BARHAMA2pt FG second chance in the paint, layup missed
01:35	3 RUFFIN A defensive rebound (4)			
01:24	11 HAWKINS L 2pt FG in the paint, driving layup made (7)	35-29	6	
01:11				Timeout 60 Sec
00:58				15 KING S 3pt FG , jump shot missed
00:53	23 SANDERS Mdefensive rebound (1)			
00:46	11 HAWKINS L 2pt FG in the paint, driving layup missed			
00:38	10 PURKEYS offensive rebound (3)			
00:38	10 PURKEY S 2pt FG second chance in the paint, layup made (9)	37-29	8	
00:27				20 AYERS H 2pt FG in the paint, jump shot missed
00:24				5 TEAGUE L offensive rebound (2)
00:20		37-31	6	21 BARHAMA 2pt FG second chance in the paint, turnaround jump shot made (2)
00:20	10 PURKEYS foul shooting (2 - 1)			21 BARHAMA foul drawn (1)
00:20				21 BARHAMA free throw 1 - 1 missed
00:20				21 BARHAMA offensive rebound (10)
00:18				21 BARHAMA2pt FG second chance in the paint, layup missed
00:14	defensive rebound (21)			
00:03	11 HAWKINS L turnover lost ball (1)			20 AYERS H steal (1)
	BN	D OF PERIOD		



Official Basketball Box Score - 3rd Period **University School of Jackson at Goodpasture Christian** School 03/02/24 University School of Jackson vs Goodpasture Christian School

University School of Jackson - 13

			FG	3P	FT	Re	bou	nds	Fo	Fouls			то	ет	Blo	cks	
NO.	Name	Min	M-A	M-A	M-A	OR	DR	тот	PF	FD	ΤР	AS	10	31	BS	BA	+/-
3	Ellen Driver	08:00	0-0	0-0	0-0	0	0	0	0	0	0	0	0	0	0	0	-5
5	Lilly Teague	08:00	2-2	2-2	0-0	1	0	1	0	0	6	0	0	0	0	0	-5
10	Mia Spellings	03:28	0-1	0-1	0-0	0	0	0	0	0	0	1	0	0	0	0	1
15	Sophie King	08:00	0-1	0-1	0-0	0	1	1	0	0	0	1	0	0	0	0	-5
20	Haylen Ayers	08:00	2-6	1-1	0-0	1	2	3	0	0	5	0	1	1	1	0	-5
22	Jesse Via	00:00	0-0	0-0	0-0	0	0	0	0	0	0	0	0	0	0	0	0
21	Ava Barham	04:32	1-4	0-0	0-1	2	0	2	0	1	2	0	1	0	0	0	-6
Tear	n					0	0	0			0		0				
Tota	ls		5-14	3-5	0-1	4	3	7	0	1	13	2	2	1	1	0	-5
												Т	echr	nical	Fou	ls: N	ONE

Shooting By Period 3rd FG% 5-14 35.7% 60.0% 3PT% 3-5 0-1 0% FT% GMFG% 5-14 35.7% 3PT% 3-5 60.0% 0.0% FT% 0-1

Officials: Adam Buckles, Stacey Rymer, A.J. Mason

Dead Ball Rebounds: 0, 0

Goodpasture Christian School - 18

			FG	3P	FT	Re	bou	Inds	Fo	uls	ΤР	٨C	то	сT	Blo	cks	+/-
NO.	Name	Min	M-A	M-A	M-A	OR	DR	тот	PF	FD	16	2	10	31	BS	BA	
00	Brooklyn Jones	06:04	3-3	1-1	0-0	1	0	1	0	0	7	0	0	0	0	0	3
2	Harper Kate Miles	01:56	0-1	0-0	0-0	0	0	0	0	0	0	0	0	0	0	0	2
3	Addi Ruffin	08:00	1-1	0-0	0-0	0	1	1	0	0	2	0	0	0	0	0	5
10	Sarah Purkey	08:00	3-4	1-2	0-0	1	1	2	1	0	7	0	0	1	0	0	5
11	La'zaviona Hawkins	08:00	1-3	0-1	0-0	0	1	1	0	0	2	1	1	0	0	0	5
35	Terrian Lewis	00:00	0-0	0-0	0-0	0	0	0	0	0	0	0	0	0	0	0	0
33	Madi Crocker	05:24	0-1	0-0	0-0	0	1	1	0	0	0	0	0	0	0	1	1
23	Madison Sanders	02:36	0-0	0-0	0-0	0	1	1	0	0	0	0	0	0	0	0	4
Tear	n					0	1	1			0		0				
Tota	ls		8-13	2-4	0-0	2	6	8	1	0	18	1	1	1	0	1	5

	Shootin	ng By P	eriod
-	3 rd FG%	8-13	61.5%
	3PT%	2-4	50.0%
	FT%	0-0	0%
	GMFG%	8-13	61.5%
	3PT%	2-4	50.0%
	FT%	0-0	0.0%

Dead Ball Rebounds: 0, 0

	USJ	GCS				
Biggest lead	2 (3 rd 7:48)	8 (3 rd 0:38)				
Best Scoring Run	3 (3 rd 7:48)	8 (3 rd 0:38)				
Lead Changes	4	1				
Times Tied	3					
Time with Lead	00:54	04:32				

Points from	USJ	GCS
Turnovers	0	2
Paint	4	10
Second Chance	2	5
Fast Breaks	0	0
Bench	2	0

Technical Fouls: NONE

	Period by Period Scoring											
	1st 2nd 3rd 4th OT1 OT2 OT3 TOT											
USJ	16	2	13	10	7	8	14	70				
GCS	9	10	18	4	7	8	2	58				



Official Basketball Play by Play - 4th Period **University School of Jackson at Goodpasture Christian School** 03/02/24 University School of Jackson vs Goodpasture Christian School

Officials: Adam Buckles, Stacey Rymer, A.J. Mason

GCS	00 Jones B 3 Ruffin A	10 Purk	eyS	11 Hawkins L	33 Crocker M
USJ	3 Driver E 5 Teague	L 15 King	S	20 Ayers H	21 Barham A
Game Time	GCS	Score	Diff		USJ
08:00	23 SANDERS M substitution out				
08:00	33 CROCKER Msubstitution in				
07:33	00 JONES B 3pt FG , jump shot missed				
07:28				21 BARHAMA defensive	e rebound (11)
07:16				15 KING S 3pt FG , jum	p shot missed
07:10				3 DRIVER E offensive re	ebound (6)
06:54		37-34	3	5 TEAGUE L 3pt FG see	cond chance, jump shot made (15
06:54				21 BARHAMA assist (2	2)
06:31	3 RUFFIN A turnover travel (1)				
05:49	11 HAWKINS L steal (3)			5 TEAGUE L turnover lo	ost ball (1)
05:49	Timeout 30 Sec				
05:49		Timeou	t media		
05:23	00 JONES B 2pt FG from turnover outside the paint, j shot missed	ump			
05:19				21 BARHAMA defensive	e rebound (12)
04:57	33 CROCKER Mfoul personal (2 - 1)			21 BARHAMA foul draw	vn (2)
04:49				3 DRIVER E 3pt FG, jur	mp shot missed
04:46	11 HAWKINS L defensive rebound (2)				
04:10	00 JONES B 3pt FG , jump shot missed				
04:05				15 KING S defensive re	bound (2)
03:59		37-36	1	15 KING S 2pt FG fast b (2)	preak in the paint, driving layup ma
03:31	11 HAWKINS L 2pt FG in the paint, driving layup mad	e (9) 39-36	3		
03:05				15 KING S 2pt FG in the	e paint, driving layup blocked
03:05	10 PURKEYS block (1)				
03:00	10 PURKEYS defensive rebound (4)				
02:59	00 JONES B foul drawn (4)			3 DRIVER E foul persor	nal (3 - 1)
02:59	33 CROCKER Mturnover lost ball (3)			20 AYERS H steal (2)	
02:47				21 BARHAMA 2pt FG from missed	om turnover in the paint, layup
02:43				20 AYERS H offensive r	rebound (7)
02:42	11 HAWKINS L foul shooting (2 - 2)			20 AYERS H foul drawn	n (2)
02:22		39-37	2	20 AYERS H free throw	fast break 1 - 2 made (11)
02:21		39-38	1	20 AYERS H free throw	fast break 2 - 2 made (12)
02:11	00 JONES B 2pt FG outside the paint, pull up jump s missed	hot			
02:06				15 KING S defensive re	bound (3)
02:02		39-40	-1	made (4)	ist break in the paint, driving layup
02:02				20 AYERS H assist (4)	
02:02				Timeout 60 Sec	
02:02	33 CROCKER Msubstitution out				
02:02	23 SANDERS M substitution in				
01:40	00 JONES B 2pt FG in the paint, driving layup missed	t			
01:36				15 KING S defensive re	bound (4)



Official Basketball PlaybyPlay-4th Period University School of Jackson at Goodpasture Christian School 03/02/24

University School of Jackson vs Goodpasture Christian School

Officials: Adam Buckles, Stacey Rymer, A.J. Mason

Game Time	GCS	Score	Diff	USJ
00:58	3 RUFFIN A foul personal (2 - 3)			20 AYERS H foul drawn (3)
00:54	3 RUFFIN Asteal (3)			20 AYERS H turnover lost ball (4)
00:47	3 RUFFIN A2pt FG fast break from turnover in the paint, driving layup made (9)	41-40	1	
00:38	3 RUFFIN A foul personal (3 - 4)			20 AYERS H foul drawn (4)
00:38	23 SANDERS Msubstitution out			
00:38	33 CROCKER Msubstitution in			
00:38				Timeout 60 Sec
00:32				20 AYERS H 2pt FG in the paint, turnaround jump shot missed
00:31				20 AYERS H offensive rebound (8)
00:31	3 RUFFIN A foul personal (4 - 5)			20 AYERS H foul drawn (5)
00:31		41-41	0	20 AYERS H free throw 1 - 2 made (13)
00:31				20 AYERS H free throw 2 - 2 missed
00:31	11 HAWKINS L defensive rebound (3)			
00:01	11 HAWKINS L 2pt FG in the paint, driving layup missed			
00:00				20 AYERS H defensive rebound (9)
	B	ND OF PERIOD		•
	G	CS 41-41 USJ		



Official Basketball Box Score - 4th Period **University School of Jackson at Goodpasture Christian** School 03/02/24 University School of Jackson vs Goodpasture Christian School

University School of Jackson - 10

			FG	3P	FT	Re	bou	nds	Fo	uls	ΤР	10	то	ет	Blo	cks	+/-
NO.	Name	Min	M-A	M-A	M-A	OR	DR	тот	PF	FD	IP	AS	10	31	BS	BA	+/-
3	Ellen Driver	08:00	0-1	0-1	0-0	1	0	1	1	0	0	0	0	0	0	0	6
5	Lilly Teague	08:00	1-1	1-1	0-0	0	0	0	0	0	3	0	1	0	0	0	6
10	Mia Spellings	00:00	0-0	0-0	0-0	0	0	0	0	0	0	0	0	0	0	0	0
15	Sophie King	08:00	1-3	0-1	0-0	0	3	3	0	0	2	0	0	0	0	1	6
20	Haylen Ayers	08:00	0-1	0-0	3-4	2	1	3	0	4	3	1	1	1	0	0	6
21	Ava Barham	08:00	1-2	0-0	0-0	0	2	2	0	1	2	1	0	0	0	0	6
Tean	n					0	0	0			0		0				
Tota	ls		3-8	1-3	3-4	3	6	9	1	5	10	2	2	1	0	1	6
												Т	ech	nical	Fou	ls: N	ONE

+/- Shooting By Period 4th FG% 3-8 37.5%

Officials: Adam Buckles, Stacey Rymer, A.J. Mason

	4 ^m FG%	3-8	37.5%								
	3PT%	1-3	33.3%								
	FT%	3-4	75%								
Ŀ	GMFG%	3-8	37.5%								
	3PT%	1-3	33.3%								
Ŀ	FT%	3-4	75.0%								
	Dead Ball Rebounds: 0, 0										

Dead Ball Rebounds: 0, 0

Goodpasture Christian School - 4

			FG	3P	FT	Re	bou	nds	Fo	uls	тр	AS	то	сτ	Blocks		+/-
NO.	Name	Min	M-A	M-A	M-A	OR	DR	тот	PF	FD		2	10	51	BS	BA	•/-
00	Brooklyn Jones	08:00	0-5	0-2	0-0	0	0	0	0	1	0	0	0	0	0	0	-6
2	Harper Kate Miles	00:00	0-0	0-0	0-0	0	0	0	0	0	0	0	0	0	0	0	0
3	Addi Ruffin	08:00	1-1	0-0	0-0	0	0	0	3	0	2	0	1	1	0	0	-6
10	Sarah Purkey	08:00	0-0	0-0	0-0	0	1	1	0	0	0	0	0	0	1	0	-6
11	La'zaviona Hawkins	08:00	1-2	0-0	0-0	0	2	2	1	0	2	0	0	1	0	0	-6
33	Madi Crocker	06:36	0-0	0-0	0-0	0	0	0	1	0	0	0	1	0	0	0	-8
23	Madison Sanders	01:24	0-0	0-0	0-0	0	0	0	0	0	0	0	0	0	0	0	2
Tear	n					0	0	0			0		0				
Tota	lls		2-8	0-2	0-0	0	3	3	5	1	4	0	2	2	1	0	-6

Shooting By Period ·/-4th FG% 25.0% 2-8 0.0% 3PT% 0-2 FT% 0-0 0% 2-8 25.0% GMFG% 3PT% 0-2 0.0% 0-0 0.0% FT%

Dead Ball Rebounds: 0, 0

	USJ GCS						
Biggest lead	1 (4 th 2:02)	6 (4 th 7:33)					
Best Scoring Run	5 (4 th 3:59)	2 (4 th 3:31)					
Lead Changes	2						
Times Tied		1					
Time with Lead	01:15	05:47					

Points from	USJ	GCS
Turnovers	2	2
Paint	4	4
Second Chance	6	0
Fast Breaks	6	2
Bench	2	0

Technical Fouls: NONE

	Period by Period Scoring													
	1st	2nd	3rd	4th	OT1	OT2	ОТ3	тот						
USJ	16	2	13	10	7	8	14	70						
GCS	9	10	18	4	7	8	2	58						



Official Basketball Box Score - Second Half **University School of Jackson at Goodpasture Christian** School 03/02/24 University School of Jackson vs Goodpasture Christian School

University School of Jackson - 23

			FG	3P	FT	Re	bou	Inds	Fo	uls	ТР		то	ет	Blo	Blocks		
NO.	Name	Min	M-A	M-A	M-A	OR	DR	тот	PF	FD	IF	AS	10	31	BS	BA	+/-	3 ^r
3	Ellen Driver	16:00	0-1	0-1	0-0	1	0	1	1	0	0	0	0	0	0	0	1	
5	Lilly Teague	16:00	3-3	3-3	0-0	1	0	1	0	0	9	0	1	0	0	0	1	
10	Mia Spellings	03:28	0-1	0-1	0-0	0	0	0	0	0	0	1	0	0	0	0	1	4 ^t
15	Sophie King	16:00	1-4	0-2	0-0	0	4	4	0	0	2	1	0	0	0	1	1	
20	Haylen Ayers	16:00	2-7	1-1	3-4	3	3	6	0	4	8	1	2	2	1	0	1	
22	Jesse Via	00:00	0-0	0-0	0-0	0	0	0	0	0	0	0	0	0	0	0	0	G
21	Ava Barham	12:32	2-6	0-0	0-1	2	2	4	0	2	4	1	1	0	0	0	0	
Tear	n					0	0	0			0		0					
Tota	ls		8-22	4-8	3-5	7	9	16	1	6	23	4	4	2	1	1	1	
												Т	echr	nical	Fou	ls: N	ONE	

Shooting By Period FG% 5-14 35.7% 60.0% **3PT%** 3-5 FT% 0-1 0% FG% 3-8 37.5% 3PT% 33.3% 1-3 FT% 3-4 75% //FG% 8-22 36.4% 3PT% 4-8 50.0% FT% 3-5 60.0%

Officials: Adam Buckles, Stacey Rymer, A.J. Mason

Dead Ball Rebounds: 0, 0

Goodpasture Christian School - 22

		FG	3P	FT	Re	bou	Inds	Fo	uls	тр	20	то	sт	Blo	cks	+/-
)	Min	M-A	M-A	M-A	OR	DR	тот	PF	FD	IF	R		31	BS	BA	
lyn Jones	14:04	3-8	1-3	0-0	1	0	1	0	1	7	0	0	0	0	0	-3
r Kate Miles	01:56	0-1	0-0	0-0	0	0	0	0	0	0	0	0	0	0	0	2
Ruffin	16:00	2-2	0-0	0-0	0	1	1	3	0	4	0	1	1	0	0	-1
Purkey	16:00	3-4	1-2	0-0	1	2	3	1	0	7	0	0	1	1	0	-1
viona Hawkins	16:00	2-5	0-1	0-0	0	3	3	1	0	4	1	1	1	0	0	-1
n Lewis	00:00	0-0	0-0	0-0	0	0	0	0	0	0	0	0	0	0	0	0
Crocker	12:00	0-1	0-0	0-0	0	1	1	1	0	0	0	1	0	0	1	-7
on Sanders	04:00	0-0	0-0	0-0	0	1	1	0	0	0	0	0	0	0	0	6
					0	1	1			0		0				
		10-21	2-6	0-0	2	9	11	6	1	22	1	3	3	1	1	-1
	lyn Jones r Kate Miles Ruffin Purkey <i>v</i> iona Hawkins n Lewis Crocker on Sanders	lyn Jones 14:04 rr Kate Miles 01:56 Ruffin 16:00 Purkey 16:00 viona Hawkins 16:00 n Lewis 00:00 Crocker 12:00	Min M-A Iyn Jones 14:04 3-8 rr Kate Miles 01:56 0-1 Ruffin 16:00 2-2 Purkey 16:00 3-4 viona Hawkins 16:00 2-5 n Lewis 00:00 0-0 Crocker 12:00 0-1 on Sanders 04:00 0-0	Min M-A M-A lyn Jones 14:04 3-8 1-3 r Kate Miles 01:56 0-1 0-0 Ruffin 16:00 2-2 0-0 Purkey 16:00 3-4 1-2 viona Hawkins 16:00 2-5 0-1 n Lewis 00:00 0-0 0-0 Crocker 12:00 0-1 0-0 on Sanders 04:00 0-0 0-0	Min M-A M-A M-A lyn Jones 14:04 3-8 1-3 0-0 rr Kate Miles 01:56 0-1 0-0 0-0 Ruffin 16:00 2-2 0-0 0-0 Purkey 16:00 3-4 1-2 0-0 viona Hawkins 16:00 2-5 0-1 0-0 n Lewis 00:00 0-0 0-0 0-0 Crocker 12:00 0-1 0-0 0-0	Min M-A M-A M-A OR lyn Jones 14:04 3-8 1-3 0-0 1 r Kate Miles 01:56 0-1 0-0 0 0 Ruffin 16:00 2-2 0-0 0 0 Purkey 16:00 3-4 1-2 0-0 1 viona Hawkins 16:00 2-5 0-1 0-0 0 n Lewis 00:00 0-0 0-0 0 0 Crocker 12:00 0-1 0-0 0 0 on Sanders 04:00 0-0 0-0 0 0	Min M-A M-A M-A OR DR lyn Jones 14:04 3-8 1-3 0-0 1 0 r Kate Miles 01:56 0-1 0-0 0-0 0 0 Ruffin 16:00 2-2 0-0 0-0 1 2 Purkey 16:00 3-4 1-2 0-0 1 2 viona Hawkins 16:00 2-5 0-1 0-0 0 3 n Lewis 00:00 0-0 0-0 0 1 2 cocker 12:00 0-1 0-0 0 1 1 on Sanders 04:00 0-0 0-0 0 1 1	Min M-A M-A M-A OR DR TOT lyn Jones 14:04 3-8 1-3 0-0 1 0 1 r Kate Miles 01:56 0-1 0-0 0-0 0 0 0 Ruffin 16:00 2-2 0-0 0-0 1 2 3 Purkey 16:00 3-4 1-2 0-0 1 2 3 viona Hawkins 16:00 2-5 0-1 0-0 0 3 3 n Lewis 00:00 0-0 0-0 0 0 0 0 Crocker 12:00 0-1 0-0 0-0 1 1 on Sanders 04:00 0-0 0-0 0-0 1 1	Min M-A M-A M-A OR DR TOT PF Iyn Jones 14:04 3-8 1-3 0-0 1 0 1 0 1 0 1 0 1 0 1 0 1 0 1 0 1 0 1 0 1 0 1 0 1 0 1 0 1 0 1 0 1 0 <	Min M-A M-A M-A OR DR TOT PF FD lyn Jones 14:04 3-8 1-3 0-0 1 0 1 0 1 r Kate Miles 01:56 0-1 0-0 0-0 0	Min M-A M-A M-A OR DR TOT PF FD TP lyn Jones 14:04 3-8 1-3 0-0 1 0 1 0 1 7 r Kate Miles 01:56 0-1 0-0 0-0 0	Min M-A M-A M-A M-A OR DR TOT PF FD TP AS lyn Jones 14:04 3-8 1-3 0-0 1 0 1 0 1 7 0 r Kate Miles 01:56 0-1 0-0 0-0 0	Min M-A M-A M-A M-A OR DR TOT PF FD TP AS TO lyn Jones 14:04 3-8 1-3 0-0 1 0 1 0 1 7 0 0 r Kate Miles 01:56 0-1 0-0 0-0 0	Min M-A M-A M-A OR DR TOT PF FD TP AS TO ST lyn Jones 14:04 3-8 1-3 0-0 1 0 1 0 1 7 0	Min M-A M-A M-A OR DR TOT PF FD AS TO ST BS lyn Jones 14:04 3-8 1-3 0-0 1 0 1 0 1 7 0	Min M-A M-A M-A M-A M-A OR DR TO PF FD TO AS TO ST BS BA lyn Jones 14:04 3-8 1-3 0-0 1 0 1 0 1 7 0

Shooting By Period 3rd FG% 8-13 61.5% 3PT% 2-4 50.0% 3 FT% 0-0 0% 4th FG% 2-8 25.0% 3PT% 0-2 0.0% 0-0 0% FT% 10-21 47.6% GMFG% 3PT% 2-6 33.3% 0-0 0.0% FT%

Dead Ball Rebounds: 0, 0

	USJ	GCS				
Biggest lead	2 (3 rd 7:48)	8 (3 rd 0:38)				
Best Scoring Run	7 (4 th 3:59)	8 (3 rd 0:38)				
Lead Changes	6					
Times Tied	2	1				
Time with Lead	02:09	10:46				

Points from	USJ	GCS
Turnovers	2	4
Paint	8	14
Second Chance	8	5
Fast Breaks	6	2
Bench	4	0

Technical Fouls: NONE

	Period by Period Scoring												
	1st	2nd	nd 3rd 4th OT1 OT2 OT3 TO										
USJ	16	2	13	10	7	8	14	70					
GCS	9	10	18	4	7	8	2	58					



Officials: Adam Buckles, Stacey Rymer, A.J. Mason

Overtime 1

GCS	00 Jones B 3 Ruffin A	10 Purke	yS	11 Hawkins L	33 Crocker M
USJ	3 Driver E 5 Teague L	15 King S	6	20 Ayers H	21 Barham A
Game Time	GCS	Score	Diff		USJ
04:00	10 PURKEY S jumpball lost			20 AYERS H jumpball w	on
03:37		41-44	-3	15 KING S 3pt FG , jump	shot made (5)
03:37				20 AYERS H assist (5)	
03:21	00 JONES B 3pt FG , jump shot missed				
03:18	10 PURKEY S offensive rebound (5)				
03:13	11 HAWKINS L foul drawn (5)			5 TEAGUE L foul shootir	ng (3 - 2)
03:13	11 HAWKINS L free throw 1 - 2 made (10)	42-44	-2		
03:13	11 HAWKINS L free throw 2 - 2 made (11)	43-44	-1		
02:54				20 AYERS H 2pt FG outs	ide the paint, jump shot missed
02:49				21 BARHAMA offensive	rebound (13)
02:49				21 BARHAMA 2pt FG se missed	cond chance in the paint, layup
02:48	00 JONES B defensive rebound (2)				
02:29	00 JONES B 2pt FG in the paint, turnaround jump shot made (16)	45-44	1		
02:18				5 TEAGUE L 3pt FG, jun	np shot missed
02:15	00 JONES B defensive rebound (3)				
02:15	00 JONES B foul drawn (5)			15 KING S foul personal	(2 - 3)
02:04	33 CROCKER M2pt FG in the paint, layup missed				
02:00				21 BARHAMA defensive	rebound (14)
01:32		45-46	-1	20 AYERS H 2pt FG in th made (15)	e paint, turnaround jump shot
01:32				5 TEAGUE L assist (1)	
00:57	11 HAWKINS L 2pt FG in the paint, driving layup made (13)	47-46	1		
00:57	11 HAWKINS L foul drawn (6)			20 AYERS H foul shootir	ng (2 - 4)
00:57	11 HAWKINS L free throw 1 - 1 made (14)	48-46	2		
00:42		48-48	0	20 AYERS H 2pt FG in th (17)	e paint, pull up jump shot made
00:42	3 RUFFIN A foul shooting (5 - 6)			20 AYERS H foul drawn	(6)
00:42	3 RUFFIN A substitution out				
00:42	23 SANDERS M substitution in				
00:42	Timeout 60 Sec				
00:42				20 AYERS H free throw 2	1 - 1 missed
00:42	33 CROCKER Mdefensive rebound (4)				
00:00	11 HAWKINS L 2pt FG outside the paint, turnaround jump shot missed				
00:00				3 DRIVER E defensive re	ebound (7)
	EN	O OF PERIOD		-	



Officials: Adam Buckles, Stacey Rymer, A.J. Mason

Overtime 2

GCS	00 Jones B 10 F	PurkeyS 11 Hawki	ns L	23 Sanders M	33 Crocker M
USJ	3 Driver E 5 Te	eague L 15 King S	i	20 Ayers H	21 Barham A
Game Time	GCS	Score	Diff		USJ
04:00	10 PURKEY S jumpball won			20 AYERS H jumpball los	st
03:39	23 SANDERS M turnover bad pass (1)			20 AYERS H steal (3)	
03:37	11 HAWKINS L steal (4)			20 AYERS H turnover lost	tball (5)
03:37	11 HAWKINS L foul drawn (7)			20 AYERS H foul persona	al (3 - 5)
03:37	11 HAWKINS L free throw fast break 1 - 2 ma	de (15) 49-48	1		
03:37	11 HAWKINS L free throw fast break 2 - 2 mis	sed			
03:37				20 AYERS H defensive re	bound (10)
03:21	00 JONES B steal (2)			15 KING S turnover lost b	all (2)
03:15	00 JONES B 3pt FG from turnover, jump shot	missed			
03:11				21 BARHAMA defensive	rebound (15)
03:03	23 SANDERS M foul shooting (1 - 7)			20 AYERS H foul drawn (7)
03:03				20 AYERS H free throw 1	- 2 missed
03:03				offensive dead ball rebou	ind (1)
03:03	23 SANDERS Msubstitution out				
03:03	2 MILES H substitution in				
03:03		49-49	0	20 AYERS H free throw 2	- 2 made (18)
02:40	00 JONES B foul drawn (6)			5 TEAGUE L foul persona	al (4 - 6)
02:40	00 JONES B free throw 1 - 2 made (17)	50-49	1		
02:40	00 JONES B free throw 2 - 2 made (18)	51-49	2		
02:23				20 AYERS H 2pt FG in the missed	e paint, turnaround jump shot
02:22	defensive rebound (29)				
01:46	00 JONES B foul drawn (7)			15 KING S foul personal	(3 - 7)
01:46	00 JONES B free throw 1 - 2 missed				
01:46	offensive dead ball rebound (1)				
01:46	00 JONES B free throw 2 - 2 missed				
01:45				21 BARHAMA defensive	rebound (16)
01:45	jump ball situation				
01:27	10 PURKEY S foul shooting (3 - 8)			3 DRIVER E foul drawn (3	3)
01:27		51-50	1	3 DRIVER E free throw 1	- 2 made (3)
01:27		51-51	0	3 DRIVER E free throw 2	- 2 made (4)
01:10	2 MILES H 3pt FG , jump shot made (3)	54-51	3		
01:10	00 JONES B assist (1)				
00:59		54-54	0	3 DRIVER E 3pt FG , jum	p shot made (7)
00:59				20 AYERS H assist (6)	
00:21	Timeout 60 Sec				
00:21				Timeout 60 Sec	
00:07	11 HAWKINS L foul drawn (8)			20 AYERS H foul persona	al (4 - 8)
00:07				Timeout 30 Sec	
00:07	11 HAWKINS L free throw 1 - 2 made (16)	55-54	1		
00:07	11 HAWKINS L free throw 2 - 2 made (17)	56-54	2		
00:07	Timeout 60 Sec				
00:00				20 AYERS H 2pt FG in the	e paint, pull up jump shot mis:



Officials: Adam Buckles, Stacey Rymer, A.J. Mason

Game Time	GCS	Score	Diff	USJ									
00:00				20 AYERS H offensive rebound (11)									
00:00 56-56 0 20 AYERS H 2pt FG second chance in the paint, layur													
	END OF PERIOD												
	GCS 56-56 USJ												



Officials: Adam Buckles, Stacey Rymer, A.J. Mason

Overtime 3

03:35 11 F 03:19 11 F 03:16 10 F 03:14 10 F 01:33 10 F 01:33 10 F 01:33 10 F 01:33 23 S 01:33 20 S 01:33 10 F 01:33 20 S 01:33 10 F 01:33 23 S 01:33 20 S 01:23 Time 01:06 2 MI 01:07 2 MI 01:02 00 00:54 33 C 00:54 33 C 00:54 33 C 00:43 00 J 00:43 00 J 00:43 00 J 00:43 00 J	3 Driver E 5 Teague L CCS PURKEY S jumpball lost HAWKINS L 2pt FG in the paint, driving layup missed PURKEY S foul shooting (4 - 9) HAWKINS L 2pt FG in the paint, driving layup made (19) PURKEY S foul personal (5 - 10) PURKEY S substitution out SANDERS M substitution in eout 30 Sec LES H 3pt FG, jump shot missed	15 King Score 56-59 56-61 56-61 58-62 58-62 58-63 58-63 58-64	Diff -3 -5 -6 -4	20 Ayers H 20 AYERS H jumpball wo 20 AYERS H 3pt FG , jum 5 TEAGUE L defensive re 20 AYERS H 2pt FG fast b 20 AYERS H foul drawn (8 20 AYERS H free throw fa 20 AYERS H foul drawn (9	p shot made (23) bound (3) break in the paint, layup made (28) st break 1 - 1 made (26)
04:00 10 F 03:35 11 F 03:19 11 F 03:16 10 F 03:14 10 F 01:31 10 F 01:33 23 S 01:33 0 F 00:54 33 C 00:43 00 J 00:43 00 J 00:43 00 J 00:43 00 J	PURKEY S jumpball lost HAWKINS L 2pt FG in the paint, driving layup missed PURKEY S foul shooting (4 - 9) HAWKINS L 2pt FG in the paint, driving layup made (19) PURKEY S foul personal (5 - 10) PURKEY S substitution out SANDERS M substitution in eout 30 Sec	56-59 56-61 56-62 58-62 58-63	-3 -5 -6 -4	20 AYERS H 3pt FG , jum 5 TEAGUE L defensive re 20 AYERS H 2pt FG fast b 20 AYERS H foul drawn (8 20 AYERS H free throw fa	n p shot made (23) bound (3) preak in the paint, layup made (8) ist break 1 - 1 made (26)
03:35 11 F 03:19 11 F 03:16 10 F 03:14 10 F 01:31 10 F 01:33 23 S 01:33 0 F 01:33 0 F 01:33 10 F 01:33 23 S 01:33 0 F 00:54 33 C 00:43 00 J 00:43 00 J 00:43 00 J 00:43 00 J	AWKINS L 2pt FG in the paint, driving layup missed PURKEY S foul shooting (4 - 9) AWKINS L 2pt FG in the paint, driving layup made (19) PURKEY S foul personal (5 - 10) PURKEY S substitution out SANDERS M substitution in	56-61 56-62 58-62 58-63	-5 -6 -4	20 AYERS H 3pt FG , jum 5 TEAGUE L defensive re 20 AYERS H 2pt FG fast b 20 AYERS H foul drawn (8 20 AYERS H free throw fa	p shot made (23) bound (3) break in the paint, layup made (28) st break 1 - 1 made (26)
03:19 11 F 03:16 03:14 03:14 10 F 01:33 10 F 01:06 2 MI 01:02 00:54 00:54 33 C 00:54 33 C 00:54 33 C 00:43 00 J 00:43 00 J 00:43 00 J 00:43 00 J	PURKEY S foul shooting (4 - 9) HAWKINS L 2pt FG in the paint, driving layup made (19) PURKEY S foul personal (5 - 10) PURKEY S substitution out SANDERS M substitution in	56-61 56-62 58-62 58-63	-5 -6 -4	5 TEAGUE L defensive re 20 AYERS H 2pt FG fast b 20 AYERS H foul drawn (8 20 AYERS H free throw fa	bound (3) break in the paint, layup made (8) ist break 1 - 1 made (26)
03:16 03:14 03:14 10 F 03:14 10 F 03:14 10 F 03:14 10 F 01:31 10 F 01:33 10 F 01:06 2 MI 01:06 2 MI 00:54 33 C 00:54 33 C 00:54 33 C 00:54 33 C 00:43 00 J 00:43 00 J 00:43 00 J	PURKEY S foul shooting (4 - 9) HAWKINS L 2pt FG in the paint, driving layup made (19) PURKEY S foul personal (5 - 10) PURKEY S substitution out SANDERS M substitution in	56-62 58-62 58-63	-6 -4	20 AYERS H 2pt FG fast b 20 AYERS H foul drawn (8 20 AYERS H free throw fa	preak in the paint, layup made (8) ist break 1 - 1 made (26)
03:14 10 F 03:14 10 F 03:14 10 F 01:33 23 S 01:33 20 F 01:06 2 MI 01:06 2 MI 01:07 33 C 00:54 33 C 00:54 33 C 00:54 33 C 00:54 33 C 00:43 00 J 00:43 00 J 00:43 00 J 00:43 00 J	AWKINS L 2pt FG in the paint, driving layup made (19) PURKEY S foul personal (5 - 10) PURKEY S substitution out SANDERS M substitution in	56-62 58-62 58-63	-6 -4	20 AYERS H 2pt FG fast b 20 AYERS H foul drawn (8 20 AYERS H free throw fa	preak in the paint, layup made (8) ist break 1 - 1 made (26)
03:14 10 F 03:14 10 F 03:14 10 F 01:33 23 S 01:33 20 S 01:23 Time 01:06 2 MI 01:02 00:54 00:54 33 C 00:54 33 C 00:54 33 C 00:43 00 J 00:43 00 J 00:43 00 J 00:43 00 J	AWKINS L 2pt FG in the paint, driving layup made (19) PURKEY S foul personal (5 - 10) PURKEY S substitution out SANDERS M substitution in	56-62 58-62 58-63	-6 -4	20 AYERS H foul drawn (8 20 AYERS H free throw fa	8) ist break 1 - 1 made (26)
03:14 02:52 11 F 01:33 10 F 01:33 10 F 01:33 10 F 01:33 23 S 01:33 23 S 01:33 10 F 01:33 23 S 01:33 10 F 01:33 23 S 01:33 10 F 01:33 10 F 01:33 10 F 01:06 2 MI 01:02 00:54 00:54 33 C 00:47 11 F 00:43 00 J 00:43 00 J 00:43 00 J	AWKINS L 2pt FG in the paint, driving layup made (19) PURKEY S foul personal (5 - 10) PURKEY S substitution out SANDERS M substitution in	58-62 58-63	-4	20 AYERS H free throw fa	st break 1 - 1 made (26)
02:52 11 F 01:33 10 F 01:33 10 F 01:33 10 F 01:33 10 F 01:33 23 S 01:33 23 S 01:33 10 F 01:33 10 F 01:33 10 F 01:33 10 F 01:23 Time 01:06 2 MI 01:02 0 00:54 33 C 00:47 11 F 00:43 00 J 00:43 00 J 00:43 00 J	PURKEY S foul personal (5 - 10) PURKEY S substitution out SANDERS M substitution in eout 30 Sec	58-62 58-63	-4		
01:33 10 F 01:33 10 F 01:33 10 F 01:33 10 F 01:33 23 S 01:33 23 S 01:33 21 S 01:33 10 F 01:23 Time 01:06 2 MI 00:54 33 C 00:47 11 F 00:43 00 J 00:43 00 J 00:43 00 J	PURKEY S foul personal (5 - 10) PURKEY S substitution out SANDERS M substitution in eout 30 Sec	58-63		20 AYERS H foul drawn (S	9)
01:33 10 F 01:33 23 S 01:33 23 S 01:33 23 S 01:33 23 S 01:33 10 F 01:23 Time 01:06 2 MI 01:02 00 00:54 33 C 00:47 11 F 00:43 00 J 00:43 00 J 00:43 00 J	PURKEY S substitution out SANDERS M substitution in eout 30 Sec			20 AYERS H foul drawn (9)
01:33 23 S 01:33 01 01:33 01 01:23 Time 01:06 2 MI 01:02 0 00:54 33 C 00:54 33 C 00:54 33 C 00:54 33 C 00:54 30 C 00:54 30 C 00:47 11 F 00:43 00 J 00:43 00 J	GANDERS Msubstitution in eout 30 Sec				
01:33 01:33 01:33 Time 01:06 2 MI 01:02 00:54 00:54 33 C 00:54 30 C 00:47 11 H 00:43 00 J 00:43 00 J	eout 30 Sec		-		
01:33 Imm 01:23 Time 01:06 2 MI 01:02 2 00:54 33 C 00:43 00 J 00:43 00 J 00:43 00 J			-	-	
01:23 Time 01:06 2 MI 01:02 2 00:54 33 C 00:54 00 00:54 33 C 00:54 00 00:47 11 F 00:43 00 J 00:43 00 J 00:43 00		58-64	-5	20 AYERS H free throw 1	- 2 made (27)
01:06 2 MI 01:02 33 C 00:54 33 C 00:54 33 C 00:54 00 00:54 33 C 00:54 11 F 00:46 00 00:43 00 J 00:43 00			-6	20 AYERS H free throw 2	- 2 made (28)
01:02 00:54 33 C 00:54 00:54 00:54 33 C 00:54 11 F 00:46 00 J 00:43 00 J 00:43 00 J	LES H 3pt FG, jump shot missed				
00:54 33 C 00:54 00:54 00:54 33 C 00:54 11 F 00:46 00 J 00:43 00 J 00:43 00 J					
00:54 00:54 00:54 33 C 00:47 11 F 00:46 00:43 00:43				20 AYERS H defensive re	bound (12)
00:54 33 C 00:54 33 C 00:47 11 F 00:46 00 J 00:43 00 J 00:43 00 J	CROCKER Mfoul personal (3 - 11)			3 DRIVER E foul drawn (4	1)
00:54 33 C 00:47 11 F 00:46 00 00:43 00 J 00:43 00		58-65	-7	3 DRIVER E free throw 1 -	- 2 made (8)
00:47 11 F 00:46 00 J 00:43 00 J 00:43 00 J				3 DRIVER E free throw 2 -	- 2 missed
00:46 00 J 00:43 00 J 00:43 00:43	CROCKER Mdefensive rebound (5)				
00:43 00 J 00:43 00:43	HAWKINS L 3pt FG , jump shot missed				
00:43 00:43				defensive rebound (46)	
00:43	IONES B foul personal (1 - 12)			5 TEAGUE L foul drawn (*	,
		58-66	-8	5 TEAGUE L free throw 1	()
00:43 33 C				5 TEAGUE L free throw 2	- 2 missed
	CROCKER Mdefensive rebound (6)				
	IONES B turnover lost ball (1)			20 AYERS H steal (4)	
	HAWKINS L foul personal (3 - 13)			20 AYERS H foul drawn (*	,
00:30		58-67	-9	20 AYERS H free throw 1	()
00:30		58-68	-10	20 AYERS H free throw 2	- 2 made (30)
	HAWKINS L 2pt FG in the paint, driving layup missed				
00:20				21 BARHAMA defensive r	
00:20				21 BARHAMA turnover los	st ball (4)
	HAWKINS L 3pt FG from turnover, jump shot missed				
00:09				5 TEAGUE L defensive re	bound (4)
	LES H foul personal (2 - 14)			15 KING S foul drawn (2)	
	HAWKINS L substitution out				
	CROCKER Msubstitution out				
	HAYES A substitution in				
	EWS T substitution in				
00:05		58-69 58-70	-11 -12	15 KING S free throw 1 - 2 15 KING S free throw 2 - 2	()



Game Time: 3:21 PM Game Duration: 2:04 Attendance: 1

Officials: Adam Buckles, Stacey Rymer, A.J. Mason

Game Time	GCS	Score	Diff	USJ					
GCS 58-70 USJ									



University School of Jackson - 29

			FG	3P	FT	Rebounds F		Fo	uls	ΤР	10	то	ет	Blo	cks		
NO.	Name	Min	M-A	M-A	M-A	OR	DR	тот	PF	FD		AS	10	31	BS	BA	+/-
3	Ellen Driver	12:00	1-1	1-1	3-4	0	1	1	0	2	6	0	0	0	0	0	12
5	Lilly Teague	12:00	0-1	0-1	1-2	0	2	2	2	1	1	1	0	0	0	0	12
10	Mia Spellings	00:00	0-0	0-0	0-0	0	0	0	0	0	0	0	0	0	0	0	0
15	Sophie King	12:00	1-1	1-1	2-2	0	0	0	2	1	5	0	1	0	0	0	12
20	Haylen Ayers	12:00	5-8	1-1	6-8	1	2	3	3	5	17	2	1	2	0	0	12
21	Ava Barham	12:00	0-1	0-0	0-0	1	4	5	0	0	0	0	1	0	0	0	12
Tear	n					0	1	1			0		0				
Tota	ls		7-12	3-4	12-16	2	10	12	7	9	29	3	3	2	0	0	12
	Technical Fouls: NONE																

Shooting By Period OT FG% 7-12 58.3% 3PT% 3-4 75.0% 12-16 75% FT% 7-12 58.3% GMFG% **3PT%** 3-4 75.0% 12-16 75.0% FT%

Officials: Adam Buckles, Stacey Rymer, A.J. Mason

Dead Ball Rebounds: 1, 0

Goodpasture Christian School - 17

			FG	3P	FT	F Rebounds Fo		Fouls		тр	AS ⁻	т∩	ет	Blo	cks	+/-	
NO.	Name	Min	M-A	M-A	M-A	OR	DR	тот	PF	FD	IF	rs P	10	31	BS	BA	-1-
00	Brooklyn Jones	12:00	1-3	0-2	2-4	0	2	2	1	3	4	1	1	1	0	0	-12
2	Harper Kate Miles	07:03	1-2	1-2	0-0	0	0	0	1	0	3	0	0	0	0	0	-13
3	Addi Ruffin	03:17	0-0	0-0	0-0	0	0	0	1	0	0	0	0	0	0	0	0
10	Sarah Purkey	10:27	0-0	0-0	0-0	1	0	1	3	0	0	0	0	0	0	0	-4
11	La'zaviona Hawkins	11:54	2-7	0-2	6-7	0	0	0	1	4	10	0	0	1	0	0	-10
33	Madi Crocker	11:54	0-1	0-0	0-0	0	3	3	1	0	0	0	0	0	0	0	-10
23	Madison Sanders	03:13	0-0	0-0	0-0	0	0	0	1	0	0	0	1	0	0	0	-7
15	Ava Hayes	00:06	0-0	0-0	0-0	0	0	0	0	0	0	0	0	0	0	0	-2
35	Terrian Lewis	00:06	0-0	0-0	0-0	0	0	0	0	0	0	0	0	0	0	0	-2
Tear	n					0	1	1			0		0				
Tota	als		4-13	1-6	8-11	1	6	7	9	7	17	1	2	2	0	0	-12

Shooting By Period OT FG% 4-13 30.8% 16.7% 3PT% 1-6 8-11 72.7% FT% 4-13 30.8% GMFG% 3PT% 1-6 16.7% 8-11 72.7% FT%

Dead Ball Rebounds: 1, 0

	USJ	GCS						
Biggest lead	12 (3 ^{rd OT} 0:05)	3 (2 ^{nd OT} 1:10)						
Best Scoring Run	8 (3 ^{rd OT} 3:14)	4 (1 ^{st OT} 2:29)						
Lead Changes	5							
Times Tied	5							
Time with Lead	05:18	03:17						

Points from	USJ	GCS
Turnovers	2	1
Paint	8	6
Second Chance	2	2
Fast Breaks	3	1
Bench	0	0

Technical Fouls: NONE

Dission

	Period by Period Scoring													
1st 2nd 3rd 4th OT1 OT2 OT3 TO														
USJ	16	2	13	10	7	8	14	70						
GCS	9	10	18	4	7	8	2	58						

2020 Division II Class A State Girls' Basketball Tournament



March 5 - March 7, 2020 · Lipscomb University - Allen Arena



Official Basketball Box Score -- Game Totals -- Final Statistics King's Academy vs Goodpasture Christian School 03052020 12:00 PM at Lipscomb

King's Academy 62

1.11	ng sheadeniy oz														
			Total	3-Ptr		Reb	oun	ds							
##	Player		FG-FGA	FG-FGA	FT-FTA	Off	Def	Tot	PF	TP	А	ТО	Blk	Stl	Min
01	Taylor Carter	*	3-5	1-1	4-6	1	5	6	3	11	1	0	0	1	32
02	Jennifer Sullivan	*	7-16	2-7	9-14	0	7	7	4	25	2	1	0	2	32
03	Bailey Burgess	*	0-5	0-2	7-8	0	2	2	2	7	0	8	0	0	32
13	Jenna Timmerman	*	3-5	0-1	2-3	2	5	7	2	8	1	2	0	0	24
21	McKenna Monger	*	1-3	0-0	1-4	1	5	6	2	3	2	0	0	0	19
05	Sydney Bane		1-1	0-0	0-0	0	0	0	0	2	0	0	0	0	6
23	Amelia Pfeiffer		1-2	0-0	4-5	1	4	5	0	6	1	1	1	0	12
24	Ainsley Pfeiffer		0-0	0-0	0-0	0	2	2	1	0	1	1	0	0	3
	Team					0	3	3							
	Totals		16-37	3-11	27-40	5	33	38	14	62	8	13	1	3	160
15	st - FG %: 6-14 42.9% 2nd: 3FG %: 2-4 50.0% FT %: 1-1 100.0%	5-10 0-1 3-4	50.0% 0.0% 75.0%	3rd: 3-9 1-5 0-2	33.3% 20.0% 0.0%	4th:	2-4 0-1 23-3	(0.0% 0.0% 9.7%	Game:	16- 3-1 27-	11 2	13.2% 27.3% 57.5%	R	Deadball Rebounds 9

Goodpasture Christian School 45

			Total	3-Ptr		Reb	ooun	ds							
##	Player		FG-FGA	FG-FGA	FT-FTA	Off	Def	Tot	PF	TP	А	ТО	Blk	Stl	Min
11	Ally Welfel	*	7-17	3-6	0-0	1	10	11	5	17	1	3	3	0	31
15	Hadleigh Wharton	*	2-14	0-7	5-6	1	1	2	5	9	5	2	1	2	31
24	Kayla Floyd	*	0-2	0-1	0-0	0	2	2	5	0	2	1	0	1	23
32	Grace Parks	*	3-5	2-3	0-0	1	3	4	5	8	0	0	0	0	28
35	Brooke Latham	*	3-8	0-4	0-0	5	0	5	3	6	0	1	0	0	19
00	Sarah Purkey		0-0	0-0	0-0	0	0	0	0	0	0	0	0	0	1
02	Taryn Kile		1-9	1-9	0-0	0	0	0	2	3	0	0	0	0	21
03	Julia Lain		0-0	0-0	0-0	0	0	0	0	0	0	0	0	0	0+
10	Kensley Bell		0-0	0-0	0-0	0	0	0	0	0	0	0	0	0	0+
21	Grace Gregory		1-2	0-1	0-1	0	2	2	0	2	0	1	0	0	6
33	Rylee Carter		0-0	0-0	0-0	0	0	0	0	0	0	0	0	0	0+
	Team					0	2	2				1			
	Totals		17-57	6-31	5-7	8	20	28	25	45	8	9	4	3	160
1st	: - FG %: 3-12 25.0% 2nd 3FG %: 2-6 33.3% FT %: 0-0 0.0%	l: 2-12 0-7 0-0	16.7% 0.0% 0.0%	3rd: 6-13 1-6 2-2	46.2% 16.7% 100.0%	4th:	6-20 3-12 3-5	2 2!	0.0% 5.0% 0.0%	Game:	17- 6-3 5-	31 ⁻	29.8% 19.4% 71.4%		Deadball ebounds 1

Officials:

Technical fouls: King's Academy-None. Goodpasture Christian School-TEAM. Attendance:

Score by periods	1st	2nd	3rd	4th	Total
King's Academy	15	13	7	27	62
Goodpasture Christian School	8	4	15	18	45

King's Academy vs Goodpasture Christian School 03052020 12:00 PM at Lipscomb 1st PERIOD Play-by-Play (Page 1) HOME TEAM: Goodpasture Christian Sch Time Score Margin VISITORS: King's Academy

HOME TEAM: Goodpasture Christian Sch	Time	Score		VISITORS: King's Academy
	07:40	0-2	V 2	GOOD! LAYUP by McKenna Monger [PNT]
	07:14			FOUL by Taylor Carter (P1T1)
TURNOVR by Brooke Latham	07:11			
	07:08			STEAL by Jennifer Sullivan
	07:05	0-4	V 4	GOOD! LAYUP by Jennifer Sullivan [FB/PNT]
FOUL by Hadleigh Wharton (P1T1)	07:00	0-5	V 5	GOOD! FT SHOT by Jennifer Sullivan
MISSED LAYUP by Hadleigh Wharton	06:49			REBOUND (DEF) by Jenna Timmerman
	06:44			TURNOVR by Jenna Timmerman
STEAL by Hadleigh Wharton	06:43			
GOOD! 3 PTR by Grace Parks	06:29	3-5	V 2	
ASSIST by Ally Welfel	06:29			
	06:17			TURNOVR by Bailey Burgess
SUB IN : Taryn Kile	06:17			
SUB OUT: Brooke Latham	06:17			
MISSED 3 PTR by Taryn Kile	06:01			REBOUND (DEF) by (TEAM)
	05:58			SUB IN : Amelia Pfeiffer
	05:58			SUB OUT: Jenna Timmerman
REBOUND (DEF) by Kayla Floyd	05:47			MISSED JUMPER by McKenna Monger
MISSED 3 PTR by Taryn Kile	05:22			REBOUND (DEF) by Taylor Carter
	05:09	3-8	V 5	GOOD! 3 PTR by Jennifer Sullivan
	05:09			ASSIST by Amelia Pfeiffer
MISSED JUMPER by Ally Welfel	04:50			REBOUND (DEF) by McKenna Monger
	04:40	3-11	V 8	GOOD! 3 PTR by Taylor Carter
	04:40			ASSIST by McKenna Monger
TIMEOUT 30sec	04:36			
MISSED 3 PTR by Hadleigh Wharton	04:12			REBOUND (DEF) by Taylor Carter
REBOUND (DEF) by Ally Welfel	04:04			MISSED LAYUP by McKenna Monger
MISSED 3 PTR by Taryn Kile	03:52			REBOUND (DEF) by McKenna Monger
REBOUND (DEF) by (TEAM)	03:28			MISSED 3 PTR by Jennifer Sullivan
SUB IN : Brooke Latham	03:27			SUB IN : Jenna Timmerman
SUB OUT: Kayla Floyd	03:27			SUB OUT: McKenna Monger
MISSED JUMPER by Ally Welfel	03:06			REBOUND (DEF) by Bailey Burgess
	02:52	3-13	V 10	GOOD! LAYUP by Jenna Timmerman [PNT]
	02:52			ASSIST by Taylor Carter
MISSED JUMPER by Hadleigh Wharton	02:33			REBOUND (DEF) by Jennifer Sullivan
REBOUND (DEF) by Ally Welfel	02:23			MISSED JUMPER by Bailey Burgess
MISSED JUMPER by Ally Welfel	02:09			REBOUND (DEF) by (TEAM)
	02:07			SUB IN : Sydney Bane
	02:07			SUB OUT: Amelia Pfeiffer
	01:44	3-15	V 12	GOOD! LAYUP by Sydney Bane [PNT]
	01:44			ASSIST by Jenna Timmerman
GOOD! 3 PTR by Ally Welfel	01:25	6-15	V 9	
ASSIST by Hadleigh Wharton	01:25			
REBOUND (DEF) by Ally Welfel	01:12			MISSED JUMPER by Taylor Carter
GOOD! JUMPER by Grace Parks	01:00	8-15	V 7	
ASSIST by Hadleigh Wharton	01:00			
	00:33			MISSED LAYUP by Jennifer Sullivan
	00:33			REBOUND (OFF) by Jenna Timmerman
BLOCK by Hadleigh Wharton	00:28			MISSED 3 PTR by Bailey Burgess
REBOUND (DEF) by Hadleigh Wharton	00:24			
TURNOVR by Hadleigh Wharton	00:07			
SUB IN : Kayla Floyd	00:07			SUB IN : Amelia Pfeiffer
SUB IN : Grace Gregory	00:07			SUB IN : McKenna Monger
SUB OUT: Grace Parks	00:07			SUB OUT: Jenna Timmerman
SUB OUT: Taryn Kile	00:07			SUB OUT: Sydney Bane
BLOCK by Ally Welfel	00:03			MISSED JUMPER by Taylor Carter
REBOUND (DEF) by Grace Gregory	00:00			
	00.00			

King's Academy 15, Goodpasture Christian School 8

	In	Off	2nd	Fast		
1st period-only	Paint	T/O	Chance	Break	Bench	
King's Academy	8	3	0	2	2	Score tied - 0 times.
Goodpasture Christian	0	3	0	0	0	Lead changed - 0 times.

King's Academy vs Goodpasture Christian School 03052020 12:00 PM at Lipscomb 2nd PERI OD Play-by-Play (Page 1)

:00 :00 :51 :51 :44 :07 :50 :17 :07 :56 :24 :16 :16 :16 :16 :16 :16 :16 :16 :16 :16	10-15 10-17 10-19 10-21	V 5 V 7 V 9 V 11 V 12	MISSED 3 PTR by Jennifer Sullivan REBOUND (OFF) by McKenna Monger MISSED JUMPER by Jennifer Sullivan GOOD! JUMPER by Jenna Timmerman ASSIST by McKenna Monger REBOUND (DEF) by Jennifer Sullivan GOOD! LAYUP by Taylor Carter [FB/PNT] REBOUND (DEF) by McKenna Monger GOOD! LAYUP by Jenna Timmerman [PNT] ASSIST by Jennifer Sullivan
:51 :51 :44 :07 :50 :17 :07 :50 :17 :07 :56 :24 :16 :17	10-17 10-19 10-21 10-22	V 7 V 9 V 11	REBOUND (OFF) by McKenna Monger MISSED JUMPER by Jennifer Sullivan GOOD! JUMPER by Jenna Timmerman ASSIST by McKenna Monger REBOUND (DEF) by Jennifer Sullivan GOOD! LAYUP by Taylor Carter [FB/PNT] REBOUND (DEF) by McKenna Monger GOOD! LAYUP by Jenna Timmerman [PNT] ASSIST by Jennifer Sullivan
51 44 50 50 50 17 17 56 24 16 16 16 16 16 16 16 16 16 16 16 58	10-17 10-19 10-21 10-22	V 7 V 9 V 11	REBOUND (OFF) by McKenna Monger MISSED JUMPER by Jennifer Sullivan GOOD! JUMPER by Jenna Timmerman ASSIST by McKenna Monger REBOUND (DEF) by Jennifer Sullivan GOOD! LAYUP by Taylor Carter [FB/PNT] REBOUND (DEF) by McKenna Monger GOOD! LAYUP by Jenna Timmerman [PNT] ASSIST by Jennifer Sullivan
: 44 : 07 : 50 : 17 : 17 : 07 : 56 : 24 : 16 : 16 : 16 : 16 : 16 : 16 : 16 : 16	10-17 10-19 10-21 10-22	V 7 V 9 V 11	MISSED JUMPER by Jennifer Sullivan GOOD! JUMPER by Jenna Timmerman ASSIST by McKenna Monger REBOUND (DEF) by Jennifer Sullivan GOOD! LAYUP by Taylor Carter [FB/PNT] REBOUND (DEF) by McKenna Monger GOOD! LAYUP by Jenna Timmerman [PNT] ASSIST by Jennifer Sullivan
:07 :50 :17 :17 :07 :56 :24 :16 :16 :16 :16 :16 :16 :16 :16 :16 :16	10-17 10-19 10-21 10-22	V 7 V 9 V 11	GOOD! JUMPER by Jenna Timmerman ASSIST by McKenna Monger REBOUND (DEF) by Jennifer Sullivan GOOD! LAYUP by Taylor Carter [FB/PNT] REBOUND (DEF) by McKenna Monger GOOD! LAYUP by Jenna Timmerman [PNT] ASSIST by Jennifer Sullivan
50 50 17 17 56 24 16 16 16 16 16 16 16 16 16 16 16 16 16	10-17 10-19 10-21 10-22	V 7 V 9 V 11	ASSIST by McKenna Monger REBOUND (DEF) by Jennifer Sullivan GOOD! LAYUP by Taylor Carter [FB/PNT] REBOUND (DEF) by McKenna Monger GOOD! LAYUP by Jenna Timmerman [PNT] ASSIST by Jennifer Sullivan
50 17 57 56 24 16 16 16 16 16 16 16 16 16 16 16 16 16	10-19 10-21 10-22	V 9 V 11	ASSIST by McKenna Monger REBOUND (DEF) by Jennifer Sullivan GOOD! LAYUP by Taylor Carter [FB/PNT] REBOUND (DEF) by McKenna Monger GOOD! LAYUP by Jenna Timmerman [PNT] ASSIST by Jennifer Sullivan
:17 :07 :56 :24 :16 :16 :16 :16 :16 :16 :16 :16 :16 :16	10-21	V 11	REBOUND (DEF) by Jennifer Sullivan GOOD! LAYUP by Taylor Carter [FB/PNT] REBOUND (DEF) by McKenna Monger GOOD! LAYUP by Jenna Timmerman [PNT] ASSIST by Jennifer Sullivan
:17 :07 :56 :24 :16 :16 :16 :16 :16 :16 :16 :16 :16 :16	10-21	V 11	GOOD! LAYUP by Taylor Carter [FB/PNT] REBOUND (DEF) by McKenna Monger GOOD! LAYUP by Jenna Timmerman [PNT] ASSIST by Jennifer Sullivan
:07 :56 :24 :16 :16 :16 :16 :16 :16 :16 :16 :16 :16	10-21	V 11	GOOD! LAYUP by Taylor Carter [FB/PNT] REBOUND (DEF) by McKenna Monger GOOD! LAYUP by Jenna Timmerman [PNT] ASSIST by Jennifer Sullivan
56 24 16 16 16 16 16 16 16 16 16 16 16 16 16	10-21	V 11	GOOD! LAYUP by Taylor Carter [FB/PNT] REBOUND (DEF) by McKenna Monger GOOD! LAYUP by Jenna Timmerman [PNT] ASSIST by Jennifer Sullivan
24 16 16 16 16 16 16 16 16 16 16 16 16 16	10-21	V 11	REBOUND (DEF) by McKenna Monger GOOD! LAYUP by Jenna Timmerman [PNT] ASSIST by Jennifer Sullivan
: 16 : 16 : 16 : 16 : 16 : 16 : 16 : 16	10-22		GOOD! LAYUP by Jenna Timmerman [PNT] ASSIST by Jennifer Sullivan
: 16 : 16 : 16 : 16 : 16 : 16 : 16 : 16	10-22		ASSIST by Jennifer Sullivan
: 16 : 16 : 16 : 16 : 16 : 16 : 16 : 16		V 12	
: 16 : 16 : 16 : 16 : 16 : 16 : 16 : 10 : 58		V 12	GOOD! FT SHOT by Jenna Timmerman
: 16 : 16 : 16 : 16 : 16 : 16 : 10 : 58		V 12	GOOD! FT SHOT by Jenna Timmerman
: 16 : 16 : 16 : 16 : 16 : 10 : 58		V IZ	GOOD! FT SHOT by Jerma Timmerman
: 16 : 16 : 16 : 10 : 58			
: 16 : 16 : 10 : 58			
: 16 : 10 : 58			
: 10 : 58			
:58			DEPOLIND (DEE) by Taylor Cartor
	10 24	1/1/	REBOUND (DEF) by Taylor Carter GOOD! JUMPER by Taylor Carter [PNT]
	10-24	V 14	ASSIST by Jennifer Sullivan
	10 04	V 10	
	12-24	VIZ	
			MISSED LAYUP by Jenna Timmerman
			WISSED LATOF by Jenna Timmerman
			SUB IN : Ainsley Pfeiffer
			SUB IN : Amelia Pfeiffer
			SUB OUT: McKenna Monger
			SUB OUT: Jenna Timmerman
	12-26	V 14	GOOD! JUMPER by Amelia Pfeiffer
:54	.2 20		ASSIST by Ainsley Pfeiffer
:54	12-27	V 15	GOOD! FT SHOT by Amelia Pfeiffer
:54	/		
:54			
:40			FOUL by Jennifer Sullivan (P1T2)
: 32			REBOUND (DEF) by Ainsley Pfeiffer
:26			MISSED LAYUP by Jennifer Sullivan
:26			REBOUND (OFF) by Amelia Pfeiffer
:25			MISSED FT SHOT by Amelia Pfeiffer
:25			REBOUND (OFF) by (DEADBALL)
:25	12-28	V 16	GOOD! FT SHOT by Amelia Pfeiffer
:00			BLOCK by Amelia Pfeiffer
:58			REBOUND (DEF) by Jennifer Sullivan
:52			TURNOVR by Bailey Burgess
:40			REBOUND (DEF) by Ainsley Pfeiffer
:22			TURNOVR by Bailey Burgess
:07			STEAL by Jennifer Sullivan
:07			TIMEOUT 30sec
:55			TURNOVR by Jennifer Sullivan
:54			
: 41			FOUL by Ainsley Pfeiffer (P1T3)
:28			REBOUND (DEF) by Amelia Pfeiffer
:17			MISSED JUMPER by Bailey Burgess
:03			REBOUND (DEF) by Amelia Pfeiffer
:56			TURNOVR by Ainsley Pfeiffer
:56			SUB IN : Sydney Bane
:56			SUB OUT: Ainsley Pfeiffer
:22			FOUL by Jennifer Sullivan (P2T4)
	58 39 315 007 007 54 54 54 54 52 225 200 554 40 225 200 554 40 225 200 554 40 225 200 554 41 28 703 56 56	58 39 12-24 39 12-24 30 07 07 07 07 07 07 12-26 54 12-27 54 12-28 20 20 22 12-28 25 12-28 26 25 25 12-28 00 58 52 12-28 00 58 52 12-28 00 58 52 12-28 00 58 52 54 40 22 07 55 54 24 22 25 54 28 17 03 56 56	58 39 12-24 V 12 39 V 12 39 V 12 39 V 12 39 V 12 15 V 12 07 V 12 07 V 13 54 12-26 V 14 54 12-27 V 15 54 12-27 V 15 54 12-28 V 16 20 V 12 V 16 22 V 16 V 16 25 V 16 V 16 26 V 16 V 16 27 V 16 V 16 28 V 16 V 16 29 V 16 V 16 20 V 16 V 16 21 V 16 V 16 22 V 16 V 16 23 V 16 V 16 35 V 16 V 16 35 V 16 V 16 36 V 16 V 16 37 V 16 V 16 38 V 16

King's Academy vs Goodpasture Christian School 03052020 12:00 PM at Lipscomb 2nd PERIOD Play-by-Play (Page 2)

King's Academy 28, Goodpasture Christian School 12

	In	Off	2nd	Fast		
2nd period-only	Paint	T/O	Chance	Break	Bench	
King's Academy	6	3	1	2	4	Score tied - 0 times.
Goodpasture Christian	4	0	0	0	0	Lead changed - 0 times.

King's Academy vs Goodpasture Christian School 03052020 12:00 PM at Lipscomb 3rd PERIOD Play-by-Play (Page 1)

HOME TEAM: Goodpasture Christian Sch		Score		VISITORS: King's Academy
COOPL UNDER by Preaks Latham	07:53	12-30	V 18	GOOD! JUMPER by Jennifer Sullivan
GOOD! JUMPER by Brooke Latham	07:15	14-30	V 16	
ASSIST by Kayla Floyd REBOUND (DEF) by (TEAM)	07:15			MICCED 2 DTD by Jonnifor Cullings
	06:52			MISSED 3 PTR by Jennifer Sullivan
MISSED 3 PTR by Brooke Latham	06:31			
REBOUND (OFF) by Grace Parks	06:31	1/ 20	1/1/	
GOOD! JUMPER by Ally Welfel	06:21	16-30	V 14	
	06:06	16-32	V 16	GOOD! JUMPER by Jennifer Sullivan [PNT]
MISSED JUMPER by Ally Welfel	05:42			
REBOUND (OFF) by Brooke Latham	05:42			
	05:39			FOUL by McKenna Monger (P1T1)
MISSED 3 PTR by Ally Welfel	05:31			REBOUND (DEF) by McKenna Monger
FOUL by Kayla Floyd (P1T1)	05:21			
FOUL by Kayla Floyd (P2T2)	05:16			MISSED FT SHOT by Jennifer Sullivan
	05:16			REBOUND (OFF) by (DEADBALL)
REBOUND (DEF) by Ally Welfel	05:16			MISSED FT SHOT by Jennifer Sullivan
	05:09			FOUL by Taylor Carter (P3T2)
	04:53			FOUL by Jenna Timmerman (P1T3)
TURNOVR by Kayla Floyd	04:48			
	04:38			TURNOVR by Bailey Burgess
	04:38			SUB IN : Sydney Bane
	04:38			SUB IN : Amelia Pfeiffer
	04:38			SUB OUT: McKenna Monger
	04:38			SUB OUT: Jenna Timmerman
MISSED 3 PTR by Hadleigh Wharton	04:26			REBOUND (DEF) by Bailey Burgess
FOUL by Grace Parks (P2T3)	04:10			
SUB IN : Taryn Kile	04:10			
SUB OUT: Brooke Latham	04:10			
	03:58			TURNOVR by Amelia Pfeiffer
STEAL by Hadleigh Wharton	03:56			5
GOOD! FT SHOT by Hadleigh Wharton	03:54	17-32	V 15	FOUL by Bailey Burgess (P1T4)
GOOD! FT SHOT by Hadleigh Wharton	03:54	18-32	V 14	
BLOCK by Ally Welfel	03:36			MISSED JUMPER by Amelia Pfeiffer
REBOUND (DEF) by Ally Welfel	03:33			
GOOD! 3 PTR by Ally Welfel	03:28	21-32	V 11	
	03:17	21 02	• • •	TURNOVR by Bailey Burgess
	03:17			TIMEOUT TEAM
SUB IN : Grace Gregory	03:17			SUB IN : McKenna Monger
SUB OUT: Kayla Floyd	03:17			SUB IN : Jenna Timmerman
	03:17			SUB OUT: Sydney Bane
	03:17			
				SUB OUT: Amelia Pfeiffer
MISSED 2 DTD by Tonyn Kilo	03:06			FOUL by Bailey Burgess (P2T5) REBOUND (DEF) by Taylor Carter
MISSED 3 PTR by Taryn Kile	03:02			
	02:46	22.22	N O	TURNOVR by Jenna Timmerman
GOOD! JUMPER by Ally Welfel	02:31	23-32	V 9	MICCED 2 DTD by long for Culling
REBOUND (DEF) by Grace Parks	02:19			MISSED 3 PTR by Jennifer Sullivan
	02:11		\/ 7	FOUL by Jennifer Sullivan (P3T6)
GOOD! JUMPER by Ally Welfel [PNT]	02:00	25-32	V 7	
ASSIST by Hadleigh Wharton	02:00	05 65	11.4.5	
	01:35	25-35	V 10	GOOD! 3 PTR by Jennifer Sullivan
MISSED 3 PTR by Grace Gregory	01:13			REBOUND (DEF) by Jenna Timmerman
	01:05			TURNOVR by Bailey Burgess
SUB IN : Kayla Floyd	01:05			
SUB IN : Brooke Latham	01:05			
SUB OUT: Grace Gregory	01:05			
SUB OUT: Taryn Kile	01:05			
MISSED JUMPER by Hadleigh Wharton	00:43			
REBOUND (OFF) by Hadleigh Wharton	00:43			
GOOD! LAYUP by Hadleigh Wharton [PNT]	00:40	27-35	V 8	
FOUL by Hadleigh Wharton (P2T4)	00:25			

King's Academy vs Goodpasture Christian School 03052020 12:00 PM at Lipscomb 3rd PERIOD Play-by-Play (Page 2) HOME TEAM: Goodpasture Christian Sch Time Score Margin VISITORS: King's Acade

HOME TEAM: Goodpasture Christian Sch	lime	Score	Margin	VISITORS: King's Academy
	00:22			MISSED 3 PTR by Jennifer Sullivan
	00:22			REBOUND (OFF) by Jenna Timmerman
BLOCK by Ally Welfel	00:15			MISSED 3 PTR by Jenna Timmerman
REBOUND (DEF) by Grace Parks	00:12			
FOUL by Ally Welfel (P3T5)	00:07			
TURNOVR by Ally Welfel	00:07			
SUB IN : Grace Gregory	00:07			
SUB OUT: Grace Parks	00:07			
	00:00			MISSED JUMPER by Jennifer Sullivan
	00:00			REBOUND (OFF) by (DEADBALL)

King's Academy 35, Goodpasture Christian School 27

	In	Off	2nd	Fast		
3rd period-only	Paint	T/O	Chance	Break	Bench	
King's Academy	2	0	0	0	0	Score tied - 0 times.
Goodpasture Christian	4	6	4	0	0	Lead changed - 0 times.

King's Academy vs Goodpasture Christian School 03052020 12:00 PM at Lipscomb 4th PERIOD Play-by-Play (Page 1)

HOME TEAM: Goodpasture Christian Sch	Time	Score	Margin	VISITORS: King's Academy
MISSED 3 PTR by Brooke Latham	07:50	30016	inal gill	REBOUND (DEF) by Jennifer Sullivan
FOUL by Kayla Floyd (P3T6)	07:30			MISSED FT SHOT by McKenna Monger
	07:33			REBOUND (OFF) by (DEADBALL)
REBOUND (DEF) by Grace Parks	07:33			MISSED FT SHOT by McKenna Monger
MISSED JUMPER by Ally Welfel	07:33			WISSEDTT SHOT by McKenna Monger
REBOUND (OFF) by Brooke Latham	07:17			DEPOLIND (DEE) by loopifor Sullivan
MISSED LAYUP by Brooke Latham	07:14	07 07	1/ 10	REBOUND (DEF) by Jennifer Sullivan
	07:09	27-37	V 10	GOOD! LAYUP by Jennifer Sullivan [FB/PNT]
MISSED 3 PTR by Ally Welfel	06:47			REBOUND (DEF) by McKenna Monger
	06:38			TURNOVR by Bailey Burgess
SUB IN : Taryn Kile	06:38			
SUB OUT: Brooke Latham	06:38			
MISSED LAYUP by Grace Parks	06:06			REBOUND (DEF) by Jenna Timmerman
	05:56			TURNOVR by Bailey Burgess
GOOD! FT SHOT by Hadleigh Wharton	05:56	28-37	V 9	FOUL by McKenna Monger (P2T7)
MISSED FT SHOT by Hadleigh Wharton	05:56			
REBOUND (OFF) by Brooke Latham	05:56			
GOOD! 3 PTR by Taryn Kile	05:48	31-37	V 6	
ASSIST by Kayla Floyd	05:48			
FOUL by Grace Parks (P3T7)	05:34	31-38	V 7	GOOD! FT SHOT by Jenna Timmerman
REBOUND (DEF) by Ally Welfel	05:34			MISSED FT SHOT by Jenna Timmerman
	05:34			SUB IN : Amelia Pfeiffer
	05:34			SUB OUT: McKenna Monger
GOOD! 3 PTR by Ally Welfel [FB]	05:28	34-38	V 4	0
, , , , , , , , , , , , , , , , , , ,	04:51	34-40	V 6	GOOD! LAYUP by Jennifer Sullivan [PNT]
FOUL by Grace Parks (P4T8)	04:51	34-41	V 7	GOOD! FT SHOT by Jennifer Sullivan
MISSED 3 PTR by Taryn Kile	04:36			
REBOUND (OFF) by Ally Welfel	04:36			
TURNOVR by Ally Welfel	04:30			STEAL by Taylor Carter
FOUL by Kayla Floyd (P4T9)	04:18	34-42	V 8	GOOD! FT SHOT by Jennifer Sullivan
	04:18	34-43	V 9	GOOD! FT SHOT by Jennifer Sullivan
SUB IN : Brooke Latham	04:18	54 45	v	Sood in Shor by seminer Sumvar
SUB OUT: Kayla Floyd	04:18			
MISSED 3 PTR by Grace Parks	04:18			REBOUND (DEF) by Amelia Pfeiffer
FOUL by Hadleigh Wharton (P3T10)	04:07	34-44	V 10	GOOD! FT SHOT by Bailey Burgess
REBOUND (DEF) by Ally Welfel	03:45	54-44	VIO	MISSED FT SHOT by Bailey Burgess
MISSED JUMPER by Ally Welfel	03:45			WISSEDTT SHOT by balley burgess
REBOUND (OFF) by Brooke Latham	03:37			
GOOD! JUMPER by Brooke Latham [PNT]		36-44	V 8	
REBOUND (DEF) by Ally Welfel	03:33	30-44	V O	MISSED 2 DTD by Pailoy Purgoss
	03:00			MISSED 3 PTR by Bailey Burgess
MISSED JUMPER by Ally Welfel	02:52	2/ 45	N/ O	REBOUND (DEF) by Amelia Pfeiffer
FOUL by Brooke Latham (P1T11)	02:51	36-45	V 9	GOOD! FT SHOT by Amelia Pfeiffer
	02:51	36-46	V 10	GOOD! FT SHOT by Amelia Pfeiffer
MISSED 3 PTR by Taryn Kile	02:43			REBOUND (DEF) by Jennifer Sullivan
	02:32			TIMEOUT TEAM
	02:32			SUB IN : McKenna Monger
	02:32			SUB OUT: Amelia Pfeiffer
	02:27			MISSED JUMPER by Bailey Burgess
	02:27			REBOUND (OFF) by Taylor Carter
FOUL by Taryn Kile (P1T12)	02:25	36-47	V 11	GOOD! FT SHOT by Taylor Carter
	02:25	36-48	V 12	GOOD! FT SHOT by Taylor Carter
GOOD! LAYUP by Hadleigh Wharton [PNT]	02:18	38-48	V 10	
TIMEOUT TEAM	02:17			
FOUL by Taryn Kile (P2T13)	02:15	38-49	V 11	GOOD! FT SHOT by Jennifer Sullivan
	02:15	38-50	V 12	GOOD! FT SHOT by Jennifer Sullivan
GOOD! 3 PTR by Grace Parks	02:00	41-50	V 9	
ASSIST by Hadleigh Wharton	02:00			
TIMEOUT TEAM	01:57			
SUB IN : Kayla Floyd	01:57			
SUB OUT: Taryn Kile	01:57			
FOUL by Ally Welfel (P4T14)	01:48			

King's Academy vs Goodpasture Christian School 03052020 12:00 PM at Lipscomb 4th PERIOD Play-by-Play (Page 2)

HOME TEAM: Goodpasture Christian Sch	Time	Score	Margin	VISITORS: King's Academy
	01:48			MISSED FT SHOT by McKenna Monger
	01:48			REBOUND (OFF) by (DEADBALL)
	01:48	41-51	V 10	GOOD! FT SHOT by McKenna Monger
SUB IN : Taryn Kile	01:48			SUB IN : Sydney Bane
SUB OUT: Kayla Floyd	01:48			SUB OUT: McKenna Monger
MISSED 3 PTR by Brooke Latham	01:39			REBOUND (DEF) by Jennifer Sullivan
FOUL by Hadleigh Wharton (P4T15)	01:35			MISSED FT SHOT by Jennifer Sullivan
	01:35			REBOUND (OFF) by (DEADBALL)
	01:35	41-52	V 11	GOOD! FT SHOT by Jennifer Sullivan
MISSED 3 PTR by Hadleigh Wharton	01:31			REBOUND (DEF) by Jenna Timmerman
FOUL by Brooke Latham (P2T16)	01:23	41-53	V 12	GOOD! FT SHOT by Bailey Burgess
	01:23	41-54	V 13	GOOD! FT SHOT by Bailey Burgess
GOOD! FT SHOT by Hadleigh Wharton	01:25	42-54	V 13	FOUL by Jennifer Sullivan (P4T8)
GOOD! FT SHOT by Hadleigh Wharton	01:16	43-54	V 12	
SUB IN : Kayla Floyd	01:16	43-34	VII	
SUB OUT: Taryn Kile	01:16			
FOUL by Brooke Latham (P3T17)	01:10	43-55	V 12	GOOD! FT SHOT by Bailey Burgess
FOUL BY BIOOKE Latilatil (F3117)		43-55	V 12 V 13	GOOD! FT SHOT by Bailey Burgess
	01:12 01:12	43-30	V 13	GOOD! FT SHOT by Balley Bulgess
SUB IN : Taryn Kile				
SUB IN : Grace Gregory	01:12			
SUB OUT: Brooke Latham	01:12			
SUB OUT: Kayla Floyd	01:12			
TURNOVR by Grace Gregory	01:04			MICCED ET CLIOT hur lampifar Cullivan
FOUL by Ally Welfel (P5T18)	01:00			MISSED FT SHOT by Jennifer Sullivan
	01:00		1111	REBOUND (OFF) by (DEADBALL)
	01:00	43-57	V 14	GOOD! FT SHOT by Jennifer Sullivan
SUB IN : Brooke Latham	01:00			
SUB OUT: Ally Welfel	01:00			
MISSED 3 PTR by Hadleigh Wharton	00:55			REBOUND (DEF) by Jenna Timmerman
FOUL by Hadleigh Wharton (P5T19)	00:51			MISSED FT SHOT by Jennifer Sullivan
	00:51			REBOUND (OFF) by (DEADBALL)
	00:51	43-58	V 15	GOOD! FT SHOT by Jennifer Sullivan
SUB IN : Kayla Floyd	00:51			
SUB OUT: Hadleigh Wharton	00:51	45 50	1/ 10	
GOOD! LAYUP by Grace Gregory [PNT]	00:41	45-58	V 13	
MISSED FT SHOT by Grace Gregory	00:41			FOUL by Jenna Timmerman (P2T9)
	00:41			REBOUND (DEF) by Taylor Carter
FOUL by Grace Parks (P5T20)	00:41			MISSED FT SHOT by Taylor Carter
	00:41			REBOUND (OFF) by (DEADBALL)
REBOUND (DEF) by Grace Gregory	00:41			MISSED FT SHOT by Taylor Carter
SUB IN : Sarah Purkey	00:41			
SUB OUT: Grace Parks	00:41			
MISSED 3 PTR by Brooke Latham	00:37			REBOUND (DEF) by (TEAM)
FOUL by Kayla Floyd (P5T21)	00:22	45-59	V 14	GOOD! FT SHOT by Taylor Carter
	00:22	45-60	V 15	GOOD! FT SHOT by Taylor Carter
SUB IN : Rylee Carter	00:22			
SUB IN : Kensley Bell	00:22			
SUB IN : Julia Lain	00:22			
SUB OUT: Kayla Floyd	00:22			
SUB OUT: Brooke Latham	00:22			
SUB OUT: Taryn Kile	00:22			
FOUL TECHNCL by the bench	00:15	45-61	V 16	GOOD! FT SHOT by Bailey Burgess
	00:15	45-62	V 17	GOOD! FT SHOT by Bailey Burgess
TURNOVR by (TEAM)	00:12			

King's Academy 62, Goodpasture Christian School 45

	In	Off	2nd	Fast		
4th period-only	Paint	T/O	Chance	Break	Bench	
King's Academy	4	3	2	2	2	Score tied - 0 times.
Goodpasture Christian	6	4	5	3	5	Lead changed - 0 times.

Official Basketball Box Score -- Thru 1st Period King's Academy vs Goodpasture Christian School 03052020 12:00 PM at Lipscomb

King's Academy 15

		Total	3-Ptr		Reb	oun	ds							
##	Player	FG-FGA	FG-FGA	FT-FTA	Off I	Def	Tot	PF	TP	Α	ТО	Blk	Stl	Min
01	Taylor Carter *	1-3	1-1	0-0	0	2	2	1	3	1	0	0	0	8
02	Jennifer Sullivan *	2-4	1-2	1-1	0	1	1	0	6	0	0	0	1	8
03	Bailey Burgess *	0-2	0-1	0-0	0	1	1	0	0	0	1	0	0	8
13	Jenna Timmerman *	1-1	0-0	0-0	1	1	2	0	2	1	1	0	0	5
21	McKenna Monger *	1-3	0-0	0-0	0	2	2	0	2	1	0	0	0	4
05	Sydney Bane	1-1	0-0	0-0	0	0	0	0	2	0	0	0	0	2
23	Amelia Pfeiffer	0-0	0-0	0-0	0	0	0	0	0	1	0	0	0	3
	Team				0	2	2							
	Totals	6-14	2-4	1-1	1	9	10	1	15	4	2	0	1	-

Deadball Rebounds 0

 1st - FG %:
 6-14
 42.9%
 Game:
 6-14
 42.9%

 3FG %:
 2-4
 50.0%
 2-4
 50.0%

 FT %:
 1-1
 100.0%
 1-1
 100.0%

Goodpasture Christian School 8

			Total	3-Ptr		Reb	oun	ds							
##	Player		FG-FGA	FG-FGA	FT-FTA	Off	Def	Tot	PF	TP	Α	ТО	Blk	Stl	Min
11	Ally Welfel	*	1-4	1-1	0-0	0	3	3	0	3	1	0	1	0	8
15	Hadleigh Wharton	*	0-3	0-1	0-0	0	1	1	1	0	2	1	1	1	8
24	Kayla Floyd	*	0-0	0-0	0-0	0	1	1	0	0	0	0	0	0	4
32	Grace Parks	*	2-2	1-1	0-0	0	0	0	0	5	0	0	0	0	7
35	Brooke Latham	*	0-0	0-0	0-0	0	0	0	0	0	0	1	0	0	5
02	Taryn Kile		0-3	0-3	0-0	0	0	0	0	0	0	0	0	0	6
21	Grace Gregory		0-0	0-0	0-0	0	1	1	0	0	0	0	0	0	0+
	Team					0	1	1							
	Totals		3-12	2-6	0-0	0	7	7	1	8	3	2	2	1	-
1st	- FG %: 3-12 25.0% Game: 3FG %: 2-6 33.3% FT %: 0-0 0.0%	3-12 2-6 0-0	25.0% 33.3% 0.0%												Deadball Rebounds 0

Officials:

Technical fouls: King's Academy-None. Goodpasture Christian School-None. Attendance:

Score by periods	1st	2nd	3rd	4th	Total
King's Academy	15	0	0	0	15
Goodpasture Christian School	8	0	0	0	8

Official Basketball Box Score -- Thru 2nd Period King's Academy vs Goodpasture Christian School 03052020 12:00 PM at Lipscomb

King's Academy 28

			Total	3-Ptr		Reb	oun	ds							
##	Player		FG-FGA	FG-FGA	FT-FTA	Off	Def	Tot	PF	TP	Α	ТО	Blk	Stl	Min
01	Taylor Carter	*	3-5	1-1	0-0	0	3	3	2	7	1	0	0	0	16
02	Jennifer Sullivan	*	2-7	1-3	1-1	0	3	3	2	6	2	1	0	2	15
03	Bailey Burgess	*	0-3	0-1	0-0	0	1	1	0	0	0	3	0	0	16
13	Jenna Timmerman	*	3-4	0-0	1-1	1	1	2	0	7	1	1	0	0	9
21	McKenna Monger	*	1-3	0-0	0-0	1	3	4	0	2	2	0	0	0	8
05	Sydney Bane		1-1	0-0	0-0	0	0	0	0	2	0	0	0	0	2
23	Amelia Pfeiffer		1-1	0-0	2-3	1	2	3	0	4	1	0	1	0	8
24	Ainsley Pfeiffer		0-0	0-0	0-0	0	2	2	1	0	1	1	0	0	3
	Team					0	2	2							
	Totals		11-24	2-5	4-5	3	17	20	5	28	8	6	1	2	-
1st	3FG %: 2-4 50.0%	-10 0-1 3-4	50.0% G 0.0% 75.0%	ame: 11-24 2-5 4-5	45.8% 40.0% 80.0%)eadball ebounds 1

Goodpasture Christian School 12

	-		Total	3-Ptr		Reb	ooun	ds							
##	Player		FG-FGA	FG-FGA	FT-FTA	Off	Def	Tot	PF	TP	А	ТО	Blk	Stl	Min
11	Ally Welfel	*	2-6	1-2	0-0	0	5	5	2	5	1	1	1	0	16
15	Hadleigh Wharton	*	0-8	0-4	0-0	0	1	1	1	0	3	2	1	1	16
24	Kayla Floyd	*	0-2	0-1	0-0	0	2	2	0	0	0	0	0	1	11
32	Grace Parks	*	2-2	1-1	0-0	0	0	0	1	5	0	0	0	0	13
35	Brooke Latham	*	1-1	0-0	0-0	1	0	1	0	2	0	1	0	0	9
02	Taryn Kile		0-5	0-5	0-0	0	0	0	0	0	0	0	0	0	11
21	Grace Gregory		0-0	0-0	0-0	0	1	1	0	0	0	0	0	0	2
	Team					0	1	1							
	Totals		5-24	2-13	0-0	1	10	11	4	12	4	4	2	2	-
1st	- FG %: 3-12 25.0% 3FG %: 2-6 33.3% FT %: 0-0 0.0%	2nd: 2-12 0-7 0-0	16.7% 0 0.0% 0.0%	Same: 5-24 2-13 0-0	20.8% 15.4% 0.0%										Deadball ebounds 1

Officials:

Technical fouls: King's Academy-None. Goodpasture Christian School-None. Attendance:

Score by periods	1st	2nd	3rd	4th	Total
King's Academy	15	13	0	0	28
Goodpasture Christian School	8	4	0	0	12

Official Basketball Box Score -- Thru 3rd Period King's Academy vs Goodpasture Christian School 03052020 12:00 PM at Lipscomb

King's Academy 35

			Total	3-Ptr		Reb	boun	lds							
##	Player		FG-FGA	FG-FGA	FT-FTA	Off	Def	Tot	PF	TP	Α	ТО	Blk	Stl	Min
01	Taylor Carter	*	3-5	1-1	0-0	0	4	4	3	7	1	0	0	0	24
02	Jennifer Sullivan	*	5-14	2-7	1-3	0	3	3	3	13	2	1	0	2	23
03	Bailey Burgess	*	0-3	0-1	0-0	0	2	2	2	0	0	6	0	0	24
13	Jenna Timmerman	*	3-5	0-1	1-1	2	2	4	1	7	1	2	0	0	15
21	McKenna Monger	*	1-3	0-0	0-0	1	4	5	1	2	2	0	0	0	15
05	Sydney Bane		1-1	0-0	0-0	0	0	0	0	2	0	0	0	0	4
23	Amelia Pfeiffer		1-2	0-0	2-3	1	2	3	0	4	1	1	1	0	9
24	Ainsley Pfeiffer		0-0	0-0	0-0	0	2	2	1	0	1	1	0	0	3
	Team					0	2	2							
	Totals		14-33	3-10	4-7	4	21	25	11	35	8	11	1	2	-
1s	t - FG %: 6-14 42.9% 2n 3FG %: 2-4 50.0% FT %: 1-1 100.0%	nd: 5-10 0-1 3-4	50.0% 0.0% 75.0%	3rd: 3-9 1-5 0-2	33.3% 20.0% 0.0%	Game:	14-3 3-1(4-7	0 30	2.4% 0.0% 7.1%						Deadball ebounds 3

Goodpasture Christian School 27

			Total	3-Ptr		Reb	oun	ds							
##	Player		FG-FGA	FG-FGA	FT-FTA	Off	Def	Tot	PF	TP	А	ТО	Blk	Stl	Min
11	Ally Welfel	*	6-12	2-4	0-0	0	7	7	3	14	1	2	3	0	24
15	Hadleigh Wharton	*	1-11	0-5	2-2	1	1	2	2	4	4	2	1	2	24
24	Kayla Floyd	*	0-2	0-1	0-0	0	2	2	2	0	1	1	0	1	17
32	Grace Parks	*	2-2	1-1	0-0	1	2	3	2	5	0	0	0	0	21
35	Brooke Latham	*	2-3	0-1	0-0	2	0	2	0	4	0	1	0	0	14
02	Taryn Kile		0-6	0-6	0-0	0	0	0	0	0	0	0	0	0	14
21	Grace Gregory		0-1	0-1	0-0	0	1	1	0	0	0	0	0	0	5
	Team					0	2	2							
	Totals		11-37	3-19	2-2	4	15	19	9	27	6	6	4	3	-
1st	- FG %: 3-12 25.0% 3FG %: 2-6 33.3% FT %: 0-0 0.0%	2nd: 2-12 0-7 0-0	16.7% 0.0% 0.0%	3rd: 6-13 1-6 2-2	46.2% 16.7% 100.0%	Game:	11-3 3-19 2-2	9 1	9.7% 5.8% 0.0%						Deadball ebounds 1

Officials:

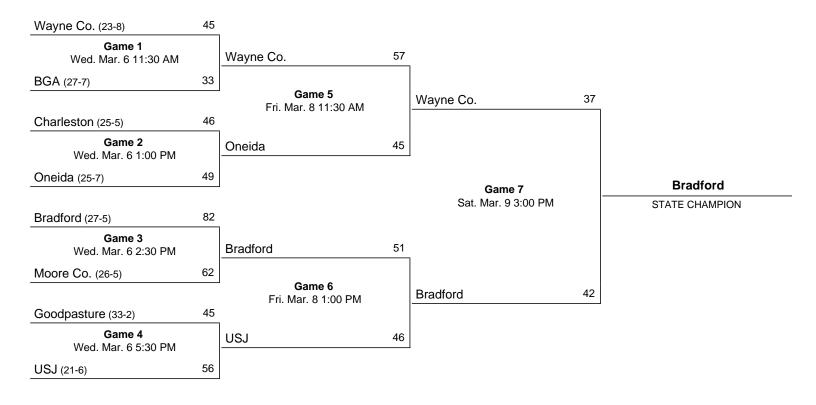
Technical fouls: King's Academy-None. Goodpasture Christian School-None. Attendance:

Score by periods	1st	2nd	3rd	4th	Total
King's Academy	15	13	7	0	35
Goodpasture Christian School	8	4	15	0	27

1996 Class A State Girls' Basketball Tournament



March 6 - March 9, 1996 · Middle Tennessee State University - Murfreesboro



010 OFFICIAL NCAA BASKETBALL BOX SCORE University School of Jackson (22-6)

.

Site: Murfreesboro, Tenn. Date: March 6, 1996

Jniversity School of Jackso				74-			D - 1				De	ILE	·	Marc		•,	1990
USJ (VISITORS)		tal AT				AT		DF		PF	TP		A	то	BK	ST	MN
25 Keller, Erin f 34 Truell, Allison f 41 Sallee, Deirdre c 20 Haltom, Mary Beth c 22 Kirkland, Frances c 31 Jackson, Jenny 33 Thomson, Cynthia 10 Thompson, Blair 11 Epps, Leslie 32 Brower, Elizabeth 44 Satterfield, Jessica 45 Poole, Lauren	1 8 7 3	13 10 2	01	6 0 1 2 0 1 	2 2 4 3	4 2 6 4 0 	0 4 1 1 2	3 2 2 2 0 1 0 	5 2 6 3 1 3 1 	3	18 4 18 10 6 0 		2 3 1 0 5 1 1 	0 6 0 4 1 0 1 		2 4 1 4 0 0 	32 32 25 23 11 13 DNP DNP DNP DNP DNP
Team Totals 0 1 1 0 TOTALS 19 43 4 10 14 18 11 11 22 9 56 13 12 2 11 160 Tot FG %: 1st Half: 8-22 .364 2nd Half: 11-21 .524 Game: .442																	
TOTALS 19 43 4 10 14 18 11 11 22 9 56 13 12 2 11 160 Deadball Rebounds: 1, 0: 1 Tot FG %: 1st Half: 8-22 .364 2nd Half: 11-21 .524 Game: .442																	
Deadball Rebounds: 1, 0: 1 Tot FG %: 1st Half: 8-22 .364 2nd Half: 11-21 .524 Game: .442 3-Pt FG %: 1st Half: 2- 5 .400 2nd Half: 2- 5 .400 Game: .442 STOT Half: 2- 5 .400 2nd Half: 2- 5 .400 Game: .442 STOT Half: 2- 5 .400 Game: .400 STOT Half: 6- 8 .750 Game: .778 Oodpasture Christian School (33-3) Total 3-Pts Rebounds GCS (HOME) FG AT FG AT FT AT OF DF TO PF TP A TO BK ST MN																	
FT % : 1st Half: 8-10 .800 2nd Half: 6-8 .750 Game: .778 Goodpasture Christian School (33-3)																	
25 Rollins, Anna fr 32 Thomas, Barbara fr 44 Dickerson, Reanna fr 12 Patterson, Kara fr 13 Bone, Baylor fr 20 DeAlejandro, Jennifer 21 Phillips, Allison 33 Maddux, Emily 10 Parnell, Kristi 40 North, Neely 43 Chance, Holly 45 Barron, Elizabeth	6 0 1 1		3 0 0 3 0 0 0 1 1 1 1 1	3 0 1 0 5 0 0 0 	0 0 2 0 0 1 	0 0 4 0 0 2 	1 3 0 0 0 0 0 0 0 0 0 0	3 7 0 2 2 1 0 1 	4 10 2 2 1 0 1 		9 12 0 4 11 0 9 		4 2 1 6 0 0 2 	4 3 5 2 5 1 1 1 	1 0 0 0 0 0 0 0 0 0 0 0		30 26 26 18 32 7 19 DNP DNP DNP DNP
Team Totals							1	0	1					1			
TOTALS	18	32	6	9	3	6	5	16	21	19	45		17	23	2	4	160
Tot FG %: 1st Half: 9-16 3-Pt FG %: 1st Half: 5- 5 FT % : 1st Half: 2- 2		000		2n	nd H	lalf Ialf Ialf	:	1- 1-	.6 4	ibal .56 .25 .25	50 50		Ga Ga Ga	me: me: me:	•	563 667 500	

Scon by quarters LISJ 14 10 14 14 GCS 15 10 15 5

010 OFFICIAL NCAA BASKETBALL BOX SCORE - FIRST HALF University School of Jackson metal 2 Dto Dehounda

Date: March 6, 1996

	-TO	tal-	-3-1	ts-			-Kei	ooui	nds-			_					
USJ (VISITORS)	FG	AT	FG	AT	FT	AT	OF	DF	То	PF	TP		A	то	BK	ST	MN
25 Keller, Erin f 34 Truell, Allison f 41 Sallee, Deirdre c 20 Haltom, Mary Beth c 22 Kirkland, Frances c 10 Thompson, Blair 11 Epps, Leslie 31 Jackson, Jenny 32 Brower, Elizabeth 33 Thomson, Cynthia 44 Satterfield, Jessica 45 Poole, Lauren	1 2	4	0	4 0 0 0 0 0 0 0 0 1 0 0	2 2 3 0 0 0 0 0 0	2 0 2 2 4 0 0 0 0 0 0 0	1 0 1 0 1	1 2 1 0 0 0 0 1 0 0 0 0 0	3 2 1 0 1 0 2 0 1 0 0	0 3 1 0 0 0 0 0 0 0 0	11 2 6 4 3 0 0 0 0 0 0 0		2 0 1 0 2 0 0 0 0 1 0 0	0 2 0 3 1 0 0 0 0 0 0 0	0 0 1 0 0 0 0 0 0 0 0 0 0	1 3 0 1 0 0 0 0 0 0 0 0 0 0	16 16 9 10 11 7 11
Team Totals		-	u				0	0	0					0			
TOTALS	8	22	2	5	8	10	5	5	10	5	26	5	6	6	1	5	80
								1	Dead	lbal	11 F	Rebo	ur	nds	: 1	1, (): 1

8-22 .364 Tot FG %: 1st Half: .400 3-Pt FG %: 1st Half: 2- 5 FT % : lst Half: 8-10 .800

Goodpasture Christian School

		tal-						oour		,		-					
GCS (HOME)	FG	AT	FG	AT	FT	AT	OF	DF	То	PF	TP		A	TO	BK	ST	MN
25 Rollins, Anna ff 32 Thomas, Barbara ff 44 Dickerson, Reanna ff 12 Patterson, Kara ff 13 Bone, Baylor ff 10 Parnell, Kristi 20 DeAlejandro, Jennifer 21 Phillips, Allison 33 Maddux, Emily 40 North, Neely 43 Chance, Holly 45 Barron, Elizabeth	0	5 1 0 1 4 0 0 0 5 0 0 0 0	30002000000000000000000000000000000000	3 0 0 2 0 0 0 0 0 0 0	000000000000000000000000000000000000000	000200000000000000000000000000000000000	1 1 0 0 0 0 0 0 0 0 0 0 0	1 4 0 2 1 0 1 0 1 0 0 0	2502101010000	1 3 0 0 0 0 0 0 0 0	9 2 0 2 6 0 0 6 0 0 0 0 0		2 0 0 1 5 0 0 0 1 0 0 0	3 1 3 0 2 0 1 0 1 0 0 0	1 0 0 0 0 0 0 0 0 0 0 0	02000000000000000000000000000000000000	16 10 14 9 16 2 11
Team Totals				* ***			0	0	0					0			
TOTALS	9	16	5	5	2	2	2	10	12	8	25		9	11	1	2	80

Deadball Rebounds: 0, 0: 0

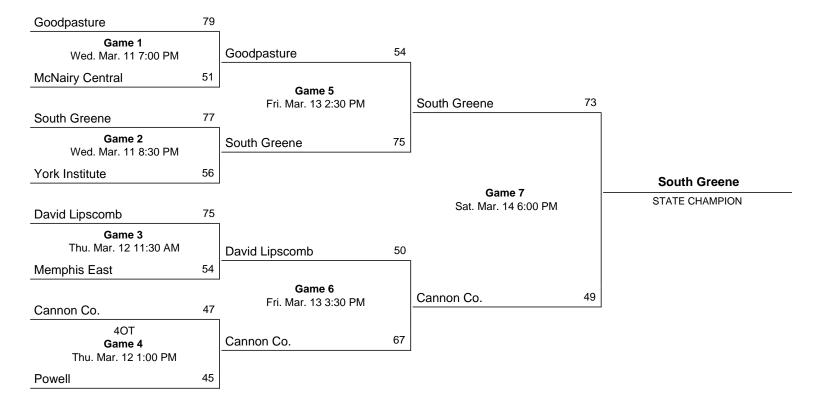
Tot FG %: 1st Half: 9-16 .563 5- 5 1.000 3-Pt FG %: 1st Half: 1st Half: 2- 2 1.000 FT 8 :

OFFICIALS: Larry Crum, Jeb Hartness, Fred Ivie Technical Fouls: Attendance: TBA Comments: CourtSide(tm) software by CompuSTATS / San Diego, CA (619)296-7834

OT-Totlst_2nd -OT USJ 26 26 25 GCS 25

Quarter Scoving 455 14 26 GLS 15 25

1987 Class AA State Girls' Basketball Tournament March 11 - March 14, 1987 · Middle Tennessee State University -Murfreesboro





	FICIAL NCAA BASKETBALL		SCORE	E Da	ate 3	/11)8	' <u>7</u> _s	Site Mu	fre	es bo	`رor	TN	
NO.	1000000000000000000000000000000000000	na (FG	FGA	FT	FTA	REB	PF	ТР	MIN	A	TO	BLK	5
	Sherry Davis 1	7	11	5	8	5	2	19		0	1	0	C
	Jara Surratt 1	0	5	0	0	I	Ĩ	0		1 I	2	0	Č
	Janet Boggan C	1	2	2	3	à	3	4			2	0	
1	Lisa Mitchill 9	2	8	0	١	4	3	LJ		2	2	0	5
	Karen Emmons 9	1	5	0		2	0	2		0	0	0	C
11	Karen Ingle		1	0	1	0	Ö	2		0	0	0	2
15	Tanva MSAfee	1	4	2	2	0	4	4		1	1	0	6
21	Christy Mulder	1	1	0	0	0	4	2		4	3	0)
25	Sherry Maness	2	2	0	0	2	Ó	4		2	0	0	0
31	Terri Ayers	2	4	0	0	0	0	4		0	0	0	Ĭ
51	Amy Grimes	1	1	0	0	0	0	2		0	6	0	2
55	Donna Atkins	2	4	0	0)	1	4		0	0	0	Ī
32	Donna ALKINS				<u> </u>							1	
10	· · · · · · · · · · · · · · · · · · ·												
	TEAM REBOUNDS (Included in Totals)	<u></u>		4		, ,			L	1			•
	TOTALS	21	48	9	16	17	18	51		11	11	0	-
	FG %: 1st Half . 450		_ 2nd Ha	lf	J		ame _	438		Dead		$\overline{1}$	<u> </u>
HON	FT %: 1 et Half / 444		_ 2nd Ha	lf				563			ounds _	7	<u></u>
r	(022)	FG	FGA	FT	FTA	REB	PF	ТР	MIN	A	то	BLK	Г
No.	(roodpasture (2))	7	15	0	1	8		14		6	3	0	1
20	Daree Pilkinton f		10	F	6	6	2	19		0	1	0	
44	rechnik loong	1	3	5	0	1	â			2	0	0	+G
23	Shelley Holloch	2	4	0	0		1	<u> </u>		4	0	0	+
40	Riff Carlor All	-		0	5	6	2						
	Christing Niebruegge	3	10	-2	0	U I	5	15		0	<u> </u>	0	\vdash
52	Leigh Ann Turner		0	2		<u> </u>		2			1	0	
15	Alisha Burkeen	0	1	0	2	4	17			04	0	0	14
42	Kristi Overstreet	0	d			2	+,(-	2	┤┝──		0		14
51	Becky Fitzgerald	<u> </u>	3	0	0	2	0	3	┤	0		0	
35	Ann Marie Moore		5		2	1	0			2	0	0	C
22	Monica Moore	0	0	0	0	0		0		2		0	
45	Lucinda Goodman	$ \mathcal{O} $	0	O	0	-∦	0	0	┥┝──	0	$\downarrow 0$	0	
-									┥┝──			-	+
				1							J		
	TEAM REBOUNDS (Included in Totals)	27		1.7	17	27	12	70	1	20	8		17
L	TOTALS	55	58	13		37	13	569		20	8	0	
	FG %: 1st Half .625		_ 2nd Ha	ur		(Same	569 1765		 Dead Bebo 	dball ounds	\mathcal{O}	l
OFF	FT %: 1st Hay ,500 FICIALS: JIM Dodson, 13,	Ily_1	Barnar	d		800DF			. 0-				
						SCORE	DIFEN		7. 20		OT		FIN 5
	hnical Fouls:					1	hiry	re 24-	3 14	25			$\frac{1}{2}$
Atte	ndance	 p1119853 	ntional Correy	j ale Affileta	Arrestion	0000	pasto					l	1
													·····

5

and the second second

Date 3/11/87 Site Murfreesboro, TN

Sec. 1

OF	FICIAL NCAA BASKETBALL	BOX	SCORE	: Da	ate_3	/11/8	87	Site ///v	rfre	esb	oro	TA	/
VIS	ITORS (Last Name, First)	HA	LF			_	•	×		-			
No.		FG	FGA	FT	FTA	REB	PF	TP	MIN	Α	то	BLK	S
5	Sherry Paris 1	5	7	ス	4	4	1	12		0	0	0	0
13	Sherry Pavis 1 Jara Surratt 1	0	2	0	0	Ò	1	0		0	2	0	0
23	Janet Boggan c	0	0	2	3	1	2	2		0	1	0	1
	Lisa Mitchill 9	0	4	0		2	2	0		2)	0	2
53	Karen Emmons 9	O	3	0	1	0	0	0		0	0	0	0
1	Karen Ingle	DNP											
15	Tanva MSAfee		1	0	0	O	0	2		0	0	0	0
21	Christy Mulder	1		0	0	0	1	2		3	2	0	1
25	Sherry Maness	DNP											
31	Terri Ayers	O	6	Ô	6	0	0	0		0	0	0	0
51	Amy Grimes	DNP											
55		2	2	0	0	1		4		0	0	0	
		1				с ² а.							
	TEAM REBOUNDS (Included in Totals)			×									
	TOTALS	9	20	4	9	8	8	22		5	6	0	5
	FG %: 1st Half 450		2nd Half	I		@	ame			Dead	ball	1	
HON			2nd Half	·			ame			20010-03800.0 2 0100.00	unds _		· ·
No.	Goodpasture	FG	FGA	FT	FTA	REB	PF	ТР	MIN	A	то	BLK	s
20		5	9	0	1	5	0	10	1	3	1	0)
20 44		4	4	-Ŭ-	1	3	à	9		0	1	0	0
	Shelley Adrock C	1	3	0	0		õ	2		2	0	0	0
	Kim Cartwright 9	2	4	0	0	3	0	4		3	0	0	0
43	Christing Niebruegges	2	6	1	1	2	1	5		\wedge	1	0	0
	Leigh Ann Turner	3	3	Ò	0		1	6		0	1	0	0
	Alisha Burkeen	DNP							1		- -	<u> </u>	
	Kristi Overstreet	2	2	0	1	2	0	4	-+-	3	0	0	0
51	Becky Fitzgerald	0		6	0	2	1	0		0	0	0	0
35	Ann Marie Moore	ONP			1		1			<u> </u>			
22	Monica Moore	DNP											
45		DNP			1	1		1					
	Second 0 boomst	1.5.01-											
					-								
	TEAM REBOUNDS (Included in Totals)		.		- -				L.,		1		1,
	TOTALS	20	32	2	4	20	5	42		11	4	0	1
	FG %: 1st Half . 625		2nd Hal	f			ame			Dead	Iball		
0.55	icials: S. FT %: 1st Half 1500	<u>п. </u>	2nd Hal	to			ame				ounds -		
OFF	IUIALS: WITH 1200301 - 151	цу_1)	UL MULC	۹		SCORE	BY PER	IODS 1st H	. 2nd	н.	от	от	FINAL
Tec	hnical Fouls:					men	AIRY	9-1:	3				
	ndance.	1 014 1095 1		de Athletic /	Association		past	ure 24-1	8				
	(Lop)	agin 1969 No					1	-					

5

									MTSI	J			
	FICIAL NCAA BASKETBALL	BOX	SCORE	E Da	te_3	13/8	1	Site_MU	rphy	Cer	iter		
VISI	TORS (Last Nåme, First)		VAL					n 1		·			
No.	GOODPASTURE (27-8)	FG	FGA	FT	FTA	REB	PF	TP	MIN	A	то	BLK	S
20	Daree Pilkinton t	5	13	6	7	3	2	16		1	2	1	0
44	LeeAnne Young f	5	12	0	1	6	4	01			1	0	1
40	Kim Cartwright c		3	0	0	0	3	2		2	3	0	
43	Christing Niebruegge 9	4	6	2	Ч	7	2	10		0	3	0	
42	Kristi Overstreet 9	4	6		2	5	2	9		1	4	0	0
23	Shelley Adcock	0	2	0	0	0	2	0		3	3	0	1_
<u>32</u>	Leigh Ann Turner	0	2		2	2	1			0	0	0	0
13	Alisha Burkeen	0		0	0		0	0		0	0	0	0
<u>51</u>	Becky Fitzgerald	3	<u> </u>	0	0	2	1	6		0	0	0	0
35	Ann Marie Moore			D	N	P							
22	Monica Moore			D	N	P							
45	Lucinda Goodman			D	N	P							
	×	ļ											
		L .				26		i.					
	TEAM REBOUNDS (Included in Totals)					4							
•	TOTALS	22	49	10	16	30	17	54		18	16		4
	FG %: 1st Half 550		_ 2nd Hal		0000	711	iame	. 449		Dead	ball	2	
ION	IE FT %: 1st Half667		_ 2nd Hal	f	000	<u>-4)</u> 6	iame	.625		Rebo	unds _		<u> </u>
	COUTH ADEFALT GAA	1 50	FOA		ET A	050	DE			Γ.		DUK	S
No.	JULIH GREENE (38-C) FG	FGA	FT	FTA	REB	PF	TP	MIN	A	то	BLK	5
	SOUTH GREENE (38-C	2	8		2	HEB 3	2	Ц	MIN	A 2		O	1
20 22	Gwen Cobble f								MIN		2		<u> </u>
20 22	Gwen Cobble f Donna Fillers f		8	0	2	3		4		2	2	0	1
20 22 34	Gwen Cobble f Donna Fillers f Nicole Hopson c	20	8	0	2	33		<u>Ч</u> О			2	0	1
20 22 34 42	Gwen Cobble f Donna Fillers f Nicole Hopson c Laura Higgins g	20	8 2 20	0 0 5	2 0	33		ユ 0 35 5		2 1 2	203	001	1 0 4 2
20 22 34 42 52	Gwen Cobble f Donna Fillers f Nicole Hopson c Laura Higgins g Debbie Hawhee g	2 0 15	8 20 3	0 0 5	2 0	3 3 10	2 4 4	ム 0 35		2 1 2	2 0 3 0	00-0	1 0 ソ
20 22 34 42	Gwen Cobble f Donna Fillers f Nicole Hopson c Laura Higgins g Debbie Hawhee g Tiffney Casteel	2 0 15	8 2 20 3 16	0 0 5 3 0	2 0	3 3 10	2 4 4	4 0 35 5 24		2 1 2 4 1	2 0 3 0	00-0	10422
20234425402	Gwen Cobble f Donna Fillers f Nicole Hopson c Laura Higgins g Debbie Hawhee g Tiffney Casteel Pam Bettis	2 0 15	8 20 3 16 2	0 0 5 3 0 3	20 ==	3 3 10	2 4 1 3 0	ユ 0 35 5 24 5		2 1 2 4 1	2 0 3 0	00-0	104222
2022 34 42 52 10 12 32	Gwen Cobble f Donna Fillers f Nicole Hopson c Laura Higgins g Debbie Hawhee g Tiffney Casteel Pam Bettis Dawn Stills	2 0 15	8 20 3 16 2	0 0 5 3 0 3 0 0	20 ==	3301000	2 4 1 3 0	ユ 0 35 5 24 5		2 1 2 4 1	2 0 3 0	00-0	104222
202342540234	Gwen Cobble f Donna Fillers f Nicole Hopson c Laura Higgins 9 Debbie Hawhee 9 Tiffney Casteel Pam Bettis Dawn Stills Sherry Casteel	2 0 15	8 20 3 16 2	0 0 5 3 0 3 0 0 0 0 0	20=-707	3 3 10 1 6 0 P	2 4 1 3 0	ユ 0 35 5 24 5		2 1 2 4 1	2 0 3 0	00-0	104222
2022 34 42 52 10 12 32	Gwen Cobble f Donna Fillers f Nicole Hopson c Laura Higgins g Debbie Hawhee g Tiffney Casteel Pam Bettis Dawn Stills	2 0 15	8 20 3 16 2	0 5 3 0 3 0 D D	20=	3 30 10 0 P P	2 4 1 3 0	ユ 0 35 5 24 5		2 1 2 4 1	2 0 3 0	00-0	104222
202342540234	Gwen Cobble f Donna Fillers f Nicole Hopson c Laura Higgins 9 Debbie Hawhee 9 Tiffney Casteel Pam Bettis Dawn Stills Sherry Casteel	2 0 15	8 20 3 16 2	0 5 3 0 3 0 D D	20=	3 30 10 0 P P	2 4 1 3 0	ユ 0 35 5 24 5		2 1 2 4 1	2 0 3 0	00-0	104222
202342540234	Gwen Cobble f Donna Fillers f Nicole Hopson c Laura Higgins 9 Debbie Hawhee 9 Tiffney Casteel Pam Bettis Dawn Stills Sherry Casteel	2 0 15	8 20 3 16 2	0 5 3 0 3 0 D D	20=	3 30 10 0 P P	2 4 1 3 0	ユ 0 35 5 24 5		2 1 2 4 1	2 0 3 0	00-0	104222
202342540234	Gwen Cobble f Donna Fillers f Nicole Hopson c Laura Higgins 9 Debbie Hawhee 9 Tiffney Casteel Pam Bettis Dawn Stills Sherry Casteel	2 0 15	8 20 3 16 2	0 5 3 0 3 0 D D	20=	3 3 10 1 6 0 0 P P P	2 4 1 3 0	ユ 0 35 5 24 5		2 1 2 4 1	2 0 3 0	00-0	104222
202342540234	Gwen Cobble f Donna Fillers f Nicole Hopson c Laura Higgins 9 Debbie Hawhee 9 Tiffney Casteel Pam Bettis Dawn Stills Sherry Casteel	2 0 15	8 20 3 16 2	0 5 3 0 3 0 D D	20=	3 30 10 0 P P	2 4 1 3 0	ユ 0 35 5 24 5		2 1 2 4 1	2 0 3 0	00-0	104222
202342340234	Gwen Cobble f Donna Fillers f Nicole Hopson c Laura Higgins 9 Debbie Hawhee 9 Tiffney Casteel Pam Bettis Dawn Stills Sherry Casteel Sally Starnes		8 20 3 10 2 2 	0 0 3 0 0 0 0 D D D	2 0 11 1 1 1 1 0 7 N N 22	3 3 10 1 6 0 P P P P 23 4 27	2 4 1 3 0	ユ 0 35 5 24 5		2 1 2 4 1	2 0 3 0	00-0	104222
202342340234	Gwen CobblefDonna FillersfNicole HopsoncLaura HigginsgDebbie HawheegTiffney CasteelPam BettisDawn StillsSherry CasteelSally Starnes	2 0 15	8 20 3 10 2 2 		2 0 11 4 1 4 0 7 7 7 7 7 7 7 7 7 7 7 7 7 7 7 7 7 7	3 3 10 1 6 0 P P P P P 23 4 27 22) c		1 0 35 5 24 5 2 2				00-0	104222
2022342521232450	Gwen Cobble f Donna Fillers f Nicole Hopson c Laura Higgins g Debbie Hawhee g Tiffney Casteel g Pam Bettis g Dawn Stills Sherry Casteel Sherry Casteel Sally Starnes Totals FG %: 1st Half FT %: 1st Half .419		8 20 3 10 2 2 	0 0 3 0 0 0 0 D D D	2 0 11 4 1 4 0 7 7 7 7 7 7 7 7 7 7 7 7 7 7 7 7 7 7	3 3 10 1 6 0 P P P P P 23 4 27 22) c		4 0 35 5 24 5 2		2 1 2 4 1		00-0	104222
20223425401232450	Gwen Cobble f Donna Fillers f Nicole Hopson c Laura Higgins g Debbie Hawhee g Tiffney Casteel g Pam Bettis g Dawn Stills Sherry Casteel Sherry Casteel Sally Starnes Team REBOUNDS (Included in Totals) TOTALS FG %: 1st Half .419 FT %: 1st Half .419		8 20 3 10 2 2 		2 0 11 4 1 4 0 7 7 7 7 7 7 7 7 7 7 7 7 7 7 7 7 7 7	3 3 10 1 6 0 P P P P P P 23 4 27 22) -14)		1 0 35 5 24 5 2 2					104222
202342540232450	Gwen Cobble f Donna Fillers f Nicole Hopson c Laura Higgins g Debbie Hawhee g Tiffney Casteel g Pam Bettis g Dawn Stills Sherry Casteel Sally Starnes g Totals FG %: 1st Half FT %: 1st Half 419 FT %: 1st Half Sobe Rickey Shoulder, Bobe Bobe		8 20 3 10 2 2 		2 0 11 4 1 4 0 7 7 7 7 7 7 7 7 7 7 7 7 7 7 7 7 7 7	3 3 10 1 0 0 P P P P P P P P P P P P P P P	2 4 1 3 0 0 	4 0 35 5 24 5 2 4 5 2 4 5 2 4 5 2 4 5 2 4 5 2 4 5 2 4 5 2 4 5 2 4 5 2 4 5 2 4 5 2 4 5 5 2 4 5 5 2 4 5 5 5 5					
2022 34 42 52 40 12 32 44 50	Gwen Cobble f Donna Fillers f Nicole Hopson c Laura Higgins g Debbie Hawhee g Tiffney Casteel g Pam Bettis g Dawn Stills Sherry Casteel Sherry Casteel Sally Starnes Team REBOUNDS (Included in Totals) TOTALS FG %: 1st Half .419 FT %: 1st Half .419	2 0 15 1 12 1 1 1 	8 20 3 10 2 2 	0 0 3 0 3 0 0 0 0 0 0 0 0 0 0 0 0 0	2 0 11 4 1 4 0 N N N N 22 94(19- 0(7-	3 3 10 1 6 0 P P P P P P 23 4 27 22) 6 SCORE GOOD				2 1 2 1 1 1 1 1 0 1 1 1 1 1 1 5			

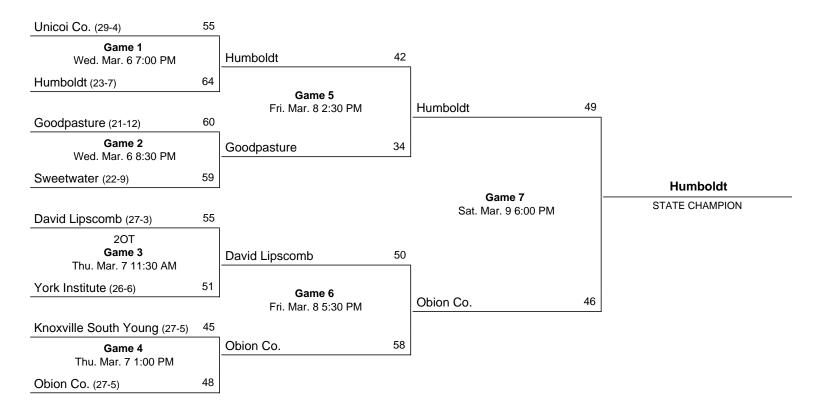
17									MT	51)			
	FICIAL NCAA BASKETBALI TORS (Last Name, First)		score	Da	ate 3	13 87	S	iite Mi	urph	ny C	ente	<u>r</u>	
No.	GOODPASTURE	FG	FGA	FT	FTA	REB	PF	ТР	MIN	A	то	BLK	S
20	Daree Pilkinton t	4	8	5	5	2	0	13	1	0	1	0	0
44	Lee Anne. Young t		2	0	Ĭ	2	1	2		1	1	0	1
40	Kim Cartwright c	$\overline{0}$	2	0	$\hat{\mathbf{O}}$	Õ	2	0		1	I	0	1
43	Christina Niebruegge. 9	3	Y	2	Ŭ	5	2	8		0	3	0	1
42	Kristi Overstreet 9	3	3	0	0	4	1	6		0	2	0	0
23	Shelley Adcock	0	0	Õ	õ	0	$\hat{\mathbf{O}}$	\mathbf{O}		0	0	0	$\overline{\mathbf{O}}$
32	Leigh Ann Turner	0	Ĭ	Ĭ	2	2		Ĭ		0	0	0	$\overline{0}$
13	Alisha Burkeen			D	N	P							_
51	Becky Fitzgerald			Ň	N	P							
35	Ann Morie Moore			D	N	P							
22	Monica Moore	·		D	N	P							
45				D	N	P							
-15						•							
1		-											
	TEAM REBOUNDS (Included in Totals)	_ !	<u> </u>			· ·		<u>.</u>	L	. <u>L</u>		l	
	TOTALS	TI	20	8	12	15	7	30	-	2	8	0	ス
	FG %: 1st Half 550)	2nd Half		10	·····	iame		L	16			
			_ 2nd Half				iame			- Dead	ball unds	1:	
HON	IE FT %: 1st Half 00	A								_ 1.000	undo _		a ut.a.
HOM		FG	FGA	FT	FTA	REB	PF	ТР	MIN		то	BLK	S
No.	SOUTH GREENE		FGA		FTA	m		тр 2	MIN			BLK	s O
<u> </u>	SOUTH GREENE Gwen Cobble f		1	FT	FTA O O	REB	PF	2	MIN		то		
20 22	SOUTH GREENE Gwen Cobble. f Donna Fillers f	FG	FGA	FT	FTA O O 5	REB	PF 2		MIN		то		
No. 20 22 34	SOUTH GREENE Gwen Cobble f Donna Fillers f Nicole Hopson c	FG I O Q	FGA 6 2	FT O O	0	яев 2 2	PF 2 3	2	MIN	A 	то		00
№. 20 22 34 42	SOUTH GREENE Gwen Cobble f Donna Fillers f Nicole Hopson o Laura Higgins g	FG I O O	FGA 6 2	FT O O	0	REB 2 2	PF 2 3	2	MIN	I A I I O	то О О		00
№. 20 22 34 42 52	SOUTH GREENE Gwen Cobble f Donna Fillers f Nicole Hopson a Laura Higgins g	FG I O O	FGA 6 2	FT O O U O	0	REB 2 2	PF 2 3 2	2	MIN	A 1 1 0 2			00
№. 20 22 34 42 52 10	SOUTH GREENE Gwen Cobble f Donna Fillers f Nicole Hopson c Laura Higgins g Debbie Hawhee g Tiffney Casteel	FG 1 9 0 2	FGA 6 2	FT O O U O	00500	REB 2 2	PF 2 3 2 1 2	2	MIN	A I I O 2 O			00
№. 20 22 34 42 52 10 12	SOUTH GREENE Gwen Cobble f Donna Fillers f Nicole Hopson c Laura Higgins g Debbie Hawhee g Tiffney Casteel Pam Bettis	FG 1 9 0 2	FGA 6 2 12 1 1 7	FT O O U O	00500	REB 2 2	PF 2 3 2 1 2 0	2 0 22 0 4 0	MIN	A I I O 2 O			003010
№. 20 22 34 42 52 10 12 32	SOUTH GREENE Gwen Cobble f Donna Fillers f Nicole Hopson c Laura Higgins g Debbie Hawhee g Tiffney Casteel Pam Bettis Dawn Stills	FG 1 9 0 2	FGA 6 2 12 1 1 7	FT O O U O	0 5 0 0 0 0	яев 2 5 1 0 0	PF 2 3 2 1 2 0	2 0 22 0 4 0	MIN	A I I O 2 O			003010
No. 20 22 34 42 52 10 12 32 44	SOUTH GREENE Gwen Cobble f Donna Fillers f Nicole Hopson c Laura Higgins g Debbie Hawhee g Tiffney Casteel Pam Bettis Dawn Stills Sherry Casteel	FG 1 9 0 2	FGA 6 2 12 1 1 7	FT O O U O	0 5 0 0 0 0	REB 2 5 1 0 0 P	PF 2 3 2 1 2 0	2 0 22 0 4 0		A I I O 2 O			003010
№. 20 22 34 42 52 10 12 32	SOUTH GREENE Gwen Cobble f Donna Fillers f Nicole Hopson c Laura Higgins g Debbie Hawhee g Tiffney Casteel Pam Bettis Dawn Stills	FG 1 9 0 2	FGA 6 2 12 1 1 7	FT O O U O	0 5 0 0 0 0	REB 2 2 5 1 0 0 0 P P	PF 2 3 2 1 2 0	2 0 22 0 4 0		A I I O 2 O			003010
No. 20 22 34 42 52 10 12 32 44	SOUTH GREENE Gwen Cobble f Donna Fillers f Nicole Hopson c Laura Higgins g Debbie Hawhee g Tiffney Casteel Pam Bettis Dawn Stills Sherry Casteel	FG 1 9 0 2	FGA 6 2 12 1 1 7	FT O O U O	0 5 0 0 0 0	REB 2 2 5 1 0 0 0 P P	PF 2 3 2 1 2 0	2 0 22 0 4 0		A I I O 2 O			003010
No. 20 22 34 42 52 10 12 32 44	SOUTH GREENE Gwen Cobble f Donna Fillers f Nicole Hopson c Laura Higgins g Debbie Hawhee g Tiffney Casteel Pam Bettis Dawn Stills Sherry Casteel Sally Starnes	FG 1 0 9 0 2 0 1 	FGA 6 2 12 1 1 7	FT O O U O	0 5 0 0 0 0	REB 2 2 5 1 0 0 0 P P	PF 2 3 2 1 2 0	2 0 22 0 4 0		A I I O 2 O			003010
No. 20 22 34 42 52 10 12 32 44	SOUTH GREENE Gwen Cobble f Donna Fillers f Nicole Hopson o Laura Higgins 9 Debbie Hawhee 9 Tiffney Casteel Pam Bettis Dawn Stills Sherry Casteel Sally Starnes	FG I O Q O I <t< td=""><td>FGA 6 2 12 1 7 1 7 1 2 </td><td>FT O O U O</td><td>0 5 0 0 0 0</td><td>REB 2 2 5 1 0 0 0 P P</td><td>PF 2 3 2 1 2 0 0</td><td>2 0 22 0 4 0</td><td></td><td>A I I O 2 O</td><td></td><td></td><td>003010</td></t<>	FGA 6 2 12 1 7 1 7 1 2 	FT O O U O	0 5 0 0 0 0	REB 2 2 5 1 0 0 0 P P	PF 2 3 2 1 2 0 0	2 0 22 0 4 0		A I I O 2 O			003010
No. 20 22 34 42 52 10 12 32 44	SOUTH GREENE Gwen Cobble f Donna Fillers f Nicole Hopson c Laura Higgins g Debbie Hawhee g Tiffney Casteel Pam Bettis Dawn Stills Sherry Casteel Sally Starnes	FG 1 0 9 0 2 0 1 	FGA 2 12 1 7 1 2 	FT O O O O O O O D D D	005000 NNN 5	REB 2 5 1 0 0 P P P P	PF 2 3 2 1 2 0 0 0	2 0 22 0 4 0					003010
№ 20 22 34 42 52 10 12 32 44 50	SOUTH GREENE Gwen Cobble f Donna Fillers f Nicole Hopson c Laura Higgins 9 Debbie Hawhee 9 Tittney Casteel Pam Bettis Dawn Stills Sherry Casteel Sally Starnes TOTALS FG %: 1st Half 419 FT %: 1st Half 800	FG 1 0 9 0 2 0 1 	FGA 2 12 1 7 1 2 1 2 1 2 1 2 1 2 1 2 1 2 1	FT O O O O O O O O O O O O O O O O O O O	0 5 0 0 0 0 N N N 5	REB 2 2 5 1 0 0 0 P P P P P	PF 2 3 2 1 2 0 0 0 0 0 0 0 0 0 0 0 0 0 0 0 0 0			A I O 2 O O O O O O O O O O O O O O O O O			
№ 20 22 34 42 52 10 12 32 44 50	SOUTH GREENE Gwen Cobble f Donna Fillers f Nicole Hopson c Laura Higgins g Debbie Hawhee g Tiffney Casteel Pam Bettis Dawn Stills Sherry Casteel Sally Starnes TEAM REBOUNDS (Included in Totals TOTALS FG %: 1st Half 419 FT %: 1st Half 80	FG 1 0 9 0 2 0 1 	FGA 2 12 1 7 1 2 1 2 1 2 1 2 1 2 1 2 1 2 1	FT O O O O O O O O O O O O O O O O O O O	0 5 0 0 0 0 N N N 5	REB 2 5 1 0 1 11 0 <	PF 2 3 2 1 2 0 0 0 0 0 0 0 0 0 0 0 0 0 0 0 0 0	2 0 22 0 4 0 2 					003010
No. 2022 34 42 50 12 32 44 50	SOUTH GREENE Gwen Cobble f Donna Fillers f Nicole Hopson c Laura Higgins 9 Debbie Hawhee 9 Tittney Casteel Pam Bettis Dawn Stills Sherry Casteel Sally Starnes TOTALS FG %: 1st Half 419 FT %: 1st Half 800	FG 1 0 9 0 2 0 1 	FGA 2 12 1 7 1 2 1 2 1 2 1 2 1 2 1 2 1 2 1	FT O O O O O O O O O O O O O O O O O O O	0 5 0 0 0 0 N N N 5	REB 2 5 1 0 <	PF 2 3 2 1 2 0 0 0 0 0 0 0 0 0 0 0 0 0 0 0 0 0	2 0 22 0 4 0 2 	. 2nd				

the second s

1985 Class AA State Girls' Basketball Tournament



March 6 - March 9, 1985 · Middle Tennessee State University - Murfreesboro



) FI	FICIAL NCAA BASKETBALL TORS (Last Name, First)	BOX	SCORE	Da LAL-	ate	31618	35_5	Site	MT	SU			
No.	SWEETWATER	FG	FGA	FT	FTA	REB	PF	TP	MIN	А	то	BLK	S
	RACHEL INMAN 1	5	10	3	Lf	10	3	13					
	SUSIE COLLETTE !	1	8	2	3	Z	4	4	1				
	RAYCHELLE BARKER	4	9	Ł.	3	9	.5	10					
	CORNELIA RABY 9	2	4	3	5	6	5	17					
	KELLY NICHOLS 9	4	19	10	13	4	4.	18					
4		3	4	1	-2-	7	2	4					
	HEALHER MCKEAG	D	-2-	0	0		Z	G					
	SHERRY UNDERWOOD	3	4	(Z	7	2	7				:	
14		0	2	0	Û	1	2	G					
	HEATHER MCKEAG	\odot	0	0	0	O	0	0					
	The huber county												
مند.	TEAM REBOUNDS (Included in Totals)			L		0	~	L	L		L		
	TOTALS	19	56	21	30	39	25	59					
	FG %: 1st Half _ 318 (7-		2nd Hal	1 - 35	2 (12	2-34)G	ame 13	3.39		Dead	hall	,	
ION	FT 8, 10+ Holf 571 (8	5-14)		1.812	2 (13	<u>3-16)</u> G					unds _]	
No.	GOODPASTURE	FG	FGA	FT	FTA	REB	PF	ТР	MIN	A	то	BLK	S
22	MARY BARTLEY 1	3	7	0	2	4	6	6					
		32	7	0	2	4	10	<u>ل</u> ا س					
40	JULIE SMITH 1		7 7 14										
40 44	JULIE SMITH 1 DAWN JACKSON 0	2 (0			4	3	Б	20 13 2					
40	JULIE SMITH 1 DAWN JACKSON C KAREN MCCLELLAND	2 (0		4	4 Z	い ろ 8	5 M	8 13					
40	JULIE SMITH 1 DAWN JACKSON C KAREN MCCLELLAND DAREE PILKINGONS	200	14	4 1 2	4 Z Z	N 03 N	EU M M	20 13 2					
40 44 13 20 24	JULIE SMITH 1 PAWN JACKSON C KAREN MCCLELLAND DAREE PILKINGTONS LEIGH JENKINS	2605	14	4 1 2	4 Z 10	3 8 3 Z	10 m m -	2 13 7					
40 44 13 20 24 32	JULIE SMITH 1 PAWN JACKSON C KAREN MCCLELLAND DAREE PILKINGONS LEIGH JENKINS SYRENA BURCH	200	14 1 10 11	4 1 2 7 1	4 Z 10 5	い 8 3 2 4	5 M M - 3	2 3 7 3					
40 44 13 20 24 32	JULIE SMITH 1 PAWN JACKSON C KAREN MCCLELLAND DAREE PILKINGTONS LEIGH JENKINS	2605	14 1 10 11 5	4 1 2 7 1 3	4 Z Z 10 5 4	3 8 3 2 4 4	5 M M - 3	8 13 7 3 9					
40 44 13 20 24 32	JULIE SMITH 1 PAWN JACKSON C KAREN MCCLELLAND DAREE PILKINGONS LEIGH JENKINS SYRENA BURCH	2605	14 1 10 11 5	4 1 2 7 1 3	4 Z Z 10 5 4	3 8 3 2 4 4	5 M M - 3	8 13 7 3 9					
40 44 13 20 24 32	JULIE SMITH 1 PAWN JACKSON C KAREN MCCLELLAND DAREE PILKINGONS LEIGH JENKINS SYRENA BURCH	2605	14 1 10 11 5	4 1 2 7 1 3	4 Z Z 10 5 4	3 8 3 2 4 4	5 M M - 3	8 13 7 3 9					
40 44 13 20 24 32	JULIE SMITH 1 PAWN JACKSON C KAREN MCCLELLAND DAREE PILKINGONS LEIGH JENKINS SYRENA BURCH	2605	14 1 10 11 5	4 1 2 7 1 3	4 Z Z 10 5 4	3 8 3 2 4 4	5 M M - 3	8 13 7 3 9					
40 44 13 20 24 32	JULIE SMITH 1 PAWN JACKSON C KAREN MCCLELLAND DAREE PILKINGONS LEIGH JENKINS SYRENA BURCH	2605	14 1 10 11 5	4 1 2 7 1 3	4 Z Z 10 5 4	3 8 3 2 4 4	5 M M - 3	8 13 7 3 9					
40 44 13 20 24 32	JULIE SMITH 1 PAWN JACKSON C KAREN MCCLELLAND DAREE PILKINGONS LEIGH JENKINS SYRENA BURCH	2605	14 1 10 11 5	4 1 2 7 1 3	4 Z Z 10 5 4	3 8 3 2 4 4	5 M M - 3	8 13 7 3 9					
40 44 13 20 24 32	JULIE SMITH 1 PAWN JACKSON C KAREN MCCLELLAND DAREE PILKINGONS LEIGH JENKINS SYRENA BURCH	2605	14 1 10 11 5	4 1 2 7 1 3	4 Z Z 10 5 4	3 8 3 2 4 4	5 M M - 3	8 13 7 3 9					
40 44 13 20 24 32	JULLIE SMITH 1 PAWN JACKSON C KAREN MCCLELLAND DAREE PILKINITON 9 LEIGH JENKINS SYRENA BURCH SHELLY ADCOCK TEAM REBOUNDS (Included in Totals) TOTALS	2005131	14 1 10 11 5 2	4 1 2 7 (3 0	4 2 10 5 4 0	3 8 3 2 4 4 0 2 30	533 1321 23	8 13 2 17 3 9 2 2					
40 44 13 20 24 32	JULLIE SMITH 1 DAWN JACKSON C KAREN MCCLELLAND DAREE PILKINGTONS LEIGH JENKINS SYRENA BURCH SHELLY ADCOCK TEAM REBOUNDS (Included in Totals) TOTALS EG %: 10t Half 280 ($2 \\ 0 \\ 5 \\ 1 \\ 3 \\ 1 \\ 2 \\ 9 - 3^{2}$	14 1 10 11 5 2	4 1 2 7 (3 0	4 Z 10 5 4 0	3 8 3 2 4 4 0 2 30 -25)	533 1321	8 13 2 17 3 9 2 2 2					
40 44 13 20 24 32 23	JULLIE SMITH 1 DAWN JACKSON C KAREN MCCLELLAND DAREE PILKINKTON 9 LEIGH JENKINS SYRENA BURCH SHELLY ADCOCK TEAM REBOUNDS (Included in Totals) TOTALS FG %: 1st Half _ 280 (FT %: 1st Half _ 380 ($2 \\ 0 \\ 5 \\ 1 \\ 3 \\ 1 \\ 2 \\ 9 - 3^{2}$	14 1 10 11 5 2	4 1 2 7 (3 0	4 Z 10 5 4 0	3 8 3 2 4 4 0 2 30 -25)	533 1321	8 13 2 17 3 9 2 2 2			dball		
40 44 13 20 24 32 23	JULLIE SMITH 1 DAWN JACKSON C KAREN MCCLELLAND DAREE PILKINKTON 9 LEIGH JENKINS SYRENA BURCH SHELLY ADCOCK TEAM REBOUNDS (Included in Totals) TOTALS FG %: 1st Half _ 280 (FT %: 1st Half _ 380 (2 0 5 1 3 1 21 9-32 5-13	14 1 10 11 5 2 	4 1 2 7 (3 0	4 Z 10 5 4 0	3 8 3 2 4 4 0 5 0 5 0 5 0 5 0 5 0 5 0 5 0 5 0 5	5 3 1 3 1 3 1 1 3 1 1 1 1 1 1 1 1 1 1 1	8 13 2 17 3 9 2 2 2 2 2 2 3 10 370 370 370 10DS 1st H		. Rebo H.	ounds .		FINAL
40 44 13 20 24 32 23 0FI	JULLIE SMITH 1 DAWN JACKSON C KAREN MCCLELLAND DAREE PILKINKTON 9 LEIGH JENKINS SYRENA BURCH SHELLY ADCOCK TEAM REBOUNDS (Included in Totals) TOTALS FG %: 1st Half _ 280 (FT %: 1st Half _ 380 (FI %: 1st Half _ 380 (2 0 5 1 3 1 21 9-32 5-13	14 1 10 11 5 2 	4 1 2 7 (3 0	4 Z 10 5 4 0	3 8 3 2 4 4 0 5 0 5 0 5 0 5 0 5 0 5 0 5 0 5 0 5	5 3 1 3 1 3 1 1 3 1 1 1 1 1 1 1 1 1 1 1	8 13 2 17 3 9 2 2 2 2 2 2 3 10 370 370 370 10DS 1st H		. Rebo H.	ounds .		FINAL
40 44 13 20 24 32 23 0FI	JULLIE SMITH I DAWN JACKSON C KAREN MCCLELLAND DAREE PILKINKTON 9 LEIGH JENKINS SYRENA BURCH SHELLY ADCOCK TEAM REBOUNDS (Included in Totals) TOTALS FG %: 1st Half _ 280 (FT %: 1st Half _ 380 (FI %: 1st Half _ 380 (SCHLIMPERT / RC SchLIMPERT / RC	2 0 5 1 3 1 1 2 1 9-32 5-13	14 1 10 11 5 2 2 10 10 5 7 2 nd Ha 2 nd Ha 2 11 2 11 2	4 1 2 7 (3 0 0	4 2 10 5 4 0	3 8 3 2 4 4 0 4 0 7 2 30 5 16 0 5 7 6 5 7 6 5 7 6 7 7 6 7 7 6 7 7 6 7 7 7 7	5 3 1 2 1 2 1 2 3 3 3 3 3 3 3 3 3 3 3 3 3	8 13 2 17 3 9 2 2 2 2 2 2 2 2 2 2 3 10 5 10 1020	9 12	. Rebo H. 25	ounds .		1000 Control 1000
40 44 13 20 24 32 23 0FI	JULLIE SMITH 1 DAWN JACKSON C KAREN MCCLELLAND DAREE PILKINKTON 9 LEIGH JENKINS SYRENA BURCH SHELLY ADCOCK TEAM REBOUNDS (Included in Totals) TOTALS FG %: 1st Half _ 280 (FT %: 1st Half _ 380 (FI %: 1st Half _ 380 (2 0 5 1 3 1 1 2 1 9-32 5-13	14 1 10 11 5 2 2 10 10 5 7 2 nd Ha 2 nd Ha 2 11 2 11 2	4 1 2 7 (3 0 0	4 2 10 5 4 0	3 8 3 2 4 4 0 4 0 7 2 30 5 16 0 5 7 6 5 7 6 5 7 6 7 7 6 7 7 6 7 7 6 7 7 7 7	5 3 1 2 1 2 1 2 3 3 3 3 3 3 3 3 3 3 3 3 3	8 13 2 17 3 9 2 2 2 3 0 5 6 0 370 10 5 15 15 15 15 15 15 15 15 15	9 12	. Rebo H. 25	ounds .		59

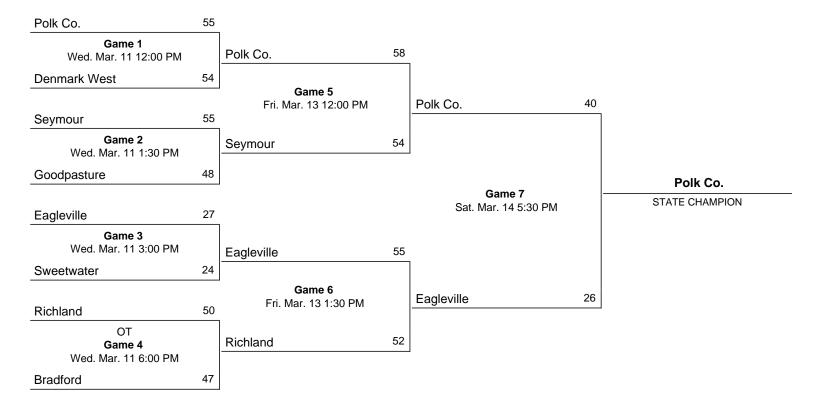
OFFICIAL NCAA BASKETBALL VISITORS (Last Name, First)	BOX	SCORE HALF	. Da TIME		618	<u>5</u> _s	ite^	ATSL	<u>ر</u>			
NO. SWEETWATER	FG	FGA	FT	FTA	REB	PF	ТР	MIN	A	то	BLK	S
13 RACHEL INMAN 1	4	7	2	2	4	0	10					
24 SUSIE COLLETTE 1	l.	3	0	1	ì	0	2					
32 RAVEHELLE BARKER C	Λ	3	1	2	5	Z	3					
15 CORNELIA RABY 9	0	١	0	1	3	3	0					
20 KELLY NICHOLS 9	1	7	5	7	3	Z	7					
21 SHERRY LINDERWOOD	0	1	0	1	4		0					
14 KIM TOMAS	0	Ö	0	0	0	Z	0				- <u>,</u>	
											<u> </u>	
TEAM REBOUNDS (Included in Totals)					0			[]		· · · · · ·	T	1
TOTALS	1	22		14	ZÙ		22			I		<u> </u>
FG %: 1st Half <u>318</u> HOME FT %: 1st Half <u>57</u>									Dead Rebo	ball unds	1	
	FG	FGA	FT	FTA	REB	PF	ТР	MIN	A	то	BLK	S
NO. GOODPASTURE	3	6	0	2	3	2	6					
CEINNA DREIDEL	0	3	0	0	1	3	0		a			
40 Juli Swill	2	9		2	4	1	5					
44 DAIVIN SACROCIS	0	0	0	0		Z	0					
	2	4	3	5		1	7					
20 DAREE PILKINTON 9 24 LEIGH JENKINS	1	-7		4	3	1. 1	3	1				
	0		0	0	Z	0	0					
32 SYRENA BURCH		2	0	0	0	1	7.					
23 SHELLY ADCOCK]				
				Í								
TEAM REBOUNDS (Included in Totals)					Z							
TOTALS	9	32	5	13	17	11	23					
FG %: 1st Half 1280		and an an an an an an	alf alf							dball	i	1
FT %: 1st Half <u>· 38〇</u>										от	от	FIN
TOM SXTHUMPERT/	ROY	Du	1				HODS 1st					
Technical Fouls:					SIVE	CHUNCES	TURE 10	13				
Attendance Co	pyright 1983 l	National Colle	giate Athletic	Association	EU	JH1	LICL IV		L IL		L	II

A Distant Street of the

	TORS (Last Name, First) RECORT					INIAL		site!	~~ ~ ~ ~	~			
	GOODPASTURE	FG	FGA	FT	FTA	REB	PF	ТР	MIN	A	то	BLK	S
	MARY BARTLEY 1	3	-7		1	5	4	7					
	JULIE SMITH 1	4	13	0	.	11		X8					
1	DAWN JACKSON "	43	10	0	1	(0	Z	168					
0	KAREN MCCLEULAND	1		0	0	1	4	2					
20		3	12	0	0	8	2	6					
	LEIGH JENKINS	0	1	0	0	0	0	0					
E	SYRENA BURCH	1	Z	1	2	4	2	3					
	SHELLY ADCOCK	0	O	O	0	O	0	C					
-				1									
And Track								5					
	TEAM REBOUNDS (Included in Totals)					1							
<u> </u>	TOTALS		46		5	36		34					
	FG %: 1st Half HZ8 (9-21)	2nd Hal	1-1280	<u>(7</u>	- <u>25</u>) g	iame 🔟	348		Dead	ball	r	\
HON	IE FT %: 1st Half . 500 (RE(ORID (25-7))	1-2)	_ 2nd Hal	f <u>. 33</u>	s ()	-3) c	iame	400		Rebo	unds _)
No.	HUMBOLDT	FG	FGA	FT	FTA	REB	PF	TP	MIN	A	то	BLK	S
	Concern the second	4	1 1 1	1	4	6	Z	9					
14	SIEPHAMIE WILLIAMS	17	11		4	1 Q	<u> </u>	/					
14	STEPHANIE WILLIAMS BRENDA KING 1	1	2	0	0		0	2					
	BRENDA KING 1	15		0 4		17		++					
41	BRENDAKING f SUSAN WRIGHT C	1 5 2	2 14 6	4	0 7 3	172	023	2					
41 43	BRENDA KING 1 SUSAN WRIGHT 0 RHONDA BONDS 9	1 5 2 4	2 14	4 1 2	0 7 3 3	17	02	2 14 5 10					
41 43 12	BRENDA KING 1 SUSAN WRIGHT 0 RHONDA BONDS 9	1 5 2	2 14 6	4	0 7 3	172	023	2 14 5					
41 43 12 23	BRENDA KING f SUSAN WRIGHT C RHONDA BONDS 9 JANICE EPPERSON 9	1 5 2 4	2 14 6	4 1 2	0 7 3 3	172	2 2 3 2	2 14 5 10					
41 43 12 23	BRENDA KING f SUSAN WRIGHT C RHONDA BONDS 9 JANICE EPPERSON 9	1 5 2 4	2 14 6	4 1 2	0 7 3 3	172	2 2 3 2	2 14 5 10					
41 43 12 23	BRENDA KING f SUSAN WRIGHT C RHONDA BONDS 9 JANICE EPPERSON 9	1 5 2 4	2 14 6	4 1 2	0 7 3 3	172	2 2 3 2	2 14 5 10					
41 43 12 23	BRENDA KING f SUSAN WRIGHT C RHONDA BONDS 9 JANICE EPPERSON 9	1 5 2 4	2 14 6	4 1 2	0 7 3 3	172	2 2 3 2	2 14 5 10					
41 43 12 23	BRENDA KING f SUSAN WRIGHT C RHONDA BONDS 9 JANICE EPPERSON 9	1 5 2 4	2 14 6	4 1 2	0 7 3 3	172	2 2 3 2	2 14 5 10					
41 43 12 23	BRENDA KING f SUSAN WRIGHT C RHONDA BONDS 9 JANICE EPPERSON 9	1 5 2 4	2 14 6	4 1 2	0 7 3 3 2	172	2 2 3 2	2 14 5 10					
41 43 12 23	BRENDA KING f SUSAN WRIGHT C RHONDA BONDS 9 JANICE EPPERSON 9	1 5 2 4	2 14 6	4 1 2	0 7 3 3 2	172	2 2 3 2	2 14 5 10					
41 43 12 23	BRENDA KING 1 SUSAN WRIGHT C RHONDA BONDS 9 JANICE EPPERSON 9 MONICA LEE	1 5 2 4	2 14 6	4 1 2	0 7 3 3 2	172	2 2 3 2	2 14 5 10					
41 43 12 23	BRENDA KING f SUSAN WRIGHT C RHONDA BONDS 9 JANICE EPPERSON 9 MONICA LEE		2 14 6 8 1			 7 2 5 1	2 2 3 2	2 14 5 10					
41 43 12 23	BRENDA KING f SUSAN WRIGHT C RHONDA BONDS 9 JANICE EPPERSON 9 MONICA LEE 7 7 7 7 7 7 7 7 7 7 7 7 7 7 7 7 7 7	1 5 2 4 0	2 14 6 8 1	4 1 2 2	0 7 3 2 2	 7 5 1 23		2 14 5 10 2 					
	BRENDA KING f SUSAN WRIGHT C RHONDA BONDS 9 JANICE EPPERSON 9 MONICA LEE TEAM REBOUNDS (Included in Totals) TOTALS FG %: 1st Half360 (FT %: 1st Half _1.000 (1 5 2 4 0	2 14 6 8 1 1	4 1 2 2	0 7 3 2 2	 7 2 5 1 	2 2 3 2	2 14 5 10 2 		Dead	Iball punds -		
	BRENDA KING f SUSAN WRIGHT C RHONDA BONDS 9 JANICE EPPERSON 9 MONICA LEE TEAM REBOUNDS (Included in Totals) TOTALS FG %: 1st Half (0) (1) FT %: 1st Half (0) (1)	1 5 2 4 0 	2 14 6 8 1 	4 1 2 2 	0 7 3 2 2 19 2 (7 0 (9	 7 2 5 1 -17 -18 -17 -18 -17 -18 -17 -18 -17 -18 -18 -18 -18 -18 -18 -18 -18		2 14 5 10 2 		Rebo	ounds -		
	BRENDA KING f SUSAN WRIGHT C RHONDA BONDS 9 JANICE EPPERSON 9 MONICA LEE TEAM REBOUNDS (Included in Totals) TOTALS FG %: 1st Half _360 (FT %: 1st Half _1.000 (ICIALS:	1 5 2 4 0 	2 14 6 8 1 	4 1 2 2 	0 7 3 2 2 19 2 (7 0 (9	 7 2 5 1 -7 -7 5 -7 5 -7 5 -7 5 -7 5 -7 5 -7	0 2 2 2 2 2 3 2 2 3 2 3 2 3 2 3 2 3 2 3 2 3 2 3	2 14 5 10 2 2 10 2 3 10 2 10 2 10 2 10 10 1526		Rebo	ounds -) FINA
41 42 12 33 0FF	BRENDA KING f SUSAN WRIGHT C RHONDA BONDS 9 JANICE EPPERSON 9 MONICA LEE TEAM REBOUNDS (Included in Totals) TOTALS FG %: 1st Half	1 5 2 4 0 	2 14 6 8 1 	4 1 2 2 1 2 1 2 1 2 1 2 1 2 1 2 1 1 1 0 1 1 0 1 1 0 1 1 1 1	0 7 3 2 2 19 2 (7- 0 (9 2)	 -7 -7 -7 -7 -7 -7 -7 -7 -7 -7	DASTL	2 14 5 10 2 2 10 2 3 10 52 6 10 52 6 10 52 6 10 52 6 10 52 6 10 52 6 10 10 10 10 10 10 10 10 10 10 10 10 10		Rebo	ounds -		
41 42 12 33 0FF	BRENDA KING f SUSAN WRIGHT C RHONDA BONDS 9 JANICE EPPERSON 9 MONICA LEE TEAM REBOUNDS (Included in Totals) TOTALS FG %: 1st Half	1 5 2 4 0 	2 14 6 8 1 	4 1 2 2 1 2 1 2 1 2 1 2 1 2 1 2 1 1 1 0 1 1 0 1 1 0 1 1 1 1	0 7 3 2 2 19 2 (7- 0 (9 2)	 -7 -7 -7 -7 -7 -7 -7 -7 -7 -7	0 2 2 2 2 2 3 2 2 3 2 3 2 3 2 3 2 3 2 3 2 3 2 3	2 14 5 10 2 2 10 2 3 10 52 6 10 52 6 10 52 6 10 52 6 10 52 6 10 52 6 10 10 10 10 10 10 10 10 10 10 10 10 10	96	Rebo	ounds -		

	FICIAL NCAA BASKETBALL TORS (Last Name, First)	вох	SCORE	E D. -HAL	ate FTIM	5 <u>-8-8</u> F-	35_s	ite∫∖	ITS	<u>U</u>			
	GOODPASTURE	FG	FGA	FT	FTA	REB	PF	TP	MIN	A	то	BLK	Γ
	MARY BARTLEY 1	1	4	0	O	Ý	0	2				1	1
	JULIE SMITH 1	i	S	Ō	0	3	1	2					T
	DAWN JACKSON °	5	6	0	0	4	Ö	10					T
	KAREN MICLELLAND 9	1	Ĭ	Ō	Õ	Ô	0						T
1	DAREE PILKINTON 9	1	4	Õ	\bigcirc	4	1	2					T
	LEAH JENKINS	0		0	\mathbf{O}	0	0	\tilde{O}				1	\top
	SYRENA BURCH	Õ	Ó		7		Õ	1				1	T
	SHELLY ADCOCK	0	0	0	0	0	0	0					\uparrow
										-			
	TEAM REBOUNDS (Included in Totals)		101	1		1		19	<u>ر </u>		1		T
	TOTALS	9	21		2		2				1		1
HON	FT %: 1 at Half (SOC)									Deau	Iball ounds .		2
No.	HUMBOLDT	FG	FGA	FT	FTA	REB	PF	TP	MIN	A	то	BLK	+
14	STEPHANIE WILLIAMS F		6	0	0	2	1	2					+
41	BRENDA KING 1	0	1	0	0	1	0	0					_
43	SUSAN WRIGHT C	3	8	0	0	3	0	6					+
Concernance of the state of the	RHONDA BONDS 9	2	6	0	$\left \begin{array}{c} 0 \end{array} \right $	0	Z	4					+
23	JANICE EPPERSON 9	3	4	1		2		1					+
53	MONICA LEE		0	0	0								
												-	
													+
-	TEAM REBOUNDS (Included in Totals)					0							
	TOTALS	9	25			9	5	19		1 1	e		
L	FG %: 1st Half <u>360</u> FT %: 1st Half <u>1.000</u>		2nd Ha 2nd Ha	alf		(Game Game			D'uu.	dball ounds	C)
OFF	ONNIE BENNETT/T	TOM	SCHL	IMPE	RT	SCORE	BY PERI	ODS 1st H		H	от	от	FI
		•				GIT	PASTU	RE 10 '	7				ĺ –
	hnical Fouls:						BOLD	and the second se					

1981 Class A State Girls' Basketball Tournament March 11 - March 14, 1981 · Middle Tennessee State University -Murfreesboro



OFFICIAL NCAA BASKETBALL BOX SCORE VISITORS (Lest Name, First)

A

-									2.1121.2				
No.	Good pasture	FG	FGA	- FT	FTA	REB	PF	TP	A.	TO	BLK	S	MARA
32	Lisa Carter 1	1		0	0	3	1	2					
45	Cindy Cole 1.	5	11	0	0	3	2	10				1	T
24	Catherine Dorris a	3	18	3	14	2	0	9					
44	Gina Barkley 9	5	9	2.	2	11	2	12					
13	Kelly Sullivan 9	6	16	1	1	2	5	13				1	T
42	Jane Filson	0		0	0		σ	0		1		1	1
22	Bobbi Ladd	1	4	0	0	1	1	2					1
40	Cindy Hertenstein	0		0	0	0	0	0					T
43	Sherry Campbell	0	0	0	0	1	0	0					T
													1
Ĺ		-					2 ³						T
													1
	TEAM REBOUNDS (Included in Totals)					4					19442990000-0	Lance-Apenantities	ule-porent queres
•	TOTALS	21	51.	6	21	28	11	. 48		1			Τ
	FG %: 1st Half 28%	tenturg teallers at 1928 s and 1929 bit	_ 2nd Ha	ĥ	-	G	ama	6412	1.000,000,000,000,000,000,000,000,000,00	Dead	hall		agenter van Standare de San
HOM	FT OL ANTINE ADON ATT	6	_ 2nd Hal	۱۴		G	iame	857		Rebo		10 10 10 10 10 10 10 10 10 10 10 10 10 1	de all constantion
No.	Seymour	FG	FGA	FT	FTA	REB	PF	TP	A	то	BLK	s	MIN
-	Angel Gibson 1	10	17	3	3	3.	0	23					1
20 14	Kathy White 1	7	10	0	0	4	3.	14					\uparrow
24	Rene Webb c	0	2	0	1	0	1	0		- u			1
22	Gena Rains 3	7	15	2	4	17.	3	16					1
10	Ting Carnes . 9	Ī	3	0	0	2	3						1
10 32	Ting Mull	0	Ĩ	0	0	0	O	20					1
	an a												
	анта	ter educations and metallistic	ſ										1
						1							1
		N											1
	an fer e Naris ander en andere Bred en van Annen en felden en e			ad dat Makerine.									1
	nan tanàna dia kaominina dia kaominina dia kaominina minina minina mpikambana aminina dia kaominina dia kaomini Ny												1
						1							T
	dan ya nanakata kuna kata kata kata na nana na												1
	TEAM REBOUNDS (Included in Totals)	афадиод се на 1977 го 2		₿₩ <u>₽₩₩₩₩₩₩₩₩₩₩₩₩₩₩₩₩</u>	фотральный найо <u>коло нур</u> ар	3		and an	termerenter gebendet.		65 Carolar - arreard	Longen and a find of an	
	TOTALS	25	48	5	8	29	10	55]			1
2	FG %: 1st Half 50%	n fotost antischen nitzberrat	2nd Hal	-		G	ame	.521		Deadl	oall	-	-Lorden to Annothing the
· ,	FT %: 1st Half))	, 2nd Hal	f		G	ame	.625	an and the second s	Rebou	unds_	Th -	
oce.	CIALS:					SCORE	BY PERK	DDS 1st @.	Q 2007	3 1. 1		4th Q	FINAL
	nical Fouls: None	1949) (Jan - Taylor B. A. and T. Martinger / al		ang di Kananan. Malaping Sara nang yang	Ange-es-annanga-e-alag	presenter a language must mantane	pash	arternation and the same routing	112	11 .		4	48
	2000	tional Colin	glate Athleti	n Accasie	00 1072	1	tymou	1	14	an our franklinen	1	0	55
- 1461923	Dy Na	and and and	Avera Vermen	o accordian	on 1910	harmonitory		พระวิทุณๆ - และสุรไทร กระวันสุรารีกระวาจ กระว	rhormined June	and the second second	สมัครามสุขที่สุขที่ส	meren and the	ballandi igʻas

Date 3-11-81 Site MTSU