

Friendship Christian School Football Lebanon, TN



POSTSEASON HISTORY REPORT GENERATED APRIL 16, 2024

Summary

Championship Record: 41-28

Appearances (32): 2023, 2022, 2021, 2020, 2019, 2018, 2017, 2016, 2015, 2014, 2013, 2012, 2011, 2010, 2009, 2008, 2007, 2006, 2005, 2004, 2003, 2002, 2001, 2000, 1998, 1997, 1994, 1992, 1991, 1990, 1985, 1982 Finals Appearances/Runners-up (7): 2006, 2011, 2012, 2017, 2018, 2022, 2023 Championships (4): 2022, 2017, 2012, 2011

Finals Appearances

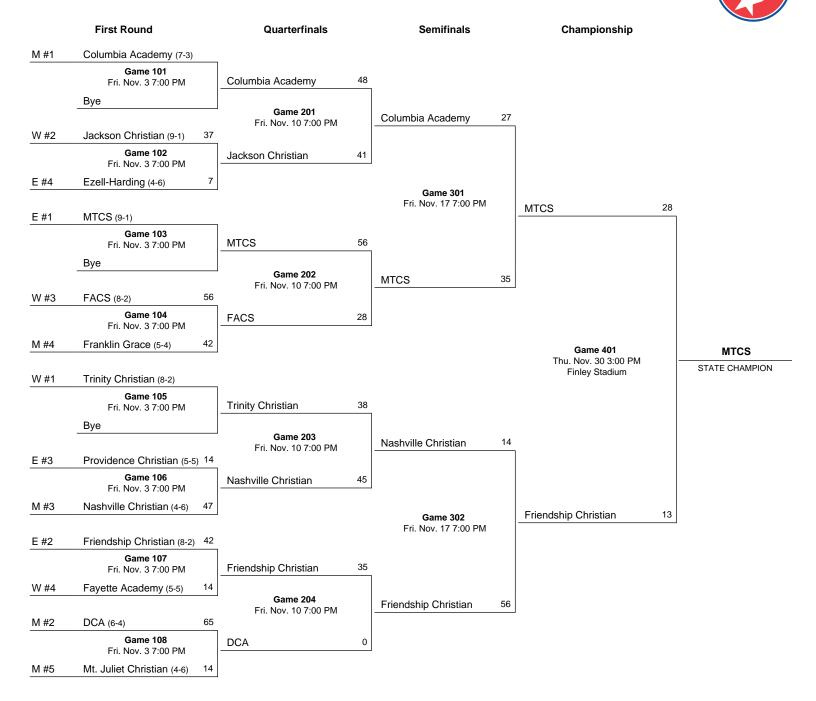
Year	Class	Award	Detail
2006	Class 1A	Team Runner-Up	(14-1)
2011	Class 2A	Team Champions	(12-3)
2012	Class 2A	Team Champions	(13-1)
2017	Division II A	Team Champions	(13-0)
2018	Division II A	Team Runner-Up	(10-3)
2022	Division II-A	Team Champions	(13-0)
2023	Division II-A	Team Runner-Up	(11-3)

Awards

None found.

2023 Division II Class A State Football Playoffs

November 3 - November 30, 2023



Notes:

All times are local time. The higher seeded team will host through the Semifinal Round. If two teams are the same seed, the top team will host.



Scoring Summary (Final) TSSAA Blue Cross Bowl Friendship Christian vs MTCS (Nov 30, 2023 at Chattanooga, TN)



Friendship Christian (11-3) vs. MTCS (12-1) Date: Nov 30, 2023 • Site: Chattanooga, TN • Stadium: Finley Stadium Attendance:

Score by Quarters	1	2	3	4	Total
Friendship Christian	6	0	0	7	13
MTCS	7	7	7	7	28

Qtr Time	Scoring Play	V-H
1st 05:07	MTCS - Jones, Brooks 24 yd pass from Geren, Yates (Reynolds, J. kick), 7-99 4:17	0 - 7
00:35	FCS - Wolcott, Tyson 1 yd run (Williams, L. kick failed), 8-60 4:24	6 - 7
2nd 11:15	MTCS - Wilson, Eli 50 yd run (Reynolds, J. kick), 3-70 1:19	6 - 14
3rd 04:24	MTCS - Geren, Yates 4 yd run (Reynolds, J. kick), 14-63 7:36	6 - 21
4th 05:46	MTCS - Wilson, Eli 28 yd fumble recovery (Reynolds, J. kick)	6 - 28
01:29	FCS - Wolcott, Tyson 11 yd run (Williams, L. kick), 10-66 4:08	13 - 28

Kickoff time: 3:08 pm • End of Game: 5:29 pm • Total elapsed time: 2:21 Officials: Referee: Larry Lewis; Umpire: Monlo Hodge; Linesman: Rex Baker; Line judge: Russell Carson; Back judge: Michael Wilson; Field judge: Donnie Burrow; Side judge: Donny Spratlin; Center judge: D. Pruitte ECO; Temperature: 60 • Wind: S 8 MPH • Weather: Mostly sunny Most Valuable Player: Eli Wilson, MTCS



Team Statistics (Final) TSSAA Blue Cross Bowl Friendship Christian vs MTCS (Nov 30, 2023 at Chattanooga, TN)



	FCS	MTCS
FIRST DOWNS	18	15
Rushing	15	13
Passing	3	1
Penalty	0	1
NET YARDS RUSHING	232	285
Rushing Attempts	39	42
Average Per Rush	5.9	6.8
Rushing Touchdowns	2	2
Yards Gained Rushing	253	301
Yards Lost Rushing	21	16
NET YARDS PASSING	85	24
Completions-Attempts-Int	9-15-1	1-2-0
Average Per Attempt	5.7	12.0
Average Per Completion	9.4	24.0
Passing Touchdowns	0	1
TOTAL OFFENSE YARDS	317	309
Total offense plays	54	44
Average Gain Per Play	5.9	7.0
Fumbles: Number-Lost	2-1	1-0
Penalties: Number-Yards	4-40	2-10
PUNTS-YARDS	1-57	1-39
Average Yards Per Punt	57.0	39.0
Net Yards Per Punt	57.0	39.0
Inside 20	1	1
50+ Yards	1	0
Touchbacks	0	0
Fair catch	0	0
KICKOFFS-YARDS	3-70	5-253
Average Yards Per Kickoff	23.3	50.6
Net Yards Per Kickoff	23.3	26.2
Touchbacks	0	1
Fair Catch Yards	0	0
Punt returns: Number-Yards-TD	0-0-0	0-0-0
Average Per Return	0.0	0.0
Kickoff returns: Number-Yds-TD	4-102-0	0-0-0
Average Per Return	25.5	0.0
Interceptions: Number-Yds-TD	0-0-0	1-0-0
Fumble Returns: Number-Yds-TD	0-0-0	1-28-1
Miscellaneous Yards	0	0
Possession Time	24:06	23:54
1st Quarter	7:08	4:52
2nd Quarter	7:27	4:33
3rd Quarter	4:23	7:37
4th Quarter	5:08	6:52
Third-Down Conversions	2 of 6	4 of 8
Fourth-Down Conversions	0 of 3	2 of 3
Red-Zone Scores-Chances	2-3	2-3
Touchdowns	2-3	2-3
Field goals	0-3	0-3
Sacks By: Number-Yards	0-0	1-9
PAT Kicks	1-2	4-4
Field Goals	0-0	0-0
Points off turnovers	0	7
	.	•



Individual Statistics (Final) TSSAA Blue Cross Bowl Friendship Christian vs MTCS (Nov 30, 2023 at Chattanooga, TN)



Friendship Christian

MTCS

Rushing Wolcott, Tyson Parker, Dontae <u>Sellars, Luke</u> Totals	No. Gain LossNetTDLgAvg3023052252317.5823716062.0109-900-9.039253212322315.9	Rushing Wilson, Eli Howell, Gabe Geren, Yates Jones, Brooks TEAM Totals	No. Gain LossNetTDLgAvg17197719016011.27530530317.615480481103.21303033.0209-900-4.542301162852606.8
<u>Passing</u> Sellars, Luke Parker, Dontae <u>TEAM</u> Totals	C-A-IYdsTDLongSack8-11-15101311-2-03403400-2-000009-15-1850341	<u>Passing</u> <u>Geren, Yates</u> Totals	C-A-IYdsTDLongSack1-2-02412401-2-0241240
Receiving Anthony, C. Parker, Dontae de Araujo Jorge <u>Boone, Dee</u> Totals	No.YardsTDLong5630342-100112012111011985034	<u>Receiving</u> Jones, Brooks Totals	No. Yards TD Long 1 24 1 24 1 24 1 24
<u>Punting</u> Williams, L. Totals	No. Yds Avg Long In20 TB 1 57 57.0 57 1 0 1 57 57.0 57 1 0	<u>Punting</u> Jones, Brooks Totals	No. Yds Avg Long In20 TB 1 39 39.0 39 1 0 1 39 39.0 39 1 0
Williams, L.	1 57 57.0 57 1 0	Jones, Brooks	1 39 39.0 39 1 0
Williams, L. Totals Returns Parker, Dontae Wolcott, Tyson	1 57 57.0 57 1 0 1 57 57.0 57 1 0 Punt Kickoff Intercept No Yds Lg No Yds Lg 0 0 0 3 71 30 0 0 0 0 0 1 31 31 0 0 0	Jones, Brooks Totals Returns Wilson, Eli	1 39 39.0 39 1 0 1 39 39.0 39 1 0 Punt Kickoff Intercept No Yds Lg No Yds Lg 0 0 0 0 0 1 0
Williams, L. Totals Returns Parker, Dontae Wolcott, Tyson Totals	1 57 57.0 57 1 0 1 57 57.0 57 1 0 Punt Kickoff Intercept No Yds Lg No Yds Lg 0 0 0 3 71 30 0 0 0 0 0 1 31 31 0 0 0 0 0 0 4 102 31 0 0 0	Jones, Brooks Totals <u>Returns</u> Wilson, Eli Totals	1 39 39.0 39 1 0 1 39 39.0 39 1 0 Punt Kickoff Intercept No Yds Lg No Yds Lg 0 0 0 0 1 0 0 0 0 0 0 0 1 0 0

FUMBLES: Friendship Christian-Wolcott, Tyson 1-1; Sellars, Luke 1-0. MTCS-TEAM 1-0.



Defensive Statistics (Final) TSSAA Blue Cross Bowl Friendship Christian vs MTCS (Nov 30, 2023 at Chattanooga, TN)



# Friendship Christia	Solo	Ast	Total	Sacks-Yds	TFL-Yds	FF	FR-Yds	Int-Yds	BrUp	Blks	QBH
9 Hallum, Mason	7	2	8.0	-	-	-	-	-	-	-	-
55 Barton, C.	5	6	8.0	-	-	-	-	-	-	-	-
5 Wolcott, Tyson	4	3	5.5	-	2.0-7	-	-	-	-	-	-
10 Parker, Dontae	5	0	5.0	-	-	-	-	-	-	-	-
51 Davenport, D.	3	0	3.0	-	-	-	-	-	-	-	-
44 de Araujo Jorge	1	1	1.5	-	-	-	-	-	-	-	-
59 Lane, Aaron	1	1	1.5	-	-	-	-	-	-	-	-
11 Stockton, E.	0	3	1.5	-	-	-	-	-	-	-	-
<u>15 Holleman, H.</u>	0	2	1.0	-	-	-	-	-	-	-	-
Totals	26	18	35.0	0.0-0	2.0-7	0	0-0	0-0	0	0	0
# MTCS	Solo	Act	Total	Sacks-Yds	TFL-Yds	FF	FR-Yds	Int-Yds	BrUp	Blks	QBH
11 Jones, Brooks	7	7	10.5	1.0-9	1.0-9	1	-	-	<u> </u>	DIK3	
44 Highfill, Jaxon	5	4	7.0	-	2.0-10	1	_	_	_	_	_
7 Harris, Seth	4	6	7.0	-	2.0 10	-	-	_	-	-	_
20 Howell, Gabe	5	0	5.0	-	_	-	_	_	1	-	-
13 White, Owen	3	2	4.0	-	1.0-2	-	-	-	-	-	-
22 Wilson, Eli	3	2	4.0	-	1.0-1	-	1-28	1-0	-	-	-
72 Perry, Jesse	1	4	3.0	-	-	-	-	-	-	-	-
15 Geren, Yates	2	1	2.5	-	-	-	-	-	-	-	-
50 Haynes, Harris	1	2	2.0	-	-	-	-	-	-	-	1
56 Dodson, Ryan	1	2	2.0	-	-	-	-	-	-	-	-
10 Mathis, T.	1	0	1.0	-	-	-	-	-	-	-	-
88 Box, Braden	1	0	1.0	-	-	-	-	-	-	-	-
6 Hancock, James	0	1	0.5	-	-	-	-	-	-	-	-
59 Young, Braden	0	1	0.5	-	-	-	-	-	-	-	-
Totals	34	32	50.0	1.0-9	5.0-22	2	1-28	1-0	1	0	1



Drive Chart (By Team) (Final) TSSAA Blue Cross Bowl Friendship Christian vs MTCS (Nov 30, 2023 at Chattanooga, TN)



	Drive Started					Drive Ended			Consumed	
Team	Qtr	Spot	Time	Obtained	Spot	Time	How lost	PI - Yds	TOP	
FCS	1st	F39	12:00	Kickoff	F42	09:24	Punt	3 - 3	2:36	
FCS		F40	04:59	Kickoff	M00	00:35	*TOUCHDOWN	8 - 60	4:24.	
FCS	2nd	F20	11:15	Kickoff	M41	06:12	Downs	11 - 39	5:03	
FCS		FO4	02:24	Punt	M29	00:00	Interception	9 - 67	2:24.	
FCS	3rd	F36	04:17	Kickoff	M27	00:01	Downs	10 - 37	4:16	
FCS	4th	F08	06:37	Downs	F28	05:46	Fumble	3 - 20	0:51	
FCS		F34	05:37	Kickoff	M00	01:29	*TOUCHDOWN	10 - 66	4:08.	

	1st	2nd	3rd	4th	1st	2nd		
Friendship Christian	Qtr	Qtr	Qtr	Qtr	Half	Half	Total	_
Time of possession	07:08	07:27	04:23	05:08	14:35	09:31	24:06	
3rd down conversions	0-1	0-2	1-2	1-1	0-3	2-3	2-6	
Average field position	F39	F12	F36	F21	F25	F26	F25	
4th down conversions	0-0	0-2	0-1	0-0	0-2	0-1	0-3	

Drive Started						Drive Ended				Consumed			
Team	Qtr	Spot	Time	Obta	ined	Spot	Time	Но	w lost		PI -	Yds	TOP
MTCS	1st	M01	09:24	Punt		FOO	05:07	*TC	OUCHDOW	٧N	7 -	99	4:17.
MTCS		M30	00:34	Kick	off	FOO	11:15	*TC	DUCHDOW	٧N	3 -	70	1:19
MTCS	2nd	M41	06:12	Dow	ns	F43	02:24	Pu	nt		7 -	16	3:48
MTCS		M20	00:00	Inte	rception	M20	00:00	En	d of half		0 -	0	0:00
MTCS	3rd	M37	12:00	Kick	off	FOO	04:24	*TC	OUCHDOW	٧N	14 -	63	7:36.
MTCS		M28	00:01	Dow	ns	F07	06:37	Do	wns		9 -	65	5:24.
MTCS	4th	F28	05:46	Fum	ble	F28	05:46	*TC	OUCHDOW	٧N	0 -	0	0:00
MTCS		M38	01:29	Kick	off	M44	00:00	En	d of half		4 -	6	1:29
				1st	2nd	3rc	4	th	1st	2nd	b		
NATO	۰ <u>۲</u>			Otr	Otr	0+-		1+10	Lolf		f	Total	

MTCS	Qtr	Qtr	Qtr	Qtr	Half	Half	Total
Time of possession	04:52	04:33	07:37	06:52	09:25	14:29	23:54
3rd down conversions	0-1	0-1	2-3	2-3	0-2	4-6	4-8
Average field position	M15	M41	M32	M38	M24	M34	M29
4th down conversions	1-1	0-0	1-1	0-1	1-1	1-2	2-3



Drive Chart (By Quarter) (Final) TSSAA Blue Cross Bowl



Friendship Christian vs MTCS (Nov 30, 2023 at Chattanooga, TN)
--

	Drive Started					Drive	e Ended	Consumed		
Team	Qtr	Spot	Time	Obtained	Spot	Time	How lost	PI - Yds	TOP	
FCS	1st	F39	12:00	Kickoff	F42	09:24	Punt	3 - 3	2:36	
MTCS		M01	09:24	Punt	FOO	05:07	*TOUCHDOWN	7 - 99	4:17.	
FCS		F40	04:59	Kickoff	MOO	00:35	*TOUCHDOWN	8 - 60	4:24 .	
MTCS		M30	00:34	Kickoff	F00	11:15	*TOUCHDOWN	3 - 70	1:19	
FCS	2nd	F20	11:15	Kickoff	M41	06:12	Downs	11 - 39	5:03	
MTCS		M41	06:12	Downs	F43	02:24	Punt	7 - 16	3:48	
FCS		FO4	02:24	Punt	M29	00:00	Interception	9 - 67	2:24 .	
MTCS		M20	00:00	Interception	M20	00:00	End of half	0 - 0	0:00	
MTCS	3rd	M37	12:00	Kickoff	F00	04:24	*TOUCHDOWN	14 - 63	7:36 .	
FCS		F36	04:17	Kickoff	M27	00:01	Downs	10 - 37	4:16	
MTCS		M28	00:01	Downs	F07	06:37	Downs	9 - 65	5:24 .	
FCS	4th	F08	06:37	Downs	F28	05:46	Fumble	3 - 20	0:51	
MTCS		F28	05:46	Fumble	F28	05:46	*TOUCHDOWN	0 - 0	0:00	
FCS		F34	05:37	Kickoff	MOO	01:29	*TOUCHDOWN	10 - 66	4:08.	
MTCS		M38	01:29	Kickoff	M44	00:00	End of half	4 - 6	1:29	



Play-by-Play Summary (1st quarter) Friendship Christian vs MTCS (Nov 30, 2023 at Chattanooga, TN)



<i>Captains: FCS, Antho Captains: MTCS, Ger FCS wins toss and w</i> 1-10 FCS 40	<i>en, Jones, Wilsor</i> <i>II receive; MTCS</i> MTCS ball on M	<i>n, Perry Will defend</i> TCS40.	west	goal							
	Reynolds, J. kickoff 51 yards to the FCS9, Parker, Dontae return 30 yards to the FCS39 (Box, Braden).										
1-10 FCS 39 2-5 FCS 44	(Box, Braden). Wolcott, Tyson rush for 5 yards to the FCS44 (Harris, Seth; Jones, Brooks). Sellars, Luke pass complete to Parker, Dontae for loss of 1 yard to the FCS43 (Wilson, Eli).										
3-6 FCS 43	Parker, Dontae rush for 5 yards to the FCS48 (Harris, Seth), PENALTY FCS illegal motion 5										
3-11 FCS 38 4-7 FCS 42											
MTCS drive start at	09:24.			s pla	ys, 3	s yai'us	, 2.30				
1-10 Mtcs 01	Geren, Yate					•		,	Dente a)		D1
2-3 Mtcs 08 1-10 Mtcs 15								N MTCS (Park I MTCS (Parke			R1 R2
1-10 FCS 25	Geren, Yate	es rush for	3 yard	s to th	e FC	S22 (F	lallum, N	/lason).			
2-7 FCS 22	Geren, Yate		5			•		·			
3-5 FCS 20 4-9 FCS 24		Wilson, Eli rush for loss of 4 yards to the FCS24 (Wolcott, Tyson). Geren, Yates pass complete to Jones, Brooks for 24 yards to the FCS0, 1ST DOWN MTCS, P3							P3		
	TOUCHDOV				, -						
1-G FCS 03	Reynolds, J							_			
		ſ	/ITCS				<u>ristian</u> <i>s, 4:25</i>	0			
	(Mathis, T.)).	5					ontae return 2	24 yards to the	e FCS40	
FRIENDSHIP CHRIS	STLAN drive sta Wolcott, Tyson			o tha I		4 (100	oc Proo	ke Coron Va	toc)		
2-6 FCS 44	Wolcott, Tyson										R1
1-10 Mtcs 25	Timeout MTCS,	clock 03:4	3.					-			
1-10 Mtcs 25 2-7 Mtcs 22	Wolcott, Tyson Wolcott, Tyson Jaxon).									Ш,	R2
1-10 Mtcs 14	Parker, Dontae	rush for 5	/ards t	o the l	ИТС	59 (Wh	nite, Owe	en;Perry, Jess	se).		
2-5 Mtcs 09	Wolcott, Tyson	rush for 8	/ards t	o the I	NTCS	S1, 1S	f down	FCS (White,			R3
1-G Mtcs 01 2-G Mtcs 01	Wolcott, Tyson Wolcott, Tyson								Б		
1-G Mtcs 03	Williams, L. kick				1030	0, 100	CHDOW	IN, CIUCK UU. 3	5.		
				7, Frie	ends	hip Ch	ristian	6			
		((()					s, 4:25				
MTCS drive start at	Williams, L. kick	con 30 yard	is to tr		,530	, tair c	atch by I	Howell, Gabe.			
1-10 Mtcs 30		be rush for	3 yard	ls to th	е МТ	rcs33	(Hallum	, Mason).			
	EN	ID OF 1st	QUAR	TER: N	ЛТС	5 7, Fr	iendshi	p Christian d	6		
		T !				<u> </u>					
Quarter Sum	imary Score	Time Poss	1sti ₹ P	Downs X	Т	3rd	ersions 4th	Rushing	Passing	Penalties	
Friendship (hristian 6		3 0	0	3	0-1	0-0	9-65	2-2-0-3	1-5	-
MTCS	7	04:59	2 1	0	3	0-1	1-1	7-78	1-1-0-24	0-0	



Quickie Statistics (1st quarter) Friendship Christian vs MTCS (Nov 30, 2023 at Chattanooga, TN)



	FCS	MTCS	
Score	6	7	
FIRST DOWNS	3	3	
RUSHES-YARDS (NET)	9-65	7-78	
PASSING YDS (NET)	3	24	
Passes Att-Comp-Int	2-2-0	1-1-0	
TOTAL OFFENSE PLAYS-YA		8-102	
Fumble Returns-Yards	0-0	0-0	
Punt Returns-Yards	0-0	0-0	
Kickoff Returns-Yards	2-54	0-0	
Interception Returns-Yards	0-0	0-0	
Punts (Number-Avg)	1-57.0	0-0.0	
Fumbles-Lost	0-0	0-0	
Penalties-Yards	1-5	0-0	
Possession Time	07:01	04:59	
Third-Down Conversions	0 of 1	0 of 1	
Fourth-Down Conversions	0 of 0	1 of 1	
Friendship Christian	MTCS		
Rushing No. Gain Loss Net TD Lg Avg	Rushing	No Gain Lo	oss Net TD Lg Avg
Wolcott, Tyson 8 60 0 60 1 31 7.5	Wilson, Eli	3 67	4 63 0 60 21.0
Parker, Dontae 1 5 0 5 0 5 5.0	Geren, Yates	3 12	0 12 0 7 4.0
	Howell, Gabe	1 3	0 3 0 3 3.0
	Deceline		Vda TD Lana Caali
Passing C-A-I Yds TD Long Sack	Passing	<u>C-A-I</u>	Yds TD Long Sack
PassingC-A-IYdsTDLongSackSellars, Luke2-2-03040	Passing Geren, Yates	<u>C-A-I</u> 1-1-0	Yds TD Long Sack 24 1 24 0
		1-1-0	24 1 24 0
Receiving No. Yards TD Long	Geren, Yates		24 1 24 0 s TD Long
Receiving No. Yards TD Long	Geren, Yates Receiving	1-1-0 No. Yards	24 1 24 0 s TD Long
ReceivingNo. YardsTDLongAnthony, C.1404Parker, Dontae1-100	Geren, Yates <u>Receiving</u> Jones, Brooks	1-1-0 <u>No. Yards</u> 1 24	24 1 24 0 <u>s TD Long</u> 4 1 24
ReceivingNo. YardsTDLongAnthony, C.1404Parker, Dontae1-100	Geren, Yates <u>Receiving</u> Jones, Brooks	1-1-0 <u>No. Yards</u> 1 24	24 1 24 0 s TD Long
ReceivingNo. YardsTDLongAnthony, C.1404Parker, Dontae1-100	Geren, Yates <u>Receiving</u> Jones, Brooks	1-1-0 <u>No. Yards</u> 1 24	24 1 24 0 <u>s TD Long</u> 4 1 24
ReceivingNo. YardsTDLongAnthony, C.1404Parker, Dontae1-100	Geren, Yates <u>Receiving</u> Jones, Brooks	1-1-0 <u>No. Yards</u> 1 24	24 1 24 0 <u>s TD Long</u> 4 1 24 <u>Avg Long In20 TB</u>
ReceivingNo. YardsTDLongAnthony, C.1404Parker, Dontae1-100PuntingNo.YdsAvgLongIn20TBWilliams, L.15757.05710Punt ReturnsNo.YardsTDLong	Geren, Yates <u>Receiving</u> Jones, Brooks <u>Punting</u> <u>Punt Returns</u>	1-1-0 <u>No. Yards</u> 1 24 <u>No. Yds</u> <u>No. Yards</u>	24 1 24 0 <u>5 TD Long</u> 4 1 24 <u>Avg Long In20 TB</u> <u>5 TD Long</u>
ReceivingNo. YardsTDLongAnthony, C.1404Parker, Dontae1-100PuntingNo.YdsAvgLongIn20TBWilliams, L.15757.05710Punt ReturnsNo.YardsTDLongKick ReturnsNo.YardsTDLong	Geren, Yates <u>Receiving</u> Jones, Brooks <u>Punting</u>	1-1-0 <u>No. Yards</u> 1 24 <u>No. Yds</u>	24 1 24 0 <u>5 TD Long</u> 4 1 24 <u>Avg Long In20 TB</u> <u>5 TD Long</u>
ReceivingNo. YardsTDLongAnthony, C.1404Parker, Dontae1-100PuntingNo.YdsAvgLongIn20TBWilliams, L.15757.05710Punt ReturnsNo.YardsTDLong	Geren, Yates <u>Receiving</u> Jones, Brooks <u>Punting</u> <u>Punt Returns</u>	1-1-0 <u>No. Yards</u> 1 24 <u>No. Yds</u> <u>No. Yards</u>	24 1 24 0 <u>5 TD Long</u> 4 1 24 <u>Avg Long In20 TB</u> <u>5 TD Long</u>
ReceivingNo. YardsTDLongAnthony, C.1404Parker, Dontae1-100PuntingNo.YdsAvgLongIn20TBWilliams, L.15757.05710Punt ReturnsNo.YardsTDLongKick ReturnsNo.YardsTDLongParker, Dontae254030	Geren, Yates <u>Receiving</u> Jones, Brooks <u>Punting</u> <u>Punt Returns</u> <u>Kick Returns</u>	1-1-0 No. Yards No. Yds No. Yards No. Yards	24 1 24 0 <u>5 TD Long</u> 4 1 24 <u>Avg Long In20 TB</u> <u>5 TD Long</u> <u>5 TD Long</u>
ReceivingNo. YardsTDLongAnthony, C.1404Parker, Dontae1-100PuntingNo.YdsAvgLongIn20TBWilliams, L.15757.05710Punt ReturnsNo.YardsTDLongKick ReturnsNo.YardsTDLongParker, Dontae254030	Geren, Yates <u>Receiving</u> Jones, Brooks <u>Punting</u> <u>Punt Returns</u>	1-1-0 <u>No. Yards</u> 1 24 <u>No. Yds</u> <u>No. Yards</u>	24 1 24 0 <u>s TD Long</u> 4 1 24 <u>Avg Long In20 TB</u> <u>s TD Long</u> <u>s TD Long</u> <u>al Sacks TFL</u>
ReceivingNo. YardsTDLongAnthony, C.1404Parker, Dontae1-100PuntingNo.YdsAvgLongIn20TBWilliams, L.15757.05710Punt ReturnsNo.YardsTDLongKick ReturnsNo.YardsTDLongParker, Dontae254030TacklesUA-ATotalSacksTFL	Geren, Yates <u>Receiving</u> Jones, Brooks <u>Punting</u> <u>Punt Returns</u> <u>Kick Returns</u> Tackles	1-1-0 No. Yards No. Yds No. Yards No. Yards UA-A Tota	24 1 24 0 s TD Long 4 1 24 Avg Long In20 s TD Long s TD Long s TD Long al Sacks TFL 0 0.0 1.0 0 0.0 0.0
ReceivingNo. YardsTDLongAnthony, C.1404Parker, Dontae1-100PuntingNo.YdsAvgLongIn20TBWilliams, L.15757.05710Punt ReturnsNo.YardsTDLongKick ReturnsNo.YardsTDLongParker, Dontae254030TacklesUA-ATotalSacksTFLParker, Dontae2-02.00.00.0Hallum, Mason2-02.00.00.0Barton, C.2-02.00.00.0	Geren, Yates <u>Receiving</u> Jones, Brooks <u>Punting</u> <u>Punt Returns</u> <u>Kick Returns</u> <u>Tackles</u> Wilson, Eli	1-1-0 <u>No. Yards</u> <u>No. Yds</u> <u>No. Yards</u> <u>UA-A Tota</u> <u>3-0</u> 3. 1-2 2. 1-1 1.	24 1 24 0 s TD Long 4 1 24 Avg Long In20 s TD Long s TD Long s TD Long al Sacks TFL 0 0.0 1.0 0 0.0 0.0 5 0.0 0.0
ReceivingNo. YardsTDLongAnthony, C.1404Parker, Dontae1-100PuntingNo.YdsAvgLongIn20TBWilliams, L.15757.05710Punt ReturnsNo.YardsTDLongKick ReturnsNo.YardsTDLongParker, Dontae254030TacklesUA-ATotalSacksTFLParker, Dontae2-02.00.00.0Hallum, Mason2-02.00.00.0	Geren, Yates Receiving Jones, Brooks Punting Punt Returns Kick Returns Tackles Wilson, Eli Harris, Seth	1-1-0 <u>No. Yards</u> <u>No. Yds</u> <u>No. Yards</u> <u>No. Yards</u> <u>UA-A Tota</u> <u>3-0</u> <u>3.</u> 1-2 <u>2.</u>	24 1 24 0 s TD Long 4 1 24 Avg Long In20 s TD Long s TD Long s TD Long al Sacks TFL 0 0.0 1.0 0 0.0 0.0 5 0.0 0.0
ReceivingNo. YardsTDLongAnthony, C.1404Parker, Dontae1-100PuntingNo.YdsAvgLongIn20TBWilliams, L.15757.05710Punt ReturnsNo.YardsTDLongKick ReturnsNo.YardsTDLongParker, Dontae254030TacklesUA-ATotalSacksTFLParker, Dontae2-02.00.00.0Hallum, Mason2-02.00.00.0Barton, C.2-02.00.00.0	Geren, Yates Receiving Jones, Brooks Punting Punt Returns Kick Returns Tackles Wilson, Eli Harris, Seth White, Owen	1-1-0 <u>No. Yards</u> <u>No. Yds</u> <u>No. Yards</u> <u>UA-A Tota</u> <u>3-0</u> 3. 1-2 2. 1-1 1.	24 1 24 0 s TD Long 4 1 24 Avg Long In20 s TD Long s TD Long s TD Long al Sacks TFL 0 0.0 1.0 0 0.0 0.0 5 0.0 0.0
ReceivingNo. YardsTDLongAnthony, C.1404Parker, Dontae1-100PuntingNo.YdsAvgLongIn20TBWilliams, L.15757.05710Punt ReturnsNo.YardsTDLongKick ReturnsNo.YardsTDLongParker, Dontae254030TacklesUA-ATotalSacksTFLParker, Dontae2-02.00.00.0Hallum, Mason2-02.00.00.0Barton, C.2-02.00.01.0QtrTimeScoring Play1st05:07MTCS - Jones, Brooks 24 yd pass from Geren, Yates1st05:07	Geren, Yates <u>Receiving</u> Jones, Brooks <u>Punting</u> <u>Punt Returns</u> <u>Kick Returns</u> <u>Tackles</u> Wilson, Eli Harris, Seth White, Owen Jones, Brooks (Reynolds, J. kick), 7-99 4:25	1-1-0 No. Yards No. Yds No. Yards No. Yards UA-A Tota 3-0 3. 1-2 2. 1-1 1. 0-3 1.	24 1 24 0 s TD Long 4 1 24 Avg Long In20 5 TD Long 6 TD Long 7 TD Long 6 TD Long 6 TD Long 7 0 0.0 1 0 0.0 0 0.0 0.0 5 0.0 0.0 5 0.0 0.0
ReceivingNo. YardsTDLongAnthony, C.1404Parker, Dontae1-100PuntingNo.YdsAvgLongIn20TBWilliams, L.15757.05710Punt ReturnsNo.YardsTDLongKick ReturnsNo.YardsTDLongParker, Dontae254030TacklesUA-ATotalSacksTFLParker, Dontae2-02.00.00.0Hallum, Mason2-02.00.00.0Barton, C.2-02.00.01.0OtrTimeScoring PlayScoring Play	Geren, Yates <u>Receiving</u> Jones, Brooks <u>Punting</u> <u>Punt Returns</u> <u>Kick Returns</u> <u>Tackles</u> Wilson, Eli Harris, Seth White, Owen Jones, Brooks (Reynolds, J. kick), 7-99 4:25	1-1-0 No. Yards No. Yds No. Yards No. Yards UA-A Tota 3-0 3. 1-2 2. 1-1 1. 0-3 1.	24 1 24 0 s TD Long 4 1 24 Avg Long s TD Long s TD Long s TD Long al Sacks TFL 0 0.0 1.0 0 0.0 0.0 5 0.0 0.0 5 0.0 0.0 5 0.0 0.0 V-H V-H



Play-by-Play Summary (2nd quarter) Friendship Christian vs MTCS (Nov 30, 2023 at Chattanooga, TN)



2-7 Mtcs 33	Start of 2nd quarter, clock 12:00.	
2-7 Mtcs 33		R4
1-10 Mtcs 50		R5
1-G FCS 03	Reynolds, J. kick attempt good.	
	MTCS 14, Friendship Christian 6	
	3 plays, 70 yards, 1:19	
	Reynolds, J. kickoff 60 yards to the FCS0, touchback.	
	STIAN drive start at 11:15.	
1-10 FCS 20	Wolcott, Tyson rush for 1 yard to the FCS21 (Harris, Seth; Perry, Jesse).	
2-9 FCS 21	Wolcott, Tyson rush for 18 yards to the FCS39, 1ST DOWN FCS (Hancock, James; Young, Braden).	R4
1-10 FCS 39	Parker, Dontae rush for 5 yards to the FCS44 (Jones, Brooks), PENALTY FCS holding	
	(Barton, C.) 10 yards to the FCS34.	
1-15 FCS 34	1st and 15.	
1-15 FCS 34	Sellars, Luke pass complete to de Araujo Jorge for 12 yards to the FCS46 (Howell, Gabe).	
2-3 FCS 46	Wolcott, Tyson rush for 4 yards to the 50 yardline, 1ST DOWN FCS (Harris, Seth; Highfill,	R5
	Jaxon).	
1-10 FCS 50	Parker, Dontae rush for 4 yards to the MTCS46 (Jones, Brooks; Dodson, Ryan).	
2-6 Mtcs 46	Wolcott, Tyson rush for 9 yards to the MTCS37, 1ST DOWN FCS (Howell, Gabe).	R6
1-10 Mtcs 37	Parker, Dontae rush for 3 yards to the MTCS34, out-of-bounds (Wilson, Eli; Dodson, Ryan).	
2-7 Mtcs 34	Parker, Dontae rush for loss of 2 yards to the MTCS36 (White, Owen).	
3-9 Mtcs 36 3-9 Mtcs 36	Timeout Friendship Christian, clock 06:25. Sellars, Luke pass incomplete to Anthony, C	
4-9 Mtcs 36	Parker, Dontae rush for loss of 5 yards to the MTCS41 (Highfill, Jaxon).	
4 7 Miles 50	11 plays, 39 yards, 5:03	
MTCS drive start at		
1-10 Mtcs 41	Geren, Yates rush for 4 yards to the MTCS45 (Hallum, Mason; Lane, Aaron).	
2-6 Mtcs 45		R6
1-10 FCS 45	Howell, Gabe rush for no gain to the FCS45 (Wolcott, Tyson).	
2-10 FCS 45	Geren, Yates rush for no gain to the FCS45, PENALTY FCS personal foul (Davenport, D.) 15	X7
1 10 505 20	yards to the FCS30, 1ST DOWN MTCS.	
1-10 FCS 30 2-13 FCS 33	Wilson, Eli rush for loss of 3 yards to the FCS33 (Wolcott, Tyson). PENALTY MTCS false start (Shumaker, J.) 5 yards to the FCS38.	
2-13 FCS 38	TEAM rush for loss of 1 yard to the FCS39, fumble by TEAM recovered by MTCS Geren, Yates	
2 10 100 00	at FCS43.	
3-23 FCS 43	Timeout MTCS, clock 02:39.	
3-23 FCS 43	Geren, Yates pass incomplete to Haussin, Grant.	
4-23 FCS 43	Jones, Brooks punt 39 yards to the FCS4, out-of-bounds.	
	7 plays, 16 yards, 3:48	
	STIAN drive start at 02:24.	
1-10 FCS 04	Wolcott, Tyson rush for 15 yards to the FCS19, 1ST DOWN FCS (Jones, Brooks).	R7
1-10 FCS 19 1-10 FCS 31	Wolcott, Tyson rush for 12 yards to the FCS31, 1ST DOWN FCS (Howell, Gabe). Wolcott, Tyson rush for 2 yards to the FCS33 (Highfill, Jaxon).	R8
2-8 FCS 33	Timeout Friendship Christian, clock 01:05.	
2-8 FCS 33	Wolcott, Tyson rush for 13 yards to the FCS46, 1ST DOWN FCS (Harris, Seth).	R9
1-10 FCS 46	Parker, Dontae pass complete to Anthony, C. for 34 yards to the MTCS20, 1ST DOWN FCS	P10
	(White, Owen; Wilson, Eli).	
1-10 Mtcs 20	TEAM pass incomplete.	
2-10 Mtcs 20	Sellars, Luke sacked for loss of 9 yards to the MTCS29 (Jones, Brooks), fumble by	
	Sellars, Luke recovered by FCS Sellars, Luke at MTCS29.	
3-19 Mtcs 29	TEAM pass incomplete.	
4-19 Mtcs 29	Sellars, Luke pass intercepted by Wilson, Eli at the MTCSO, Wilson, Eli return O yards to	
	the MTCS0, touchback. 9 plays, 67 yards, 2:24	
MTCS drive start at		
	End of half, clock 00:00.	
	END OF 2nd QUARTER: MTCS 14, Friendship Christian 6	

	End	of half	clock 00	<u>):00.</u>									
END OF 2nd QUARTER: MTCS 14, Friendship Christian 6													
			Time		1st D	owns	5	Conve	ersions				
	Quarter Summary	Score	Poss	R	Ρ	Х	Т	3rd	4th	Rushing	Passing	Penalties	
	Friendship Christian	0	07:27	6	1	0	7	0-2	0-2	14-70	2-6-1-46	2-25	
	MTCS	7	04:33	3	0	1	4	0-1	0-0	8-73	0-1-0-0	1-5	



Quickie Statistics (Halftime) Friendship Christian vs MTCS (Nov 30, 2023 at Chattanooga, TN)



		FCS	MTCS	
	Score	6	14	
	FIRST DOWNS	10	7	
	RUSHES-YARDS (NET)	23-135	15-151	
	PASSING YDS (NET)	49	24	
	Passes Att-Comp-Int	8-4-1	2-1-0	
	TOTAL OFFENSE PLAYS-YAR		17-175	
	Fumble Returns-Yards	0-0	0-0	
	Punt Returns-Yards	0-0	0-0	
	Kickoff Returns-Yards	2-54	0-0	
	Interception Returns-Yards	0-0	1-0	
	Punts (Number-Avg)	1-57.0	1-39.0	
	Fumbles-Lost	1-0	1-0	
	Penalties-Yards	3-30	1-5	
	Possession Time	14:28	09:32	
	Third-Down Conversions	0 of 3	0 of 2	
	Fourth-Down Conversions	0 of 2	1 of 1	
Friendship Chri	stian	MTCS		
Rushing	No. Gain Loss Net TD Lg Avg	Rushing	No. Gain Loss Net 1	TD Lg Avg
Wolcott, Tyson	16 134 0 134 1 31 8.4	Wilson, Eli	7 144 7 137	1 60 19.6
Parker, Dontae	6 17 7 10 0 5 1.7	Geren, Yates	5 16 0 16	0 7 3.2
Sellars, Luke	1 0 9 -9 0 0 -9.0	Howell, Gabe	2 3 0 3	0 3 1.5
		TEAM	1 0 5 -5	0 0 -5.0
Dessing		Deceipa		Long Sook
<u>Passing</u> Sellars, Luke	<u>C-A-I Yds TD Long Sack</u> 3-5-1 15 0 12 1	Passing Geren, Yates	<u>C-A-I Yds TD</u> 1-2-0 24 1	Long Sack 24 0
TEAM	0-2-0 0 0 0 0	Geren, Tates	1-2-0 24 1	24 0
Receiving	No. Yards TD Long	Receiving	No. Yards TD Lo	ong
Anthony, C.	2 38 0 34	Jones, Brooks	1 24 1	24
de Araujo Jorge	1 12 0 12			
Parker, Dontae	1 -1 0 0			
Durational		Durationa		
<u>Punting</u> Williams, L.	<u>No. Yds Avg Long In20 TB</u> 1 57 57.0 57 1 0	Punting Jones, Brooks	<u>No. Yds Avg Lon</u> 1 39 39.0 3	
VVIIIIditis, L.	1 37 37.0 37 1 0	JULIES, DI UUKS	1 37 37:0 3	7 1 0
Punt Returns	No. Yards TD Long	Punt Returns	No. Yards TD Lo	ong
Kiek Deturne	No Varda TD Lana	Kick Doturno	No Vordo TD Lo	
<u>Kick Returns</u> Parker, Dontae	No. Yards TD Long 2 54 0 30	Kick Returns	No. Yards TD Lo	ong
Faikei, Duillae	2 54 0 50			
Tackles	UA-A Total Sacks TFL	Tackles	UA-A Total Sacks	TFL
Wolcott, Tyson	3-0 3.0 0.0 2.0	Jones, Brooks	3-4 5.0 1.0	
Barton, C.	3-0 3.0 0.0 0.0	Wilson, Eli	3-2 4.0 0.0	1.0
Parker, Dontae	3-0 3.0 0.0 0.0	Harris, Seth	2-4 4.0 0.0	0.0
Hallum, Mason	2-1 2.5 0.0 0.0	Highfill, Jaxon	2-3 3.5 0.0	1.0
<u>Qtr Time</u> 1st 05:07	Scoring Play MTCS - Jones, Brooks 24 yd pass from Geren, Yates (I	Downolds kick) 7 00 4.25		<u>V-H</u> 0 - 7
1st 05:07 00:35	FCS - Wolcott, Tyson 1 yd run (Williams			6 - 7
	MTCS - Wilson, Eli 50 yd run (Reynolds,			6 - 14
2110 11.10		$13.$ Kick f_1 0.70 1.17		



Play-by-Play Summary (3rd quarter) Friendship Christian vs MTCS (Nov 30, 2023 at Chattanooga, TN)



		Star	t of 3rc	d quarter	r, clo	ck 12	:00.							
	1-10 Mtcs 20													
	Williams, L. kickoff 23 yards to the MTCS37, fair catch by Howell, Gabe.													
	drive start a				,			1700						
	1-10 Mtcs 37		Wilson, Eli rush for 6 yards to the MTCS43, out-of-bounds.											
	2-4 Mtcs 43		Geren, Yates rush for 2 yards to the MTCS45 (Hallum, Mason).									DO		
	3-2 Mtcs 45 1-10 FCS 46		Wilson, Eli rush for 9 yards to the FCS46, 1ST DOWN MTCS (Davenport, D.). F Geren, Yates rush for 1 yard to the FCS45 (Hallum, Mason).									R8		
	2-9 FCS 45										nds (Parker, D)ontao)		
	3-2 FCS 38										VN MTCS (Da			R9
	1-10 FCS 29			rush for								venport, D.).		
	2-7 FCS 26		,		2				•		,	ut-of-bounds (I	Parker.	R10
			tae).			J							,	
	1-10 FCS 16	Wils	on, Eli	rush for	7 yar	rds to	b the F	CS9						
:	2-3 FCS 09			rush for										
:	3-2 FCS 08										ison; Barton, (
	4-1 FCS 07											kton, E.; Barto	n, C.).	R11
	1-G FCS 05			rush for										
	2-G FCS 04							e FC	S0, TC	UCHDO	WN, clock 04	:24.		
	1-G FCS 03	Rey	nolds, J	I. kick at					1		,			
					IVII					hristiar <i>Is, 7:43</i>				
		Rev	nolds l	l kickoff	55 v							1 yards to the	FCS36	
				th; Jones	5			-100	55, 000	icott, ij	John eturn 5		10330	
FRIENI	DSHIP CHRI	•												
	FCS 36	Wolcott,					the F	CS4	5 (Hia	hfill, Jax	(on).			
2-1	FCS 45											FY FCS holding	10	
		yards to	the FC	S41.	5									
2-5	FCS 41	2nd and	5.											
2-5	FCS 41								• •		arris; Perry, Je	,		
3-1											FCS (Jones,			R11
	FCS 49											(Geren, Yates)		544
2-8	Mtcs 49						thony	, C.	for 13	yards to	o the MICS36	, 1ST DOWN F	-CS,	P12
1 10	Mtoo 26	out-of-b					a tha I		C24 (D	odoon I	Duce			
	Mtcs 36 Mtcs 36	Parker, I									ghfill, Jaxon).			
	Mtcs 41											, out-of-bound	le	
5-15	MICS 41	(Jones, I			Jete		one, i			yarus it	0 the Mi C330	, out-or-bound	13	
4-4	Mtcs 30		,		3 vai	rds ta	the l	MTCS	527 (Jo	nes. Br	ooks;Perry, Je	esse)		
			. jeen		0 9 4.				•	ts, 4:16				
MTCS of	drive start a	t 00:01.							<u> </u>	- /				
	1-10 Mtcs 27	MTC	S ball o	on MTCS	28.									
	1-10 Mtcs 28	8 Wils										llum, Mason).		R12
			EN	D OF 3r	d QU	JART	<u>ER:</u> N	1TCS	521, F	riendsł	nip Christian	6		
				- .		4			0					
	Quarter Sun	nmary	Score	Time Poss	R	1st L P	owns) X	т	Conve 3rd	rsions 4th	Rushing	Passing	Penalties	
	-					 1	0	2	1-2	0-1	7-21	3-3-0-26	1-10	-
	Friendship (MTCS	SUUSUAN		04:16 07:44	1 5	0	0	2 5	1-2 2-3	0-1 1-1	7-21 15-75	3-3-0-26 0-0-0-0	1-10 0-0	
	IVIT US		/	07.44	С	U	U	5	∠-3	1 - 1	10-75	0-0-0-0	0-0	



Quickie Statistics (3rd quarter) Friendship Christian vs MTCS (Nov 30, 2023 at Chattanooga, TN)



		FCS	MTCS	
	Score	6	21	
	FIRST DOWNS	12	12	
	RUSHES-YARDS (NET)	30-156	30-226	
	PASSING YDS (NET)	75	24	
	Passes Att-Comp-Int	11-7-1	2-1-0	
	TOTAL OFFENSE PLAYS-YAR Fumble Returns-Yards	DS 41-231 0-0	32-250 0-0	
	Punt Returns-Yards	0-0	0-0	
	Kickoff Returns-Yards	3-85	0-0	
	Interception Returns-Yards	0-0	1-0	
	Punts (Number-Avg)	1-57.0	1-39.0	
	Fumbles-Lost	1-0	1-0	
	Penalties-Yards	4-40	1-5	
	Possession Time	18:44	17:16	
	Third-Down Conversions	1 of 5	2 of 5	
	Fourth-Down Conversions	0 of 3	2 of 2	
Friendshin Chr	iction	MTCS		
Friendship Chr				
Rushing	No. Gain Loss Net TD Lg Avg	Rushing	No. Gain Loss Net TD Lg Avg	
Wolcott, Tyson	21 154 5 149 1 31 7.1	Wilson, Eli	15 190 7 183 1 60 12.3	
Parker, Dontae Sellars, Luke	8 23 7 16 0 6 2.0 1 0 9 -9 0 0 -9.0	Geren, Yates Howell, Gabe	10 34 0 34 1 10 3.4 4 14 0 14 0 9 3.5	
Jeliais, Luke	1 0 9 -9 0 0 -9.0	TEAM	1 0 5 -5 0 0 -5.0	
				5
Passing	C-A-I Yds TD Long Sack	Passing	C-A-I Yds TD Long Sacl	
Sellars, Luke	6-8-1 41 0 13 1	Geren, Yates	1-2-0 24 1 24 (0
TEAM	0-2-0 0 0 0 0			
Receiving	No. Yards TD Long	Receiving	No. Yards TD Long	
Anthony, C.	4 53 0 34	Jones, Brooks	1 24 1 24	
de Araujo Jorge	1 12 0 12	,		
Boone, Dee	1 11 0 11			
Parker, Dontae	1 -1 0 0			
Punting	No. Yds Avg Long In20 TB	Punting	No. Yds Avg Long In20 T	ГВ
Williams, L.	1 57 57.0 57 1 0	Jones, Brooks	1 39 39.0 39 1	0
				0
Punt Returns	No. Yards TD Long	Punt Returns	No. Yards TD Long	
Kick Returns	No. Yards TD Long	Kick Returns	No. Yards TD Long	
Parker, Dontae	2 54 0 30			
Wolcott, Tyson	1 31 0 31			
Tackles	UA-A Total Sacks TFL	Tackles	UA-A Total Sacks TFL	
Hallum, Mason	6-2 7.0 0.0 0.0	Jones, Brooks	5-6 8.0 1.0 1.0	
Parker, Dontae	5-0 5.0 0.0 0.0	Highfill, Jaxon	4-3 5.5 0.0 2.0	
Barton, C.	3-2 4.0 0.0 0.0	Harris, Seth	3-5 5.5 0.0 0.0	
Davenport, D.	3-0 3.0 0.0 0.0	Howell, Gabe	4-0 4.0 0.0 0.0	
<u>Qtr</u> Time	Scoring Play		V-H	
1st 05:07	MTCS - Jones, Brooks 24 yd pass from Geren, Yates (5 0 - 7	
00:35	FCS - Wolcott, Tyson 1 yd run (Williams			
2nd 11:15	MTCS - Wilson, Eli 50 yd run (Reynolds,			
3rd 04:24	MTCS - Geren, Yates 4 vd run (Reynold	S, J. KICK), 14-63 /:	43 6 - 21	

 3rd
 04:24
 MTCS - Geren, Yates 4 yd run (Reynolds, J. kick), 14-63 7:43
 6 - 21



Play-by-Play Summary (4th quarter) Friendship Christian vs MTCS (Nov 30, 2023 at Chattanooga, TN)



1-10 Mtcs 4	Start of 4th guarter, clock 12:00.	
1-10 Mtcs 4		R13
1-10 FCS 29		
2-7 FCS 26	Geren, Yates rush for 3 yards to the FCS23 (Stockton, E.; Holleman, H.).	
3-4 FCS 23		R14
1-10 FCS 16		
2-5 FCS 11		
3-4 FCS 10		
4-2 FCS 08		
	9 plays, 65 yards, 5:24	
	STIAN drive start at 06:37.	
1-10 FCS 07	FCS ball on FCS8.	
1-10 FCS 08	Sellars, Luke pass incomplete to Parker, Dontae, QB hurry by Haynes, Harris.	
2-10 FCS 08	Sellars, Luke pass complete to Anthony, C. for 10 yards to the FCS18, 1ST DOWN FCS	P13
	(Harris, Seth; Jones, Brooks).	
1-10 FCS 18	Wolcott, Tyson rush for 9 yards to the FCS27, fumble forced by Highfill, Jaxon, fumble by	
	Wolcott, Tyson recovered by MTCS Wilson, Eli at FCS28, Wilson, Eli for 28 yards to the	
	FCS0, TOUCHDOWN, clock 05:46.	
	<i>3 plays, 20 yards, 0:51</i>	
1-G FCS 03		
	MTCS 28, Friendship Christian 6 Reynolds, J. kickoff 43 yards to the FCS17, Parker, Dontae return 17 yards to the FCS34,	
	out-of-bounds (Geren, Yates).	
	STIAN drive start at 05:37.	
1-10 FCS 34	Wolcott, Tyson rush for 14 yards to the FCS48, 1ST DOWN FCS (Howell, Gabe).	R14
1-10 FCS 48	Wolcott, Tyson rush for 5 yards to the MTCS47 (Haynes, Harris).	
2-5 Mtcs 47	Wolcott, Tyson rush for 12 yards to the MTCS35, 1ST DOWN FCS (White, Owen).	R15
1-10 Mtcs 35	Wolcott, Tyson rush for 8 yards to the MTCS27 (Jones, Brooks).	it io
2-2 Mtcs 27	Wolcott, Tyson rush for 6 yards to the MTCS21, 1ST DOWN FCS (Jones, Brooks).	R16
1-10 Mtcs 21	Wolcott, Tyson rush for 4 yards to the MTCS17 (Perry, Jesse).	
2-6 Mtcs 17	Timeout Friendship Christian, clock 02:37.	
2-6 Mtcs 17	Sellars, Luke pass complete to Parker, Dontae for no gain to the MTCS17 (Harris, Seth).	
3-6 Mtcs 17	Wolcott, Tyson rush for 6 yards to the MTCS11, 1ST DOWN FCS (Highfill, Jaxon; Haynes,	R17
	Harris).	
1-10 Mtcs 11	Parker, Dontae pass incomplete to Hallum, Mason (Howell, Gabe).	
2-10 Mtcs 11	Wolcott, Tyson rush for 11 yards to the MTCS0, 1ST DOWN FCS, TOUCHDOWN, clock 01:29.	R18
1-G Mtcs 03	Williams, L. kick attempt good.	
	MTCS 28, Friendship Christian 13	
1-G FCS 40	PENALTY MTCS face mask 5 yards to the FCS45.	
	vn run, enforced on kickoff	
Penalty on touchdol	vn run, enforced on kickoff	
	10 plays, 66 yards, 4:08	
	Williams, L. kickoff 17 yards to the MTCS38, fair catch by Harris, Seth.	
MTCS drive start a	it 01:29.	

	······································	
MTCS drive start at 0	1:29.	
1-10 Mtcs 38	Geren, Yates rush for 2 yards to the MTCS40 (Barton, C.).	
2-8 Mtcs 40	Timeout Friendship Christian, clock 01:19.	
2-8 Mtcs 40	Geren, Yates rush for 5 yards to the MTCS45 (Holleman, H.; Barton, C.).	
3-3 Mtcs 45	Timeout Friendship Christian, clock 01:12.	
3-3 Mtcs 45	Jones, Brooks rush for 3 yards to the MTCS48, 1ST DOWN MTCS (Barton, C.).	R15
1-10 Mtcs 48	TEAM rush for loss of 4 yards to the MTCS44.	
	End of game, clock 00:00.	
	4 plays 6 vards 1.29	

	. 27
FINAL SCORE: MTCS 28, Friendsh	ip Christian 13

		Time		1st D	owns	5	Conve	rsions			
Quarter Summary	Score	Poss	R	Ρ	Х	Т	3rd	4th	Rushing	Passing	Penalties
Friendship Christian	7	04:59	5	1	0	6	1-1	0-0	9-76	2-4-0-10	0-0
MTCS	7	06:52	3	0	0	3	2-3	0-1	12-59	0-0-0-0	1-5



Quickie Statistics (4th quarter) Friendship Christian vs MTCS (Nov 30, 2023 at Chattanooga, TN)



	FCS MTCS
Score	13 28
FIRST DOWNS	18 15
RUSHES-YARDS (NET)	39-232 42-285
PASSING YDS (NET)	85 24
Passes Att-Comp-Int	15-9-1 2-1-0
TOTAL OFFENSE PLAYS-YAR	
Fumble Returns-Yards	0-0 1-28
Punt Returns-Yards	0-0 0-0
Kickoff Returns-Yards	4-102 0-0
Interception Returns-Yards	0-0 1-0
Punts (Number-Avg)	1-57.0 1-39.0
Fumbles-Lost	2-1 1-0
Penalties-Yards	4-40 2-10
Possession Time	23:43 24:08
Third-Down Conversions	2 of 6 4 of 8
Fourth-Down Conversions	0 of 3 2 of 3
Friendebin Christian	MTCC
Friendship Christian	MTCS
Rushing No. Gain Loss Net TD Lg Avg	Rushing No. Gain Loss Net TD Lg Avg
Wolcott, Tyson 30 230 5 225 2 31 7.5	Wilson, Eli 17 197 7 190 1 60 11.2 Hawally Caba 7 52 0 52 0 21 7
Parker, Dontae 8 23 7 16 0 6 2.0 Sellars, Luke 1 0 9 -9 0 -9.0	Howell, Gabe7530530317.6Geren, Yates15480481103.2
Sellars, Luke 1 0 9 -9 0 0 -9.0	Geren, Yates15480481103.2Jones, Brooks1303033.0
	JULIES, DI UURS I 5 0 5 0 5 3.0
Passing C-A-I Yds TD Long Sack	Passing C-A-I Yds TD Long Sack
Sellars, Luke 8-11-1 51 0 13 1	Geren, Yates 1-2-0 24 1 24 0
Parker, Dontae 1-2-0 34 0 34 0	
Receiving No. Yards TD Long	Receiving No. Yards TD Long
Anthony, C. 5 63 0 34	Jones, Brooks 1 24 1 24
Parker, Dontae 2 -1 0 0	
de Araujo Jorge 1 12 0 12	
Boone, Dee 1 11 0 11	
Punting No. Yds Avg Long In20 TB Williams, L. 1 57 57.0 57 1 0	Punting No. Yds Avg Long In20 TE Jones, Brooks 1 39 39.0 39 1 0
Williams, L. 1 57 57.0 57 1 0	Jones, Brooks 1 39 39.0 39 1 0
Punt Returns No. Yards TD Long	Punt Returns No. Yards TD Long
Kick Returns No. Yards TD Long	Kick Returns No. Yards TD Long
Parker, Dontae 3 71 0 30	Rick Returns No. Taras TD Long
Wolcott, Tyson 1 31 0 31	
Tackles UA-A Total Sacks TFL	Tackles UA-A Total Sacks TFL
Hallum, Mason 7-2 8.0 0.0 0.0	Jones, Brooks 7-7 10.5 1.0 1.0
Barton, C. 5-6 8.0 0.0 0.0	Highfill, Jaxon 5-4 7.0 0.0 2.0
Wolcott, Tyson 4-3 5.5 0.0 2.0	Harris, Seth 4-6 7.0 0.0 0.0
Parker, Dontae 5-0 5.0 0.0 0.0	Howell, Gabe 5-0 5.0 0.0 0.0
Otr Time Scoring Play	V-H
1st 05:07 MTCS - Jones, Brooks 24 yd pass from Geren, Yates (I	Reynolds, J. kick), 7-99 4:25 0 - 7
00:35 FCS - Wolcott, Tyson 1 yd run (Williams	
2nd 11:15 MTCS - Wilson, Eli 50 yd run (Reynolds,	J. kick), 3-70 1:19 6 - 14
3rd 04:24 MTCS - Geren, Yates 4 yd run (Reynold	
4th 05:46 MTCS - Wilson, Eli 28 yd fumble recover	
01:29 FCS - Wolcott, Tyson 11 yd run (William	is, L. kick), 10-66 4:08 13 - 28



Quickie Statistics (Final) Friendship Christian vs MTCS (Nov 30, 2023 at Chattanooga, TN)



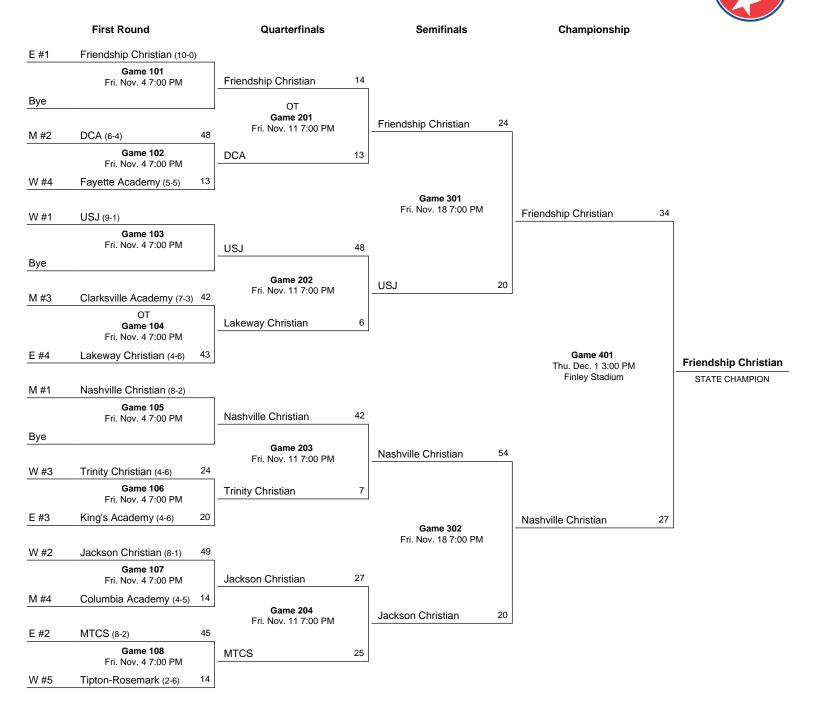
13 - 28

	FCS MTCS
Score	13 28
FIRST DOWNS	18 15
RUSHES-YARDS (NET)	39-232 42-285
PASSING YDS (NET)	85 24
Passes Att-Comp-Int	15-9-1 2-1-0
TOTAL OFFENSE PLAYS-YAR	
Fumble Returns-Yards	0-0 1-28
Punt Returns-Yards	0-0 0-0
Kickoff Returns-Yards	4-102 0-0
Interception Returns-Yards	0-0 1-0
Punts (Number-Avg)	1-57.0 1-39.0
Fumbles-Lost	2-1 1-0
Penalties-Yards	4-40 2-10
Possession Time	24:06 23:54
Third-Down Conversions	2 of 6 4 of 8
Fourth-Down Conversions	0 of 3 2 of 3
Red-Zone Scores-Chances	2-3 2-3
	20 20
Friendship Christian	MTCS
Rushing No. Gain Loss Net TD Lg Avg	
Wolcott, Tyson 30 230 5 225 2 31 7.5	RushingNo. Gain LossNetTDLgAvgWilson, Eli17197719016011.2
Parker, Dontae 8 23 7 16 0 6 2.0	Howell, Gabe 7 53 0 53 0 31 7.6
Sellars, Luke 1 0 9 -9 0 0 -9.0	Geren, Yates 15 48 0 48 1 10 3.2
	Jones, Brooks 1 3 0 3 0 3 3.0
Passing C-A-I Yds TD Long Sack	Passing C-A-I Yds TD Long Sack
Sellars, Luke 8-11-1 51 0 13 1	Geren, Yates 1-2-0 24 1 24 0
Parker, Dontae 1-2-0 34 0 34 0	
Desciving No Vards TD Long	Receiving No Vards TD Long
Receiving No. Yards TD Long Anthony, C. 5 63 0 34	Receiving No. Yards TD Long Jones, Brooks 1 24 1 24
Anthony, C. 5 63 0 34 Parker, Dontae 2 -1 0 0	JOHES, BLOOKS I 24 I 24
de Araujo Jorge 1 12 0 12	
Boone, Dee 1 11 0 11	
Punting No. Yds Avg Long In20 TB	Punting No. Yds Avg Long In20 TB
Williams, L. 1 57 57.0 57 1 0	Jones, Brooks 1 39 39.0 39 1 0
Punt Returns No. Yards TD Long	Punt Returns No. Yards TD Long
Kick Returns No. Yards TD Long	Kick Returns No. Yards TD Long
Parker, Dontae 3 71 0 30	Neck Neturns No. Taras TD Long
Wolcott, Tyson 1 31 0 31	
Tackles UA-A Total Sacks TFL	Tackles UA-A Total Sacks TFL
Hallum, Mason 7-2 8.0 0.0 0.0	Jones, Brooks 7-7 10.5 1.0 1.0
Barton, C. 5-6 8.0 0.0 0.0	Highfill, Jaxon 5-4 7.0 0.0 2.0
Wolcott, Tyson 4-3 5.5 0.0 2.0	Harris, Seth 4-6 7.0 0.0 0.0
Parker, Dontae 5-0 5.0 0.0 0.0	Howell, Gabe 5-0 5.0 0.0 0.0
Otr Time Scoring Play 1st 05:07 MTCS - Jones, Brooks 24 yd pass from Geren, Yates (I	V-H Reynolds, J. kick), 7-99 4:17 O - 7
1st 05:07 MTCS - Jones, Brooks 24 yd pass from Geren, Yates (1 00:35 FCS - Wolcott, Tyson 1 yd run (Williams	
2nd 11:15 MTCS - Wilson, Eli 50 yd run (Reynolds,	
3rd 04:24 MTCS - Geren, Yates 4 yd run (Reynolds)	
4th 05:46 MTCS - Wilson, Eli 28 yd fumble recover	
01:20 ECS Wolcott Tyson 11 vd run (William	

01:29 FCS - Wolcott, Tyson 11 yd run (Williams, L. kick), 10-66 4:08

2022 Division II Class A State Football Playoffs

November 4 - December 1, 2022



Notes:

All times are local time. If the #2 West and #2 East teams meet in the Quarterfinals, the #2 West team will host. The higher seeded team will host the Semifinal Round. If two schools are the same seed, in even-numbered years the bottom team in each bracket shall be the host team. (Exception: If #1 East and #1 West advance to the semifinals, #1 East will host the semifinal game.)



Scoring Summary (Final) TSSAA Blue Cross Bowl Friendship Christian vs Nashville Christian (Dec. 1, 2022 at Chattanooga, Tenn.)



Friendship Christian (13-0) vs. Nashville Christian (10-3) Date: Dec. 1, 2022 • Site: Chattanooga, Tenn. • Stadium: Finley Stadium Attendance:

Score by Quarters	1	2	3	4	Total
Friendship Christian	14	6	14	0	34
Nashville Christian	6	7	7	7	27

Qtr Time	Scoring Play	V-H
1st 05:00	FCS - Montgomery, B. 56 yd pass from Weekly, Garrett (Williams, L. kick), 1-56 0:08	7 - 0
04:48	NCS - Warmbrod, James 95 yd kickoff return (Martin, Wyatt kick blockd)	7 - 6
01:27	FCS - Montgomery, B. 17 yd pass from Weekly, Garrett (Williams, L. kick), 4-21 1:42	14 - 6
2nd 07:08	NCS - Warmbrod, James 27 yd pass from Curtis, Jared (Martin, Wyatt kick), 2-19 0:41	14 - 13
05:24	FCS - Montgomery, B. 4 yd pass from Weekly, Garrett (Williams, L. kick blockd), 4-42 1:28	20 - 13
3rd 09:31	NCS - Holt, Bryson 4 yd run (Martin, Wyatt kick), 6-69 2:24	20 - 20
06:55	FCS - Wolcott, Tyson 3 yd run (Williams, L. kick), 6-80 2:34	27 - 20
05:49	FCS - Smiley, Tyler 35 yd interception return (Williams, L. kick)	34 - 20
4th 10:54	NCS - Warmbrod, James 19 yd run (Martin, Wyatt kick), 10-94 2:50	34 - 27

Kickoff time: 3:09 pm • End of Game: 5:50 pm • Total elapsed time: 2:41 Officials: Referee: Scott Flerl; Umpire: Wesley Pittman; Linesman: Tavares Armour; Line judge: Scott Lundeen; Back judge: Tyler Love; Field judge: B. Coddington; Side judge: Anthony Young; Center judge: C. Reese - ECO; Temperature: 46 • Wind: E 7mph • Weather: Cloudy Most Outstanding Player: Garrett Weekly, Friendship Chr.



Team Statistics (Final) TSSAA Blue Cross Bowl Friendship Christian vs Nashville Christian (Dec. 1, 2022 at Chattanooga, Tenn.)



FIRST DOWNS 14 15 Rushing 9 7 Passing 5 7 Penalty 0 1 NET YARDS RUSHING 154 126 Rushing Attempts 37 33 Average Per Rush 4.2 3.8 Rushing Touchdowns 1 2 38 RT YARDS PASSING 166 195 Completions-Attempts-Int 13-16-0 10-23-3 Average Per Attempt 10.4 8.5 Average Per Completion 12.8 19.5 Passing Touchdowns 3 1 TOTAL OFFENSE YARDS 320 321 Total offense plays 53 56 Average Gain Per Play 6.0 5.7 Fumbles: Number-Yards 4-30 2-23 PUNTS-YARDS 5-153 4-126 Average Yards Per Punt 22.6 28.2 Inside 20 2 1 S0+ Yards 0 0 0 Touchbacks 1 0 1 KICKOFFS-YARDS 6-245 </th <th></th> <th>FCS</th> <th>NCS</th>		FCS	NCS
Passing 5 7 Penalty 0 1 NET YARDS RUSHING 154 126 Rushing Attempts 37 33 Average Per Rush 4.2 3.8 Rushing Touchdowns 1 2 Yards Gained Rushing 176 164 Yards Gained Rushing 22 38 NET YARDS PASSING 166 195 Completions-Attempts-Int 13-16-0 10-23-3 Average Per Completion 12.8 19.5 Passing Touchdowns 3 1 TOTAL OFFENSE YARDS 320 221 Total offense plays 53 56 Average Gain Per Play 6.0 5.7 Fumbles: Number-Lost 0-0 2-1 Penalties: Number-Yards 4-30 2-23 PUNTS-YARDS 5-153 4-126 Average Yards Per Punt 30.6 31.5 Net Yards Per Punt 22.6 28.2 Inside 20 2 1 50+ Ya	FIRST DOWNS	14	15
Penalty 0 1 NET YARDS RUSHING 154 126 Rushing Attempts 37 33 Average Per Rush 4.2 3.8 Rushing Touchdowns 1 2 Yards Gained Rushing 176 164 Yards Lost Rushing 22 38 NET YARDS PASSING 166 195 Completions-Attempts-Int 13-16-0 10-23-3 Average Per Completion 12.8 19.5 Passing Touchdowns 3 1 TOTAL OFFENSE YARDS 320 321 Total offense plays 53 56 Average Gain Per Play 6.0 5.7 Fumbles: Number-Lost 0-0 2-1 Penalties: Number-Yards 4-30 2-23 PUNTS-YARDS 5-153 4-126 Average Yards Per Punt 3.06 31.5 Net Yards Per Punt 3.06 31.5 Net Yards Per Kickoff 4.08 47.2 Net Yards Per Kickoff 4.08 47.2	Rushing		
NET YARDS RUSHING 154 126 Rushing Attempts 37 33 Average Per Rush 4.2 3.8 Rushing Touchdowns 1 2 Yards Gained Rushing 176 164 Yards Lost Rushing 22 38 NET YARDS PASSING 166 195 Completions-Attempts-Int 13-16-0 10-23-3 Average Per Attempt 10.4 8.5 Average Per Completion 12.8 19.5 Passing Touchdowns 3 1 TOTAL OFFENSE YARDS 320 321 Total offense plays 53 56 Average Gain Per Play 6.0 5.7 Fumbles: Number-Lost 0-0 2-1 Penatties: Number-Yards 4-30 2-23 PUNTS-YARDS 5-153 4-126 Average Yards Per Punt 22.6 28.2 Inside 20 2 1 50+ Yards 0 0 0 Touchbacks 1 0 16<	Passing		
Rushing Attempts 37 33 Average Per Rush 4.2 3.8 Rushing Touchdowns 1 2 Yards Gained Rushing 176 164 Yards Lost Rushing 22 38 NET YARDS PASSI NG 166 195 Completions-Attempts-Int 13-16-0 10-23-3 Average Per Attempt 10.4 8.5 Average Per Completion 12.8 19.5 Passing Touchdowns 3 1 TOTAL OFFENSE YARDS 320 321 Total offense plays 53 56 Average Gain Per Play 6.0 5.7 Fumbles: Number-Lost 0-0 2-13 Penalities: Number-Yards 4-30 2-23 PUNTS-YARDS 5-153 4-126 Average Yards Per Punt 30.6 31.5 Net Yards 0 0 0 Fair catch 0 1 1 S0+ Yards 0 0 1 KICKOFFS-YARDS 6-245 </td <td></td> <td></td> <td>1</td>			1
Average Per Rush 4.2 3.8 Rushing Touchdowns 1 2 Yards Gained Rushing 176 164 Yards Lost Rushing 22 38 NET YARDS PASSI NG 166 195 Completions-Attempts-Int 13-16-0 10-23-3 Average Per Attempt 10.4 8.5 Average Per Completion 12.8 19.5 Passing Touchdowns 3 1 TOTAL OFFENSE YARDS 320 321 Total offense plays 53 56 Average Gain Per Play 6.0 5.7 Fumbles: Number-Lost 0-0 2-1 Penalties: Number-Yards 4-30 2-23 PUNTS-YARDS 5-153 4-126 Average Yards Per Punt 2.6 28.2 Inside 20 2 1 50+ Yards 0 0 Touchbacks 0 1 Fair Catch 0 1 KICKOFFS-YARDS 6-245 5-236 Average Ya	NET YARDS RUSHING		
Rushing Touchdowns 1 2 Yards Gained Rushing 176 164 Yards Lost Rushing 22 38 NET YARDS PASSI NG 166 195 Completions-Attempts-Int 13-16-0 10-23-3 Average Per Attempt 10.4 8.5 Average Per Completion 12.8 19.5 Passing Touchdowns 3 1 TOTAL OFFENSE YARDS 320 321 Total offense plays 53 56 Average Gain Per Play 6.0 5.7 Fumbles: Number-Lost 0-0 2-21 Penalties: Number-Yards 4-30 2-23 PUNTS-YARDS 5-153 4-126 Average Yards Per Punt 22.6 28.2 Inside 20 2 1 50+ Yards 0 0 Touchbacks 1 0 Fair Catch 0 1 KICKOFFS-YARDS 6-245 5-236 Average Yards Per Kickoff 17.7 31.2 <	Rushing Attempts	37	33
Yards Gained Rushing 176 164 Yards Lost Rushing 22 38 NET YARDS PASSI NG 166 195 Completions-Attempts-Int 13-16-0 10-23-3 Average Per Attempt 10.4 8.5 Average Per Completion 12.8 19.5 Passing Touchdowns 3 1 TOTAL OFFENSE YARDS 320 321 Total offense plays 53 56 Average Gain Per Play 6.0 5.7 Fumbles: Number-Lost 0-0 2-1 Penalties: Number-Yards 4-30 2-23 PUNTS-YARDS 5-153 4-126 Average Yards Per Punt 30.6 31.5 Net Yards Per Punt 22.6 28.2 Inside 20 2 1 50+ Yards 0 0 0 Touchbacks 1 0 1 Fair catch 0 1 1 KICKOFFS-YARDS 6-245 5-236 Average Par Kickoff 17.7 31.2 Touchbacks 0 1 1 <td>Average Per Rush</td> <td>4.2</td> <td></td>	Average Per Rush	4.2	
Yards Lost Rushing 22 38 NET YARDS PASSI NG 166 195 Completions-Attempts-Int 13-16-0 10-23-3 Average Per Attempt 10.4 8.5 Average Per Completion 12.8 19.5 Passing Touchdowns 3 1 TOTAL OFFENSE YARDS 320 321 Total offense plays 53 56 Average Gain Per Play 6.0 5.7 Fumbles: Number-Lost 0-0 2-1 Penalties: Number-Yards 4-30 2-23 PUNTS-YARDS 5-153 4-126 Average Yards Per Punt 30.6 31.5 Net Yards Per Punt 20.6 28.2 Inside 20 2 1 50+ Yards 0 0 Touchbacks 1 0 Fair catch 0 1 KICKOFFS-YARDS 6-245 5-236 Average Yards Per Kickoff 17.7 31.2 Touchbacks 0 0 0	•		
NET YARDS PASSING 166 195 Completions-Attempts-Int 13-16-0 10-23-3 Average Per Attempt 10.4 8.5 Average Per Completion 12.8 19.5 Passing Touchdowns 3 1 TOTAL OFFENSE YARDS 320 321 Total offense plays 53 56 Average Gain Per Play 6.0 5.7 Fumbles: Number-Lost 0-0 2-1 Penalties: Number-Yards 4-30 2-23 PUNTS-YARDS 5-153 4-126 Average Yards Per Punt 30.6 31.5 Net Yards Per Punt 22.6 28.2 Inside 20 2 1 50+ Yards 0 0 Touchbacks 1 0 Fair catch 0 1 KICKOFFS-YARDS 6-245 5-236 Average Yards Per Kickoff 17.7 31.2 Touchbacks 0 0 1 Fair Catch Yards 0 0 0			
Completions-Attempts-Int 13-16-0 10-23-3 Average Per Attempt 10.4 8.5 Average Per Completion 12.8 19.5 Passing Touchdowns 3 1 TOTAL OFFENSE YARDS 320 321 Total offense plays 53 56 Average Gain Per Play 6.0 5.7 Fumbles: Number-Lost 0-0 2-1 Penalties: Number-Yards 4-30 2-23 PUNTS-YARDS 5-153 4-126 Average Yards Per Punt 30.6 31.5 Net Yards Per Punt 22.6 28.2 Inside 20 2 1 50+ Yards 0 0 Touchbacks 1 0 Fair catch 0 1 KICKOFFS-YARDS 6-245 5-236 Average Park Ekkoff 17.7 31.2 Touchbacks 0 1 Fair Catch Yards 0 0 Punt returns: Number-Yards-TD 1-13-0 2-20-0 <td< td=""><td></td><td></td><td></td></td<>			
Average Per Attempt 10.4 8.5 Average Per Completion 12.8 19.5 Passing Touchdowns 3 1 TOTAL OFFENSE YARDS 320 321 Total offense plays 53 56 Average Gain Per Play 6.0 5.7 Fumbles: Number-Lost 0-0 2-1 Penalties: Number-Yards 4-30 2-23 PUNTS-YARDS 5-153 4-126 Average Yards Per Punt 30.6 31.5 Net Yards Per Punt 22.6 28.2 Inside 20 2 1 50+ Yards 0 0 Touchbacks 1 0 Fair catch 0 1 KICKOFFS-YARDS 6-245 5-236 Average Yards Per Kickoff 40.8 47.2 Net Yards Per Kickoff 17.7 31.2 7 Touchbacks 0 1 1 Fair Catch Yards 0 0 0 Punt returns: Number-Yards-TD 2-60-0			
Average Per Completion 12.8 19.5 Passing Touchdowns 3 1 TOTAL OFFENSE YARDS 320 321 Total offense plays 53 56 Average Gain Per Play 6.0 5.7 Fumbles: Number-Lost 0-0 2-1 Penalties: Number-Yards 4-30 2-23 PUNTS-YARDS 5-153 4-126 Average Yards Per Punt 30.6 31.5 Net Yards Per Punt 22.6 2 Inside 20 2 1 50+ Yards 0 0 Touchbacks 1 0 Fair catch 0 1 KICKOFFS-YARDS 6-245 5-236 Average Yards Per Kickoff 17.7 31.2 Touchbacks 0 1 1 Fair Catch Yards 0 0 0 Punt returns: Number-Yads-TD 1-13-0 2-20-0 Average Per Return 13.0 10.0 Kickoff returns: Number-Yds-TD 2-60-0 <t< td=""><td></td><td></td><td></td></t<>			
Passing Touchdowns 3 1 TOTAL OFFENSE YARDS 320 321 Total offense plays 53 56 Average Gain Per Play 6.0 5.7 Fumbles: Number-Lost 0-0 2-1 Penalties: Number-Yards 4-30 2-23 PUNTS-YARDS 5-153 4-126 Average Yards Per Punt 30.6 31.5 Net Yards Per Punt 22.6 28.2 Inside 20 2 1 50+ Yards 0 0 Touchbacks 1 0 Fair catch 0 1 KICKOFFS-YARDS 6-245 5-236 Average Yards Per Kickoff 17.7 31.2 Touchbacks 0 1 0 Fair Catch Yards 0 0 0 Punt returns: Number-Yards-TD 1-13-0 2-20-0 Average Per Return 3.00 34.8 Interceptions: Number-Yds-TD 2-60-0 4-139-1 Average Per Return 3.00 <			
TOTAL OFFENSE YARDS 320 321 Total offense plays 53 56 Average Gain Per Play 6.0 5.7 Fumbles: Number-Lost 0-0 2-1 Penalties: Number-Yards 4-30 2-23 PUNTS-YARDS 5-153 4-126 Average Yards Per Punt 30.6 31.5 Net Yards Per Punt 22.6 28.2 Inside 20 2 1 50+ Yards 0 0 Touchbacks 1 0 Fair Catch 0 1 KICKOFFS-YARDS 6-245 5-236 Average Yards Per Kickoff 17.7 31.2 Touchbacks 0 1 0 Fair Catch Yards 0 0 0 Punt returns: Number-Yards-TD 1-13-0 2-20-0 Average Per Return 30.0 34.8 Interceptions: Number-Yds-TD 2-60-0 4-139-1 Average Per Return 30.0 34.8 Interceptions: Number-Yds-TD 3-6			
Total offense plays 53 56 Average Gain Per Play 6.0 5.7 Fumbles: Number-Lost 0-0 2-1 Penalties: Number-Yards 4-30 2-23 PUNTS-YARDS 5-153 4-126 Average Yards Per Punt 30.6 31.5 Net Yards Per Punt 22.6 28.2 Inside 20 2 1 50+ Yards 0 0 Touchbacks 1 0 Fair catch 0 1 KICKOFFS-YARDS 6-245 5-236 Average Yards Per Kickoff 17.7 31.2 Touchbacks 0 1 KICKOFFS-YARDS 6-245 5-236 Average Yards Per Kickoff 17.7 31.2 Touchbacks 0 1 Fair Catch Yards 0 0 Punt returns: Number-Yards-TD 1-13-0 2-20-0 Average Per Return 30.0 34.8 Interceptions: Number-Yds-TD 2-60-0 4-139-1 Average Per Return 30.0 34.8 Interceptions: Number			-
Average Gain Per Play 6.0 5.7 Fumbles: Number-Lost 0-0 2-1 Penalties: Number-Yards 4-30 2-23 PUNTS-YARDS 5-153 4-126 Average Yards Per Punt 30.6 31.5 Net Yards Per Punt 22.6 28.2 Inside 20 2 1 50+ Yards 0 0 Touchbacks 1 0 Fair catch 0 1 KICKOFFS-YARDS 6-245 5-236 Average Yards Per Kickoff 40.8 47.2 Net Yards Per Kickoff 17.7 31.2 Touchbacks 0 1 1 Fair Catch Yards 0 0 0 Punt returns: Number-Yards-TD 1-13-0 2-20-0 Average Per Return 13.0 10.0 Kickoff returns: Number-Yds-TD 2-60-0 4-139-1 Average Per Return 30.0 34.8 Interceptions: Number-Yds-TD 3-36-1 0-0-0 Miscellaneous Yards			
Fumbles: Number-Lost 0-0 2-1 Penalties: Number-Yards 4-30 2-23 PUNTS-YARDS 5-153 4-126 Average Yards Per Punt 30.6 31.5 Net Yards Per Punt 22.6 28.2 Inside 20 2 1 50+ Yards 0 0 Touchbacks 1 0 Fair catch 0 1 KICKOFFS-YARDS 6-245 5-236 Average Yards Per Kickoff 40.8 47.2 Net Yards Per Kickoff 40.8 47.2 Net Yards Per Kickoff 17.7 31.2 Touchbacks 0 1 Fair Catch Yards 0 0 Punt returns: Number-Yards-TD 1-13-0 2-20-0 Average Per Return 13.0 10.0 Kickoff returns: Number-Yds-TD 2-60-0 4-139-1 Average Per Return 30.0 34.8 Interceptions: Number-Yds-TD 3-36-1 0-0-0 Fumble Returns: Number-Yds-TD 1-8-0			
Penalties: Number-Yards 4-30 2-23 PUNTS-YARDS 5-153 4-126 Average Yards Per Punt 30.6 31.5 Net Yards Per Punt 22.6 28.2 Inside 20 2 1 50+ Yards 0 0 Touchbacks 1 0 Fair catch 0 1 KICKOFFS-YARDS 6-245 5-236 Average Yards Per Kickoff 40.8 47.2 Net Yards Per Kickoff 17.7 31.2 Touchbacks 0 1 Fair Catch Yards 0 0 Punt returns: Number-Yards-TD 1-13-0 2-20-0 Average Per Return 30.0 34.8 Interceptions: Number-Yds-TD 2-60-0 4-139-1 Average Per Return 30.0 34.8 Interceptions: Number-Yds-TD 3-61 0-00 Fumble Returns: Number-Yds-TD 3-63-1 0-00 Miscellaneous Yards 0 0 0 Possession Time 26:30			
PUNTS-YARDS 5-153 4-126 Average Yards Per Punt 30.6 31.5 Net Yards Per Punt 22.6 28.2 Inside 20 2 1 50+ Yards 0 0 Touchbacks 1 0 Fair catch 0 1 KICKOFFS-YARDS 6-245 5-236 Average Yards Per Kickoff 17.7 31.2 Touchbacks 0 1 Fair Catch Yards Per Kickoff 17.7 31.2 Touchbacks 0 1 Fair Catch Yards 0 1 Fair Catch Yards 0 0 Punt returns: Number-Yards-TD 1-13-0 2-20-0 Average Per Return 30.0 34.8 Interceptions: Number-Yds-TD 2-60-0 4-139-1 Average Per Return 30.0 34.8 Interceptions: Number-Yds-TD 3-36-1 0-00 Fumble Returns: Number-Yds-TD 1-8-0 0-00 Miscellaneous Yards 0 0 0<			
Average Yards Per Punt 30.6 31.5 Net Yards Per Punt 22.6 28.2 Inside 20 2 1 50+ Yards 0 0 Touchbacks 1 0 Fair catch 0 1 KICKOFFS-YARDS 6-245 5-236 Average Yards Per Kickoff 40.8 47.2 Net Yards Per Kickoff 17.7 31.2 Touchbacks 0 1 Fair Catch Yards 0 0 Punt returns: Number-Yards-TD 1-13-0 2-20-0 Average Per Return 13.0 10.0 Kickoff returns: Number-Yds-TD 2-60-0 4-139-1 Average Per Return 30.0 34.8 Interceptions: Number-Yds-TD 3-36-1 0-0-0 Fumble Returns: Number-Yds-TD 1-8-0 0-0-0 Miscellaneous Yards 0 0 0 Possession Time 26:30 21:30 1st Quarter 1st Quarter 7:37 4:23 3rd Quarter 4:17 7:43 4th Quarter 5:24 6:36			
Net Yards Per Punt 22.6 28.2 Inside 20 2 1 50+ Yards 0 0 Touchbacks 1 0 Fair catch 0 1 KICKOFFS-YARDS 6-245 5-236 Average Yards Per Kickoff 40.8 47.2 Net Yards Per Kickoff 17.7 31.2 Touchbacks 0 1 Fair Catch Yards Per Kickoff 17.7 31.2 Touchbacks 0 0 Put returns: Number-Yards-TD 1-13-0 2-20-0 Average Per Return 13.0 10.0 Kickoff returns: Number-Yds-TD 2-60-0 4-139-1 Average Per Return 30.0 34.8 Interceptions: Number-Yds-TD 3-36-1 0-0-0 Fumble Returns: Number-Yds-TD 1-8-0 0-0-0 Miscellaneous Yards 0 0 0 Possession Time 26:30 21:30 1st Quarter 9:12 2:48 2nd Quarter 7:37 4:23			
Inside 20 2 1 50+ Yards 0 0 Touchbacks 1 0 Fair catch 0 1 KICKOFFS-YARDS 6-245 5-236 Average Yards Per Kickoff 40.8 47.2 Net Yards Per Kickoff 17.7 31.2 Touchbacks 0 1 Fair Catch Yards 0 0 Punt returns: Number-Yards-TD 1-13-0 2-20-0 Average Per Return 13.0 10.0 Kickoff returns: Number-Yds-TD 2-60-0 4-139-1 Average Per Return 30.0 34.8 Interceptions: Number-Yds-TD 3-36-1 0-00 Fumble Returns: Number-Yds-TD 1-8-0 0-00 Miscellaneous Yards 0 0 Possession Time 26:30 21:30 1st Quarter 7:37 4:23 3rd Quarter 4:17 7:43 4th Quarter 5:24 6:36 Third-Down Conversions 1 of 2 3 of 12 Fourth-Down Conversions 1 of 2 3 of 4			
50+ Yards 0 0 Touchbacks 1 0 Fair catch 0 1 KICKOFFS-YARDS 6-245 5-236 Average Yards Per Kickoff 40.8 47.2 Net Yards Per Kickoff 17.7 31.2 Touchbacks 0 1 Fair Catch Yards 0 0 Punt returns: Number-Yards-TD 1-13-0 2-20-0 Average Per Return 13.0 10.0 Kickoff returns: Number-Yds-TD 2-60-0 4-139-1 Average Per Return 30.0 34.8 Interceptions: Number-Yds-TD 3-36-1 0-00 Fumble Returns: Number-Yds-TD 1-8-0 0-00 Fumble Returns: Number-Yds-TD 1-8-0 0 Possession Time 26:30 21:30 1st Quarter 7:37 4:23 3rd Quarter 7:37 4:23 3rd Quarter 5:24 6:36 Third-Down Conversions 1 of 2 3 of 12 Fourth-Down Conversions 1 of 2<			
Touchbacks 1 0 Fair catch 0 1 KICKOFFS-YARDS 6-245 5-236 Average Yards Per Kickoff 40.8 47.2 Net Yards Per Kickoff 17.7 31.2 Touchbacks 0 1 Fair Catch Yards 0 0 Punt returns: Number-Yards-TD 1-13-0 2-20-0 Average Per Return 13.0 10.0 Kickoff returns: Number-Yds-TD 2-60-0 4-139-1 Average Per Return 30.0 34.8 Interceptions: Number-Yds-TD 3-36-1 0-0-0 Fumble Returns: Number-Yds-TD 1-8-0 0-0-0 Miscellaneous Yards 0 0 0 Possession Time 26:30 21:30 1st Quarter 7:37 4:23 3rd Quarter 7:37 4:23 3rd Quarter 3:12 6:36 Third-Down Conversions 5 of 12 3 of 12 5 12 Fourth-Down Conversions 1 of 2 3 of 4 3:3 3:5			
Fair catch 0 1 KICKOFFS-YARDS 6-245 5-236 Average Yards Per Kickoff 40.8 47.2 Net Yards Per Kickoff 17.7 31.2 Touchbacks 0 1 Fair Catch Yards 0 0 Punt returns: Number-Yards-TD 1-13-0 2-20-0 Average Per Return 13.0 10.0 Kickoff returns: Number-Yds-TD 2-60-0 4-139-1 Average Per Return 30.0 34.8 Interceptions: Number-Yds-TD 3-36-1 0-0-0 Fumble Returns: Number-Yds-TD 1-8-0 0-0-0 Miscellaneous Yards 0 0 Possession Time 26:30 21:30 1st Quarter 7:37 4:23 3rd Quarter 4:17 7:43 4th Quarter 5:24 6:36 Third-Down Conversions 5 of 12 3 of 12 Fourth-Down Conversions 1 of 2 3 of 4 Red-Zone Scores-Chances 3-3 3-5 Touchdowns 3-3 3-5 Field goals 0-3 0			
KICKOFFS-YARDS 6-245 5-236 Average Yards Per Kickoff 40.8 47.2 Net Yards Per Kickoff 17.7 31.2 Touchbacks 0 1 Fair Catch Yards 0 0 Punt returns: Number-Yards-TD 1-13-0 2-20-0 Average Per Return 13.0 10.0 Kickoff returns: Number-Yds-TD 2-60-0 4-139-1 Average Per Return 30.0 34.8 Interceptions: Number-Yds-TD 3-36-1 0-00 Fumble Returns: Number-Yds-TD 1-8-0 0-00 Fumble Returns: Number-Yds-TD 1-8-0 0 Miscellaneous Yards 0 0 Possession Time 26:30 21:30 1st Quarter 7:37 4:23 3rd Quarter 4:17 7:43 4th Quarter 5:24 6:36 Third-Down Conversions 5 of 12 3 of 12 Fourth-Down Conversions 1 of 2 3 of 4 Red-Zone Scores-Chances 3-3 3-5 Touchdowns 3-3 3-5 Field goals <td< td=""><td></td><td></td><td></td></td<>			
Average Yards Per Kickoff 40.8 47.2 Net Yards Per Kickoff 17.7 31.2 Touchbacks 0 1 Fair Catch Yards 0 0 Punt returns: Number-Yards-TD 1-13-0 2-20-0 Average Per Return 13.0 10.0 Kickoff returns: Number-Yds-TD 2-60-0 4-139-1 Average Per Return 30.0 34.8 Interceptions: Number-Yds-TD 3-36-1 0-00 Fumble Returns: Number-Yds-TD 1-8-0 0-00 Miscellaneous Yards 0 0 Possession Time 26:30 21:30 1st Quarter 7:37 4:23 3rd Quarter 4:17 7:43 4th Quarter 5:24 6:36 Third-Down Conversions 5 of 12 3 of 12 Fourth-Down Conversions 1 of 2 3 of 4 Red-Zone Scores-Chances 3-3 3-5 Touchdowns 3-3 3-5 Field goals 0-3 0-5 Sacks By: Number-Yards 4-30 1-12 PAT Kicks 4-5			•
Net Yards Per Kickoff 17.7 31.2 Touchbacks 0 1 Fair Catch Yards 0 0 Punt returns: Number-Yards-TD 1-13-0 2-20-0 Average Per Return 13.0 10.0 Kickoff returns: Number-Yds-TD 2-60-0 4-139-1 Average Per Return 30.0 34.8 Interceptions: Number-Yds-TD 3-36-1 0-0-0 Fumble Returns: Number-Yds-TD 1-8-0 0-0-0 Miscellaneous Yards 0 0 Possession Time 26:30 21:30 1st Quarter 9:12 2:48 2nd Quarter 4:17 7:43 4th Quarter 5:24 6:36 Third-Down Conversions 1 of 2 3 of 12 Fourth-Down Conversions 1 of 2 3 of 4 Red-Zone Scores-Chances 3-3 3-5 Touchdowns 3-3 3-5 Field goals 0-3 0-5 Sacks By: Number-Yards 4-30 1-12 PAT Kicks <t< td=""><td></td><td></td><td></td></t<>			
Touchbacks 0 1 Fair Catch Yards 0 0 Punt returns: Number-Yards-TD 1-13-0 2-20-0 Average Per Return 13.0 10.0 Kickoff returns: Number-Yds-TD 2-60-0 4-139-1 Average Per Return 30.0 34.8 Interceptions: Number-Yds-TD 3-36-1 0-0-0 Fumble Returns: Number-Yds-TD 1-8-0 0-0-0 Miscellaneous Yards 0 0 Possession Time 26:30 21:30 1st Quarter 9:12 2:48 2nd Quarter 7:37 4:23 3rd Quarter 4:17 7:43 4th Quarter 5:24 6:36 Third-Down Conversions 1 of 2 3 of 12 Fourth-Down Conversions 1 of 2 3 of 4 Red-Zone Scores-Chances 3-3 3-5 Touchdowns 3-3 3-5 Field goals 0-3 0-5 Sacks By: Number-Yards 4-30 1-12 PAT Kicks 4-5 3-4 Field Goals 0-0 0-0			
Fair Catch Yards 0 0 Punt returns: Number-Yards-TD 1-13-0 2-20-0 Average Per Return 13.0 10.0 Kickoff returns: Number-Yds-TD 2-60-0 4-139-1 Average Per Return 30.0 34.8 Interceptions: Number-Yds-TD 3-36-1 0-0-0 Fumble Returns: Number-Yds-TD 1-8-0 0-0-0 Miscellaneous Yards 0 0 Possession Time 26:30 21:30 1st Quarter 9:12 2:48 2nd Quarter 7:37 4:23 3rd Quarter 4:17 7:43 4th Quarter 5:24 6:36 Third-Down Conversions 1 of 2 3 of 12 Fourth-Down Conversions 1 of 2 3 of 4 Red-Zone Scores-Chances 3-3 3-5 Touchdowns 3-3 3-5 Field goals 0-3 0-5 Sacks By: Number-Yards 4-30 1-12 PAT Kicks 4-5 3-4 Field Goals 0-0 0-0			
Punt returns: Number-Yards-TD 1-13-0 2-20-0 Average Per Return 13.0 10.0 Kickoff returns: Number-Yds-TD 2-60-0 4-139-1 Average Per Return 30.0 34.8 Interceptions: Number-Yds-TD 3-36-1 0-0-0 Fumble Returns: Number-Yds-TD 1-8-0 0-0-0 Fumble Returns: Number-Yds-TD 1-8-0 0 Possession Time 26:30 21:30 1st Quarter 9:12 2:48 2nd Quarter 7:37 4:23 3rd Quarter 4:17 7:43 4th Quarter 5:24 6:36 Third-Down Conversions 5 of 12 3 of 12 Fourth-Down Conversions 1 of 2 3 of 4 Red-Zone Scores-Chances 3-3 3-5 Touchdowns 3-3 3-5 Field goals 0-3 0-5 Sacks By: Number-Yards 4-30 1-12 PAT Kicks 4-5 3-4 Field Goals 0-0 0-0			-
Average Per Return 13.0 10.0 Kickoff returns: Number-Yds-TD 2-60-0 4-139-1 Average Per Return 30.0 34.8 Interceptions: Number-Yds-TD 3-36-1 0-0-0 Fumble Returns: Number-Yds-TD 1-8-0 0-0-0 Miscellaneous Yards 0 0 Possession Time 26:30 21:30 1st Quarter 9:12 2:48 2nd Quarter 7:37 4:23 3rd Quarter 4:17 7:43 4th Quarter 5:24 6:36 Third-Down Conversions 5 of 12 3 of 12 Fourth-Down Conversions 1 of 2 3 of 4 Red-Zone Scores-Chances 3-3 3-5 Touchdowns 3-3 3-5 Field goals 0-3 0-5 Sacks By: Number-Yards 4-30 1-12 PAT Kicks 4-5 3-4 Field Goals 0-0 0-0			
Kickoff returns: Number-Yds-TD 2-60-0 4-139-1 Average Per Return 30.0 34.8 Interceptions: Number-Yds-TD 3-36-1 0-0-0 Fumble Returns: Number-Yds-TD 1-8-0 0-0-0 Miscellaneous Yards 0 0 Possession Time 26:30 21:30 1st Quarter 9:12 2:48 2nd Quarter 7:37 4:23 3rd Quarter 4:17 7:43 4th Quarter 5:24 6:36 Third-Down Conversions 5 of 12 3 of 12 Fourth-Down Conversions 1 of 2 3 of 4 Red-Zone Scores-Chances 3-3 3-5 Touchdowns 3-3 3-5 Field goals 0-3 0-5 Sacks By: Number-Yards 4-30 1-12 PAT Kicks 4-5 3-4 Field Goals 0-0 0-0			
Average Per Return 30.0 34.8 Interceptions: Number-Yds-TD 3-36-1 0-0-0 Fumble Returns: Number-Yds-TD 1-8-0 0-0-0 Miscellaneous Yards 0 0 Possession Time 26:30 21:30 1st Quarter 9:12 2:48 2nd Quarter 7:37 4:23 3rd Quarter 4:17 7:43 4th Quarter 5:24 6:36 Third-Down Conversions 5 of 12 3 of 12 Fourth-Down Conversions 1 of 2 3 of 4 Red-Zone Scores-Chances 3-3 3-5 Touchdowns 3-3 3-5 Field goals 0-3 0-5 Sacks By: Number-Yards 4-30 1-12 PAT Kicks 4-5 3-4 Field Goals 0-0 0-0			
Interceptions: Number-Yds-TD 3-36-1 0-0-0 Fumble Returns: Number-Yds-TD 1-8-0 0-00 Miscellaneous Yards 0 0 Possession Time 26:30 21:30 1st Quarter 9:12 2:48 2nd Quarter 7:37 4:23 3rd Quarter 4:17 7:43 4th Quarter 5:24 6:36 Third-Down Conversions 5 of 12 3 of 12 Fourth-Down Conversions 1 of 2 3 of 4 Red-Zone Scores-Chances 3-3 3-5 Tield goals 0-3 0-5 Sacks By: Number-Yards 4-30 1-12 PAT Kicks 4-5 3-4 Field Goals 0-0 0-0			
Fumble Returns: Number-Yds-TD 1-8-0 0-0-0 Miscellaneous Yards 0 0 Possession Time 26:30 21:30 1st Quarter 9:12 2:48 2nd Quarter 7:37 4:23 3rd Quarter 4:17 7:43 4th Quarter 5:24 6:36 Third-Down Conversions 5 of 12 3 of 12 Fourth-Down Conversions 1 of 2 3 of 4 Red-Zone Scores-Chances 3-3 3-5 Touchdowns 3-3 3-5 Field goals 0-3 0-5 Sacks By: Number-Yards 4-30 1-12 PAT Kicks 4-5 3-4 Field Goals 0-0 0-0			
Miscellaneous Yards 0 0 Possession Time 26:30 21:30 1st Quarter 9:12 2:48 2nd Quarter 7:37 4:23 3rd Quarter 4:17 7:43 4th Quarter 5:24 6:36 Third-Down Conversions 5 of 12 3 of 12 Fourth-Down Conversions 1 of 2 3 of 4 Red-Zone Scores-Chances 3-3 3-5 Touchdowns 3-3 3-5 Field goals 0-3 0-5 Sacks By: Number-Yards 4-30 1-12 PAT Kicks 4-5 3-4 Field Goals 0-0 0-0			
Possession Time 26:30 21:30 1st Quarter 9:12 2:48 2nd Quarter 7:37 4:23 3rd Quarter 4:17 7:43 4th Quarter 5:24 6:36 Third-Down Conversions 5 of 12 3 of 12 Fourth-Down Conversions 1 of 2 3 of 4 Red-Zone Scores-Chances 3-3 3-5 Touchdowns 3-3 3-5 Field goals 0-3 0-5 Sacks By: Number-Yards 4-30 1-12 PAT Kicks 4-5 3-4 Field Goals 0-0 0-0			
1st Quarter 9:12 2:48 2nd Quarter 7:37 4:23 3rd Quarter 4:17 7:43 4th Quarter 5:24 6:36 Third-Down Conversions 5 of 12 3 of 12 Fourth-Down Conversions 1 of 2 3 of 4 Red-Zone Scores-Chances 3-3 3-5 Touchdowns 3-3 3-5 Field goals 0-3 0-5 Sacks By: Number-Yards 4-30 1-12 PAT Kicks 4-5 3-4 Field Goals 0-0 0-0			
2nd Quarter 7:37 4:23 3rd Quarter 4:17 7:43 4th Quarter 5:24 6:36 Third-Down Conversions 5 of 12 3 of 12 Fourth-Down Conversions 1 of 2 3 of 4 Red-Zone Scores-Chances 3-3 3-5 Touchdowns 3-3 3-5 Field goals 0-3 0-5 Sacks By: Number-Yards 4-30 1-12 PAT Kicks 4-5 3-4 Field Goals 0-0 0-0			
3rd Quarter 4:17 7:43 4th Quarter 5:24 6:36 Third-Down Conversions 5 of 12 3 of 12 Fourth-Down Conversions 1 of 2 3 of 4 Red-Zone Scores-Chances 3-3 3-5 Touchdowns 3-3 3-5 Field goals 0-3 0-5 Sacks By: Number-Yards 4-30 1-12 PAT Kicks 4-5 3-4 Field Goals 0-0 0-0			
4th Quarter5:246:36Third-Down Conversions5 of 123 of 12Fourth-Down Conversions1 of 23 of 4Red-Zone Scores-Chances3-33-5Touchdowns3-33-5Field goals0-30-5Sacks By: Number-Yards4-301-12PAT Kicks4-53-4Field Goals0-00-0			
Third-Down Conversions5 of 123 of 12Fourth-Down Conversions1 of 23 of 4Red-Zone Scores-Chances3-33-5Touchdowns3-33-5Field goals0-30-5Sacks By: Number-Yards4-301-12PAT Kicks4-53-4Field Goals0-00-0			
Fourth-Down Conversions1 of 23 of 4Red-Zone Scores-Chances3-33-5Touchdowns3-33-5Field goals0-30-5Sacks By: Number-Yards4-301-12PAT Kicks4-53-4Field Goals0-00-0			
Red-Zone Scores-Chances3-33-5Touchdowns3-33-5Field goals0-30-5Sacks By: Number-Yards4-301-12PAT Kicks4-53-4Field Goals0-00-0	Fourth-Down Conversions		3 of 4
Field goals 0-3 0-5 Sacks By: Number-Yards 4-30 1-12 PAT Kicks 4-5 3-4 Field Goals 0-0 0-0			
Field goals 0-3 0-5 Sacks By: Number-Yards 4-30 1-12 PAT Kicks 4-5 3-4 Field Goals 0-0 0-0	Touchdowns	3-3	3-5
Sacks By: Number-Yards4-301-12PAT Kicks4-53-4Field Goals0-00-0	Field goals		
PAT Kicks 4-5 3-4 Field Goals 0-0 0-0			
Points off turnovers 14 0	Field Goals	0-0	0-0
	Points off turnovers	14	0



Individual Statistics (Final) TSSAA Blue Cross Bowl Friendship Christian vs Nashville Christian (Dec. 1, 2022 at Chattanooga, Tenn.)

Nashville Christian



Friendship Christian

Rushing Weekly, Garrett <u>Wolcott, Tyson</u> Totals	No. Gain Loss Net TD Lg Avg 17 113 19 94 0 25 5.5 20 63 3 60 1 9 3.0 37 176 22 154 1 25 4.2	RushingNo. Gain LossNetTDLgAvgCarden, Cameron14723690224.9Curtis, Jared126230320352.7Warmbrod, James22102111910.5Haywood, Brock2505042.5Holt, Bryson345-114-0.3Totals33164381262353.8
Passing Weekly, Garrett Totals	C-A-IYdsTDLongSack13-16-0166356113-16-01663561	PassingC-A-IYdsTDLongSackCurtis, Jared10-21-31951424TEAM0-2-00000Totals10-23-31951424
Receiving Montgomery, B. Eakes, Chase Anthony, C. <u>Wolcott, Tyson</u> Totals	No.YardsTDLong711135625104727082-30313166356	ReceivingNo.YardsTDLongWarmbrod, James483135Smith, Donovan368042Satterfield, J.241027Carden, Cameron1303Totals10195142
<u>Punting</u> Williams, L. <u>TEAM</u> Totals	No.YdsAvgLongIn20TB414135.2402111212.01200515330.64021	PuntingNo.YdsAvgLongIn20TBEllis, Jacob412631.54210Totals412631.54210
Returns Anthony, C. Smiley, Tyler Nelson, Reagan Barton, C. Totals	Punt Kickoff Intercept No Yds Lg No Yds Lg No Yds Lg 1 13 13 0 0 0 0 0 0 0 0 0 0 0 1 52 52 2 35 35 0 0 0 1 8 8 0 0 0 0 0 0 0 0 1 1 1 1 1 13 13 2 60 52 3 36 35	ReturnsNoYdsLgNoYdsLgNoYdsLgRobbins, J.11212000000Smith, Donovan18811313000Holt, Bryson0000195000Warmbrod, James22012413995000
<u>Field goals</u> <u>Kickoffs</u> Williams, L.	QtrTimeDistResultNo.YardsAvgTBOB624540.800	Field goalsQtrTimeDistResultKickoffsNo.YardsAvgTBOBMartin, Wyatt523647.212
<u>All-purpose</u> Montgomery, B. Weekly, Garrett Smiley, Tyler Wolcott, Tyson	RunRcvKRPRIRTotal01110001119400009400520358760-300057	All-purposeRunRcvKRPRIRTotalWarmbrod, James21839500199Smith, Donovan068138089Carden, Cameron6930072Satterfield, J.04100041

FUMBLES: Friendship Christian-None. Nashville Christian-Curtis, Jared 1-0; Holt, Bryson 1-1.



Defensive Statistics (Final) TSSAA Blue Cross Bowl Friendship Christian vs Nashville Christian (Dec. 1, 2022 at Chattanooga, Tenn.)



# Friendship Christia	Solo	Ast	Total	Sacks-Yds	TFL-Yds	FF	FR-Yds	Int-Yds	BrUp	Blks	QBH
1 Eakes, Chase	4	3	5.5	-	-	-	1-8	-	2	-	-
55 Weatherford, A.	4	3	5.5	-	-	-	-	-	-	-	-
5 Wolcott, Tyson	4	2	5.0	1.0-8	1.5-9	-	-	-	-	1	1
8 Weekly, Garrett	3	3	4.5	-	-	-	-	-	-	-	-
63 Barton, C.	2	5	4.5	-	2.0-15	-	-	1-1	-	-	-
44 de Araujo Jorge	4	0	4.0	2.0-20	3.0-24	1	-	-	-	-	-
50 Lively, Devin	2	2	3.0	1.0-2	2.5-4	1	-	-	-	-	1
6 Montgomery, B.	2	0	2.0	-	-	-	-	-	-	-	-
2 Smiley, Tyler	1	2	2.0	-	-	-	-	2-35	-	-	-
54 Carman, Cason	1	2	2.0	-	-	-	-	-	1	-	-
22 Caron, Aiden	1	0	1.0	-	-	-	-	-	-	-	-
3 Anthony, C.	1	0	1.0	-	-	-	-	-	-	-	-
26 Thompson, Will	1	0	1.0	-	-	-	-	-	-	-	-
21 Pruneau, Sammy	0	1	0.5	-	-	-	-	-	-	-	-
51 Davenport, D.	0	1	0.5	-	-	-	-	-	-	-	-
4 Stringer, B.	0	1	0.5	-	-	-	-	-	-	-	-
53 Powers, Reid	0	1	0.5	-	-	-	-	-	-	-	-
Totals	30	26	43.0	4.0-30	9.0-52	2	1-8	3-36	3	1	2
<u># Nashville Christian</u>	Solo	Ast		Sacks-Yds	TFL-Yds	FF	FR-Yds	Int-Yds	BrUp	Blks	QBH
54 Woodard, Peyton	9	0	9.0	-	1.0-1	-	-	-	-	-	-
24 Carden, Cameron	6	3	7.5	-	1.0-1	-	-	-	-	-	-
45 Potts, Jaden	6	2	7.0	1.0-12	2.5-18	-	-	-	-	-	-
7 Warmbrod, James	5	1	5.5	-	-	-	-	-	1	1	-
10 Robbins, J.	3	5	5.5	-	0.5-1	-	-	-	1	-	-
66 Bradley, Kevin	3	0	3.0	-	-	-	-	-	-	-	-
3 Tole, Braylon	3	0	3.0	-	-	_	-	-	1	-	-
	Ũ	0	0.0								
67 Santas, Vasili	2	0	2.0	-	-	-	-	-	-	-	-
67 Santas, Vasili 2 Curtis, Jared		-		-	-	-	-	-	-	-	-
	2	0	2.0	-	- - 1.0-6	-	- -	-	-	- - 1	
2 Curtis, Jared	2 1	0	2.0 1.0		- - 1.0-6 -	-		- - -	-	- - 1 -	-
2 Curtis, Jared 21 Holt, Bryson	2 1 1	0 0 0	2.0 1.0 1.0		- - 1.0-6 - -	-		- - - -	-	- - 1 -	-
 Curtis, Jared Holt, Bryson Smith, Donovan 	2 1 1 1	0 0 0 0	2.0 1.0 1.0 1.0		- - 1.0-6 - -	-	-		-	- - 1 - -	
 Curtis, Jared Holt, Bryson Smith, Donovan Haywood, Brock 	2 1 1 1 1	0 0 0 0 0	2.0 1.0 1.0 1.0 1.0	-	- - 1.0-6 - - -	-			-	- 1 - - -	
 Curtis, Jared Holt, Bryson Smith, Donovan Haywood, Brock Otero, Blair 	2 1 1 1 1 0	0 0 0 0 0 0	2.0 1.0 1.0 1.0 1.0 0.5	-	- - 1.0-6 - - - -	-		- - - - - - - - -	-	- - 1 - - - - - 2	



Drive Chart (By Team) (Final) TSSAA Blue Cross Bowl Friendship Christian vs Nashville Christian (Dec. 1, 2022 at Chattanooga, Tenn.)



			Drive S [.]	tarted		Drive	e Ended	Consum	ned
Team	Qtr	Spot	Time	Obtained	Spot	Time	How lost	PI - Yds	TOP
FCS	1st	F35	12:00	Kickoff	N25	06:07	Downs	9 - 40	5:53
FCS		F44	05:08	Punt	NOO	05:00	*TOUCHDOWN	1 - 56	0:08
FCS		F35	04:48	Kickoff	F41	03:19	Punt	3 - 6	1:29
FCS		N21	03:09	Interception	NOO	01:27	*TOUCHDOWN	4 - 21	1:42.
FCS	2nd	F35	10:04	Punt	F19	07:49	Punt	3 - (16)	2:15
FCS		N42	06:52	Kickoff	NOO	05:24	*TOUCHDOWN	4 - 42	1:28.
FCS		F16	03:38	Punt	N49	00:00	End of half	7 - 35	3:38
FCS	3rd	F20	09:29	Kickoff	NOO	06:55	*TOUCHDOWN	6 - 80	2:34.
FCS		NOO	05:49	Interception	NOO	05:49	*TOUCHDOWN	0 - 0	0:00
FCS		N40	03:25	Punt	N38	01:44	Punt	3 - 2	1:41
FCS	4th	F44	10:49	Kickoff	N35	07:02	Punt	7 - 21	3:47
FCS		F14	02:54	Fumble	F37	01:34	Punt	5 - 23	1:20
FCS		F01	00:12	Interception	F01	00:00	End of half	1 - 0	0:12

	1st	2nd	3rd	4th	1st	2nd	
Friendship Christian	Qtr	Qtr	Qtr	Qtr	Half	Half	Total
Time of possession	09:12	07:37	04:17	05:24	16:49	09:41	26:30
3rd down conversions	1-4	2-3	1-2	1-3	3-7	2-5	5-12
Average field position	F48	F36	F40	F19	F43	F27	F36
4th down conversions	1-2	0-0	0-0	0-0	1-2	0-0	1-2

			Drive S	Started		Driv	e Ended	Consum	ned
Team	Qtr	Spot	Time	Obtained	Spot	Time	How lost	PI - Yds	TOP
NCS	1st	N25	06:07	Downs	N27	05:08	Punt	3 - 2	0:59
NCS		FOO	04:48	Kickoff	F00	04:48	*TOUCHDOWN	0 - 0	0:00
NCS		N17	03:19	Punt	N17	03:09	Interception	1 - 0	0:10
NCS		N28	01:27	Kickoff	N44	10:04	Punt	6 - 16	3:23
NCS	2nd	F19	07:49	Punt	F00	07:08	*TOUCHDOWN	2 - 19	0:41 .
NCS		N34	05:24	Kickoff	N42	03:38	Punt	3 - 8	1:46
NCS	3rd	N31	11:55	Kickoff	F00	09:31	*TOUCHDOWN	6 - 69	2:24 .
NCS		N35	06:49	Kickoff	N21	05:49	Interception	3 - (14)	1:00
NCS		N31	05:44	Kickoff	N19	03:25	Punt	3 - (12)	2:19
NCS		N06	01:44	Punt	F00	10:54	*TOUCHDOWN	10 - 94	2:50.
NCS	4th	N20	07:02	Punt	F06	02:54	Fumble	9 - 74	4:08.
NCS		N29	01:34	Punt	FO4	00:12	Interception	10 - 67	1:22.

	1st	2nd	3rd	4th	1st	2nd	
Nashville Christian	Qtr	Qtr	Qtr	Qtr	Half	Half	Total
Time of possession	02:48	04:23	07:43	06:36	07:11	14:19	21:30
3rd down conversions	1-2	0-2	1-4	1-4	1-4	2-8	3-12
Average field position	N42	F43	N25	N24	N47	N25	N36
4th down conversions	0-0	0-0	1-1	2-3	0-0	3-4	3-4



Drive Chart (By Quarter) (Final) TSSAA Blue Cross Bowl Friendship Christian vs Nashville Christian (Dec. 1, 2022 at Chattanooga, Tenn.)



			Drive S	tarted		Driv	e Ended	Consum	ned
Team	Qtr	Spot	Time	Obtained	Spot	Time	How lost	PI - Yds	TOP
FCS	1st	F35	12:00	Kickoff	N25	06:07	Downs	9 - 40	5:53
NCS		N25	06:07	Downs	N27	05:08	Punt	3 - 2	0:59
FCS		F44	05:08	Punt	NOO	05:00	*TOUCHDOWN	1 - 56	0:08
NCS		FOO	04:48	Kickoff	FOO	04:48	*TOUCHDOWN	0 - 0	0:00
FCS		F35	04:48	Kickoff	F41	03:19	Punt	3 - 6	1:29
NCS		N17	03:19	Punt	N17	03:09	Interception	1 - 0	0:10
FCS		N21	03:09	Interception	N00	01:27	*TOUCHDOWN	4 - 21	1:42.
NCS		N28	01:27	Kickoff	N44	10:04	Punt	6 - 16	3:23
FCS	2nd	F35	10:04	Punt	F19	07:49	Punt	3 - (16)	2:15
NCS		F19	07:49	Punt	FOO	07:08	*TOUCHDOWN	2 - 19	0:41.
FCS		N42	06:52	Kickoff	N00	05:24	*TOUCHDOWN	4 - 42	1:28.
NCS		N34	05:24	Kickoff	N42	03:38	Punt	3 - 8	1:46
FCS		F16	03:38	Punt	N49	00:00	End of half	7 - 35	3:38
NCS	3rd	N31	11:55	Kickoff	FOO	09:31	*TOUCHDOWN	6 - 69	2:24.
FCS		F20	09:29	Kickoff	NOO	06:55	*TOUCHDOWN	6 - 80	2:34 .
NCS		N35	06:49	Kickoff	N21	05:49	Interception	3 - (14)	1:00
FCS		NOO	05:49	Interception	NOO	05:49	*TOUCHDOWN	0 - 0	0:00
NCS		N31	05:44	Kickoff	N19	03:25	Punt	3 - (12)	2:19
FCS		N40	03:25	Punt	N38	01:44	Punt	3 - 2	1:41
NCS		N06	01:44	Punt	FOO	10:54	*TOUCHDOWN	10 - 94	2:50.
FCS	4th	F44	10:49	Kickoff	N35	07:02	Punt	7 - 21	3:47
NCS		N20	07:02	Punt	F06	02:54	Fumble	9 - 74	4:08.
FCS		F14	02:54	Fumble	F37	01:34	Punt	5 - 23	1:20
NCS		N29	01:34	Punt	FO4	00:12	Interception	10 - 67	1:22.
FCS		F01	00:12	Interception	F01	00:00	End of half	1 - 0	0:12



Play-by-Play Summary (1st quarter) Friendship Christian vs Nashville Christian (Dec. 1, 2022 at Chattanooga, Tenn.)



Cantaina, Nachuilla (the Marmhrod Smith Book Boy	
	'hr. Warmbrod, Smith, Beck, Ray Chr. Weatherford, Lively, Weekly, Pruneau	
	s choice; FCS to receive; NCS defends east goal	
1-10 FCS 40	NCS ball on NCS40.	
1 10 500 05	Martin, Wyatt kickoff 50 yards to the FCS10, out-of-bounds, FCS ball on FCS35.	
1-10 FCS 35 2-1 FCS 44	Weekly, Garrett rush for 9 yards to the FCS44 (Warmbrod, James). Wolcott, Tyson rush for 7 yards to the NCS49, 1ST DOWN FCS (Tole, Braylon).	R1
1-10 NCS 49	Weekly, Garrett rush for 6 yards to the NCS43 (Robbins, J.).	RI
2-4 NCS 43	Weekly, Garrett pass incomplete to Montgomery, B., PENALTY FCS illegal shift 5 yards to	
	the NCS48, NO PLAY.	
2-9 NCS 48	Weekly, Garrett pass complete to Anthony, C. for loss of 1 yard to the NCS49 (Woodard,	
2 10 NCC 40	Peyton).	20
3-10 NCS 49	Weekly, Garrett rush for 15 yards to the NCS34, 1ST DOWN FCS (Robbins, J.; Andrews, Lawson).	R2
1-10 NCS 34	Wolcott, Tyson rush for 4 yards to the NCS30 (Robbins, J.).	
2-6 NCS 30	Wolcott, Tyson rush for 1 yard to the NCS29 (Carden, Cameron).	
3-5 NCS 29	Wolcott, Tyson rush for 2 yards to the NCS27 (Santas, Vasili).	
4-3 NCS 27	Wolcott, Tyson rush for 2 yards to the NCS25 (Carden, Cameron; Robbins, J.).	
	<i>9 plays, 40 yards, 5:53</i> FIAN drive start at 06:07.	
1-10 NCS 25	Curtis, Jared pass incomplete to Smith, Donovan, QB hurry by Lively, Devin.	
2-10 NCS 25	Warmbrod, James rush for 2 yards to the NCS27 (Eakes, Chase; Weatherford, A.).	
3-8 NCS 27	Curtis, Jared pass incomplete to Warmbrod, James (Eakes, Chase).	
4-8 NCS 27	Ellis, Jacob punt 29 yards to the FCS44, fair catch by Montgomery, B	
	<i>3 plays, 2 yards, 0:59</i>	
1-10 FCS 44	STIAN drive start at 05:08. Weekly, Garrett pass complete to Montgomery, B. for 56 yards to the NCS0, 1ST DOWN FCS,	P3
1-10 103 44	TOUCHDOWN, clock 05:00.	15
1-G NCS 03	Williams, L. kick attempt good.	
	Friendship Christian 7, Nashville Christian 0	
	1 play, 56 yards, 0:20	
	Williams, L. kickoff 55 yards to the NCS5, Warmbrod, James return 95 yards to the FCS0,	
	TOUCHDOWN, clock 04:48.	
1-G FCS 03	Martin, Wyatt kick attempt failed (blocked) (blocked by Wolcott, Tyson)	
1-G FCS 03	Martin, Wyatt kick attempt failed (blocked) (blocked by Wolcott, Tyson). Friendship Christian 7, Nashville Christian 6	
1-G FCS 03	Friendship Christian 7, Nashville Christian 6 <i>0 plays, 0 yards, 0:12</i>	
	Friendship Christian 7, Nashville Christian 6 <i>O plays, O yards, O:12</i> Martin, Wyatt kickoff 48 yards to the FCS12, out-of-bounds, FCS ball on FCS35.	
FRIENDSHIP CHRIS	Friendship Christian 7, Nashville Christian 6 <i>O plays, O yards, O:12</i> Martin, Wyatt kickoff 48 yards to the FCS12, out-of-bounds, FCS ball on FCS35. STLAN drive start at 04:48.	
FRIENDSHIP CHRIS 1-10 FCS 35	Friendship Christian 7, Nashville Christian 6 <i>O plays, O yards, O:12</i> Martin, Wyatt kickoff 48 yards to the FCS12, out-of-bounds, FCS ball on FCS35. STIAN drive start at 04:48. Weekly, Garrett pass complete to Eakes, Chase for 4 yards to the FCS39 (Robbins, J.).	
FRIENDSHIP CHRIS 1-10 FCS 35 2-6 FCS 39	Friendship Christian 7, Nashville Christian 6 <i>O plays, O yards, O:12</i> Martin, Wyatt kickoff 48 yards to the FCS12, out-of-bounds, FCS ball on FCS35. STIAN drive start at 04:48. Weekly, Garrett pass complete to Eakes, Chase for 4 yards to the FCS39 (Robbins, J.). Timeout Nashville Christian, clock 04:14.	
FRI ENDSHI P CHRI S 1-10 FCS 35 2-6 FCS 39 2-6 FCS 39	Friendship Christian 7, Nashville Christian 6 <i>O plays, O yards, O:12</i> Martin, Wyatt kickoff 48 yards to the FCS12, out-of-bounds, FCS ball on FCS35. STIAN drive start at 04:48. Weekly, Garrett pass complete to Eakes, Chase for 4 yards to the FCS39 (Robbins, J.). Timeout Nashville Christian, clock 04:14. Weekly, Garrett rush for 2 yards to the FCS41 (Woodard, Peyton).	
FRIENDSHIP CHRIS 1-10 FCS 35 2-6 FCS 39	Friendship Christian 7, Nashville Christian 6 <i>O plays, O yards, O:12</i> Martin, Wyatt kickoff 48 yards to the FCS12, out-of-bounds, FCS ball on FCS35. STIAN drive start at 04:48. Weekly, Garrett pass complete to Eakes, Chase for 4 yards to the FCS39 (Robbins, J.). Timeout Nashville Christian, clock 04:14.	
FRI ENDSHI P CHRI S 1-10 FCS 35 2-6 FCS 39 2-6 FCS 39 3-4 FCS 41	Friendship Christian 7, Nashville Christian 6O plays, O yards, O:12Martin, Wyatt kickoff 48 yards to the FCS12, out-of-bounds, FCS ball on FCS35.STIAN drive start at 04:48.Weekly, Garrett pass complete to Eakes, Chase for 4 yards to the FCS39 (Robbins, J.).Timeout Nashville Christian, clock 04:14.Weekly, Garrett rush for 2 yards to the FCS41 (Woodard, Peyton).Weekly, Garrett pass incomplete to Montgomery, B. (Robbins, J.).Williams, L. punt 40 yards to the NCS19, Smith, Donovan return 8 yards to the NCS27,out-of-bounds, PENALTY NCS holding 10 yards to the NCS17, 1st and 10, NCS ball on NCS17.	
FRI ENDSHI P CHRI S 1-10 FCS 35 2-6 FCS 39 2-6 FCS 39 3-4 FCS 41 4-4 FCS 41	Friendship Christian 7, Nashville Christian 6O plays, O yards, O:12Martin, Wyatt kickoff 48 yards to the FCS12, out-of-bounds, FCS ball on FCS35.STIAN drive start at 04:48.Weekly, Garrett pass complete to Eakes, Chase for 4 yards to the FCS39 (Robbins, J.).Timeout Nashville Christian, clock 04:14.Weekly, Garrett rush for 2 yards to the FCS41 (Woodard, Peyton).Weekly, Garrett pass incomplete to Montgomery, B. (Robbins, J.).Williams, L. punt 40 yards to the NCS19, Smith, Donovan return 8 yards to the NCS27,out-of-bounds, PENALTY NCS holding 10 yards to the NCS17, 1st and 10, NCS ball on NCS17. <i>3 plays, 6 yards, 1:29</i>	
FRI ENDSHI P CHRIS 1-10 FCS 35 2-6 FCS 39 2-6 FCS 39 3-4 FCS 41 4-4 FCS 41 NASHVILLE CHRIST	Friendship Christian 7, Nashville Christian 6O plays, O yards, O:12Martin, Wyatt kickoff 48 yards to the FCS12, out-of-bounds, FCS ball on FCS35.STIAN drive start at 04:48.Weekly, Garrett pass complete to Eakes, Chase for 4 yards to the FCS39 (Robbins, J.).Timeout Nashville Christian, clock 04:14.Weekly, Garrett rush for 2 yards to the FCS41 (Woodard, Peyton).Weekly, Garrett pass incomplete to Montgomery, B. (Robbins, J.).Williams, L. punt 40 yards to the NCS19, Smith, Donovan return 8 yards to the NCS27,out-of-bounds, PENALTY NCS holding 10 yards to the NCS17, 1st and 10, NCS ball on NCS17. <i>3 plays, 6 yards, 1:29</i> TIAN drive start at 03:19.	
FRI ENDSHI P CHRI S 1-10 FCS 35 2-6 FCS 39 2-6 FCS 39 3-4 FCS 41 4-4 FCS 41	Friendship Christian 7, Nashville Christian 6O plays, O yards, O:12Martin, Wyatt kickoff 48 yards to the FCS12, out-of-bounds, FCS ball on FCS35.STIAN drive start at 04:48.Weekly, Garrett pass complete to Eakes, Chase for 4 yards to the FCS39 (Robbins, J.).Timeout Nashville Christian, clock 04:14.Weekly, Garrett rush for 2 yards to the FCS41 (Woodard, Peyton).Weekly, Garrett pass incomplete to Montgomery, B. (Robbins, J.).Williams, L. punt 40 yards to the NCS19, Smith, Donovan return 8 yards to the NCS27,out-of-bounds, PENALTY NCS holding 10 yards to the NCS17, 1st and 10, NCS ball on NCS17. <i>3 plays, 6 yards, 1:29</i> TIAN drive start at 03:19.Curtis, Jared pass intercepted by Barton, C. at the NCS22, Barton, C. return 1 yards to	
FRI ENDSHI P CHRIS 1-10 FCS 35 2-6 FCS 39 2-6 FCS 39 3-4 FCS 41 4-4 FCS 41 NASHVILLE CHRIST	Friendship Christian 7, Nashville Christian 6O plays, O yards, O:12Martin, Wyatt kickoff 48 yards to the FCS12, out-of-bounds, FCS ball on FCS35.STIAN drive start at 04:48.Weekly, Garrett pass complete to Eakes, Chase for 4 yards to the FCS39 (Robbins, J.).Timeout Nashville Christian, clock 04:14.Weekly, Garrett rush for 2 yards to the FCS41 (Woodard, Peyton).Weekly, Garrett pass incomplete to Montgomery, B. (Robbins, J.).Williams, L. punt 40 yards to the NCS19, Smith, Donovan return 8 yards to the NCS27,out-of-bounds, PENALTY NCS holding 10 yards to the NCS17, 1st and 10, NCS ball on NCS17. <i>3 plays, 6 yards, 1:29</i> TIAN drive start at 03:19.	
FRIENDSHIP CHRIS 1-10 FCS 35 2-6 FCS 39 2-6 FCS 39 3-4 FCS 41 4-4 FCS 41 NASHVILLE CHRIST 1-10 NCS 17	Friendship Christian 7, Nashville Christian 6O plays, O yards, O:12Martin, Wyatt kickoff 48 yards to the FCS12, out-of-bounds, FCS ball on FCS35.STIAN drive start at 04:48.Weekly, Garrett pass complete to Eakes, Chase for 4 yards to the FCS39 (Robbins, J.).Timeout Nashville Christian, clock 04:14.Weekly, Garrett rush for 2 yards to the FCS41 (Woodard, Peyton).Weekly, Garrett pass incomplete to Montgomery, B. (Robbins, J.).Williams, L. punt 40 yards to the NCS19, Smith, Donovan return 8 yards to the NCS27,out-of-bounds, PENALTY NCS holding 10 yards to the NCS17, 1st and 10, NCS ball on NCS17. <i>3 plays, 6 yards, 1:29</i> TIAN drive start at 03:19.Curtis, Jared pass intercepted by Barton, C. at the NCS22, Barton, C. return 1 yards to the NCS21 (Carden, Cameron; Payne, Daniel).	
FRIENDSHIP CHRIS 1-10 FCS 35 2-6 FCS 39 2-6 FCS 39 3-4 FCS 41 4-4 FCS 41 NASHVILLE CHRIST 1-10 NCS 17 FRIENDSHIP CHRIS 1-10 NCS 21	Friendship Christian 7, Nashville Christian 6 Oplays, O yards, 0:12 Martin, Wyatt kickoff 48 yards to the FCS12, out-of-bounds, FCS ball on FCS35. STIAN drive start at 04:48. Weekly, Garrett pass complete to Eakes, Chase for 4 yards to the FCS39 (Robbins, J.). Timeout Nashville Christian, clock 04:14. Weekly, Garrett rush for 2 yards to the FCS41 (Woodard, Peyton). Weekly, Garrett pass incomplete to Montgomery, B. (Robbins, J.). Williams, L. punt 40 yards to the NCS19, Smith, Donovan return 8 yards to the NCS27, out-of-bounds, PENALTY NCS holding 10 yards to the NCS17, 1st and 10, NCS ball on NCS17. <i>3 plays, 6 yards, 1:29</i> TIAN drive start at 03:19. Curtis, Jared pass intercepted by Barton, C. at the NCS22, Barton, C. return 1 yards to the NCS21 (Carden, Cameron; Payne, Daniel). <i>1 play, 0 yards, 0:10</i> STIAN drive start at 03:09. PENALTY FCS false start 5 yards to the NCS26.	
FRI ENDSHI P CHRIS 1-10 FCS 35 2-6 FCS 39 2-6 FCS 39 3-4 FCS 41 4-4 FCS 41 NASHVILLE CHRIST 1-10 NCS 17 FRI ENDSHI P CHRIS 1-10 NCS 21 1-15 NCS 26	Friendship Christian 7, Nashville Christian 6 Oplays, O yards, 0:12 Martin, Wyatt kickoff 48 yards to the FCS12, out-of-bounds, FCS ball on FCS35. STIAN drive start at 04:48. Weekly, Garrett pass complete to Eakes, Chase for 4 yards to the FCS39 (Robbins, J.). Timeout Nashville Christian, clock 04:14. Weekly, Garrett rush for 2 yards to the FCS41 (Woodard, Peyton). Weekly, Garrett pass incomplete to Montgomery, B. (Robbins, J.). Williams, L. punt 40 yards to the NCS19, Smith, Donovan return 8 yards to the NCS27, out-of-bounds, PENALTY NCS holding 10 yards to the NCS17, 1st and 10, NCS ball on NCS17. <i>3 plays, 6 yards, 1:29</i> FIAN drive start at 03:19. Curtis, Jared pass intercepted by Barton, C. at the NCS22, Barton, C. return 1 yards to the NCS21 (Carden, Cameron; Payne, Daniel). <i>1 play, 0 yards, 0:10</i> STIAN drive start at 03:09. PENALTY FCS false start 5 yards to the NCS26. Wolcott, Tyson rush for no gain to the NCS26 (Woodard, Peyton).	
FRI ENDSHI P CHRIS 1-10 FCS 35 2-6 FCS 39 2-6 FCS 39 3-4 FCS 41 4-4 FCS 41 NASHVILLE CHRIST 1-10 NCS 17 FRI ENDSHI P CHRIS 1-10 NCS 21 1-15 NCS 26 2-15 NCS 26	Friendship Christian 7, Nashville Christian 6 Oplays, Oyards, 0:12 Martin, Wyatt kickoff 48 yards to the FCS12, out-of-bounds, FCS ball on FCS35. STIAN drive start at 04:48. Weekly, Garrett pass complete to Eakes, Chase for 4 yards to the FCS39 (Robbins, J.). Timeout Nashville Christian, clock 04:14. Weekly, Garrett rush for 2 yards to the FCS41 (Woodard, Peyton). Weekly, Garrett pass incomplete to Montgomery, B. (Robbins, J.). Williams, L. punt 40 yards to the NCS19, Smith, Donovan return 8 yards to the NCS27, out-of-bounds, PENALTY NCS holding 10 yards to the NCS17, 1st and 10, NCS ball on NCS17. <i>3 plays, 6 yards, 1:29</i> TIAN drive start at 03:19. Curtis, Jared pass intercepted by Barton, C. at the NCS22, Barton, C. return 1 yards to the NCS21 (Carden, Cameron; Payne, Daniel). <i>1 play, 0 yards, 0:10</i> STIAN drive start at 03:09. PENALTY FCS false start 5 yards to the NCS26. Wolcott, Tyson rush for no gain to the NCS26 (Woodard, Peyton). Weekly, Garrett pass complete to Montgomery, B. for 5 yards to the NCS21, out-of-bounds.	
FRI ENDSHI P CHRIS 1-10 FCS 35 2-6 FCS 39 2-6 FCS 39 3-4 FCS 41 4-4 FCS 41 NASHVILLE CHRIST 1-10 NCS 17 FRI ENDSHI P CHRIS 1-10 NCS 21 1-15 NCS 26 2-15 NCS 26 3-10 NCS 21	Friendship Christian 7, Nashville Christian 6 O plays, O yards, O:12 Martin, Wyatt kickoff 48 yards to the FCS12, out-of-bounds, FCS ball on FCS35. STI AN drive start at 04:48. Weekly, Garrett pass complete to Eakes, Chase for 4 yards to the FCS39 (Robbins, J.). Timeout Nashville Christian, clock 04:14. Weekly, Garrett rush for 2 yards to the FCS41 (Woodard, Peyton). Weekly, Garrett pass incomplete to Montgomery, B. (Robbins, J.). Williams, L. punt 40 yards to the NCS19, Smith, Donovan return 8 yards to the NCS27, out-of-bounds, PENALTY NCS holding 10 yards to the NCS17, 1st and 10, NCS ball on NCS17. <i>3 plays, 6 yards, 1:29</i> TIAN drive start at 03:19. Curtis, Jared pass intercepted by Barton, C. at the NCS22, Barton, C. return 1 yards to the NCS21 (Carden, Cameron; Payne, Daniel). <i>1 play, 0 yards, 0:10</i> STIAN drive start at 03:09. PENALTY FCS false start 5 yards to the NCS26. Wolcott, Tyson rush for no gain to the NCS26 (Woodard, Peyton). Weekly, Garrett pass complete to Montgomery, B. for 5 yards to the NCS21, out-of-bounds. Wolcott, Tyson rush for 4 yards to the NCS17 (Potts, Jaden).	
FRI ENDSHI P CHRIS 1-10 FCS 35 2-6 FCS 39 2-6 FCS 39 3-4 FCS 41 4-4 FCS 41 NASHVILLE CHRIST 1-10 NCS 17 FRI ENDSHI P CHRIS 1-10 NCS 21 1-15 NCS 26 2-15 NCS 26 3-10 NCS 17	Friendship Christian 7, Nashville Christian 6 O plays, O yards, O: 12 Martin, Wyatt kickoff 48 yards to the FCS12, out-of-bounds, FCS ball on FCS35. STI AN drive start at 04:48. Weekly, Garrett pass complete to Eakes, Chase for 4 yards to the FCS39 (Robbins, J.). Timeout Nashville Christian, clock 04:14. Weekly, Garrett pass incomplete to Montgomery, B. (Robbins, J.). Williams, L. punt 40 yards to the NCS19, Smith, Donovan return 8 yards to the NCS27, out-of-bounds, PENALTY NCS holding 10 yards to the NCS17, 1st and 10, NCS ball on NCS17. <i>3 plays, 6 yards, 1:29</i> TIAN drive start at 03:19. Curtis, Jared pass intercepted by Barton, C. at the NCS22, Barton, C. return 1 yards to the NCS21 (Carden, Cameron; Payne, Daniel). <i>1 play, 0 yards, 0: 10</i> STIAN drive start at 03:09. PENALTY FCS false start 5 yards to the NCS26. Wolcott, Tyson rush for no gain to the NCS26 (Woodard, Peyton). Weekly, Garrett pass complete to Montgomery, B. for 5 yards to the NCS21, out-of-bounds. Wolcott, Tyson rush for 4 yards to the NCS17 (Potts, Jaden). Timeout Friendship Christian, clock 01:33.	
FRI ENDSHI P CHRIS 1-10 FCS 35 2-6 FCS 39 2-6 FCS 39 3-4 FCS 41 4-4 FCS 41 NASHVILLE CHRIST 1-10 NCS 17 FRI ENDSHI P CHRIS 1-10 NCS 21 1-15 NCS 26 2-15 NCS 26 3-10 NCS 21	Friendship Christian 7, Nashville Christian 6 O plays, O yards, O:12 Martin, Wyatt kickoff 48 yards to the FCS12, out-of-bounds, FCS ball on FCS35. STI AN drive start at 04:48. Weekly, Garrett pass complete to Eakes, Chase for 4 yards to the FCS39 (Robbins, J.). Timeout Nashville Christian, clock 04:14. Weekly, Garrett rush for 2 yards to the FCS41 (Woodard, Peyton). Weekly, Garrett pass incomplete to Montgomery, B. (Robbins, J.). Williams, L. punt 40 yards to the NCS19, Smith, Donovan return 8 yards to the NCS27, out-of-bounds, PENALTY NCS holding 10 yards to the NCS17, 1st and 10, NCS ball on NCS17. <i>3 plays, 6 yards, 1:29</i> TIAN drive start at 03:19. Curtis, Jared pass intercepted by Barton, C. at the NCS22, Barton, C. return 1 yards to the NCS21 (Carden, Cameron; Payne, Daniel). <i>1 play, 0 yards, 0:10</i> STIAN drive start at 03:09. PENALTY FCS false start 5 yards to the NCS26. Wolcott, Tyson rush for no gain to the NCS26 (Woodard, Peyton). Weekly, Garrett pass complete to Montgomery, B. for 5 yards to the NCS21, out-of-bounds. Wolcott, Tyson rush for 4 yards to the NCS17 (Potts, Jaden).	Ρ4
FRI ENDSHI P CHRIS 1-10 FCS 35 2-6 FCS 39 2-6 FCS 39 3-4 FCS 41 4-4 FCS 41 NASHVILLE CHRIST 1-10 NCS 17 FRI ENDSHI P CHRIS 1-10 NCS 21 1-15 NCS 26 2-15 NCS 26 3-10 NCS 17	Friendship Christian 7, Nashville Christian 6 O plays, O yards, O:12 Martin, Wyatt kickoff 48 yards to the FCS12, out-of-bounds, FCS ball on FCS35. STIAN drive start at 04:48. Weekly, Garrett pass complete to Eakes, Chase for 4 yards to the FCS39 (Robbins, J.). Timeout Nashville Christian, clock 04:14. Weekly, Garrett rush for 2 yards to the FCS41 (Woodard, Peyton). Weekly, Garrett pass incomplete to Montgomery, B. (Robbins, J.). Williams, L. punt 40 yards to the NCS19, Smith, Donovan return 8 yards to the NCS27, out-of-bounds, PENALTY NCS holding 10 yards to the NCS17, 1st and 10, NCS ball on NCS17. <i>3 plays, 6 yards, 1:29</i> TIAN drive start at 03:19. Curtis, Jared pass intercepted by Barton, C. at the NCS22, Barton, C. return 1 yards to the NCS21 (Carden, Cameron; Payne, Daniel). <i>1 play, 0 yards, 0:10</i> STIAN drive start at 03:09. PENALTY FCS false start 5 yards to the NCS26. Wolcott, Tyson rush for no gain to the NCS26 (Woodard, Peyton). Weekly, Garrett pass complete to Montgomery, B. for 5 yards to the NCS21, out-of-bounds. Wolcott, Tyson rush for 4 yards to the NCS17 (Potts, Jaden). Timeout Friendship Christian, clock 01:33. Weekly, Garrett pass complete to Montgomery, B. for 17 yards to the NCS0, 1ST DOWN FCS, TOUCHDOWN, clock 01:27. Williams, L. kick attempt good. <td>Ρ4</td>	Ρ4
FRI ENDSHI P CHRIS 1-10 FCS 35 2-6 FCS 39 2-6 FCS 39 3-4 FCS 41 4-4 FCS 41 NASHVILLE CHRIST 1-10 NCS 17 FRI ENDSHI P CHRIST 1-10 NCS 21 1-15 NCS 26 2-15 NCS 26 3-10 NCS 17 4-6 NCS 17	Friendship Christian 7, Nashville Christian 6 Oplays, Oyards, 0:12 Martin, Wyatt kickoff 48 yards to the FCS12, out-of-bounds, FCS ball on FCS35. STIAN drive start at 04:48. Weekly, Garrett pass complete to Eakes, Chase for 4 yards to the FCS39 (Robbins, J.). Timeout Nashville Christian, clock 04:14. Weekly, Garrett rush for 2 yards to the FCS41 (Woodard, Peyton). Weekly, Garrett pass incomplete to Montgomery, B. (Robbins, J.). Williams, L. punt 40 yards to the NCS19, Smith, Donovan return 8 yards to the NCS27, out-of-bounds, PENALTY NCS holding 10 yards to the NCS17, 1st and 10, NCS ball on NCS17. <i>aplays, 6 yards, 1:29</i> TIAN drive start at 03:19. Curtis, Jared pass intercepted by Barton, C. at the NCS22, Barton, C. return 1 yards to the NCS21 (Carden, Cameron; Payne, Daniel). <i>T play, 0 yards, 0:10</i> STIAN drive start at 03:09. PENALTY FCS false start 5 yards to the NCS26. Wolcott, Tyson rush for no gain to the NCS26 (Woodard, Peyton). Weekly, Garrett pass complete to Montgomery, B. for 5 yards to the NCS21, out-of-bounds. Wolcott, Tyson rush for 4 yards to the NCS17 (Potts, Jaden). Timeout Friendship Christian, clock 01:33.	



Play-by-Play Summary (1st quarter) Friendship Christian vs Nashville Christian (Dec. 1, 2022 at Chattanooga, Tenn.)



		Time		1st Downs		Conversions					
Quarter Summary	Score	Poss	R	Ρ	Х	Т	3rd	4th	Rushing	Passing	Penalties
Friendship Christian		09:24	2	2	0	4	1-4	1-2	11-52	5-6-0-81	2-10
Nashville Christian	6	02:36	0	1	0	1	0-1	0-0	3-9	1-4-1-6	1-10



Quickie Statistics (1st quarter only) Friendship Christian vs Nashville Christian (Dec. 1, 2022 at Chattanooga, Tenn.)



	FCS	NCS
Score	14	6
FIRST DOWNS	4	1
RUSHES-YARDS (NET)	11-52	3-9
PASSING YDS (NET)	81	6
Passes Att-Comp-Int	6-5-0	4-1-1
TOTAL OFFENSE PLAYS-YARDS	17-133	7-15
Fumble Returns-Yards	0-0	0-0
Punt Returns-Yards	0-0	1-8
Kickoff Returns-Yards	0-0	1-95
Interception Returns-Yards	1-1	0-0
Punts (Number-Avg)	1-40.0	1-29.0
Fumbles-Lost	0-0	0-0
Penalties-Yards	2-10	1-10
Possession Time	09:24	02:36
Third-Down Conversions	1 of 4	1 of 2
Fourth-Down Conversions	1 of 2	0 of 0

Nashville Christian

Friendship Christian

Rushing Weekly, Garrett Wolcott, Tyson	No. Gain LossNetTDLgAvg4320320158.0720020072.9	<u>Rushing</u> Carden, Cameron Warmbrod, James	No. Gain Loss Net TD 2 7 0 7 0 1 2 0 2 0) 6 3.5
<u>Passing</u> Weekly, Garrett	C-A-IYdsTDLongSack5-6-0812560	Passing Curtis, Jared	C-A-I Yds TD Lo 1-4-1 6 0	ong Sack 6 0
<u>Receiving</u> Montgomery, B. Eakes, Chase Anthony, C.	No. Yards TD Long 3 78 2 56 1 4 0 4 1 -1 0 0	<u>Receiving</u> Smith, Donovan	No. Yards TD Lon 1 6 0	<u>a</u> 6
<u>Punting</u> Williams, L.	No. Yds Avg Long In20 TB 1 40 40.0 40 1 0	<u>Punting</u> Ellis, Jacob	No. Yds Avg Long 1 29 29.0 29	In20 TB 0 0
Punt Returns	No. Yards TD Long	Punt Returns Smith, Donovan	No. Yards TD Lon 1 8 0	<u>g</u> 8
Kick Returns	No. Yards TD Long	Kick Returns Warmbrod, James	No. Yards TD Lon 1 95 1 9	
Tackles Eakes, Chase Wolcott, Tyson Weatherford, A.	UA-ATotalSacksTFL1-11.50.00.01-01.00.00.00-10.50.00.0	Tackles Robbins, J. Woodard, Peyton Carden, Cameron Santas, Vasili	UA-ATotalSacks3-24.00.03-03.00.01-22.00.01-01.00.0	TFL 0.0 1.0 0.0 0.0
Otr Time 1st 05:00 04:48 01:27	Scoring Play FCS - Montgomery, B. 56 yd pass from Weekly, Garret NCS - Warmbrod, James 95 yd kickoff r FCS - Montgomery, B. 17 yd pass from Weekly, Garret	eturn (Martin, Wyatt	kick blockd)	V-H 7 - 0 7 - 6 14 - 6



Play-by-Play Summary (2nd quarter) Friendship Christian vs Nashville Christian (Dec. 1, 2022 at Chattanooga, Tenn.)



1-10 NCS 41	Start of 2nd	d quarter, cloo	ck 12:0	00.						
1-10 NCS 41								son; Barton, C	.).	
2-11 NCS 40		d rush for 8 y				ikes, Cl	nase; Weekly,	Garrett).		
3-3 NCS 48										
3-3 NCS 48 4-7 NCS 44	, j.,					544 (ae	Araujo Jorge	e).		
4-7 NCS 44 4-7 NCS 44		endship Chris punt 21 yard:				bound	-			
4-7 1103 44	LIIIS, JACOD	punt zi yaru:			16 yards,		5.			
FRI ENDSHI P CHRI	STLAN drive sta	rt at 10:04.	0,		o yaras,	0.20				
1-10 FCS 35	Weekly, Garrett		te to W	/olcott,	Tyson for	r loss c	of 6 yards to	the FCS29 (Pot	tts,	
	Jaden).				5		5	,		
2-16 FCS 29	Weekly, Garrett	rush for 2 ya	rds to	the FCS	531 (Woo	odard, I	Peyton).			
3-14 FCS 31	Weekly, Garrett	sacked for lo	ss of 1	2 yards	s to the F	CS19 (Potts, Jaden)			
4-26 FCS 19	TEAM punt 12 y			Robbins	, J. retur	n 12 y	ards to the F	CS19 (Thomps	on,	
	Will) (blocked b	y Holt, Brysor					4 F			
	TIAN drive stor	t at 07.40	3 pla)	ys, mini	us 16 yai	ras, 2:	15			
NASHVILLE CHRIS 1-10 FCS 19		d sacked for I	oss of	8 vards	to the F	CS27 (Wolcott Tys)		
2-18 FCS 27								ne FCS0, 1ST E	NOWN NCS	P2
2 10 100 27		VN, clock 07:0		Warmor	ou, sum	001012	i yaras to ti		, on the set	12
1-G FCS 03		att kick attem		d.						
		Friendship			, Nashvi	Ile Chi	ristian 13			
					19 yards,					
			yards 1	to the F	CS6, Sm	iley, Ty	ler return 52/	yards to the l	NCS42	
	(Carden, Ca									
FRIENDSHIP CHRI			arda ta	o tha NI	CC17 1C			abrad lamaa	Debbine	DE
1-10 NCS 42	Weekly, Garrett	rush for 25 y	ards to	o the NG	2217, 12	I DOW	IN FCS (Warr	nbrod, James;	RODDINS,	R5
1-10 NCS 17	J.). Weekly Garrett	rush for 11 v	ards to	n the N(^S6 1ST		I FCS (Smith	Donovan)		R6
1-G NCS 06										
			ras lo	the NCS	S4 (Wood	dard. P	evton).			
2-G NCS 04								SO, TOUCHDC	WN, clock	
2-G NCS 04	Weekly, Garrett 05:24.							CSO, TOUCHDC	WN, clock	
2-G NCS 04	Weekly, Garrett	pass complet	te to M ed (bloo	lontgom cked) (t	nery, B. fo	or 4 ya oy Warr	rds to the NC		WN, clock	
	Weekly, Garrett 05:24.	pass complet	te to M ed (bloc Christ	lontgom <u>cked) (t</u> tian 20	nery, B. fo <u>olocked b</u> , Nash∨i	or 4 ya oy Warr ille Chi	rds to the NC		WN, clock	
	Weekly, Garrett 05:24. Williams, L. kick	pass complet attempt faile Friendship	te to M ed (bloc Christ 4,	lontgom cked) (t tian 20 <i>plays, 4</i>	nery, B. fo <u>plocked b</u> , <u>Nashvi</u> 42 yards,	or 4 ya oy Warr ille Chi <i>1:28</i>	rds to the NC nbrod, James ristian 13		WN, clock	
1-G NCS 03	Weekly, Garrett 05:24. Williams, L. kick Williams, L. kick	pass complet attempt faile Friendship coff 26 yards f	te to M ed (bloc Christ 4,	lontgom cked) (t tian 20 <i>plays, 4</i>	nery, B. fo <u>plocked b</u> , <u>Nashvi</u> 42 yards,	or 4 ya oy Warr ille Chi <i>1:28</i>	rds to the NC nbrod, James ristian 13		WN, clock	
1-G NCS 03	Weekly, Garrett 05:24. Williams, L. kick Williams, L. kick TI AN drive star	attempt faile Friendship coff 26 yards t t at 05:24.	te to M ed (bloc <u>Christ</u> 4, to the l	lontgom <u>cked) (k</u> tian 20 <i>plays, 4</i> NCS34,	hery, B. fo blocked b , Nashvi 42 yards, fair catcl	or 4 ya oy Warr <u>ille Chi</u> <i>1:28</i> h by O	rds to the NC nbrod, James ristian 13 tero, Blair.		OWN, clock	
1-G NCS 03 NASHVILLE CHRIS 1-10 NCS 34	Weekly, Garrett 05:24. Williams, L. kick Williams, L. kick TI AN drive star Haywood, E	attempt faile Friendship coff 26 yards t t at 05:24. Brock rush for	te to M ed (bloc Christ 4, to the l 1 yarc	lontgom <u>cked) (t</u> tian 20 <i>plays, 4</i> NCS34, d to the	nery, B. fo <u>olocked b</u> , <u>Nashvi</u> 4 <i>2 yards,</i> fair catcl NCS35 (or 4 ya oy Warr ille Chi <i>1:28</i> h by O (Weath	rds to the NC nbrod, James ristian 13 tero, Blair. erford, A.).		OWN, clock	
1-G NCS 03 NASHVILLE CHRIS 1-10 NCS 34 2-9 NCS 35	Weekly, Garrett 05:24. Williams, L. kick Williams, L. kick TIAN drive star Haywood, E Haywood, E	attempt faile Friendship off 26 yards t t at 05:24. Brock rush for Brock rush for	te to M <u>ed (bloc</u> <u>Christ</u> <i>4</i> , to the 1 1 yarc 4 yarc	lontgom <u>cked) (k</u> tian 20 <i>plays, 4</i> NCS34, NCS34, d to the ds to the	hery, B. fo blocked b <u>Nashvi</u> <i>A2 yards,</i> fair catcl NCS35 (e NCS39	or 4 ya <u>oy Warr</u> <u>IIIe Chi</u> <i>1:28</i> h by O (Weath (Weath	rds to the NC nbrod, James ristian 13 tero, Blair. erford, A.). herford, A.).	5).		
1-G NCS 03 NASHVILLE CHRIS 1-10 NCS 34 2-9 NCS 35 3-5 NCS 39	Weekly, Garrett 05:24. Williams, L. kick Williams, L. kick TIAN drive star Haywood, E Haywood, E Curtis, Jare	attempt faile Friendship coff 26 yards t t at 05:24. Brock rush for crock rush for d pass comple	te to M ed (bloc <u>Christ</u> <i>4</i> , to the 1 yarc 4 yarc ete to 0	lontgom <u>cked) (t</u> tian 20 <i>plays, 4</i> NCS34, d to the ds to the Carden,	nery, B. fo blocked b <u>, Nashvi</u> 42 yards, fair catcl NCS35 (e NCS39 Camerol	or 4 ya <u>oy Warr</u> <u>IIE Chi</u> <i>1:28</i> h by O (Weath (Weath n for 3	rds to the NC nbrod, James ristian 13 tero, Blair. erford, A.). herford, A.).			
1-G NCS 03 NASHVILLE CHRIS 1-10 NCS 34 2-9 NCS 35	Weekly, Garrett 05:24. Williams, L. kick Williams, L. kick TIAN drive star Haywood, E Haywood, E Curtis, Jare	attempt faile Friendship off 26 yards t t at 05:24. Brock rush for Brock rush for	te to M d (bloc <u>Christ</u> 4, to the l 1 yarc 4 yarc ete to c s to the	lontgom <u>cked) (t</u> tian 20 <i>plays, 4</i> NCS34, d to the ds to the Carden, e FCS16	nery, B. fo blocked b <u>, Nashvi</u> 42 yards, fair catcl NCS35 (e NCS39 Camerol	or 4 ya by Warr <u>1:28</u> h by O (Weath (Weath n for 3 d.	rds to the NC nbrod, James ristian 13 tero, Blair. erford, A.). herford, A.).	5).		
1-G NCS 03 NASHVILLE CHRIS 1-10 NCS 34 2-9 NCS 35 3-5 NCS 39	Weekly, Garrett 05: 24. Williams, L. kick Williams, L. kick TIAN drive star Haywood, E Haywood, E Curtis, Jare Ellis, Jacob	attempt faile Friendship coff 26 yards t t at 05:24. Brock rush for crock rush for d pass comple punt 42 yards	te to M d (bloc <u>Christ</u> 4, to the l 1 yarc 4 yarc ete to c s to the	lontgom <u>cked) (t</u> tian 20 <i>plays, 4</i> NCS34, d to the ds to the Carden, e FCS16	nery, B. fo blocked b <u>, Nashvi</u> 42 yards, fair catcl NCS35 (e NCS39 Camerol 5, downed	or 4 ya by Warr <u>1:28</u> h by O (Weath (Weath n for 3 d.	rds to the NC nbrod, James ristian 13 tero, Blair. erford, A.). herford, A.).	5).		
1-G NCS 03 NASHVILLE CHRIS 1-10 NCS 34 2-9 NCS 35 3-5 NCS 39 4-2 NCS 42	Weekly, Garrett 05: 24. Williams, L. kick Williams, L. kick TIAN drive star Haywood, E Haywood, E Curtis, Jare Ellis, Jacob STIAN drive sta Weekly, Garrett	attempt faile Friendship coff 26 yards t t at 05:24. Brock rush for cock rush for d pass comple punt 42 yards rt at 03:38.	te to M ed (bloc <u>Christ</u> 4 to the l 1 yarc 4 yarc ete to (s to the <i>3</i>	lontgom <u>cked) (k</u> <u>tian 20</u> <i>plays, 4</i> NCS34, NCS34, d to the ds to the carden, e FCS16 <i>plays, 4</i>	nery, B. fo blocked b <u>, Nashvi</u> 42 yards, fair catcl NCS35 (e NCS35 Camerol 6, downed 8 yards,	or 4 ya by Warr <u>ille Chi</u> <i>1:28</i> h by O (Weath (Weath (Weath n for 3 d. <i>1:46</i>	rds to the NG nbrod, James ristian 13 tero, Blair. erford, A.). herford, A.). yards to the	s). NCS42 (Barton		
1-G NCS 03 NASHVILLE CHRIS 1-10 NCS 34 2-9 NCS 35 3-5 NCS 39 4-2 NCS 42 FRIENDSHIP CHRI 1-10 FCS 16	Weekly, Garrett 05:24. Williams, L. kick Williams, L. kick TIAN drive star Haywood, E Haywood, E Curtis, Jare Ellis, Jacob STIAN drive sta Weekly, Garrett Cameron).	attempt faile Friendship coff 26 yards t t at 05:24. Brock rush for Brock rush for d pass comple punt 42 yards rt at 03:38. pass complet	te to M ed (bloc <u>Christ</u> 4, to the 1 1 yarc 4 yarc ete to 0 s to the <i>3</i> te to W	lontgom <u>tian 20</u> <u>plays</u> , 4 NCS34, d to the ds to the Carden, e FCS16 <u>plays</u> , 4 <u>locott</u> ,	hery, B. fo blocked b <u>Nashvi</u> 2 yards, fair catcl NCS35 (e NCS35 (e NCS35 (camerol 6, downed <i>8 yards</i> , Tyson fol	or 4 ya oy Warr <u>1:28</u> h by O (Weath (Weath n for 3 d. <i>1:46</i> r 3 yar	rds to the NG nbrod, James ristian 13 tero, Blair. erford, A.). herford, A.). yards to the	s). NCS42 (Barton		
1-G NCS 03 NASHVILLE CHRIS 1-10 NCS 34 2-9 NCS 35 3-5 NCS 39 4-2 NCS 42 FRIENDSHIP CHRI 1-10 FCS 16 2-7 FCS 19	Weekly, Garrett 05:24. Williams, L. kick Williams, L. kick TIAN drive star Haywood, E Haywood, E Curtis, Jare Ellis, Jacob STIAN drive sta Weekly, Garrett Cameron). Wolcott, Tyson	attempt faile Friendship coff 26 yards t t at 05:24. Brock rush for Brock rush for d pass comple punt 42 yards rt at 03:38. pass complet rush for loss of	te to M ed (bloc <u>Christ</u> <i>4</i> , to the 1 1 yarc 4 yarc ete to 0 <i>3</i> te to W of 2 yal	lontgom <u>cked) (k</u> <u>tian 20</u> <i>plays, 4</i> NCS34, d to the ds to the Carden, e FCS16 <i>plays, 4</i> <i>lolcott,</i> rds to th	hery, B. fo blocked b <u>, Nashvi</u> 22 yards, fair catcl NCS35 (e NCS35 (e NCS35 (e NCS35 (camerol 6, downed <i>8 yards</i> , Tyson foi he FCS17	or 4 ya oy Warr <u>1:28</u> h by O (Weath (Weath n for 3 d. <i>1:46</i> r 3 yar 7.	rds to the NG <u>nbrod, James</u> <u>ristian 13</u> tero, Blair. erford, A.). yards to the ds to the FCS	s). NCS42 (Barton 519 (Carden,	n, C.).	
1-G NCS 03 NASHVILLE CHRIS 1-10 NCS 34 2-9 NCS 35 3-5 NCS 39 4-2 NCS 42 FRIENDSHIP CHRI 1-10 FCS 16 2-7 FCS 19 3-9 FCS 17	Weekly, Garrett 05:24. Williams, L. kick Williams, L. kick TIAN drive star Haywood, E Curtis, Jare Ellis, Jacob STIAN drive sta Weekly, Garrett Cameron). Wolcott, Tyson Weekly, Garrett	attempt faile Friendship coff 26 yards t t at 05:24. Brock rush for d pass comple punt 42 yards rt at 03:38. pass complet rush for loss o rush for 17 y	te to M ed (bloc <u>Christ</u> 4) to the 1 1 yarc 4 yarc ete to 0 s to the 3 te to W of 2 yar	lontgom <u>cked) (k</u> <u>tian 20</u> <i>plays, 4</i> NCS34, d to the ds to the Carden, e FCS16 <i>plays, 4</i> <i>locott,</i> rds to the o the FC	hery, B. fo blocked b , Nashvi 42 yards, fair catcl NCS35 (e NCS35 (e NCS35 (e NCS39 Camerol 6, downed <i>8 yards,</i> Tyson for he FCS17 CS34, 1S	or 4 ya o <u>y Warr</u> <u>IIIe Chi</u> <i>1:28</i> h by O (Weath (Weath (Weath (Weath n for 3 d. <i>1:46</i> r 3 yar 7. T DOW	rds to the NG <u>nbrod, James</u> <u>ristian 13</u> tero, Blair. erford, A.). yards to the ds to the FCS N FCS (Warn	s). NCS42 (Barton 519 (Carden,	n, C.).	
1-G NCS 03 NASHVILLE CHRIS 1-10 NCS 34 2-9 NCS 35 3-5 NCS 39 4-2 NCS 42 FRIENDSHIP CHRI 1-10 FCS 16 2-7 FCS 19 3-9 FCS 17 1-10 FCS 34	Weekly, Garrett 05:24. Williams, L. kick Williams, L. kick TIAN drive star Haywood, E Curtis, Jare Ellis, Jacob STIAN drive sta Weekly, Garrett Cameron). Wolcott, Tyson Weekly, Garrett Wolcott, Tyson	attempt faile Friendship coff 26 yards t t at 05:24. Brock rush for Brock rush for d pass complet punt 42 yards rt at 03:38. pass complet rush for loss of rush for 17 yo cush for 4 yar	te to M ed (bloc <u>Christ</u> 4) to the 1 1 yarc 4 yarc ete to 0 s to the 3 te to W of 2 yar yards to ds to t	lontgom <u>cked) (k</u> <u>tian 20</u> <i>plays, 4</i> NCS34, d to the ds to the Carden, e FCS16 <i>plays, 4</i> <i>locott,</i> rds to the o the FCS he FCS3	hery, B. fo blocked b <u>Nashvi</u> <i>2 yards</i> , fair catcl NCS35 (e NCS35 (e NCS35 (e NCS39 Camerol <i>5</i> , downed <i>8 yards</i> , Tyson foi he FCS17 CS34, 15 38 (Potts	or 4 ya o <u>y Warr</u> <u>IIIe Chi</u> <i>1:28</i> h by O (Weath (Weath (Weath (Weath n for 3 d. <i>1:46</i> r 3 yar 7. T DOW	rds to the NG <u>nbrod, James</u> <u>ristian 13</u> tero, Blair. erford, A.). yards to the ds to the FCS N FCS (Warn i).	s). NCS42 (Barton 519 (Carden, nbrod, James).	n, C.).	R7
1-G NCS 03 NASHVILLE CHRIS 1-10 NCS 34 2-9 NCS 35 3-5 NCS 39 4-2 NCS 42 FRIENDSHIP CHRI 1-10 FCS 16 2-7 FCS 19 3-9 FCS 17 1-10 FCS 34 2-6 FCS 38	Weekly, Garrett 05: 24. Williams, L. kick Williams, L. kick TIAN drive star: Haywood, E Curtis, Jare Ellis, Jacob STIAN drive sta Weekly, Garrett Cameron). Wolcott, Tyson I Weekly, Garrett Wolcott, Tyson I Weekly, Garrett	attempt faile Friendship coff 26 yards f t at 05:24. Brock rush for Brock rush for d pass complet punt 42 yards rt at 03:38. pass complet rush for loss of rush for 17 y rush for 4 yar rush for loss	te to M ed (bloc <u>Christ</u> 4, to the 1 1 yarc 4 yarc ete to 0 s to the 3 te to W of 2 yards to ds to t of 1 yards te to 1 to 1 yards te to 1 te to 1	lontgom <u>cked) (k</u> <u>tian 20</u> <i>plays, 4</i> NCS34, d to the ds to the Carden, e FCS16 <i>plays, 4</i> <i>l</i> olcott, rds to the o the FCS he FCS3 ard to the	hery, B. fo blocked b , Nashvi 42 yards, fair catcl NCS35 (e NCS35 (e NCS39 Camerol 6, downed <i>8 yards,</i> Tyson for he FCS17 CS34, 1S 38 (Potts he FCS37	or 4 ya oy Warr <u>IIIe Chi</u> <i>1:28</i> h by O (Weath (Weath (Weath (Weath n for 3 d. <i>1:46</i> r 3 yar 7. T DOW 5, Jader 7 (Card	rds to the NG <u>nbrod, James</u> <u>ristian 13</u> tero, Blair. erford, A.). yards to the ds to the FCS N FCS (Warn i). en, Cameron	s). NCS42 (Bartol 519 (Carden, nbrod, James).).	n, C.).	
1-G NCS 03 NASHVILLE CHRIS 1-10 NCS 34 2-9 NCS 35 3-5 NCS 39 4-2 NCS 42 FRIENDSHIP CHRI 1-10 FCS 16 2-7 FCS 19 3-9 FCS 17 1-10 FCS 34 2-6 FCS 38 3-7 FCS 37	Weekly, Garrett 05: 24. Williams, L. kick Williams, L. kick TIAN drive star Haywood, E Curtis, Jare Ellis, Jacob STIAN drive sta Weekly, Garrett Cameron). Wolcott, Tyson Weekly, Garrett Wolcott, Tyson Weekly, Garrett Wolcott, Tyson	attempt faile Friendship coff 26 yards f t at 05:24. Brock rush for Brock rush for d pass complet punt 42 yards rt at 03:38. pass complet rush for loss of rush for loss of rush for 17 y rush for loss rush for loss rush for loss rush for loss	te to M ed (bloc <u>Christ</u> 4, to the 1 1 yarc 4 yarc ete to 0 s to the 3 te to W of 2 yards to ds to t of 1 yards to ds to t	lontgom <u>cked) (k</u> <u>tian 20</u> <u>plays</u> , 4 NCS34, d to the ds to the Carden, e FCS16 r plays, 4 volcott, rds to the o the FCS he FCS3 ard to the he FCS4	hery, B. fo blocked b , Nashvi 42 yards, fair catcl NCS35 (e NCS35 (e NCS39 Camerol 6, downed <i>8 yards,</i> Tyson for he FCS17 CS34, 1S 38 (Potts he FCS37	or 4 ya oy Warr <u>IIIe Chi</u> <i>1:28</i> h by O (Weath (Weath (Weath (Weath n for 3 d. <i>1:46</i> r 3 yar 7. T DOW 5, Jader 7 (Card	rds to the NG <u>nbrod, James</u> <u>ristian 13</u> tero, Blair. erford, A.). yards to the ds to the FCS N FCS (Warn i). en, Cameron	s). NCS42 (Bartol 519 (Carden, nbrod, James).).	n, C.).	R7 R8
1-G NCS 03 NASHVILLE CHRIS 1-10 NCS 34 2-9 NCS 35 3-5 NCS 39 4-2 NCS 42 FRIENDSHIP CHRI 1-10 FCS 16 2-7 FCS 19 3-9 FCS 17 1-10 FCS 34 2-6 FCS 38 3-7 FCS 37 1-10 FCS 46	Weekly, Garrett 05: 24. Williams, L. kick Williams, L. kick TIAN drive star: Haywood, E Curtis, Jare Ellis, Jacob STIAN drive sta Weekly, Garrett Cameron). Wolcott, Tyson I Weekly, Garrett Wolcott, Tyson I Weekly, Garrett Wolcott, Tyson I Timeout Friends	attempt faile Friendship coff 26 yards f t at 05:24. Brock rush for Brock rush for d pass complet punt 42 yards rt at 03:38. pass complet rush for loss of rush for loss of rush for 17 y rush for loss rush for loss	te to M ed (bloc <u>Christ</u> 4, to the l 1 yarc 4 yarc ete to 0 s to the 3 te to W of 2 yaa tards to ds to t of 1 ya ds to t clock	lontgom cked) (<u>k</u> tian 20 plays, 4 NCS34, d to the ds to the Carden, e FCS16 r plays, 4 locket, rds to the o the FCS ard to the he FCS2 ard to the ard to the a	hery, B. fo blocked b , Nashvi 42 yards, fair catcl NCS35 (e NCS35 (e NCS39 Camerol 6, downed <i>8 yards,</i> Tyson for he FCS17 CS34, 1S 38 (Potts he FCS37 46, 1ST [or 4 ya oy Warr <u>Ille Chi</u> <i>1:28</i> h by O (Weath))))))))))))))))))))))))))))))))))))	rds to the NG <u>nbrod, James</u> <u>ristian 13</u> tero, Blair. erford, A.). yards to the ds to the FCS N FCS (Warn n). en, Cameron FCS (Warmb)	s). NCS42 (Bartol 519 (Carden, nbrod, James).).	n, C.).	
1-G NCS 03 NASHVILLE CHRIS 1-10 NCS 34 2-9 NCS 35 3-5 NCS 39 4-2 NCS 42 FRIENDSHIP CHRI 1-10 FCS 16 2-7 FCS 19 3-9 FCS 17 1-10 FCS 34 2-6 FCS 38 3-7 FCS 37	Weekly, Garrett 05: 24. Williams, L. kick Williams, L. kick TIAN drive star Haywood, E Curtis, Jare Ellis, Jacob STIAN drive sta Weekly, Garrett Cameron). Wolcott, Tyson Weekly, Garrett Wolcott, Tyson Weekly, Garrett Wolcott, Tyson	attempt faile Friendship coff 26 yards f t at 05:24. Brock rush for Brock rush for d pass complet punt 42 yards rt at 03:38. pass complet rush for loss of rush for 17 y rush for loss rush for 2 yar sush for 9 yar hip Christian, rush for 5 yar	te to M ed (bloc <u>Christ</u> 4, to the l 1 yarc 4 yarc ete to 0 s to the 3 te to W of 2 yaa tards to ds to t of 1 ya ds to t clock	lontgom cked) (<u>k</u> tian 20 plays, 4 NCS34, d to the ds to the Carden, e FCS16 r plays, 4 locket, rds to the o the FCS ard to the he FCS2 ard to the ard to the a	hery, B. fo blocked b , Nashvi 42 yards, fair catcl NCS35 (e NCS35 (e NCS39 Camerol 6, downed <i>8 yards,</i> Tyson for he FCS17 CS34, 1S 38 (Potts he FCS37 46, 1ST [or 4 ya oy Warr <u>Ille Chi</u> <i>1:28</i> h by O (Weath))))))))))))))))))))))))))))))))))))	rds to the NG <u>nbrod, James</u> <u>ristian 13</u> tero, Blair. erford, A.). yards to the ds to the FCS N FCS (Warn n). en, Cameron FCS (Warmb)	s). NCS42 (Bartol 519 (Carden, nbrod, James).).	n, C.).	
1-G NCS 03 NASHVILLE CHRIS 1-10 NCS 34 2-9 NCS 35 3-5 NCS 39 4-2 NCS 42 FRIENDSHIP CHRI 1-10 FCS 16 2-7 FCS 19 3-9 FCS 17 1-10 FCS 34 2-6 FCS 38 3-7 FCS 37 1-10 FCS 46	Weekly, Garrett 05: 24. Williams, L. kick Williams, L. kick TIAN drive star Haywood, E Curtis, Jare Ellis, Jacob STIAN drive sta Weekly, Garrett Cameron). Wolcott, Tyson I Weekly, Garrett Wolcott, Tyson I Weekly, Garrett Wolcott, Tyson I Timeout Friends Wolcott, Tyson I End of half, cloc	attempt faile Friendship coff 26 yards to that 05:24. Brock rush for Brock rush for d pass complet punt 42 yards rush for loss of rush for loss rush for 5 yar k 00:00.	te to M d (bloc <u>Christ</u> 4, to the l 1 yard 4 yard te to W of 2 yard te to W of 2 yards to ds to t clock ds to t <u>clock</u> <u>clock</u>	lontgom cked) (k tian 20 plays, 4 NCS34, d to the ds to the Carden, e FCS16 r plays, 6 lolcott, rds to th o the FCS he FCS2 ard to th he FCS2 00:06. he NCS plays, 3	hery, B. fo blocked b , Nashvi 2 yards, fair catcl NCS35 (e NCS39 Camerol 6, downee <i>8 yards</i> , Tyson for he FCS17 CS34, 1S ⁻ 38 (Potts he FCS37 46, 1ST [49 (Brad <i>35 yards,</i>	or 4 ya oy Warr <u>1:28</u> h by O (Weath))))))))))))))))))))))))))))))))))))	rds to the NG <u>nbrod, James</u> <u>ristian 13</u> tero, Blair. erford, A.). verford, A.). yards to the ds to the FCS ds to the FCS N FCS (Warm). en, Cameron FCS (Warmbi vin).	s). NCS42 (Bartol 519 (Carden, nbrod, James).). rod, James).	n, C.).	
1-G NCS 03 NASHVILLE CHRIS 1-10 NCS 34 2-9 NCS 35 3-5 NCS 39 4-2 NCS 42 FRIENDSHIP CHRI 1-10 FCS 16 2-7 FCS 19 3-9 FCS 17 1-10 FCS 34 2-6 FCS 38 3-7 FCS 37 1-10 FCS 46	Weekly, Garrett 05: 24. Williams, L. kick Williams, L. kick TIAN drive star Haywood, E Curtis, Jare Ellis, Jacob STIAN drive sta Weekly, Garrett Cameron). Wolcott, Tyson I Weekly, Garrett Wolcott, Tyson I Weekly, Garrett Wolcott, Tyson I Timeout Friends Wolcott, Tyson I End of half, cloc	attempt faile Friendship coff 26 yards f t at 05:24. Brock rush for Brock rush for d pass complet punt 42 yards rt at 03:38. pass complet rush for loss of rush for 17 y rush for loss rush for 2 yar sush for 9 yar hip Christian, rush for 5 yar	te to M d (bloc <u>Christ</u> 4, to the l 1 yard 4 yard te to W of 2 yard te to W of 2 yards to ds to t clock ds to t <u>clock</u> <u>clock</u>	lontgom cked) (k tian 20 plays, 4 NCS34, d to the ds to the Carden, e FCS16 r plays, 6 lolcott, rds to th o the FCS he FCS2 ard to th he FCS2 00:06. he NCS plays, 3	hery, B. fo blocked b , Nashvi 2 yards, fair catcl NCS35 (e NCS39 Camerol 6, downee <i>8 yards</i> , Tyson for he FCS17 CS34, 1S ⁻ 38 (Potts he FCS37 46, 1ST [49 (Brad <i>35 yards,</i>	or 4 ya oy Warr <u>1:28</u> h by O (Weath))))))))))))))))))))))))))))))))))))	rds to the NG <u>nbrod, James</u> <u>ristian 13</u> tero, Blair. erford, A.). verford, A.). yards to the ds to the FCS ds to the FCS N FCS (Warm). en, Cameron FCS (Warmbi vin).	s). NCS42 (Bartol 519 (Carden, nbrod, James).). rod, James).	n, C.).	
1-G NCS 03 NASHVILLE CHRIS 1-10 NCS 34 2-9 NCS 35 3-5 NCS 39 4-2 NCS 42 FRIENDSHIP CHRI 1-10 FCS 16 2-7 FCS 19 3-9 FCS 17 1-10 FCS 34 2-6 FCS 38 3-7 FCS 37 1-10 FCS 46	Weekly, Garrett 05: 24. Williams, L. kick Williams, L. kick TIAN drive star Haywood, E Curtis, Jare Ellis, Jacob STIAN drive sta Weekly, Garrett Cameron). Wolcott, Tyson I Weekly, Garrett Wolcott, Tyson I Weekly, Garrett Wolcott, Tyson I Timeout Friends Wolcott, Tyson I End of half, cloc	attempt faile Friendship off 26 yards f t at 05:24. Brock rush for brock rush for d pass complet punt 42 yards rt at 03:38. pass complet rush for loss of rush for loss of rush for loss of rush for loss rush for 9 yar hip Christian, rush for 5 yar k 00:00.	te to M d (bloc <u>Christ</u> 4, to the l 1 yarc 4 yarc ete to 0 s to the 3 te to W of 2 yar vards to ds to t clock ds to t <u>Clock</u> <u>Christ</u>	lontgom cked) (k tian 20 plays, 4 NCS34, d to the ds to the Carden, e FCS16 r plays, 6 lolcott, rds to the o the FCS he FCS2 ard to the he FCS2 00:06. he NCS plays, 2 dship (hery, B. fo blocked b , Nashvi 2 yards, fair catcl NCS35 (e NCS39 Camerol 6, downed <i>8 yards</i> , Tyson for he FCS17 CS34, 1S 38 (Potts he FCS37 46, 1ST E 49 (Brad <u>35 yards,</u> Christian	or 4 ya by Warr <u>1:28</u> h by O (Weath (Weath (Weath (Weath (Weath (Weath (Weath (Total) (Card DOWN Uley, Ke <u>3:38</u> <u>20, N</u>	rds to the NG <u>nbrod, James</u> <u>ristian 13</u> tero, Blair. erford, A.). verford, A.). yards to the ds to the FCS ds to the FCS N FCS (Warm). en, Cameron FCS (Warmbi vin).	s). NCS42 (Bartol 519 (Carden, nbrod, James).). rod, James).	n, C.).	
1-G NCS 03 NASHVILLE CHRIS 1-10 NCS 34 2-9 NCS 35 3-5 NCS 39 4-2 NCS 42 FRIENDSHIP CHRI 1-10 FCS 16 2-7 FCS 19 3-9 FCS 17 1-10 FCS 34 2-6 FCS 38 3-7 FCS 37 1-10 FCS 46 1-10 FCS 46	Weekly, Garrett 05: 24. Williams, L. kick Williams, L. kick TIAN drive star Haywood, E Curtis, Jare Ellis, Jacob STIAN drive sta Weekly, Garrett Cameron). Wolcott, Tyson I Weekly, Garrett Wolcott, Tyson I Weekly, Garrett Wolcott, Tyson I End of half, cloc END OF 2n	attempt faile Friendship Friendship off 26 yards t t at 05:24. Brock rush for Brock rush for d pass comple punt 42 yards rt at 03:38. pass complet rush for loss of rush for loss of rush for loss of rush for loss of rush for 9 yar ship Christian, rush for 5 yar k 00:00.	te to M d (bloc <u>Christ</u> 4, to the l 1 yarc 4 yarc ete to the s to the s to the f 2 yar ards to ds to t clock ds to t <u>7</u> Frien 1st Dow	lontgom cked) (k tian 20 plays, « NCS34, d to the d to the d to the Carden, e FCS16 plays, « lolcott, rds to the o the FCS output he FCS4 00:06. he NCS <u>plays, 3</u> d ship (wns	hery, B. fo blocked b <u>Nashvi</u> <i>A2 yards</i> , fair catcl NCS35 (e NCS35 (e NCS35 (e NCS39 Cameroi 5, downed <i>B yards</i> , Tyson for he FCS17 CS34, 1S 38 (Potts he FCS37 46, 1ST [49 (Brad <u>35 yards</u> , Christian	or 4 ya by Warr <u>Ille Chi</u> 7:28 h by O (Weath (Weath (Weath (Weath (Weath (Weath 1:46 r 3 yar 7. T DOW J J J J Card DOWN lley, Ke <u>3:38</u> <u>1:20, N</u> sions	rds to the NG <u>nbrod, James</u> <u>ristian 13</u> tero, Blair. erford, A.). vards to the ds to the FCS N FCS (Warn n). en, Cameron FCS (Warmbi vin).	s). NCS42 (Bartol 519 (Carden, nbrod, James).). rod, James).	n, C.).	
1-G NCS 03 NASHVILLE CHRIS 1-10 NCS 34 2-9 NCS 35 3-5 NCS 39 4-2 NCS 42 FRIENDSHIP CHRI 1-10 FCS 16 2-7 FCS 19 3-9 FCS 17 1-10 FCS 34 2-6 FCS 38 3-7 FCS 37 1-10 FCS 46 1-10 FCS 46	Weekly, Garrett 05: 24. Williams, L. kick Williams, L. kick TIAN drive star Haywood, E Curtis, Jare Ellis, Jacob STIAN drive sta Weekly, Garrett Cameron). Wolcott, Tyson I Weekly, Garrett Wolcott, Tyson I Weekly, Garrett Wolcott, Tyson I End of half, cloc END OF 2n	attempt faile Friendship Friendship off 26 yards t t at 05:24. Brock rush for Brock rush for d pass comple punt 42 yards rt at 03:38. pass complet rush for loss of rush for loss of rush for loss of rush for 17 y rush for loss of rush for 9 yar hip Christian, rush for 5 yar k 00:00.	te to M d (bloc <u>Christ</u> 4, to the l 1 yarc 4 yarc ete to the s to the s to the f 2 yar te to W of 2 yar ards to t clock ds to t <u>clock</u> <u>clock</u> <u>ternen</u> <u>ternen</u> <u>ternen</u>	lontgom cked) (k tian 20 plays, « NCS34, d to the d to the d to the carden, e FCS16 plays, « lolcott, rds to the o the FCS o the FCS ard to the he FCS2 00:06. he NCS <u>plays, 3</u> dship (wns X T	hery, B. fo blocked b <u>Nashvi</u> A2 yards, fair catcl NCS35 (e NCS35 (e NCS35 (e NCS39 Cameroi 5, downed 8 yards, Tyson for he FCS17 CS34, 1S 38 (Potts he FCS37 46, 1ST [49 (Brad <u>35 yards,</u> Christiar <u>Convers</u> <u>3rd</u>	or 4 ya by Warr <u>Ille Chi</u> 7:28 h by O (Weath (Weath n for 3 d. 1:46 r 3 yar 7. T DOW J Jader 7. 7. 1 DOW J Jader 7. 2 (Card DOWN lley, Ke <u>3:38</u> <u>1 20, N</u> sions <u>4th</u>	rds to the NC <u>mbrod, James</u> <u>ristian 13</u> tero, Blair. erford, A.). vards to the ds to the FCS N FCS (Warm N, Cameron FCS (Warmbi vin). <u>lashville Chi</u>	s). NCS42 (Bartol 519 (Carden, nbrod, James).). rod, James). ristian 13 Passing	n, C.). Penalties	
1-G NCS 03 NASHVILLE CHRIS 1-10 NCS 34 2-9 NCS 35 3-5 NCS 39 4-2 NCS 42 FRIENDSHIP CHRI 1-10 FCS 16 2-7 FCS 19 3-9 FCS 17 1-10 FCS 34 2-6 FCS 38 3-7 FCS 37 1-10 FCS 46 1-10 FCS 46	Weekly, Garrett 05: 24. Williams, L. kick Williams, L. kick TIAN drive star Haywood, E Curtis, Jare Ellis, Jacob STIAN drive sta Weekly, Garrett Cameron). Wolcott, Tyson I Weekly, Garrett Wolcott, Tyson I Weekly, Garrett Wolcott, Tyson I End of half, cloc END OF 2n Christian 6	attempt faile Friendship Friendship off 26 yards t t at 05:24. Brock rush for Brock rush for d pass comple punt 42 yards rt at 03:38. pass complet rush for loss of rush for loss of rush for loss of rush for loss of rush for 9 yar ship Christian, rush for 5 yar k 00:00.	te to M d (bloc <u>Christ</u> 4, to the l 1 yarc 4 yarc ete to C s to the l 3 te to W of 2 yar ards to t of 1 ya ds to t clock ds to t <u>7</u> Frien 1st Dov P 0	lontgom cked) (k tian 20 plays, « NCS34, d to the d to the d to the Carden, e FCS16 plays, « lolcott, rds to the o the FCS output he FCS4 00:06. he NCS <u>plays, 3</u> d ship (wns	hery, B. fo blocked b <u>Nashvi</u> <i>A2 yards</i> , fair catcl NCS35 (e NCS35 (e NCS35 (e NCS39 Cameroi 5, downed <i>B yards</i> , Tyson for he FCS17 CS34, 1S 38 (Potts he FCS37 46, 1ST [49 (Brad <u>35 yards</u> , Christian	or 4 ya by Warr <u>Ille Chi</u> 7:28 h by O (Weath (Weath (Weath (Weath (Weath (Weath 1:46 r 3 yar 7. T DOW J J J J Card DOWN lley, Ke <u>3:38</u> <u>1:20, N</u> sions	rds to the NG <u>nbrod, James</u> <u>ristian 13</u> tero, Blair. erford, A.). vards to the ds to the FCS N FCS (Warn n). en, Cameron FCS (Warmbi vin).	s). NCS42 (Bartol 519 (Carden, nbrod, James).). rod, James).	n, C.).	



Quickie Statistics (2nd quarter only) Friendship Christian vs Nashville Christian (Dec. 1, 2022 at Chattanooga, Tenn.)



		FCS	NCS					
	Score	6	7					
	FIRST DOWNS	4	1					
	RUSHES-YARDS (NET)	11-60						
	PASSING YDS (NET)	1						
	Passes Att-Comp-Int	3-3-0	2-2-0					
	TOTAL OFFENSE PLAYS-YAR	DS 14-61	8-30					
	Fumble Returns-Yards	0-0	0-0					
	Punt Returns-Yards	0-0	1-12					
	Kickoff Returns-Yards	1-52	0-0					
	Interception Returns-Yards	0-0	0-0					
	Punts (Number-Avg)	1-12.0	2-31.5					
	Fumbles-Lost	0-0	0-0					
	Penalties-Yards	0-0	0-0					
	Possession Time	07:21	04:39					
	Third-Down Conversions	2 of 3	0 of 2					
	Fourth-Down Conversions	0 of 0	0 of 0					
Friendship Chr	istian	Nashville Chris	tian					
Rushing	No. Gain Loss Net TD Lg Avg	Rushing	No. Gain Loss Net T	D Lg Avg				
Weekly, Garrett	7 57 13 44 0 25 6.3	Haywood, Brock	2 5 0 5	0 4 2.5				
Wolcott, Tyson	4 18 2 16 0 9 4.0	Curtis, Jared	2 8 8 0	0 8 0.0				
5		Carden, Cameron	1 0 1 -1	0 0 -1.0				
		Holt, Bryson	1 0 4 -4	0 0 -4.0				
Passing	C-A-L Yds TD Long Sack	Passing	C-A-I Yds TD	Long Sack				
Weekly, Garrett	<u>C-A-I Yds TD Long Sack</u> 3-3-0 1 1 4 1	Curtis, Jared	<u>C-A-I Yds TD</u> 2-2-0 30 1	Long Sack 27 1				
Receiving	No. Yards TD Long	Receiving		ong				
Wolcott, Tyson	2 -3 0 3	Warmbrod, James	1 27 1	27				
Montgomery, B.	1 4 1 4	Carden, Cameron	1 3 0	3				
Punting	No. Yds Avg Long In20 TB	Punting	No Yds Ava Long	g In20 TB				
TEAM	No. Yds Avg Long In20 TB 1 12 12.0 12 0 0	Ellis, Jacob	<u>No. Yds Avg Long</u> 2 63 31.5 4	2 1 0				
Punt Returns	No. Yards TD Long	Punt Returns	No. Yards TD Lo	ing				
		Robbins, J.	1 12 0	12				
Kick Returns	No. Yards TD Long	Kick Returns	No. Yards TD Lo	ng				
Smiley, Tyler	1 52 0 52							
Tackles	UA-A Total Sacks TFL	Tackles	UA-A Total Sacks	TFL_				
Weatherford, A.	2-0 2.0 0.0 0.0	Carden, Cameron	3-0 3.0 0.0	1.0				
Wolcott, Tyson	1-1 1.5 1.0 1.5	Potts, Jaden	3-0 3.0 1.0	2.0				
Barton, C.	1-1 1.5 0.0 0.5	Warmbrod, James		0.0				
de Araujo Jorge	1-0 1.0 0.0 1.0	Woodard, Peyton	2-0 2.0 0.0	0.0				
Qtr Time	Scoring Play	5		V-H				
1st 05:00	FCS - Montgomery, B. 56 yd pass from Weekly, Garrett	t (Williams, L. kick), 1-56 0:2	0	7 - 0				
04:48	NCS - Warmbrod, James 95 yd kickoff r			7 - 6				
01:27	FCS - Montgomery, B. 17 yd pass from Weekly, Garrett	t (Williams, L. kick), 4-21 1:4	2	14 - 6				
2nd 07:08	NCS - Warmbrod, James 27 yd pass from Curtis, Jared			0 - 7				
05:24	FCS - Montgomery, B. 4 yd pass from Weekly, Garrett	(Williams, L. kick blockd), 4-4	42 1:28	6 - 7				



Play-by-Play Summary (3rd quarter) Friendship Christian vs Nashville Christian (Dec. 1, 2022 at Chattanooga, Tenn.)

	Start of 3rd quarter, clock 12:00.	
2-5 NCS 49	FCS ball on FCS40.	
	Williams, L. kickoff 49 yards to the NCS11, Holt, Bryson return 20 yards to the NCS31	
	(Stringer, B.; Pruneau, Sammy).	
	TAN drive start at 11:55.	50
1-10 NCS 31 1-10 FCS 34	Curtis, Jared rush for 35 yards to the FCS34, 1ST DOWN NCS (Eakes, Chase). Carden, Cameron rush for 4 yards to the FCS30 (Wolcott, Tyson).	R3
2-6 FCS 30	Curtis, Jared pass incomplete to Warmbrod, James (Eakes, Chase).	
3-6 FCS 30	Curtis, Jared rush for 4 yards to the FCS26 (Wolcott, Tyson).	
4-2 FCS 26	Carden, Cameron rush for 22 yards to the FCS4, 1ST DOWN NCS (Weekly, Garrett).	R4
1-G FCS 04	Holt, Bryson rush for 4 yards to the FCS0, TOUCHDOWN, clock 09:31.	
1-G FCS 03	Martin, Wyatt kick attempt good. Nashville Christian 20, Friendship Christian 20	
	6 plays, 69 yards, 2:26	
	Martin, Wyatt kickoff 60 yards to the FCS0, touchback.	
FRIENDSHIP CHRIS	STIAN drive start at 09:29.	
1-10 FCS 20	Weekly, Garrett rush for no gain to the FCS20 (Carden, Cameron; Potts, Jaden).	
2-10 FCS 20	Weekly, Garrett pass complete to Anthony, C. for 8 yards to the FCS28.	DO
3-2 FCS 28	Weekly, Garrett pass complete to Eakes, Chase for 47 yards to the NCS25, 1ST DOWN FCS	P9
1-10 NCS 25	(Warmbrod, James). Weekly, Garrett pass complete to Montgomery, B. for 13 yards to the NCS12, 1ST DOWN FCS,	P10
1 10 1003 23	out-of-bounds (Tole, Braylon).	110
1-10 NCS 12	Wolcott, Tyson rush for 9 yards to the NCS3 (Woodard, Peyton).	
2-1 NCS 03	Wolcott, Tyson rush for 3 yards to the NCS0, 1ST DOWN FCS, TOUCHDOWN, clock 06:55.	R11
1-G NCS 03	Williams, L. kick attempt good.	
	Friendship Christian 27, Nashville Christian 20	
	<i>6 plays, 80 yards, 2:40</i> Williams, L. kickoff 36 yards to the NCS24, Holt, Bryson return 11 yards to the NCS35	
	(Anthony, C.).	
NASHVILLE CHRIST	TAN drive start at 06:49.	
1-10 NCS 35	Curtis, Jared pass incomplete to Smith, Donovan.	
2-10 NCS 35	Curtis, Jared sacked for loss of 10 yards to the NCS25 (de Araujo Jorge), fumble by	
	Curtis, Jared recovered by NCS Curtis, Jared at NCS25, Curtis, Jared for loss of 4 yards to the NCS21 (Barton, C.).	
3-24 NCS 21	Curtis, Jared pass intercepted by Smiley, Tyler at the NCS35, Smiley, Tyler return 35	
0 21 1100 21	yards to the NCSO, TOUCHDOWN, clock 05:49.	
	3 plays, minus 14 yards, 1:00	
1-G NCS 03	Williams, L. kick attempt good.	
1-G FCS 40	Friendship Christian 34, Nashville Christian 20 PENALTY FCS encroachment 5 yards to the FCS35.	
1-0 103 40	Williams, L. kickoff 47 yards to the NCS18, Smith, Donovan return 13 yards to the NCS31	
	(Caron, Aiden).	
NASHVILLE CHRIST	TAN drive start at 05:44.	
1-10 NCS 31	Carden, Cameron rush for no gain to the NCS31 (Lively, Devin; Barton, C.).	
2-10 NCS 31	Curtis, Jared pass incomplete to Warmbrod, James (Eakes, Chase), PENALTY NCS holding	
2-10 NCS 31	off-setting, PENALTY FCS pass interference off-setting, NO PLAY.	
3-7 NCS 34	Carden, Cameron rush for 3 yards to the NCS34 (Wolcott, Tyson;Weatherford, A.). Curtis, Jared pass complete to Warmbrod, James for 20 yards to the FCS46 (Eakes, Chase),	
0, 100,01	PENALTY NCS illegal block 13 yards to the NCS21, NO PLAY.	
3-20 NCS 21	Curtis, Jared sacked for loss of 2 yards to the NCS19 (Lively, Devin).	
4-22 NCS 19	Timeout Friendship Christian, clock 03:34.	
4-22 NCS 19	Ellis, Jacob punt 34 yards to the FCS47, Anthony, C. return 13 yards to the NCS40	
	(Haywood, Brock).	
	<i>3 plays, minus 12 yards, 2:19</i> STIAN drive start at 03:25.	
1-10 NCS 40	Wolcott, Tyson rush for no gain to the NCS40 (Bradley, Kevin).	
2-10 NCS 40	Wolcott, Tyson rush for 2 yards to the NCS38 (Potts, Jaden).	
3-8 NCS 38	Weekly, Garrett pass incomplete to Anthony, C. (Tole, Braylon).	
4-8 NCS 38	Williams, L. punt 32 yards to the NCS6, downed.	
	<i>3 plays, 2 yards, 1:41</i>	
1-10 NCS 06	TAN drive start at 01:44. Carden, Cameron rush for 5 yards to the NCS11 (Carman, Cason: Barton, C.)	
2-5 NCS 11	Carden, Cameron rush for 5 yards to the NCS11 (Carman, Cason; Barton, C.). Carden, Cameron rush for 9 yards to the NCS20, 1ST DOWN NCS, out-of-bounds (Eakes, Chase).	R5
1-10 NCS 20	Curtis, Jared pass incomplete to Smith, Donovan, QB hurry by Wolcott, Tyson.	
2-10 NCS 20	Curtis, Jared pass complete to Warmbrod, James for 8 yards to the NCS28 (Carman, Cason).	
		R6
3-2 NCS 28	Curtis, Jared rush for 10 yards to the NCS38, 1ST DOWN NCS, out-of-bounds (Weekly,	
3-2 NCS 28	Garrett).	



Play-by-Play Summary (3rd quarter) Friendship Christian vs Nashville Christian (Dec. 1, 2022 at Chattanooga, Tenn.)



		Time		1st D	owns	5	Conver	sions			
Quarter Summary	Score	Poss	R	Р	Х	Т	3rd	4th	Rushing	Passing	Penalties
Friendship Christian	14	04:21	1	_	0	•	1-2	0-0	5-14	3-4-0-68	1-5
Nashville Christian	7	07:29	4	0	0	4	0-3	1-1	13-83	1-5-1-8	1-13



Quickie Statistics (3rd quarter only) Friendship Christian vs Nashville Christian (Dec. 1, 2022 at Chattanooga, Tenn.)



	FCS NCS
Score	14 7
FIRST DOWNS	3 4
RUSHES-YARDS (NET)	5-14 13-83
PASSING YDS (NET)	68 8
Passes Att-Comp-Int	4-3-0 5-1-1
TOTAL OFFENSE PLAYS-YAR	
Fumble Returns-Yards	0-0 0-0
Punt Returns-Yards	1-13 0-0
Kickoff Returns-Yards	0-0 3-44
Interception Returns-Yards	1-35 0-0
Punts (Number-Avg)	1-32.0 1-34.0
Fumbles-Lost	0-0 1-0
Penalties-Yards	1-5 1-13
Possession Time	04:21 07:29
Third-Down Conversions	1 of 2 1 of 4
Fourth-Down Conversions	0 of 0 1 of 1
Friendship Christian	Nashville Christian
Friendship Christian	
Rushing No. Gain Loss Net TD Lg Avg	Rushing No. Gain Loss Net TD Lg Avg
Wolcott, Tyson 4 14 0 14 1 9 3.5	Carden, Cameron 6 43 0 43 0 22 7.2
Weekly, Garrett 1 0 0 0 0 0 0.0	Curtis, Jared 6 48 12 36 0 35 6.0
	Holt, Bryson 1 4 0 4 1 4 4.0
Passing C-A-I Yds TD Long Sack	Passing C-A-I Yds TD Long Sack
Weekly, Garrett 3-4-0 68 0 47 0	Curtis, Jared 1-5-1 8 0 8 2
Receiving No. Yards TD Long	Receiving No. Yards TD Long
Eakes, Chase 1 47 0 47	Warmbrod, James 1 8 0 8
Montgomery, B. 1 13 0 13	
Anthony, C. 1 8 0 8	
Durting No Vdc Avg Long Lo20 TD	Punting No Vds Avg Long In20 TP
Punting No. Yds Avg Long In20 TB Williams, L. 1 32 32.0 32 1 0	PuntingNo.YdsAvgLongIn20TBEllis, Jacob13434.03400
Willdins, L. I 52 52.0 52 I 0	LIIIS, Jacob I 54 54.0 54 0 0
Punt Returns No. Yards TD Long	Punt Returns No. Yards TD Long
Anthony, C. 1 13 0 13	<u></u>
Kick Returns No. Yards TD Long	Kick Returns No. Yards TD Long
	Holt, Bryson 2 31 0 20
	Smith, Donovan 1 13 0 13
Tackles UA-A Total Sacks TFL	Tackles UA-A Total Sacks TFL
Wolcott, Tyson 2-1 2.5 0.0 0.0	Potts, Jaden 1-1 1.5 0.0 0.0
Eakes, Chase 2-0 2.0 0.0 0.0	Haywood, Brock 1-0 1.0 0.0 0.0
Weekly, Garrett 2-0 2.0 0.0 0.0	Warmbrod, James 1-0 1.0 0.0 0.0
Carman, Cason 1-2 2.0 0.0 0.0	Tole, Braylon 1-0 1.0 0.0 0.0
	-
Qtr Time Scoring Play	V-H
1st 05:00 FCS - Montgomery, B. 56 yd pass from Weekly, Garrett	
04:48 NCS - Warmbrod, James 95 yd kickoff ro	
01:27 FCS - Montgomery, B. 17 yd pass from Weekly, Garrett 2nd 07:08 NCS - Warmbrod, James 27 yd pass from Curtis, Jared	
2nd 07:08 NCS - Warmbrod, James 27 yd pass from Curtis, Jared 05:24 FCS - Montgomery, B. 4 yd pass from Weekly, Garrett (
3rd 09:31 NCS - Holt, Bryson 4 yd run (Martin, Wy	
06:55 FCS - Wolcott, Tyson 3 yd run (Williams	
05:49 FCS - Smiley, Tyler 35 yd interception r	
	· · ·



Play-by-Play Summary (4th quarter) Friendship Christian vs Nashville Christian (Dec. 1, 2022 at Chattanooga, Tenn.)



	NCS 41	Start of 4th quarter, clock 12:00.	07
2-7 1-10	NCS 41 NCS 50	Carden, Cameron rush for 9 yards to the 50 yardline, 1ST DOWN NCS (Weekly, Garrett). Carden, Cameron rush for 4 yards to the FCS46 (Weekly, Garrett;Davenport, D.).	R7
	FCS 46	Curtis, Jared pass complete to Satterfield, J. for 27 yards to the FCS19, 1ST DOWN NCS,	P8
		out-of-bounds (Eakes, Chase).	
	FCS 19	Warmbrod, James rush for 19 yards to the FCS0, 1ST DOWN NCS, TOUCHDOWN, clock 10:54.	R9
1-G	FCS 03	Martin, Wyatt kick attempt good.	
		Friendship Christian 34, Nashville Christian 27	
		<i>10 plays, 94 yards, 2:55</i> Martin, Wyatt kickoff 24 yards to the FCS36, Nelson, Reagan return 8 yards to the FCS44	
		(Potts, Jaden).	
FRIENDSH	P CHRIS	STIAN drive start at 10:49.	
1-10 FCS		Weekly, Garrett rush for 11 yards to the NCS45, 1ST DOWN FCS (Bradley, Kevin).	R12
1-10 NC		Wolcott, Tyson rush for loss of 1 yard to the NCS46 (Robbins, J.; Potts, Jaden).	
2-11 NC		Weekly, Garrett rush for 5 yards to the NCS41 (Otero, Blair; Robbins, J.).	
3-6 NC	S 41	Weekly, Garrett pass complete to Montgomery, B. for 8 yards to the NCS33, 1ST DOWN FCS	P13
1-10 NC	5 22	(Warmbrod, James).	
2-16 NC		Weekly, Garrett rush for loss of 6 yards to the NCS39 (Holt, Bryson). Wolcott, Tyson rush for 4 yards to the NCS35 (Carden, Cameron).	
3-12 NC		Weekly, Garrett pass incomplete to 7 (Warmbrod, James).	
4-12 NC		Williams, L. punt 35 yards to the NCSO, touchback.	
1 12 110	000	7 plays, 21 yards, 3:47	
NASHVILL		FIAN drive start at 07:02.	
1-10	NCS 20	Curtis, Jared pass incomplete to Sanders, D	
	NCS 20	Carden, Cameron rush for 8 yards to the NCS28 (Eakes, Chase; Smiley, Tyler).	
	NCS 28	Carden, Cameron rush for 1 yard to the NCS29 (Powers, Reid; Barton, C.).	
4-1		Curtis, Jared rush for 1 yard to the NCS30, 1ST DOWN NCS (Weatherford, A.).	R10
1-10	NCS 30	Curtis, Jared pass complete to Smith, Donovan for 42 yards to the FCS28, 1ST DOWN NCS	P11
1 10		(Montgomery, B.).	
	FCS 28 FCS 23	Curtis, Jared rush for 5 yards to the FCS23 (Smiley, Tyler;Weekly, Garrett). Carden, Cameron rush for loss of 2 yards to the FCS25 (Barton, C.;Lively, Devin).	
3-7	FCS 25	Curtis, Jared pass complete to Smith, Donovan for 20 yards to the FCS5, 1ST DOWN NCS	P12
5-7	105 25	(Montgomery, B.).	112
1-G	FCS 05	Holt, Bryson rush for loss of 1 yard to the FCS6, fumble forced by Lively, Devin, fumble	
		by Holt, Bryson recovered by FCS Eakes, Chase at FCS6, Eakes, Chase for 8 yards to the	
		FCS14 (Curtis, Jared).	
		9 plays, 74 yards, 4:08	
		STIAN drive start at 02:54, FCS ball on FCS14.	
1-10 FCS		Weekly, Garrett pass complete to Montgomery, B. for 8 yards to the FCS22 (Tole, Braylon).	D1 4
2-2 FCS		Weekly, Garrett rush for 8 yards to the FCS30, 1ST DOWN FCS (Santas, Vasili).	R14
1-10 FCS 2-8 FCS		Wolcott, Tyson rush for 2 yards to the FCS32 (Woodard, Peyton). Timeout Nashville Christian, clock 01:56.	
	5 32	Wolcott, Tyson rush for 3 yards to the FCS35 (Woodard, Peyton).	
3-5 FCS		Timeout Nashville Christian, clock 01:49.	
	\$ 35	Timeout Friendship Christian, clock 01:49.	
3-5 FCS	\$ 35	Wolcott, Tyson rush for 2 yards to the FCS37 (Woodard, Peyton).	
4-3 FCS		Timeout Nashville Christian, clock 01:43.	
4-3 FCS	5 37	Williams, L. punt 34 yards to the NCS29, out-of-bounds.	
		5 plays, 23 yards, 1:20	
		FIAN drive start at 01:34.	
	NCS 29 NCS 29	Curtis, Jared pass incomplete to Holt, Bryson.	X13
2-10	NC3 29	Curtis, Jared pass incomplete to Smith, Donovan (Montgomery, B.), PENALTY FCS holding declined, PENALTY FCS pass interference 15 yards to the NCS44, 1ST DOWN NCS, NO PLAY.	×13
1-10	NCS 44	Timeout Friendship Christian, clock 01:16.	
	NCS 44	Curtis, Jared sacked for loss of 10 yards to the NCS34 (de Araujo Jorge).	
	NCS 34	TEAM pass incomplete.	
3-20	NCS 34	Curtis, Jared pass complete to Warmbrod, James for 13 yards to the NCS47, out-of-bounds	
		(Smiley, Tyler).	
4-7	NCS 47	Curtis, Jared pass complete to Satterfield, J. for 14 yards to the FCS39, 1ST DOWN NCS,	P14
	500.05	out-of-bounds.	F 4 =
1-10	FCS 39	Curtis, Jared pass complete to Warmbrod, James for 35 yards to the FCS4, 1ST DOWN NCS,	P15
1 C	FCS 04	out-of-bounds (de Araujo Jorge). Curtis Jared rush for no gain to the ECS4 (Weatherford A)	
	FCS 04 FCS 04	Curtis, Jared rush for no gain to the FCS4 (Weatherford, A.). TEAM pass incomplete.	
	FCS 04	Curtis, Jared pass incomplete to Smith, Donovan (Carman, Cason).	
	FCS 04	Curtis, Jared pass intercepted by Smiley, Tyler at the FCS1, Smiley, Tyler return 0 yards	
		to the FCS1.	
		10 plays, 67 yards, 1:22	



Play-by-Play Summary (4th quarter) Friendship Christian vs Nashville Christian (Dec. 1, 2022 at Chattanooga, Tenn.)



Weekly, Garrett rush for no gain to the FCS1 (Carden, Cameron). End of game, clock 00:00. 1-10 FCS 01

1 play Quarde 0,12

1 play, 0 yards, 0:12											
FINAL SCORE: Friendship Christian 34, Nashville Christian 27											
		Time		1st D	owns	5	Conve	rsions			
Quarter Summary	Score	Poss	R	Ρ	Х	Т	3rd	4th	Rushing	Passing	Penalties
Friendship Christian	0	05:19	2	1	0	3	1-3	0-0	10-28	2-3-0-16	1-15
Nashville Christian	7	06:41	3	5	1	9	1-4	2-3	11-34	6-12-1-151	0-0



Quickie Statistics (4th quarter only) Friendship Christian vs Nashville Christian (Dec. 1, 2022 at Chattanooga, Tenn.)



	FCS NCS	
Score	0 7	
FIRST DOWNS RUSHES-YARDS (NET)	3 9 10-28 11-34	
PASSING YDS (NET)	16 151	
Passes Att-Comp-Int	3-2-0 12-6-1	
TOTAL OFFENSE PLAYS-YAR	DS 13-44 23-185	
Fumble Returns-Yards	1-8 0-0	
Punt Returns-Yards	0-0 0-0	
Kickoff Returns-Yards	1-8 0-0	
Interception Returns-Yards Punts (Number-Avg)	1-0 0-0 2-34.5 0-0.0	
Fumbles-Lost	0-0 1-1	
Penalties-Yards	1-15 0-0	
Possession Time	05:19 06:41	
Third-Down Conversions	1 of 3 1 of 4	
Fourth-Down Conversions	0 of 0 2 of 3	
Friendship Christian	Nashville Christian	
Rushing No. Gain Loss Net TD Lg Avg	Rushing No. Gain Loss	
Weekly, Garrett 5 24 6 18 0 11 3.6	Carden, Cameron 5 22 2	
Wolcott, Tyson 5 11 1 10 0 4 2.0	Warmbrod, James 1 19 0 Holt, Bryson 1 0 1	
	Curtis, Jared 4 6 10	
Passing C-A-I Yds TD Long Sack Weekly, Garrett 2-3-0 16 0 8 0		ds TD Long Sack
Weekly, Garrett 2-3-0 16 0 8 0	Curtis, Jared 6-10-1 1 TEAM 0-2-0	51 0 42 1 0 0 0 0
Receiving No. Yards TD Long Montgomery B 2 16 0 8		TD Long
Montgomery, B. 2 16 0 8	Smith, Donovan262Warmbrod, James248	0 42 0 35
	Satterfield, J. 2 41	0 27
Punting No. Yds Avg Long In20 TB	Punting No. Yds Av	vg Long In20 TB
Williams, L. 2 69 34.5 35 0 1		
Punt Returns No. Yards TD Long	Punt Returns No. Yards	TD Long
Kick Returns No. Yards TD Long	Kick Returns No. Yards	TD Long
Nelson, Reagan 1 8 0 8		
Tackles UA-A Total Sacks TFL	Tackles UA-A Total	Sacks TFL
de Araujo Jorge 2-0 2.0 1.0 1.0	Woodard, Peyton 3-0 3.0	0.0 0.0
Montgomery, B. 2-0 2.0 0.0 0.0	Carden, Cameron 2-0 2.0	0.0 0.0
Weatherford, A. 2-0 2.0 0.0 0.0	Potts, Jaden 1-1 1.5	0.0 0.5
Weekly, Garrett 1-2 2.0 0.0 0.0	Santas, Vasili 1-0 1.0	0.0 0.0
Otr Time Scoring Play		V-H
1st 05:00 FCS - Montgomery, B. 56 yd pass from Weekly, Garrett	(Williams, L. kick), 1-56 0:20	7 - 0
04:48 NCS - Warmbrod, James 95 yd kickoff re		7 - 6
01:27 FCS - Montgomery, B. 17 yd pass from Weekly, Garrett	(Williams, L. kick), 4-21 1:42	14 - 6
2nd 07:08 NCS - Warmbrod, James 27 yd pass from Curtis, Jared		14 - 13
05:24 FCS - Montgomery, B. 4 yd pass from Weekly, Garrett (3rd 09:31 NCS - Holt, Bryson 4 yd run (Martin, Wy		20 - 13 20 - 20
3rd 09:31 NCS - Holt, Bryson 4 yd run (Martin, Wy 06:55 FCS - Wolcott, Tyson 3 yd run (Williams		20 - 20 27 - 20
05:49 FCS - Smiley, Tyler 35 yd interception re		34 - 20
4th 10:54 NCS - Warmbrod, James 19 yd run (Mar		0 - 7



10:54

4th

Quickie Statistics (Final) Friendship Christian vs Nashville Christian (Dec. 1, 2022 at Chattanooga, Tenn.)

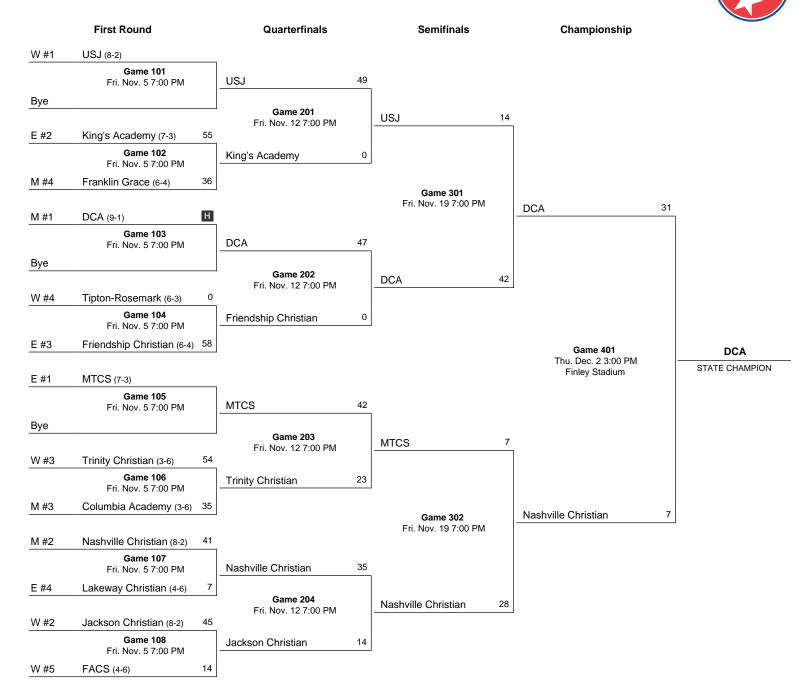


34 - 27

	FCS	NCS
Score	FCS34	<u>NCS</u> 27
FIRST DOWNS	14	15
RUSHES-YARDS (NET)	37-154	33-126
PASSING YDS (NET)	166	195
Passes Att-Comp-Int	16-13-0	23-10-3
TOTAL OFFENSE PLAYS-YARI		56-321
Fumble Returns-Yards	1-8	0-0
Punt Returns-Yards	1-13	2-20
Kickoff Returns-Yards	2-60	4-139
Interception Returns-Yards	3-36	0-0
Punts (Number-Avg)	5-30.6	4-31.5
Fumbles-Lost	0-0	2-1
Penalties-Yards	4-30	2-23
Possession Time	26:30	21:30
Third-Down Conversions	5 of 12	3 of 12
Fourth-Down Conversions	1 of 2	3 of 4
Red-Zone Scores-Chances	3-3	3-5
Friendship Christian	Nashville Christ	ian
-		
Rushing No. Gain Loss Net TD Lg Avg	Rushing	No. Gain Loss Net TD Lg Avg 14 72 3 69 0 22 4.9
Weekly, Garrett1711319940255.5Wolcott, Tyson2063360193.0	Carden, Cameron Curtis, Jared	14 72 3 69 0 22 4.9 12 62 30 32 0 35 2.7
Wolcott, Tysoff 20 05 5 00 1 9 5.0	Warmbrod, James	2 21 0 21 1 19 10.5
	Haywood, Brock	2 5 0 5 0 4 2.5
	haywood, brook	
Passing C-A-I Yds TD Long Sack	Passing	C-A-I Yds TD Long Sack
Weekly, Garrett 13-16-0 166 3 56 1	Curtis, Jared	10-21-3 195 1 42 4
	TEAM	0-2-0 0 0 0 0
Desciving No. Vanda TD Lang	Dessiving	No Varda TD Large
Receiving No. Yards TD Long Montgomery, B. 7 111 3 56	Receiving	No. Yards TD Long
Montgomery, B. 7 111 3 56 Eakes, Chase 2 51 0 47	Warmbrod, James Smith, Donovan	4 83 1 35 3 68 0 42
Anthony, C. 2 7 0 8	Satterfield, J.	2 41 0 27
Wolcott, Tyson 2 -3 0 3	Carden, Cameron	1 3 0 3
Punting No. Yds Avg Long In20 TB	Punting	No. Yds Avg Long In20 TB
Williams, L. 4 141 35.2 40 2 1	Ellis, Jacob	4 126 31.5 42 1 0
TEAM11212.01200		
Punt Returns No. Yards TD Long	Punt Returns	No. Yards TD Long
Punt Returns No. Yards TD Long Anthony, C. 1 13 0 13	Smith, Donovan	No. Yards TD Long 1 8 0 8
Anthony, 6. 1 13 0 13	Robbins, J.	1 12 0 12
Kick Returns No. Yards TD Long	Kick Returns	<u>No. Yards TD Long</u>
Smiley, Tyler 1 52 0 52	Holt, Bryson	2 31 0 20
Nelson, Reagan 1 8 0 8	Smith, Donovan	1 13 0 13
Tackles UA-A Total Sacks TFL	Tacklos	LIA A Total Sacks TEL
Tackles UA-A Total Sacks TFL Eakes, Chase 4-3 5.5 0.0 0.0	Tackles Woodard, Peyton	UA-A Total Sacks TFL 9-0 9.0 0.0 1.0
Weatherford, A. 4-3 5.5 0.0 0.0	Carden, Cameron	6-3 7.5 0.0 1.0
Wolcott, Tyson 4-2 5.0 1.0 1.5	Potts, Jaden	6-2 7.0 1.0 2.5
Weekly, Garrett 3-3 4.5 0.0 0.0	Warmbrod, James	5-1 5.5 0.0 0.0
5.		
Qtr Time Scoring Play	A.000 1 1111 4	V-H
1st 05:00 FCS - Montgomery, B. 56 yd pass from Weekly, Garrett		
04:48 NCS - Warmbrod, James 95 yd kickoff re		
01:27 FCS - Montgomery, B. 17 yd pass from Weekly, Garrett		
2nd 07:08 NCS - Warmbrod, James 27 yd pass from Curtis, Jared 05:24 FCS - Montgomery, B. 4 yd pass from Weekly, Garrett (
3rd 09:31 NCS - Holt, Bryson 4 yd run (Martin, Wy		20 - 13
06:55 FCS - Wolcott, Tyson 3 yd run (Waltin, Wy		20 - 20 27 - 20
05:49 FCS - Smiley, Tyler 35 yd interception re		
4th 10:54 NCS - Warmbrod James 19 vd run (Mar		

NCS - Warmbrod, James 19 yd run (Martin, Wyatt kick), 10-94 2:50

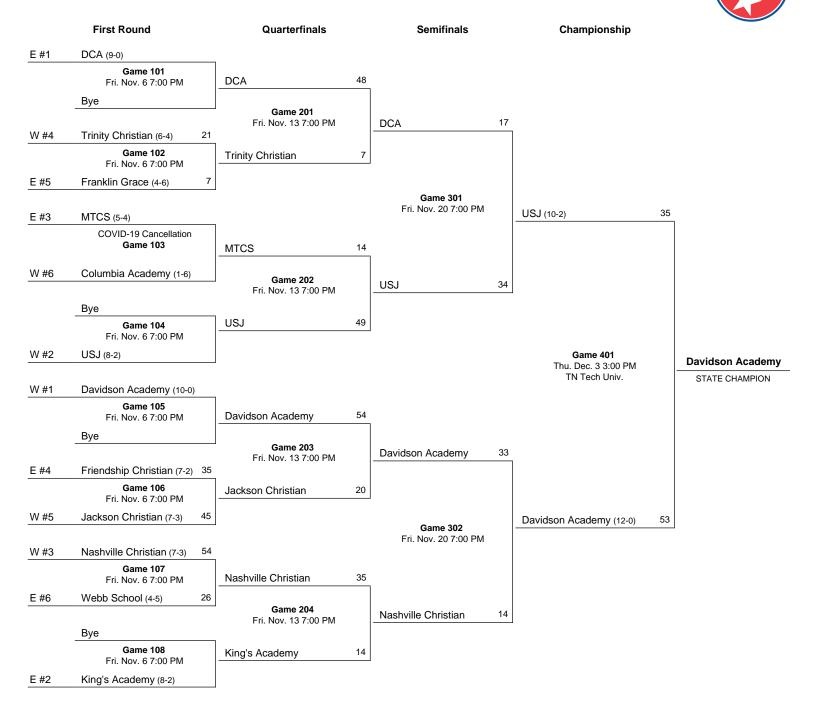
November 5 - December 2, 2021



Notes:

All times are local time. If the #2 Middle and #2 West teams meet in the Quarterfinals, the #2 Middle team will host. The higher seeded team will host the Semifinal Round. If two schools are the same seed, in odd-numbered years the top team in each bracket shall be the host team.

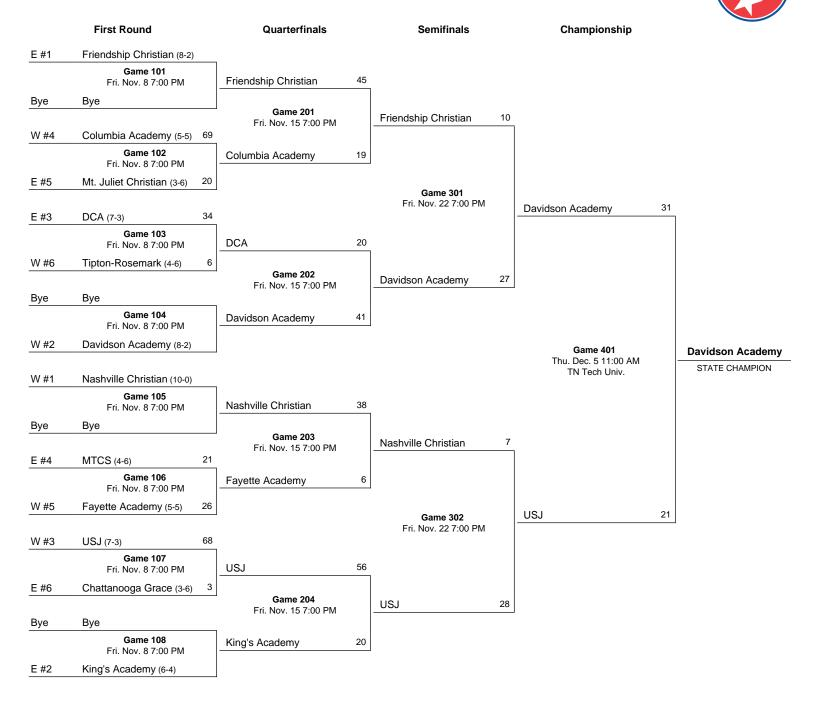
November 6 - December 3, 2020



Notes:

All times are local time. In the semifinal round the higher seeded team in each bracket shall host. If the two teams are the same seed, in even-numbered years the bottom team in each bracket shall be the host team.

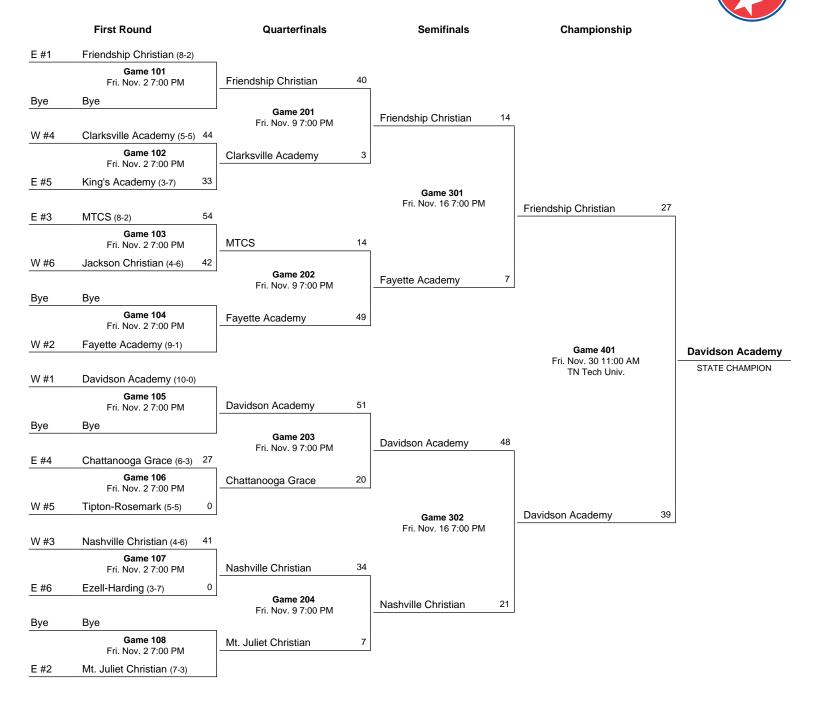
November 8 - December 5, 2019



Notes:

All times are local time. In the semifinal round the higher seeded team in each bracket shall host. If the two teams are the same seed, in odd-numbered years the top team in each bracket shall be the host team.

November 2 - November 30, 2018



Notes:

All times are local time. In the semifinal round the higher seeded team in each bracket shall host. If the two teams are the same seed, in even-numbered years the bottom team in each bracket shall be the host team.

Scoring Summary (Final) 2018 TSSAA Blue Cross Bowl Friendship Christian vs Davidson Academy (Nov 30, 2018 at Cookeville, Tenn.)

Friendship Christian (10-3) vs. Davidson Academy (13-0) Date: Nov 30, 2018 • Site: Cookeville, Tenn. • Stadium: Tucker Stadium Attendance:

Score by Quarters	1	2	3	4	Total
Friendship Christian	0	14	7	6	27
Davidson Academy	0	13	19	7	39

<u>Qtr Time Scoring Play</u>	V-H
2nd 07:18 FCS - Holcombe, Cade 80 yd pass from Seagraves, J. (Kane, Neill kick), 1-80 0:14	7 - 0
04:31 DAVIDAC - Hewitt, Da'joun 5 yd run (Brooks, Lauren kick failed), 7-67 2:47	7 - 6
O2: 28 DAVIDAC - Swann, Wilson 5 yd pass from Norton, Stone (Brooks, Lauren kick), 5-23 2:03	7 - 13
00:25 FCS - Seagraves, J. 14 yd run (Kane, Neill kick), 6-50 2:03	14 - 13
3rd O9:57 DAVIDAC - Vetetoe, Jared 38 yd pass from Norton, Stone (Hewitt, Da'joun rush failed), 5-63 2:03	14 - 19
07:11 FCS - Seagraves, J. 4 yd run (Kane, Neill kick), 5-60 2:41	21 - 19
O2: 49 DAVIDAC - Rice, Jaiden 33 yd pass from Norton, Stone (Brooks, Lauren kick), 10-70 4:22	21 - 26
01:16 DAVIDAC - Hewitt, Da'joun 2 yd run (Brooks, Lauren kick failed), 4-44 0:45	21 - 32
4th O6: 31 DAVIDAC - Rice, Jaiden 93 yd pass from Norton, Stone (Brooks, Lauren kick), 1-93 0:17	21 - 39
O2: 49 FCS - Eskew, Jackson 24 yd pass from Reece, Braden (Kane, Neill kick failed), 12-64 3:42	27 - 39

Kickoff time: 11:07 am • End of Game: 1:58 PM • Total elapsed time: 2:51 Officials: Referee: Mich.Hollowell; Umpire: Eric Bradford; Linesman: Maverick Mosley; Line judge: Bronson Reaves; Back judge: James Davis; Field judge: James Wiseman; Side judge: Mike Northcutt; Center judge: Pack/Pack C/P; Temperature: 59 • Wind: 5-10SW • Weather: Warm with Showers Davidson Academy's Stone Norton was named MVP.

Team Statistics (Final) 2018 TSSAA Blue Cross Bowl Friendship Christian vs Davidson Academy (Nov 30, 2018 at Cookeville, Tenn.)

FI RST DOWNS 11 12 Rushing 4 9 Passing 5 12 Penalty 2 1 NET YARDS RUSHI NG 92 167 Rushing Attempts 30 36 Average Per Rush 3.1 4.6 Rushing Touchdowns 2 2 Yards Gained Rushing 116 195 Yards Lost Rushing 24 28 NET YARDS PASSI NG 222 377 Completions-Attempts-Int 7-19-1 19-30-1 Average Per Completion 31.7 19.8 Passing Touchdowns 2 4 TOTAL OFFENSE YARDS 314 544 Total offense plays 49 66 Average Gain Per Play 6.4 8.2 Fumbles: Number-Lost 3-2 1-0 Penaltities: Number-Yards 10-73 12-103 Inside 20 1 0 0 S0 + Yards 0 0 1 Pair		FCS	DAVIDAC
Passing 5 12 Penalty 2 1 NET YARDS RUSHI NG 92 167 Rushing Attempts 30 36 Average Per Rush 3.1 4.6 Rushing Touchdowns 2 2 Yards Gained Rushing 116 195 Yards Lost Rushing 24 28 NET YARDS PASSI NG 222 377 Completions-Attempts-Int 7-19-1 19-30-1 Average Per Completion 31.7 19.8 Passing Touchdowns 2 4 TOTAL OFFENSE YARDS 314 544 Total offense plays 49 66 Average Gain Per Play 6.4 8.2 Fumbles: Number-Lost 3-2 1-0 Penalties: Number-Vards 10-73 12-103 PUNTS-YARDS 4-164 3-102 Average Yards Per Punt 41.0 34.0 Net Yards Per Punt 40.5 27.3 Inside 20 1 0 0 <t< td=""><td>FIRST DOWNS</td><td></td><td></td></t<>	FIRST DOWNS		
Passing 5 12 Penalty 2 1 NET YARDS RUSHI NG 92 167 Rushing Attempts 30 36 Average Per Rush 3.1 4.6 Rushing Touchdowns 2 2 Yards Gained Rushing 116 195 Yards Lost Rushing 24 28 NET YARDS PASSI NG 222 377 Completions-Attempts-Int 7-19-1 19-30-1 Average Per Completion 31.7 19.8 Passing Touchdowns 2 4 TOTAL OFFENSE YARDS 314 544 Total offense plays 49 66 Average Gain Per Play 6.4 8.2 Fumbles: Number-Vards 10-73 12-103 PUNTS-YARDS 4-164 3-102 Average Yards Per Punt 41.0 34.0 Net Yards Per Punt 40.5 27.3 Inside 20 1 0 0 Touchbacks 0 1 0		4	
NET YARDS RUSHING 92 167 Rushing Attempts 30 36 Average Per Rush 3.1 4.6 Rushing Touchdowns 2 2 Yards Gained Rushing 116 195 Yards Lost Rushing 24 28 NET YARDS PASSING 222 377 Completions-Attempts-Int 7-19-1 19-30-1 Average Per Attempt 11.7 12.6 Average Per Completion 31.7 19.8 Passing Touchdowns 2 4 TOTAL OFFENSE YARDS 314 544 Total offense plays 49 66 Average Gain Per Play 6.4 8.2 Fumbles: Number-Lost 3-2 1-0 Penalties: Number-Yards 10-73 12-103 PUNTS-YARDS 4-164 3-102 Average Yards Per Punt 40.5 27.3 Inside 20 1 0 0 Touchbacks 0 10 10 Fair catch 0 <t< td=""><td></td><td>5</td><td>12</td></t<>		5	12
Rushing Attempts 30 36 Average Per Rush 3.1 4.6 Rushing Touchdowns 2 2 Yards Gained Rushing 116 195 Yards Lost Rushing 24 28 NET YARDS PASSI NG 222 377 Completions-Attempts-Int 7-19-1 19-30-1 Average Per Attempt 11.7 12.6 Average Per Completion 31.7 19.8 Passing Touchdowns 2 4 TOTAL OFFENSE YARDS 314 544 Total offense plays 49 66 Average Gain Per Play 6.4 8.2 Fumbles: Number-Lost 3-2 1-0 Penalties: Number-Yards 10-73 12-103 PUNTS-VARDS 4-164 3-102 Average Yards Per Punt 40.5 27.3 Inside 20 1 0 0 Touchbacks 0 19 0 Average Yards Per Kickoff 34.2 33.7 Net Yards Per Kickoff	Penalty	2	1
Average Per Rush 3.1 4.6 Rushing Touchdowns 2 2 Yards Gained Rushing 116 195 Yards Lost Rushing 24 28 NET YARDS PASSI NG 222 377 Completions-Attempts-Int 7-19-1 19-30-1 Average Per Completion 31.7 19.8 Passing Touchdowns 2 4 TOTAL OFFENSE YARDS 314 544 Total offense plays 49 66 Average Gain Per Play 6.4 8.2 Fumbles: Number-Lost 3-2 1-0 Penalties: Number-Vards 10-73 12-103 PUNTS-YARDS 4-164 3-102 Average Yards Per Punt 40.5 27.3 Inside 20 1 0 0 Touchbacks 0 1 1 Raverage Yards Per Kickoff 34.2 33.7 Net Yards Per Kickoff 34.2 33.7 Net Yards Per Kickoff 34.2 34.4 Touchbacks	NET YARDS RUSHING	92	167
Rushing Touchdowns 2 2 Yards Gained Rushing 116 195 Yards Lost Rushing 24 28 NET YARDS PASSI NG 222 377 Completions-Attempts-Int 7-19-1 19-30-1 Average Per Attempt 11.7 12.6 Average Per Completion 31.7 19.8 Passing Touchdowns 2 4 TOTAL OFFENSE YARDS 314 544 Total offense plays 49 66 Average Gain Per Play 6.4 8.2 Fumbles: Number-Lost 3-2 1-0 Penalties: Number-Yards 10-73 12-103 PUNTS-YARDS 4-164 3-102 Average Yards Per Punt 41.0 34.0 Net Yards Per Punt 40.5 27.3 Inside 20 1 0 0 Touchbacks 0 11 7-236 Average Yards Per Kickoff 34.2 33.7 Net Yards Per Kickoff 26.8 24.4 Touchbacks	Rushing Attempts	30	36
Yards Gained Rushing 116 195 Yards Lost Rushing 24 28 NET YARDS PASSI NG 222 377 Completions-Attempts-Int 7-19-1 19-30-1 Average Per Attempt 11.7 12.6 Average Per Completion 31.7 19.8 Passing Touchdowns 2 4 TOTAL OFFENSE YARDS 314 544 Total offense plays 49 66 Average Gain Per Play 6.4 8.2 Fumbles: Number-Lost 3-2 1-0 Penalties: Number-Yards 10-73 12-103 PUNTS-YARDS 4-164 3-102 Average Yards Per Punt 40.5 27.3 Inside 20 1 0 50+ So+ Yards 0 0 1 Fair catch 0 0 0 Average Yards Per Kickoff 26.8 24.4 Touchbacks 0 0 0 Patr Ards Per Kickoff 26.8 24.44 10 Touchbacks 0 0 0 0	Average Per Rush		4.6
Yards Lost Rushing 24 28 NET YARDS PASSI NG 222 377 Completions-Attempts-Int 7-19-1 19-30-1 Average Per Completion 31.7 19.8 Passing Touchdowns 2 4 TOTAL OFFENSE YARDS 314 544 Total offense plays 49 66 Average Gain Per Play 6.4 8.2 Fumbles: Number-Lost 3-2 1-0 Penalties: Number-Yards 10-73 12-103 PUNTS-YARDS 4-164 3-102 Average Yards Per Punt 41.0 34.0 Net Yards Per Punt 40.5 27.3 Inside 20 1 0 0 Touchbacks 0 1 0 S0+ Yards 0 0 0 Fair catch 0 0 0 KICKOFFS-YARDS 4-137 7-236 Average Yards Per Kickoff 34.2 33.7 Net Yards Per Kickoff 26.8 24.4 Touchbacks			
NET YARDS PASSING 222 377 Completions-Attempts-Int 7-19-1 19-30-1 Average Per Attempt 11.7 12.6 Average Per Completion 31.7 19.8 Passing Touchdowns 2 4 TOTAL OFFENSE YARDS 314 544 Total offense plays 49 6.6 Average Gain Per Play 6.4 8.2 Fumbles: Number-Lost 3-2 1-0 Penalties: Number-Yards 10-73 12-103 PUNTS-YARDS 4-164 3-102 Average Yards Per Punt 40.5 27.3 Inside 20 1 0 50+ Yards 0 1 Fair catch 0 0 KICKOFFS-YARDS 4-137 7-236 Average Yards Per Kickoff 34.2 33.7 Net Yards Per Kickoff 34.2 33.7 Net Yards Per Kickoff 26.8 24.4 Touchbacks 0 0 Punt returns: Number-Yards-TD 0-00 1-2-0 <td></td> <td></td> <td></td>			
Completions-Attempts-Int 7-19-1 19-30-1 Average Per Attempt 11.7 12.6 Average Per Completion 31.7 19.8 Passing Touchdowns 2 4 TOTAL OFFENSE YARDS 314 544 Total offense plays 49 66 Average Gain Per Play 6.4 8.2 Fumbles: Number-Lost 3-2 1-0 Penalties: Number-Yards 10-73 12-103 PuNTS-YARDS 4-164 3-102 Average Yards Per Punt 41.0 34.0 Net Yards Per Punt 40.5 27.3 Inside 20 1 0 0 Touchbacks 0 1 1 Fair catch 0 0 1 Fair catch 0 0 1 Touchbacks 0 0 0 Fair catch Yards 0 0 0 Fair catch Yards 0 0 0 Fair catch Yards 0 0 0			
Average Per Attempt 11.7 12.6 Average Per Completion 31.7 19.8 Passing Touchdowns 2 4 TOTAL OFFENSE YARDS 314 544 Total offense plays 49 66 Average Gain Per Play 6.4 8.2 Fumbles: Number-Lost 3-2 1-0 Penalties: Number-Yards 10-73 12-103 PUNTS-YARDS 4-164 3-102 Average Yards Per Punt 41.0 34.0 Net Yards Per Punt 40.5 27.3 Inside 20 1 0 50+ Sof+ Yards 0 0 1 Fair catch 0 0 0 KICKOFFS-YARDS 4-137 7-236 Average Yards Per Kickoff 34.2 33.7 Net Yards Per Kickoff 34.2 33.7 Net Yards Per Kickoff 34.2 3.7 Net Yards Per Kickoff 34.2 3.7 Net Yards Per Return 0.0 0 Punt returns: Number-Yards-TD 0-0-0 1-0-0 Average Per Return			
Average Per Completion 31.7 19.8 Passing Touchdowns 2 4 TOTAL OFFENSE YARDS 314 544 Total offense plays 49 66 Average Gain Per Play 6.4 8.2 Fumbles: Number-Lost 3-2 1-0 Penalties: Number-Yards 10-73 12-103 PUNTS-YARDS 4-164 3-102 Average Yards Per Punt 40.5 27.3 Inside 20 1 0 50+ Yards 0 0 Touchbacks 0 1 64 23.7 1 Fair catch 0 0 CKOFFS-YARDS 4-137 7-236 Average Yards Per Kickoff 34.2 33.7 Net Yards Per Kickoff 26.8 24.4 Touchbacks 0 0 0 Punt returns: Number-Yards-TD 0-00 1-20 Average Per Return 0.0 20 Kickoff returns: Number-Yds-TD 0-00 0-00 M	· ·		
Passing Touchdowns 2 4 TOTAL OFFENSE YARDS 314 544 Total offense plays 49 66 Average Gain Per Play 6.4 8.2 Fumbles: Number-Lost 3-2 1-0 Penalties: Number-Yards 10-73 12-103 PUNTS-YARDS 4-164 3-102 Average Yards Per Punt 41.0 34.0 Net Yards Per Punt 40.5 27.3 Inside 20 1 0 50+ Yards 0 1 Fair catch 0 0 Touchbacks 0 1 Fair catch 0 0 KICKOFFS-YARDS 4-137 7-236 Average Yards Per Kickoff 34.2 33.7 Net Yards Per Kickoff 26.8 24.4 Touchbacks 0 0 Fair Catch Yards 0 0 Punt returns: Number-Yds-TD 6-65-0 4-30-0 Average Per Return 10.8 7.5 Interceptions: Numbe			
TOTAL OFFENSE YARDS 314 544 Total offense plays 49 66 Average Gain Per Play 6.4 8.2 Fumbles: Number-Lost 3-2 1-0 Penalties: Number-Yards 10-73 12-103 PUNTS-YARDS 4-164 3-102 Average Yards Per Punt 41.0 34.0 Net Yards Per Punt 40.5 27.3 Inside 20 1 0 50+ Yards 0 0 Touchbacks 0 1 Fair catch 0 0 VCKOFFS-YARDS 4-137 7-236 Average Yards Per Kickoff 34.2 33.7 Net Yards Per Kickoff 26.8 24.4 Touchbacks 0 0 0 Punt returns: Number-Yards-TD 0-0-0 1-2-0 Average Per Return 0.0 2.0 Kickoff returns: Number-Yds-TD 6-65-0 4-30-0 Average Per Return 10.8 7.5 Interceptions: Number-Yds-TD 1-0-0			
Total offense plays 49 66 Average Gain Per Play 6.4 8.2 Fumbles: Number-Lost 3-2 1-0 Penalties: Number-Yards 10-73 12-103 PUNTS-YARDS 4-164 3-102 Average Yards Per Punt 41.0 34.0 Net Yards Per Punt 40.5 27.3 Inside 20 1 0 50+ Yards 0 0 Touchbacks 0 1 Fair catch 0 0 KICKOFFS-YARDS 4-137 7-236 Average Yards Per Kickoff 34.2 33.7 Net Yards Per Kickoff 26.8 24.4 Touchbacks 0 0 Average Pards Per Kickoff 26.8 24.4 Touchbacks 0 0 Punt returns: Number-Yards-TD 0-0-0 1-2-0 Average Per Return 0.0 2.0 Kickoff returns: Number-Yds-TD 0-0-0 0 Average Per Return 10.8 7.5 Interceptions: Number-Yds-TD 0-0-0 0 Fumble			•
Average Gain Per Play 6.4 8.2 Fumbles: Number-Lost 3-2 1-0 Penalties: Number-Yards 10-73 12-103 PUNTS-YARDS 4-164 3-102 Average Yards Per Punt 41.0 34.0 Net Yards Per Punt 40.5 27.3 Inside 20 1 0 50+ Yards 0 0 Touchbacks 0 1 Fair catch 0 0 KICKOFFS-YARDS 4-137 7-236 Average Yards Per Kickoff 34.2 33.7 Net Yards Per Kickoff 34.2 33.7 Net Yards Per Kickoff 26.8 24.4 Touchbacks 0 0 Punt returns: Number-Yards-TD 0-00 1-20 Average Per Return 0.0 2.0 Kickoff returns: Number-Yds-TD 6-65-0 4-30-0 Average Per Return 10.8 7.5 Interceptions: Number-Yds-TD 0-0-0 0-0-0 Fumble Returns: Number-Yds-TD 0-0-0			
Fumbles: Number-Lost 3-2 1-0 Penalties: Number-Yards 10-73 12-103 PUNTS-YARDS 4-164 3-102 Average Yards Per Punt 41.0 34.0 Net Yards Per Punt 40.5 27.3 Inside 20 1 0 50+ Yards 0 0 Touchbacks 0 1 Fair catch 0 0 KICKOFFS-YARDS 4-137 7-236 Average Yards Per Kickoff 34.2 33.7 Net Yards Per Kickoff 34.2 33.7 Net Yards Per Kickoff 26.8 24.4 Touchbacks 0 0 Pair Catch Yards 0 0 Punt returns: Number-Yards-TD 0-0-0 1-20 Average Per Return 0.0 2.0 Kickoff returns: Number-Yds-TD 6-65-0 4-30-0 Average Per Return 10.8 7.5 Interceptions: Number-Yds-TD 0-0-0 0-0-0 Fumble Returns: Number-Yds-TD 0-0-0 <t< td=""><td></td><td></td><td></td></t<>			
Penalties: Number-Yards 10-73 12-103 PUNTS-YARDS 4-164 3-102 Average Yards Per Punt 41.0 34.0 Net Yards Per Punt 40.5 27.3 Inside 20 1 0 50+ Yards 0 0 Touchbacks 0 1 Fair catch 0 0 KICKOFFS-YARDS 4-137 7-236 Average Yards Per Kickoff 34.2 33.7 Net Yards Per Kickoff 26.8 24.4 Touchbacks 0 0 Average Yards Per Kickoff 26.8 24.4 Touchbacks 0 0 Punt returns: Number-Yards-TD 0-0-0 1-2-0 Average Per Return 0.0 2.0 Kickoff returns: Number-Yds-TD 6-65-0 4-30-0 Average Per Return 10.8 7.5 Interceptions: Number-Yds-TD 1-0-0 1-18-0 Fumble Returns: Number-Yds-TD 0 0 0 Possession Time 21:27	e j		
PUNTS-YARDS 4-164 3-102 Average Yards Per Punt 41.0 34.0 Net Yards Per Punt 40.5 27.3 Inside 20 1 0 50+ Yards 0 0 Touchbacks 0 1 Fair catch 0 0 KICKOFFS-YARDS 4-137 7-236 Average Yards Per Kickoff 34.2 33.7 Net Yards Per Kickoff 26.8 24.4 Touchbacks 0 0 Fair Catch Yards Per Kickoff 26.8 24.4 Touchbacks 0 0 Fair Catch Yards 0 0 Punt returns: Number-Yads-TD 0-0-0 1-2-0 Average Per Return 0.0 2.0 Kickoff returns: Number-Yds-TD 6-65-0 4-30-0 Average Per Return 10.8 7.5 Interceptions: Number-Yds-TD 0-0-0 0 Fumble Returns: Number-Yds-TD 0-0-0 0 Possession Time 21:27 26:33			
Average Yards Per Punt 41.0 34.0 Net Yards Per Punt 40.5 27.3 Inside 20 1 0 50+ Yards 0 0 Touchbacks 0 1 Fair catch 0 0 KICKOFFS-YARDS 4-137 7-236 Average Yards Per Kickoff 34.2 33.7 Net Yards Per Kickoff 26.8 24.4 Touchbacks 0 0 Pair Catch Yards Per Kickoff 26.8 24.4 Touchbacks 0 0 Per Ketwords 0 0 Punt returns: Number-Yards-TD 0-0-0 1-2-0 Average Per Return 0.0 2.0 Kickoff returns: Number-Yds-TD 6-65-0 4-30-0 Average Per Return 10.8 7.5 Interceptions: Number-Yds-TD 1-0-0 1-18-0 Fumble Returns: Number-Yds-TD 0-0-0 0 Possession Time 21:27 26:33 1st Quarter 4:55 7:05			
Net Yards Per Punt 40.5 27.3 Inside 20 1 0 50+ Yards 0 0 Touchbacks 0 1 Fair catch 0 0 KICKOFFS-YARDS 4-137 7-236 Average Yards Per Kickoff 34.2 33.7 Net Yards Per Kickoff 26.8 24.4 Touchbacks 0 0 Pair Catch Yards Per Kickoff 26.8 24.4 Touchbacks 0 0 Pair Catch Yards 0 0 Punt returns: Number-Yards-TD 0-0-0 1-2-0 Average Per Return 0.0 2.0 Kickoff returns: Number-Yds-TD 6-65-0 4-30-0 Average Per Return 10.8 7.5 Interceptions: Number-Yds-TD 1-0-0 1-18-0 Fumble Returns: Number-Yds-TD 0-0-0 0 Mourter 5:33 6:27 2nd Quarter 4:55 7:05 3rd Quarter 4:50 7:10 <			
Inside 20 1 0 50+ Yards 0 0 Touchbacks 0 1 Fair catch 0 0 KICKOFFS-YARDS 4-137 7-236 Average Yards Per Kickoff 34.2 33.7 Net Yards Per Kickoff 26.8 24.4 Touchbacks 0 0 Fair Catch Yards 0 0 Punt returns: Number-Yards-TD 0-0-0 1-2-0 Average Per Return 0.0 2.0 Kickoff returns: Number-Yds-TD 6-65-0 4-30-0 Average Per Return 10.8 7.5 Interceptions: Number-Yds-TD 1-0-0 1-18-0 Fumble Returns: Number-Yds-TD 0-0-0 0 Possession Time 21:27 26:33 1st Quarter 5:33 6:27 2nd Quarter 4:55 <			
50+ Yards 0 0 Touchbacks 0 1 Fair catch 0 0 KICKOFFS-YARDS 4-137 7-236 Average Yards Per Kickoff 34.2 33.7 Net Yards Per Kickoff 26.8 24.4 Touchbacks 0 0 Fair Catch Yards 0 0 Punt returns: Number-Yards-TD 0-0-0 1-2-0 Average Per Return 0.0 2.0 Kickoff returns: Number-Yds-TD 6-65-0 4-30-0 Average Per Return 10.8 7.5 Interceptions: Number-Yds-TD 1-0-0 1-18-0 Fumble Returns: Number-Yds-TD 0-0-0 0 Fumble Returns: Number-Yds-TD 0-0-0 0 <t< td=""><td></td><td></td><td></td></t<>			
Touchbacks 0 1 Fair catch 0 0 KICKOFFS-YARDS 4-137 7-236 Average Yards Per Kickoff 34.2 33.7 Net Yards Per Kickoff 26.8 24.4 Touchbacks 0 0 Fair Catch Yards 0 0 Punt returns: Number-Yards-TD 0-0-0 1-2-0 Average Per Return 0.0 2.0 Kickoff returns: Number-Yds-TD 6-65-0 4-30-0 Average Per Return 10.8 7.5 Interceptions: Number-Yds-TD 1-0-0 1-18-0 Fumble Returns: Number-Yds-TD 0-0-0 0 Fumble Returns: Number-Yds-TD 0-0-0 0 Miscellaneous Yards 0 0 0 Possession Time 21:27 26:33 1st Quarter 4:55 7:05 3rd Quarter 4:50 7:10 4th Quarter 5:51 Third-Down Conversions 4 of 11 8 of 12 Fourth-Down Conversions 1 of 2 0 of 1 1 <			
Fair catch 0 0 KICKOFFS-YARDS 4-137 7-236 Average Yards Per Kickoff 34.2 33.7 Net Yards Per Kickoff 26.8 24.4 Touchbacks 0 0 Fair Catch Yards 0 0 Punt returns: Number-Yards-TD 0-0-0 1-2-0 Average Per Return 0.0 2.0 Kickoff returns: Number-Yds-TD 6-65-0 4-30-0 Average Per Return 10.8 7.5 Interceptions: Number-Yds-TD 1-0-0 1-18-0 Fumble Returns: Number-Yds-TD 0-0-0 0 Miscellaneous Yards 0 0 Possession Time 21:27 26:33 1st Quarter 5:33 6:27 2nd Quarter 4:55 7:05 3rd Quarter 4:50 7:10 4th Quarter 6:09 5:51 Third-Down Conversions 1 of 1 8 of 12 Fourth-Down Conversions 1 of 2 0 of 1 Red-Zone Scores-Chances 2-2 4-6 Touchdowns 2-2 4-6			
KICKOFFS-YARDS 4-137 7-236 Average Yards Per Kickoff 34.2 33.7 Net Yards Per Kickoff 26.8 24.4 Touchbacks 0 0 Fair Catch Yards 0 0 Punt returns: Number-Yards-TD 0-0-0 1-2-0 Average Per Return 0.0 2.0 Kickoff returns: Number-Yds-TD 6-65-0 4-30-0 Average Per Return 10.8 7.5 Interceptions: Number-Yds-TD 1-0-0 1-18-0 Fumble Returns: Number-Yds-TD 0-0-0 0 Miscellaneous Yards 0 0 0 Possession Time 21:27 26:33 1st Quarter 5:33 6:27 2nd Quarter 4:55 7:05 3rd Quarter 4:50 7:10 4th Quarter 6:09 5:51 1hird-Down Conversions 1 of 2 0 of 1 Red-Zone Scores-Chances 2-2 4-6 4-6 1 8 of 12 Fourth-Down Conversions 1 of 2 0 of 1 1 Red-Zone Scores-Chances 2-2 4-6 4-6 4-6 4-6			
Average Yards Per Kickoff 34.2 33.7 Net Yards Per Kickoff 26.8 24.4 Touchbacks 0 0 Fair Catch Yards 0 0 Punt returns: Number-Yards-TD 0-0-0 1-2-0 Average Per Return 0.0 2.0 Kickoff returns: Number-Yds-TD 6-65-0 4-30-0 Average Per Return 10.8 7.5 Interceptions: Number-Yds-TD 1-0-0 1-18-0 Fumble Returns: Number-Yds-TD 0-0-0 0 Fumble Returns: Number-Yds-TD 0-0-0 0 Miscellaneous Yards 0 0 0 Possession Time 21:27 26:33 1st Quarter 5:33 6:27 2nd Quarter 4:55 7:05 3rd Quarter 4:50 7:10 4th Quarter 6:09 5:51 1hird-Down Conversions 4 of 11 8 of 12 Fourth-Down Conversions 1 of 2 0 of 1 1 Red-Zone Scores-Chances 2-2 4-6 Touchdowns 2-2 4-6 10 10 2-2 4-6 Field g		-	-
Net Yards Per Kickoff 26.8 24.4 Touchbacks 0 0 Fair Catch Yards 0 0 Punt returns: Number-Yards-TD 0-0-0 1-2-0 Average Per Return 0.0 2.0 Kickoff returns: Number-Yds-TD 6-65-0 4-30-0 Average Per Return 10.8 7.5 Interceptions: Number-Yds-TD 1-0-0 1-18-0 Fumble Returns: Number-Yds-TD 0-0-0 0-0-0 Miscellaneous Yards 0 0 0 Possession Time 21:27 26:33 1st Quarter 5:33 6:27 2nd Quarter 4:55 7:05 3rd Quarter 4:50 7:10 4th Quarter 5:33 6:27 20 1 4th Ouarter 5:51 Third-Down Conversions 4 of 11 8 of 12 5 1 1 2 1 1 2 0 of 1 1 Red-Zone Scores-Chances 2-2 4-6 1 8 of 12 0 1 1 3-4 <			
Touchbacks 0 0 Fair Catch Yards 0 0 Punt returns: Number-Yards-TD 0-0-0 1-2-0 Average Per Return 0.0 2.0 Kickoff returns: Number-Yds-TD 6-65-0 4-30-0 Average Per Return 10.8 7.5 Interceptions: Number-Yds-TD 1-0-0 1-18-0 Fumble Returns: Number-Yds-TD 0-0-0 0-0-0 Miscellaneous Yards 0 0 0 Possession Time 21:27 26:33 1st Quarter 5:33 6:27 2nd Quarter 4:55 7:05 3rd Quarter 4:50 7:10 4th Quarter 6:09 5:51 51 1 1 8 of 12 Fourth-Down Conversions 4 of 11 8 of 12 1 1 1 Fourth-Down Conversions 1 of 2 0 of 1 1 1 1 1 Red-Zone Scores-Chances 2-2 4-6 1 1 2 0 1 Field goals			
Fair Catch Yards 0 0 Punt returns: Number-Yards-TD 0-0-0 1-2-0 Average Per Return 0.0 2.0 Kickoff returns: Number-Yds-TD 6-65-0 4-30-0 Average Per Return 10.8 7.5 Interceptions: Number-Yds-TD 1-0-0 1-18-0 Fumble Returns: Number-Yds-TD 0-0-0 0-0-0 Miscellaneous Yards 0 0 Possession Time 21:27 26:33 1st Quarter 5:33 6:27 2nd Quarter 4:55 7:05 3rd Quarter 4:50 7:10 4th Quarter 6:09 5:51 Third-Down Conversions 4 of 11 8 of 12 Fourth-Down Conversions 1 of 2 0 of 1 Red-Zone Scores-Chances 2-2 4-6 Touchdowns 2-2 4-6 Field goals 0-2 0-6 Sacks By: Number-Yards 2-21 0-0 PAT Kicks 3-4 3-5 Field Goals 0-0 0-0			
Punt returns: Number-Yards-TD 0-0-0 1-2-0 Average Per Return 0.0 2.0 Kickoff returns: Number-Yds-TD 6-65-0 4-30-0 Average Per Return 10.8 7.5 Interceptions: Number-Yds-TD 1-0-0 1-18-0 Fumble Returns: Number-Yds-TD 0-0-0 0-0-0 Miscellaneous Yards 0 0 Possession Time 21:27 26:33 1st Quarter 5:33 6:27 2nd Quarter 4:55 7:05 3rd Quarter 4:50 7:10 4th Quarter 6:09 5:51 Third-Down Conversions 4 of 11 8 of 12 Fourth-Down Conversions 1 of 2 0 of 1 Red-Zone Scores-Chances 2-2 4-6 Touchdowns 2-2 4-6 Field goals 0-2 0-6 Sacks By: Number-Yards 2-21 0-0 PAT Kicks 3-4 3-5 Field Goals 0-0 0-0			
Average Per Return 0.0 2.0 Kickoff returns: Number-Yds-TD 6-65-0 4-30-0 Average Per Return 10.8 7.5 Interceptions: Number-Yds-TD 1-0-0 1-18-0 Fumble Returns: Number-Yds-TD 0-0-0 0-0-0 Miscellaneous Yards 0 0 Possession Time 21:27 26:33 1st Quarter 5:33 6:27 2nd Quarter 4:55 7:05 3rd Quarter 4:50 7:10 4th Quarter 6:09 5:51 Third-Down Conversions 4 of 11 8 of 12 Fourth-Down Conversions 1 of 2 0 of 1 Red-Zone Scores-Chances 2-2 4-6 Touchdowns 2-2 4-6 Field goals 0-2 0-6 Sacks By: Number-Yards 2-21 0-0 PAT Kicks 3-4 3-5 Field Goals 0-0 0-0		-	
Kickoff returns: Number-Yds-TD 6-65-0 4-30-0 Average Per Return 10.8 7.5 Interceptions: Number-Yds-TD 1-0-0 1-18-0 Fumble Returns: Number-Yds-TD 0-0-0 0-0-0 Miscellaneous Yards 0 0 Possession Time 21:27 26:33 1st Quarter 5:33 6:27 2nd Quarter 4:55 7:05 3rd Quarter 4:50 7:10 4th Quarter 6:09 5:51 Third-Down Conversions 4 of 11 8 of 12 Fourth-Down Conversions 1 of 2 0 of 1 Red-Zone Scores-Chances 2-2 4-6 Touchdowns 2-2 4-6 Field goals 0-2 0-6 Sacks By: Number-Yards 2-21 0-0 PAT Kicks 3-4 3-5 Field Goals 0-0 0-0			
Average Per Return 10.8 7.5 Interceptions: Number-Yds-TD 1-0-0 1-18-0 Fumble Returns: Number-Yds-TD 0-0-0 0-0-0 Miscellaneous Yards 0 0 Possession Time 21:27 26:33 1st Quarter 5:33 6:27 2nd Quarter 4:55 7:05 3rd Quarter 4:50 7:10 4th Quarter 6:09 5:51 Third-Down Conversions 4 of 11 8 of 12 Fourth-Down Conversions 1 of 2 0 of 1 Red-Zone Scores-Chances 2-2 4-6 Touchdowns 2-2 4-6 Field goals 0-2 0-6 Sacks By: Number-Yards 2-21 0-0 PAT Kicks 3-4 3-5 Field Goals 0-0 0-0	5		
Interceptions: Number-Yds-TD1-0-01-18-0Fumble Returns: Number-Yds-TD0-0-00-0-0Miscellaneous Yards00Possession Time21:2726:331st Quarter5:336:272nd Quarter4:557:053rd Quarter4:507:104th Quarter6:095:51Third-Down Conversions4 of 118 of 12Fourth-Down Conversions1 of 20 of 1Red-Zone Scores-Chances2-24-6Touchdowns2-24-6Field goals0-20-6Sacks By: Number-Yards2-210-0PAT Kicks3-43-5Field Goals0-00-0			
Fumble Returns: Number-Yds-TD 0-0-0 0-0-0 Miscellaneous Yards 0 0 Possession Time 21:27 26:33 1st Quarter 5:33 6:27 2nd Quarter 4:55 7:05 3rd Quarter 4:50 7:10 4th Quarter 6:09 5:51 Third-Down Conversions 4 of 11 8 of 12 Fourth-Down Conversions 1 of 2 0 of 1 Red-Zone Scores-Chances 2-2 4-6 Touchdowns 2-2 4-6 Field goals 0-2 0-6 Sacks By: Number-Yards 2-21 0-0 PAT Kicks 3-4 3-5 Field Goals 0-0 0-0		1-0-0	1-18-0
Possession Time 21:27 26:33 1st Quarter 5:33 6:27 2nd Quarter 4:55 7:05 3rd Quarter 4:50 7:10 4th Quarter 6:09 5:51 Third-Down Conversions 4 of 11 8 of 12 Fourth-Down Conversions 1 of 2 0 of 1 Red-Zone Scores-Chances 2-2 4-6 Touchdowns 2-2 4-6 Field goals 0-2 0-6 Sacks By: Number-Yards 2-21 0-0 PAT Kicks 3-4 3-5 Field Goals 0-0 0-0	•	0-0-0	0-0-0
1st Quarter 5:33 6:27 2nd Quarter 4:55 7:05 3rd Quarter 4:50 7:10 4th Quarter 6:09 5:51 Third-Down Conversions 4 of 11 8 of 12 Fourth-Down Conversions 1 of 2 0 of 1 Red-Zone Scores-Chances 2-2 4-6 Touchdowns 2-2 4-6 Field goals 0-2 0-6 Sacks By: Number-Yards 2-21 0-0 PAT Kicks 3-4 3-5 Field Goals 0-0 0-0	Miscellaneous Yards	0	0
2nd Quarter 4:55 7:05 3rd Quarter 4:50 7:10 4th Quarter 6:09 5:51 Third-Down Conversions 4 of 11 8 of 12 Fourth-Down Conversions 1 of 2 0 of 1 Red-Zone Scores-Chances 2-2 4-6 Touchdowns 2-2 4-6 Field goals 0-2 0-6 Sacks By: Number-Yards 2-21 0-0 PAT Kicks 3-4 3-5 Field Goals 0-0 0-0	Possession Time	21:27	26:33
3rd Quarter 4:50 7:10 4th Quarter 6:09 5:51 Third-Down Conversions 4 of 11 8 of 12 Fourth-Down Conversions 1 of 2 0 of 1 Red-Zone Scores-Chances 2-2 4-6 Touchdowns 2-2 4-6 Field goals 0-2 0-6 Sacks By: Number-Yards 2-21 0-0 PAT Kicks 3-4 3-5 Field Goals 0-0 0-0	1st Quarter	5:33	6:27
4th Quarter6:095:51Third-Down Conversions4 of 118 of 12Fourth-Down Conversions1 of 20 of 1Red-Zone Scores-Chances2-24-6Touchdowns2-24-6Field goals0-20-6Sacks By: Number-Yards2-210-0PAT Kicks3-43-5Field Goals0-00-0	2nd Quarter	4:55	
Third-Down Conversions4 of 118 of 12Fourth-Down Conversions1 of 20 of 1Red-Zone Scores-Chances2-24-6Touchdowns2-24-6Field goals0-20-6Sacks By: Number-Yards2-210-0PAT Kicks3-43-5Field Goals0-00-0	3rd Quarter	4:50	7:10
Fourth-Down Conversions1 of 20 of 1Red-Zone Scores-Chances2-24-6Touchdowns2-24-6Field goals0-20-6Sacks By: Number-Yards2-210-0PAT Kicks3-43-5Field Goals0-00-0		6:09	5:51
Red-Zone Scores-Chances2-24-6Touchdowns2-24-6Field goals0-20-6Sacks By: Number-Yards2-210-0PAT Kicks3-43-5Field Goals0-00-0			8 of 12
Touchdowns 2-2 4-6 Field goals 0-2 0-6 Sacks By: Number-Yards 2-21 0-0 PAT Kicks 3-4 3-5 Field Goals 0-0 0-0		1 of 2	0 of 1
Field goals 0-2 0-6 Sacks By: Number-Yards 2-21 0-0 PAT Kicks 3-4 3-5 Field Goals 0-0 0-0			4-6
Sacks By: Number-Yards2-210-0PAT Kicks3-43-5Field Goals0-00-0			4-6
PAT Kicks 3-4 3-5 Field Goals 0-0 0-0			0-6
Field Goals 0-0 0-0			
Points off turnovers 0 13		-	
	Points off turnovers	0	13

Individual Statistics (Final) 2018 TSSAA Blue Cross Bowl Friendship Christian vs Davidson Academy (Nov 30, 2018 at Cookeville, Tenn.)

Friendship Christian

Davidson Academy

Reece, Braden8<3	59 4 55 2 14 3.7 38 5 33 0 15 4.1 19 0 19 0 5 3.2 0 15 -15 0 0-15.0 16 24 92 2 15 3.1 1 142 1 49 0 0 0 0 0 0 0	Rushing Hewitt, Da'joun Norton, Stone Rice, Jaiden Swinea, Griffin <u>TEAM</u> Totals <u>Passing</u> <u>Norton, Stone</u> Totals	No. Gain Loss Net TD Lg Avg 26 127 4 123 2 32 4.7 6 53 21 32 0 25 5.3 1 13 0 13 0 13 13.0 2 2 2 0 0 2 0.0 1 0 1 -1 0 0 -1.0 36 195 28 167 2 32 4.6 C-A-I Yds TD Long Sack 19-30-1 377 4 93 2 19-30-1 377 4 93 2
Seagraves, J.1-1-0TEAM0-1-0Totals7-19-0	0 0 0 0		
ReceivingNo. YEskew, Jackson4Holcombe, Cade1Hayslip, Camden1Champion, D.1Totals7	TD Long 85 1 49 80 1 80 45 0 45 12 0 12 222 2 80	Receiving Rice, Jaiden Vetetoe, Jared Cruse, Hunter Rawls, Bryce Swann, Wilson <u>Hewitt, Da'joun</u> Totals	No.YardsTDLong718129371201382480361190191515140419377493
Reece, Braden 4 1	'dsAvgLongIn20TB6441.049106441.04910	Punting Norton, Stone Totals	No.YdsAvgLongIn20TB310234.04701310234.04701
ReturnsNo YdsHayslip, Camden0Champion, D.0Chaeder, Mac0Graves, Daniel0Seagraves, J.0Eskew, Jackson0Totals0	Kickoff Intercept Lg No Yds Lg No Yds Lg 0 1 0 0 0 0 0 0 0 1 32 32 0 0 0 0 0 2 8 6 0 0 0 0 0 1 5 5 0 0 0 0 0 1 20 20 0 0 0 0 0 0 0 1 0 0 0 0 0 6 65 32 1 0 0	Returns Oliphant, P. Vetetoe, Jared Cruse, Hunter Swinea, Griffin Totals	Punt Kickoff Intercept No Yds Lg No Yds Lg No Yds Lg 1 2 2 0 0 0 0 0 0 0 0 0 0 0 0 0 0 0 0 0 1 18 18 0 0 0 3 28 14 0 0 0 1 2 2 4 30 14 1 18 18
Field goals Qtr Tir	ne Dist Result	Field goals	Qtr Time Dist Result
KickoffsNo. YaKane, Neill4	ards Avg TB OB 137 34.2 0 0	<u>Kickoffs</u> Izuchukwu, Ani	No. Yards Avg TB OB 7 236 33.7 0 1
All-purposeRunEskew, Jackson0Holcombe, Cade0Seagraves, J.55Hayslip, Camden0	RCVKRPRIRTotal8500085800008002000754500045	<u>All-purpose</u> Rice, Jaiden Vetetoe, Jared Hewitt, Da'joun Cruse, Hunter	RunRcvKRPRIRTotal1318100019401200018138123400012704820050

FUMBLES: Friendship Christian-TEAM 1-0; Reeder, Mac 1-1; Seagraves, J. 1-1. Davidson Academy-Cruse, Hunter 1-0.

Defensive Statistics (Final) 2018 TSSAA Blue Cross Bowl Friendship Christian vs Davidson Academy (Nov 30, 2018 at Cookeville, Tenn.)

# Friendship Christia	Solo	Ast	Total	Sacks-Yds	TFL-Yds	FF	FR-Yds	Int-Yds	BrUp	Blks	QBH
18 Holcombe, Cade	5	4	7.0	1.0-11	1.5-12	-	-	-	-	-	-
32 Owen, Robert	4	6	7.0	-	-	-	-	-	-	-	1
34 Gallatin, Ernie	3	7	6.5	1.0-10	2.0-12	-	-	-	-	-	2
66 Smith, Luke	4	4	6.0	-	1.0-2	-	-	-	-	-	1
5 Eskew, Jackson	5	1	5.5	-	-	-	-	1-0	-	-	-
21 Champion, D.	5	1	5.5	-	-	-	-	-	2	-	-
44 Alexander, H.	3	1	3.5	-	0.5-1	-	-	-	-	-	-
24 Robinson, J.	2	0	2.0	-	-	-	-	-	-	-	-
72 Jackson, Ryan	1	1	1.5	-	-	-	-	-	-	-	-
8 Seagraves, J.	1	1	1.5	-	-	-	-	-	-	-	-
22 Reeder, Mac	0	3	1.5	-	-	-	-	-	-	-	1
11 Hayslip, Camden	1	0	1.0	-	-	-	-	-	-	-	-
79 Tidwell, Noah	1	0	1.0	-	-	-	-	-	-	-	-
58 Bridges, Lee	1	0	1.0	-	-	-	-	-	-	-	-
75 Bridges, Caleb	0	1	0.5	-	-	-	-	-	-	-	-
3 McGregor, M.	0	1	0.5	-	-	-	-	-	-	-	-
51 Ball, Elijah	0	1	0.5	-	-	-	-	-	-	-	-
23 Goolsby, Dylan	0	0	0.0	-	-	-	-	-	-	-	1
Totals	36	32	52.0	2.0-21	5.0-27	0	0-0	1-0	2	0	6
# Davidson Academy	Solo	Ast		Sacks-Yds	TFL-Yds	FF	FR-Yds	Int-Yds	BrUp	Blks	QBH
9 Swann, Wilson	5	1	5.5	-	-	-	-	-	-	-	-
64 Pillow, Chris	4	2	5.0	-	-	-	-	-	-	-	-
7 Izuchukwu, Ani	3	4	5.0	-	1.0-1	-	-	-	-	-	-
2 Vetetoe, Jared	4	0	4.0	-	-	-	1-0	1-18	-	-	-
34 Quinn, Aj	3	1	3.5	-	1.0-1	-	-	-	-	-	-
15 Oliphant, P.	2	2	3.0	-	1.0-3	-	-	-	-	-	-
44 Russell, Canaan	1	2	2.0	-	-	1	-	-	-	-	-
33 Rawls, Bryce	0	4	2.0	-	-	-	-	-	-	-	1
23 Trotter, Mj	1	0	1.0	-	-	-	1-0	-	-	-	-
4 Duncan, Mikyan	1	0	1.0	-	-	-	-	-	1	-	-
22 Swinea, Griffin	1	0	1.0	-	1.0-4	-	-	-	-	-	1
57 Brockman, Jalen	0	1	0.5	-	-	-	-	-	-	-	-
17 Rice, Jaiden	0	1	0.5	-	-	-	-	-	-	-	_
Totals	25	18	34.0	0.0-0	4.0-9	1	2-0	1-18	1	0	2

Participation Report (Final) 2018 TSSAA Blue Cross Bowl Friendship Christian vs Davidson Academy (Nov 30, 2018 at Cookeville, Tenn.)

Friendship Christian: 2-Reece, Braden, 3-McGregor, M., 5-Eskew, Jackson, 8-Seagraves, J., 10-Kane, Neill, 11-Hayslip, Camden, 13-Graves, Daniel, 18-Holcombe, Cade, 21-Champion, D., 22-Reeder, Mac, 23-Goolsby, Dylan, 24-Robinson, J., 32-Owen, Robert, 34-Gallatin, Ernie, 44-Alexander, H., 51-Ball, Elijah, 58-Bridges, Lee, 66-Smith, Luke, 72-Jackson, Ryan, 75-Bridges, Caleb, 79-Tidwell, Noah.

Davidson Academy: 2-Vetetoe, Jared, 3-Norton, Stone, 4-Duncan, Mikyan, 5-Hewitt, Da'joun, 7-Izuchukwu, Ani, 9-Swann, Wilson, 13-Cruse, Hunter, 15-Oliphant, P., 17-Rice, Jaiden, 21-Brooks, Lauren, 22-Swinea, Griffin, 23-Trotter, Mj, 33-Rawls, Bryce, 34-Quinn, Aj, 44-Russell, Canaan, 57-Brockman, Jalen, 64-Pillow, Chris.

Drive Chart (By Team) (Final) 2018 TSSAA Blue Cross Bowl Friendship Christian vs Davidson Academy (Nov 30, 2018 at Cookeville, Tenn.)

		Drive Started				Driv	e Ended	Consumed	
Team	Qtr	Spot	Time	Obtained	Spot	Time	How lost	PI - Yds	TOP
FCS	1st	F43	12:00	Kickoff	F35	10:49	Interception	3 - (8)	1:11
FCS		F11	07:53	Downs	F20	05:43	Punt	3 - 9	2:10
FCS		F25	03:46	Punt	F19	02:07	Punt	3 - (6)	1:39
FCS		F16	00:33	Interception	F21	09:47	Punt	5 - 5	2:46
FCS	2nd	F20	07:32	Punt	D00	07:18	*TOUCHDOWN	1 - 80	0:14
FCS		F21	04:31	Kickoff	F23	04:31	Fumble	0 - 2	0:00
FCS		F50	02:28	Kickoff	D00	00:25	*TOUCHDOWN	6 - 50	2:03 .
FCS		F40	00:25	Kickoff	F40	00:00	End of half	3 - 0	0:25
FCS	3rd	F40	09:52	Kickoff	D00	07:11	*TOUCHDOWN	5 - 60	2:41.
FCS		F35	02:49	Kickoff	F44	02:01	Fumble	2 - 9	0:48
FCS		F23	01:16	Kickoff	D24	10:36	Downs	6 - 53	2:40
FCS	4th	D47	07:51	Punt	F49	06:48	Punt	3 - (4)	1:03
FCS		F36	06:31	Kickoff	D00	02:49	*TOUCHDOWN	12 - 64	3:42

	1st	2nd	3rd	4th	1st	2nd	
Friendship Christian	Qtr	Qtr	Qtr	Qtr	Half	Half	Total
Time of possession	05:33	04:55	04:50	06:09	10:28	10:59	21:27
3rd down conversions	0-3	1-2	1-1	2-5	1-5	3-6	4-11
Average field position	F23	F36	F32	F44	F29	F37	F32
4th down conversions	0-0	0-0	0-0	1-2	0-0	1-2	1-2

			Drive St	tarted		Drive	e Ended	Consum	ned
Team	Qtr	Spot	Time	Obtained	Spot	Time	How lost	PI - Yds	TOP
DAVIDA	1st	D49	10:49	Interception	F11	07:53	Downs	8 - 40	2:56.
DAVIDA		D47	05:43	Punt	F48	03:46	Punt	5 - 5	1:57
DAVIDA		D45	02:07	Punt	F41	00:33	Interception	4 - 14	1:34
DAVIDA	2nd	D30	09:47	Punt	F47	07:32	Punt	6 - 23	2:15
DAVIDA		D33	07:18	Kickoff	FOO	04:31	*TOUCHDOWN	7 - 67	2:47.
DAVIDA		F23	04:31	Fumble	FOO	02:28	*TOUCHDOWN	5 - 23	2:03.
DAVIDA	3rd	D37	12:00	Kickoff	FOO	09:57	*TOUCHDOWN	5 - 63	2:03
DAVIDA		D30	07:11	Kickoff	FOO	02:49	*TOUCHDOWN	10 - 70	4:22.
DAVIDA		F44	02:01	Fumble	FOO	01:16	*TOUCHDOWN	4 - 44	0:45.
DAVIDA	4th	D24	10:36	Downs	D15	07:51	Punt	4 - (9)	2:45
DAVIDA		D07	06:48	Punt	FOO	06:31	*TOUCHDOWN	1 - 93	0:17
DAVIDA		D47	02:49	Kickoff	F18	00:00	End of half	4 - 35	2:49.

	1st	2nd	3rd	4th	1st	2nd	
Davidson Academy	Qtr	Qtr	Qtr	Qtr	Half	Half	Total
Time of possession	06:27	07:05	07:10	05:51	13:32	13:01	26:33
3rd down conversions	1-3	3-4	3-3	1-2	4-7	4-5	8-12
Average field position	D47	D46	D41	D26	D46	D33	D40
4th down conversions	0-1	0-0	0-0	0-0	0-1	0-0	0-1

Drive Chart (By Quarter) (Final) 2018 TSSAA Blue Cross Bowl Friendship Christian vs Davidson Academy (Nov 30, 2018 at Cookeville, Tenn.)

			Drive St	arted		Drive	e Ended	Consum	ned
Team	Qtr	Spot	Time	Obtained	Spot	Time	How lost	PI - Yds	TOP
FCS	1st	F43	12:00	Kickoff	F35	10:49	Interception	3 - (8)	1:11
DAVIDA		D49	10:49	Interception	F11	07:53	Downs	8 - 40	2:56.
FCS		F11	07:53	Downs	F20	05:43	Punt	3 - 9	2:10
DAVIDA		D47	05:43	Punt	F48	03:46	Punt	5 - 5	1:57
FCS		F25	03:46	Punt	F19	02:07	Punt	3 - (6)	1:39
DAVIDA		D45	02:07	Punt	F41	00:33	Interception	4 - 14	1:34
FCS		F16	00:33	Interception	F21	09:47	Punt	5 - 5	2:46
DAVIDA	2nd	D30	09:47	Punt	F47	07:32	Punt	6 - 23	2:15
FCS		F20	07:32	Punt	D00	07:18	*TOUCHDOWN	1 - 80	0:14
DAVIDA		D33	07:18	Kickoff	F00	04:31	*TOUCHDOWN	7 - 67	2:47.
FCS		F21	04:31	Kickoff	F23	04:31	Fumble	0 - 2	0:00
DAVIDA		F23	04:31	Fumble	F00	02:28	*TOUCHDOWN	5 - 23	2:03.
FCS		F50	02:28	Kickoff	D00	00:25	*TOUCHDOWN	6 - 50	2:03 .
FCS		F40	00:25	Kickoff	F40	00:00	End of half	3 - 0	0:25
DAVIDA	3rd	D37	12:00	Kickoff	FOO	09:57	*TOUCHDOWN	5 - 63	2:03
FCS		F40	09:52	Kickoff	D00	07:11	*TOUCHDOWN	5 - 60	2:41.
DAVIDA		D30	07:11	Kickoff	FOO	02:49	*TOUCHDOWN	10 - 70	4:22 .
FCS		F35	02:49	Kickoff	F44	02:01	Fumble	2 - 9	0:48
DAVIDA		F44	02:01	Fumble	FOO	01:16	*TOUCHDOWN	4 - 44	0:45.
FCS		F23	01:16	Kickoff	D24	10:36	Downs	6 - 53	2:40
DAVIDA	4th	D24	10:36	Downs	D15	07:51	Punt	4 - (9)	2:45
FCS		D47	07:51	Punt	F49	06:48	Punt	3 - (4)	1:03
DAVIDA		D07	06:48	Punt	FOO	06:31	*TOUCHDOWN	1 - 93	0:17
FCS		F36	06:31	Kickoff	D00	02:49	*TOUCHDOWN	12 - 64	3:42
DAVIDA		D47	02:49	Kickoff	F18	00:00	End of half	4 - 35	2:49.

Play-by-Play Summary (1st quarter) Friendship Christian vs Davidson Academy (Nov 30, 2018 at Cookeville, Tenn.)

FCS captains: 2, 51,	59, 66	
	aptains: 34, 58, 3, 5	
	eceive and defend south end zone	
1-10 FCS 40	DAVIDAC ball on DAVIDAC40.	
	Izuchukwu, Ani kickoff 22 yards to the FCS38, Graves, Daniel return 5 yards to the FCS43	
1 10 505 42	(Duncan, Mikyan).	
1-10 FCS 43	PENALTY FCS false start (Hayslip, Camden) 5 yards to the FCS38.	
1-15 FCS 38 2-16 FCS 37	Seagraves, J. rush for loss of 1 yard to the FCS37 (Quinn, Aj).	
3-13 FCS 40	Robinson, J. rush for 3 yards to the FCS40 (Vetetoe, Jared). PENALTY FCS false start (Hayslip, Camden) 5 yards to the FCS35.	
3-18 FCS 35	Reece, Braden pass intercepted by Vetetoe, Jared at the DAVIDAC41, Vetetoe, Jared return	
3 10 103 33	18 yards to the FCS41 (Bridges, Lee), PENALTY DAVIDAC illegal block (Duncan, Mikyan) 10	
	yards to the DAVIDAC49, 1st and 10, DAVIDAC ball on DAVIDAC49.	
	3 plays, minus 8 yards, 1:11	
DAVIDSON ACADE	MY drive start at 10:49.	
1-10 Davidad		
2-7 FCS 48	Norton, Stone pass complete to Rice, Jaiden for 22 yards to the FCS26, 1ST DOWN DAVIDAC	P1
	(Champion, D.).	
1-10 FCS 26	Norton, Stone pass complete to Hewitt, Da joun for 4 yards to the FCS22 (Eskew, Jackson).	
2-6 FCS 22	Hewitt, Da'joun rush for 10 yards to the FCS12, 1ST DOWN DAVIDAC (Holcombe, Cade).	R2
1-10 FCS 12	Norton, Stone pass incomplete to Vetetoe, Jared (Champion, D.).	
2-10 FCS 12	Hewitt, Da'joun rush for 6 yards to the FCS6 (Gallatin, Ernie).	
3-4 FCS 06	PENALTY DAVIDAC false start 5 yards to the FCS11.	
3-9 FCS 11	Norton, Stone pass incomplete to Rice, Jaiden, QB hurry by Goolsby, Dylan, QB hurry by	
	Gallatin, Ernie.	
4-9 FCS 11	Norton, Stone pass incomplete to Rice, Jaiden.	
	8 plays, 40 yards, 2:56	
	STIAN drive start at 07:53.	
1-10 FCS 11	Seagraves, J. rush for 4 yards to the FCS15 (Pillow, Chris).	
2-6 FCS 15	PENALTY FCS false start (Gaines, Kaylor) 5 yards to the FCS10.	
2-11 FCS 10	Seagraves, J. rush for 7 yards to the FCS17 (Swann, Wilson).	
3-4 FCS 17	Seagraves, J. rush for 3 yards to the FCS20 (Pillow, Chris).	
4-1 FCS 20	Reece, Braden punt 33 yards to the DAVIDAC47, downed.	
	<i>3 plays, 9 yards, 2:10</i>	
	MY drive start at 05:43.	
1-10 Davidad		
2-10 Davidad		Х3
1 10 500 40	Ernie), PENALTY FCS face mask 15 yards to the FCS40, 1ST DOWN DAVIDAC.	
1-10 FCS 40 1-10 FCS 40	1st and 10. Swipper Criffin rush for 2 yards to the ECS28 (Owen, Debert: Callatin, Ernic)	
2-8 FCS 38	Swinea, Griffin rush for 2 yards to the FCS38 (Owen, Robert; Gallatin, Ernie).	
3-8 FCS 38	Norton, Stone pass incomplete to Rice, Jaiden. Norton, Stone sacked for loss of 10 yards to the FCS48 (Gallatin, Ernie).	
4-18 FCS 48	Norton, Stone punt 23 yards to the FCS25, downed.	
4-10 103 40	5 plays, 5 yards, 1:57	
	STIAN drive start at 03:46.	
1-10 FCS 25	Robinson, J. rush for 2 yards to the FCS27 (Vetetoe, Jared).	
2-8 FCS 27	Seagraves, J. rush for loss of 3 yards to the FCS24 (Oliphant, P.).	
3-11 FCS 24	Timeout Friendship Christian, clock 02:21.	
3-11 FCS 24	PENALTY FCS false start (Bare, Mitchell) 5 yards to the FCS19.	
3-16 FCS 19	Reece, Braden pass incomplete to Hayslip, Camden.	
4-16 FCS 19	Reece, Braden punt 38 yards to the DAVIDAC43, Oliphant, P. return 2 yards to the	
	DAVIDAC45 (McGregor, M.; Seagraves, J.).	
	3 plays, minus 6 yards, 1:39	
DAVIDSON ACADE	MY drive start at 02:07.	
1-10 Davidad	: 45 Swinea, Griffin rush for loss of 2 yards to the DAVIDAC43 (Smith, Luke).	
2-12 Davidad	: 43 Norton, Stone pass complete to Vetetoe, Jared for 4 yards to the DAVIDAC47 (Alexander,	
	Н.).	
3-8 Davidad	: 47 Norton, Stone pass complete to Cruse, Hunter for 12 yards to the FCS41, 1ST DOWN DAVIDAC	Ρ4
	(Eskew, Jackson).	
1-10 FCS 41	Norton, Stone pass intercepted by Eskew, Jackson at the FCS16, Eskew, Jackson return 0	
	yards to the FCS16, QB hurry by Owen, Robert.	
	<i>4 plays, 14 yards, 1:34</i>	
	STIAN drive start at 00:33.	
1-10 FCS 16	Robinson, J. rush for 5 yards to the FCS21 (Izuchukwu, Ani; Rawls, Bryce).	
	END OF 1st QUARTER: Davidson Academy 0, Friendship Christian 0	

Play-by-Play Summary (1st quarter) Friendship Christian vs Davidson Academy (Nov 30, 2018 at Cookeville, Tenn.)

		Time		1st D	owns	5	Conver	sions			
Quarter Summary	Score	Poss	R	Р	Х	Т	3rd	4th	Rushing	Passing	Penalties
Friendship Christian	0	05:00	0	0	0	0	0-3	0-0	8-20	0-2-1-0	5-35
Davidson Academy	0	06:27	1	2	1	4	1-3	0-1	7-7	4-10-1-42	2-15

Quickie Statistics (1st quarter) Friendship Christian vs Davidson Academy (Nov 30, 2018 at Cookeville, Tenn.)

	FCS	DAVIDAC
Score	0	0
FIRST DOWNS	0	4
RUSHES-YARDS (NET)	8-20	7-7
PASSING YDS (NET)	0	42
Passes Att-Comp-Int	2-0-1	10-4-1
TOTAL OFFENSE PLAYS-YARDS	10-20	17-49
Fumble Returns-Yards	0-0	0-0
Punt Returns-Yards	0-0	1-2
Kickoff Returns-Yards	1-5	0-0
Interception Returns-Yards	1-0	1-18
Punts (Number-Avg)	2-35.5	1-23.0
Fumbles-Lost	0-0	0-0
Penalties-Yards	5-35	2-15
Possession Time	05:00	06:27
Third-Down Conversions	0 of 3	1 of 3
Fourth-Down Conversions	0 of 0	0 of 1

Friendship Christian

Friendship Christian	Davidson Academy
RushingNo. Gain LossNetTDLgAvgRobinson, J.310010053.3Seagraves, J.514410072.0	RushingNo. Gain LossNetTDLgAvgHewitt, Da'joun4192170104.2Swinea, Griffin2220020.0Norton, Stone1010-1000-10.0
PassingC-A-IYdsTDLongSackReece, Braden0-2-1000	PassingC-A-IYdsTDLongSackNorton, Stone4-10-1420221
Receiving No. Yards TD Long	ReceivingNo.YardsTDLongRice, Jaiden122022Cruse, Hunter112012Vetetoe, Jared1404Hewitt, Da'joun1404
PuntingNo.YdsAvgLongIn20TBReece, Braden27135.53800	PuntingNo.YdsAvgLongIn20TBNorton, Stone12323.02300
Reece, Braden 2 71 35.5 38 0 0	Norton, Stone12323.02300Punt ReturnsNo.YardsTDLong

Play-by-Play Summary (2nd quarter) Friendship Christian vs Davidson Academy (Nov 30, 2018 at Cookeville, Tenn.)

2-5 FCS		Start of 2nd quarter, clock 15:00.	D 1
2-5 FCS 1-10 FCS		Reece, Braden rush for 11 yards to the FCS32, 1ST DOWN FCS (Vetetoe, Jared). Robinson, J. rush for 3 yards to the FCS35 (Pillow, Chris).	R1
2-7 FCS		Reece, Braden rush for 1 yard to the FCS36 (Pillow, Chris).	
3-6 FCS		TEAM rush for loss of 6 yards to the FCS30, fumble by TEAM recovered by FCS Reece, Braden	
		at FCS21.	
snap over C)B's head d	n 3rd down play	
4-21 FCS	5 21	Reece, Braden punt 49 yards to the DAVIDAC30, downed.	
		5 plays, 5 yards, 2:46	
		Y drive start at 09:47.	
		PENALTY DAVIDAC false start (Brockman, Jalen) 5 yards to the DAVIDAC25.	
		Hewitt, Da'joun rush for loss of 2 yards to the DAVIDAC23 (Gallatin, Ernie; Alexander, H.).	
2-17	Davidac .	Norton, Stone pass complete to Vetetoe, Jared for 12 yards to the DAVIDAC35 (Reeder,	
2 5	Dovidoo	Mac; Holcombe, Cade).	DE
3-5	Davidac 3	Norton, Stone pass complete to Rawls, Bryce for 19 yards to the FCS46, 1ST DOWN DAVIDAC (Champion, D.).	P5
1 10	FCS 46	PENALTY DAVIDAC substitution infraction 5 yards to the DAVIDAC49.	
	Davidac 4		
	Davidac -		
2-15	Davidac ·	Luke).	
3-11	FCS 47	Norton, Stone pass incomplete to Rice, Jaiden.	
	FCS 47	Norton, Stone punt 47 yards to the FCSO, touchback.	
		6 plays, 23 yards, 2:15	
RIENDSHI	P CHRIS	FIAN drive start at 07:32.	
1-10 FCS	5 20	Seagraves, J. pass complete to Holcombe, Cade for 80 yards to the DAVIDACO, 1ST DOWN FCS,	P2
		TOUCHDOWN, clock 07:18.	
1-G Dav	vidac 03	Kane, Neill kick attempt good.	
		Friendship Christian 7, Davidson Academy 0	
		<i>1 play, 80 yards, 0:14</i>	
		Kane, Neill kickoff 33 yards to the DAVIDAC27, Swinea, Griffin return 6 yards to the DAVIDAC33 (Eskew, Jackson;Ball, Elijah).	
		Y drive start at 07:18.	
		PENALTY DAVIDAC substitution infraction 5 yards to the DAVIDAC28.	
1-15	Davidac 1	Hewitt, Da'joun rush for 3 yards to the DAVIDAC31 (Smith, Luke).	
	Davidac 3		
	Davidac 3		
3-7	Davidac 3		P6
		(Champion, D.; Gallatin, Ernie).	
1-10	FCS 34	Norton, Stone pass incomplete to Swann, Wilson, QB hurry by Reeder, Mac, QB hurry by	
		Smith, Luke.	
2-10	FCS 34	Norton, Stone pass complete to Rice, Jaiden for 16 yards to the FCS18, 1ST DOWN DAVIDAC	Ρ7
		(Eskew, Jackson).	
1-10	FCS 18	Hewitt, Da'joun rush for 13 yards to the FCS5, 1ST DOWN DAVIDAC (Reeder, Mac; Gallatin,	R8
4 0	F00 65	Ernie). Time aut Erlandshin Chaistian shada 04,25	
	FCS 05	Timeout Friendship Christian, clock 04:35.	
	FCS 05	Hewitt, Da'joun rush for 5 yards to the FCS0, TOUCHDOWN, clock 04:31.	
I-G	FCS 03	Brooks, Lauren kick attempt failed.	
1-G	Davidac 4	Friendship Christian 7, Davidson Academy 6 PENALTY FCS personal foul 15 yards to the FCS45.	
1-0	Davidac ·	7 plays, 67 yards, 2:47	
		Izuchukwu, Ani kickoff 24 yards to the FCS21, Reeder, Mac return 0 yards to the FCS21,	
		fumble by Reeder, Mac recovered by DAVIDAC Trotter, Mj at FCS23.	
DAVIDSON	ACADEM	Y drive start at 04:31.	
	FCS 23	Hewitt, Da'joun rush for 4 yards to the FCS19 (Owen, Robert).	
2-6	FCS 19	Hewitt, Da'joun rush for no gain to the FCS19 (Smith, Luke).	
3-6	FCS 19	Norton, Stone pass complete to Vetetoe, Jared for 13 yards to the FCS6, 1ST DOWN DAVIDAC	P9
		(Owen, Robert).	
1-G	FCS 06	Hewitt, Da'joun rush for 1 yard to the FCS5 (Owen, Robert).	
2-G	FCS 05	Norton, Stone pass complete to Swann, Wilson for 5 yards to the FCS0, TOUCHDOWN, clock	
	F00 6 -	02:28.	
1-G	FCS 03	Brooks, Lauren kick attempt good.	
		Davidson Academy 13, Friendship Christian 7	
		<i>5 plays, 23 yards, 2:03</i> Jzuchukwu, Ani kickoff 42 yards to the ECS18, Champion, D. roturn 22 yards to the EC	
		Izuchukwu, Ani kickoff 42 yards to the FCS18, Champion, D. return 32 yards to the 50 yardline (Trotter, Mi)	
BIENIDOUI	р Сныс.	yardline (Trotter, Mj). FI AN drive start at 02:28.	
1-10 FCS		Seagraves, J. rush for 2 yards to the DAVIDAC48 (Swann, Wilson).	
		Seagraves, J. rush for 3 yards to the DAVIDAC45 (Swann, Wilson; Quinn, Aj).	

2-8 Davidac 48 Seagraves, J. rush for 3 yards to the DAVIDAC45 (Swann, Wilson; Quinn, Aj).
3-5 Davidac 45 Reece, Braden rush for 15 yards to the DAVIDAC30, 1ST DOWN FCS (Vetetoe, Jared).

Play-by-Play Summary (2nd quarter) Friendship Christian vs Davidson Academy (Nov 30, 2018 at Cookeville, Tenn.)

1-10 Davidac 30 Seagraves, J. rush for 2 yards to the DAVIDAC28 (Quinn, Aj). 2-8 Davidac 28 TEAM pass incomplete.	
3-8 Davidac 28 Reece, Braden pass incomplete to Hayslip, Camden (Rice, Jaiden), PENALTY DAVIDAC pass interference (Rice, Jaiden) 14 yards to the DAVIDAC14, 1ST DOWN FCS, NO PLAY.	X4
1-10 Davidac 14 Seagraves, J. rush for 14 yards to the DAVIDACI4, 131 DOWN FCS, TOUCHDOWN, clock 00:25.	R5
1-G Davidac 03 Kane, Neill kick attempt good.	
Friendship Christian 14, Davidson Academy 13	
6 plays, 50 yards, 2:03	
Kane, Neill kickoff 35 yards to the DAVIDAC25, Swinea, Griffin return 8 yards to the	
DAVIDAC33 (Robinson, J.).	
DAVIDSON ACADEMY drive start at 00:25.	
1-10 Davidac 33 Timeout Friendship Christian, clock 00:19.	
1-10 Davidac 33 Norton, Stone rush for 8 yards to the DAVIDAC41 (Gallatin, Ernie).	
2-2 Davidac 41 Norton, Stone pass complete to Vetetoe, Jared for 12 yards to the FCS47, 1ST DOWN DAVIDAC	P10
(Hayslip, Camden).	
1-10 FCS 47 Timeout Davidson Academy, clock 00:04.	
1-10 FCS 47 Norton, Stone rush for 17 yards to the FCS30, 1ST DOWN DAVIDAC.	R11
End of half, clock 00:00.	
3 plays, 37 yards, 0:25	
END OF 2nd QUARTER: Friendship Christian 14, Davidson Academy 13	
Time 1st Downs Conversions	
Quarter Summary Score Poss R P X T 3rd 4th Rushing Passing Penalties	
Friendship Christian 14 04:30 3 1 1 5 1-2 0-0 9-36 1-2-0-80 2-20	
Davidson Academy 13 07:30 2 5 0 7 3-4 0-0 10-49 8-11-0-111 4-29	

Quickie Statistics (Halftime) Friendship Christian vs Davidson Academy (Nov 30, 2018 at Cookeville, Tenn.)

	FCS	DAVIDAC
Score	14	13
FIRST DOWNS	5	11
RUSHES-YARDS (NET)	17-56	17-56
PASSING YDS (NET)	80	153
Passes Att-Comp-Int	4-1-1	21-12-1
TOTAL OFFENSE PLAYS-YARDS	21-136	38-209
Fumble Returns-Yards	0-0	0-0
Punt Returns-Yards	0-0	1-2
Kickoff Returns-Yards	3-39	2-14
Interception Returns-Yards	1-0	1-18
Punts (Number-Avg)	3-40.0	2-35.0
Fumbles-Lost	2-1	0-0
Penalties-Yards	7-55	6-44
Possession Time	10:03	13:57
Third-Down Conversions	1 of 5	4 of 7
Fourth-Down Conversions	0 of 0	0 of 1

Davidson Academy

Friendship Christian

r nendsnip en	1311011	Davidson Academy	
Rushing Seagraves, J. Reece, Braden Robinson, J. TEAM	No. Gain Loss Net TD Lg Avg 9 35 4 31 1 14 3.4 3 27 0 27 0 15 9.0 4 13 0 13 0 5 3.2 1 0 15 -15 0 0-15.0	RushingNo. Gain LossNet THewitt, Da'joun1245441Norton, Stone3251015Swinea, Griffin220	D Lg Avg 1 13 3.4 0 17 5.0 0 2 0.0
<u>Passing</u> Reece, Braden TEAM	C-A-I Yds TD Long Sack 0-2-1 0 0 0 0 0-1-0 0 0 0 0	PassingC-A-IYdsTDNorton, Stone12-21-11531	Long Sack 30 1
Receiving Holcombe, Cade	No. Yards TD Long 1 80 1 80	ReceivingNo.YardsTDLoVetetoe, Jared5710Rice, Jaiden3420Rawls, Bryce1190Cruse, Hunter1120	90 <u>9</u> 30 22 19 12
<u>Punting</u> Reece, Braden	No. Yds Avg Long In20 TB 3 120 40.0 49 0 0	PuntingNo.YdsAvgLongNorton, Stone27035.04	
Punt Returns	No. Yards TD Long	Punt ReturnsNo. YardsTDLoOliphant, P.120	<u>ng</u> 2
<u>Kick Returns</u> Champion, D. Graves, Daniel	<u>No. Yards TD Long</u> 1 32 0 32 1 5 0 5	<u>Kick Returns No. Yards TD Lo</u> Swinea, Griffin 2 14 0	<u>ng</u> 8
Tackles Gallatin, Ernie Smith, Luke Owen, Robert Eskew, Jackson	UA-ATotalSacksTFL3-66.01.02.03-24.00.01.03-13.50.00.03-13.50.00.0	TacklesUA-ATotalSacksPillow, Chris4-04.00.0Vetetoe, Jared4-04.00.0Swann, Wilson2-12.50.0Quinn, Aj2-12.50.0	TFL 0.0 0.0 0.0 1.0
OtrTime2nd07:1804:3102:2800:25	Scoring Play FCS - Holcombe, Cade 80 yd pass from Seagraves, J. DAVIDAC - Hewitt, Da'joun 5 yd run (Bi DAVIDAC - Swann, Wilson 5 yd pass from Norton, Stor FCS - Seagraves, J. 14 yd run (Kane, N	rooks, Lauren kick failed), 7-67 2:47 ne (Brooks, Lauren kick), 5-23 2:03	V-H 7 - 0 7 - 6 7 - 13 14 - 13

Play-by-Play Summary (3rd quarter) Friendship Christian vs Davidson Academy (Nov 30, 2018 at Cookeville, Tenn.)

FRIENDSHIP CHRISTIAN drive start at 01:16.

1-10 FCS 23 Robinson, J. rush for 2 yards to the FCS25 (Izuchukwu, Ani; Pillow, Chris).

Play-by-Play Summary (3rd quarter) Friendship Christian vs Davidson Academy (Nov 30, 2018 at Cookeville, Tenn.)

2-8 FCS 25 Reece, Braden pass complete to Eskew, Jackson for 49 yards to the DAVIDAC26, 1ST DOWN FCS P7 (Swann, Wilson).

1-10 Davidac 26 Reece,	Braden rush	n for 2 ya	rds to	the D	AVI	IDAC24 (C	Dlipha	nt, P.).			
END OF 3rd QUARTER: Davidson Academy 32, Friendship Christian 21											
	Ti	me	1st Do	owns		Conversi	ons				
Quarter Summary	Score Po	oss R	Р	Х	Т	3rd 4	4th	Rushing	Passing	Penalties	

Quarter Summary	Score	Poss	R	Р	Х		3rd	4th	Rushing	Passing	Penalties	
Friendship Christian	7	04:45	0	2	0	2	1-1	0-0	8-28	2-2-0-94	1-2	
Davidson Academy	19	07:15	4	4	0	8	3-3	0-0	11-66	6-8-0-131	3-20	

Quickie Statistics (3rd quarter) Friendship Christian vs Davidson Academy (Nov 30, 2018 at Cookeville, Tenn.)

	FCS	DAVIDAC
Score	21	32
FIRST DOWNS	7	19
RUSHES-YARDS (NET)	25-84	28-122
PASSING YDS (NET)	174	284
Passes Att-Comp-Int	6-3-1	29-18-1
TOTAL OFFENSE PLAYS-YARDS	31-258	57-406
Fumble Returns-Yards	0-0	0-0
Punt Returns-Yards	0-0	1-2
Kickoff Returns-Yards	5-59	4-30
Interception Returns-Yards	1-0	1-18
Punts (Number-Avg)	3-40.0	2-35.0
Fumbles-Lost	3-2	1-0
Penalties-Yards	8-57	9-64
Possession Time	15:13	20:47
Third-Down Conversions	2 of 6	7 of 10
Fourth-Down Conversions	0 of 0	0 of 1

Davidson Academy

Friendship Christian

r nenusinp chi	Istiali	Davidson Academy						
Rushing Seagraves, J.	No. Gain Loss Net TD Lg Avg 14 57 4 53 2 14 3.8	Rushing No. Gain Los Hewitt, Da'joun 20 70	<u>s Net TD Lg Avg</u> 4 66 2 13 3.3					
Reece, Braden	5 31 0 31 0 15 6.2	Norton, Stone 5 53 1						
Robinson, J.	5 15 0 15 0 5 3.0		0 13 0 13 13.0					
TEAM	1 0 15 -15 0 0-15.0		2 0 0 2 0.0					
Passing	C-A-I Yds TD Long Sack	Passing C-A-I	<u>Yds TD Long Sack</u>					
Reece, Braden	2-4-1 94 0 49 0	Norton, Stone 18-29-1	284 3 38 1					
TEAM	0-1-0 0 0 0 0							
Receiving	No. Yards TD Long	Receiving No. Yards	TD Long					
Holcombe, Cade	1 80 1 80	Vetetoe, Jared 7 120	1 38					
Eskew, Jackson	1 49 0 49	Rice, Jaiden 6 88	1 33					
Hayslip, Camden	1 45 0 45	Cruse, Hunter 2 48	0 36					
5.		Rawls, Bryce 1 19	0 19					
Punting	No. Yds Avg Long In20 TB	Punting No. Yds A	Avg Long In20 TB					
Reece, Braden	3 120 40.0 49 0 0	Norton, Stone 2 70 3	5.0 47 0 1					
Punt Returns	No. Yards TD Long	Punt Returns No. Yards	TD Long					
	<u></u>	Oliphant, P. 1 2	0 2					
Kick Returns	No. Yards TD Long	Kick Returns No. Yards	TD Long					
Hayslip, Camden	1 0 0 0	Swinea, Griffin 3 28	0 14					
Graves, Daniel	1 5 0 5	Cruse, Hunter 1 2	0 0					
Tackles	UA-A Total Sacks TFL	Tackles UA-A Total	Sacks TFL					
Gallatin, Ernie	3-7 6.5 1.0 2.0	Pillow, Chris 4-2 5.0						
Owen, Robert	4-4 6.0 0.0 0.0	Swann, Wilson 4-1 4.5	0.0 0.0					
Eskew, Jackson	5-1 5.5 0.0 0.0	Vetetoe, Jared 4-0 4.0	0.0 0.0					
Smith, Luke	4-2 5.0 0.0 1.0	Izuchukwu, Ani 1-4 3.0	0.0 0.0					
Qtr Time	Scoring Play		V-H					
2nd 07:18	FCS - Holcombe, Cade 80 yd pass from Seagraves, J.	(Kane, Neill kick), 1-80 0:14	7 - 0					
04:31	DAVIDAC - Hewitt, Da'joun 5 yd run (Br		7 7 - 6					
02:28	DAVIDAC - Swann, Wilson 5 yd pass from Norton, Stor		7 - 13					
00:25	FCS - Seagraves, J. 14 yd run (Kane, N		14 - 13					
3rd 09:57	DAVIDAC - Vetetoe, Jared 38 yd pass from Norton, Sto		14 - 19					
07:11	FCS - Seagraves, J. 4 yd run (Kane, Ne		21 - 19					
02:49	DAVIDAC - Rice, Jaiden 33 yd pass from Norton, Stone		21 - 26					
01:16	DAVIDAC - Hewitt, Da'joun 2 yd run (Br	ooks, Lauren kick failed), 4-44 0:45	5 21 - 32					

Play-by-Play Summary (4th quarter) Friendship Christian vs Davidson Academy (Nov 30, 2018 at Cookeville, Tenn.)

2-8 Davidac 24		
2-8 Davidac 24		
3-6 Davidac 22		
3-17 Davidac 33	yards to the DAVIDAC33, NO PLAY. Reece, Braden pass complete to Eskew, Jackson for 9 yards to the DAVIDAC24 (Swann,	
J-17 Davidae JJ	Wilson).	
4-8 Davidac 24	Timeout Friendship Christian, clock 10:44.	
4-8 Davidac 24	Timeout Friendship Christian, clock 10:44.	
4-8 Davidac 24	Hayslip, Camden pass incomplete to Holcombe, Cade (Duncan, Mikyan).	
	6 plays, 53 yards, 2:40	
	/Y drive start at 10:36.	
	24 PENALTY FCS substitution infraction 5 yards to the DAVIDAC29.	
	Hewitt, Da'joun rush for 12 yards to the DAVIDAC41, 1ST DOWN DAVIDAC (Holcombe, Cade).	R20
1-10 Davidac		
2-8 Davidac 3-6 Davidac	 Hewitt, Da'joun rush for 2 yards to the DAVIDAC45 (Holcombe, Cade). Norton, Stone rush for 13 yards to the FCS42, out-of-bounds, PENALTY DAVIDAC holding 	
3-0 Davidac	(Muirhead, I.) 19 yards to the DAVIDAC26, NO PLAY.	
3-25 Davidac	26 Norton, Stone sacked for loss of 11 yards to the DAVIDAC15 (Holcombe, Cade).	
	15 Norton, Stone punt 32 yards to the DAVIDAC47, downed.	
	4 plays, minus 9 yards, 2:45	
FRIENDSHIP CHRIS	STIAN drive start at 07:51.	
1-10 Davidac 47	Reece, Braden rush for loss of 4 yards to the FCS49 (Swinea, Griffin).	
2-14 FCS 49	Reece, Braden pass incomplete to Hayslip, Camden, QB hurry by Swinea, Griffin.	
3-14 FCS 49	Reece, Braden pass incomplete to Hayslip, Camden.	
4-14 FCS 49	Reece, Braden punt 44 yards to the DAVIDAC7, out-of-bounds.	
	3 plays, minus 4 yards, 1:03	
	IY drive start at 06:48.	504
1-10 Davidac	07 Norton, Stone pass complete to Rice, Jaiden for 93 yards to the FCS0, 1ST DOWN DAVIDAC,	P21
1-G FCS 03	TOUCHDOWN, clock 06:31. Brooks, Lauren kick attempt good.	
1-G FCS 03	Davidson Academy 39, Friendship Christian 21	
	1 play, 93 yards, 0:17	
	Izuchukwu, Ani kickoff 30 yards to the FCS30, Reeder, Mac return 6 yards to the FCS36.	
FRIENDSHIP CHRIS	STIAN drive start at 06:31.	
1-10 FCS 36	Reece, Braden pass incomplete to Porter, Andrew.	
2-10 FCS 36	Reece, Braden rush for loss of 1 yard to the FCS35 (Izuchukwu, Ani), PENALTY DAVIDAC face	X8
	mask (Izuchukwu, Ani) 15 yards to the 50 yardline, 1ST DOWN FCS.	
1-10 FCS 50	1st and 10.	
1-10 FCS 50	Reece, Braden pass incomplete to Hayslip, Camden.	
2-10 FCS 50 3-6 Davidac 46	Robinson, J. rush for 4 yards to the DAVIDAC46 (Izuchukwu, Ani). Reece, Braden rush for 7 yards to the DAVIDAC39, 1ST DOWN FCS (Oliphant, P.; Russell,	R9
3-0 Davidac 40	Canaan).	K 7
1-10 Davidac 39	Reece, Braden pass incomplete to Hayslip, Camden, QB hurry by Rawls, Bryce.	
2-10 Davidac 39	Reece, Braden pass incomplete to Haysip, outliden, ob hany by kawis, bryce.	
3-10 Davidac 39	Timeout Friendship Christian, clock 04:28.	
	Reece, Braden pass incomplete to Champion, D	
	Reece, Braden pass complete to Champion, D. for 12 yards to the DAVIDAC27, 1ST DOWN FCS.	P10
1-10 Davidac 27	Reece, Braden pass incomplete to Eskew, Jackson.	
2-10 Davidac 27	Reece, Braden pass complete to Eskew, Jackson for 3 yards to the DAVIDAC24 (Quinn, Aj).	_
3-7 Davidac 24	Reece, Braden pass complete to Eskew, Jackson for 24 yards to the DAVIDACO, 1ST DOWN FCS,	P11
	TOUCHDOWN, clock 02:49.	
1-G Davidac 03	Kane, Neill kick attempt failed. Davidson Academy 39, Friendship Christian 27	
	12 plays, 64 yards, 3:42	
	Kane, Neill kickoff 13 yards to the DAVIDAC47, on-side kick, recovered by DAVIDAC	
	Puckett, David on DAVIDAC47.	
DAVI DSON ACADEN	/Y drive start at 02:49.	
	47 Hewitt, Da'joun rush for 2 yards to the DAVIDAC49 (Seagraves, J.).	
	49 PENALTY DAVIDAC substitution infraction (Izuchukwu, Ani) 5 yards to the DAVIDAC44.	
2-13 Davidac		
3-6 FCS 49	Hewitt, Da'joun rush for 32 yards to the FCS17, 1ST DOWN DAVIDAC (Champion, D.).	R22
1-10 FCS 17	TEAM rush for loss of 1 yard to the FCS18.	
	End of game, clock 00:00.	
	<i>4 plays, 35 yards, 2:49</i>	
	FINAL SCORE: Davidson Academy 39, Friendship Christian 27	

Play-by-Play Summary (4th quarter) Friendship Christian vs Davidson Academy (Nov 30, 2018 at Cookeville, Tenn.)

		Time		1st Downs			Convers	ions			
Quarter Summary	Score	Poss	R	Р	Х	Т	3rd	4th	Rushing	Passing	Penalties
Friendship Christian	6	06:09	1	2	1	4	2-5	1-2	5-8	4-13-0-48	2-16
Davidson Academy	7	05:51	2	1	0	3	1-2	0-0	8-45	1-1-0-93	3-39

Quickie Statistics (4th quarter) Friendship Christian vs Davidson Academy (Nov 30, 2018 at Cookeville, Tenn.)

	FCS	DAVIDAC
Score	27	39
FIRST DOWNS	11	22
RUSHES-YARDS (NET)	30-92	36-167
PASSING YDS (NET)	222	377
Passes Att-Comp-Int	19-7-1	30-19-1
TOTAL OFFENSE PLAYS-YARDS	49-314	66-544
Fumble Returns-Yards	0-0	0-0
Punt Returns-Yards	0-0	1-2
Kickoff Returns-Yards	6-65	4-30
Interception Returns-Yards	1-0	1-18
Punts (Number-Avg)	4-41.0	3-34.0
Fumbles-Lost	3-2	1-0
Penalties-Yards	10-73	12-103
Possession Time	21:22	26:38
Third-Down Conversions	4 of 11	8 of 12
Fourth-Down Conversions	1 of 2	0 of 1

Davidson Academy

Friendship Christian

Thendship on	1511011	Duviuson / leader	i i i y	
Rushing	No. Gain Loss Net TD Lg Avg	Rushing	No. Gain Loss Net TI	D Lg Avg
Seagraves, J.	15 59 4 55 2 14 3.7	Hewitt, Da'joun		2 32 4.7
Reece, Braden	8 38 5 33 0 15 4.1	Norton, Stone		0 25 5.3
Robinson, J.	6 19 0 19 0 5 3.2	Rice, Jaiden		0 13 13.0
TEAM	1 0 15 -15 0 0-15.0	Swinea, Griffin		0 2 0.0
Passing	C-A-I Yds TD Long Sack	Passing	C-A-I Yds TD L	<u>ong Sack</u>
Reece, Braden	6-16-1 142 1 49 0	Norton, Stone	19-30-1 377 4	93 2
Hayslip, Camden	0-1-0 0 0 0 0			, o 2
hayonp, oanaon				
Receiving	No. Yards TD Long	Receiving	No. Yards TD Lor	na
Eskew, Jackson	4 85 1 49	Rice, Jaiden		
Holcombe, Cade	1 80 1 80	Vetetoe, Jared		38
Hayslip, Camden	1 45 0 45	Cruse, Hunter		36
Champion, D.	1 12 0 12	Rawls, Bryce		19
	1 12 0 12	Rawis, Dryce	1 17 0	17
Punting	No. Yds Avg Long In20 TB	Punting	No. Yds Avg Long	In20 TB
Reece, Braden	4 164 41.0 49 1 0	Norton, Stone	No. Yds Avg Long 3 102 34.0 47	0 1
Punt Returns	No. Yards TD Long	Punt Returns	No. Yards TD Lor	ng
		Oliphant, P.	1 2 0	2
		•		
Kick Returns	No. Yards TD Long	Kick Returns	No. Yards TD Lor	ng
Reeder, Mac	2 8 0 6	Swinea, Griffin	3 28 0 1	4
Champion, D.	1 32 0 32	Cruse, Hunter	1 2 0	0
Tackles	UA-A Total Sacks TFL	Tackles	UA-A Total Sacks	TFL
Holcombe, Cade	5-4 7.0 1.0 1.5	Swann, Wilson	5-1 5.5 0.0	0.0
Owen, Robert	4-6 7.0 0.0 0.0	Pillow, Chris	4-2 5.0 0.0	0.0
Gallatin, Ernie	3-7 6.5 1.0 2.0	Izuchukwu, Ani	3-4 5.0 0.0	1.0
Smith, Luke	4-4 6.0 0.0 1.0	Vetetoe, Jared	4-0 4.0 0.0	0.0
<u>Qtr</u> Time	Scoring Play			V-H
2nd 07:18	FCS - Holcombe, Cade 80 yd pass from Seagraves, J.	(Kane, Neill kick), 1-80 0:14		7 - 0
04:31	DAVIDAC - Hewitt, Da'joun 5 yd run (Br	ooks, Lauren kick fail	ed), 7-67 2:47	7 - 6
02:28	DAVIDAC - Swann, Wilson 5 yd pass from Norton, Stor			7 - 13
00:25	FCS - Seagraves, J. 14 yd run (Kane, N			14 - 13
3rd 09:57	DAVIDAC - Vetetoe, Jared 38 yd pass from Norton, Sto), 5-63 2:08	14 - 19
07:11	FCS - Seagraves, J. 4 yd run (Kane, Nel		,,	21 - 19
02:49	DAVIDAC - Rice, Jaiden 33 yd pass from Norton, Stone		4:22	21 - 26
01:16	DAVIDAC - Hewitt, Da'joun 2 yd run (Br			21 - 32
4th 06:31	DAVIDAC - Rice, Jaiden 93 yd pass from Norton, Stone			21 - 39
02:49	FCS - Eskew, Jackson 24 yd pass from Reece, Braden			27 - 39
02.47	1 00 Eskow, Jackson 24 ja pass nom Accel, Didaen		1.0.12	21 07

Quickie Statistics (Final) Friendship Christian vs Davidson Academy (Nov 30, 2018 at Cookeville, Tenn.)

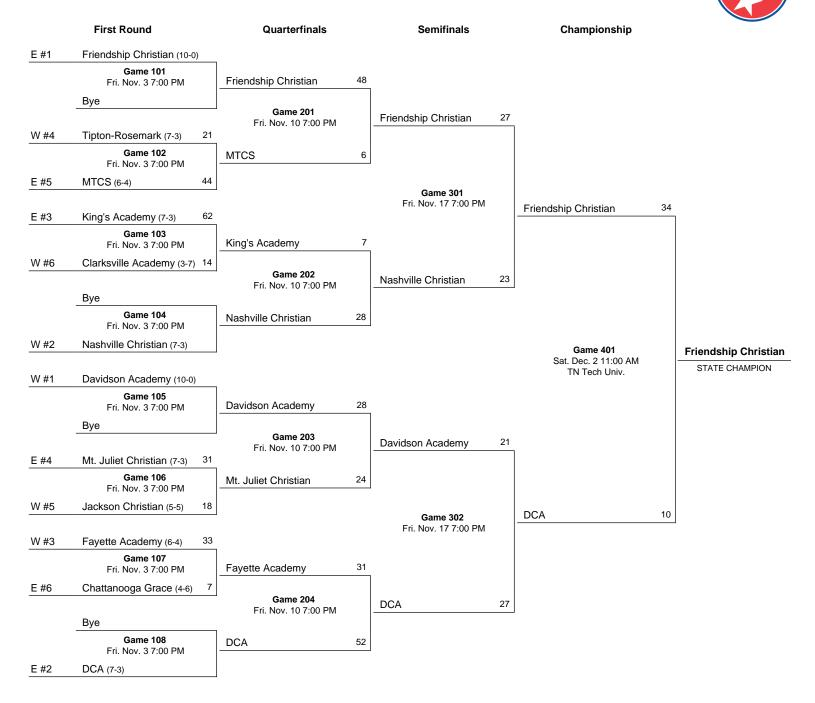
	FCS	DAVIDAC
Score	27	39
FIRST DOWNS	11	22
RUSHES-YARDS (NET)	30-92	36-167
PASSING YDS (NET)	222	377
Passes Att-Comp-Int	19-7-1	30-19-1
TOTAL OFFENSE PLAYS-YARDS	49-314	66-544
Fumble Returns-Yards	0-0	0-0
Punt Returns-Yards	0-0	1-2
Kickoff Returns-Yards	6-65	4-30
Interception Returns-Yards	1-0	1-18
Punts (Number-Avg)	4-41.0	3-34.0
Fumbles-Lost	3-2	1-0
Penalties-Yards	10-73	12-103
Possession Time	21:27	26:33
Third-Down Conversions	4 of 11	8 of 12
Fourth-Down Conversions	1 of 2	0 of 1
Red-Zone Scores-Chances	2-2	4-6

Davidson Academy

Friendship Christian

r nenusinp ch	1311411	Daviuson Academy						
Rushing Seagraves, J. Reece, Braden Robinson, J. TEAM	No. Gain Loss Net TD Lg Avg 15 59 4 55 2 14 3.7 8 38 5 33 0 15 4.1 6 19 0 19 5 3.2 1 0 15 -115 0 0-15.0	RushingNo. Gain LossHewitt, Da'joun261274Norton, Stone65321Rice, Jaiden1130Swinea, Griffin222	123 2 32 4.7 32 0 25 5.3 13 0 13 13.0					
<u>Passing</u> Reece, Braden Hayslip, Camden	C-A-IYdsTDLongSack6-16-114214900-1-00000		ds TD Long Sack 77 4 93 2					
<u>Receiving</u> Eskew, Jackson Holcombe, Cade Hayslip, Camden Champion, D.	No.YardsTDLong485149180180145045112012	ReceivingNo. YardsRice, Jaiden7Vetetoe, Jared7Cruse, Hunter2Rawls, Bryce1	TD Long 2 93 1 38 0 36 0 19					
<u>Punting</u> Reece, Braden	No. Yds Avg Long In20 TB 4 164 41.0 49 1 0	PuntingNo.YdsAvNorton, Stone310234	vg Long In20 TB 1.0 47 0 1					
Punt Returns	No. Yards TD Long	Punt ReturnsNo. YardsOliphant, P.12	TD Long 0 2					
Kick Returns Reeder, Mac Champion, D.	No. Yards TD Long 2 8 0 6 1 32 0 32	Kick ReturnsNo.YardsSwinea, Griffin328Cruse, Hunter12	<u>TD Long</u> 0 14 0 0					
<u>Tackles</u> Holcombe, Cade Owen, Robert Gallatin, Ernie Smith, Luke	UA-ATotalSacksTFL5-47.01.01.54-67.00.00.03-76.51.02.04-46.00.01.0	TacklesUA-ATotalSwann, Wilson5-15.5Pillow, Chris4-25.0Izuchukwu, Ani3-45.0Vetetoe, Jared4-04.0	SacksTFL0.00.00.00.00.01.00.00.0					
QtrTimeScoring PlayV-H2nd07:18FCS - Holcombe, Cade 80 yd pass from Seagraves, J. (Kane, Neill kick), 1-80 0:147 - 004:31DAVIDAC - Hewitt, Da'joun 5 yd run (Brooks, Lauren kick failed), 7-67 2:477 - 602:28DAVIDAC - Swann, Wilson 5 yd pass from Norton, Stone (Brooks, Lauren kick), 5-23 2:037 - 1300:25FCS - Seagraves, J. 14 yd run (Kane, Neill kick), 6-50 2:0314 - 13								
3rd 09:57 07:11 02:49 01:16 06:31 4th 02:49	DAVIDAC - Vetetoe, Jared 38 yd pass from Norton, Stone (Hewitt, Da'joun rush failed), 5-63 2:0314 - 19FCS - Seagraves, J. 4 yd run (Kane, Neill kick), 5-60 2:4121 - 19DAVIDAC - Rice, Jaiden 33 yd pass from Norton, Stone (Brooks, Lauren kick), 10-70 4:2221 - 26DAVIDAC - Hewitt, Da'joun 2 yd run (Brooks, Lauren kick), 1-93 0:1721 - 39FCS - Sekew, Jackson 24 yd pass from Reece, Braden (Kane, Neill kick failed), 12-64 3:4227 - 39							

November 3 - December 2, 2017



Notes:

All times are local time. In the semifinal round the higher seeded team in each bracket shall host. If the two teams are the same seed, in odd-numbered years the top team in each bracket shall be the host team.

Scoring Summary (Final) The Automated ScoreBook DCA vs Friendship Christian (Dec. 2, 2017 at Cookeville, Tenn.)

DCA (9-4) vs. Friendship Christian (13-0) Date: Dec. 2, 2017 • Site: Cookeville, Tenn. • Stadium: Tucker Stadium Attendance:

Score by Quarters	1	2	3	4	Total
DCA	3	0	7	0	10
Friendship Christian	7	14	0	13	34

Otr Time Scoring	Play	V-H
1st 07:54 FCS - F	Foutch, Jajuan 5 yd run (Kane, Neill kick), 5-49 1:44	0 - 7
00:07 DCA -	Francis, Tyler 37 yd field goal, 10-8 5:54	3 - 7
2nd 08:02 FCS - F	outch, Jajuan 2 yd run (Kane, Neill kick), 10-65 3:58	3 - 14
03:54 FCS - F	Foutch, Jajuan 87 yd run (Kane, Neill kick), 1-87 0:14	3 - 21
3rd 05:49 DCA -	Greenway, J. 9 yd run (Francis, Tyler kick), 11-73 6:11	10 - 21
4th 09:02 FCS - F	Reece, Braden 1 yd run (Kane, Neill kick), 9-88 4:02	10 - 28
01:27 FCS - F	Foutch, Jajuan 22 yd run (Jamison, Ben pass failed), 8-62 4:30	10 - 34

Kickoff time: 11:07 am • End of Game: 1:40 pm • Total elapsed time: 2:33 Officials: Referee: John Henley; Umpire: Shane Mynatt; Linesman: Scott Kiser; Line judge: Scott Mann; Back judge: James Bates; Field judge: Steve Steele; Side judge: Joe Hemphill; Center judge: Household/Robts; Temperature: 61 • Wind: WNW3 mph • Weather: Sunny Offensive MVP: Jajuan Foutch, Friendship Christian Defensive MVP: Taylor Carman, Friendship Christian

Team Statistics (Final) The Automated ScoreBook DCA vs Friendship Christian (Dec. 2, 2017 at Cookeville, Tenn.)

	DCA	FCS
FIRST DOWNS	14	17
Rushing	6	17
Passing	6	0
Penalty	2	0
NET YARDS RUSHING	82	425
Rushing Attempts	34	48
Average Per Rush	2.4	8.9
Rushing Touchdowns	1	5
Yards Gained Rushing	128	452
Yards Lost Rushing	46	27
NET YARDS PASSING	146	0
Completions-Attempts-Int	10-19-0	0-1-1
Average Per Attempt	7.7	0.0
Average Per Completion	14.6	0.0
Passing Touchdowns	0	0
TOTAL OFFENSE YARDS	228	425
Total offense plays	53	49
Average Gain Per Play	4.3	8.7
Fumbles: Number-Lost	1-1	0-0
Penalties: Number-Yards	8-45	11-109
PUNTS-YARDS	5-192	3-114
Average Yards Per Punt	38.4	38.0
Net Yards Per Punt	38.2	38.0
Inside 20	2	2
50+ Yards	1	1
Touchbacks	0	0
Fair catch	1	1
KICKOFFS-YARDS	3-145	6-277
Average Yards Per Kickoff	48.3	46.2
Net Yards Per Kickoff	31.0	38.7
Touchbacks	0	0
Punt returns: Number-Yards-TD	0-0-0	2-1-0
Average Per Return	0.0	0.5
Kickoff returns: Number-Yds-TD	6-45-0	3-52-0
Average Per Return	7.5	17.3
Interceptions: Number-Yds-TD	1-22-0	0-0-0
Fumble Returns: Number-Yds-TD	0-0-0	0-0-0
Miscellaneous Yards	0	0
Possession Time	26:14	21:46
1st Quarter	7:58	4:02
2nd Quarter	6:00	6:00
3rd Quarter	7:54	4:06
4th Quarter	4:22	7:38
Third-Down Conversions	3 of 11	1 of 6
Fourth-Down Conversions	1 of 2	1 of 1
Red-Zone Scores-Chances	2-2	3-3
Touchdowns	1-2	3-3
Field goals	1-2	0-3
Sacks By: Number-Yards	1-14	6-34
PAT Kicks	1-1	4-4
Field Goals	1-1	0-0
Points off turnovers	3	7

Individual Statistics (Final) The Automated ScoreBook DCA vs Friendship Christian (Dec. 2, 2017 at Cookeville, Tenn.)

Friendship Christian

DCA

Rushing Troup, Houston Wyatt, Hunter Mosley, Henry Greenway, J. Johnson, Blake Totals	No. Gain Loss Net TD Lg Avg 12 44 5 39 0 13 3.2 3 22 0 22 0 13 7.3 17 53 37 16 0 15 0.9 1 9 0 9 1 9 9.0 1 0 4 -4 0 0 -4.0 34 128 46 82 1 15 2.4	RushingNo. Gain LossNetTDLgAvgFoutch, Jajuan25296429248711.7Seagraves, J.1812831250226.9Jamison, Ben12702702727.0TEAM102-200-2.0Reece, Braden3118-1711-5.7Totals48452274255878.9
<u>Passing</u> Mosley, Henry Totals	C-A-IYdsTDLongSack10-19-0146023610-19-01460236	PassingC-A-IYdsTDLongSackReece, Braden0-1-1001Totals0-1-10001
Receiving Oakley, Colton Greenway, J. Austin, Mason Bruce, Jon Troup, Houston Totals	No.YardsTDLong491023223016217012114014110110146023	Receiving No. Yards TD Long Totals 0 0 0 0
<u>Punting</u> Mosley, Henry Totals	No.YdsAvgLongIn20TB519238.45120519238.45120	PuntingNo.YdsAvgLongIn20TBCarman, Taylor26130.53410Reece, Braden15353.05310Totals311438.05320
<u>Returns</u> Greenway, J. Austin, Mason Wyatt, Hunter Oakley, Colton Totals	Punt Kickoff Intercept No Yds Lg No Yds Lg 0 0 0 0 0 1 22 22 0 0 0 1 5 5 0 0 0 0 0 0 2 16 15 0 0 0 0 0 0 3 24 15 0 0 0 0 0 0 6 45 15 1 22 22	PuntKickoffInterceptReturnsNo YdsLgNo YdsLgNo YdsLgJamison, Ben2160000Champion, D.0001202000Foutch, Jajuan0002323200Totals2163523200
<u>Field goals</u> Francis, Tyler	QtrTimeDistResult1st00:0737 yardsGood	Field goals Otr Time Dist Result
<u>Kickoffs</u> Francis, Tyler	<u>No. Yards Avg TB OB</u> 3 145 48.3 0 0	KickoffsNo.YardsAvgTBOBKane, Neill627746.200
<u>All-purpose</u> Oakley, Colton Greenway, J. Troup, Houston Wyatt, Hunter	RunRcvKRPRIRTotal09124001159230022543910040220160038	All-purposeRunRcvKRPRIRTotalFoutch, Jajuan29203200324Seagraves, J.125000125Jamison, Ben27001028Champion, D.00200020

FUMBLES: DCA-Oakley, Colton 1-1. Friendship Christian-None.

Defensive Statistics (Final) The Automated ScoreBook DCA vs Friendship Christian (Dec. 2, 2017 at Cookeville, Tenn.)

# DCA	Solo	Ast	Total	Sacks-Yds	TFL-Yds	FF	FR-Yds	Int-Yds	BrUp	Blks	QBH
20 Oakley, Colton	5	4	9	-	-	-	-	-	-	-	-
22 Troup, Houston	5	2	7	-	1.0-2	-	-	-	-	-	-
7 Bruce, Jon	4	2	6	-	-	-	-	-	-	-	-
24 Wyatt, Hunter	4	2	6	-	-	-	-	-	-	-	-
53 Johnson, Blake	3	3	6	-	-	-	-	-	-	-	-
2 Stanton, Riley	2	3	5	1.0-14	1.0-14	-	-	-	-	-	-
40 Francis, Tyler	3	0	3	-	-	-	-	-	-	-	-
77 Schierling, J.	2	1	3	-	1.0-1	-	-	-	-	-	-
29 Austin, Mason	2	0	2	-	1.0-3	-	-	-	-	-	-
23 Greenway, J.	2	0	2	-	-	-	-	1-22	-	-	-
14 Lewis, Jordan	1	0	1	-	-	-	-	-	-	-	-
11 Carnahan, Chase	1	0	1	-	-	-	-	-	-	-	-
15 Glascock, C.	1	0	1	-	-	-	-	-	-	-	-
62 Lockhart, Rajah	0	1	1	-	-	-	-	-	-	-	-
Totals	35	18	53	1.0-14	4.0-20	0	0-0	1-22	0	0	0
# Friendship Christia	Solo	Ast	Total	Sacks-Yds	TFL-Yds	FF	FR-Yds	Int-Yds	BrUp	Blks	QBH
54 Carman, Taylor	11	4	15	1.0-5	1.0-5	-	-	-	-	-	-
18 Holcombe, Cade	5	3	8	-	1.5-3	-	-	-	-	-	-
9 Filson, Seth	4	3	7	0.5-4	1.5-7	-	-	-	-	-	-
33 Bostian, Jacob	4	2	6	-	0.5-2	1	-	-	1	-	-
7 Holcombe, Chad	2	4	6	-	-	-	1-0	-	-	-	-
21 Champion, D.	2	1	3	-	-	-	-	-	1	-	-
55 Cherry, Jackson	1	2	3	0.5-1	0.5-1	-	-	-	-	-	1
4 Taylor, Gray	0	3	3	-	-	-	-	-	-	-	-
72 Jackson, Ryan	2	0	2	1.0-6	2.0-10	-	-	-	-	-	1
62 Skeen, Matthew	1	1	2	1.0-4	1.0-4	-	-	-	-	-	-
66 Smith, Luke	1	1	2	1.0-7	1.0-7	-	-	-	-	-	1
34 Gallatin, Ernie	1	0	1	1.0-7	1.0-7	-	-	-	-	-	1
5 Eskew, Jackson	1	0	1	-	-	-	-	-	-	-	-
44 Alexander, H.	1	0	1	-	-	-	-	-	-	-	-
12 Mahoney, Colt	0	1	1	-	-	-	-	-	-	-	-
24 Robinson, J.	0	1	1	-	-	-	-	-	-	-	-
Totals	36	26	62	6.0-34	10.0-46	1	1-0	0-0	2	0	4

Drive Chart (By Team) (Final) The Automated ScoreBook DCA vs Friendship Christian (Dec. 2, 2017 at Cookeville, Tenn.)

Drive Started							Drive Ended				Consum	ned
Team	Qtr	Spot	Time	Obtaine	d	Spot	Tim		How lost		PI - Yds	TOP
DCA	1st	D15	09:49	Punt		D49	09:3	88	Fumble		1 - 34	0:11
DCA		D37	07:54	Kickoff		D50	06:0)1	Punt		4 - 13	1:53
DCA		F28	06:01	Intercep	otion	F20	00:0		*FIELD GOAL		10 - 8	5:54.
DCA	2nd	D24	08:02	Kickoff		F44	04:0		Punt		9 - 32	3:54
DCA		D16	03:54	Kickoff		D14	01:5		Punt		3 - (2)	1:57
DCA		D16	00:09	Punt		D25	00:0		End of half		2 - 9	0:09
DCA	3rd	D27	12:00	Kickoff		F00	05:4		*TOUCHDOW	'N	11 - 73	6:11 .
DCA		D21	02:47	Punt		D29	01:0		Punt		3 - 8	1:43
DCA	4th	D03	09:02	Kickoff		D11	05:5		Punt		4 - 8	3:05
DCA		D21	01:27	Kickoff		F40	00:1	0	Downs		7 - 39	1:17
					nd	3rd		4th	1st	2n		
DCA					2tr	Qtr		Qtr	Half	На		
	-	ssessio			:00	07:5		04:22		12:1		
		onvers			-3	1-3		0-2	2-6	1-!		
		eld posi			18	D24	ŀ	D12	D30	D1		
4th c	down c	onvers	ions	0-0 0	0-0	1-1		0-1	0-0	1-2	2 1-2	
			D .				-				2	
T	0.1.1			Started					Ended		Consum	
Team	Qtr	Spot	Time	Obtaine	a	Spot	Tim		How lost		PI - Yds	TOP
FCS	1st	F24	12:00	Kickoff		F32	09:4		Punt	/	3 - 8	2:11
FCS		D49	09:38	Fumble		D00	07:5		*TOUCHDOW	'N	5 - 49	1:44.
FCS		F14	06:01	Punt		F10	06:0		Interception		4 - (4)	0:00
FCS	<u> </u>	F35	00:00	Kickoff		D00	08:0		*TOUCHDOW		10 - 65	3:58.
FCS	2nd	F13	04:08	Punt		D00	03:5		*TOUCHDOW	'N	1 - 87	0:14
FCS		D39	01:57	Punt		F50	00:0		Punt		3 - (11)	1:48
FCS	3rd	F28	05:49	Kickoff		D48	02:4		Punt		5 - 24	3:02
FCS		F12	01:04	Punt		D00	09:0		*TOUCHDOW		9 - 88	4:02.
FCS	4th	F38	05:57	Punt		D00	01:2		*TOUCHDOW	'N	8 - 62	4:30
FCS		F40	00:10	Downs		F38	00:0	00	End of half		1 - (2)	0:10

	1st	2nd	3rd	4th	1st	2nd		
Friendship Christian	Qtr	Qtr	Qtr	Qtr	Half	Half	Total	
Time of possession	04:02	06:00	04:06	07:38	10:02	11:44	21:46	
3rd down conversions	1-3	0-2	0-1	0-0	1-5	0-1	1-6	
Average field position	F36	F37	F20	F39	F36	F29	F33	
4th down conversions	0-0	1-1	0-0	0-0	1-1	0-0	1-1	

Drive Chart (By Quarter) (Final) The Automated ScoreBook DCA vs Friendship Christian (Dec. 2, 2017 at Cookeville, Tenn.)

			Drive S	tarted		Driv	e Ended	Consum	ned
Team	Qtr	Spot	Time	Obtained	Spot	Time	How lost	PI - Yds	TOP
FCS	1st	F24	12:00	Kickoff	F32	09:49	Punt	3 - 8	2:11
DCA		D15	09:49	Punt	D49	09:38	Fumble	1 - 34	0:11
FCS		D49	09:38	Fumble	D00	07:54	*TOUCHDOWN	5 - 49	1:44 .
DCA		D37	07:54	Kickoff	D50	06:01	Punt	4 - 13	1:53
FCS		F14	06:01	Punt	F10	06:01	Interception	4 - (4)	0:00
DCA		F28	06:01	Interception	F20	00:07	*FIELD GOAL	10 - 8	5:54.
FCS		F35	00:00	Kickoff	D00	08:02	*TOUCHDOWN	10 - 65	3:58.
DCA	2nd	D24	08:02	Kickoff	F44	04:08	Punt	9 - 32	3:54
FCS		F13	04:08	Punt	D00	03:54	*TOUCHDOWN	1 - 87	0:14
DCA		D16	03:54	Kickoff	D14	01:57	Punt	3 - (2)	1:57
FCS		D39	01:57	Punt	F50	00:09	Punt	3 - (11)	1:48
DCA		D16	00:09	Punt	D25	00:00	End of half	2 - 9	0:09
DCA	3rd	D27	12:00	Kickoff	FOO	05:49	*TOUCHDOWN	11 - 73	6:11.
FCS		F28	05:49	Kickoff	D48	02:47	Punt	5 - 24	3:02
DCA		D21	02:47	Punt	D29	01:04	Punt	3 - 8	1:43
FCS		F12	01:04	Punt	D00	09:02	*TOUCHDOWN	9 - 88	4:02.
DCA	4th	D03	09:02	Kickoff	D11	05:57	Punt	4 - 8	3:05
FCS		F38	05:57	Punt	D00	01:27	*TOUCHDOWN	8 - 62	4:30
DCA		D21	01:27	Kickoff	F40	00:10	Downs	7 - 39	1:17
FCS		F40	00:10	Downs	F38	00:00	End of half	1 - (2)	0:10

Play-by-Play Summary (1st quarter) DCA vs Friendship Christian (Dec. 2, 2017 at Cookeville, Tenn.)

Cantaina, Friandahin	Chr 22 2 42 22 DC4 12 77 40	
	Chr. 33, 3, 62, 22; DCA 12, 77, 40 lects to defer; Friendship defends south goal	
	Francis, Tyler kickoff 56 yards to the FCS4, Champion, D. return 20 yards to the FCS24	
1 10 505 04	(Greenway, J.).	
1-10 FCS 24 2-10 FCS 24	Foutch, Jajuan rush for no gain to the FCS24 (Troup, Houston). Foutch, Jajuan rush for 5 yards to the FCS29 (Stanton, Riley;Bruce, Jon).	
3-5 FCS 29		
4-2 FCS 32		
	3 plays, 8 yards, 2:11	
DCA drive start at 1-10 DCA 15	09:49. Mosley, Henry pass complete to Oakley, Colton for 19 yards to the DCA34, fumble forced by	
1-10 DCA 15	Bostian, Jacob, fumble by Oakley, Colton recovered by FCS Holcombe, Chad at DCA49. <i>1 play, 34 yards, 0:11</i>	
	STIAN drive start at 09:38.	
1-10 DCA 49	Colton).	R1
1-10 DCA 24 1-10 DCA 12		R2
2-3 DCA 05	o	
3-3 DCA 05		R3
1-G DCA 03		
	Friendship Christian 7, DCA 0	
	<i>5 plays, 49 yards, 1:44</i> Kane, Neill kickoff 28 yards to the DCA32, Austin, Mason return 5 yards to the DCA37	
	(Holcombe, Cade).	
DCA drive start at		
1-10 DCA 37	Mosley, Henry pass complete to Oakley, Colton for 13 yards to the 50 yardline, 1ST DOWN	P1
1-10 DCA 50	DCA (Champion, D.).	
2-14 DCA 46	Troup, Houston rush for loss of 4 yards to the DCA46 (Holcombe, Cade; Bostian, Jacob). Troup, Houston rush for 4 yards to the 50 yardline (Taylor, Gray; Holcombe, Chad).	
3-10 DCA 50	Mosley, Henry pass incomplete to Oakley, Colton.	
4-10 DCA 50	Mosley, Henry punt 36 yards to the FCS14, fair catch by Jamison, Ben.	
	<i>4 plays, 13 yards, 1:53</i>	
1-10 FCS 14	STIAN drive start at 06:01. Foutch, Jajuan rush for 6 yards to the FCS20 (Troup, Houston).	
2-4 FCS 20		
3-2 FCS 22		
	holding (Smith, Luke) 10 yards to the FCS10.	
3-14 FCS 10	Reece, Braden pass intercepted by Greenway, J. at the 50 yardline, Greenway, J. return 22 yards to the FCS28 (Bostian, Jacob).	
	yarus to the resza (bostian, sacob). 4 plays, minus 4 yards, 0:00	
DCA drive start at	, 5	
1-10 FCS 28	Mosley, Henry sacked for loss of 2 yards to the FCS30 (Carman, Taylor; Cherry, Jackson).	
2-12 FCS 30	2nd and 12.	
2-12 FCS 30 3-11 FCS 29	Troup, Houston rush for 1 yard to the FCS29 (Cherry, Jackson; Skeen, Matthew). Mosley, Henry rush for 2 yards to the FCS27, out-of-bounds (Filson, Seth), PENALTY FCS	X2
5 11 105 27	personal foul (Filson, Seth) 14 yards to the FCS13, 1ST DOWN DCA.	72
1-10 FCS 13	1st and 10.	
1-10 FCS 13	Timeout DCA, clock 03:05.	
1-10 FCS 13 2-7 FCS 10	Troup, Houston rush for 3 yards to the FCS10 (Carman, Taylor). Mosley, Henry pass complete to Austin, Mason for 5 yards to the FCS5, out-of-bounds	
2-1 103 10	(Cherry, Jackson).	
3-2 FCS 05	Mosley, Henry rush for 4 yards to the FCS1, 1ST DOWN DCA, out-of-bounds (Taylor,	R3
	Gray; Holcombe, Chad).	
1-G FCS 01	Mosley, Henry rush for no gain to the FCS1 (Carman, Taylor; Smith, Luke).	
2-G FCS 01 2-G FCS 06	PENALTY DCA false start (Francis, Tyler) 5 yards to the FCS6. Johnson, Blake rush for loss of 4 yards to the FCS10 (Jackson, Ryan).	
3-G FCS 10	Mosley, Henry pass incomplete to Bruce, Jon, QB hurry by Cherry, Jackson.	
4-G FCS 10	PENALTY DCA false start (Williams, J.) 5 yards to the FCS15.	
4-G FCS 15	PENALTY DCA false start (Lockhart, Rajah) 5 yards to the FCS20.	
4-G FCS 20	Francis, Tyler field goal attempt from 37 GOOD, clock 00:07. Friendship Christian 7, DCA 3	
	10 plays, 8 yards, 6:01	
	Francis, Tyler kickoff 57 yards to the FCS3, Foutch, Jajuan return 32 yards to the FCS35	
	(Lewis, Jordan).	
FRIENDSHIP CHRI	STIAN drive start at 00:00.	
	END OF 1st QUARTER: Friendship Christian 7, DCA 3	

Play-by-Play Summary (1st quarter) DCA vs Friendship Christian (Dec. 2, 2017 at Cookeville, Tenn.)

		Time		1st D	owns	5	Conver	sions			
Quarter Summary	Score	Poss	R	Ρ	Х	Т	3rd	4th	Rushing	Passing	Penalties
DCA	3	08:05	1	1	1	3	1-3	0-0	9-4	3-5-0-52	3-15
Friendship Christian	7	03:55	3	0	0	3	1-3	0-0	11-63	0-1-1-0	2-24

Quickie Statistics (1st quarter) DCA vs Friendship Christian (Dec. 2, 2017 at Cookeville, Tenn.)

	DCA	FCS
Score	3	7
FIRST DOWNS	3	3
RUSHES-YARDS (NET)	9-4	11-63
PASSING YDS (NET)	52	0
Passes Att-Comp-Int	5-3-0	1-0-1
TOTAL OFFENSE PLAYS-YARDS	14-56	12-63
Fumble Returns-Yards	0-0	0-0
Punt Returns-Yards	0-0	0-0
Kickoff Returns-Yards	1-5	2-52
Interception Returns-Yards	1-22	0-0
Punts (Number-Avg)	1-36.0	1-53.0
Fumbles-Lost	1-1	0-0
Penalties-Yards	3-15	2-24
Possession Time	08:05	03:55
Third-Down Conversions	1 of 3	1 of 3
Fourth-Down Conversions	0 of 0	0 of 0

Friendship Christian

DCA

<u>Rushing</u> Troup, Houston Mosley, Henry Johnson, Blake	No. Gain Loss Net TD Lg Avg 4 8 4 0 4 1.0 4 6 2 4 0 4 1.0 1 0 4 -4 0 0 -4.0	Rushing Foutch, Jajuan Seagraves, J.	No. Gain LossNetTDLgAvg8532511256.4312012074.0
<u>Passing</u> Mosley, Henry	C-A-I Yds TD Long Sack 3-5-0 52 0 19 1	<u>Passing</u> Reece, Braden	C-A-I Yds TD Long Sack 0-1-1 0 0 0 0
<u>Receiving</u> Oakley, Colton Austin, Mason	No. Yards TD Long 2 47 0 19 1 5 0 5	Receiving	No. Yards TD Long
<u>Punting</u> Mosley, Henry	No. Yds Avg Long In20 TB 1 36 36.0 36 1 0	<u>Punting</u> Reece, Braden	No.YdsAvgLongIn20TB15353.05310
Punt Returns	No. Yards TD Long	Punt Returns	No. Yards TD Long
Kick Returns Austin, Mason	No. Yards TD Long 1 5 0 5	<u>Kick Returns</u> Champion, D. Foutch, Jajuan	No.YardsTDLong120020132032
Tackles	UA-A Total Sacks TFL	Tackles	UA-A Total Sacks TFL
Troup, Houston	3-0 3 0.0 1.0	Bostian, Jacob	2-1 3 0.0 0.5
Francis, Tyler	2-0 2 0.0 0.0	Carman, Taylor	1-2 3 0.5 0.5
Oakley, Colton	1-1 2 0.0 0.0	Cherry, Jackson	1-2 3 0.5 0.5
Bruce, Jon	1-1 2 0.0 0.0	Holcombe, Cade	1-1 2 0.0 0.5
<u>Qtr</u> Time	Scoring Play		V-H
1st 07:54	FCS - Foutch, Jajuan 5 yd run (Kane, N		0 - 7
00:07	DCA - Francis, Tyler 37 yd field goal, 10)-8 6:01	3 - 7

Play-by-Play Summary (2nd quarter) DCA vs Friendship Christian (Dec. 2, 2017 at Cookeville, Tenn.)

1-10 FCS 35	Start of 2nd guarter, clock 12:00.	
1-10 FCS 35	Seagraves, J. rush for 22 yards to the DCA43, 1ST DOWN FCS (Greenway, J.).	R4
1-10 DCA 43 1-10 DCA 30	Foutch, Jajuan rush for 13 yards to the DCA30, 1ST DOWN FCS (Schierling, J.). Seagraves, J. rush for 10 yards to the DCA20, 1ST DOWN FCS (Troup, Houston).	R5 R6
1-10 DCA 30		RO
2-6 DCA 16	Foutch, Jajuan rush for loss of 1 yard to the DCA17, PENALTY FCS holding (Powers, Cade)	
2-17 DCA 27	10 yards to the DCA27. 1st and 27.	
1-G DCA 27	Foutch, Jajuan rush for 21 yards to the DCA6 (Bruce, Jon).	
2-G DCA 06	1st and 6.	
1-G DCA 06 2-G DCA 02	Seagraves, J. rush for 4 yards to the DCA2 (Stanton, Riley). Seagraves, J. rush for no gain to the DCA2 (Stanton, Riley;Troup, Houston).	
3-G DCA 02	Timeout Friendship Christian, clock 08:38.	
3-G DCA 02		
3-G DCA 07 4-G DCA 02	Foutch, Jajuan rush for 5 yards to the DCA2 (Oakley, Colton;Troup, Houston). Timeout Friendship Christian, clock 08:07.	
4-G DCA 02 4-G DCA 02		
1-G DCA 03	Kane, Neill kick attempt good.	
	Friendship Christian 14, DCA 3 10 plays, 65 yards, 3:58	
	Kane, Neill kickoff 51 yards to the DCA9, Oakley, Colton return 15 yards to the DCA24	
	(Holcombe, Cade; Robinson, J.).	
DCA drive start at 0 1-10 DCA 24	08:02. Troup, Houston rush for no gain to the DCA24 (Carman, Taylor).	
2-10 DCA 24	Mosley, Henry pass complete to Oakley, Colton for 21 yards to the DCA45, 1ST DOWN DCA,	P4
	out-of-bounds (Champion, D.).	
1-10 DCA 45	Mosley, Henry rush for 4 yards to the DCA49, out-of-bounds (Carman, Taylor).	
2-6 DCA 49 3-6 DCA 49	Mosley, Henry pass incomplete to Oakley, Colton (Champion, D.), QB hurry by Smith, Luke. Mosley, Henry rush for 7 yards to the FCS44, 1ST DOWN DCA, out-of-bounds (Filson, Seth),	X6
5 6 DON 47	PENALTY FCS personal foul (Filson, Seth) 15 yards to the FCS29, 1ST DOWN DCA.	70
1-10 FCS 29	1st and 10.	
1-10 FCS 29	Mosley, Henry rush for loss of 3 yards to the FCS32 (Filson, Seth).	
2-13 FCS 32	Mosley, Henry sacked for loss of 8 yards to the FCS40 (Filson, Seth; Carman, Taylor), QB hurry by Jackson, Ryan, PENALTY DCA holding (Lockhart, Rajah) 10 yards to the 50 yardline.	
2-31 DCA 50	2nd and 31.	
2-31 DCA 50	Troup, Houston rush for 13 yards to the FCS37 (Bostian, Jacob).	
3-18 FCS 37 4-25 FCS 44	Mosley, Henry sacked for loss of 7 yards to the FCS44 (Smith, Luke).	
4-25 FC3 44	Mosley, Henry punt 31 yards to the FCS13, downed. 9 plays, 32 yards, 3:54	
FRI ENDSHI P CHRIS	STIAN drive start at 04:08.	
1-10 FCS 13	Foutch, Jajuan rush for 87 yards to the DCA0, 1ST DOWN FCS, TOUCHDOWN, clock 03:54.	R7
1-G DCA 03	Kane, Neill kick attempt good. Friendship Christian 21, DCA 3	
	1 play, 87 yards, 0:14	
	Kane, Neill kickoff 54 yards to the DCA6, Oakley, Colton return 10 yards to the DCA16	
DCA drive start at 0	(Mahoney, Colt; Holcombe, Cade).	
1-10 DCA 16	Troup, Houston rush for 4 yards to the DCA20 (Holcombe, Chad; Filson, Seth).	
2-6 DCA 20	Mosley, Henry pass incomplete to Oakley, Colton (Bostian, Jacob).	
3-6 DCA 20	Timeout DCA, clock 02:58.	
3-6 DCA 20 4-12 DCA 14	Mosley, Henry sacked for loss of 6 yards to the DCA14 (Jackson, Ryan). Mosley, Henry punt 31 yards to the DCA45, Jamison, Ben return 6 yards to the DCA39	
	(Glascock, C.).	
	<i>3 plays, minus 2 yards, 1:57</i>	
FRIENDSHIP CHRIS 1-10 DCA 39	STIAN drive start at 01:57. Seagraves J. rush for 2 yards to the DCA37 (Johnson, Blake)	
2-8 DCA 37	Seagraves, J. rush for 2 yards to the DCA37 (Johnson, Blake). Foutch, Jajuan rush for 1 yard to the DCA36 (Oakley, Colton).	
3-7 DCA 36	Timeout Friendship Christian, clock 00:34.	
3-7 DCA 36	Reece, Braden sacked for loss of 14 yards to the 50 yardline (Stanton, Riley).	
4-21 FCS 50 4-21 FCS 50	Timeout DCA, clock 00:16. Carman, Taylor punt 34 yards to the DCA16, fair catch by Greenway, J	
121 100 00	3 plays, minus 11 yards, 1:48	
DCA drive start at 0	00:09.	
1-10 DCA 16 2-1 DCA 25	Troup, Houston rush for 9 yards to the DCA25, out-of-bounds (Carman, Taylor).	
2-1 DCA 25 2-6 DCA 20	PENALTY DCA delay of game 5 yards to the DCA20. Troup, Houston rush for 5 yards to the DCA25 (Carman, Taylor).	
	End of half, clock 00:00.	
	2 plays, 9 yards, 0:09	
	END OF 2nd QUARTER: Friendship Christian 21, DCA 3	

Play-by-Play Summary (2nd quarter) DCA vs Friendship Christian (Dec. 2, 2017 at Cookeville, Tenn.)

		Time		1st D	owns	5	Convers	sions			
Quarter Summary	Score	Poss	R	Ρ	Х	Т	3rd	4th	Rushing	Passing	Penalties
DCA	0	06:00	1	1	1	3	1-3	0-0	11-18	1-3-0-21	2-15
Friendship Christian	14	06:00	4	0	0	4	0-2	1-1	14-156	0-0-0-0	3-30

Quickie Statistics (Halftime) DCA vs Friendship Christian (Dec. 2, 2017 at Cookeville, Tenn.)

	DCA	FCS
Score	3	21
FIRST DOWNS	6	7
RUSHES-YARDS (NET)	20-22	25-219
PASSING YDS (NET)	73	0
Passes Att-Comp-Int	8-4-0	1-0-1
TOTAL OFFENSE PLAYS-YARDS	28-95	26-219
Fumble Returns-Yards	0-0	0-0
Punt Returns-Yards	0-0	1-6
Kickoff Returns-Yards	3-30	2-52
Interception Returns-Yards	1-22	0-0
Punts (Number-Avg)	3-32.7	2-43.5
Fumbles-Lost	1-1	0-0
Penalties-Yards	5-30	5-54
Possession Time	14:05	09:55
Third-Down Conversions	2 of 6	1 of 5
Fourth-Down Conversions	0 of 0	1 of 1

Friendship Christian

DCA

<u>Rushing</u> Troup, Houston Johnson, Blake Mosley, Henry	No. Gain LossNetTDLgAvg9394350133.9104-400-4.0101726-907-0.9	<u>Rushing</u> Foutch, Jajuan Seagraves, J. Reece, Braden	No. Gain LossNetTDLgAvg15182317938711.99540540226.01014-1400-14.0
Passing Mosley, Henry	C-A-I Yds TD Long Sack 4-8-0 73 0 21 4	Passing Reece, Braden	C-A-I Yds TD Long Sack 0-1-1 0 0 0 1
<u>Receiving</u> Oakley, Colton Austin, Mason	No. Yards TD Long 3 68 0 21 1 5 0 5	Receiving	No. Yards TD Long
Punting Mosley, Henry	No. Yds Avg Long In20 TB 3 98 32.7 36 2 0	<u>Punting</u> Carman, Taylor Reece, Braden	No.YdsAvgLongIn20TB13434.0341015353.05310
Punt Returns	No. Yards TD Long	Punt Returns Jamison, Ben	No. Yards TD Long 1 6 0 6
<u>Kick Returns</u> Oakley, Colton Austin, Mason	<u>No. Yards TD Long</u> 2 25 0 15 1 5 0 5	<u>Kick Returns</u> Champion, D. Foutch, Jajuan	No.YardsTDLong120020132032
Tackles Troup, Houston Stanton, Riley Oakley, Colton Bruce, Jon	UA-ATotalSacksTFL4-260.01.02-351.01.02-240.00.02-130.00.0	Tackles Carman, Taylor Filson, Seth Bostian, Jacob Holcombe, Cade	UA-ATotalSacksTFL5-381.01.03-250.51.53-140.00.51-340.00.5
Otr Time 1st 07:54 00:07 2nd 08:02 03:54	<u>Scoring Play</u> FCS - Foutch, Jajuan 5 yd run (Kane, Ne DCA - Francis, Tyler 37 yd field goal, 10 FCS - Foutch, Jajuan 2 yd run (Kane, Ne FCS - Foutch, Jajuan 87 yd run (Kane, N)-8 6:01 eill kick), 10-65 3:58	

Play-by-Play Summary (3rd quarter) DCA vs Friendship Christian (Dec. 2, 2017 at Cookeville, Tenn.)

Start of 3rd quarter, clock 12:00.	
3-1 DCA 25 FCS ball on FCS40.	
Kane, Neill kickoff 48 yards to the DCA12, Wyatt, Hunter return 15 yards to the DCA27 (Eskew, Jackson).	
DCA drive start at 12:00.	
1-10 DCA 27 Troup, Houston rush for loss of 1 yard to the DCA26 (Holcombe, Cade).	
2-11 DCA 26 Mosley, Henry rush for 3 yards to the DCA29 (Carman, Taylor).	
	P7
	R8
1-10 FCS 42 Wyatt, Hunter rush for 13 yards to the FCS29, 1ST DOWN DCA, out-of-bounds (Filson, F	R9
Seth; Carman, Taylor).	
1-10 FCS 29 Wyatt, Hunter rush for 4 yards to the FCS25 (Carman, Taylor).	
2-6 FCS 25 Mosley, Henry pass incomplete to Oakley, Colton.	
3-6 FCS 25 Mosley, Henry rush for 2 yards to the FCS23 (Holcombe, Cade).	
4-4 FCS 23 Timeout DCA, clock 07:12.	D 4.0
	P10
(Holcombe, Chad).	
1-10FCS 11Troup, Houston rush for 2 yards to the FCS9 (Carman, Taylor).2-8FCS 09Greenway, J. rush for 9 yards to the FCS0, 1ST DOWN DCA, TOUCHDOWN, clock 05:49.	R11
1-G FCS 03 Francis, Tyler kick attempt good.	RII
Friendship Christian 21, DCA 10	
11 plays, 73 yards, 6:11	
Francis, Tyler kickoff 32 yards to the FCS28, Foutch, Jajuan return 0 yards to the FCS28.	
FRIENDSHIP CHRISTIAN drive start at 05:49.	
1-10 FCS 28 Foutch, Jajuan rush for 4 yards to the FCS32 (Austin, Mason).	
	R8
1-10 FCS 48 Foutch, Jajuan rush for 3 yards to the DCA49 (Troup, Houston).	
2-7 DCA 49 Foutch, Jajuan rush for 5 yards to the DCA44 (Wyatt, Hunter).	
3-2 DCA 44 Reece, Braden rush for loss of 4 yards to the DCA48.	
4-6 DCA 48 Carman, Taylor punt 27 yards to the DCA21, downed.	
<i>5 plays, 24 yards, 3:02</i> DCA drive start at 02:47.	
1-10 DCA 21 Troup, Houston rush for 3 yards to the DCA24 (Carman, Taylor).	
2-7 DCA 24 Wyatt, Hunter rush for 5 yards to the DCA29 (Taylor, Gray; Bostian, Jacob).	
3-2 DCA 29 Mosley, Henry pass incomplete to Austin, Mason.	
4-2 DCA 29 Mosley, Henry punt 43 yards to the FCS28, Jamison, Ben return -5 yards to the FCS23	
(Johnson, Blake), PENALTY FCS illegal block (Filson, Seth) 11 yards to the FCS12, 1st and	
10, FCS ball on FCS12, PENALTY FCS illegal block declined.	
3 plays, 8 yards, 1:43	
FRIENDSHIP CHRISTIAN drive start at 01:04.	
1-10 FCS 12 Seagraves, J. rush for 6 yards to the FCS18 (Francis, Tyler), PENALTY DCA face mask 5	
yards to the FCS23, PENALTY FCS personal foul 11 yards to the FCS12.	
1-10 FCS 12 1st and 10.	
1-10 FCS 12 Foutch, Jajuan rush for 5 yards to the FCS17 (Bruce, Jon; Johnson, Blake).	
2-5 FCS 17 Foutch, Jajuan rush for loss of 1 yard to the FCS16 (Schierling, J.), PENALTY FCS holding	
8 yards to the FCS8.	
2-14 FCS 08 2nd and 14. END OF 3rd QUARTER: Friendship Christian 21, DCA 10	
Time 1st Downs Conversions	
Quarter Summary Score Poss R P X T 3rd 4th Rushing Passing Penalties	

3 2 0 5 1 0 0 1 1-3

0-1

1-1

0-0

10-55

8-34

7 07:54

0 04:06

2-4-0-26

0-0-0-0

1-5

3-30

DCA

Friendship Christian

Quickie Statistics (3rd quarter) DCA vs Friendship Christian (Dec. 2, 2017 at Cookeville, Tenn.)

	DCA	FCS
Score	10	21
FIRST DOWNS	11	8
RUSHES-YARDS (NET)	30-77	33-253
PASSING YDS (NET)	99	0
Passes Att-Comp-Int	12-6-0	1-0-1
TOTAL OFFENSE PLAYS-YARDS	42-176	34-253
Fumble Returns-Yards	0-0	0-0
Punt Returns-Yards	0-0	2-1
Kickoff Returns-Yards	4-45	3-52
Interception Returns-Yards	1-22	0-0
Punts (Number-Avg)	4-35.2	3-38.0
Fumbles-Lost	1-1	0-0
Penalties-Yards	6-35	8-84
Possession Time	21:59	14:01
Third-Down Conversions	3 of 9	1 of 6
Fourth-Down Conversions	1 of 1	1 of 1

Friendship Christian

DCA

Rushing Troup, Houston Wyatt, Hunter Mosley, Henry Greenway, J.	No. Gain LossNetTDLgAvg12445390133.23220220137.3133726110150.81909199.0	Rushing Foutch, Jajuan Seagraves, J. Reece, Braden	No. Gain Loss Net TD 20 199 4 195 3 11 76 0 76 0 2 0 18 -18 0	Lg Avg 87 9.8 22 6.9 0 -9.0
<u>Passing</u> Mosley, Henry	C-A-IYdsTDLongSack6-12-0990214	Passing Reece, Braden	C-A-I Yds TD Lo 0-1-1 0 0	ng Sack 0 1
Receiving Oakley, Colton Austin, Mason Bruce, Jon	No. YardsTDLong368021217012114014	Receiving	No. Yards TD Long	L
Punting	No. Yds Avg Long In20 TB	Punting		n20 TB
Mosley, Henry	4 141 35.2 43 2 0	Carman, Taylor Reece, Braden	2 61 30.5 34 1 53 53.0 53	1 0 1 0
Punt Returns	No. Yards TD Long	Punt Returns	No. Yards TD Long	_
		Jamison, Ben	2 1 0 6	
Kick Returns	No. Yards TD Long	Kick Returns	No. Yards TD Long	_
Oakley, Colton	2 25 0 15	Foutch, Jajuan	2 32 0 32	
Austin, Mason	1 5 0 5	Champion, D.	1 20 0 20	
Tackles	UA-A Total Sacks TFL	Tackles	UA-A Total Sacks	TFL
Troup, Houston	5-2 7 0.0 1.0	Carman, Taylor	9-4 13 1.0	1.0
Bruce, Jon	3-2 5 0.0 0.0	Bostian, Jacob	4-2 6 0.0	0.5
Stanton, Riley	2-3 5 1.0 1.0	Filson, Seth	3-3 6 0.5	1.5
Oakley, Colton	2-2 4 0.0 0.0	Holcombe, Cade	3-3 6 0.0	1.5
Qtr Time	Scoring Play			V-H
1st 07:54	FCS - Foutch, Jajuan 5 yd run (Kane, Ne			0 - 7
00:07	DCA - Francis, Tyler 37 yd field goal, 10			3 - 7
2nd 08:02	FCS - Foutch, Jajuan 2 yd run (Kane, Ne			3 - 14
03:54	FCS - Foutch, Jajuan 87 yd run (Kane, N			3 - 21
3rd 05:49	DCA - Greenway, J. 9 yd run (Francis, T	yler kick), 11-73 6:1	1	10 - 21

Play-by-Play Summary (4th quarter) DCA vs Friendship Christian (Dec. 2, 2017 at Cookeville, Tenn.)

2.14 ECC 00 Chart of 4th and	rten eleek 12.00	
	irter, clock 12:00. ish for 27 yards to the FCS35, 1ST DOWN FCS, out-of-bounds (Oakley, Colton).	R9
	rush for 37 yards to the DCA28, 1ST DOWN FCS, Out-of-bounds (Oakley, Colton).	R10
	ush for loss of 3 yards to the DCA31 (Austin, Mason).	RTO
	ish for 15 yards to the DCA16, 1ST DOWN FCS (Wyatt, Hunter).	R11
9	ish for 15 yards to the DCA1, 1ST DOWN FCS (Carnahan, Chase).	R12
	rush for 1 yard to the DCAO, TOUCHDOWN, clock 09:02.	
1-G DCA 03 Kane, Neill kick		
	Friendship Christian 28, DCA 10	
Kape Neill kick	<i>9 plays, 88 yards, 4:02</i> off 56 yards to the DCA4, Oakley, Colton return -1 yards to the DCA3	
(Alexander, H.)		
DCA drive start at 09:02.		
	complete to Oakley, Colton for 23 yards to the DCA26, 1ST DOWN DCA	P12
(Holcombe, Chad; Cl		
	start (Johnson, Blake) 5 yards to the DCA21.	
	ed for loss of 4 yards to the DCA17 (Skeen, Matthew).	
	for 1 yard to the DCA18 (Carman, Taylor).	
	ed for loss of 7 yards to the DCA11 (Gallatin, Ernie).	
4-25 DCA 11 Mosley, Henry punt	51 yards to the FCS38, downed.	
EDIENDELILD CUDIETIAN drive start a	<i>4 plays, 8 yards, 3:05</i>	
FRIENDSHIP CHRISTIAN drive start a 1-10 FCS 38 Seagraves, J. ru	ush for 6 yards to the FCS44 (Wyatt, Hunter).	
	rush for 5 yards to the FCS49, 1ST DOWN FCS (Oakley, Colton; Johnson,	R13
Blake).	usinion of yards to the room, for Down roo (outloy, outlon, on inson,	IX I O
	rush for 8 yards to the DCA43 (Oakley, Colton; Wyatt, Hunter).	
	ish for 4 yards to the DCA39, 1ST DOWN FCS (Johnson, Blake).	R14
	ersonal foul (Powers, Cade) 15 yards to the FCS46.	
1-25 FCS 46 1st and 10.		
	ship Christian, clock 03:29.	
	ish for 4 yards to the 50 yardline (Oakley, Colton).	
	ush for 8 yards to the DCA42, 1ST DOWN FCS (Wyatt, Hunter).	R15
	rush for 25 yards to the DCA17, 1ST DOWN FCS (Bruce, Jon).	R16
	elay of game 5 yards to the DCA22. rush for 22 yards to the DCA0, 1ST DOWN FCS, TOUCHDOWN, clock 01:27.	R17
	ass attempt failed.	1117
	Friendship Christian 34, DCA 10	
	8 plays, 62 yards, 4:30	
	off 40 yards to the DCA20, Wyatt, Hunter return 1 yards to the DCA21	
(Holcombe, Cad	le).	
DCA drive start at 01:27.		
	tution infraction 5 yards to the DCA26.	D10
	complete to Greenway, J. for 16 yards to the DCA42, 1ST DOWN DCA	P13
(Holcombe, Chad). 1-10 DCA 42 Mosley, Henry pass	incomplete to Francis, Tyler.	
	for 15 yards to the FCS43, 1ST DOWN DCA (Filson, Seth).	R14
	complete to Greenway, J. for 7 yards to the FCS36, out-of-bounds	IX I T
(Holcombe, Cade).	·····	
2-3 FCS 36 Mosley, Henry pass	incomplete to Oakley, Colton.	
3-3 FCS 36 PENALTY DCA false	start (Francis, Tyler) 5 yards to the FCS41.	
	complete to Troup, Houston for 1 yard to the FCS40 (Carman, Taylor).	
4-7 FCS 40 Timeout DCA, clock		
4-7 FCS 40 Mosley, Henry pass	incomplete to Greenway, J., QB hurry by Gallatin, Ernie.	
EDIENDSHID CHDISTIAN drive start a	<i>7 plays, 39 yards, 1:17</i> + 00:10	
FRIENDSHIP CHRISTIAN drive start a 1-10 FCS 40 TEAM rush for l	oss of 2 yards to the FCS38.	
End of game, c		
	1 play, minus 2 yards, 0:10	
FII	VAL SCORE: Friendship Christian 34, DCA 10	
Tir	ne 1st Downs Conversions	

		Time		1st D	owns	5	Convei	rsions			
Quarter Summary	Score	Poss	R	Ρ	Х	Т	3rd	4th	Rushing	Passing	Penalties
DCA	0	04:22	1	2	0	3	0-2	0-1	4-5	4-7-0-47	2-10
Friendship Christian	13	07:38	9	0	0	9	0-0	0-0	15-172	0-0-0-0	3-25

Quickie Statistics (4th quarter) DCA vs Friendship Christian (Dec. 2, 2017 at Cookeville, Tenn.)

Score 10 34 FIRST DOWNS 14 17 RUSHES-YARDS (NET) 34-82 48-425 PASSING YDS (NET) 146 0 Passes Att-Comp-Int 19-10-0 1-0-1 TOTAL OFFENSE PLAYS-YARDS 53-228 49-425 Fumble Returns-Yards 0-0 0-0 Punt Returns-Yards 0-0 2-1 Kickoff Returns-Yards 6-45 3-52 Interception Returns-Yards 1-22 0-0 Punts (Number-Avg) 5-38.4 3-38.0 Fumbles-Lost 1-1 0-0		DCA	FCS
RUSHES-YARDS (NET) 34-82 48-425 PASSING YDS (NET) 146 0 Passes Att-Comp-Int 19-10-0 1-0-1 TOTAL OFFENSE PLAYS-YARDS 53-228 49-425 Fumble Returns-Yards 0-0 0-0 Punt Returns-Yards 0-0 2-1 Kickoff Returns-Yards 6-45 3-52 Interception Returns-Yards 1-22 0-0 Punts (Number-Avg) 5-38.4 3-38.0	Score	10	34
PASSING YDS (NET)1460Passes Att-Comp-Int19-10-01-0-1TOTAL OFFENSE PLAYS-YARDS53-22849-425Fumble Returns-Yards0-00-0Punt Returns-Yards0-02-1Kickoff Returns-Yards6-453-52Interception Returns-Yards1-220-0Punts (Number-Avg)5-38.43-38.0	FIRST DOWNS	14	17
Passes Att-Comp-Int19-10-01-0-1TOTAL OFFENSE PLAYS-YARDS53-22849-425Fumble Returns-Yards0-00-0Punt Returns-Yards0-02-1Kickoff Returns-Yards6-453-52Interception Returns-Yards1-220-0Punts (Number-Avg)5-38.43-38.0	RUSHES-YARDS (NET)	34-82	48-425
TOTAL OFFENSE PLAYS-YARDS53-22849-425Fumble Returns-Yards0-00-0Punt Returns-Yards0-02-1Kickoff Returns-Yards6-453-52Interception Returns-Yards1-220-0Punts (Number-Avg)5-38.43-38.0	PASSING YDS (NET)	146	0
Fumble Returns-Yards0-00-0Punt Returns-Yards0-02-1Kickoff Returns-Yards6-453-52Interception Returns-Yards1-220-0Punts (Number-Avg)5-38.43-38.0	Passes Att-Comp-Int	19-10-0	1-0-1
Punt Returns-Yards0-02-1Kickoff Returns-Yards6-453-52Interception Returns-Yards1-220-0Punts (Number-Avg)5-38.43-38.0	TOTAL OFFENSE PLAYS-YARDS	53-228	49-425
Kickoff Returns-Yards6-453-52Interception Returns-Yards1-220-0Punts (Number-Avg)5-38.43-38.0	Fumble Returns-Yards	0-0	0-0
Interception Returns-Yards1-220-0Punts (Number-Avg)5-38.43-38.0	Punt Returns-Yards	0-0	2-1
Punts (Number-Avg) 5-38.4 3-38.0	Kickoff Returns-Yards	6-45	3-52
	Interception Returns-Yards	1-22	0-0
Fumbles-Lost 1-1 0-0	Punts (Number-Avg)	5-38.4	3-38.0
	Fumbles-Lost	1-1	0-0
Penalties-Yards 8-45 11-109	Penalties-Yards	8-45	11-109
Possession Time 26:21 21:39	Possession Time	26:21	21:39
Third-Down Conversions3 of 111 of 6	Third-Down Conversions	3 of 11	1 of 6
Fourth-Down Conversions 1 of 2 1 of 1	Fourth-Down Conversions	1 of 2	1 of 1

Friendship Christian

DCA

Rushing Troup, Houston Wyatt, Hunter Mosley, Henry Greenway, J.	No. Gain LossNetTDLgAvg12445390133.23220220137.3175337160150.9190919.0	Rushing Foutch, Jajuan Seagraves, J. Jamison, Ben TEAM	No. Gain Loss Net TD 25 296 4 292 4 18 128 3 125 0 1 27 0 27 0 1 0 2 -2 0	87 11.7 22 6.9 27 27.0
Passing Mosley, Henry	C-A-I Yds TD Long Sack 10-19-0 146 0 23 6	Passing Reece, Braden	<u>C-A-I Yds TD Lo</u> 0-1-1 0 0	ong Sack 0 1
Receiving Oakley, Colton Greenway, J. Austin, Mason Bruce, Jon	No. YardsTDLong491023223016217012114014	Receiving	No. Yards TD Lon	a
Punting Mosley, Henry	<u>No. Yds Avg Long In20 TB</u> 5 192 38.4 51 2 0	<u>Punting</u> Carman, Taylor Reece, Braden	No.YdsAvgLong26130.53415353.053	<u>In20 TB</u> 1 0 1 0
Punt Returns	No. Yards TD Long	Punt Returns Jamison, Ben	No. Yards TD Long 2 1 0	<u>9</u> 6
<u>Kick Returns</u> Oakley, Colton Wyatt, Hunter	<u>No. Yards TD Long</u> 3 24 0 15 2 16 0 15	<u>Kick Returns</u> Foutch, Jajuan Champion, D.	No. Yards TD Long 2 32 0 33 1 20 0 20	2
Tackles Oakley, Colton Troup, Houston Bruce, Jon Wyatt, Hunter	UA-ATotalSacksTFL5-490.00.05-270.01.04-260.00.04-260.00.0	<u>Tackles</u> Carman, Taylor Holcombe, Cade Filson, Seth Bostian, Jacob	UA-ATotalSacks11-4151.05-380.04-370.54-260.0	TFL 1.0 1.5 1.5 0.5
Otr Time 1st 07:54 00:07 08:02 03:54 05:49 3rd 05:49 4th 09:02 01:27	Scoring Play FCS - Foutch, Jajuan 5 yd run (Kane, Ne DCA - Francis, Tyler 37 yd field goal, 10 FCS - Foutch, Jajuan 2 yd run (Kane, Ne FCS - Foutch, Jajuan 87 yd run (Kane, N DCA - Greenway, J. 9 yd run (Francis, T FCS - Reece, Braden 1 yd run (Kane, Ne FCS - Foutch, Jajuan 22 yd run (Jamisor	-8 6:01 eill kick), 10-65 3:58 leill kick), 1-87 0:14 yler kick), 11-73 6:1 eill kick), 9-88 4:02	1	V-H 0 - 7 3 - 7 3 - 14 3 - 21 10 - 21 10 - 28 10 - 34

Quickie Statistics (Final) DCA vs Friendship Christian (Dec. 2, 2017 at Cookeville, Tenn.)

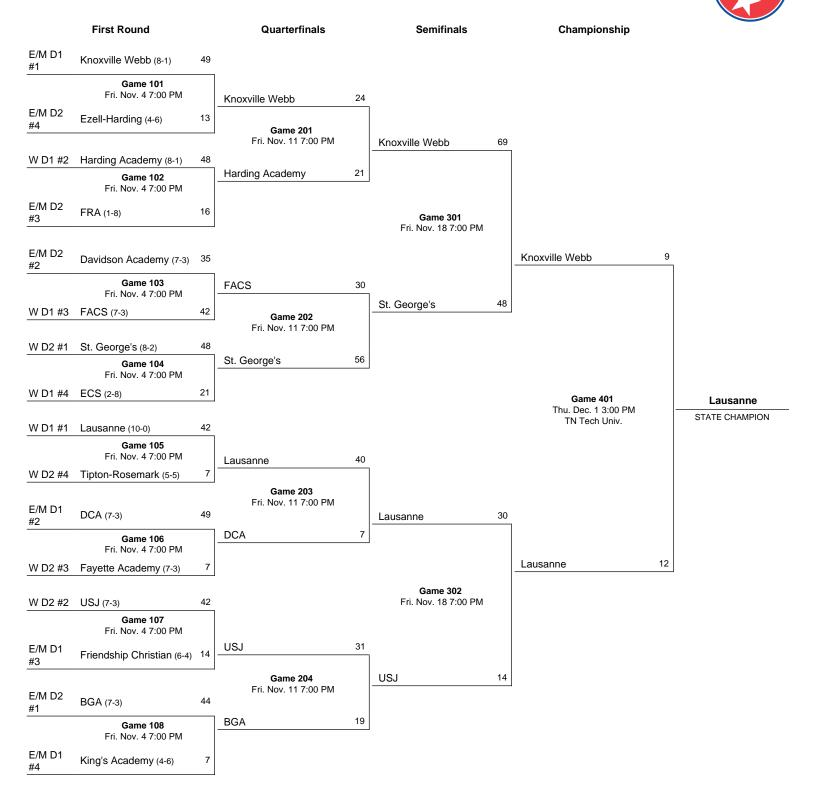
	DCA	FCS
Score	10	34
FIRST DOWNS	14	17
RUSHES-YARDS (NET)	34-82	48-425
PASSING YDS (NET)	146	0
Passes Att-Comp-Int	19-10-0	1-0-1
TOTAL OFFENSE PLAYS-YARDS	53-228	49-425
Fumble Returns-Yards	0-0	0-0
Punt Returns-Yards	0-0	2-1
Kickoff Returns-Yards	6-45	3-52
Interception Returns-Yards	1-22	0-0
Punts (Number-Avg)	5-38.4	3-38.0
Fumbles-Lost	1-1	0-0
Penalties-Yards	8-45	11-109
Possession Time	26:14	21:46
Third-Down Conversions	3 of 11	1 of 6
Fourth-Down Conversions	1 of 2	1 of 1
Red-Zone Scores-Chances	2-2	3-3

DCA <u>Rushing</u> Troup, Houston Wyatt, Hunter Mosley, Henry Greenway, J.	No. Gain LossNetTDLgAvg12445390133.23220220137.3175337160150.91909199.0	Friendship Chris <u>Rushing</u> Foutch, Jajuan Seagraves, J. Jamison, Ben TEAM	No. Gain Loss Net TI 25 296 4 292 18 128 3 125 1 27 0 27	D Lg Avg 4 87 11.7 0 22 6.9 0 27 27.0 0 0 -2.0
Passing Mosley, Henry	C-A-I Yds TD Long Sack 10-19-0 146 0 23 6	Passing Reece, Braden	<u>C-A-I Yds TD L</u> 0-1-1 0 0	<u>ong Sack</u> 0 1
<u>Receiving</u> Oakley, Colton Greenway, J. Austin, Mason Bruce, Jon	No.YardsTDLong491023223016217012114014	Receiving	No. Yards TD Loi	<u>ום</u>
Punting Mosley, Henry	No. Yds Avg Long In20 TB 5 192 38.4 51 2 0	<u>Punting</u> Carman, Taylor Reece, Braden	No.YdsAvgLong26130.53415353.053	1 0
Punt Returns	No. Yards TD Long	<u>Punt Returns</u> Jamison, Ben	No. Yards TD Lor 2 1 0	<u>10</u> 6
<u>Kick Returns</u> Oakley, Colton Wyatt, Hunter	No. Yards TD Long 3 24 0 15 2 16 0 15	Kick Returns Foutch, Jajuan Champion, D.		ng 32 20
<u>Tackles</u> Oakley, Colton Troup, Houston Bruce, Jon Wyatt, Hunter	UA-ATotalSacksTFL5-490.00.05-270.01.04-260.00.04-260.00.0	<u>Tackles</u> Carman, Taylor Holcombe, Cade Filson, Seth Bostian, Jacob	UA-ATotalSacks11-4151.05-380.04-370.54-260.0	TFL 1.0 1.5 1.5 0.5
Otr Time 1st 07:54 00:07 08:02 03:54 3rd 3rd 05:49	Scoring Play FCS - Foutch, Jajuan 5 yd run (Kane, Ne DCA - Francis, Tyler 37 yd field goal, 10 FCS - Foutch, Jajuan 2 yd run (Kane, Ne FCS - Foutch, Jajuan 87 yd run (Kane, N DCA - Greenway, J. 9 yd run (Francis, T)-8 5:54 eill kick), 10-65 3:58 Neill kick), 1-87 0:14 Tyler kick), 11-73 6:1	1	V-H 0 - 7 3 - 7 3 - 14 3 - 21 10 - 21
4th 09:02	FCS - Reece, Braden 1 yd run (Kane, Ne		2 62 4:20	10 - 28

01:27 FCS - Foutch, Jajuan 22 yd run (Jamison, Ben pass failed), 8-62 4:30 10 - 34

2016 Division II Class A State Football Playoffs

November 4 - December 3, 2016



Notes:

All times are local time. In the semifinal round the higher seeded team in each bracket shall host. If the two teams are the same seed, in even-numbered years the bottom team in each bracket shall be the host team.

2015 Division II Class A State Football Playoffs

November 6 - December 5, 2015

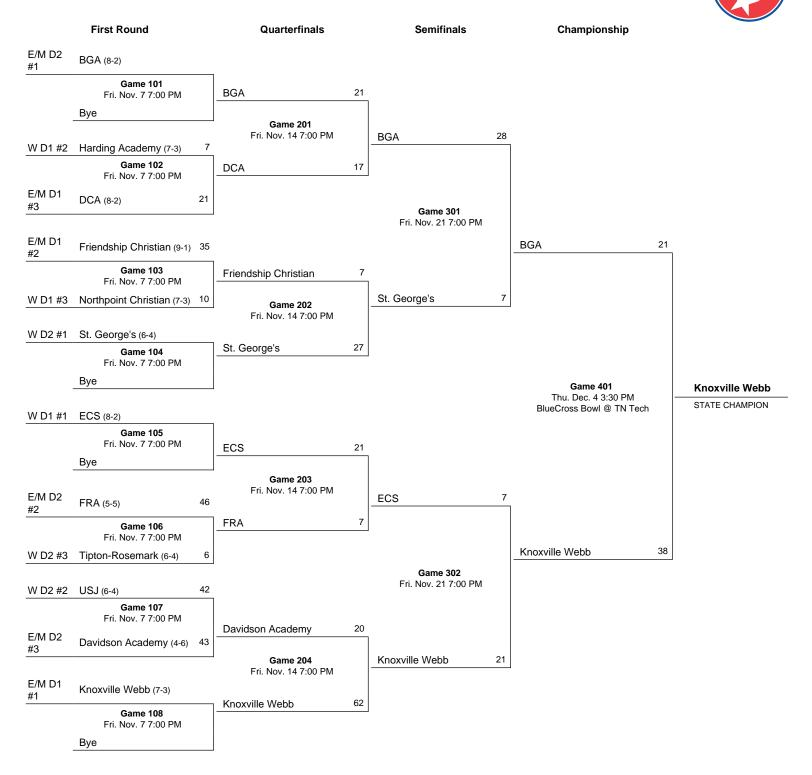


Notes:

All times are local time. In the semifinal round the higher seeded team in each bracket shall host. If the two teams are the same seed, in odd-numbered years the top team in each bracket shall be the host team.

2014 Division II Class A Football Playoffs

November 7 - December 4, 2014



Notes:

2013 Division II Class A Football Playoffs

November 8 - December 5, 2013




Notes:

2012 Class 2A Football Playoffs

November 2 - December 1, 2012





2012 TSSAA BlueCross Bowl Division I Class 2A Championship Game Friendship Christian vs Adamsville HS (Dec 01, 2012)

Scoring Summary

Defensive MVP: Jordan Farris (Friendship)

Scoring Summary (Final) Friendship Christian vs Adamsville HS (Dec 01, 2012 at Cookeville, Tenn.) Friendship Christian (13-1) vs. Adamsville HS (12-2) Date: Dec 01, 2012 Site: Cookeville, Tenn. Stadium: Tucker Stadium Attendance: Score by Quarters 1 2 3 4 Score _____ __ __ __ __ _ _ _ _ _ Friendship Christian 6 11 7 20 - 44 Adamsville HS..... 0 0 7 0 - 7 Scoring Summary: 1st 03:27 FCS - Taylor, Austin 7 yd run (Grosch, Blake kick failed) 10 plays, 80 yards, TOP 4:15, FCS 6 - AHS 0 2nd 08:58 FCS - Taylor, Austin 55 yd run (Hollis, Steven rush) 6 plays, 88 yards, TOP 2:20, FCS 14 - AHS 0 00:27 FCS - Remus, Stefan 32 yd field goal 7 plays, 52 yards, TOP 3:02, FCS 17 - AHS 0 3rd 07:53 AHS - Odom, John Reed 73 yd run (Plunk, Dalton kick) 4 plays, 89 yards, TOP 1:38, FCS 17 - AHS 7 03:32 FCS - Hodges, Dillon 15 yd pass from Long, A.J. (Grosch, Blake kick) 3 plays, 12 yards, TOP 0:54, FCS 24 - AHS 7 4th 11:07 FCS - Pinnell, Parker 5 yd pass from Long, A.J. (Grosch, Blake kick) 4 plays, 5 yards, TOP 1:25, FCS 31 - AHS 7 08:04 FCS - Taylor, Austin 9 yd run (Grosch, Blake kick failed) 6 plays, 55 yards, TOP 2:31, FCS 37 - AHS 7 05:36 FCS - Hollis, Steven 3 yd run (Luck, Joshua kick) 5 plays, 34 yards, TOP 2:17, FCS 44 - AHS 7 End of Game: 1:38 Kickoff time: 11 AM Total elapsed time: 2:38 Officials: Referee: Dale Condra; Umpire: Luther Wilson; Linesman: Wesley Barger; Line judge: Frank Ballew; Back judge: Larry Brackett; Field judge: ECO Leo.Scarbro; Scorer: Layman/Morris; Temperature: 62 Wind: S 5-10 Weather: Sun w puffy clouds Offensive MVP: Steven Hollis (Friendship)

Team Statistics

Team Statistics (Final) Friendship Christian vs Adamsville HS (Dec 01, 2012 at Cookeville, Tenn.)

	FCS	AHS
FIRST DOWNS	18	11
Rushing	13	8
Passing	5	3
Penalty	0	0
NET YARDS RUSHING	321	197
Rushing Attempts	45	34
Average Per Rush	7.1	5.8
Rushing Touchdowns	4	1
Yards Gained Rushing	339	199
Yards Lost Rushing	18	2
NET YARDS PASSING	84	48
Completions-Attempts-Int	6-14-0	6-21-0
Average Per Attempt	6.0	2.3
Average Per Completion	14.0	8.0
Passing Touchdowns	2	0
TOTAL OFFENSE YARDS	405	245
Total offense plays	59	55
Average Gain Per Play	6.9	4.5
Fumbles: Number-Lost	0-0	1-1
Penalties: Number-Yards	6-47	5-25
PUNTS-YARDS	2-69	3-76
Average Yards Per Punt	34.5	25.3
Net Yards Per Punt	34.5	3.7
Inside 20 50+ Yards	2 0	0 0
Touchbacks	0	1
Fair catch	1	0
KICKOFFS-YARDS	8-378	2-90
Average Yards Per Kickoff	47.2	45.0
Net Yards Per Kickoff	30.6	31.0
Touchbacks	1	1
Punt returns: Number-Yards-TD.	1-45-0	0-0-0
Average Per Return	45.0	0.0
Kickoff returns: Number-Yds-TD	1-8-0	7-113-0
Average Per Return	8.0	16.1
Interceptions: Number-Yds-TD	0-0-0	0-0-0
Fumble Returns: Number-Yds-TD.	0-0-0	0-0-0
Miscellaneous Yards	0	0
Possession Time	24:25	23:35
lst Quarter	6:25	5:35
2nd Quarter	5:22	6:38
3rd Quarter	5:02	6:58
4th Quarter	7:36	4:24
Third-Down Conversions	2 of 9	3 of 13
Fourth-Down Conversions	3 of 4	2 of 7
Red-Zone Scores-Chances	6-6	0-1
Touchdowns Field goals	5-6 1-6	0-1 0-1
Sacks By: Number-Yards	1-0	0-1
PAT Kicks	1-0 3-5	0-0 1-1
Field Goals	1-1	1-1
11010 OULD		0 0

Individual Statistics

Individual Statistics (Final)

Friendship Christian vs Adamsville HS (Dec 01, 2012 at Cookeville, Tenn.)

Rushing No Gain Loss Net TD Lg Avg Hollis, Steven 27 169 8 161 124 6.0 Taylor, Auslin 5 87 0 87 355 17.4 Mitchell, Cale 3 36 0 315 17.4 No Gain Loss Net TD Lg Avg Mutchell, Cale 3 80 0 86 11.2 0 11.2 0 11.2 0 11.4 0 5 3.2 0 3.0 5 3.2 0 3.0 5 3.2 0 3.0 0 3.0 0 3.0 0 3.0 0 </th <th>Friendship (</th> <th>Christian</th> <th>Adamsville HS</th>	Friendship (Christian	Adamsville HS
Hollis,Steven 27 169 8 16 1 24 6.0 Mitchell,Cale 3 38 0 38 0 12 7 13 0 54 0 14 5.47 Neary,2ac 10 54 0 14 5.47 Neary,2ac 10 54 0 14 5.47 Neary,2ac 10 54 0 44 5.47 Neary,2ac 10 54 0 43 0 13 0 5 3.2 0	Rushing	No Gain Loss Net TD Lg Avg	Rushing No Gain Loss Net TD Lg Avg
Passing Cmp-Att-Int Yds TD Long Sack Long, A.J. 6-14-0 84 2 38 0 Totals 6-14-0 84 2 38 0 Receiving No. Yds TD Long	Hellig Ctorren		Odom, John Reed 9 112 0 112 1 73 12.4
Passing Cmp-Att-Int Yds TD Long Sack Long, A.J. 6-14-0 84 2 38 0 Totals 6-14-0 84 2 38 0 Receiving No. Yds TD Long Mitchell, Cale 1 7 Puntig No. Yds Avg Long In20 TB Puntig No. Yds Avg Long In20 TB Puntig No. Yds Avg Long In20 TB Puntig No. Yds J 36 2 0 Puntig No. Yds Avg Long In20 TB Mitchell, Cale 2 69 34.5 36 2 0 Punts Kickoffs Intercept All Returns No. Yds.Lg No.Yds.Lg No.Yds.Lg No.Yds.Lg No.Yds.Lg Remus, Stefan 2 nd 00:27 32 yds - Good Punting No. Yds TE OB Avg Grosch, Blake 1 53 0 0 53.0 Totals 0 0 0 0 7 113 51 0 0 0 Remus, Stefan 7 325 1 0 46.4 Kickoffs No. Yds TE OB Avg Grosch, Blake 1 53 0 0 53.0 Totals 0 0 0 0 7 113 51 0 0 0	Taylor,Austin	5 87 0 87 3 55 17.4	Neary,Zac 10 54 0 54 0 14 5.4
Passing Cmp-Att-Int Yds TD Long Sack Long, A.J. 6-14-0 84 2 38 0 Totals 6-14-0 84 2 38 0 Receiving No. Yds TD Long Mitchell, Cale 1 7 Puntig No. Yds Avg Long In20 TB Puntig No. Yds Avg Long In20 TB Puntig No. Yds Avg Long In20 TB Puntig No. Yds J 36 2 0 Puntig No. Yds Avg Long In20 TB Mitchell, Cale 2 69 34.5 36 2 0 Punts Kickoffs Intercept All Returns No. Yds.Lg No.Yds.Lg No.Yds.Lg No.Yds.Lg No.Yds.Lg Remus, Stefan 2 nd 00:27 32 yds - Good Punting No. Yds TE OB Avg Grosch, Blake 1 53 0 0 53.0 Totals 0 0 0 0 7 113 51 0 0 0 Remus, Stefan 7 325 1 0 46.4 Kickoffs No. Yds TE OB Avg Grosch, Blake 1 53 0 0 53.0 Totals 0 0 0 0 7 113 51 0 0 0	Mitchell,Cale	3 38 0 38 0 31 12.7	Reece, Hayden 4 13 0 13 0 5 3.2
Passing Cmp-Att-Int Yds TD Long Sack Long, A.J. 6-14-0 84 2 38 0 Totals 6-14-0 84 2 38 0 Receiving No. Yds TD Long Watts,Hunter 2 48 0 38 0 Hodigs,Dillon 1 15 1 15 Holis,Steven 1 9 0 9 Mitchell,Cale 1 7 0 7 Pinnell,Parker 1 5 1 5 Totals 6 84 2 38 Puntig No. Yds Avg Long In20 TB Mitchell,Cale 2 69 34.5 36 2 0 Punts Kickoffs Mitchell,Cale 2 69 34.5 36 2 0 Punts No. Yds.Lg No.Yds.Lg No.Yds.Lg No.Yds.Lg No.Yds.Lg No.Yds.Lg No.Yds.Lg 0 0 0 0 All Returns No.Yds.Lg No.Yds.Lg Modigs,Dillon 0 0 0 1 8 8 0 0 0 Remus,Stefan 2nd 00:27 32 yds - Good Kickoffs No. Yds TE OB Avg Grosch,Blake 1 53 0 0 53.0 Remus,Stefan 7 325 1 0 46.4	Long, A.J.	7 41 7 34 0 20 4.9	Dengler, Jacob 3 9 0 9 0 4 3.0
Passing Cmp-Att-Int Yds TD Long Sack Long, A.J. 6-14-0 84 2 38 0 Totals 6-14-0 84 2 38 0 Receiving No. Yds TD Long Watts,Hunter 2 48 0 38 0 Hodigs,Dillon 1 15 1 15 Holis,Steven 1 9 0 9 Mitchell,Cale 1 7 0 7 Pinnell,Parker 1 5 1 5 Totals 6 84 2 38 Puntig No. Yds Avg Long In20 TB Mitchell,Cale 2 69 34.5 36 2 0 Punts Kickoffs Mitchell,Cale 2 69 34.5 36 2 0 Punts No. Yds.Lg No.Yds.Lg No.Yds.Lg No.Yds.Lg No.Yds.Lg No.Yds.Lg No.Yds.Lg 0 0 0 0 All Returns No.Yds.Lg No.Yds.Lg Modigs,Dillon 0 0 0 1 8 8 0 0 0 Remus,Stefan 2nd 00:27 32 yds - Good Kickoffs No. Yds TE OB Avg Grosch,Blake 1 53 0 0 53.0 Remus,Stefan 7 325 1 0 46.4	Remus, Stefan	1 4 0 4 0 4 4.0	Terry, Jacob 2 7 0 7 0 7 3.5
Passing Cmp-Att-Int Yds TD Long Sack Long, A.J. 6-14-0 84 2 38 0 Totals 6-14-0 84 2 38 0 Receiving No. Yds TD Long Watts,Bunter 2 48 0 38 Hodigs,Dillon 1 15 1 15 Hollis,Steven 1 9 0 9 Mitchell,Cale 1 7 0 7 Pinnell,Parker 1 5 1 5 Totals 6 84 2 38 Puntig No. Yds Avg Long In20 TB Mitchell,Cale 2 69 34.5 36 2 0 Puntig No. Yds Lg No.Yds.Lg No.Yds.Lg No.Yds.Lg No.Yds.Lg No.Yds.Lg No.Yds.Lg 0 0 0 0 All Returns No.Yds.Lg No.Yds.Lg No.Yds.Lg Remus,Stefan 2 nd 00:27 32 yds - Good Field goal attempts 0 0 0 0 1 18 8 0 0 0 Remus,Stefan 2 nd 00:27 32 yds - Good Kickoffs No. Yds TE OB Avg Totals 0 0 0 0 7 113 51 0 0 0 Field goal attempts 1 5 3 0 0 53.0 Remus,Stefan 7 325 1 0 46.4	Burruss,Will	1 0 0 0 0 0.0	Plunk,Dalton 4 3 0 3 0 2 0.8
Passing Cmp-Att-Int Yds TD Long Sack Long, A.J. 6-14-0 84 2 38 0 Totals 6-14-0 84 2 38 0 Receiving No. Yds TD Long Watts,Bunter 2 48 0 38 Hodigs,Dillon 1 15 1 15 Holis,Steven 1 9 0 9 Mitchell,Cale 1 7 0 7 Pinnell,Parker 1 5 1 5 Totals 6 84 2 38 Punting No. Yds Avg Long In20 TB Mitchell,Cale 2 69 34.5 36 2 0 Punting No. Yds Lg No.Yds.Lg No.Yds.Lg Mitchell,Cale 2 69 34.5 36 2 0 Punting No.Yds.Lg No.Yds.Lg No.Yds.Lg Modgs,Dillon 0 0 0 1 8 8 0 0 0 Remus,Stefan 2 d0 0.22 5 17 0 0 0 Remus,Stefan 2 nd 00:27 32 yds - Good Kickoffs No. Yds TB OB Avg Coroch,Blake 1 53 0 0 53.0 Remus,Stefan 7 325 1 0 46.4	Carman, Gene	1 0 3 -3 0 0 -3.0	Neill,Dustin 1 1 0 1 0 1 1.0
Passing Cmp-Att-Int Yds TD Long Sack Long, A.J. 6-14-0 84 2 38 0 Totals 6-14-0 84 2 38 0 Receiving No. Yds TD Long Watts,Bunter 2 48 0 38 Hodigs,Dillon 1 15 1 15 Holis,Steven 1 9 0 9 Mitchell,Cale 1 7 0 7 Pinnell,Parker 1 5 1 5 Totals 6 84 2 38 Punting No. Yds Avg Long In20 TB Mitchell,Cale 2 69 34.5 36 2 0 Punting No. Yds Lg No.Yds.Lg No.Yds.Lg Mitchell,Cale 2 69 34.5 36 2 0 Punting No.Yds.Lg No.Yds.Lg No.Yds.Lg Modgs,Dillon 0 0 0 1 8 8 0 0 0 Remus,Stefan 2 d0 0.22 5 17 0 0 0 Remus,Stefan 2 nd 00:27 32 yds - Good Kickoffs No. Yds TB OB Avg Coroch,Blake 1 53 0 0 53.0 Remus,Stefan 7 325 1 0 46.4	Totals	45 339 18 321 4 55 7.1	TEAM 1 0 2 -2 0 0 -2.0
Passing Cmp-Att-Int Yds TD Long Sack Image: Long, A.J. 6-14-0 84 2 38 0 Totals 6-14-0 84 2 38 0 Receiving No. Yds TD Long 0 0 0 0 Watts, Hunter 2 48 0 38 0 1 <t< td=""><td></td><td></td><td>Totals 34 199 2 197 1 73 5.8</td></t<>			Totals 34 199 2 197 1 73 5.8
Long, A.J. 6-14-0 84 2 38 0 Totals 6-14-0 84 2 38 0 Receiving No. Yds TD Long Watts, Hunter 2 48 0 38 Hodges, Dillon 1 15 1 Hitchell, Cale 1 7 0 7 Pinnell, Parker 1 5 1 Totals 6 84 2 38 Puntig No. Yds Avg Long In20 Puntig No. Yds Avg Long In20 Mitchell, Cale 2 69 34.5 36 2 0 Totals 2 69 34.5 36 2 0 Punts Kickoffs Intercept All Returns No. Yds Lg No.Yds.Lg No.Yds.Lg No.Yds.Lg No.Yds.Lg No.Yds.Lg 0 0 0 0 Field goal attempts 1 45 0 1 8 8 0 0 0 Grosch, Blake 1 53 0 0 53.0 Grosch, Blake 1 53 0 0 53.0 Grosch, Blake 1 53 0 0 53.0 Remus, Stefan 7 325 1 0 46.4			
Totals 6-14-0 84 2 38 0 Receiving No. Yds TD Long 0			
Receiving No. Yds TD Long			
Receiving No. Yds TD Long	100010		$\begin{array}{cccccccccccccccccccccccccccccccccccc$
Watts,Hunter 2 48 0 38 Hodges,Dillon 1 15 1 15 Hollis,Steven 1 9 0 9 Burcham,Ross 2 27 0 16 Hollis,Steven 1 7 0 7 Pinnell,Parker 1 5 1 5 0 Totals 6 84 2 38 0 0 Punting No. Yds Avg Long In20 TB 1 1 0 1 Punting No. Yds.Lg No.Yds.Lg 36 2 0 Neary.Zac 1 1 0 1 Mitchell,Cale 2 69 34.5 36 2 0 Neary.Zac 1 1 0 1 Hodges,Dillon 0 0 1 8 0	Receiving	No Yds TD Long	Total $6-21-0$ 48 0 16 1
10 Cals 0 0 1 2 0 2 Punting No. Yds Avg Long In20 TB Td 1 0 1 Mitchell,Cale 2 69 34.5 36 2 0 Totals 6 48 0 16 Punts Kickoffs Intercept All Returns No.Yds.Lg No.Yds.Lg No.Yds.Lg No.Yds.Lg Punts Searcy,Steven 2 76 38.0 44 0 1 Hodges,Dillon 0 0 1 8 0			
10 Cals 0 0 1 2 0 2 Punting No. Yds Avg Long In20 TB Te 1 1 0 1 Mitchell,Cale 2 69 34.5 36 2 0 Totals 6 48 0 16 Punts Kickoffs Intercept All Returns No.Yds.Lg No.Yds.Lg No.Yds.Lg Punts Searcy,Steven 2 76 38.0 44 0 1 Hodges,Dillon 0 0 1 8 0<	Watts,Hunter	2 48 0 38	
10 Cals 0 0 1 2 0 2 Punting No. Yds Avg Long In20 TB Te 1 1 0 1 Mitchell,Cale 2 69 34.5 36 2 0 Totals 6 48 0 16 Punts Kickoffs Intercept All Returns No.Yds.Lg No.Yds.Lg No.Yds.Lg Punts Searcy,Steven 2 76 38.0 44 0 1 Hodges,Dillon 0 0 1 8 0<	Hodges,Dillon	1 15 1 15	
10 Cals 0 0 1 2 0 2 Punting No. Yds Avg Long In20 TB Te 1 1 0 1 Mitchell,Cale 2 69 34.5 36 2 0 Totals 6 48 0 16 Punts Kickoffs Intercept All Returns No.Yds.Lg No.Yds.Lg No.Yds.Lg Punts Searcy,Steven 2 76 38.0 44 0 1 Hodges,Dillon 0 0 1 8 0<	Hollis,Steven	1 9 0 9	Burcham, Ross 2 27 0 16
No. Yds Avg Long In20 TB I 1 0 1 Punting No. Yds Avg Long In20 TB Intchell,Cale 2 69 34.5 36 2 0 Totals 2 69 34.5 36 2 0 Punts Kickoffs Intercept No.Yds.Lg No.Yds.Lg No.Yds.Lg All Returns No.Yds.Lg No.Yds.Lg No.Yds.Lg Indeges, Dillon 0 0 0 1 8 8 0 0 0 Remus, Stefan 1 45 0 1 8 8 0 0 0 Field goal attempts Punts Remus, Stefan 2 nd 00:27 32 yds - Good Kickoffs No. Yds TB OB Avg Grosch, Blake 1 53 0 0 53.0 Remus, Stefan 7 325 1 0 46.4	Mitchell,Cale	1 7 0 7	Henry,Taylor 1 13 0 13
No. Yds Avg Long In20 TB I 1 0 1 Punting No. Yds Avg Long In20 TB Intchell,Cale 2 69 34.5 36 2 0 Totals 2 69 34.5 36 2 0 Punts Kickoffs Intercept No.Yds.Lg No.Yds.Lg No.Yds.Lg All Returns No.Yds.Lg No.Yds.Lg No.Yds.Lg Indeges, Dillon 0 0 0 1 8 8 0 0 0 Remus, Stefan 1 45 0 1 8 8 0 0 0 Field goal attempts Punts Remus, Stefan 2 nd 00:27 32 yds - Good Kickoffs No. Yds TB OB Avg Grosch, Blake 1 53 0 0 53.0 Remus, Stefan 7 325 1 0 46.4	Pinnell,Parker	1 5 1 5	Odom,John Reed 1 5 0 5
Mitchell,Cale 2 69 34.5 36 2 0 Totals 2 69 34.5 36 2 0 Punts Kickoffs Intercept No. Yds Avg Long In20 Tr All Returns No.Yds.Lg No.	Totals	6 84 2 38	Reece, Hayden 1 2 0 2
Mitchell,Cale 2 69 34.5 36 2 0 Totals 2 69 34.5 36 2 0 Punts Kickoffs Intercept No. Yds Avg Long In20 Tr All Returns No.Yds.Lg No.			Neary,Zac 1 1 0 1
Mitchell,Cale 2 69 34.5 36 2 0 Totals 2 69 34.5 36 2 0 Punts Kickoffs Intercept No. Yds Avg Long In20 TH All Returns No.Yds.Lg No.Yds.Lg No.Yds.Lg 1 0 0.0 0 0 0 Hodges, Dillon 0 0 1 8 0 <td< td=""><td></td><td></td><td>Totals 6 48 0 16</td></td<>			Totals 6 48 0 16
Totals 2 69 34.5 36 2 0 Punts Kickoffs Intercept All Returns No.Yds.Lg No.Yds.Lg No.Yds.Lg No.Yds.Lg No.Yds.Lg 1 0 0.0 0 0 0 Hodges,Dillon 0 0 1 8 8 0 <td></td> <td></td> <td>Punting No. Yds Avg Long In20 T</td>			Punting No. Yds Avg Long In20 T
Punts Kickoffs Intercept All Returns No.Yds.Lg No.Yds.Lg No.Yds.Lg TEAM 1 0 0.0 0 0 0			
All Returns No.Yds.Lg No.Yds.Lg No.Yds.Lg Totals 3 76 25.3 44 0 1 Hodges, Dillon 0 0 1 8 8 0		Dente Tickeffe Televent	Searcy, Steven 2 76 38.0 44 0
Hodges,Dillon 0 0 1 8 8 0 0 0 0 1 8 8 0 <			
Remus, Stefan 1 45 0	All Returns	No.Yds.Lg No.Yds.Lg No.Yds.Lg	Totals 3 76 25.3 44 0
Totals 1 45 0 1 8 8 0 0 0 2 25 17 0 0 0 Field goal attempts	Hodges,Dillon	0 0 0 1 8 8 0 0 0	Punts Kickoffs Intercept
Field goal attempts 0 0 2 25 17 0 0	Remus,Stefan	1 45 0 0 0 0 0 0	All Returns No.Yds.Lg No.Yds.Lg No.Yds.Lg
Kickoffs No. Yds TB OB Avg Totals 0 0 0 7 113 51 0 0 0 0 7 113 51 0 0 0 7 113 51 0 0 0 7 113 51 0 0 0 7 113 51 0 0 0 7 113 51 0 0 0 7 113 51 0 0 0 7 113 51 0 0 0 0 7 113 51 0 0 0 7 113 51 0 0 0 7 113 51 0 0 0 7 113 51 0 0 0 7 113 51 0 0 0 7 113 51 0 0 0 7 113 51 0 0 0 7 113 51 0 0	Totals	1 45 0 1 8 8 0 0 0	
Kickoffs No. Yds TB OB Avg Totals 0 0 0 7 113 51 0 0 0 0 7 113 51 0 0 0 7 113 51 0 0 0 7 113 51 0 0 0 7 113 51 0 0 0 7 113 51 0 0 0 7 113 51 0 0 0 7 113 51 0 0 0 0 7 113 51 0 0 0 7 113 51 0 0 0 0 7 113 51 0 0 0 7 113 51 0 0 0 7 113 51 0 0 0 7 113 51 0 0 0 7 113 51 0 0 0 7 113 51 0			Burcham, Ross 0 0 0 2 25 17 0 0 0
Kickoffs No. Yds TB OB Avg Totals 0 0 0 7 113 51 0 0 0 7 113 51 0 0 0 7 113 51 0 0 0 7 113 51 0 0 0 7 113 51 0 0 0 7 113 51 0 0 0 7 113 51 0 0 0 7 113 51 0 0 0 7 113 51 0 0 0 7 113 51 0 0 0 7 113 51 0 0 0 7 113 51 0 0 0 7 113 51 0 0 0 7 113 51 0 0 0 7 113 51 0 0 0 7 113 51 0 0 0 7	Field goal atte	mpts	Neill,Dustin 0 0 0 2 4 6 0 0 0
Kickoffs No. Yds TB OB Avg Totals 0 0 0 7 113 51 0 0 0 7 113 51 0 0 0 7 113 51 0 0 0 7 113 51 0 0 0 7 113 51 0 0 0 7 113 51 0 0 0 7 113 51 0 0 0 7 113 51 0 0 0 7 113 51 0 0 0 7 113 51 0 0 0 7 113 51 0 0 0 7 113 51 0 0 0 7 113 51 0 0 0 7 113 51 0 0 0 7 113 51 0 0 0 7 113 51 0 0 0 7			Terry,Jacob 0 0 0 2 74 51 0 0 0
Kickoffs No. Yds TB OB Avg Totals 0 0 0 7 113 51 0 0 0 7 113 51 0 0 0 7 113 51 0 0 0 7 113 51 0 0 0 7 113 51 0 0 0 7 113 51 0 0 0 7 113 51 0 0 0 7 113 51 0 0 0 7 113 51 0 0 0 7 113 51 0 0 0 0 7 113 51 0 0 0 7 113 51 0 0 0 7 113 51 0 0 0 7 113 51 0 0 0 7 113 51 0 0 0 7 113 51 0 0 0	Remus,Stefan	2nd 00:27 32 yds - Good	Dengler,Jacob 0 0 0 1 10 10 0 0 0
Kickoffs No. Yds TB OB Avg Field goal attempts Grosch,Blake 1 53 0 53.0 Remus,Stefan 7 325 1 0 46.4 Kickoffs No. Yds TB OB Avg		-	Totals 0 0 0 7 113 51 0 0 0
Grosch, Blake 1 53 0 53.0 Remus, Stefan 7 325 1 0 46.4 Kickoffs No. Yds TB OB Avg	Kickoffs	No. Yds TB OB Avg	
Kickoffs No. Yds TB OB Avg			
Kickoffs No. Yds TB OB Avg	Remus, Stefan	7 325 1 0 46.4	
	,		

FUMBLES: Friendship Christian-None. Adamsville HS-Terry, Jacob 1-1.

Drive Chart

Drive Chart (Final) Friendship Christian vs Adamsville HS (Dec 01, 2012 at Cookeville, Tenn.)

		1	Drive S	Started			Drive H	Ended		Consu	med
Team	Qtr		Time	Obtain		-	: Time			Pl-Yds	TOP
FCS	1st	F20	12:00	Kicko		 A44		Downs		7-36	2:10
FCS	1st	F20	07:42	Punt		A00	03:27	*TOUCH	DOWN	10-80	4:15#
FCS	2nd	F12	11:18	Downs		A00	08:58	*TOUCH		6-88	2:20
FCS	2nd	F33	03:29	Downs		A15	00 : 27	*FIELD	GOAL	7-52	3:02#
FCS	3rd	F40	12:00	Posses	ssion	F40	12:00	Kicko		0-0	0:00
FCS	3rd	F50	10:54	Punt		A44	09:31	Punt		3-6	1:23
FCS	3rd	F38	07:53	Kicko:	E£	A39	05:40	Punt		7-23	2:13
FCS	3rd	A12	04:26	Downs		A00	03:32	*TOUCH	DOWN	3-12	0:54#
FCS	3rd	A05	00:32	Punt		A00	11:07	*TOUCH	DOWN	4-5	1:25#
FCS	4th	F45	10:35	Downs		A00	08:04	*TOUCH	DOWN	6-55	2:31#
FCS	4th	A34	07:53	Fumble	e	A00	05:36	*TOUCH	DOWN	5-34	2:17#
FCS	4th	F48	01:55	Downs		F40	00:00	End o	f half	28	1:55
AHS	1st	A40	12:00	Posse	ssion	A40	12:00	Kicko	ff	0-0	0:00
AHS	1st	A45	09:50	Downs		F44	07:42	Punt		5-11	2:08
AHS	1st	F42	03:27	Kicko:	Ef	F12	11:18	Downs		9-30	4:09#
AHS	2nd	A20	08:58	Kicko:	E£	F33	03:29	Downs		12-47	5:29
AHS	2nd	A10	00:27	Kicko:	E£	A03	00:00	End o	f half	17	0:27
AHS	3rd	A18	12:00	Kicko:	E£	A18	10:54	Punt		3-0	1:06
AHS	3rd	A11	09:31	Punt		F00	07:53	*TOUCH	DOWN	4-89	1:38
AHS	3rd	A03	05:40	Punt		A12	04:26	Downs		4-9	1:14
AHS		A25	03:32	Kicko:	E£	A50	00:32	Punt		7-25	3:00
AHS		A45	11:07	Kicko:		F46	10:35	Downs		4-9	0:32
AHS			08:04	Kicko:		A34		Fumbl		1-0	
HS				Kicko:	Ef	F48	01:55	Downs		5-12	3:41
FCS				1st	2nd	3rd	4th	1st	2nd		
				Qtr	Qtr	Qtr	Qtr	Half	Half	Total	
Time of	posse	essio	n	06:25	05:22	05:02			12:38	24:25	
3rd Dow			ons	0/2	0/1	2/4	0/2				
Avg Fie	ld Pos	sitio	n	F20	F22	A33	A47	F21	A39	F46	
4th Dow	n Conv	versio	ons	1/2	0/0	0/0	2/2	1/2	2/2	3/4	
AHS				1st	2nd	3rd	4th	1st	2nd		
				Qtr		Qtr		Half		Total	
Time of	posse			05:35	06:38	06:58		12:13			
3rd Dow	n Conv	versio	ons	0/2	1/4	2/5	0/2		2/7	3/13	
	1d Do	sitio	n	F49	A15	A14	A39	A33	A25	A28	
Avg Fie 4th Dow											

		Drive S	tarted]	Drive D	Ended	Consu	med
						How Lost		
						Kickoff		
FCS	1st F20	12:00				Downs		
AHS	1st A45	09:50	Downs	F44	07:42	Punt	5-11	2:08
						*TOUCHDOWN		4:15#
AHS	1st F42	03:27	Kickoff	F12	11:18	Downs	9-30	4:09#
FCS	2nd F12	11:18				*TOUCHDOWN	6-88	2:20
AHS		08:58	Kickoff					5:29
FCS	2nd F33	03:29	Downs Kickoff	A15	00:27	*FIELD GOAL	7-52	3:02#
AHS	2nd A10	00:27	Kickoff	A03	00:00	End of half	17	0:27
FCS	3rd F40	12:00	Possession	F40	12:00	Kickoff	0-0	0:00
AHS	3rd A18	12:00	Kickoff			Punt		1:06
FCS	3rd F50	10:54	Punt			Punt		1:23
AHS	3rd A11	09:31	Punt		07:53	*TOUCHDOWN	4-89	1:38
FCS	3rd F38	07:53	Kickoff	A39	05:40	Punt	7-23	2:13
AHS	3rd A03	05:40	Punt	A12	04:26			1:14
FCS	3rd A12	04:26	Downs	A00	03:32	*TOUCHDOWN	3-12	0:54#
AHS	3rd A25		Kickoff			Punt	7-25	3:00
FCS	3rd A05	00:32	Punt	A00	11:07	*TOUCHDOWN	4-5	1:25#
AHS	4th A45	11:07	Kickoff	F46	10:35	Downs	4-9	0:32
FCS	4th F45	10:35	Downs			*TOUCHDOWN		2:31#
AHS	4th A34	08:04	Kickoff	A34		Fumble		0:11
		07:53	Fumble			*TOUCHDOWN		
			Kickoff			Downs		
			Downs			End of half		

Drive Chart (By Quarter)

Defensive Statistics

Friendship (Christian			ve Statis ille HS (-	t Cook	evill	e, Tenn.)
Friendship Christian ## Player	Solo	Ast	Tot	TFL/Yds	FF	FR-Yd	Intc	BrUp	Blkd	Sack/Yds	QН
12 Remus,Stefan	7	1	8						1		
17 Hodges,Dillon	7	1	8	•		•	•		•	1.0/0	
55 Martin,Tanner	7	•	7			1-0	•	1	•		•
62 Isbell,Ian	4	1	5		•	•	•	•	•		•
6 Watts,Hunter	4	1	5			•	•	2	•		
10 Mitchell,Cale	4		4		•	•	•	1	•		•
8 Taylor,Austin	3	1	4		•	•	•	•	•		3
34 Walker,Cody	2		2		•	•	•	•	•		•
2 Hollis,Steven	1		1		•	•	•	1	•		•
15 Hawks,Michael		1	1			•	•	1	•		
70 Dunn,Ben	•	•	•	•	•	•	•	•	•	•	2
Adamsville HS											
## Player	Solo	Ast	Tot	TFL/Yds	FF	FR-Yd	Intc	BrUp	Blkd	Sack/Yds	QН
32 Dengler.Jacob	 6		10	2.5/11							
32 Dengler,Jacob 4 Henry,Tavlor	 6 6	 4 1	 10 7	2.5/11	•	•	•	 1 1	•	··	·
4 Henry, Taylor		 4 1 2	 10 7 6		•		•	 1 1	· · ·	· · ·	· · · · · · · · · · · · · · · · · · ·
<pre>4 Henry,Taylor 7 Neary,Zac</pre>	6	1	7	2.5/11 0.5/1	· · ·	 • • •			· · ·	· · · ·	
 Henry,Taylor Neary,Zac Burcham,Ross 	6 4 3	1 2 1	7 6		· · ·				· · · ·	· · · ·	
4 Henry,Taylor7 Neary,Zac17 Burcham,Ross41 Chappell,Josh	6 4	1 2	7 6 4 3				• • • • • •		· · · · ·	·	1
4 Henry,Taylor7 Neary,Zac17 Burcham,Ross41 Chappell,Josh30 Bernier,Chris	6 4 3 3	1 2 1	7 6 4						· · · · · · · · · · · · · · · · · · ·		1
 Henry,Taylor Neary,Zac Burcham,Ross Chappell,Josh 	6 4 3 3 2	1 2 1 1	7 6 4 3 3		· · · · ·						
 4 Henry,Taylor 7 Neary,Zac 17 Burcham,Ross 41 Chappell,Josh 30 Bernier,Chris 81 Hornbuckle,Brad 	6 4 3 3 2 2	1 2 1 1 1	7 6 4 3 3 3	0.5/1							
 4 Henry,Taylor 7 Neary,Zac 17 Burcham,Ross 41 Chappell,Josh 30 Bernier,Chris 81 Hornbuckle,Brad 25 Reece,Hayden 	6 4 3 2 2 1	1 2 1 1 1	7 6 4 3 3 3 3	0.5/1 0.5/1			- - - - - - - - - - - - - - -		· · · · · · · · · · · · · · · · · · ·		
 4 Henry,Taylor 7 Neary,Zac 17 Burcham,Ross 41 Chappell,Josh 30 Bernier,Chris 81 Hornbuckle,Brad 25 Reece,Hayden 13 Odom,John Reed 61 Stanford,Eric 	6 4 3 2 2 1 2	1 2 1 1 1	7 6 4 3 3 3 3 2	0.5/1 0.5/1	· · · · · · · · · · · · · · · · · · ·		• • • • • • • • • • • • • • • • • • •		· · · · · · · · · · · · · · · · · · ·		
 4 Henry,Taylor 7 Neary,Zac 17 Burcham,Ross 41 Chappell,Josh 30 Bernier,Chris 81 Hornbuckle,Brad 25 Reece,Hayden 13 Odom,John Reed 	6 4 3 2 2 1 2 2	1 2 1 1 1	7 6 4 3 3 3 3 2 2	0.5/1 0.5/1	· · · · · · · · · · · · · · · · · · ·		• • • • • • • • • • • • • • • • • • •				
<pre>4 Henry,Taylor 7 Neary,Zac 17 Burcham,Ross 41 Chappell,Josh 30 Bernier,Chris 81 Hornbuckle,Brad 25 Reece,Hayden 13 Odom,John Reed 61 Stanford,Eric 65 Whitney,Zach 2 Wallis,Jacob</pre>	6 4 3 2 2 1 2 2 2 2	1 2 1 1 2	7 6 4 3 3 3 2 2 2 2	0.5/1 0.5/1	 - - - - - - - - - - - - - - - - -		• • • • • • • • • • • • • • • • • • •		· · · · · · · · · · · · · · · · · · ·		
<pre>4 Henry,Taylor 7 Neary,Zac 17 Burcham,Ross 41 Chappell,Josh 30 Bernier,Chris 81 Hornbuckle,Brad 25 Reece,Hayden 13 Odom,John Reed 61 Stanford,Eric 65 Whitney,Zach 2 Wallis,Jacob 22 Killingsworth,S</pre>	6 4 3 2 2 1 2 2 2 1	1 2 1 1 2	7 6 3 3 3 2 2 2 2 2	0.5/1 0.5/1 1.0/3	· · · · · · · · · · · · · · · · · · ·		· · · · · · · · · · · · · · · · · · ·				· · · · · · · · · · · · · · · · · · ·
<pre>4 Henry,Taylor 7 Neary,Zac 17 Burcham,Ross 41 Chappell,Josh 30 Bernier,Chris 81 Hornbuckle,Brad 25 Reece,Hayden 13 Odom,John Reed 61 Stanford,Eric 65 Whitney,Zach 2 Wallis,Jacob</pre>	6 4 3 2 2 1 2 2 2 1 1 1	1 2 1 1 2 1	7 6 3 3 3 2 2 2 2 2 2 2 2	0.5/1 0.5/1 1.0/3	· · · · · · ·		· · · · · · · · · · · · · · · · · · ·			· · · · · · · · · · · · · · · · · · ·	· · · · · · · · · · · · · · · · · · ·
<pre>4 Henry,Taylor 7 Neary,Zac 17 Burcham,Ross 41 Chappell,Josh 30 Bernier,Chris 81 Hornbuckle,Brad 25 Reece,Hayden 13 Odom,John Reed 61 Stanford,Eric 65 Whitney,Zach 2 Wallis,Jacob 22 Killingsworth,S 47 Sweat,Dylan</pre>	6 4 3 2 2 1 2 2 2 1 1 1	1 2 1 1 2	7 6 3 3 3 2 2 2 2 2 2 1	0.5/1 0.5/1 1.0/3	· · · · · · · · · · · · · · · · · · ·		· · · · · · · · · · · · · · · · · · ·			· · · · · · · · · · · · · · · · · · ·	· · · · · · · · · · · · · · · · · · ·

Participation Report

Participation Report (Final) 2012 Cumberland Football Friendship Christian vs Adamsville HS (Dec 01, 2012 at Cookeville, Tenn.) Friendship Christian: 1-Pinnell,Parker, 2-Hollis,Steven, 3-Long, A.J., 6-Watts,Hunter, 8-Taylor,Austin, 10-Mitchell,Cale, 12-Remus,Stefan, 15-Hawks,Michael, 17-Hodges,Dillon, 21-Burruss,Will, 26-Luck,Joshua, 34-Walker,Cody, 44-Carman,Gene, 55-Martin,Tanner, 62-Isbell,Ian, 70-Dunn,Ben, 80-Grosch,Blake. Adamsville HS: 2-Wallis,Jacob, 4-Henry,Taylor, 7-Neary,Zac, 8-Plunk,Dustin, 9-Plunk,Dalton, 11-Terry,Jacob, 13-Odom,John Reed, 17-Burcham,Ross, 21-Neill,Dustin, 22-Killingsworth,S, 25-Reece,Hayden, 30-Bernier,Chris, 32-Dengler,Jacob, 36-Searcy,Steven, 41-Chappell,Josh, 47-Sweat,Dylan, 55-Milford,Daniel, 60-Holt,Austin, 61-Stanford,Eric, 65-Whitney,Zach, 72-Fink,Alex, 81-Hornbuckle,Brad.

Box Score

Box Score (Final) Friendship Christian vs Adamsville HS (Dec 01, 2012 at Cookeville, Tenn.)

Score by Quarters	1	2	3	4	Score	
Friendship Christian	б	11	7	20	- 44	Record: (13-1)
Adamsville HS	0	0	7	0	- 7	Record: (12-2)

Scoring Summary:

1st 03:27 FCS - Taylor,Austin 7 yd run (Grosch,Blake kick failed), 10-80 4:15, FCS 6 - AHS 0
2nd 08:58 FCS - Taylor,Austin 55 yd run (Hollis,Steven rush), 6-88 2:20, FCS 14 - AHS 0
00:27 FCS - Remus,Stefan 32 yd field goal, 7-52 3:02, FCS 17 - AHS 0
3rd 07:53 AHS - Odom,John Reed 73 yd run (Plunk,Dalton kick), 4-89 1:38, FCS 17 - AHS 7
03:32 FCS - Hodges,Dillon 15 yd pass from Long, A.J. (Grosch,Blake kick), 3-12 0:54, FCS
24 - AHS 7
4th 11:07 FCS - Pinnell,Parker 5 yd pass from Long, A.J. (Grosch,Blake kick), 4-5 1:25, FCS
31 - AHS 7
08:04 FCS - Taylor,Austin 9 yd run (Grosch,Blake kick failed), 6-55 2:31, FCS 37 - AHS 7
05:36 FCS - Hollis,Steven 3 yd run (Luck,Joshua kick), 5-34 2:17, FCS 44 - AHS 7

	FCS	AHS
FIRST DOWNS	18	11
RUSHES-YARDS (NET)	45-321	34-197
PASSING YDS (NET)	84	48
Passes Att-Comp-Int	14-6-0	21-6-0
TOTAL OFFENSE PLAYS-YARDS	59-405	55-245
Fumble Returns-Yards	0-0	0-0
Punt Returns-Yards	1-45	0-0
Kickoff Returns-Yards	1-8	7-113
Interception Returns-Yards	0-0	0-0
Punts (Number-Avg)	2-34.5	3-25.3
Fumbles-Lost	0-0	1-1
Penalties-Yards	6-47	5-25
Possession Time	24:25	23 : 35
Third-Down Conversions	2 of 9	3 of 13
Fourth-Down Conversions	3 of 4	2 of 7
Red-Zone Scores-Chances	6-6	0-1
Sacks By: Number-Yards	1-0	0-0

RUSHING: Friendship Christian-Hollis,Steven 27-161; Taylor,Austin 5-87; Mitchell,Cale 3-38; Long, A.J. 7-34; Remus,Stefan 1-4; Burruss,Will 1-0; Carman,Gene 1-minus 3. Adamsville HS-Odom,John Reed 9-112; Neary,Zac 10-54; Reece,Hayden 4-13; Dengler,Jacob 3-9; Terry,Jacob 2-7; Plunk,Dalton 4-3; Neill,Dustin 1-1; TEAM 1-minus 2.

PASSING: Friendship Christian-Long, A.J. 6-14-0-84. Adamsville HS-Plunk,Dalton 6-14-0-48; Odom,John Reed 0-7-0-0.

RECEIVING: Friendship Christian-Watts, Hunter 2-48; Hodges, Dillon 1-15; Hollis, Steven 1-9; Mitchell, Cale 1-7; Pinnell, Parker 1-5. Adamsville HS-Burcham, Ross 2-27; Henry, Taylor 1-13; Odom, John Reed 1-5; Reece, Hayden 1-2; Neary, Zac 1-1.

INTERCEPTIONS: Friendship Christian-None. Adamsville HS-None.

FUMBLES: Friendship Christian-None. Adamsville HS-Terry, Jacob 1-1.

Stadium: Tucker Stadium Attendance: 0 Kickoff time: 11 AM End of Game: 1:38 Total elapsed time: 2:38 Officials: Referee: Dale Condra; Umpire: Luther Wilson; Linesman: Wesley Barger; Line judge: Frank Ballew; Back judge: Larry Brackett; Field judge: ECO Leo.Scarbro; Scorer: Layman/Morris; Temperature: 62 Wind: S 5-10 Weather: Sun w puffy clouds Offensive MVP: Steven Hollis (Friendship) Defensive MVP: Jordan Farris (Friendship)

Friendship Christian vs Adamsville HS (Dec 01, 2012 at Cookeville, Tenn.)

SACKS (UA-A): Friendship Christian-Hodges, Dillon 1-0. Adamsville HS-None.

TACKLES (UA-A): Friendship Christian-Remus, Stefan 7-1; Hodges, Dillon 7-1; Martin, Tanner 7-0; Isbell, Ian 4-1; Watts, Hunter 4-1; Mitchell, Cale 4-0;

Taylor,Austin 3-1; Walker,Cody 2-0; Hollis,Steven 1-0; Hawks,Michael 0-1. Adamsville HS-Dengler,Jacob 6-4; Henry,Taylor 6-1; Neary,Zac 4-2; Burcham,Ross 3-1; Chappell,Josh 3-0; Bernier,Chris 2-1; Hornbuckle,Brad 2-1; Reece,Hayden 1-2; Stanford,Eric 2-0; Whitney,Zach 2-0; Odom,John Reed 2-0; Wallis,Jacob 1-1; Killingsworth,S 1-1; Sweat,Dylan 1-0; Holt,Austin 0-1; Fink,Alex 0-1.

Player participation:

Friendship Christian: 1-Pinnell,Parker, 2-Hollis,Steven, 3-Long, A.J., 6-Watts,Hunter, 8-Taylor,Austin, 10-Mitchell,Cale, 12-Remus,Stefan, 15-Hawks,Michael, 17-Hodges,Dillon, 21-Burruss,Will, 26-Luck,Joshua, 34-Walker,Cody, 44-Carman,Gene, 55-Martin,Tanner, 62-Isbell,Ian, 70-Dunn,Ben, 80-Grosch,Blake.

Adamsville HS: 2-Wallis,Jacob, 4-Henry,Taylor, 7-Neary,Zac, 8-Plunk,Dustin, 9-Plunk,Dalton, 11-Terry,Jacob, 13-Odom,John Reed, 17-Burcham,Ross, 21-Neill,Dustin, 22-Killingsworth,S, 25-Reece,Hayden, 30-Bernier,Chris, 32-Dengler,Jacob, 36-Searcy,Steven, 41-Chappell,Josh, 47-Sweat,Dylan, 55-Milford,Daniel, 60-Holt,Austin, 61-Stanford,Eric, 65-Whitney,Zach, 72-Fink,Alex, 81-Hornbuckle,Brad.

Play-by-Play Summary (1st Quarter)

```
F 1-10 F40
              Change of possession, AHS ball on AHS40, 1st and 10.
                  Plunk, Dustin kickoff 60 yards to the FCSO, touchback.
 F 1-10 F20
              FRIENDSHIP CHRISTIAN drive start at 12:00.
              Remus, Stefan rush for 4 yards to the FCS24 (Wallis, Jacob; Dengler, Jacob).
 F 1-10 F20
 F 2-6 F24
              Long, A.J. pass complete to Mitchell, Cale for 7 yards to the FCS31, 1ST
              DOWN FCS (Henry, Taylor).
             Hollis, Steven rush for 16 yards to the FCS47, 1ST DOWN FCS
 F 1-10 F31
              (Henry, Taylor).
 F 1-10 F47
              Hollis, Steven rush for 3 yards to the 50 yardline
              (Dengler, Jacob; Bernier, Chris).
 F 2-7 F50
              Long, A.J. rush for loss of 1 yard to the FCS49.
 F 3-8 F49
             Long, A.J. pass incomplete to Mitchell, Cale (Henry, Taylor).
 F 4-8 F49 Mitchell, Cale rush for 7 yards to the AHS44, out-of-bounds (Whitney, Zach).
  ----- 7 plays, 36 yards, TOP 02:10 -----
                  ADAMSVILLE HS drive start at 09:50.
     A 1-10 A44
     A 1-10 A44
                 AHS ball on AHS45.
     A 1-10 A45
                 Neary,Zac rush for 9 yards to the FCS46 (Watts,Hunter).
     A 2-1 F46
                 Dengler, Jacob rush for 3 yards to the FCS43, 1ST DOWN AHS
                  (Taylor,Austin).
     A 1-10 F43
                  Neary,Zac rush for 2 yards to the FCS41 (Hodges,Dillon).
     A 2-8 F41
                  Plunk,Dalton pass complete to Reece,Hayden for 2 yards to the FCS39,
                  out-of-bounds (Remus, Stefan).
     A 3-6 F39
                  Plunk, Dalton sacked for no gain to the FCS39 (Hodges, Dillon), PENALTY
                 AHS intentional grounding 5 yards to the FCS44.
     A 4-11 F44
                  4th and 11.
     A 4-11 F44
                Searcy, Steven punt 44 yards to the FCS0, touchback.
----- 5 plays, 11 yards, TOP 02:08 ------
 F 1-10 F20
              FRIENDSHIP CHRISTIAN drive start at 07:42.
 F 1-10 F20
              Hollis, Steven rush for no gain to the FCS20 (Chappell, Josh).
 F 2-10 F20
             Long, A.J. rush for 20 yards to the FCS40, 1ST DOWN FCS,
              out-of-bounds (Henry, Taylor).
 F 1-10 F40
              Hollis, Steven rush for 5 yards to the FCS45 (Chappell, Josh).
 F 2-5 F45
              Long, A.J. pass complete to Watts, Hunter for 10 yards to the AHS45, 1ST
              DOWN FCS (Henry, Taylor; Burcham, Ross).
 F 1-10 A45
              Remus, Stefan rush for loss of 1 yard to the AHS46, out-of-bounds
              (Burcham, Ross), PENALTY FCS holding 7 yards to the FCS48, NO PLAY.
 F 1-17 F48
              Mitchell, Cale rush for no gain to the FCS48 (Hornbuckle, Brad).
              Long, A.J. rush for 3 yards to the AHS49 (Neary, Zac).
 F 2-17 F48
 F 3-14 A49
              Long, A.J. pass incomplete to Hodges, Dillon.
 F 4-14 A49
              Mitchell, Cale rush for 31 yards to the AHS18, 1ST DOWN FCS
              (Burcham, Ross).
 F 1-10 A18
             Hollis, Steven rush for 11 yards to the AHS7, 1ST DOWN FCS
              (Bernier, Chris).
 F 1-G A07
             Taylor, Austin rush for 7 yards to the AHSO, TOUCHDOWN, clock 03:27.
              Grosch, Blake kick attempt failed.
                          FRIENDSHIP CHRISTIAN 6, ADAMSVILLE HS 0
                          ----- 10 plays, 80 yards, TOP 04:15 -----
              Grosch, Blake kickoff 53 yards to the AHS7, Terry, Jacob return 51 yards to
              the FCS42 (Remus, Stefan).
     A 1-10 F42
                ADAMSVILLE HS drive start at 03:27.
     A 1-10 F42
                  Neary,Zac rush for 10 yards to the FCS32, 1ST DOWN AHS
                  (Watts,Hunter).
     A 1-10 F32
                  Neill, Dustin rush for 1 yard to the FCS31 (Isbell, Ian).
     A 2-9 F31
                  Plunk, Dalton pass incomplete to Odom, John Reed.
     A 3-9 F31
                  Terry, Jacob rush for 7 yards to the FCS24 (Watts, Hunter; Hodges, Dillon).
     A 4-2 F24
                  Neary,Zac rush for 4 yards to the FCS20, 1ST DOWN AHS
                  (Martin, Tanner).
     A 1-10 F20
                  Dengler, Jacob rush for 2 yards to the FCS18 (Mitchell, Cale).
     A 2-8 F18
                  Plunk,Dalton rush for 1 yard to the FCS17 (Remus,Stefan).
                          ======END OF 1st QUARTER========
                          FRIENDSHIP CHRISTIAN 6, ADAMSVILLE HS 0
                          _____
```

Play-by-Play Summary (2nd quarter)

A 3-7 F17 Start of 2nd quarter, clock 12:00. A 3-7 F17 Neary,Zac rush for 4 yards to the FCS13 (Mitchell,Cale). A 4-3 F13 Neary,Zac rush for 1 yard to the FCS12 (Walker,Cody). ----- 9 plays, 30 yards, TOP 04:09 ------F 1-10 F12 FRIENDSHIP CHRISTIAN drive start at 11:18. F 1-10 F12 Hollis, Steven rush for 19 yards to the FCS31, 1ST DOWN FCS (Wallis,Jacob). Hollis, Steven rush for 2 yards to the FCS33 (Killingsworth, S). F 1-10 F31 F 2-8 F33 Hollis,Steven rush for 12 yards to the FCS45, $1 \ensuremath{\text{ST}}$ DOWN FCs (Burcham, Ross). F 1-10 F45 Hollis, Steven rush for 5 yards to the 50 yardline (Henry, Taylor), PENALTY FCS holding 10 yards to the FCS40. F 1-15 F40 1st and 15. F 1-15 F40 Taylor, Austin rush for 5 yards to the FCS45 (Dengler, Jacob). F 2-10 F45 Taylor, Austin rush for 55 yards to the AHSO, 1ST DOWN FCS, TOUCHDOWN, clock 08:58. F 1-G A03 Timeout Friendship Christian, clock 08:58. Hollis, Steven rush attempt good. -----FRIENDSHIP CHRISTIAN 14, ADAMSVILLE HS 0 _____ ----- 6 plays, 88 yards, TOP 02:20 ------Remus, Stefan kickoff 60 yards to the AHSO, touchback. A 1-10 A20 ADAMSVILLE HS drive start at 08:58. A 1-10 A20 Terry, Jacob rush for 2 yards to the AHS22, out-of-bounds (Watts, Hunter), PENALTY AHS IM 5 yards to the AHS15, NO PLAY. Reece, Hayden rush for 5 yards to the AHS20 (Isbell, Ian). A 1-15 A15 A 2-10 A20 Odom, John Reed rush for 2 yards to the AHS22 (Martin, Tanner). A 3-8 A22 Plunk,Dalton pass complete to Burcham,Ross for 16 yards to the AHS38, 1ST DOWN AHS, out-of-bounds, QB hurry by Taylor, Austin. A 1-10 A38 Neary,Zac rush for 14 yards to the FCS48, 1ST DOWN AHS (Watts,Hunter). A 1-10 F48 Reece, Hayden rush for 3 yards to the FCS45 (Martin, Tanner). A 2-7 F45 Odom, John Reed rush for 5 yards to the FCS40 (Watts, Hunter). A 3-2 F40 Neary,Zac rush for 1 yard to the FCS39 (Martin,Tanner). A 4-1 F39 Plunk,Dalton rush for 2 yards to the FCS37, 1ST DOWN AHS (Taylor, Austin). A 1-10 F37 Neary,Zac rush for 7 yards to the FCS30 (Isbell,Ian;Remus,Stefan). A 2-3 F30 Plunk, Dalton pass incomplete to Lusk, Jonah (Watts, Hunter). A 3-3 F30 Neary, Zac rush for 2 yards to the FCS28 (Taylor, Austin). A 4-1 F28 PENALTY AHS delay of game 5 yards to the FCS33. A 4-6 F33 Plunk, Dalton pass incomplete to Odom, John Reed (Watts, Hunter). ----- 12 plays, 47 yards, TOP 05:29 ------F 1-10 F33 FRIENDSHIP CHRISTIAN drive start at 03:29. F 1-10 F33 Timeout Adamsville HS, clock 03:29. F 1-10 F33 Long, A.J. pass complete to Watts, Hunter for 38 yards to the AHS29, 1st DOWN FCS. F 1-10 A29 Hollis, Steven rush for 8 yards to the AHS21 (Hornbuckle, Brad). F 2-2 A21 Hollis, Steven rush for 2 yards to the AHS19, 1ST DOWN FCS (Dengler, Jacob). F 1-10 A19 Hollis,Steven rush for 3 yards to the AHS16 (Sweat,Dylan). F 2-7 A16 Hollis, Steven rush for 1 yard to the AHS15, out-of-bounds (Henry, Taylor). F 3-6 A15 Timeout Friendship Christian, clock 00:42. F 3-6 A15 Long, A.J. pass incomplete to Remus, Stefan. F 4-6 A15 Timeout Friendship Christian, clock 00:35. Inadvertent whistle stopped the previous, non-counting play. F 4-6 A15 Remus, Stefan field goal attempt from 32 GOOD, clock 00:27. ------FRIENDSHIP CHRISTIAN 17, ADAMSVILLE HS 0 ----------- 7 plays, 52 yards, TOP 03:02 ------Remus, Stefan kickoff 58 yards to the AHS2, Burcham, Ross return 8 yards to the AHS10 (Hodges, Dillon). A 1-10 A10 ADAMSVILLE HS drive start at 00:27. A 1-10 A10 PENALTY AHS delay of game 5 yards to the AHS5. A 1-15 A05 TEAM rush for loss of 2 yards to the AHS3. A 2-17 A03 End of half, clock 00:00. ======END OF 2nd QUARTER======= FRIENDSHIP CHRISTIAN 17, ADAMSVILLE HS 0

Play-by-Play Summary (3rd quarter)

A 2-17 A03 Start of 3rd quarter, clock 12:00. A 2-17 A03 Change of possession, FCS ball on FCS40, 1st and 10.
1 plays, minus 7 yards, TOP 00:27
F 1-10 F40 FRIENDSHIP CHRISTIAN drive start at 12:00.
Remus, Stefan kickoff 59 yards to the AHS1, Burcham, Ross return 17 yards to the AHS18 (Taylor, Austin; Hawks, Michael).
A 1-10 A18 ADAMSVILLE HS drive start at 12:00. A 1-10 A18 Plunk,Dalton pass incomplete to Burcham,Ross, QB hurry by Taylor,Austin.
A 2-10 A18 PENALTY AHS false start 5 yards to the AHS13.
A 2-15 A13 Plunk,Dalton pass complete to Odom,John Reed for 5 yards to the AHS18 (Remus,Stefan).
A 3-10 A18 Plunk,Dalton pass incomplete to Terry,Jacob. A 4-10 A18 Searcy,Steven punt 32 yards to the 50 yardline, out-of-bounds.
3 plays, 0 yards, TOP 01:06
F 1-10 F50 FRIENDSHIP CHRISTIAN drive start at 10:54.
F 1-10 F50 Hollis,Steven rush for 8 yards to the AHS42 (Neary,Zac).
F 2-2 A42 Hollis,Steven rush for loss of 2 yards to the AHS44 (Dengler,Jacob;Killingsworth,S).
F 3-4 A44 Timeout Friendship Christian, clock 09:43.
F 3-4 A44 Long, A.J. pass incomplete to Walker,Cody, QB hurry by Bernier,Chris. F 4-4 A44 Mitchell,Cale punt 33 yards to the AHS11, fair catch by Burcham,Ross.
3 plays, 6 yards, TOP 01:23
A 1-10 All ADAMSVILLE HS drive start at 09:31.
A 1-10 All Plunk,Dalton pass complete to Henry,Taylor for 13 yards to the AHS24, 1ST DOWN AHS (Martin,Tanner).
A 1-10 A24 Plunk,Dalton pass incomplete to Odom,John Reed.
A 2-10 A24 Odom,John Reed rush for 3 yards to the AHS27 (Hodges,Dillon). A 3-7 A27 Odom,John Reed rush for 73 yards to the FCS0, 1ST DOWN AHS , TOUCHDOWN, clock 07:53.
Plunk,Dalton kick attempt good.
FRIENDSHIP CHRISTIAN 17, ADAMSVILLE HS 7
4 plays, 89 yards, TOP 01:38
Plunk,Dustin kickoff 30 yards to the FCS30, Hodges,Dillon return 8 yards to the FCS38 (Whitney,Zach).
F 1-10 F38 FRIENDSHIP CHRISTIAN drive start at 07:53.
F 1-10 F38 Taylor,Austin rush for 11 yards to the FCS49, 1ST DOWN FCS , out-of-bounds (Burcham,Ross).
F 1-10 F49 Long, A.J. rush for 3 yards to the AHS48 (Stanford, Eric).
F 2-7 A48 Long, A.J. pass incomplete to Watts,Hunter. F 3-7 A48 Long, A.J. pass complete to Hollis,Steven for 9 yards to the AHS39, 1ST
DOWN FCS (Reece, Hayden).
F 1-10 A39 Hollis,Steven rush for no gain to the AHS39 (Reece,Hayden;Fink,Alex). F 2-10 A39 Timeout Friendship Christian, clock 06:03.
F 2-10 A39 Long, A.J. pass incomplete to Remus,Stefan.
F 3-10 A39 Long, A.J. pass incomplete to Remus,Stefan (Dengler,Jacob). F 4-10 A39 Mitchell,Cale punt 36 yards to the AHS3, out-of-bounds.
7 plays, 23 yards, TOP 02:13
A 1-10 A03 ADAMSVILLE HS drive start at 05:40.
A 1-10 A03 Reece,Hayden rush for 5 yards to the AHS8 (Mitchell,Cale). A 2-5 A08 Dengler,Jacob rush for 4 yards to the AHS12 (Walker,Cody).
A 3-1 A12 Reece, Hayden rush for no gain to the AHS12 (Isbell, Ian).
A 4-1 Al2 Plunk,Dalton rush for no gain to the AHS12 (Martin,Tanner). 4 plays, 9 yards, TOP 01:14

F 1-10	A12	Hol	llis,Steven rush for loss of 4 yards to the AHS16, out-of-bounds						
	(Dengler,Jacob).								
F 2-14	A16	16 Hollis, Steven rush for 1 yard to the AHS15 (Chappell, Josh).							
F 3-13	A15	Tin	meout Friendship Christian, clock 03:38.						
F 3-13	A15	Lor	ng, A.J. pass complete to Hodges,Dillon for 15 yards to the AHSO, 1ST						
		DOV	NN FCS, TOUCHDOWN, clock 03:32.						
		Gro	osch,Blake kick attempt good.						
			FRIENDSHIP CHRISTIAN 24, ADAMSVILLE HS 7						
		3	plays, 12 yards, TOP 00:54						
		Der	war Otafan histolaff FO anala ta tha 2000 manua Tarah aatawa 00 aaala ta						
			mus, Stefan kickoff 58 yards to the AHS2, Terry, Jacob return 23 yards to						
7	1-10		AHS25 (Hodges, Dillon).						
		A25 A25	ADAMSVILLE HS drive start at 03:32. Odom,John Reed rush for 12 yards to the AHS37, 1ST DOWN AHS						
A	1-10	AZO	(Remus, Stefan).						
7	1-10	707	Odom, John Reed rush for 1 yard to the AHS38 (Martin, Tanner).						
	2-9		Odom, John Reed pass incomplete to Wallis, Jacob (Hollis, Steven).						
	3-9		Plunk, Dalton pass complete to Burcham, Ross for 11 yards to the AHS49,						
А		AJU	1ST DOWN AHS (Hollis, Steven).						
Σ	1-10	249	Plunk, Dalton pass incomplete to Burcham, Lane.						
	2-10		Plunk, Dalton pass complete to Neary, Zac for 1 yard to the 50 yardline						
	<u> </u>		(Remus, Stefan).						
А	3-9	A50	Plunk,Dalton pass incomplete to Burcham,Ross, QB hurry by Dunn,Ben.						
	4-9		Searcy, Steven punt BLOCKED, recovered by AHS Henry, Taylor at AHS5						
			(blocked by Remus, Stefan).						
		7	plays, 25 yards, TOP 03:00						
F 1-G	A05	FRI	IENDSHIP CHRISTIAN drive start at 00:32.						
F 1-G	A05	Hol	llis,Steven rush for 2 yards to the AHS3 (Neary,Zac).						
			=========END OF 3rd OUARTER==========						

======END OF 3rd QUARTER======== FRIENDSHIP CHRISTIAN 24, ADAMSVILLE HS 7

Play-by-Play Summary (4th quarter)

F 2-G A03 Start of 4th quarter, clock 12:00. F 2-G A03 Hollis, Steven rush for loss of 2 yards to the AHS5 (Neary, Zac; Reece, Hayden). F 3-G A05 Long, A.J. pass incomplete to Hodges, Dillon, QB hurry by Milford, Daniel. Long, A.J. pass complete to Pinnell, Parker for 5 yards to the AHSO, F 4-G A05 TOUCHDOWN, clock 11:07. Grosch, Blake kick attempt good. _____ FRIENDSHIP CHRISTIAN 31, ADAMSVILLE HS 7 ----- 4 plays, 5 yards, TOP 01:25 ------Remus, Stefan kickoff 40 yards to the AHS20, Dengler, Jacob return 10 yards to the AHS30 (Hodges, Dillon), PENALTY FCS face mask 15 yards to the AHS45, 1st and 10, AHS ball on AHS45. ADAMSVILLE HS drive start at 11:07. A 1-10 A45 A 1-10 A45 Odom, John Reed pass incomplete to Plunk, Dalton. Odom, John Reed pass incomplete to Wallis, Jacob, QB hurry by Dunn, Ben. A 2-10 A45 A 3-10 A45 Odom, John Reed pass incomplete to Burcham, Ross (Martin, Tanner), QB hurry by Taylor, Austin. A 4-10 A45 PENALTY FCS Encroachment 5 yards to the 50 yardline. A 4-5 A50 Timeout Adamsville HS, clock 10:43. A 4-5 A50 Odom, John Reed rush for 4 yards to the FCS46, out-of-bounds (Mitchell, Cale). ----- 4 plays, 9 yards, TOP 00:32 -----F 1-10 F46 FRIENDSHIP CHRISTIAN drive start at 10:35. F 1-10 F46 FCS ball on FCS45. F 1-10 F45 Long, A.J. rush for loss of 6 yards to the FCS39 (Dengler, Jacob). F 2-16 F39 Hollis, Steven rush for 24 yards to the AHS37, 1ST DOWN FCS (Odom, John Reed). F 1-10 A37 Hollis, Steven rush for 14 yards to the AHS23, 1ST DOWN FCS (Bernier, Chris). F 1-10 A23 Hollis, Steven rush for no gain to the AHS23 (Dengler, Jacob). F 2-10 A23 Long, A.J. rush for 14 yards to the AHS9, 1ST DOWN FCS (Hornbuckle, Brad; Neary, Zac). F 1-G A09 Taylor, Austin rush for 9 yards to the AHSO, TOUCHDOWN, clock 08:04. Grosch, Blake kick attempt failed. FRIENDSHIP CHRISTIAN 37, ADAMSVILLE HS 7 ------ 6 plays, 55 yards, TOP 02:31 ------Remus, Stefan kickoff 24 yards to the AHS36, Neill, Dustin return -2 yards to the AHS34. ADAMSVILLE HS drive start at 08:04. A 1-10 A34 A 1-10 A34 Terry, Jacob rush for loss of 3 yards to the AHS31, fumble by Terry, Jacob recovered by FCS Martin, Tanner at AHS34. ----- 1 plays, 0 yards, TOP 00:11 ------F 1-10 A34 FRIENDSHIP CHRISTIAN drive start at 07:53. F 1-10 A34 Hollis, Steven rush for no gain to the AHS34 (Stanford, Eric). F 2-10 A34 Long, A.J. rush for 1 yard to the AHS33 (Dengler, Jacob). Hollis, Steven rush for 6 yards to the AHS27 (Dengler, Jacob; Holt, Austin). F 3-9 A33 F 4-3 A27 Hollis, Steven rush for 24 yards to the AHS3, 1ST DOWN FCS (Henry, Taylor). Hollis,Steven rush for 3 yards to the AHSO, TOUCHDOWN, clock 05:36. F 1-G A03 F 1-G A03 PENALTY FCS false start 5 yards to the AHS8. Luck, Joshua kick attempt good.

FRIENDSHIP CHRISTIAN 44, ADAMSVILLE HS 7

----- 5 plays, 34 yards, TOP 02:17 ------Remus, Stefan kickoff 26 yards to the AHS34, Neill, Dustin return 6 yards to the AHS40 (Hodges, Dillon). A 1-10 A40 ADAMSVILLE HS drive start at 05:36. Odom, John Reed rush for 11 yards to the FCS49, 1ST DOWN AHS A 1-10 A40 (Remus, Stefan). A 1-10 F49 Odom, John Reed rush for 1 yard to the FCS48 (Isbell, Ian). A 2-9 F48 Odom, John Reed pass incomplete to Burcham, Lane. A 3-9 F48 Odom, John Reed pass incomplete to Burcham, Ross (Mitchell, Cale). A 4-9 F48 Odom, John Reed pass incomplete to Burcham, Ross (Hawks, Michael). ----- 5 plays, 12 yards, TOP 03:41 ------F 1-10 F48 FRIENDSHIP CHRISTIAN drive start at 01:55. F 1-10 F48 PENALTY FCS delay of game 5 yards to the FCS43. F 1-15 F43 Carman, Gene rush for loss of 3 yards to the FCS40 (Odom, John Reed). F 2-18 F40 Burruss, Will rush for no gain to the FCS40 (Neary, Zac). F 3-18 F40 End of game, clock 00:00. ------ 2 plays, minus 8 yards, TOP 01:55 ------

Play Breakdown Summary

Fri	endsł	nip Ch	ristian	Play Breakdown Summary (Final) vs Adamsville HS (Dec 01, 2012 at Cookeville, Tenn.)
Friendship Christi	an			Adamsville HS
Down	RUN	PASS	Total	Down RUN PASS Total
OVERALL	45	14	59	OVERALL
1ST DOWN	27	1	28	1ST DOWN 16 5 21
2ND DOWN-SHORT	3	0	3	2ND DOWN-SHORT 1 1 2
2ND DOWN-MIDDLE	0	2	2	2ND DOWN-MIDDLE 1 0 1
2ND DOWN-LONG	11	2	13	2ND DOWN-LONG 4 7 11
3RD DOWN-SHORT	0	0	0	3RD DOWN-SHORT 2 0 2
3RD DOWN-MIDDLE	0	3	3	3RD DOWN-MIDDLE 1 1 2
3RD DOWN-LONG	1	5	6	3RD DOWN-LONG 3 6 9
4TH DOWN	3	1	4	4TH DOWN 5 2 7
Friendship Christi	an			Adamsville HS
Formation F	UN PA	ASS I	otal	Formation RUN PASS Total
	45	14	59	33 22 55

Play Breakdown

Play Breakdown (Final) Friendship Christian vs Adamsville HS (Dec 01, 2012 at Cookeville, Tenn.)

Friendship Christian (Sorted by Play type)

1ST DOWN RUN	(27 RUN, 1 PASS)	1ST DOWN PASS
1-17 F48 #10	0 []	1-10 F33 #3 to #6 38 []
1-10 F20 #12	4 []	
1-10 A18 #2	11 []	
1-5 A05 #2		
1-10 A12 #2	-4 []	
1-10 F40 #2	5 []	
1-10 A39 #2		
1-10 F20 #2	0 []	
1-10 A37 #2	14 []	
1-10 A23 #2	0 []	
1-10 F12 #2	19 []	
1-10 F31 #2	2 []	
1-10 A34 #2	0 []	
1-10 F50 #2	8 []	
1-10 F45 #2	5 []	
1-3 A03 #2	3 []	
1-10 F47 #2	3 []	
1-10 F31 #2	16 []	
1-10 A29 #2	8 []	
1-10 A19 #2	3 []	
1-10 F49 #3	3 []	
1-10 F45 #3	-6 []	
1-15 F43 #44	-3 []	
1-15 F40 #8	5 []	
1-10 F38 #8	11 []	
1-7 A07 #8	7 []	
1-9 A09 #8	9 []	
2ND-SHORT RUN	(3 RUN, 0 PASS)	2ND-SHORT PASS
2-3 A03 #2	-2 []	
2-2 A42 #2	-2 []	
2-2 A21 #2	2 []	
2ND-MIDDIF RU	N (O RUN, 2 PASS)	2ND-MIDDLE PASS
	. (*, 2	2-6 F24 #3 to #10 7 []
		2-5 F45 #3 to #6 10 []

2ND-LONG RUN (11 RUN, 2 PASS) 2-14 A16 #2 1 [2-16 F39 #2 24 [2-8 F33 #2 12 [2-7 A16 #2 1 [2-18 F40 #21 0 [2-10 F20 #3 20 [2-17 F48 #3 3 [2-10 A34 #3 1 [2-10 A23 #3 14 [2-7 F50 #3 -1 [2ND-LONG PASS 2-10 A39 #3 to #12 - [] 2-7 A48 #3 to #6 - []
3RD-SHORT RUN (0 RUN, 0 PASS)	3RD-SHORT PASS
3RD-MIDDLE RUN (0 RUN, 3 PASS)	3RD-MIDDLE PASS 3-6 A15 #3 to #12 - []] 3-5 A05 #3 to #17 - []] 3-4 A44 #3 to #34 - []]
3RD-LONG RUN (1 RUN, 5 PASS) 3-9 A33 #2 6 []	3RD-LONG PASS 3-8 F49 #3 to #10 - [] 3-10 A39 #3 to #12 - [] 3-13 A15 #3 to #17 15 [] 3-14 A49 #3 to #17 - [] 3-7 A48 #3 to #2 9 []
4TH DOWN RUN (3 RUN, 1 PASS) 4-14 A49 #10 31 [] 4-8 F49 #10 7 [] 4-3 A27 #2 24 []	4TH DOWN PASS 4-5 A05 #3 to #1 5 []

Play Breakdown

4-1 A12 #9

0 []

Play Breakdown (Final) Friendship Christian vs Adamsville HS (Dec 01, 2012 at Cookeville, Tenn.) Adamsville HS (Sorted by Play type) 1ST DOWN RUN (16 RUN, 5 PASS) 1ST DOWN PASS 1-10 A34 #11 -3 [] 1-10 A24 #9 to #13 - [] - [1 [1-10 F49 #13 1-10 A18 #9 to #17 1 1 1-10 A11 #9 to #4 1-10 A49 #9 to #6 1-10 A25 #13 12 [1 13 [] 1-10 A37 #13 1 [- [] 1 1-10 A40 #13 11 [1-10 A45 #13 to #9 - [] 1 1-10 F32 #21 1 [1 1-15 A15 #25 5 [1 1-10 A03 #25 5 [1 1-10 F48 #25 3 [] 1-10 F20 #32 2 [] 1-10 A38 #7 14 [] 9 [1-10 A45 #7] 1-10 F43 #7 2 [] 7 [1-10 F37 #7] 1-10 F42 #7 10 [] 1-15 A05 #TM -2 [1 2ND-SHORT RUN (1 RUN, 1 PASS) 2-1 F46 #32 3 [] 2ND-SHORT PASS 2-3 F30 #9 to #88 - [] 2ND-MIDDLE RUN (1 RUN, 0 PASS) 2ND-MIDDLE PASS 2-5 A08 #32 4 [] 2ND-LONG RUN (4 RUN, 7 PASS) 2ND-LONG PASS 2-10 A20 #13 2 [] 2-9 F31 #9 to #13 - [] 2-10 A24 #13 3 [2-15 A13 #9 to #13 5 [1 1 2-7 F45 #13 5 [2-9 A38 #13 to #2] - [1 - [2-8 F18 #9 1 [] 2-10 A45 #13 to #2 1 2-8 F41 #9 to #25 2 [1 2-9 F48 #13 to #6 - [] 2-10 A49 #9 to #7 1 [1 3RD-SHORT RUN (2 RUN, 0 PASS) 3RD-SHORT PASS 3-1 A12 #25 0 [] 3-2 F40 #7 1 [] 3RD-MIDDLE RUN (1 RUN, 1 PASS) 3RD-MIDDLE PASS 3-3 F30 #7 2 [] 3-6 F39 #9 to # SACK [] 3RD-LONG RUN (3 RUN, 6 PASS) 3RD-LONG PASS 3-9 F31 #11 7 [] 3-10 A18 #9 to #11 - [1 3-7 A27 #13 73 [3-8 A22 #9 to #17 16 [1 1 3-7 F17 #7 4 [- [1 3-10 A45 #13 to #17 1 3-9 F48 #13 to #17 - [] 11 [3-9 A38 #9 to #17 3-9 A50 #9 to #17]] - [4TH DOWN RUN (5 RUN, 2 PASS) 4TH DOWN PASS 4-6 F33 #9 to #13 - [4-9 F48 #13 to #17 - [4-5 A50 #13 4 []] 4-3 F13 #7 1 []] 4-2 F24 #7 4 [1 4-1 F39 #9 2 []

2011 Class 2A Football Playoffs

November 4 - December 3, 2011





Scoring Summary

Scoring Summary (Final) Dresden HS vs Friendship Christian (Dec 03, 2011 at Cookeville, Tenn.)

Dresden HS (12-3) vs. Friendship Christian (12-3) Date: Dec 03, 2011 Site: Cookeville, Tenn. Stadium: Tucker Stadium

Attendance:

 Score by Quarters
 1
 2
 3
 4
 Score

 Dresden HS.....
 0
 0
 0
 0
 0
 0
 0

 Friendship Christian 13
 0
 0
 21
 34

Scoring Summary: 1st 07:25 FCS - Reeves,Dekolas 12 yd run (Anderson,Hunter kick) 8 plays, 57 yards, TOP 3:01, DRE 0 - FCS 7 02:05 FCS - Mehlhoff,Tallon 18 yd run (Anderson,Hunter kick failed) 4th 09:16 FCS - Wood,Kyle 9 yd run (Anderson,Hunter kick) 1 play, 9 yards, TOP 0:06, DRE 0 - FCS 20 07:41 FCS - Wood,Kyle 4 yd run (Anderson,Hunter kick) 1 play, 4 yards, TOP 0:06, DRE 0 - FCS 27 02:16 FCS - Taylor,Austin 9 yd run (Anderson,Hunter kick) 8 plays, 51 yards, TOP 3:16, DRE 0 - FCS 34

Kickoff time: Noon End of Game: 2:27 pm Total elapsed time: 2:27

Officials: Referee: David White; Umpire: L. Huddleston; Linesman: Billy Pitmon; Line judge: Bradley Houser; Back judge: Greg Morgan; Field judge: ECO Sid Doty; Scorer: Janet Layman; Temperature: 60 Wind: S at 11 Weather: Sunny & Beautiful

Offensive MVP: Dekloas Reeves, Friendship Defensive MVP: Dalton Patterson, Friendship

Team Statistics

Team Statistics (Final) Dresden HS vs Friendship Christian (Dec 03, 2011 at Cookeville, Tenn.)

	DRE	FCS
FIRST DOWNS	11	12
Rushing	6	10
Passing	5	0
Penalty	0	2
NET YARDS RUSHING	108	170
Rushing Attempts	32	48
Average Per Rush	3.4	3.5
Rushing Touchdowns	0	5
Yards Gained Rushing	140	194
Yards Lost Rushing	32	24
NET YARDS PASSING	108	0
Completions-Attempts-Int	13-25-2	0-2-1
Average Per Attempt	4.3	0.0
Average Per Completion	8.3	0.0
Passing Touchdowns	0	0
TOTAL OFFENSE YARDS	216	170
Total offense plays	57	50
Average Gain Per Play Fumbles: Number-Lost	3.8 3-1	3.4 1-0
Penalties: Number-Yards	3-1 11-101	3-20
PUNTS-YARDS	5-101	5-136
Average Yards Per Punt	21.6	27.2
Net Yards Per Punt	20.0	24.6
Inside 20	20.0	21.0
50+ Yards	0	0
Touchbacks	0	0
Fair catch	1	0
KICKOFFS-YARDS	1-37	6-337
Average Yards Per Kickoff	37.0	56.2
Net Yards Per Kickoff	20.0	43.7
Touchbacks	0	2
Punt returns: Number-Yards-TD.	2-13-0	2-8-0
Average Per Return	6.5	4.0
Kickoff returns: Number-Yds-TD	3-35-0	1-17-0
Average Per Return	11.7	17.0
Interceptions: Number-Yds-TD	1-3-0	22-0
Fumble Returns: Number-Yds-TD.	0-0-0	0-0-0
Miscellaneous Yards Possession Time	0	0
1st Ouarter	25:03 6:56	22:57 5:04
2nd Quarter	5:15	6:45
3rd Quarter	5:45	6:15
4th Quarter	7:07	4:53
Third-Down Conversions	3 of 14	3 of 11
Fourth-Down Conversions	0 of 2	1 of 2
Red-Zone Scores-Chances	0-1	5-5
Touchdowns	0-1	5-5
Field goals	0-1	0-5
Sacks By: Number-Yards	0-0	1-7
PAT Kicks	0-0	4-5
Field Goals	0-0	0-0

Individual Statistics

Individual Statistics (Final)

Dresden HS vs Friendship Christian (Dec 03, 2011 at Cookeville, Tenn.)

Dresden HS

Rushing		No G	ain	Lc	ss	Net	: TD	Гđ	Av	g	Rushing	
Hatchel,Gatlin		16	65		14		L 0	33	3.	2	Reeves,Dekolas	
Raymer,Devan		б	47		0	47	7 0	20	7.	8	Wood,Kyle	
VanDyke,Eric		5	22		1	21	L 0	20	4.	2	Mehlhoff,Tallor	ı
Swafford,Colter		1	б		0	e	5 0	0	6.	0	Taylor,Austin	
TEAM		1	0		6						Swindoll,Brenna	1
Kanehl,Colin		3			11						TEAM	
Totals		32	140		32	108	3 0	33	3.	4	Totals	
Passing		Cmp-	Att	-Ir	nt Yo	is 1	DL	ong	Sac	k	Passing	
Hatchel,Gatlin		13	-23	-1	1(27		1	Swindoll,Brenna	1 1
Swafford,Colter		C	-1-	0		0	0	0		0	Totals	
Moran,Davis		C	-1-3	1		0	0	0		0		
Totals		13	-25	-2	1(8	0	27		1	Receiving	
Receiving		No.	Y	ds	TI	D Lo	ong				Totals	
Kanehl,Colin		6		40)	15				Punting	
McPeak,Tyler				21		C	14					
Swafford,Colter				7	(C					Mitchell,Cale	
Raymer,Devan				27)					Totals	
VanDyke,Eric					(
Ellis,Sam		1		2		C	2					
Totals		13	1	80	()	27				All Returns	
Punting		No.			A٦				20	тв	Remus,Stefan Johnson,Aaron	
Kanehl,Colin		5	1	n4	20	. 8	21		0	0	Patterson, Dalto	`
TEAM					20				0	0	Hollis, Steven	,
Hatchel,Gatlin					0				0	0	Mitchell, Cale	
Totals					21						Totals	
		Pu	ints		Kicł	٢off	s	Inte	erce	pt	Field goal atte	empts
All Returns		No.Y	ds.	Lg	No.Y	rds.	Lg 1	No.	Yds.	Lg		
Raymer, Devan		2	13	7	0	0	0	0	0	0	Kickoffs	No.
VanDyke,Eric		0	0	0	0	0	0	1	3	3		
Thomas,Logan		0	0	0	1	18	18	0	0	0	Remus,Stefan	6
Hatchel,Gatlin		0										
Totals		2	13	7	3	35	18	1	3	3		
Field goal atter	mpts											
Kickoffs	No.	Yds	5 T	в	ов	A٦	⁄g					
Hatchel,Gatlin		 37		 0	0	37.						
macomer, outrin	1	51		~	0	57.						

Friendship Christian

No Gain Loss Net TD Lg Avg

24 102 11 42

4 98 1 21 4.1

FUMBLES: Dresden HS-Hatchel, Gatlin 2-1; VanDyke, Eric 1-0. Friendship Christian-Wood, Kyle 1-0.

Drive Chart

	Drive Char	t (Final)		
Dresden HS vs Friendship	Christian	(Dec 03,	2011 a	at Cookeville,	Tenn.)

		I	Drive S	tarted			Drive 1	Ended		Consu	umed
ſeam	Qtr	Spot	Time	Obtair	ned	-	. Time		Lost	Pl-Yds	TOP
DRE	lst	D32	12:00	Kickof	f	D33		Punt		3-1	1:34
ORE	1st	D20	07:25	Kickof	f	D22	05:30	Punt		3-2	1:55
ORE	1st	D10	03:40	Punt		D15	02:12	Punt		3-5	1:28
ORE	1st	D07	02:05	Kickof	f	D45	00:06	Punt		4-38	1:59
ORE	2nd	D28	09:26	Punt		F26	05:43	Inte	rception	n 9-46	3:43:
ORE	2nd	F46	02:21	Punt		F31	00:49	Inte	rceptio	n 5-15	1:32
ORE	3rd	D40	12:00	Posses	ssion	D40	12:00	Kick	off	0-0	0:00
ORE	3rd	D15	09:17	Punt		D38	05:52	Down	5	7-23	3:25
DRE	3rd	D22	04:22	Inter	ception	n D18	03:13	Punt		34	1:09
DRE	3rd	D25	01:26	Punt		D37	00:15	Fumb	le	4-12	1:11
RE		D32	10:35	Downs		D09	09:22	Down	5	423	1:13
DRE			09:16	Kickof		D11	07:47			47	
ORE		D35		Kickof		D39	05:32			3-4	
RE		D20	02:16	Kickof		F38	00:00		of half		
CS	1st	F40	12:00	Posses	ssion	F40	12:00	Kick	off	0-0	0:00
CS	1st	F43	10:26	Punt		D00	07:25	*TOUC	HDOWN	8-57	3:01
CS		D33	05:30	Punt		D34	03:40	Punt		31	
CS		D18	02:12	Punt		D00		*TOUC		1-18	
'CS		F29	00:06	Punt		F43	09:26	Punt		5-14	2:40
CS		F10	05:43		ception		02:21			7-6	
'CS		F22	00:49			1 F18			of half		
CS		F40	12:00	Kickof	-	D35			or marr	4-25	
'CS		D38	05:52	Downs		D37			rception		
CS		D49	03:13	Punt		D45	01:26		LCCPCIO.	3-4	1:47
'CS		D37		Fumble	<u>_</u>	D32			-	4-5	
CS				Downs	-	D00			HDOWN	1-9	
'CS		D09 D04	09:22			D00 D00		*TOUCI		1-9	0:00
rCS		F49		Punt		D00		*TOUC		8-51	3:16
ORE				1st	2nd	3rd	4th	1st	2nd		
				Qtr	Qtr	Qtr				Total	
Гime of	posse	ession	 1	06:56	05:15	05:45	07:07	12:1	1 12:52	25:03	
3rd Dow				0/4	1/3	2/4	0/3	1/7	2/7	3/14	
Avg Fie	eld Pos	sition	ı	D17	D41	D20	D26	D25	D23	D24	
th Dow	n Conv	versio	ons	0/0	0/0	0/1	0/1	0/0	0/2	0/2	
7CS				1st	2nd	3rd	4th	1st			
				Qtr	Qtr	Qtr	Qtr	Half	Half	Total	
ime of	-			05:04					9 11:08		
3rd Dow				1/2			1/3	2/5	1/6	3/11	
Avg Fie	eld Pos	sition			F16	D46	D22	F42	D36	D46	
		versio		0/0	0/0	0/0	1/2	0/0	1/2	1/2	

Drive Chart (By Quarter)

Team	Qtr Spot	Time		Spot	Time		Pl-Yds	TOP
FCS	 1st F40		Possession			Kickoff	0-0	0:00
DRE	1st D32	12:00	Kickoff	D33	10:26	Punt	3-1	1:34
FCS	1st F43	10:26	Punt	D00	07:25	*TOUCHDOWN	8-57	3:01#
DRE	1st D20	07:25	Kickoff	D22	05:30	Punt	3-2	1:55
FCS	1st D33	05:30	Punt	D34	03:40	Punt	31	1:50
DRE	1st D10	03:40	Punt	D15	02:12	Punt	3-5	1:28
FCS	1st D18	02:12	Punt	D00	02:05	*TOUCHDOWN	1-18	0:07#
DRE	1st D07	02:05	Kickoff	D45	00:06	Punt	4-38	1:59
FCS	1st F29	00:06	Punt	F43	09:26	Punt	5-14	2:40
DRE	2nd D28	09:26	Punt	F26	05:43	Interception	9-46	3:43#
FCS	2nd F10	05:43	Interception	F16	02:21	Punt		3:22
DRE	2nd F46	02:21	Punt	F31	00:49	Interception	5-15	1:32
FCS	2nd F22	00:49	Interception	F18	00:00	End of half	24	0:49
DRE	3rd D40	12:00	Possession	D40	12:00	Kickoff	0-0	0:00
FCS	3rd F40	12:00	Kickoff	D35	09:17	Punt	4-25	2:43
DRE	3rd D15	09:17	Punt	D38	05:52	Downs	7-23	3:25
FCS	3rd D38	05:52		D37	04:22	Interception	3-1	1:30
DRE	3rd D22	04:22	Interception	D18	03:13	Punt	34	1:09
FCS	3rd D49	03:13	Punt	D45	01:26	Punt	3-4	1:47
DRE	3rd D25	01:26	Punt	D37	00:15	Fumble	4-12	1:11
FCS	3rd D37	00:15	Fumble	D32	10:35	Downs	4-5	1:40
DRE	4th D32	10:35	Downs	D09	09:22	Downs	423	1:13
FCS	4th D09	09:22	Downs	D00	09:16	*TOUCHDOWN	1-9	0:06#
DRE	4th D18	09:16	Kickoff	D11	07:47	Punt	47	1:29
FCS	4th D04	07:47	Punt	D00	07:41	*TOUCHDOWN	1-4	0:06#
DRE	4th D35	07:41	Kickoff	D39	05:32	Punt	3-4	2:09
FCS	4th F49	05:32	Punt	D00	02:16	*TOUCHDOWN	8-51	3:16#
DRE	4th D20	02:16	Kickoff	F38	00:00	End of half	5-42	2:16

Defensive Statistics

Defensive Statistics (Final) Dresden HS vs Friendship Christian (Dec 03, 2011 at Cookeville, Tenn.)

Dresden HS ## Player 	Solo	Ast	Tot	TFL/Yds	FF	FR-Yd	Intc	BrUp	Blkd	Sack/Yds	QН
10 VanDyke,Eric	5	3	8	2.0/6			1-3			•	
86 McPeak,Tyler	4	3	7	0.5/1			•				1
14 Hatchel,Gatlin	5	1	6		•						
22 Thomas,Logan	5	1	б	2.5/4	•		•	1			
40 Ellison,Alex	4		4		•						1
20 Caldwell,Joey	2	2	4	0.5/1	•		•				
11 Swafford,Colter	3		3	1.0/3	•		•				
4 Jolley,Dillon	3		3		•		•				
56 Ellis,DJ	2	1	3	1.0/3	•						•
34 Raymer,Devan	1	1	2	1.5/1	•	•				•	•
6 Willingham,Cody	1		1		•		•				
23 Kanehl,Colin	1	•	1	•	•	•	•	•	•	•	•
Friendship Christian											
## Player	Solo	Ast	Tot	TFL/Yds	FF	FR-Yd	Intc	BrUp	Blkd	Sack/Yds	QН
	Solo 9	Ast 3	Tot 12	TFL/Yds 	FF 	FR-Yd 	Intc 3	BrUp 1	Blkd 	Sack/Yds 	Qн
5 Patterson,Dalto				TFL/Yds 1.5/2	FF 	FR-Yd 			Blkd 	Sack/Yds 	
5 Patterson,Dalto 7 Lo,Zach	9		 12	•	FF 	FR-Yd 	13	1	Blkd 	Sack/Yds 	·
5 Patterson,Dalto 7 Lo,Zach 2 Hollis,Steven	 9 5	 3 3	 12 8	1.5/2	FF 1	FR-Yd 	13	 1 •	Blkd 	Sack/Yds 	· 2
5 Patterson,Dalto 7 Lo,Zach 2 Hollis,Steven 24 Wood,Kyle	9 5 4	 3 3 4	12 8 8	1.5/2		FR-Yd 	13	 1 •	Blkd 	Sack/Yds 	2
5 Patterson,Dalto 7 Lo,Zach 2 Hollis,Steven 24 Wood,Kyle 9 Mehlhoff,Tallon	9 5 4 4	 3 3 4 2	12 8 8 6	1.5/2 2.0/4	1	FR-Yd	13	 1 •	Blkd 	Sack/Yds 	2 1
5 Patterson,Dalto 7 Lo,Zach 2 Hollis,Steven 24 Wood,Kyle 9 Mehlhoff,Tallon 52 Gaines,Connor	9 5 4 4 3	 3 3 4 2 2	12 8 8 6 5	1.5/2 2.0/4 1.0/10	 1	FR-Yd	13	 1 •	· · · ·	Sack/Yds 	2 1 2
5 Patterson,Dalto 7 Lo,Zach 2 Hollis,Steven 24 Wood,Kyle 9 Mehlhoff,Tallon 52 Gaines,Connor 70 Dunn,Ben	9 5 4 4 3 3	 3 3 4 2 2	12 8 8 6 5 4	1.5/2 2.0/4 1.0/10 1.5/3	 1	FR-Yd	13	 1 •	· · · ·	Sack/Yds 	2 1 2
5 Patterson,Dalto 7 Lo,Zach 2 Hollis,Steven 24 Wood,Kyle 9 Mehlhoff,Tallon 52 Gaines,Connor 70 Dunn,Ben 19 Watson,Daniel	9 5 4 4 3 3 3	3 3 4 2 2 1	12 8 8 6 5 4 3	1.5/2 2.0/4 1.0/10 1.5/3	 1	FR-Yd	13	 1 •	· · · ·	Sack/Yds 	2 1 2
 5 Patterson, Dalto 7 Lo, Zach 2 Hollis, Steven 24 Wood, Kyle 9 Mehlhoff, Tallon 52 Gaines, Connor 70 Dunn, Ben 19 Watson, Daniel 21 Putnam, Ian 	9 5 4 4 3 3 3 2	3 3 4 2 2 1	12 8 6 5 4 3 3	1.5/2 .0/4 1.0/10 1.5/3 1.0/3	 1	 - - - - - - - - - - -	13	 1 •	· · · ·		2 1 2 2
5 Patterson,Dalto 7 Lo,Zach 2 Hollis,Steven 24 Wood,Kyle 9 Mehlhoff,Tallon 52 Gaines,Connor 70 Dunn,Ben 19 Watson,Daniel 21 Putnam,Ian 10 Mitchell,Cale	9 5 4 3 3 3 2 2	3 3 4 2 2 1	12 8 8 6 5 4 3 3 2	1.5/2 .0/4 1.0/10 1.5/3 1.0/3	 1	 - - - - - - - - - - -	13	1 1	· · · ·		2 1 2 2
5 Patterson,Dalto 7 Lo,Zach 2 Hollis,Steven 24 Wood,Kyle 9 Mehlhoff,Tallon 52 Gaines,Connor 70 Dunn,Ben 19 Watson,Daniel 21 Putnam,Ian 10 Mitchell,Cale 20 Lester,Mitchell	9 5 4 3 3 3 2 2 2 2	3 3 4 2 2 1	12 8 6 5 4 3 2 2	1.5/2 .0/4 1.0/10 1.5/3 1.0/3	 1	 - - - - - - - - - - -	13	1 1	· · · ·		2 1 2 2 2
5 Patterson,Dalto 7 Lo,Zach 2 Hollis,Steven 24 Wood,Kyle 9 Mehlhoff,Tallon 52 Gaines,Connor 70 Dunn,Ben 19 Watson,Daniel 21 Putnam,Ian 10 Mitchell,Cale 20 Lester,Mitchell 17 Erhard,Zack	9 5 4 3 3 2 2 2 2 1	3 3 4 2 2 1	12 8 8 6 5 4 3 2 2 1	1.5/2 .0/4 1.0/10 1.5/3 1.0/3	 1	 - - - - - - - - - - -	13	1 1	· · · ·		2 1 2 2 2
5 Patterson,Dalto 7 Lo,Zach 2 Hollis,Steven 24 Wood,Kyle 9 Mehlhoff,Tallon 52 Gaines,Connor 70 Dunn,Ben 19 Watson,Daniel 21 Putnam,Ian 10 Mitchell,Cale 20 Lester,Mitchell 17 Erhard,Zack 12 Remus,Stefan	9 5 4 3 3 3 2 2 2 2 1 1	3 3 4 2 2 1 1	12 8 8 6 5 4 3 3 2 2 1 1	1.5/2 2.0/4 1.0/10 1.5/3 1.0/3 2.0/13	 1	 - - - - - - - - - - -	13	1 1	· · · ·		2 1 2 2 2
5 Patterson, Dalto 7 Lo, Zach 2 Hollis, Steven 24 Wood, Kyle 9 Mehlhoff, Tallon 52 Gaines, Connor 70 Dunn, Ben 19 Watson, Daniel 21 Putnam, Ian 10 Mitchell, Cale 20 Lester, Mitchell 17 Erhard, Zack 12 Remus, Stefan 75 Bates, Bradley	9 5 4 3 3 3 2 2 2 2 1 1	3 3 4 2 2 1 1	12 8 8 6 5 4 3 3 2 2 1 1 1	1.5/2 2.0/4 1.0/10 1.5/3 1.0/3 2.0/13	 1	 - - - - - - - - - - -	13	1 1	· · · ·		2 1 2 2 2
5 Patterson, Dalto 7 Lo, Zach 2 Hollis, Steven 24 Wood, Kyle 9 Mehlhoff, Tallon 52 Gaines, Connor 70 Dunn, Ben 19 Watson, Daniel 21 Putnam, Ian 10 Mitchell, Cale 20 Lester, Mitchell 17 Erhard, Zack 12 Remus, Stefan 75 Bates, Bradley	9 5 4 3 3 3 2 2 2 2 1 1	3 3 4 2 2 1 1	12 8 8 6 5 4 3 2 2 1 1 1 1	1.5/2 2.0/4 1.0/10 1.5/3 1.0/3 2.0/13	 1	 - - - - - - - - - - -	13	1 1	· · · ·		2 1 2 2 2
5 Patterson, Dalto 7 Lo, Zach 2 Hollis, Steven 24 Wood, Kyle 9 Mehlhoff, Tallon 52 Gaines, Connor 70 Dunn, Ben 19 Watson, Daniel 21 Putnam, Ian 10 Mitchell, Cale 20 Lester, Mitchell 17 Erhard, Zack 12 Remus, Stefan 75 Bates, Bradley 50 Truszkowski, Jus	9 5 4 3 3 3 2 2 2 2 1 1	3 3 4 2 2 1 1 1 1	12 8 8 6 5 4 3 2 2 1 1 1 1 1	1.5/2 2.0/4 1.0/10 1.5/3 1.0/3 2.0/13	 1	 - - - - - - - - - - -	13	1 1	· · · ·		2 1 2 2 2

Participation Report

Participation Report (Final) Dresden HS vs Friendship Christian (Dec 03, 2011 at Cookeville, Tenn.)

Dresden HS: 4-Jolley,Dillon, 6-Willingham,Cody, 10-VanDyke,Eric, 11-Swafford,Colter, 14-Hatchel,Gatlin, 16-Moran,Davis, 20-Caldwell,Joey, 22-Thomas,Logan, 23-Kanehl,Colin, 26-Ellis,Sam, 34-Raymer,Devan, 40-Ellison,Alex, 56-Ellis,DJ, 86-McPeak,Tyler.

Friendship Christian: 2-Hollis, Steven, 5-Patterson, Dalto, 7-Lo, Zach, 8-Taylor, Austin, 9-Mehlhoff, Tallon, 10-Mitchell, Cale,

11-Swindoll,Brenna, 12-Remus,Stefan, 17-Erhard,Zack, 18-Johnson,Aaron, 19-Watson,Daniel, 20-Lester,Mitchell, 21-Putnam,Ian,

22-Neal,Adam, 24-Wood,Kyle, 26-Reeves,Dekolas, 50-Truszkowski,Jus, 52-Gaines,Connor, 64-Eatherly,Elijah, 70-Dunn,Ben,

75-Bates, Bradley, 80-Anderson, Hunter.

Box Score

Box Score (Final) Dresden HS vs Friendship Christian (Dec 03, 2011 at Cookeville, Tenn.)

Score by Quarters 1 2 3 4 Score

Dresden HS	0	0	0	0	- 0	Record: (12-3)
Friendship Christian	13	0	0	21	- 34	Record: (12-3)

Scoring Summary:

	DRE	FCS
FIRST DOWNS	11	12
RUSHES-YARDS (NET)	32-108	48-170
PASSING YDS (NET)	108	0
Passes Att-Comp-Int	25-13-2	2-0-1
TOTAL OFFENSE PLAYS-YARDS	57-216	50-170
Fumble Returns-Yards	0-0	0-0
Punt Returns-Yards	2-13	2-8
Kickoff Returns-Yards	3-35	1-17
Interception Returns-Yards	1-3	22
Punts (Number-Avg)	5-21.6	5-27.2
Fumbles-Lost	3-1	1-0
Penalties-Yards	11-101	3-20
Possession Time	25:03	22 : 57
Third-Down Conversions	3 of 14	3 of 11
Fourth-Down Conversions	0 of 2	1 of 2
Red-Zone Scores-Chances	0-1	5-5
Sacks By: Number-Yards	0-0	1-7

RUSHING: Dresden HS-Hatchel,Gatlin 16-51; Raymer,Devan 6-47; VanDyke,Eric 5-21; Swafford,Colter 1-6; TEAM 1-minus 6; Kanehl,Colin 3-minus 11. Friendship Christian-Reeves,Dekolas 24-98; Wood,Kyle 11-35; Mehlhoff,Tallon 8-30; Taylor,Austin 1-9; Swindoll,Brenna 2-2; TEAM 2-minus 4.

PASSING: Dresden HS-Hatchel,Gatlin 13-23-1-108; Swafford,Colter 0-1-0-0; Moran,Davis 0-1-1-0. Friendship Christian-Swindoll,Brenna 0-2-1-0.

RECEIVING: Dresden HS-Kanehl,Colin 6-40; McPeak,Tyler 2-21; Swafford,Colter 2-7; Raymer,Devan 1-27; VanDyke,Eric 1-11; Ellis,Sam 1-2. Friendship Christian-.

INTERCEPTIONS: Dresden HS-VanDyke,Eric 1-3. Friendship Christian-Hollis,Steven 1-1; Patterson,Dalto 1-minus 3.

FUMBLES: Dresden HS-Hatchel,Gatlin 2-1; VanDyke,Eric 1-0. Friendship Christian-Wood,Kyle 1-0.

Stadium: Tucker StadiumAttendance: 0Kickoff time: NoonEnd of Game: 2:27 pmTotal elapsed time: 2:27

Officials: Referee: David White; Umpire: L. Huddleston; Linesman: Billy Pitmon; Line judge: Bradley Houser; Back judge: Greg Morgan; Field judge: ECO Sid Doty; Scorer: Janet Layman; Temperature: 60 Wind: S at 11 Weather: Sunny & Beautiful

Offensive MVP: Dekloas Reeves, Friendship Defensive MVP: Dalton Patterson, Friendship Dresden HS vs Friendship Christian (Dec 03, 2011 at Cookeville, Tenn.)

SACKS (UA-A): Dresden HS-None. Friendship Christian-Putnam, Ian 1-0.

TACKLES (UA-A): Dresden HS-VanDyke,Eric 5-3; McPeak,Tyler 4-3; Hatchel,Gatlin 5-1; Thomas,Logan 5-1; Ellison,Alex 4-0; Caldwell,Joey 2-2; Swafford,Colter 3-0; Jolley,Dillon 3-0; Ellis,DJ 2-1; Raymer,Devan 1-1;

Kanehl,Colin 1-0; Willingham,Cody 1-0. Friendship Christian-Patterson,Dalto 9-3; Lo,Zach 5-3; Hollis,Steven 4-4; Wood,Kyle 4-2; Mehlhoff,Tallon 3-2; Gaines,Connor 3-1; Dunn,Ben 3-0; Watson,Daniel 2-1; Mitchell,Cale 2-0; Putnam,Ian 2-0; Lester,Mitchell 1-0; Remus,Stefan 1-0; Erhard,Zack 1-0;

Truszkowski, Jus 0-1; Bates, Bradley 0-1; Eatherly, Elijah 0-1; Reeves, Dekolas 0-1.

Player participation:

Dresden HS: 4-Jolley,Dillon, 6-Willingham,Cody, 10-VanDyke,Eric, 11-Swafford,Colter, 14-Hatchel,Gatlin, 16-Moran,Davis, 20-Caldwell,Joey, 22-Thomas,Logan, 23-Kanehl,Colin, 26-Ellis,Sam, 34-Raymer,Devan, 40-Ellison,Alex, 56-Ellis,DJ, 86-McPeak,Tyler.

Friendship Christian: 2-Hollis,Steven, 5-Patterson,Dalto, 7-Lo,Zach, 8-Taylor,Austin, 9-Mehlhoff,Tallon, 10-Mitchell,Cale, 11-Swindoll,Brenna, 12-Remus,Stefan, 17-Erhard,Zack, 18-Johnson,Aaron, 19-Watson,Daniel, 20-Lester,Mitchell, 21-Putnam,Ian, 22-Neal,Adam, 24-Wood,Kyle, 26-Reeves,Dekolas, 50-Truszkowski,Jus, 52-Gaines,Connor, 64-Eatherly,Elijah, 70-Dunn,Ben, 75-Bates,Bradley, 80-Anderson,Hunter.

Play-by-Play Summary (1st Quarter)

```
D 1-10 D40
              Change of possession, FCS ball on FCS40, 1st and 10.
                  Remus, Stefan kickoff 46 yards to the DRE14, Thomas, Logan return 18 yards
                  to the DRE32 (Lo,Zach).
 D 1-10 D32
             DRESDEN HS drive start at 12:00.
 D 1-10 D32 Hatchel, Gatlin rush for 1 yard to the DRE33 (Wood, Kyle).
 D 2-9 D33 VanDyke, Eric rush for no gain to the DRE33 (Wood, Kyle).
 D 3-9 D33 Hatchel, Gatlin pass incomplete to Kanehl, Colin, QB hurry by Lester, Mitchell.
 D 4-9 D33 Kanehl, Colin punt 24 yards to the FCS43, fair catch by Patterson, Dalto.
 ----- 3 plays, 1 yards, TOP 01:34 ------
                 FRIENDSHIP CHRISTIAN drive start at 10:26.
     F 1-10 F43
     F 1-10 F43
                 Reeves, Dekolas rush for 5 yards to the FCS48 (McPeak, Tyler).
                 Mehlhoff,Tallon rush for 6 yards to the DRE46, 1ST DOWN FCS
     F 2-5 F48
                 (Hatchel,Gatlin).
     F 1-10 D46
                 Reeves, Dekolas rush for 9 yards to the DRE37 (Hatchel, Gatlin).
     F 2-1 D37
                 Reeves, Dekolas rush for 2 yards to the DRE35, 1ST DOWN FCS
                  (VanDyke, Eric; McPeak, Tyler).
     F 1-10 D35
                 Wood, Kyle rush for 4 yards to the DRE31 (Ellis, DJ).
                 Wood,Kyle rush for 3 yards to the DRE28 (Caldwell,Joey;Ellis,DJ).
     F 2-6 D31
     F 3-3 D28
                 Reeves, Dekolas rush for 3 yards to the DRE25, 1ST DOWN FCS
                 (VanDyke,Eric), PENALTY DRE face mask 13 yards to the DRE12, 1ST DOWN
                 FCS.
     F 1-10 D12
                 1st and 10.
     F 1-10 D12
                 Reeves, Dekolas rush for 12 yards to the DREO, 1ST DOWN FCS,
                 TOUCHDOWN, clock 07:25.
                 Anderson, Hunter kick attempt good.
                            ------
                            DRESDEN HS 0, FRIENDSHIP CHRISTIAN 7
                            ----- 8 plays, 57 yards, TOP 03:01 ------
                  Remus, Stefan kickoff 60 yards to the DREO, touchback.
 D 1-10 D20
            DRESDEN HS drive start at 07:25.
 D 1-10 D20 Hatchel, Gatlin rush for 6 yards to the DRE26 (Lo, Zach).
 D 2-4 D26 Hatchel, Gatlin pass complete to Swafford, Colter for loss of 3 yards to the
             DRE23 (Wood,Kyle), QB hurry by Mehlhoff,Tallon.
 D 3-7 D23 Hatchel, Gatlin pass complete to Kanehl, Colin for loss of 1 yard to the DRE22
             (Lo,Zach;Gaines,Connor).
 D 4-8 D22 Kanehl, Colin punt 11 yards to the DRE33, out-of-bounds.
----- 3 plays, 2 yards, TOP 01:55 ------
     F 1-10 D33
                 FRIENDSHIP CHRISTIAN drive start at 05:30.
     F 1-10 D33
                 Reeves, Dekolas rush for loss of 1 yard to the DRE34
                 (VanDyke, Eric; Raymer, Devan).
     F 2-11 D34 Mehlhoff, Tallon rush for loss of 3 yards to the DRE37 (Ellis, DJ).
     F 3-14 D37
                Swindoll, Brenna rush for 3 yards to the DRE34 (McPeak, Tyler), PENALTY
                 FCS holding declined.
    F 4-11 D34
                Mitchell, Cale punt 24 yards to the DRE10, out-of-bounds.
------ 3 plays, minus 1 yards, TOP 01:50 -------
            DRESDEN HS drive start at 03:40.
 D 1-10 D10
 D 1-10 D10 Kanehl, Colin rush for loss of 1 yard to the DRE9 (Remus, Stefan).
 D 2-11 D09 Hatchel, Gatlin rush for 6 yards to the DRE15 (Patterson, Dalto).
 D 3-5 D15 Hatchel, Gatlin pass incomplete to McPeak, Tyler (Patterson, Dalto), QB hurry
             by Putnam, Ian.
 D 4-5 D15 Hatchel, Gatlin punt 4 yards to the DRE19, Remus, Stefan return 1 yards to the
             DRE18 (blocked by Gaines, Connor).
----- 3 plays, 5 yards, TOP 01:28 ------
     F 1-10 D18
                 FRIENDSHIP CHRISTIAN drive start at 02:12.
     F 1-10 D18
                 Mehlhoff, Tallon rush for 18 yards to the DREO, 1ST DOWN FCS,
                 TOUCHDOWN, clock 02:05.
```

DRESDEN HS 0, FRIENDSHIP CHRISTIAN 13

----- 1 plays, 18 yards, TOP 00:07 -----

Remus, Stefan kickoff 56 yards to the DRE4, Hatchel, Gatlin return 3 yards to the DRE7 (Patterson, Dalto). DRESDEN HS drive start at 02:05. D 1-10 D07 D 1-10 D07 Hatchel,Gatlin rush for 33 yards to the DRE40, **1ST DOWN DRE** (Hollis, Steven). D 1-10 D40 Raymer, Devan rush for 5 yards to the DRE45 (Patterson, Dalto). D 2-5 D45 Hatchel, Gatlin rush for no gain to the DRE45 (Gaines, Connor). D 3-5 D45 Hatchel, Gatlin rush for no gain to the DRE45 (Dunn, Ben). D 4-5 D45 Timeout Friendship Christian, clock 00:17. D 4-5 D45 Kanehl,Colin punt 26 yards to the FCS29, downed. ----- 4 plays, 38 yards, TOP 01:59 -----F 1-10 F29 FRIENDSHIP CHRISTIAN drive start at 00:06. F 1-10 F29 Reeves, Dekolas rush for 1 yard to the FCS30 (Thomas, Logan). ======END OF 1st QUARTER=======

DRESDEN HS 0, FRIENDSHIP CHRISTIAN 13

Play-by-Play Summary (2nd quarter) Start of 2nd quarter, clock 12:00. F 2-9 F30 F 2-9 F30 Mehlhoff, Tallon rush for 9 yards to the FCS39, 1ST DOWN FCS (McPeak, Tyler). F 1-10 F39 Reeves, Dekolas rush for 1 yard to the FCS40 (Ellison, Alex). F 2-9 F40 Mehlhoff, Tallon rush for 1 yard to the FCS41 (Thomas, Logan). F 3-8 F41 Wood, Kyle rush for 7 yards to the FCS48 (McPeak, Tyler; Hatchel, Gatlin). F 4-1 F48 Timeout Friendship Christian, clock 09:38. F 4-1 F48 PENALTY FCS false start 5 yards to the FCS43. F 4-6 F43 Mitchell, Cale punt 35 yards to the DRE22, Raymer, Devan return 6 yards to the DRE28 (Reeves, Dekolas; Hollis, Steven). ----- 5 plays, 14 yards, TOP 02:40 -----DRESDEN HS drive start at 09:26. D 1-10 D28 D 1-10 D28 Hatchel, Gatlin pass complete to VanDyke, Eric for 11 yards to the DRE39, 1ST DOWN DRE (Mehlhoff, Tallon), QB hurry by Wood, Kyle. D 1-10 D39 Hatchel,Gatlin rush for loss of 2 yards to the DRE37, fumble by Hatchel,Gatlin recovered by DRE Swafford, Colter at DRE39, Swafford, Colter for 6 yards to the DRE45 (Mitchell, Cale). D 2-4 D45 VanDyke, Eric rush for 20 yards to the FCS35, 1ST DOWN DRE (Mehlhoff,Tallon;Hollis,Steven). D 1-10 F35 Hatchel, Gatlin rush for 3 yards to the FCS32 (Lo, Zach; Wood, Kyle). D 2-7 F32 Hatchel, Gatlin pass complete to Kanehl, Colin for 6 yards to the FCS26, out-of-bounds (Hollis,Steven;Patterson,Dalto). Hatchel,Gatlin rush for 2 yards to the FCS24, ${\tt 1ST}$ DOWN DRE D 3-1 F26 (Dunn,Ben). D 1-10 F24 Hatchel, Gatlin rush for 4 yards to the FCS20(Patterson, Dalto; Mehlhoff, Tallon). D 2-6 F20 TEAM rush for loss of 6 yards to the FCS26 (Putnam, Ian). D 3-12 F26 Hatchel, Gatlin pass intercepted by Patterson, Dalto at the FCS13, Patterson, Dalto return -3 yards to the FCS10 (Willingham, Cody), QB hurry by Lo.Zach. ----- 9 plays, 46 yards, TOP 03:43 ------F 1-10 F10 FRIENDSHIP CHRISTIAN drive start at 05:43. F 1-10 F10 PENALTY FCS false start 5 yards to the FCS5. Reeves, Dekolas rush for 3 yards to the FCS8 (Hatchel, Gatlin). F 1-15 F05 F 2-12 F08 Reeves, Dekolas rush for 4 yards to the FCS12 (Hatchel, Gatlin). F 3-8 F12 PENALTY DRE Encroachment 5 yards to the FCS17. F 3-3 F17 Wood, Kyle rush for 3 yards to the FCS20, 1ST DOWN FCS (VanDyke,Eric). F 1-10 F20 Wood, Kyle rush for 2 yards to the FCS22 (VanDyke, Eric). F 2-8 F22 Mehlhoff, Tallon rush for loss of 2 yards to the FCS20 (Thomas, Logan), PENALTY FCS holding 10 yards to the FCS10. F 2-20 F10 2nd and 20. F 2-20 F10 Reeves, Dekolas rush for 1 yard to the FCS11 (Thomas, Logan). F 3-19 F11 Timeout Dresden HS, clock 02:44. F 3-19 F11 Reeves, Dekolas rush for 5 yards to the FCS16 (Hatchel, Gatlin). F 4-14 F16 Timeout Dresden HS, clock 02:31. F 4-14 F16 Mitchell, Cale punt 37 yards to the DRE47, Raymer, Devan return 7 yards to the FCS46 (Hollis, Steven). ----- 7 plays, 6 yards, TOP 03:22 -------D 1-10 F46 DRESDEN HS drive start at 02:21. D 1-10 F46 Hatchel, Gatlin sacked for loss of 7 yards to the DRE47 (Putnam, Ian). D 2-17 D47 PENALTY DRE false start 5 yards to the DRE42. D 2-22 D42 Hatchel, Gatlin pass complete to Raymer, Devan for 27 yards to the FCS31, **1ST DOWN DRE** (Lo,Zach). D 1-10 F31 Hatchel, Gatlin pass incomplete to Swafford, Colter (Mitchell, Cale). D 2-10 F31 Hatchel, Gatlin pass incomplete to Kanehl, Colin, QB hurry by Gaines, Connor. D 3-10 F31 Timeout Dresden HS, clock 00:56. D 3-10 F31 Moran, Davis pass intercepted by Hollis, Steven at the FCS21, Hollis, Steven return 1 yards to the FCS22. ----- 5 plays, 15 yards, TOP 01:32 ------FRIENDSHIP CHRISTIAN drive start at 00:49. F 1-10 F22 F 1-10 F22 TEAM rush for loss of 2 yards to the FCS20. TEAM rush for loss of 2 yards to the FCS18. F 2-12 F20 End of half, clock 00:00. F 3-14 F18 ======END OF 2nd QUARTER======= DRESDEN HS 0, FRIENDSHIP CHRISTIAN 13

Play-by-Play Summary (3rd quarter)

F 3-14 F18 Start of 3rd quarter, clock 12:00. F 3-14 F18 Change of possession, DRE ball on DRE40, 1st and 10. ----- 2 plays, minus 4 yards, TOP 00:49 ------D 1-10 D40 DRESDEN HS drive start at 12:00. Hatchel, Gatlin kickoff 37 yards to the FCS23, Mitchell, Cale return 17 yards to the FCS40 (Kanehl, Colin). F 1-10 F40 FRIENDSHIP CHRISTIAN drive start at 12:00. F 1-10 F40 Reeves, Dekolas rush for 21 yards to the DRE39, 1ST DOWN FCS (Swafford,Colter). F 1-10 D39 Reeves, Dekolas rush for 3 yards to the DRE36 (Jolley, Dillon). Reeves, Dekolas rush for 2 yards to the DRE34 (Caldwell, Joey). F 2-7 D36 F 3-5 D34 Reeves, Dekolas rush for loss of 1 yard to the DRE35 (Raymer, Devan). F 4-6 D35 Mitchell, Cale punt 20 yards to the DRE15, out-of-bounds. ----- 4 plays, 25 yards, TOP 02:43 ------D 1-10 D15 DRESDEN HS drive start at 09:17. D 1-10 D15 Hatchel, Gatlin rush for 4 yards to the DRE19 (Mitchell, Cale). D 2-6 D19 PENALTY DRE false start 5 yards to the DRE14. D 2-11 D14 VanDyke, Eric rush for 2 yards to the DRE16 (Gaines, Connor). D 3-9 D16 Hatchel, Gatlin pass complete to McPeak, Tyler for 14 yards to the DRE30, 1ST DOWN DRE (Patterson, Dalto), QB hurry by Mehlhoff, Tallon. D 1-10 D30 Hatchel, Gatlin pass complete to Kanehl, Colin for 8 yards to the DRE38(Hollis, Steven). D 2-2 D38 VanDyke, Eric rush for loss of 1 yard to the DRE37, fumble forced by Wood,Kyle, fumble by VanDyke,Eric recovered by DRE McPeak,Tyler at DRE37. D 3-3 D37 PENALTY DRE false start 5 yards to the DRE32. D 3-8 D32 Hatchel, Gatlin pass complete to Kanehl, Colin for 7 yards to the DRE39, out-of-bounds (Hollis, Steven). Timeout Dresden HS, clock 05:57. D 4-1 D39 D 4-1 D39 Hatchel, Gatlin rush for loss of 1 yard to the DRE38 (Lo, Zach). ----- 7 plays, 23 yards, TOP 03:25 ------F 1-10 D38 FRIENDSHIP CHRISTIAN drive start at 05:52. F 1-10 D38 Mehlhoff, Tallon rush for 4 yards to the DRE34 (McPeak, Tyler). F 2-6 D34 Wood, Kyle rush for loss of 3 yards to the DRE37 (VanDyke, Eric). F 3-9 D37 Swindoll, Brenna pass intercepted by VanDyke, Eric at the DRE19, VanDyke, Eric return 3 yards to the DRE22 (Patterson, Dalto), QB hurry by McPeak, Tyler. ----- 3 plays, 1 yards, TOP 01:30 ------DRESDEN HS drive start at 04:22. D 1-10 D22 D 1-10 D22 Hatchel, Gatlin pass incomplete to Kanehl, Colin (Hollis, Steven), QB hurry by Wood, Kyle, PENALTY DRE holding 15 yards to the DRE7, NO PLAY. D 1-25 D07 Hatchel, Gatlin pass complete to Kanehl, Colin for 5 yards to the DRE12(Patterson, Dalto). D 2-20 D12 Hatchel, Gatlin pass incomplete to Thomas, Logan, QB hurry by Putnam, Ian. D 3-20 D12 Hatchel, Gatlin rush for 6 yards to the DRE18, out-of-bounds (Mehlhoff, Tallon). D 4-14 D18 Kanehl, Colin punt 31 yards to the DRE49, out-of-bounds. ----- 3 plays, minus 4 yards, TOP 01:09 ------FRIENDSHIP CHRISTIAN drive start at 03:13. F 1-10 D49 F 1-10 D49 Reeves, Dekolas rush for 4 yards to the DRE45 (Ellison, Alex). F 2-6 D45 Reeves, Dekolas rush for 1 yard to the DRE44 (Ellison, Alex). F 3-5 D44 Swindoll, Brenna rush for loss of 1 yard to the DRE45 (Thomas, Logan). Mitchell, Cale punt 20 yards to the DRE25, out-of-bounds. F 4-6 D45 ----- 3 plays, 4 yards, TOP 01:47 ------D 1-10 D25 DRESDEN HS drive start at 01:26. D 1-10 D25 Swafford,Colter rush for no gain to the DRE25 (Patterson,Dalto). D 2-10 D25 Hatchel, Gatlin pass incomplete to Kanehl, Colin. D 3-10 D25 Hatchel, Gatlin pass complete to Kanehl, Colin for 15 yards to the DRE40, **1ST DOWN DRE** (Hollis, Steven; Wood, Kyle). D 1-10 D40 Hatchel, Gatlin rush for loss of 3 yards to the DRE37, fumble forced by Gaines, Connor, fumble by Hatchel, Gatlin recovered by FCS Putnam, Ian at DRE37. ----- 4 plays, 12 yards, TOP 01:11 ------F 1-10 D37 FRIENDSHIP CHRISTIAN drive start at 00:15. Wood, Kyle rush for 5 yards to the DRE32 (Jolley, Dillon). F 1-10 D37 ======END OF 3rd QUARTER======= DRESDEN HS 0, FRIENDSHIP CHRISTIAN 13 ------

Play-by-Play Summary (4th quarter)

F 2-5 D32 Start of 4th quarter, clock 12:00. F 2-5 D32 Mehlhoff,Tallon rush for loss of 3 yards to the DRE35 (VanDyke,Eric;Thomas,Logan). F 3-8 D35 Reeves,Dekolas rush for 3 yards to the DRE32 (Ellison,Alex). F 4-5 D32 Swindoll,Brenna pass incomplete to Wood,Kyle (Thomas,Logan), QB hurry by Ellison,Alex.
 D 1-10 D32 DRESDEN HS drive start at 10:35. D 1-10 D32 Kanehl,Colin rush for no gain to the DRE32 (Lo,Zach). D 2-10 D32 Hatchel,Gatlin pass complete to Kanehl,Colin for 10 yards to the DRE42 (Hollis,Steven;Mitchell,Cale), PENALTY DRE holding 13 yards to the DRE19, NO PLAY.
D 2-23 D19 Swafford,Colter pass incomplete to Kanehl,Colin (Hollis,Steven), QB hurry by Lester,Mitchell.
D 3-23 D19 Hatchel,Gatlin pass incomplete to Kanehl,Colin, QB hurry by Lester,Mitchell, PENALTY DRE illegal block declined.
D 4-23 D19 Kanehl,Colin rush for loss of 10 yards to the DRE9 (Mehlhoff,Tallon).
F 1-G D09 FRIENDSHIP CHRISTIAN drive start at 09:22. F 1-G D09 Wood,Kyle rush for 9 yards to the DRE0, TOUCHDOWN, clock 09:16. Anderson,Hunter kick attempt good.
DRESDEN HS 0, FRIENDSHIP CHRISTIAN 20
1 plays, 9 yards, TOP 00:06
<pre>Remus,Stefan kickoff 56 yards to the DRE4, Hatchel,Gatlin return 14 yards to the DRE18 (Patterson,Dalto).</pre> D 1-10 D18 DRESDEN HS drive start at 09:16. D 1-10 D18 Hatchel,Gatlin pass incomplete to Swafford,Colter, QB hurry by Lo,Zach. D 2-10 D18 Hatchel,Gatlin pass complete to Swafford,Colter for 10 yards to the DRE28, IST DOWN DRE, QB hurry by Gaines,Connor. D 1-10 D28 Hatchel,Gatlin pass incomplete to Kanehl,Colin, PENALTY DRE pass interference 14 yards to the DRE14, NO PLAY. D 2-24 D14 Hatchel,Gatlin pass incomplete to Kanehl,Colin. D 3-22 D16 Hatchel,Gatlin pass incomplete to Kanehl,Colin. D 4-22 D16 PENALTY DRE IS 5 yards to the DRE11. D 4-27 D11 Kanehl,Colin punt BLOCKED, recovered by FCS TEAM at DRE4 (blocked by Johnson,Aaron), out-of-bounds
1 plays, 4 yards, TOP 00:06
<pre>Remus,Stefan kickoff 59 yards to the DRE1, out-of-bounds, DRE ball on DRE35. D 1-10 D35 DRESDEN HS drive start at 07:41. D 1-10 D35 VanDyke,Eric rush for no gain to the DRE35 (Lester,Mitchell). D 2-10 D35 Hatchel,Gatlin rush for loss of 3 yards to the DRE32 (Dunn,Ben). D 3-13 D32 Hatchel,Gatlin pass complete to McPeak,Tyler for 7 yards to the DRE39 (Patterson,Dalto). D 4-6 D39 Kanehl,Colin punt 12 yards to the FCS49, downed. </pre>

	1-10 2-9		Reeves,Dekolas rush for 1 yard to the 50 yardline (Jolley,Dillon). Reeves,Dekolas rush for loss of 2 yards to the FCS48
			-
	2 1 1	T 40	(Caldwell, Joey; McPeak, Tyler).
F	3-11	F48	Reeves, Dekolas rush for 20 yards to the DRE32, 1ST DOWN FCS (Swafford, Colter).
F	1-10	D32	Wood, Kyle rush for 4 yards to the DRE28 (VanDyke, Eric), PENALTY DRE face mask 14 yards to the DRE14, 1ST DOWN FCS .
	1-10		1st and 10.
	1-10		Reeves, Dekolas rush for 1 yard to the DRE13.
	2-9		Reeves, Dekolas rush for no gain to the DRE13 (Caldwell, Joey), PENALTY DRE personal foul 7 yards to the DRE6.
	2-2		3rd and 2.
F.	3-2	D06	Wood,Kyle rush for loss of 4 yards to the DRE10, fumble by Wood,Kyle recovered by FCS Wood,Kyle at DRE10, Wood,Kyle for 1 yard to the DRE9 (Swafford,Colter).
ਸ	4-5	D09	Taylor, Austin rush for 9 yards to the DRE0, 1ST DOWN FCS ,
-	1 5	200	TOUCHDOWN, clock 02:16.
			Anderson,Hunter kick attempt good.
			DRESDEN HS 0, FRIENDSHIP CHRISTIAN 34
		8 F	plays, 51 yards, TOP 03:16
			Remus, Stefan kickoff 60 yards to the DRE0, touchback.
D 1-10	D20	DRES	SDEN HS drive start at 02:16.
D 1-10			eout Friendship Christian, clock 02:16.
D 1-10		-	mer, Devan rush for 4 yards to the DRE24 (Watson, Daniel).
D 2-6	D24	-	mer, Devan rush for 6 yards to the DRE30, 1ST DOWN DRE
D 1-1(חכת ו		tson,Daniel;Bates,Bradley). mer,Devan rush for 20 yards to the 50 yardline, 1ST DOWN DRE
D 1-10	050	-	nard,Zack).
D 1-10) D50		mer,Devan rush for 7 yards to the FCS43 (Watson,Daniel).
D 2-3		-	mer, Devan rush for 5 yards to the FCS38, 1ST DOWN DRE
			therly,Elijah;Truszkowski,Jus).
D 1-10			of game, clock 00:00.
		5 F	plays, 42 yards, TOP 02:16
			======================================

DRESDEN HS 0, FRIENDSHIP CHRISTIAN 34

Play Breakdown Summary

Dresden HS vs	Frie		-	lown Summary (Final) ian (Dec 03, 2011 at Cookeville, Tenn.)
Dresden HS				Friendship Christian
Down	RUN	PASS	Total	Down RUN PASS Total
OVERALL	31	26	57	OVERALL
1ST DOWN	16	б	22	1ST DOWN 21 0 21
2ND DOWN-SHORT	2	0	2	2ND DOWN-SHORT 1 0 1
2ND DOWN-MIDDLE	4	1	5	2ND DOWN-MIDDLE 5 0 5
2ND DOWN-LONG	4	8	12	2ND DOWN-LONG 10 0 10
3RD DOWN-SHORT	1	0	1	3RD DOWN-SHORT 1 0 1
3RD DOWN-MIDDLE	1	1	2	3RD DOWN-MIDDLE 4 0 4
3RD DOWN-LONG	1	10	11	3RD DOWN-LONG 5 1 6
4TH DOWN	2	0	2	4TH DOWN 1 1 2
Dresden HS				Friendship Christian
Formation R	UN PA	ASS T	otal	Formation RUN PASS Total
	31	26	57	

Play Breakdown

Play Breakdown (Final) Dresden HS vs Friendship Christian (Dec 03, 2011 at Cookeville, Tenn.)

Dresden HS (Sorted by Play type)

1ST DOWN RUN (16 RUN, 6 PASS) 1-10 D35 #10 0 1-10 D25 #11 0 1-10 F35 #14 3 1-10 D15 #14 4 1-10 F24 #14 4 1-10 D39 #14 -2 1-10 D40 #14 -3 1-10 D52 #14 4 1-10 D40 #14 -3 1-10 D52 #14 1 1-10 D40 #14 -3 1-10 D52 #14 1 1-10 D40 #14 -3 1-10 D52 #14 1 1-10 D50 #14 6 1-10 D20 #14 6 1-10 D20 #14 6 1-10 D20 #34 4 1-10 D32 #23 0 1-10 D30 #34 20 1-10 D50 #34 7 1-10 D40 #34 5	<pre>IST DOWN PASS 1-10 D28 #14 to #10 11 [] 1-10 D18 #14 to #11 - [] 1-10 F31 #14 to #11 - [] 1-10 D30 #14 to #23 8 [] 1-25 D07 #14 to #23 5 [] 1-10 F46 #14 to # SACK []</pre>
2ND-SHORT RUN (2 RUN, 0 PASS) 2-2 D38 #10 -1 [] 2-3 F43 #34 5 []	2ND-SHORT PASS
2ND-MIDDLE RUN (4 RUN, 1 PASS) 2-4 D45 #10 20 [] 2-5 D45 #14 0 [] 2-6 D24 #34 6 [] 2-6 F20 #TM -6 []	2ND-MIDDLE PASS 2-4 D26 #14 to #11 -3 []
2ND-LONG RUN (4 RUN, 8 PASS) 2-11 D14 #10 2 [2-9 D33 #10 0 [2-10 D35 #14 -3 [2-11 D09 #14 6 [2ND-LONG PASS 2-10 D18 #14 to #11 10 [] 2-20 D12 #14 to #22 - [] 2-23 D19 #11 to #23 - [] 2-10 F31 #14 to #23 - [] 2-10 D25 #14 to #23 - [] 2-7 F32 #14 to #23 6 [] 2-74 D14 #14 to #26 2 [] 2-22 D42 #14 to #34 27 []
3RD-SHORT RUN (1 RUN, 0 PASS) 3-1 F26 #14 2 []	3RD-SHORT PASS
3RD-MIDDLE RUN (1 RUN, 1 PASS)	3RD-MIDDLE PASS

3-5 D45 #14 0] C]	3-5	D15	#14	to	#86	-	[]
3RD-LONG RUN (1	l RUN,	10 PASS)	3RD-	LONG	PAS	S				
3-20 D12 #14 6	5 []	3-10	F31	#16	to	#2	INT	[]
			3-22	D16	#14	to	#23	-	[]
			3-7	D23	#14	to	#23	-1	[]
			3-9	D33	#14	to	#23	-	[]
			3-23	D19	#14	to	#23	-	[]
			3-10	D25	#14	to	#23	15	[]
			3-8	D32	#14	to	#23	7	[]
			3-12	F26	#14	to	#5	INT	[]
			3-13	D32	#14	to	#86	7	[]
			3-9	D16	#14	to	#86	14	[]
	1 [0 PASS)]]	4TH	DOWN	PAS	S				

Play Breakdown

Play Breakdown (Final) Dresden HS vs Friendship Christian (Dec 03, 2011 at Cookeville, Tenn.)

Friendship Christian (Sorted by Play type)

1 ST DOWN RIN	(21 RUN, 0 PASS)	1ST DOWN PASS
1-9 D09 #24		
1-4 D04 #24		
1-10 F20 #24		
1-10 D35 #24	4 []	
1-10 D32 #24		
1-10 D37 #24	5 []	
	1 []	
1-10 D14 #26		
	4 []	
	1 []	
1-10 F29 #26	1 []	
1-10 F43 #26	5 []	
1-10 D33 #26		
1-10 D39 #26	3 []	
1-10 F40 #26	21 []	
1-10 D46 #26	9 []	
1-10 D12 #26	12 []	
1-15 F05 #26	3 []	
1-10 D38 #9	4 []	
1-10 D18 #9	18 []	
1-10 F22 #TM	-2 []	
אוום יים עום מואס		
ZND-SHOKI KUN	N (I RUN, U PASS)	2ND-SHORT PASS
2-1 D37 #26	J (1 RUN, 0 PASS) 2 []	2ND-SHORT PASS
		2ND-SHORT PASS
2-1 D37 #26	2 []	2ND-SHORT PASS 2ND-MIDDLE PASS
2-1 D37 #26 2ND-MIDDLE RU	2 [] JN (5 RUN, 0 PASS)	
2-1 D37 #26 2ND-MIDDLE RU 2-6 D34 #24	2 [] JN (5 RUN, 0 PASS) -3 []	
2-1 D37 #26 2ND-MIDDLE RU 2-6 D34 #24 2-6 D31 #24	2 [] JN (5 RUN, 0 PASS) -3 [] 3 []	
2-1 D37 #26 2ND-MIDDLE RU 2-6 D34 #24 2-6 D31 #24 2-6 D45 #26	2 [] JN (5 RUN, 0 PASS) -3 [] 3 [] 1 []	
2-1 D37 #26 2ND-MIDDLE RU 2-6 D34 #24 2-6 D31 #24 2-6 D45 #26 2-5 F48 #9	2 [] JN (5 RUN, 0 PASS) -3 [] 3 [] 1 [] 6 []	
2-1 D37 #26 2ND-MIDDLE RU 2-6 D34 #24 2-6 D31 #24 2-6 D45 #26	2 [] JN (5 RUN, 0 PASS) -3 [] 3 [] 1 []	
2-1 D37 #26 2ND-MIDDLE RU 2-6 D34 #24 2-6 D31 #24 2-6 D45 #26 2-5 F48 #9 2-5 D32 #9	2 [] JN (5 RUN, 0 PASS) -3 [] 3 [] 1 [] 6 [] -3 []	2ND-MIDDLE PASS
2-1 D37 #26 2ND-MIDDLE RU 2-6 D34 #24 2-6 D31 #24 2-6 D45 #26 2-5 F48 #9 2-5 D32 #9 2ND-LONG RUN	2 [] NN (5 RUN, 0 PASS) -3 [] 3 [] 1 [] 6 [] -3 [] (10 RUN, 0 PASS)	
2-1 D37 #26 2ND-MIDDLE RU 2-6 D34 #24 2-6 D31 #24 2-6 D45 #26 2-5 F48 #9 2-5 D32 #9 2ND-LONG RUN 2-9 F50 #26	2 [] NN (5 RUN, 0 PASS) -3 [] 3 [] 1 [] 6 [] -3 [] (10 RUN, 0 PASS) -2 []	2ND-MIDDLE PASS
2-1 D37 #26 2ND-MIDDLE RU 2-6 D34 #24 2-6 D31 #24 2-6 D45 #26 2-5 F48 #9 2-5 D32 #9 2ND-LONG RUN 2-9 F50 #26 2-9 D13 #26	2 [] NN (5 RUN, 0 PASS) -3 [] 3 [] 1 [] 6 [] -3 [] (10 RUN, 0 PASS) -2 [] 0 []	2ND-MIDDLE PASS
2-1 D37 #26 2ND-MIDDLE RU 2-6 D34 #24 2-6 D31 #24 2-6 D45 #26 2-5 F48 #9 2-5 D32 #9 2ND-LONG RUN 2-9 F50 #26 2-9 D13 #26 2-7 D36 #26	2 [] NN (5 RUN, 0 PASS) -3 [] 3 [] 1 [] 6 [] -3 [] (10 RUN, 0 PASS) -2 [] 0 [] 2 []	2ND-MIDDLE PASS
2-1 D37 #26 2ND-MIDDLE RU 2-6 D34 #24 2-6 D31 #24 2-6 D45 #26 2-5 F48 #9 2-5 D32 #9 2ND-LONG RUN 2-9 F50 #26 2-9 D13 #26 2-7 D36 #26 2-20 F10 #26	2 [] N (5 RUN, 0 PASS) -3 [] 3 [] 1 [] 6 [] -3 [] (10 RUN, 0 PASS) -2 [] 0 [] 2 [] 1 []	2ND-MIDDLE PASS
2-1 D37 #26 2ND-MIDDLE RU 2-6 D34 #24 2-6 D31 #24 2-6 D45 #26 2-5 F48 #9 2-5 D32 #9 2ND-LONG RUN 2-9 F50 #26 2-9 D13 #26 2-7 D36 #26 2-20 F10 #26 2-12 F08 #26	2 [] N (5 RUN, 0 PASS) -3 [] 3 [] 1 [] 6 [] -3 [] (10 RUN, 0 PASS) -2 [] 0 [] 2 [] 1 [] 4 []	2ND-MIDDLE PASS
2-1 D37 #26 2ND-MIDDLE RU 2-6 D34 #24 2-6 D31 #24 2-6 D45 #26 2-5 F48 #9 2-5 D32 #9 2ND-LONG RUN 2-9 F50 #26 2-9 D13 #26 2-7 D36 #26 2-12 F08 #26 2-11 D34 #9	2 [] N (5 RUN, 0 PASS) -3 [] 3 [] 1 [] 6 [] -3 [] (10 RUN, 0 PASS) -2 [] 0 [] 2 [] 1 [] 4 [] -3 []	2ND-MIDDLE PASS
2-1 D37 #26 2ND-MIDDLE RU 2-6 D34 #24 2-6 D31 #24 2-6 D45 #26 2-5 F48 #9 2-5 D32 #9 2ND-LONG RUN 2-9 F50 #26 2-9 D13 #26 2-7 D36 #26 2-20 F10 #26 2-12 F08 #26 2-11 D34 #9 2-9 F40 #9	2 [] N (5 RUN, 0 PASS) -3 [] 3 [] 1 [] 6 [] -3 [] (10 RUN, 0 PASS) -2 [] 0 [] 2 [] 1 [] 4 [] -3 [] 1 []	2ND-MIDDLE PASS
2-1 D37 #26 2ND-MIDDLE RU 2-6 D34 #24 2-6 D31 #24 2-6 D45 #26 2-5 F48 #9 2-5 D32 #9 2ND-LONG RUN 2-9 F50 #26 2-9 D13 #26 2-7 D36 #26 2-20 F10 #26 2-12 F08 #26 2-11 D34 #9 2-9 F40 #9 2-9 F30 #9	2 [] N (5 RUN, 0 PASS) -3 [] 3 [] 1 [] 6 [] -3 [] (10 RUN, 0 PASS) -2 [] 0 [] 2 [] 1 [] 4 [] -3 [] 9 []	2ND-MIDDLE PASS
2-1 D37 #26 2ND-MIDDLE RU 2-6 D34 #24 2-6 D31 #24 2-6 D45 #26 2-5 F48 #9 2-5 D32 #9 2ND-LONG RUN 2-9 F50 #26 2-9 D13 #26 2-7 D36 #26 2-20 F10 #26 2-12 F08 #26 2-11 D34 #9 2-9 F40 #9 2-9 F30 #9 2-8 F22 #9	2 [] N (5 RUN, 0 PASS) -3 [] 3 [] 1 [] 6 [] -3 [] (10 RUN, 0 PASS) -2 [] 0 [] 2 [] 1 [] 4 [] -3 [] 1 [] 9 [] -2 []	2ND-MIDDLE PASS
2-1 D37 #26 2ND-MIDDLE RU 2-6 D34 #24 2-6 D31 #24 2-6 D45 #26 2-5 F48 #9 2-5 D32 #9 2ND-LONG RUN 2-9 F50 #26 2-9 D13 #26 2-7 D36 #26 2-20 F10 #26 2-12 F08 #26 2-11 D34 #9 2-9 F40 #9 2-9 F30 #9	2 [] N (5 RUN, 0 PASS) -3 [] 3 [] 1 [] 6 [] -3 [] (10 RUN, 0 PASS) -2 [] 0 [] 2 [] 1 [] 4 [] -3 [] 1 [] 9 [] -2 []	2ND-MIDDLE PASS

3RD-SHORT RUN (1 RUN, 0 PASS)

3-2 D06 #24 -4 []	
3RD-MIDDLE RUN (4 RUN, 0 PASS) 3-5 D44 #11 -1 [3-3 F17 #24 3 [] 3-3 D28 #26 3 [] 3-5 D34 #26 -1 []	3rd-Middle pass
3RD-LONG RUN (5 RUN, 1 PASS) 3-14 D37 #11 3 [3-8 F41 #24 7 [3-11 F48 #26 20 [3-8 D35 #26 3 [3-19 F11 #26 5 [3RD-LONG PASS 3-9 D37 #11 to #10 INT []
4TH DOWN RUN (1 RUN, 1 PASS) 4-5 D09 #8 9 []	4TH DOWN PASS 4-5 D32 #11 to #24 - []

November 5 - December 4, 2010





November 6 - December 5, 2009





November 7 - December 5, 2008





November 9 - December 7, 2007





November 3 - December 1, 2006





Scoring Summary (Final) 2006 Blue Cross Bowl Friendship Christian vs Jackson Christian (Dec 1, 2006 at Murfreesboro, TN) Friendship Christian (14-1) vs. Jackson Christian (12-3) Date: Dec 1, 2006 Site: Murfreesboro, TN Stadium: Floyd Attendance: 2543 1234 Score by Quarters Score _____ ___ __ __ __ ____ Friendship Christian 0 0 6 7 - 13 Jackson Christian... 0 0 13 6 - 19 Scoring Summary: 3rd 08:56 JCHS - Perkins, Tanner 15 yd pass from Fowler, Clay (Philpot, Chase kick) 6 plays, 65 yards, TOP 3:04, FCHS 0 - JCHS 7 07:51 JCHS - Wood, Greg 45 yd interception return (Philpot, Chase kick failed) FCHS 0 - JCHS 13 01:57 FCHS - Alsup, Bryant 1 yd run (Ferraro, Taylor kick blockd) 13 plays, 67 yards, TOP 5:54, FCHS 6 - JCHS 13 4th 10:40 JCHS - Johnson, Will 33 yd pass from Hudson, Matt (Hudson, Matt pass failed) 10 plays, 67 yards, TOP 3:17, FCHS 6 - JCHS 19 04:10 FCHS - Stephens, Adam 4 yd pass from Miller, Jon (Ferraro, Taylor kick) 5 plays, 38 yards, TOP 1:30, FCHS 13 - JCHS 19

Kickoff time: 3:37 PM End of Game: 6:19 Total elapsed time: 2:42
Officials: Referee: W.O. Smith; Umpire: J.D. Marcum; Linesman: Craig Dunn;
Line judge: Dan Taylor; Back judge: Freeman Cooper; Field judge: Carl Nixon ECO;
Scorer: Layman/Morris;
Temperature: 41 Wind: W 15 Weather: Partly Cloudy

Offensive MVP: Clay Fowler (JCS) Defensive MVP: Rashad Rayner (JCS)

Team Statistics

Team Statistics (Final) 2006 Blue Cross Bowl Friendship Christian vs Jackson Christian (Dec 1, 2006 at Murfreesboro, TN) FCHS JCHS FIRST DOWNS..... 14 12 Rushing..... 3 5 10 Passing..... 6 1 1 Penalty..... NET YARDS RUSHING..... 58 54 Rushing Attempts..... 25 28 Average Per Rush..... 2.3 1.9 Yards Gained Rushing..... 70 92 Yards Lost Rushing..... 12 - 38 NET YARDS PASSING..... 215 208 Completions-Attempts-Int.... 15-34-6 16-30-0 Average Per Attempt..... 6.3 6.9 Average Per Completion..... 14.3 13.0 TOTAL OFFENSE YARDS..... 273 262 Total offense plays..... 59 58 4.6 Average Gain Per Play..... 4.5 Fumbles: Number-Lost..... 1-0 2-1 Penalties: Number-Yards..... 6-39 13-128 3-84 5-175 PUNTS-YARDS..... 35.0 Average Yards Per Punt..... 28.0 Net Yards Per Punt..... 26.3 33.0 Inside 20..... 0 1 0 0 50+ Yards..... 0 0 Touchbacks.... Fair catch..... 0 1 KICKOFFS-YARDS..... 3-108 4-189 36.0 47.2 Average Yards Per Kickoff... Net Yards Per Kickoff..... 31.0 27.3 Touchbacks..... 0 0 1-5-0 Punt returns: Number-Yards-TD. 1-10-0 10.0 Average Per Return..... 5.0 Kickoff returns: Number-Yds-TD 4-65-0 2-26-0 Average Per Return..... 16.2 13.0 Interceptions: Number-Yds-TD.. 0 - 0 - 06-48-1 Fumble Returns: Number-Yds-TD. 0 - 0 - 00 - 0 - 0Miscellaneous Yards..... 0 0 Possession Time..... 21:09 26:51 3:29 8:31 1st Quarter.... 6:27 5:33 2nd Quarter.... 6:59 5:01 3rd Quarter.... 4th Quarter.... 4:14 7:46 Third-Down Conversions..... 5 of 12 6 of 16 Fourth-Down Conversions..... 2 of 3 1 of 4 Red-Zone Scores-Chances..... 2-3 1-1 1-7 Sacks By: Number-Yards..... 2-11 1-2 1-2 PAT Kicks..... Field Goals..... 0-0 0-0

Individual Statistics

Individual Statistics (Final) 2006 Blue Cross Bowl Friendship Christian vs Jackson Christian (Dec 1, 2006 at Murfreesboro, TN)

Friendship Christian

Rushing	No G	ain L	oss	Net	TD	Ъg	Avg	I
Rickaway, J.						11	2.9	
Alsup, Bryant		2	0	2	1	1	1.0 -0.7)
Miller, Jon	3 25	5	7 12	-2	0	3	-0.7	,
Totals	25	70	12	58	T	ΤT	2.3	5
Passing	Att-	Cmp-I	nt Yo	ds T	D Lo	ong	Sack	2
Miller, Jon	34	-15-6	2	15	1	32	1	-
Totals	34	-15-6	2:	15	1	32	1	-
Receiving	No.	Yds	TI	D Lo	ng			
Doak, John	6	92	(0	32			
McKnight, G.	4	63	(C	30			
Teeter, Michael Stephens, Adam	2	18	(C	12			
Stephens, Adam	2	17		1	12 13 25			
Rickaway, J.	1	25	(J	25			
Totals	15	215	-	L	32			
Punting	No.		A'			Inź	20	тв
Mitchell, Wade		84	28	.0	30		0	0
Totals	3	84	28	.0	30		0	0
	Pu	nts	Kicl	coff	s :	Inte	ercer	ot
All Returns	No.Y	ds.Lg	No.	Yds.	Lg 1	No.3	/ds.I	٩
,	1							
	0							
Stephens, Adam		∩ ∩	2	10	10	\cap		
		0 0	3 1	49 65	18 18	0	0	0
Stephens, Adam Alsup, Bryant Totals		0 0 10 10	3 4	49 65	18 18	0 0	0	0
	0 1		3 4	49 65	18 18 	0	0	0
Alsup, Bryant Totals	0 1 mpts 	Yds					0	0

Jackson Christian

Rushing	No C	Jain I	Loss	Ne	et '	ГD	Ъg	Av	g
Johnson, Will	9	50	8	4	42	0	16	4.	7
Fowler, Clay							13	1.	8
Taggart, P.								1.	
Doyle, Seth									
Rayner, Rashad									
TEAM								-7.	
Totals	28	92	38	ŗ	54	0	16	1.	9
Passing	Att-	-Cmp-1	Int 3	Yds	TD	Lo	ong	Sac	k
Fowler, Clay	27	7-14-0)	 176	1		40		2
Hudson, Matt	1	3-2-0		32	1		33		0
Totals	30)-16-0) :)	208	2		40		2
Receiving	No	. Yds	5	TD I	Long	3			
Perkins, Tanner	 6	5 68							
Johnson, Will	1	3 36	5	1	3	3			
Rayner, Rashad	2	2 54	4	0	4	0			
Presley, Chase	2	2 32	1	0	1'	7			
Grizzell, Isaac	1	L 8	3	0	1	8			
Taggart, P.		L 8			1				
Taylor, Blake		1 3				3			
Totals	16	5 208	3	2	4	0			
Punting	No	. Yds	5 2	Avg	Loi	ng	In	20	3
Hudson, Matt	1	L 49	5 4	5.0		45		0	
Fowler, Clay	4	1 130	3	2.5		35		1	
Totals		5 175							
All Returns		ints Ids.Lo							_

All Returns	Pu No.Y			Kic No.					
Rayner, Rashad	1	5	0	1	12	12	3	-4	0
Taylor, Blake	0	0	0	1	14	14	0	0	0
Wood, Greg	0	0	0	0	0	0	1	45	45
Mangrum, Trey	0	0	0	0	0	0	2	7	7
Totals	1	5	0	2	26	14	б	48	45

Field goal attempts

Kickoffs		No.	Yds	тв	OB	Avg
Philpot,	Chase	4	189	0	0	47.2

FUMBLES: Friendship Christian-Teeter, Michael 1-0. Jackson Christian-Rayner, Rashad 1-0; Fowler, Clay 1-1.

Drive Chart (Final) 2006 Blue Cross Bowl Friendship Christian vs Jackson Christian (Dec 1, 2006 at Murfreesboro, TN)

					Drive 1	Ended		Consu	Consumed			
Team	Qtr	Spot	Time	Obtair	ned					Pl-Yds	TOP	
 FCHS	1.c+									3-4		
FCHS	let	F17	08:40	Punt	- 1	F20	10:31	Inter	centio	3-4 n 2-3 4-15	0:42	
FCHS				Downs		F47	03:10	Punt	ccpcio	4-15	1:18	
FCHS				Fumble		/	00 ±0	1 0110		n 8-29		
FCHS				Punt						n 5-31		
FCHS			04:00	Punt		F36	03:16	Punt	ccpcio	311	0:44	
FCHS				Punt		T40	00:00	End o	f half	311 6-39	0:51	
FCHS					f	F32	07:51	Inter	centio	n 3-3	1:05	
FCHS			07:51	Kickof	f	.T00	01:57	*TOUCH	DOMN	n 3-3 13-67	5:54#	
FCHS	4+h	F24	10:40	Kickof	 	.743	01:17	Inter	centio	n 5-33	2:23	
FCHS	4+h	.738	05:40	Downg	- 1		04:10	*TOUCH	DOMN	n 5-33 5-38 n 2-9	1:30#	
FCHS	4+b	E33	02.17	Dunt		E30	01.56	Inter	dentio	2-9 2-30	0:21	
I CIIS	TUII	1.72	02.1/	Func		1.22	01.30	INCEL	Ception	II <u>Z</u> -9	0.71	
JCHS	1st	J40	12:00	Posses	ssion	J40	12:00	Kicko	ff	0-0	0:00	
JCHS	1st		10:31	Punt		J48	08:40	Punt		4-17	1:51	
JCHS	1st	F49	07:58	Intero	ception	n F32	04:28	Downs		7-17	3:30	
JCHS	1st	J31	03:10	Punt	-			Fumbl		10-42	3:27	
JCHS	2nd	J24	08:50	Interd	ception	n J18	07:30	Punt		36		
JCHS	2nd	J20	05:31					Punt		3-4	1:31	
JCHS										4-12	2:25	
JCHS	3rd	J35	12:00	Kickof	f	F00	08:56	Punt *TOUCH	DOWN	6-65		
JCHS								*TOUCH		0 - 0	0:00	
JCHS			01:57	Kickof	f	F00	10:40	*TOUCH	DOWN	10-67	3:17	
JCHS	4th	J29	08:17	Interd	ception	1 J38	05:40	Downs		4-9	2:37	
JCHS	4th	J30	04:10	Kickof	f	J32	02:17	Punt		3-2	1:53	
JCHS	4th	F49	01:56	Interd	ception	n F42	00:00	End o	f half	4-9 3-2 4-7	1:56	
FCHS				lst Qtr				1st Half		Total		
Time of			n	03:29	06:27	06:59	04:14	09:56	11:13	21:09		
3rd Down			ons	0/2	3/5	1/3	1/2	3/7 F33	2/5	5/12		
Avg Fiel												
4th Down	Con	versio	ons	0/0	0/1	1/1	1/1	0/1	2/2	2/3		
JCHS				1st	2nd	3rd	4th	1st	2nd			
				Qtr	Qtr	Qtr	Qtr	Half	Half			
Time of			n	08:31	05:33	05:01	07:46	14:04				
3rd Down	-		ons	3/5	0/4	1/3	2/4	3/9				
Avg Fiel			n	з, з т37	T27	±, 3	<u>,</u> 136	J72				
4th Down	Con	vergi	nng	0/1	0/1	0/0	1/2	0/2	1/2	1/4		
4th Down Conversions				0/1	0/1	0,0	1/2	0/2	1/2	±/ ±		

Drive Chart (By Quarter)

		I	Drive St	tarted	I	Drive E	Inded	Consu	med
Team		-	Time		-		How Lost	Pl-Yds	TOP
JCHS				Possession			Kickoff	0-0	0:00
FCHS	lst 1	F35	12:00	Kickoff	F39	10:31	Punt	3-4	1:29
JCHS	lst i	J31	10:31		J48	08:40	Punt		1:51
FCHS	lst 1	F17	08:40	Punt	F20	07:58	Interception	2-3	0:42
JCHS	lst I	F49	07:58	Interception	F32	04:28	Downs	7-17	3:30
FCHS	lst I	F32	04:28	Downs	F47	03:10	Punt	4-15	1:18
JCHS	lst i	J31	03:10	Punt	F27	11:43	Fumble	10-42	3:27
FCHS	2nd 1	F27	11:43	Fumble	J44	08:50	Interception	8-29	2:53
JCHS	2nd d	J24	08:50	Interception	J18	07:30		36	1:20
FCHS	2nd d	J43	07:30	Punt		05:31	Interception		1:59#
JCHS	2nd d	J20	05:31	Interception	J24	04:00	Punt	3-4	1:31
FCHS	2nd I	F47	04:00			03:16	Punt		0:44
JCHS	2nd d	J37	03:16	Punt	J49	00:51	Punt		2:25
FCHS	2nd 1	F21	00:51	Punt	J40	00:00	End of half	6-39	0:51
JCHS	3rd a	J35	12:00	Kickoff	F00	08:56	*TOUCHDOWN	6-65	3:04#
FCHS	3rd 1	F29	08:56			07:51	Interception	3-3	1:05
JCHS	3rd 1	F00	07:51	Interception	F00	07:51	*TOUCHDOWN	0-0	0:00
FCHS	3rd 1	F33	07:51	Kickoff		01:57	*TOUCHDOWN	13-67	5:54#
JCHS	3rd a	J33	01:57	Kickoff	F00	10:40	*TOUCHDOWN	10-67	3:17
FCHS	4th 1	F24	10:40	Kickoff	J43	08:17	Interception	5-33	2:23
JCHS	4th d	J29	08:17	Interception	J38	05:40		4-9	2:37
FCHS	4th d	J38	05:40	Downs	J00		*TOUCHDOWN		1:30#
JCHS	4th d	J30	04:10	Kickoff	J32	02:17	Punt	3-2	1:53
FCHS	4th 1	F23	02:17		F32	01:56	Interception	2-9	0:21
JCHS	4th 1	F49	01:56	Interception	F42	00:00	End of half	4-7	1:56

Defensive Statistics (Final)

2006 Blue Cross Bowl

Friendship Christian vs Jackson Christian (Dec 1, 2006 at Murfreesboro, TN)

Friendship Chri	stian.
-----------------	--------

## Player	Solo	Ast	Tot	TFL/Yds	FF FR-Yd	Intc	BrUp	Blkd	Sack/Yds QH	
-----------	------	-----	-----	---------	----------	------	------	------	-------------	--

9 Molander, Eric	8	1	9	3.5/9	1				1/1	
55 Mitchell, Wade	2	5	7	1.5/1		•		•		
8 Stephens, Adam	б		6				3			•
24 Carman, Jordan	5	1	б	0.5/5					1/5	
1 Doak, John	5	1	б			1-0				
10 Ferraro, Taylor	2	4	б	3.5/11					1/5	
18 Teeter, Michael	1	3	4							
12 Alsup, Bryant	3		3	1.0/5			1			
63 Waynick, GL		3	3	1.0/1		•	1			
23 Patton, Cole	1		1							
4 Boyd, Brent		1	1							
62 Walker, Trey		1	1							
_										

Jackson Christian

Player Solo Ast Tot TFL/Yds FF FR-Yd Intc BrUp Blkd Sack/Yds QH

14 Doyle, Seth	8	2	10	1.0/1							
11 Rayner, Rashad	8		8		1		34				
3 Hadley, Andrew	6		6					3			
10 Mangrum, Trey	3	1	4				2-7				
55 Aldridge, Josh	1	3	4	1.0/7						1/7	
27 Wood, Greg	3		3				1-45	2			
61 Hall, Edward	2	1	3								
66 Wallis, Cliff	2		2	1.0/4							
88 Grizzell, Isaac	1	1	2								
59 Cooper, Ben	1	1	2								
37 Cooper, Ethan		2	2						1		
4 Carden, Blake	1		1								
19 Perkins, Tanner	1		1								
35 Foster, Drew		1	1		•	•				•	

Play-by-Play Summary (1st Quarter)

Change of possession, JCHS ball on JCHS40, 1st and 10. F 1-10 F40 Philpot, Chase kickoff 41 yards to the FCHS19, Stephens, Adam return 16 yards to the FCHS35 (Perkins, Tanner). F 1-10 F35 FRIENDSHIP CHRISTIAN drive start at 12:00 (1st). Rickaway, J. rush for 3 yards to the FCHS38 (Doyle, Seth; Mangrum, Trey). F 1-10 F35 F 2-7 F38 Rickaway, J. rush for 1 yard to the FCHS39 (Doyle, Seth). F 3-6 F39 Miller, Jon pass incomplete to McKnight, G. (Hadley, Andrew). F 4-6 F39 Mitchell, Wade punt 30 yards to the JCHS31, downed. ----- 3 plays, 4 yards, TOP 01:29 ------J 1-10 J31 JACKSON CHRISTIAN drive start at 10:31 (1st). J 1-10 J31 PENALTY JCHS IS 5 yards to the JCHS26. J 1-15 J26 Johnson, Will rush for 16 yards to the JCHS42, 1ST DOWN JCHS (Doak, John). J 1-10 J42 Fowler, Clay pass complete to Johnson, Will for 4 yards to the JCHS46 (Carman, Jordan). Johnson, Will rush for 2 yards to the JCHS48 (Waynick, GL; Mitchell, Wade). J 2-6 J46 J 3-4 J48 Fowler, Clay pass incomplete to Presley, Chase. J 4-4 J48 Fowler, Clay punt 35 yards to the FCHS17, downed. ----- 4 plays, 17 yards, TOP 01:51 ------F 1-10 F17 FRIENDSHIP CHRISTIAN drive start at 08:40 (1st). Rickaway, J. rush for 3 yards to the FCHS20 (Doyle, Seth). F 1-10 F17 F 2-7 F20 Miller, Jon pass intercepted by Rayner, Rashad at the FCHS45, Rayner, Rashad return -4 yards to the FCHS49 (Doak, John). ----- 2 plays, 3 yards, TOP 00:42 ------J 1-10 F49 JACKSON CHRISTIAN drive start at 07:58 (1st). J 1-10 F49 Fowler, Clay pass incomplete to Perkins, Tanner (Stephens, Adam). J 2-10 F49 Taggart, P. rush for no gain to the FCHS49 (Mitchell, Wade). J 3-10 F49 PENALTY FCHS offside 5 yards to the FCHS44. J 3-5 F44 Fowler, Clay pass complete to Perkins, Tanner for 5 yards to the FCHS39, **1ST DOWN JCHS** (Molander, Eric). J 1-10 F39 Fowler, Clay rush for 4 yards to the FCHS35 (Walker, Trey; Teeter, Michael). J 2-6 F35 Fowler, Clay rush for 4 yards to the FCHS31 (Carman, Jordan). J 3-2 F31 Johnson, Will rush for loss of 1 yard to the FCHS32 (Molander, Eric; Waynick, GL). J 4-3 F32 Fowler, Clay pass incomplete to Rayner, Rashad. ----- 7 plays, 17 yards, TOP 03:30 ------F 1-10 F32 FRIENDSHIP CHRISTIAN drive start at 04:28 (1st). F 1-10 F32 Miller, Jon pass complete to Doak, John for 12 yards to the FCHS44, 1ST DOWN FCHS (Mangrum, Trey). F 1-10 F44 Rickaway, J. rush for 3 yards to the FCHS47 (Doyle, Seth). F 2-7 F47 Miller, Jon pass incomplete to Teeter, Michael. F 3-7 F47 Miller, Jon pass incomplete to Doak, John. F 4-7 F47 Mitchell, Wade punt 27 yards to the JCHS26, Rayner, Rashad return 0 yards to the JCHS26, fumble by Rayner, Rashad recovered by JCHS Mangrum, Trey at JCHS31. ----- 4 plays, 15 yards, TOP 01:18 ------J 1-10 J31 JACKSON CHRISTIAN drive start at 03:10 (1st), JCHS ball on JCHS31. Johnson, Will rush for 7 yards to the JCHS38 (Alsup, Bryant). J 1-10 J31 J 2-3 J38 Fowler, Clay pass incomplete to Rayner, Rashad. J 3-3 J38 Johnson, Will rush for 4 yards to the JCHS42, 1ST DOWN JCHS (Mitchell, Wade; Ferraro, Taylor). J 1-10 J42 Fowler, Clay rush for loss of 2 yards to the JCHS40 (Ferraro, Taylor; Waynick, GL). J 2-12 J40 Fowler, Clay pass incomplete to Johnson, Will. J 3-12 J40 Fowler, Clay pass complete to Perkins, Tanner for 24 yards to the FCHS36, 1ST DOWN JCHS (Alsup, Bryant). J 1-10 F36 PENALTY JCHS false start 5 yards to the FCHS41. J 1-15 F41 Fowler, Clay pass incomplete to Presley, Chase. J 2-15 F41 Fowler, Clay pass complete to Grizzell, Isaac for 8 yards to the FCHS33 (Stephens, Adam). ========END OF 1st QUARTER=========== FRIENDSHIP CHRISTIAN 0, JACKSON CHRISTIAN 0 _____

Play-by-Play Summary (2nd quarter)

J 3-7 F3	· · · · · · · · · · · · · · · · · · ·
J 3-7 F3	
J 4-7 F3	
	by Fowler, Clay recovered by FCHS Doak, John at FCHS27.
	10 plays, 42 yards, TOP 03:27
F 1-10 F27	FRIENDSHIP CHRISTIAN drive start at 11:43 (2nd).
	Rickaway, J. rush for 1 yard to the FCHS28 (Doyle, Seth;Aldridge, Josh).
	Rickaway, J. rush for 2 yards to the FCHS30 (Rayner, Rashad).
	Miller, Jon pass complete to McKnight, G. for 15 yards to the FCHS45, 1ST
	DOWN FCHS (Wood, Greg).
	Rickaway, J. rush for 5 yards to the 50 yardline (Aldridge, Josh;Cooper,
	Ethan).
F 2-5 F50	Miller, Jon pass incomplete to Doak, John.
F 3-5 F50	Miller, Jon pass complete to Teeter, Michael for 6 yards to the JCHS44,
	1ST DOWN FCHS (Mangrum, Trey).
	Miller, Jon pass incomplete to Doak, John.
	Miller, Jon pass intercepted by Rayner, Rashad at the JCHS24, Rayner, Rashad
	return 0 yards to the JCHS24.
	8 plays, 29 yards, TOP 02:53
T 1 10 TO	A TACKCON CUDICATION drive chart of 00.50 (and)
J 1-10 J2	
J 1-10 J2	
J 2-10 J2	Taylor; Mitchell, Wade).
J 3-11 J2	
0 5-11 02	JCHS18.
J 3-16 J1	
J 4-16 J1	
0 1 10 01	the JCHS43 (Carden, Blake).
	3 plays, minus 6 yards, TOP 01:20
F 1-10 J43	FRIENDSHIP CHRISTIAN drive start at 07:30 (2nd).
F 1-10 J43	Miller, Jon pass complete to Doak, John for 32 yards to the JCHS11, 1ST
	DOWN FCHS (Hadley, Andrew).
	Rickaway, J. rush for 1 yard to the JCHS10 (Doyle, Seth).
	PENALTY FCHS false start 5 yards to the JCHS15.
	Miller, Jon pass incomplete to Teeter, Michael (Wood, Greg).
	Timeout Friendship Christian, clock 06:21.
	Miller, Jon rush for 3 yards to the JCHS12 (Doyle, Seth).
	Miller, Jon pass intercepted by Mangrum, Trey at the JCHSO, Mangrum, Trey return 0 yards to the JCHSO, touchback.
	5 plays, 31 yards, TOP 01:59
	s plays, si yalab, loi ol si
J 1-10 J2	0 JACKSON CHRISTIAN drive start at 05:31 (2nd).
J 1-10 J2	
	(Stephens, Adam).
J 2-1 J2	9 Rayner, Rashad rush for loss of 5 yards to the JCHS24 (Alsup, Bryant).
J 3-6 J2	4 Fowler, Clay pass incomplete to Perkins, Tanner.
J 4-6 J2	
	3 plays, 4 yards, TOP 01:31
	FRIENDSHIP CHRISTIAN drive start at 04:00 (2nd).
	FCHS ball on FCHS47.
	Rickaway, J. rush for 1 yard to the FCHS48 (Rayner, Rashad).
	Miller, Jon sacked for loss of 7 yards to the FCHS41 (Aldridge, Josh), <i>PENALTY FCHS illegal shift declined</i> .
	PENALTY FCHS IIIegal Shill declined. PENALTY FCHS false start 5 yards to the FCHS36.
	Miller, Jon pass incomplete to Doak, John.
	Miller, John pass incomplete to boak, John. Mitchell, Wade punt 27 yards to the JCHS37, downed.
	3 plays, minus 11 yards, TOP 00:44
J 1-10 J3	7 JACKSON CHRISTIAN drive start at 03:16 (2nd).
J 1-10 J3	
	1ST DOWN JCHS (Doak, John).
J 1-10 F4	
	(Stephens, Adam).
J 2-3 F4	2 Fowler, Clay pass complete to Perkins, Tanner for 1 yard to the FCHS41

(Molander, Eric), PENALTY JCHS IF 5 yards to the FCHS47, NO PLAY.
J 2-8 F47 Doyle, Seth rush for loss of 3 yards to the 50 yardline (Ferraro,
Taylor).
J 3-11 J50 Timeout Friendship Christian, clock 01:19.
J 3-11 J50 Fowler, Clay sacked for loss of 1 yard to the JCHS49 (Molander, Eric).
J 4-12 J49 Timeout Friendship Christian, clock 00:59.
J 4-12 J49 Timeout Jackson Christian, clock 00:59.
J 4-12 J49 Fowler, Clay punt 30 yards to the FCHS21, downed.
4 plays, 12 yards, TOP 02:25
F 1-10 F21 FRIENDSHIP CHRISTIAN drive start at 00:51 (2nd).
F 1-10 F21 Rickaway, J. rush for 8 yards to the FCHS29 (Rayner, Rashad).
F 2-2 F29 Rickaway, J. rush for 11 yards to the FCHS40, 1ST DOWN FCHS (Rayner,
Rashad).
F 1-10 F40 Miller, Jon pass incomplete, PENALTY FCHS illegal forward pass 10 yards
to the FCHS30.
F 2-20 F30 2nd and 20.
F 2-20 F30 Miller, Jon pass incomplete to Teeter, Michael (Wood, Greg).
F 3-20 F30 Miller, Jon pass complete to McKnight, G. for 30 yards to the JCHS40, 1ST
DOWN FCHS (Hadley, Andrew).

- F 1-10 J40 Miller, Jon pass incomplete to Stephens, Adam. F 2-10 J40 End of half, clock 00:00.

======END OF 2nd QUARTER======== FRIENDSHIP CHRISTIAN 0, JACKSON CHRISTIAN 0 -----

Play-by-Play Summary (3rd quarter)

		Start of 3rd quarter, clock 12:00.
		6 plays, 39 yards, TOP 00:51
		Palace Provide to the TOUGLE and at how do TOUG hall on TOUGLE
-	r 1–10	Baker, Beau kickoff 25 yards to the JCHS15, out-of-bounds, JCHS ball on JCHS35. J35 JACKSON CHRISTIAN drive start at 12:00 (3rd).
	r 1-10	
	1 10	IST DOWN JCHS (Doak, John).
Ū	1-10	
		1ST DOWN JCHS (Carman, Jordan).
-	1-10	
	2-12	
		(Carman, Jordan).
-	r 3-9	
		Jordan;Ferraro, Taylor).
	r 4-19	
,	r 4-19	
-	1 0	PENALTY FCHS pass interference 10 yards to the FCHS10, 1ST DOWN JCHS , NO PLAY.
	r 1-G r 1-G	-
L	I-G	TOUCHDOWN, clock 08:56.
		Philpot, Chase kick attempt good.
		Inipol, onabe hich decempt good.
		FRIENDSHIP CHRISTIAN 0, JACKSON CHRISTIAN 7
		6 plays, 65 yards, TOP 03:04
		Philpot, Chase kickoff 47 yards to the FCHS13, Alsup, Bryant return 16
		yards to the FCHS29 (Wallis, Cliff).
	.0 F29	FRIENDSHIP CHRISTIAN drive start at 08:56 (3rd).
	.0 F29	Rickaway, J. rush for 3 yards to the FCHS32 (Wood, Greg).
	/ F32	Miller, Jon pass incomplete to McKnight, G
F. 3-1	F32	Miller, Jon pass intercepted by Wood, Greg at the FCHS45, Wood, Greg return
		45 yards to the FCHS0, TOUCHDOWN, clock 07:51.
		3 plays, 3 yards, TOP 01:05
		Philpot Chase kick attempt failed
		Philpot, Chase kick attempt failed.
		FRIENDSHIP CHRISTIAN 0, JACKSON CHRISTIAN 13
		FRIENDSHIP CHRISTIAN 0, JACKSON CHRISTIAN 13
		FRIENDSHIP CHRISTIAN 0, JACKSON CHRISTIAN 13
		FRIENDSHIP CHRISTIAN 0, JACKSON CHRISTIAN 13 FRIENDSHIP CHRISTI
		FRIENDSHIP CHRISTIAN 0, JACKSON CHRISTIAN 13 FRIENDSHIP CHRISTIAN 0, JACKSON CHRISTIAN 13 FRIENDSHIP CHRISTIAN 0, JACKSON CHRISTIAN 13 Fhilpot, Chase kickoff 50 yards to the FCHS10, out-of-bounds, <i>PENALTY</i> <i>JCHS illegal kicking 5 yards to the JCHS35</i> , NO PLAY. Philpot, Chase kickoff 47 yards to the FCHS18, Alsup, Bryant return 15
		FRIENDSHIP CHRISTIAN 0, JACKSON CHRISTIAN 13 Philpot, Chase kickoff 50 yards to the FCHS10, out-of-bounds, <i>PENALTY</i> <i>JCHS illegal kicking 5 yards to the JCHS35</i> , NO PLAY. Philpot, Chase kickoff 47 yards to the FCHS18, Alsup, Bryant return 15 yards to the FCHS33 (Foster, Drew;Grizzell, Isaac).
	0 F33	FRIENDSHIP CHRISTIAN 0, JACKSON CHRISTIAN 13 Philpot, Chase kickoff 50 yards to the FCHS10, out-of-bounds, <i>PENALTY</i> <i>JCHS illegal kicking 5 yards to the JCHS35</i> , NO PLAY. Philpot, Chase kickoff 47 yards to the FCHS18, Alsup, Bryant return 15 yards to the FCHS33 (Foster, Drew;Grizzell, Isaac). FRIENDSHIP CHRISTIAN drive start at 07:51 (3rd).
F 1-1	0 F33	FRIENDSHIP CHRISTIAN 0, JACKSON CHRISTIAN 13 Philpot, Chase kickoff 50 yards to the FCHS10, out-of-bounds, <i>PENALTY</i> <i>JCHS illegal kicking 5 yards to the JCHS35</i> , NO PLAY. Philpot, Chase kickoff 47 yards to the FCHS18, Alsup, Bryant return 15 yards to the FCHS33 (Foster, Drew;Grizzell, Isaac). FRIENDSHIP CHRISTIAN drive start at 07:51 (3rd). Rickaway, J. rush for no gain to the FCHS33 (Hall, Edward).
F 1-1		FRIENDSHIP CHRISTIAN 0, JACKSON CHRISTIAN 13 Philpot, Chase kickoff 50 yards to the FCHS10, out-of-bounds, <i>PENALTY</i> <i>JCHS illegal kicking 5 yards to the JCHS35</i> , NO PLAY. Philpot, Chase kickoff 47 yards to the FCHS18, Alsup, Bryant return 15 yards to the FCHS33 (Foster, Drew;Grizzell, Isaac). FRIENDSHIP CHRISTIAN drive start at 07:51 (3rd). Rickaway, J. rush for no gain to the FCHS33 (Hall, Edward). Miller, Jon pass complete to Doak, John for 19 yards to the JCHS48, 1ST
F 1-1 F 2-1	.0 F33 .0 F33	FRIENDSHIP CHRISTIAN 0, JACKSON CHRISTIAN 13 Philpot, Chase kickoff 50 yards to the FCHS10, out-of-bounds, <i>PENALTY</i> <i>JCHS illegal kicking</i> 5 yards to the <i>JCHS35</i> , NO PLAY. Philpot, Chase kickoff 47 yards to the FCHS18, Alsup, Bryant return 15 yards to the FCHS33 (Foster, Drew;Grizzell, Isaac). FRIENDSHIP CHRISTIAN drive start at 07:51 (3rd). Rickaway, J. rush for no gain to the FCHS33 (Hall, Edward). Miller, Jon pass complete to Doak, John for 19 yards to the JCHS48, 1ST DOWN FCHS (Hadley, Andrew).
F 1-1 F 2-1 F 1-1	.0 F33 .0 F33 .0 J48	FRIENDSHIP CHRISTIAN 0, JACKSON CHRISTIAN 13 Philpot, Chase kickoff 50 yards to the FCHS10, out-of-bounds, <i>PENALTY</i> <i>JCHS illegal kicking 5 yards to the JCHS35</i> , NO PLAY. Philpot, Chase kickoff 47 yards to the FCHS18, Alsup, Bryant return 15 yards to the FCHS33 (Foster, Drew;Grizzell, Isaac). FRIENDSHIP CHRISTIAN drive start at 07:51 (3rd). Rickaway, J. rush for no gain to the FCHS33 (Hall, Edward). Miller, Jon pass complete to Doak, John for 19 yards to the JCHS48, 1ST DOWN FCHS (Hadley, Andrew). Rickaway, J. rush for 3 yards to the JCHS45 (Rayner, Rashad).
F 1-1 F 2-1 F 1-1	.0 F33 .0 F33	FRIENDSHIP CHRISTIAN 0, JACKSON CHRISTIAN 13 Philpot, Chase kickoff 50 yards to the FCHS10, out-of-bounds, <i>PENALTY</i> <i>JCHS illegal kicking 5 yards to the JCHS35</i> , NO PLAY. Philpot, Chase kickoff 47 yards to the FCHS18, Alsup, Bryant return 15 yards to the FCHS33 (Foster, Drew;Grizzell, Isaac). FRIENDSHIP CHRISTIAN drive start at 07:51 (3rd). Rickaway, J. rush for no gain to the FCHS33 (Hall, Edward). Miller, Jon pass complete to Doak, John for 19 yards to the JCHS48, 1ST DOWN FCHS (Hadley, Andrew). Rickaway, J. rush for 3 yards to the JCHS45 (Rayner, Rashad). Miller, Jon pass complete to Doak, John for 10 yards to the JCHS35, 1ST
F 1-1 F 2-1 F 1-1 F 2-7	.0 F33 .0 F33 .0 J48 7 J45	FRIENDSHIP CHRISTIAN 0, JACKSON CHRISTIAN 13 Philpot, Chase kickoff 50 yards to the FCHS10, out-of-bounds, PENALTY JCHS illegal kicking 5 yards to the JCHS35, NO PLAY. Philpot, Chase kickoff 47 yards to the FCHS18, Alsup, Bryant return 15 yards to the FCHS33 (Foster, Drew;Grizzell, Isaac). FRIENDSHIP CHRISTIAN drive start at 07:51 (3rd). Rickaway, J. rush for no gain to the FCHS33 (Hall, Edward). Miller, Jon pass complete to Doak, John for 19 yards to the JCHS48, 1ST DOWN FCHS (Hadley, Andrew). Rickaway, J. rush for 3 yards to the JCHS45 (Rayner, Rashad). Miller, Jon pass complete to Doak, John for 10 yards to the JCHS35, 1ST DOWN FCHS (Hadley, Andrew).
F 1-1 F 2-1 F 1-1 F 2-7 F 1-1	.0 F33 .0 F33 .0 J48 7 J45 .0 J35	<pre>FRIENDSHIP CHRISTIAN 0, JACKSON CHRISTIAN 13 FRIENDSHIP CHRISTIAN 0, JACKSON CHRISTIAN 13 Philpot, Chase kickoff 50 yards to the FCHS10, out-of-bounds, PENALTY JCHS illegal kicking 5 yards to the JCHS35, NO PLAY. Philpot, Chase kickoff 47 yards to the FCHS18, Alsup, Bryant return 15 yards to the FCHS33 (Foster, Drew;Grizzell, Isaac). FRIENDSHIP CHRISTIAN drive start at 07:51 (3rd). Rickaway, J. rush for no gain to the FCHS33 (Hall, Edward). Miller, Jon pass complete to Doak, John for 19 yards to the JCHS48, 1ST DOWN FCHS (Hadley, Andrew). Rickaway, J. rush for 3 yards to the JCHS45 (Rayner, Rashad). Miller, Jon pass complete to Doak, John for 10 yards to the JCHS35, 1ST DOWN FCHS (Hadley, Andrew). Rickaway, J. rush for no gain to the JCHS35 (Cooper, Ben).</pre>
F 1-1 F 2-1 F 1-1 F 2-7 F 1-1 F 2-1	.0 F33 .0 F33 .0 J48 7 J45 .0 J35 .0 J35	FRIENDSHIP CHRISTIAN 0, JACKSON CHRISTIAN 13 Philpot, Chase kickoff 50 yards to the FCHS10, out-of-bounds, PENALTY JCHS illegal kicking 5 yards to the JCHS35, NO PLAY. Philpot, Chase kickoff 47 yards to the FCHS18, Alsup, Bryant return 15 yards to the FCHS33 (Foster, Drew;Grizzell, Isaac). FRIENDSHIP CHRISTIAN drive start at 07:51 (3rd). Rickaway, J. rush for no gain to the FCHS33 (Hall, Edward). Miller, Jon pass complete to Doak, John for 19 yards to the JCHS48, 1ST DOWN FCHS (Hadley, Andrew). Rickaway, J. rush for 3 yards to the JCHS45 (Rayner, Rashad). Miller, Jon pass complete to Doak, John for 10 yards to the JCHS35, 1ST DOWN FCHS (Hadley, Andrew). Rickaway, J. rush for no gain to the JCHS35 (Cooper, Ben). Miller, Jon pass complete to McKnight, G. for 9 yards to the JCHS26 (Rayner, Rashad).
F 1-1 F 2-1 F 1-1 F 2-7 F 1-1 F 2-1	.0 F33 .0 F33 .0 J48 7 J45 .0 J35	FRIENDSHIP CHRISTIAN 0, JACKSON CHRISTIAN 13 Philpot, Chase kickoff 50 yards to the FCHS10, out-of-bounds, PENALTY JCHS illegal kicking 5 yards to the JCHS35, NO PLAY. Philpot, Chase kickoff 47 yards to the FCHS18, Alsup, Bryant return 15 yards to the FCHS33 (Foster, Drew;Grizzell, Isaac). FRIENDSHIP CHRISTIAN drive start at 07:51 (3rd). Rickaway, J. rush for no gain to the FCHS33 (Hall, Edward). Miller, Jon pass complete to Doak, John for 19 yards to the JCHS48, 1ST DOWN FCHS (Hadley, Andrew). Rickaway, J. rush for 3 yards to the JCHS45 (Rayner, Rashad). Miller, Jon pass complete to Doak, John for 10 yards to the JCHS35, 1ST DOWN FCHS (Hadley, Andrew). Rickaway, J. rush for no gain to the JCHS35 (Cooper, Ben). Miller, Jon pass complete to McKnight, G. for 9 yards to the JCHS26 (Rayner, Rashad). Rickaway, J. rush for 8 yards to the JCHS18, 1ST DOWN FCHS (Mangrum,
F 1-1 F 2-1 F 1-1 F 2-7 F 1-1 F 2-1 F 3-1	.0 F33 .0 F33 .0 J48 7 J45 .0 J35 .0 J35	FRIENDSHIP CHRISTIAN 0, JACKSON CHRISTIAN 13 Philpot, Chase kickoff 50 yards to the FCHS10, out-of-bounds, PENALTY JCHS illegal kicking 5 yards to the JCHS35, NO PLAY. Philpot, Chase kickoff 47 yards to the FCHS18, Alsup, Bryant return 15 yards to the FCHS33 (Foster, Drew;Grizzell, Isaac). FRIENDSHIP CHRISTIAN drive start at 07:51 (3rd). Rickaway, J. rush for no gain to the FCHS33 (Hall, Edward). Miller, Jon pass complete to Doak, John for 19 yards to the JCHS48, 1ST DOWN FCHS (Hadley, Andrew). Rickaway, J. rush for 3 yards to the JCHS45 (Rayner, Rashad). Miller, Jon pass complete to Doak, John for 10 yards to the JCHS35, 1ST DOWN FCHS (Hadley, Andrew). Rickaway, J. rush for no gain to the JCHS35 (Cooper, Ben). Miller, Jon pass complete to McKnight, G. for 9 yards to the JCHS26 (Rayner, Rashad). Rickaway, J. rush for 8 yards to the JCHS18, 1ST DOWN FCHS (Mangrum, Trey).
F 1-1 F 2-1 F 1-1 F 2-7 F 1-1 F 2-1 F 3-1 F 1-1	.0 F33 .0 F33 .0 J48 7 J45 .0 J35 .0 J35 .0 J26	<pre>FRIENDSHIP CHRISTIAN 0, JACKSON CHRISTIAN 13 FRIENDSHIP CHRISTIAN 0, JACKSON CHRISTIAN 13 FRIENDSHIP CHRISTIAN 0, JACKSON CHRISTIAN 13 FRIENDSHIP CHRISTIAN for synthesis to the JCHS35, NO PLAY. Philpot, Chase kickoff 47 yards to the JCHS18, Alsup, Bryant return 15 yards to the FCHS33 (Foster, Drew;Grizzell, Isaac). FRIENDSHIP CHRISTIAN drive start at 07:51 (3rd). Rickaway, J. rush for no gain to the FCHS33 (Hall, Edward). Miller, Jon pass complete to Doak, John for 19 yards to the JCHS48, 1ST DOWN FCHS (Hadley, Andrew). Rickaway, J. rush for 3 yards to the JCHS45 (Rayner, Rashad). Miller, Jon pass complete to Doak, John for 10 yards to the JCHS35, 1ST DOWN FCHS (Hadley, Andrew). Rickaway, J. rush for no gain to the JCHS35 (Cooper, Ben). Miller, Jon pass complete to McKnight, G. for 9 yards to the JCHS26 (Rayner, Rashad). Rickaway, J. rush for 8 yards to the JCHS18, 1ST DOWN FCHS (Mangrum, Trey). Rickaway, J. rush for 6 yards to the JCHS12 (Rayner, Rashad).</pre>
F 1-1 F 2-1 F 1-1 F 2-7 F 1-1 F 2-1 F 3-1 F 1-1	.0 F33 .0 F33 .0 J48 .0 J45 .0 J35 .0 J35 .0 J26 .0 J18	FRIENDSHIP CHRISTIAN 0, JACKSON CHRISTIAN 13 Philpot, Chase kickoff 50 yards to the FCHS10, out-of-bounds, PENALTY JCHS illegal kicking 5 yards to the JCHS35, NO PLAY. Philpot, Chase kickoff 47 yards to the FCHS18, Alsup, Bryant return 15 yards to the FCHS33 (Foster, Drew;Grizzell, Isaac). FRIENDSHIP CHRISTIAN drive start at 07:51 (3rd). Rickaway, J. rush for no gain to the FCHS33 (Hall, Edward). Miller, Jon pass complete to Doak, John for 19 yards to the JCHS48, 1ST DOWN FCHS (Hadley, Andrew). Rickaway, J. rush for 3 yards to the JCHS45 (Rayner, Rashad). Miller, Jon pass complete to Doak, John for 10 yards to the JCHS35, 1ST DOWN FCHS (Hadley, Andrew). Rickaway, J. rush for no gain to the JCHS35 (Cooper, Ben). Miller, Jon pass complete to McKnight, G. for 9 yards to the JCHS26 (Rayner, Rashad). Rickaway, J. rush for 8 yards to the JCHS18, 1ST DOWN FCHS (Mangrum, Trey).
F 1-1 F 2-1 F 1-1 F 2-7 F 1-1 F 2-1 F 3-1 F 1-1	0 F33 0 F33 0 J48 7 J45 0 J35 0 J35 0 J35 0 J35 0 J35 0 J18 4 J12	<pre>FRIENDSHIP CHRISTIAN 0, JACKSON CHRISTIAN 13 FRIENDSHIP CHRISTIAN 0, JACKSON CHRISTIAN 13 FRIENDSHIP CHRISTIAN 0, JACKSON CHRISTIAN 13 FRIENDSHIP CHRISTIAN CONTRACT STATES STATES</pre>
F 1-1 F 2-1 F 1-1 F 2-7 F 1-1 F 2-1 F 3-1 F 1-1 F 2-4	.0 F33 .0 F33 .0 J48 .0 J45 .0 J35 .0 J35 .0 J35 . J26 .0 J18 .4 J12 .3 J08	<pre>FRIENDSHIP CHRISTIAN 0, JACKSON CHRISTIAN 13 FRIENDSHIP CHRISTIAN 0, JACKSON CHRISTIAN 13 FRIENDSHIP CHRISTIAN 0, JACKSON CHRISTIAN 13 FRIENDSHIP CHRISTIAN 0; yards to the FCHS10, out-of-bounds, PENALTY JCHS illegal kicking 5 yards to the JCHS35, NO PLAY. Philpot, Chase kickoff 47 yards to the FCHS18, Alsup, Bryant return 15 yards to the FCHS33 (Foster, Drew;Grizzell, Isaac). FRIENDSHIP CHRISTIAN drive start at 07:51 (3rd). Rickaway, J. rush for no gain to the FCHS33 (Hall, Edward). Miller, Jon pass complete to Doak, John for 19 yards to the JCHS48, 1ST DOWN FCHS (Hadley, Andrew). Rickaway, J. rush for 3 yards to the JCHS45 (Rayner, Rashad). Miller, Jon pass complete to Doak, John for 10 yards to the JCHS35, 1ST DOWN FCHS (Hadley, Andrew). Rickaway, J. rush for no gain to the JCHS35 (Cooper, Ben). Miller, Jon pass complete to McKnight, G. for 9 yards to the JCHS26 (Rayner, Rashad). Rickaway, J. rush for 8 yards to the JCHS18, 1ST DOWN FCHS (Mangrum, Trey). Rickaway, J. rush for 6 yards to the JCHS12 (Rayner, Rashad). Rickaway, J. rush for 4 yards to the JCHS18, 1ST DOWN FCHS (Aldridge, Josh;Cooper, Ethan).</pre>
F 1-1 F 2-1 F 1-1 F 2-7 F 1-1 F 2-1 F 3-1 F 1-1 F 2-4 F 1-0 F 1-0	.0 F33 .0 F33 .0 J48 .0 J45 .0 J35 .0 J35 .0 J35 .0 J18 .4 J12 .3 J08 .3 J12	FRIENDSHIP CHRISTIAN 0, JACKSON CHRISTIAN 13 FRIENDSHIP CHRISTIAN 0, JACKSON CHRISTIAN 13 Philpot, Chase kickoff 50 yards to the FCHS10, out-of-bounds, PENALTY JCHS illegal kicking 5 yards to the JCHS35, NO PLAY. Philpot, Chase kickoff 47 yards to the FCHS18, Alsup, Bryant return 15 yards to the FCHS33 (Foster, Drew;Grizzell, Isaac). FRIENDSHIP CHRISTIAN drive start at 07:51 (3rd). Rickaway, J. rush for no gain to the FCHS33 (Hall, Edward). Miller, Jon pass complete to Doak, John for 19 yards to the JCHS48, 1ST DOWN FCHS (Hadley, Andrew). Rickaway, J. rush for 3 yards to the JCHS45 (Rayner, Rashad). Miller, Jon pass complete to Doak, John for 10 yards to the JCHS35, 1ST DOWN FCHS (Hadley, Andrew). Rickaway, J. rush for no gain to the JCHS35 (Cooper, Ben). Miller, Jon pass complete to McKnight, G. for 9 yards to the JCHS26 (Rayner, Rashad). Rickaway, J. rush for 8 yards to the JCHS18, 1ST DOWN FCHS (Mangrum, Trey). Rickaway, J. rush for 6 yards to the JCHS12 (Rayner, Rashad). Rickaway, J. rush for 6 yards to the JCHS12 (Rayner, Rashad). Rickaway, J. rush for 10 yards to the JCHS12 (Malis, Cliff).
F 1-1 F 2-1 F 1-1 F 2-7 F 1-1 F 2-1 F 3-1 F 1-1 F 2-4 F 1-0 F 2-0 F 2-0	.0 F33 .0 F33 .0 J48 .0 J45 .0 J35 .0 J35 .0 J35 .0 J18 .4 J12 .3 J08 .3 J12	<pre>FRIENDSHIP CHRISTIAN 0, JACKSON CHRISTIAN 13 FRIENDSHIP CHRISTIAN 0, JACKSON CHRISTIAN 13 FRIENDSHIP CHRISTIAN 0, JACKSON CHRISTIAN 13 FRIENDSHIP CHRISTIAN drive start sto the JCHS35, NO PLAY. Philpot, Chase kickoff 47 yards to the JCHS18, Alsup, Bryant return 15 yards to the FCHS33 (Foster, Drew;Grizzell, Isaac). FRIENDSHIP CHRISTIAN drive start at 07:51 (3rd). Rickaway, J. rush for no gain to the FCHS33 (Hall, Edward). Miller, Jon pass complete to Doak, John for 19 yards to the JCHS48, 1ST DOWN FCHS (Hadley, Andrew). Rickaway, J. rush for 3 yards to the JCHS45 (Rayner, Rashad). Miller, Jon pass complete to Doak, John for 10 yards to the JCHS35, 1ST DOWN FCHS (Hadley, Andrew). Rickaway, J. rush for no gain to the JCHS35 (Cooper, Ben). Miller, Jon pass complete to McKnight, G. for 9 yards to the JCHS26 (Rayner, Rashad). Rickaway, J. rush for 6 yards to the JCHS12 (Rayner, Rashad). Rickaway, J. rush for 6 yards to the JCHS12 (Rayner, Rashad). Rickaway, J. rush for 10 yards to the JCHS12 (Wallis, Cliff). Rickaway, J. rush for loss of 4 yards to the JCHS13 (Doyle, Seth).</pre>
F 1-1 F 2-1 F 1-1 F 2-7 F 1-1 F 2-1 F 3-1 F 1-1 F 2-4 F 1-0 F 2-0 F 2-0	.0 F33 .0 F33 .0 J48 .0 J45 .0 J35 .0 J35 .0 J35 .0 J18 .4 J12 .3 J08 .3 J12	<pre>FRIENDSHIP CHRISTIAN 0, JACKSON CHRISTIAN 13 FRIENDSHIP CHRISTIAN 0, JACKSON CHRISTIAN 13 FRIENDSHIP CHRISTIAN 0, JACKSON CHRISTIAN 13 FRIENDSHIP CHRISTIAN drive start at 07:51 (3rd). FRIENDSHIP CHRISTIAN drive start at 07:51 (3rd). Rickaway, J. rush for no gain to the FCHS33 (Hall, Edward). Miller, Jon pass complete to Doak, John for 19 yards to the JCHS35, 1ST DOWN FCHS (Hadley, Andrew). Rickaway, J. rush for no gain to the JCHS35 (Cooper, Ben). Miller, Jon pass complete to McKnight, G. for 9 yards to the JCHS26 (Rayner, Rashad). Rickaway, J. rush for 8 yards to the JCHS18 (Toper, Ben). Miller, Jon pass complete to McKnight, G. for 9 yards to the JCHS26 (Rayner, Rashad). Rickaway, J. rush for 6 yards to the JCHS12 (Rayner, Rashad). Rickaway, J. rush for 6 yards to the JCHS12 (Rayner, Rashad). Rickaway, J. rush for 10 yards to the JCHS12 (Rayner, Rashad). Rickaway, J. rush for 10 yards to the JCHS13 (Joyle, Seth). Rickaway, J. rush for loss of 4 yards to the JCHS13 (Doyle, Seth). Miller, Jon pass complete to Teeter, Michael recovered by FCHS Teeter, Michael at JCHS1.</pre>
F 1-1 F 2-1 F 1-1 F 2-7 F 1-1 F 2-1 F 3-1 F 1-1 F 2-4 F 1-0 F 2-0 F 2-0	0 F33 0 F33 0 J48 7 J45 0 J35 0 J35 0 J35 0 J35 0 J18 4 J12 5 J08 5 J12 5 J13	<pre>FRIENDSHIP CHRISTIAN 0, JACKSON CHRISTIAN 13 FRIENDSHIP CHRISTIAN 0, JACKSON CHRISTIAN 13 FRIENDSHIP CHRISTIAN 0, JACKSON CHRISTIAN 13 FRIENDSHIP CHRISTIAN drive starts to the JCHS35, NO PLAY. Philpot, Chase kickoff 47 yards to the FCHS10, out-of-bounds, PENALTY JCHS illegal kicking 5 yards to the JCHS35, NO PLAY. Philpot, Chase kickoff 47 yards to the FCHS18, Alsup, Bryant return 15 yards to the FCHS33 (Foster, DrewiGrizzell, Isaac). FRIENDSHIP CHRISTIAN drive start at 07:51 (3rd). Rickaway, J. rush for no gain to the FCHS33 (Hall, Edward). Miller, Jon pass complete to Doak, John for 19 yards to the JCHS48, 1ST DOWN FCHS (Hadley, Andrew). Rickaway, J. rush for no gain to the JCHS45 (Rayner, Rashad). Miller, Jon pass complete to McKnight, G. for 9 yards to the JCHS26 (Rayner, Rashad). Rickaway, J. rush for 8 yards to the JCHS18 (Ist DOWN FCHS (Mangrum, Trey). Rickaway, J. rush for 6 yards to the JCHS12 (Rayner, Rashad). Rickaway, J. rush for 6 yards to the JCHS12 (Rayner, Rashad). Rickaway, J. rush for loss of 4 yards to the JCHS12 (Wallis, Cliff). Rickaway, J. rush for loss of 1 yard to the JCHS13 (Doyle, Seth). Miller, Jon pass complete to Teeter, Michael to the JCHS1, fumble forced by Rayner, Rashad, fumble by Teeter, Michael recovered by FCHS Teeter, Michael at JCHS1. Alsup, Bryant rush for 1 yard to the JCHS0, TOUCHDOWN, clock 01:57,</pre>
F 1-1 F 2-1 F 1-1 F 2-7 F 1-1 F 2-1 F 3-1 F 1-1 F 2-4 F 1-0 F 2-0 F 3-0	0 F33 0 F33 0 J48 7 J45 0 J35 0 J35 0 J35 0 J35 0 J35 0 J18 0 J12 0 J18 0 J12 0 J18 0 J12 0 J13 0 J12 0 J13 0 J12 0 J13 0 J12 0 J13 0 J12 0 J13 0 J12 0 J13 0 J13 0 J15 0 J15	<pre>FRIENDSHIP CHRISTIAN 0, JACKSON CHRISTIAN 13 FRIENDSHIP CHRISTIAN 0, JACKSON CHRISTIAN 13 FRIENDSHIP CHRISTIAN 0, JACKSON CHRISTIAN 13 FRIENDSHIP CHRISTIAN drive start at 07:51 (3rd). FRIENDSHIP CHRISTIAN drive start at 07:51 (3rd). Rickaway, J. rush for no gain to the FCHS33 (Hall, Edward). Miller, Jon pass complete to Doak, John for 19 yards to the JCHS35, 1ST DOWN FCHS (Hadley, Andrew). Rickaway, J. rush for no gain to the JCHS35 (Cooper, Ben). Miller, Jon pass complete to McKnight, G. for 9 yards to the JCHS26 (Rayner, Rashad). Rickaway, J. rush for 8 yards to the JCHS18 (Toper, Ben). Miller, Jon pass complete to McKnight, G. for 9 yards to the JCHS26 (Rayner, Rashad). Rickaway, J. rush for 6 yards to the JCHS12 (Rayner, Rashad). Rickaway, J. rush for 6 yards to the JCHS12 (Rayner, Rashad). Rickaway, J. rush for 10 yards to the JCHS12 (Rayner, Rashad). Rickaway, J. rush for 10 yards to the JCHS13 (Joyle, Seth). Rickaway, J. rush for loss of 4 yards to the JCHS13 (Doyle, Seth). Miller, Jon pass complete to Teeter, Michael recovered by FCHS Teeter, Michael at JCHS1.</pre>

Ferraro, Taylor kick attempt failed (blocked) (blocked by Cooper, Ethan), PENALTY JCHS face mask 59 yards to the JCHS1.

FRIENDSHIP CHRISTIAN 6, JACKSON CHRISTIAN 13

F 1-G J01 FCHS ball on FCHS40.

Baker, Beau kickoff 41 yards to the JCHS19, Taylor, Blake return 14 yards to the JCHS33 (Patton, Cole).

- J 1-10 J33 JACKSON CHRISTIAN drive start at 01:57 (3rd).
- J 1-10 J33 Fowler, Clay rush for no gain to the JCHS33 (Carman, Jordan), PENALTY JCHS illegal block 10 yards to the JCHS23, NO PLAY.
- J 1-20 J23 Fowler, Clay pass incomplete to Grizzell, Isaac.
- J 2-20 J23 PENALTY JCHS ineligible downfield on pass declined.
- J 2-20 J23 Fowler, Clay pass complete to Presley, Chase for 17 yards to the JCHS40.
- J 3-3 J40 Fowler, Clay rush for 13 yards to the FCHS47, 1ST DOWN JCHS

(Stephens, Adam).

- J 1-10 F47 Johnson, Will rush for 5 yards to the FCHS42 (Stephens, Adam).
- J 2-5 F42 Fowler, Clay pass incomplete to Perkins, Tanner.
- J 3-5 F42 PENALTY FCHS offside 4 yards to the FCHS38.
- J 3-1 F38 Fowler, Clay rush for no gain to the FCHS38 (Teeter, Michael; Mitchell, Wade).

FRIENDSHIP CHRISTIAN 6, JACKSON CHRISTIAN 13

Play-by-Play Summary (4th quarter)

 J 4-1 F38 Start of 4th quarter, clock 12:00. J 4-1 F38 Doyle, Seth rush for 3 yards to the FCHS35, 1ST DOWN JCHS (Molander, Eric). J 1-10 F35 Hudson, Matt pass incomplete to Perkins, Tanner (Alsup, Bryant). J 2-10 F35 Taggart, P. rush for 2 yards to the FCHS33 (Carman, Jordan). J 3-8 F33 Hudson, Matt pass complete to Johnson, Will for 33 yards to the FCHS0, 1ST DOWN JCHS, TOUCHDOWN, clock 10:40. J 1-G F03 Timeout Jackson Christian, clock 10:40. Hudson, Matt pass attempt failed.
FRIENDSHIP CHRISTIAN 6, JACKSON CHRISTIAN 19
10 plays, 67 yards, TOP 03:17
Philpot, Chase kickoff 54 yards to the FCHS6, Alsup, Bryant return 18 yards to the FCHS24 (Grizzell, Isaac). F 1-10 F24 FRIENDSHIP CHRISTIAN drive start at 10:40 (4th). F 1-10 F24 Alsup, Bryant rush for 1 yard to the FCHS25 (Hall, Edward). F 2-9 F25 Miller, Jon pass complete to Doak, John for 1 yard to the FCHS26 (Doyle, Seth).
F 3-8 F26 Miller, Jon pass complete to Doak, John for 18 yards to the FCHS44, 1ST DOWN FCHS (Wood, Greg).
F 1-10 F44 Timeout Friendship Christian, clock 08:48.
F 1-10 F44 Miller, Jon pass complete to Stephens, Adam for 13 yards to the JCHS43, 1ST DOWN FCHS (Doyle, Seth).
F 1-10 J43 Miller, Jon pass intercepted by Rayner, Rashad at the JCHS29, Rayner, Rashad return 0 yards to the JCHS29.
5 plays, 33 yards, TOP 02:23
 J 1-10 J29 JACKSON CHRISTIAN drive start at 08:17 (4th). J 1-10 J29 Taggart, P. rush for loss of 1 yard to the JCHS28 (Mitchell, Wade). J 2-11 J28 Taggart, P. rush for 7 yards to the JCHS35 (Molander, Eric). J 3-4 J35 PENALTY JCHS false start 5 yards to the JCHS30. J 3-9 J30 Fowler, Clay pass complete to Taggart, P. for 8 yards to the JCHS38 (Doak, John). J 4-1 J38 Timeout Jackson Christian, clock 05:47. J 4-1 J38 Doyle, Seth rush for no gain to the JCHS38 (Mitchell, Wade;Teeter, Michael).
4 plays, 9 yards, TOP 02:37
 F 1-10 J38 FRIENDSHIP CHRISTIAN drive start at 05:40 (4th). F 1-10 J38 Miller, Jon pass complete to Rickaway, J. for 25 yards to the JCHS13, 1ST DOWN FCHS (Hadley, Andrew). F 1-10 J13 Miller, Jon pass incomplete to Stephens, Adam, PENALTY JCHS pass interference 7 yards to the JCHS6, 1ST DOWN FCHS, NO PLAY. F 1-G J06 Miller, Jon rush for 2 yards to the JCHS4 (Hall, Edward;Cooper, Ben). F 2-G J04 Miller, Jon pass incomplete to Doak, John (Hadley, Andrew). F 3-G J04 Timeout Friendship Christian, clock 04:19. F 3-G J04 Miller, Jon pass complete to Stephens, Adam for 4 yards to the JCHS0, TOUCHDOWN, clock 04:10. F 4-G J04 Kick attempt good.
FRIENDSHIP CHRISTIAN 13, JACKSON CHRISTIAN 19
5 plays, 38 yards, TOP 01:30
Baker, Beau kickoff 42 yards to the JCHS18, Rayner, Rashad return 12 yards to the JCHS30 (Molander, Eric). J 1-10 J30 JACKSON CHRISTIAN drive start at 04:10 (4th). J 1-10 J30 Fowler, Clay pass incomplete to Rayner, Rashad. J 2-10 J30 Fowler, Clay pass complete to Perkins, Tanner for 8 yards to the JCHS38

J 2-10 J30 Fowler, Clay pass complete to Perkins, Tanner for 8 yards to the JCHS38 (Stephens, Adam).

J 3-2 J38 PENALTY JCHS delay of game 5 yards to the JCHS33.

J 3-7 J33 Hudson, Matt pass complete to Johnson, Will for loss of 1 yard to the
JCHS32 (Ferraro, Taylor).
J 4-8 J32 Hudson, Matt punt 45 yards to the FCHS23, downed.
3 plays, 2 yards, TOP 01:53
E 1 10 E22 EDIENDOULD CUDICELING design should at 02:17 (4th)
F 1-10 F23 FRIENDSHIP CHRISTIAN drive start at 02:17 (4th).
F 1-10 F23 Miller, Jon pass complete to McKnight, G. for 9 yards to the FCHS32 (Hadley,
Andrew).
F 2-1 F32 Miller, Jon pass intercepted by Mangrum, Trey at the FCHS46, Mangrum, Trey
return 7 yards to the FCHS39, clock 01:56, PENALTY JCHS holding 10 yards
to the FCHS49, 1st and 10, JCHS ball on FCHS49.
2 plays, 9 yards, TOP 00:00
J 1-10 F49 Johnson, Will rush for loss of 5 yards to the JCHS46 (Molander, Eric).
J 2-15 J46 Rayner, Rashad rush for 3 yards to the JCHS49 (Teeter, Michael).
J 3-12 J49 Timeout Friendship Christian, clock 01:03.
J 3-12 J49 Johnson, Will rush for 16 yards to the FCHS35, 1ST DOWN JCHS
(Boyd, Brent;Doak, John).
J 1-10 F35 TEAM rush for loss of 7 yards to the FCHS42.
J 2-17 F42 End of game, clock 00:00.
4 plays, 7 yards, TOP 00:00
==========FINAL SCORE====================================

FRIENDSHIP CHRISTIAN 13, JACKSON CHRISTIAN 19

Play Breakdown Summary

				Play Breakdown Summa	ry (F:	inal)			
				2006 Blue Cross	Bowl				
Frie	ndshi	ip Chr	istian	vs Jackson Christian (Dec 1	, 200	6 at Murf	reesbord), TN)
Friendship Christi	an			Jackson Christian					
Down		DACC	Total	Down		DAGG	Total		
	-				-				
OVERALL			59	OVERALL			58		
1ST DOWN	16		25	1ST DOWN			22		
2ND DOWN-SHORT	1	1	2	2ND DOWN-SHORT	1	1	2		
2ND DOWN-MIDDLE	1	2	3	2ND DOWN-MIDDLE	2	1	3		
2ND DOWN-LONG	3	11	14	2ND DOWN-LONG	б	5	11		
3RD DOWN-SHORT	1	0	1	3RD DOWN-SHORT	2	0	2		
3RD DOWN-MIDDLE	0	1	1	3RD DOWN-MIDDLE	2	1	3		
3RD DOWN-LONG	1	9	10	3RD DOWN-LONG	1	10	11		
4TH DOWN	1	2	3	4TH DOWN	3	1	4		
Friendship Christi	an			Jackson Christian					
Formation R		אככ ח	otal		UN PA	CC T	otal		
	-								
	24	35	59		26	32	58		

Play Breakdown

Play Breakdown (Final) 2006 Blue Cross Bowl Friendship Christian vs Jackson Christian (Dec 1, 2006 at Murfreesboro, TN)

Friendship Christian (Sorted by Play type)

1ST DOWN RUN (16 RUN, 9 PASS) 1-10 F24 #12 1 [1-10 F44 #32 3 [1-10 F17 #32 3 [1-8 J08 #32 -4 [1-10 J18 #32 6 [1-10 J35 #32 0 [1-10 J35 #32 0 [1-10 J35 #32 0 [1-10 J48 #32 3 [1-10 F33 #32 0 [1-10 F27 #32 1 [1-10 F27 #32 1 [1-10 F45 #32 5 [1-10 F45 #32 5 [1-10 F45 #32 5 [1-10 F47 #32 1 [1-10 F47 #32 1 [1-10 F47 #32 2 [1-10 F32 #6 to #1 12 [1-10 J43 #6 to #1 32 [1-10 J43 #6 to #11 INT [1-10 J38 #6 to #32 25 [1-10 F23 #6 to #7 9 [1-10 J40 #6 to #8 - [1-10 F44 #6 to #8 13 []]]]]
2ND-SHORT RUN (1 RUN, 1 PASS)	2ND-SHORT PASS	
2-2 F29 #32 11 []		1
		1
2ND-MIDDLE RUN (1 RUN, 2 PASS)	2ND-MIDDLE PASS	
2-4 J12 #32 4 []]
		1
		-
2ND-LONG RUN (3 RUN, 11 PASS)	2ND-LONG PASS	
2-12 J12 #32 -1 []	2-9 F25 #6 to #1 1 []
2-9 F28 #32 2 []	2-10 F33 #6 to #1 19 []
2-7 F38 #32 1 []	2-7 J45 #6 to #1 10 []
	2-7 F20 #6 to #11 INT []
	2-10 J44 #6 to #11 INT []
	2-7 F47 #6 to #18 - []
	2-20 F30 #6 to #18 - []
	2-14 J15 #6 to #18 - []
	2-10 J35 #6 to #7 9 []
	2-7 F32 #6 to #7 - []
	2-9 F48 #6 to # SACK []

3RD-MIDDLE RUN (0 RUN, 1 PASS)	3RD-MIDDLE PASS
	3-4 J04 #6 to #7 - []
3RD-LONG RUN (1 RUN, 9 PASS)	3RD-LONG PASS
3-14 J15 #6 3 []	3-7 F47 #6 to #1 - []
	3-8 F26 #6 to #1 18 []
	3-21 F36 #6 to #1 - []
	3-13 J13 #6 to #18 12 []
	3-5 F50 #6 to #18 6 []
	3-7 F32 #6 to #27 INT []
	3-6 F39 #6 to #7 - []
	3-7 F30 #6 to #7 15 []
	3-20 F30 #6 to #7 30 []
4TH DOWN RUN (1 RUN, 2 PASS)	4TH DOWN PASS
4-1 J01 #12 1 []	4-11 J12 #6 to #10 INT []
	4-4 J04 #6 to #8 4 []

Play Breakdown

Play Breakdown (Final) 2006 Blue Cross Bowl Friendship Christian vs Jackson Christian (Dec 1, 2006 at Murfreesboro, TN)

Jackson Christian (Sorted by Play type)

1ST DOWN RUN (9 RUN, 13 PASS) 1-10 F39 #16 4 [1-10 J42 #16 -2 [1-10 J29 #21 -1 [1-10 F47 #32 5 [1-10 J31 #32 7 [1-15 J26 #32 16 [1-10 F11 #32 -2 [1-10 F35 #TM -7 [1ST DOWN PASS 1-10 J30 #16 to #11 - [] 1-10 J35 #16 to #11 40 [] 1-10 F25 #16 to #11 14 [] 1-10 J24 #16 to #19 - [] 1-10 J24 #16 to #19 - [] 1-10 J20 #16 to #19 9 [] 1-10 F35 #12 to #19 - [] 1-10 F35 #12 to #19 - [] 1-10 F49 #16 to #19 7 [] 1-10 F49 #16 to #19 7 [] 1-10 J42 #16 to #32 4 [] 1-10 J37 #16 to #6 14 [] 1-15 F41 #16 to #6 - [] 1-20 J23 #16 to #88 - []
2ND-SHORT RUN (1 RUN, 1 PASS) 2-1 J29 #11 -5 []	2ND-SHORT PASS 2-3 J38 #16 to #11 - []
2ND-MIDDLE RUN (2 RUN, 1 PASS) 2-6 F35 #16 4 [] 2-6 J46 #32 2 []	2ND-MIDDLE PASS 2-5 F42 #16 to #19 - []
2ND-LONG RUN (6 RUN, 5 PASS) 2-15 J46 #11 3 [2-8 F47 #14 -3 [2-10 F49 #21 0 [2-10 F35 #21 2 [2-11 J28 #21 7 [2-10 J24 #21 -1 [2ND-LONG PASS 2-10 J30 #16 to #19 8 [2-12 F13 #16 to #2 3 [2-12 J40 #16 to #32 - [2-20 J23 #16 to #6 17 [2-15 F41 #16 to #88 8 [
3RD-SHORT RUN (2 RUN, 0 PASS) 3-1 F38 #16 0 [] 3-2 F31 #32 -1 []	3rd-short pass
3RD-MIDDLE RUN (2 RUN, 1 PASS) 3-3 J40 #16 13 [] 3-3 J38 #32 4 []	3RD-MIDDLE PASS 3-4 J48 #16 to #6 - []
3RD-LONG RUN (1 RUN, 10 PASS) 3-12 J49 #32 16 []	3RD-LONG PASS 3-7 F33 #16 to #11 - [] 3-6 J24 #16 to #19 - [] 3-5 F44 #16 to #19 5 [] 3-12 J40 #16 to #19 24 [] 3-9 J30 #16 to #21 8 []

3-7 J3	3 #12 to 3 #12 to 8 #16 to	#32 -1	[]]]
	0 #16 to 0 #16 to		•	-
4TH DOW 4-3 F3	N PASS 2 #16 to	#11 -	[]

 4TH
 DOWN
 RUN
 (3
 RUN,
 1
 PASS)

 4-1
 J38
 #14
 0
 [
]

 4-1
 F38
 #14
 3
 [
]

 4-7
 F33
 #16
 1
 [
]

November 4 - December 2, 2005





November 5 - December 4, 2004





November 7 - December 5, 2003





November 8 - December 6, 2002





November 2 - November 30, 2001





November 3 - December 1, 2000





November 6 - December 4, 1998





November 7 - December 5, 1997





November 11 - December 9, 1994





November 13 - December 12, 1992





November 15 - December 14, 1991





November 9 - November 9, 1990





November 8 - December 7, 1985





November 12 - December 4, 1982

